

**JOB NO.: TCS00975/18** 

CEDD CONTRACT AGREEMENT NO. EDO/04/2018 - ENVIRONMENTAL TEAM FOR CROSS BAY LINK, TSEUNG KWAN O

MONTHLY ENVIRONMENTAL MONITORING & AUDITING REPORT OF THE PROJECT – MARCH 2021

PREPARED FOR
CIVIL ENGINEERING AND DEVELOPMENT DEPARTMENT
(CEDD)

Date Reference No. Prepared By Certified By

13 April 2021 TCS00975/18/600/R0530v2

Martin Li (Environmental Consultant)

Tam Tak Wing (Environmental Team Leader)

Version	Date	Remarks			
1	12 April 2021	First Submission			
2	13 April 2021	Amended against IEC's comments			



## Acuity Sustainability Consulting Limited – Nature & Technologies (HK) Limited Joint Venture



Our ref: PL-202104014

AECOM Asia Company Limited 8/F., Grand Central Plaza, Tower 2 138 Shatin Rural Committee Road Shatin, New Territories, Hong Kong

Attention: Mr. Conrad NG

13 April 2021

Dear Sir,

Contract No. NE/2017/07 & NE/2017/08 Cross Bay Link, Tseung Kwan O Monthly EM&A Report for March 2021

I refer to the email of the ET concerning the Monthly EM&A Report for March 2021 (Version 2) with Ref. No. TCS00975/18/600/R0530v2. We have no adverse comment on it and verify the captioned according to Conditions 1.9 and 4.4 of Environmental Permit with No. EP-459-2013.

Yours faithfully,

Li Wai Ming Kevin

Independent Environmental Checker

cc. Mr. T.W. TAM (ETL)

Ms. Sheri S.Y. LEUNG (CEDD)



#### **EXECUTIVE SUMMARY**

- ES01 Civil Engineering and Development Department (hereafter referred as "CEDD") is the Project Proponent and the Permit Holder of the Project Cross Bay Link, Tseung Kwan O (hereinafter referred as "the Project") which is a Designated Project to be implemented under Environmental Permit number EP-459/2013 (hereinafter referred as "the EP-459/2013" or "the EP").
- ES02 AUES was awarded the CEDD Contract Agreement No. EDO/04/2018 Environmental Team for Cross Bay Link, Tseung Kwan O (hereinafter called "the Service Contract"). The Services under the Service Contract is to provide environmental monitoring and audit (EM&A) services for the Works Contracts pursuant to the requirement of Environmental Team (ET) under the Approved EM&A Manual to ensure that the environmental performance of the Works Contracts comply with the requirement specified in the EM&A Manual and EIA Report of Agreement No. CE 43/2008 (HY) Cross Bay Link, Tseung Kwan O Investigation and other relevant statutory requirements.
- ES03 To facilitate management, the proposed Works of the project was divided into two Civil Engineering and Development Department (CEDD) Works contracts included *Contract 1 (Contract No. NE/2017/07)* and *Contract 2 (Contract No. NE/2017/08)*. The date for commencement of Contract 1 was 3<sup>rd</sup> December 2018 while the date for commencement of Contract 2 was 17<sup>th</sup> January 2019.
- According to the Approved Environmental Monitoring & Audit (EM&A) Manual, air quality, noise and water quality monitoring are required to be conducted during the construction phase of the Project. As part of the EM&A programme, baseline monitoring shall undertake before the Project construction work commencement to determine the ambient environment condition. The baseline air quality, background noise and water quality monitoring has been carried out between 21st September 2018 and 13th November 2018 at the designated and interim locations. The baseline monitoring report under the EP-459/2013 has been compiled by the ET and verified by Independent Environmental Checker (hereinafter the "IEC") prior submitted to EPD on 19th November 2018 for endorsement.
- ES05 This is the  $28^{th}$  Monthly EM&A report presenting the monitoring results and inspection findings for the reporting period from  $I^{st}$  to  $3I^{st}$  March 2021 (hereinafter 'the Reporting Period').

#### CONSTRUCTION WORKS CONDUCTED AT THE REPORTING MONTH

- ES06 The major construction activities of Contract 1 (Contract No. NE/2017/07) undertaken in this Reporting Period are:-
  - Precast Pier and box girder installation at Portion II
  - Stage Concrete for pile caps at portion II
  - ABWF works, E&M Work and External Work a Portion V Plant Room Building
  - 1, 2, 3 and 4 round arch rib segment assembly
  - Precast Pier fabrication for Pier W5
- ES07 The major construction activities of Contract 2 (Contract No. NE/2017/08) undertaken in this Reporting Period are:-
  - Excavation (Portion III,VI)
  - Drainage Installation (Portion VI)
  - Footing construction(Portion VI)
  - Excavation & RC works (Superstructure) (Portion III)
  - RC construction for U-trough(Portion III)
  - Sheet-pilling (Portion VI)
  - Seawall modification
  - ELS & manhole construction at SMH012 &SMH011
  - Noise barrier installation(Portion VI)



#### ENVIRONMENTAL MONITORING AND AUDIT ACTIVITIES

ES08 Environmental monitoring activities under the EM&A program in this Reporting Period are summarized in the following table.

Table ES-4 Summary Environmental Monitoring Activities Undertaken in the Reporting Period

Issues	Enviro	Sessions	
Air Quality	1-Hour TSF		30
All Quality	24-Hr TSP		6
Construction Noise	Leq (30min	) Daytime	12
Construction Noise	Leq (5min)	0	
Water Quality	Marine Wat	0	
	Contract 1	ET Regular Environmental Site Inspection	5
Inspection / Audit	Contract 1	Joint site audit with Project Consultant and IEC	1
hispection / Addit	Contract 2	ET Regular Environmental Site Inspection	5
		Joint site audit with Project Consultant and IEC	1

Note 1 Total sessions are counted by every 3 consecutive Leq5min

## BREACH OF ACTION AND LIMIT (A/L) LEVELS

ES09 No air quality monitoring exceedance was recorded in this Reporting Period. For construction noise monitoring, four (4) noise complaints (which triggered Action Level) were recorded in this Reporting Period. The statistics of environmental exceedance and investigation of exceedance are summarized in the following table.

Table ES-5 Summary Environmental Monitoring Parameter Exceedance in the Reporting Period

Envisonmental	Monitoring	Action	Limit	Event & Action		
Environmental Issues	Monitoring Parameters	O I		Investigation Results	Corrective Actions	
Air Quality	1-Hour TSP	0	0			
	24-Hr TSP	0	0			
Construction	Leq <sub>30min</sub> Daytime	4	0	Not Project related	-	
Noise	Leq <sub>5min</sub> Evening	0	0		-	
Water Quality	DO	0	0			
Water Quality (Marine Water)	Turbidity	0	0			
(what the water)	SS	0	0			

#### **ENVIRONMENTAL COMPLAINT**

**ES10** In the reporting period, five (5) environmental complaints were recorded for the Project. The statistics of environmental complaint are summarized in the following table.

Table ES-6 Summary Environmental Complaint Records in the Reporting Period

Reporting	Contract	Enviro	Related with the		
Period		Frequency	Cumulative	<b>Complaint Nature</b>	Works Contract(s)
1 – 31 March	1	4	16	Noise	Not Project Related
2021	2	1	9	Air	Project Related

Note 2 Total sessions are counted by monitoring days

Note 3 Since the marine construction works that requires marine water quality monitoring as stated in the EM&A Manual were completed, the impact water quality monitoring was ceased with effect from 1 May 2020.



#### NOTIFICATION OF SUMMONS AND SUCCESSFUL PROSECUTIONS

ES11 No environmental summons or prosecutions was received in this Reporting Period for the Project. The statistics of environmental summons or prosecutions are summarized in the following tables.

Table ES-7 Summary Environmental Summons Records in the Reporting Period

Reporting	Contract	Enviro	Related with the		
Period	Contract	Frequency	Cumulative	<b>Complaint Nature</b>	Works Contract(s)
1 – 31 March	1	0	0	NA	NA
2021	2	0	0	NA	NA

Table ES-8 Summary Environmental Prosecutions Records in the Reporting Period

Reporting	Contract	<b>Environmental Prosecution Statistics</b>			Related with the	
Period	Contract	Frequency	Cumulative	<b>Complaint Nature</b>	Works Contract(s)	
1 – 31 March	1	0	0	NA	NA	
2021	2	0	0	NA	NA	

#### REPORTING CHANGE

ES12 There is no reporting change made for this monthly report.

#### SITE INSPECTION BY EXTERNAL PARTIES

ES13 No site inspection was undertaken by AFCD within the Reporting Period. EPD inspection was undertaken on 17 March 2021.

#### **FUTURE KEY ISSUES**

- ES14 Due to wet season is approaching, the Contractor was reminded that all the works being undertaken must fulfill environmental statutory requirements and to paid attention to water quality mitigation measures to prevent surface runoff into nearby water bodies or public areas.
- ES15 Construction noise would be the key environmental issue as Lohas Park Phase 4 & 6 were already available for resident occupation. The noise mitigation measures such as use of quiet plants and installation of temporary noise barrier at the construction noise predominate area should be fully implemented in accordance with the EM&A requirement.



## **Table of Contents**

1.	INTRODUCTION						
	1.1 PROJECT BACKGROUND	<b>3</b> 3					
	1.2 REPORT STRUCTURE	3					
2.	PROJECT ORGANIZATION AND CONSTRUCTION PROGRESS AND SUBMISSION	5					
	2.1 PROJECT ORGANIZATION	5					
	2.2 Construction Progress	6					
	2.3 SUMMARY OF ENVIRONMENTAL SUBMISSIONS	7					
3.	SUMMARY OF ENVIRONMENTAL MONITORING PROGRAMMES AND						
	REQUIREMENTS	9					
	3.1 GENERAL	9					
	3.2 Monitoring Parameters	9					
	3.3 MONITORING LOCATIONS	9					
	3.4 MONITORING FREQUENCY AND PERIOD	10					
	3.5 MONITORING EQUIPMENT  MONITORING PROGERRANGE	11					
	3.6 MONITORING PROCEDURES  2.7 DETERMINATION OF A CITYON I PART (A /I ) I FAIR C	12 15					
	<ul> <li>3.7 DETERMINATION OF ACTION/LIMIT (A/L) LEVELS</li> <li>3.8 DATA MANAGEMENT AND DATA QA/QC CONTROL</li> </ul>	17					
4.	AIR QUALITY MONITORING 4.1 GENERAL	<b>18</b> 18					
	<ul> <li>4.1 GENERAL</li> <li>4.2 RESULTS OF AIR QUALITY MONITORING IN THE REPORTING MONTH</li> </ul>	18					
_	`						
5.	CONSTRUCTION NOISE MONITORING	<b>19</b> 19					
	<ul><li>5.1 GENERAL</li><li>5.2 RESULTS OF NOISE MONITORING</li></ul>	19					
_							
6.	WATER QUALITY MONITORING 6.1 GENERAL	<b>20</b> 20					
7.	WASTE MANAGEMENT	21					
	7.1 GENERAL WASTE MANAGEMENT	21					
	7.2 RECORDS OF WASTE QUANTITIES	21					
8.	SITE INSPECTION	22					
	8.1 REQUIREMENTS	22					
	8.2 FINDINGS / DEFICIENCIES DURING THE REPORTING MONTH	22					
	8.3 IMPLEMENTATION STATUS OF SURFACE RUNOFF MITIGATION MEASURES	23					
9.	LANDFILL GAS MONITORING	24					
	9.1 GENERAL REQUIREMENT	24					
	9.2 LIMIT LEVELS AND EVENT AND ACTION PLAN	24					
	9.3 LANDFILL GAS MONITORING	24					
10.	ENVIRONMENTAL COMPLAINT AND NON-COMPLIANCE	26					
	10.1 Environmental Complaint, Summons and Prosecution	26					
11.	IMPLEMENTATION STATUS OF MITIGATION MEASURES	28					
	11.1 GENERAL REQUIREMENTS	28					
	11.2 TENTATIVE CONSTRUCTION ACTIVITIES IN THE COMING MONTH	28					
	11.3 IMPACT FORECAST	29					
12.	CONCLUSIONS AND RECOMMENDATIONS	30					
	12.1 CONCLUSIONS	30					
	12.2 RECOMMENDATIONS	30					



## **LIST OF TABLES**

Table 2-1	DOCUMENTS SUBMISSION UNDER ENVIRONMENTAL PERMIT REQUIREMENT
Table 2-2	STATUS OF ENVIRONMENTAL LICENSES AND PERMITS OF THE PROJECT WORKS (CONTRACT 1)
TABLE 2-3	STATUS OF ENVIRONMENTAL LICENSES AND PERMITS OF THE PROJECT WORKS (CONTRACT 2)
TABLE 3-1	SUMMARY OF EM&A REQUIREMENTS
TABLE 3-2	DESIGNATED AIR QUALITY MONITORING LOCATION RECOMMENDED IN EM&A MANUAL
TABLE 3-3	DESIGNATED CONSTRUCTION NOISE MONITORING LOCATION RECOMMENDED IN EM&A MANUAL
TABLE 3-4	DESIGNATED AND INTERIM ALTERNATIVE LOCATION FOR AIR QUALITY AND NOISE MONITORING IN THE REPORTING PERIOD
TABLE 3-5	LOCATION OF WATER QUALITY MONITORING STATION
TABLE 3-6	AIR QUALITY MONITORING EQUIPMENT
TABLE 3-7	CONSTRUCTION NOISE MONITORING EQUIPMENT
Table 3-8	WATER MONITORING EQUIPMENT
Table 3-9	TESTING METHOD AND REPORTING LIMIT OF THE CHEMICAL ANALYSIS
TABLE 3-10	ACTION AND LIMIT LEVELS FOR AIR QUALITY
TABLE 3-11	ACTION AND LIMIT LEVELS FOR CONSTRUCTION NOISE
TABLE 3-12	ACTION AND LIMIT LEVELS FOR WATER QUALITY
TABLE 4-1	1-HOUR TSP AIR QUALITY IMPACT MONITORING RESULTS FOR AM4 AND 24-HOUR TSP AIR QUALITY IMPACT MONITORING RESULTS FOR AM5
TABLE 4-2	1-HOUR TSP AIR QUALITY IMPACT MONITORING RESULTS FOR AM2
TABLE 5-1	DAYTIME CONSTRUCTION NOISE IMPACT MONITORING RESULTS AT CNMS-1
Table 5-2	DAYTIME CONSTRUCTION NOISE IMPACT MONITORING RESULTS AT CNMS-2
TABLE 5-3	DAYTIME CONSTRUCTION NOISE IMPACT MONITORING RESULTS AT CNMS-5
Table 7-1	SUMMARY OF QUANTITIES OF INERT C&D MATERIALS
Table 7-2	SUMMARY OF QUANTITIES OF C&D WASTES
TABLE 8-1	SITE OBSERVATIONS OF CONTRACT 1
TABLE 8-2	SITE OBSERVATIONS OF CONTRACT 1
Table 9-1	ACTIONS IN THE EVENT OF LANDFILL GAS BEING DETECTED IN EXCAVATIONS
TABLE 9-2	SUMMARY OF LANDFILL GAS MEASUREMENT RESULTS
Table 10-1	STATISTICAL SUMMARY OF ENVIRONMENTAL COMPLAINTS
TABLE 10-2	STATISTICAL SUMMARY OF ENVIRONMENTAL SUMMONS
TABLE 10-3	STATISTICAL SUMMARY OF ENVIRONMENTAL PROSECUTION
Table 11-1	ENVIRONMENTAL MITIGATION MEASURES IN THE REPORTING MONTH

## LIST OF APPENDICES

APPENDIX A	PROJECT LAYOUT PLAN
APPENDIX B	PROJECT ORGANIZATION CHART & CONTACT DETAILS OF KEY PERSONNEL
APPENDIX C	3-MONTH ROLLING CONSTRUCTION PROGRAM
APPENDIX D	MONITORING LOCATION (AIR QUALITY, NOISE AND WATER QUALITY)
APPENDIX E	EVENT AND ACTION PLAN
APPENDIX F	IMPACT MONITORING SCHEDULE OF THE REPORTING MONTH AND COMING MONTH
APPENDIX G	CALIBRATION CERTIFICATES OF EQUIPMENT AND THE ACCREDITATION LABORATORY CERTIFICATE
APPENDIX H	DATABASE OF MONITORING RESULTS
APPENDIX I	GRAPHICAL PLOTS OF MONITORING RESULTS
APPENDIX J	METEOROLOGICAL DATA
APPENDIX K	WASTE FLOW TABLE
APPENDIX L	IMPLEMENTATION RECORD OF WATER MITIGATION MEASURES IN THE REPORTING MONTH
APPENDIX M	IMPLEMENTATION SCHEDULE FOR ENVIRONMENTAL MITIGATION MEASURES (ISEMM)



#### 1. INTRODUCTION

#### 1.1 PROJECT BACKGROUND

- 1.1.1 Civil Engineering and Development Department (hereafter referred as "CEDD") is the Project Proponent and the Permit Holder of the Project Cross Bay Link, Tseung Kwan O (hereinafter referred as "the Project") which is a Designated Project to be implemented under Environmental Permit number EP-459/2013 (hereinafter referred as "the EP-459/2013" or "the EP").
- 1.1.2 AUES was awarded the CEDD Contract Agreement No. EDO/04/2018 Environmental Team for Cross Bay Link, Tseung Kwan O (hereinafter called "the Service Contract"). The Services under the Service Contract is to provide environmental monitoring and audit (EM&A) services for the Works Contracts pursuant to the requirement of Environmental Team (ET) under the Approved EM&A Manual to ensure that the environmental performance of the Works Contracts comply with the requirement specified in the EM&A Manual and EIA Report of Agreement No. CE 43/2008 (HY) Cross Bay Link, Tseung Kwan O Investigation and other relevant statutory requirements.
- 1.1.3 To facilitate management, the proposed Works of *Cross Bay Link, Tseung Kwan O* (hereinafter called "the Project") was divided into two Civil Engineering and Development Department (CEDD) Works contracts included *Contract 1 (Contract No. NE/2017/07)* and *Contract 2 (Contract No. NE/2017/08)*. The details of each contract Works are summarized below and the delineation of each contract is shown in *Appendix A*.

#### Contract 1 (Contract No. NE/2017/07)

- (i) 400m section of marine viaducts of steel deck sections including the Eternal Arch Bridge;
- (ii) 600m section of marine viaducts of concrete deck sections;
- (iii) An E&M Plantroom and associated building services; and
- (iv) E&M provisions.

## Contract 2 (Contract No. NE/2017/08)

- (i) Elevated deck structures along Road D9;
- (ii) A 210m section of cycle track and footpath ramp bridge;
- (iii) A 630m section of noise semi-enclosure covering the entire length of Road D9, and;
- (iv) Lift, staircase, modification of existing seawall along Road D9, landscaping and miscellaneous works.
- 1.1.4 The date for commencement of Contract 1 is 3<sup>rd</sup> December 2018 while the date for commencement of Contract 2 is 17<sup>th</sup> January 2019.
- 1.1.5 As part of the EM&A programme, baseline monitoring shall be undertaken before the Project construction work commencement to determine the ambient environmental condition. The baseline air quality, background noise and water quality monitoring has been carried out between 21st September 2018 and 13th November 2018 at the designated and interim locations. The baseline monitoring report under the EP-459/2013 has been compiled by the ET and verified by Independent Environmental Checker (hereinafter the "IEC") prior submitted to EPD on 19th November 2018 for endorsement.
- 1.1.6 This is the  $28^{th}$  Monthly EM&A report presenting the monitoring results and inspection findings for the reporting period from  $I^{st}$  to  $31^{st}$  March 2021 (hereinafter 'the Reporting Period').

#### 1.2 REPORT STRUCTURE

1.2.1 The Environmental Monitoring and Audit (EM&A) Monthly Report is structured into the following sections:-

**Section 1** Introduction

Section 2 Project Organization and Construction Progress

**Section 3** Summary of Impact Monitoring Requirements

Section 4 Air Quality Monitoring

Section 5 Construction Noise Monitoring



Section 6	Water Quality Monitoring
Section 7	Waste Management
Section 8	Site Inspections
Section 9	Landfill Gas Monitoring
Section 10	Environmental Complaints and Non-Compliance
Section 11	Implementation Status of Mitigation Measures
Section 12	Conclusions and Recommendations



## 2. PROJECT ORGANIZATION AND CONSTRUCTION PROGRESS AND SUBMISSION

#### 2.1 PROJECT ORGANIZATION

2.1.1 The project organization is shown in *Appendix B*. The responsibilities of respective parties are:

## *The Project Consultant*

- 2.1.2 The Project Consultant (hereinafter "the Consultant") is responsible for overseeing the construction works and for ensuring that the works are undertaken by the Contractor in accordance with the specification and contract requirements. The duties and responsibilities of the Consultant with respect to EM&A are:
  - Monitor the Contractors' compliance with contract specifications, including the implementation and operation of the environmental mitigation measures and their effectiveness
  - Monitor Contractors', ET's and IEC's compliance with the requirements in the Environmental Permit (EP) and EM&A Manual
  - Facilitate ET's implementation of the EM&A programme
  - Participate in joint site inspection by the ET and IEC
  - Oversee the implementation of the agreed Event / Action Plan in the event of any exceedance
  - Adhere to the procedures for carrying out complaint investigation

#### *The Contractor(s) of Works Contract(s)*

- 2.1.3 There will be one contractor for each individual works contract. The Contractor(s) should report to the Consultant. The duties and responsibilities of the Contractor are:
  - Comply with the relevant contract conditions and specifications on environmental protection
  - Participate in the site inspections by the ET and IEC, and undertake any corrective actions
  - Provide information / advice to the ET regarding works programme and activities which may contribute to the generation of adverse environmental impacts
  - Submit proposals on mitigation measures in case of exceedances of Action and Limit levels in accordance with the Event / Action Plans
  - Implement measures to reduce impact where Action and Limit levels are exceeded
  - Adhere to the procedures for carrying out complaint investigation

#### Environmental Team (ET)

- 2.1.4 ET shall not be in any way an associated body of the Contractor(s) and employed by the Permit Holder (i.e., CEDD) to conduct the EM&A programme. The ET should be managed by the ET Leader. The ET Leader shall be a person who has at least 7 years' experience in EM&A and has relevant professional qualifications. Suitable qualified staff should be included in the ET, and resources for the implementation of the EM&A programme should be allocated in time under the Contract(s), to enable fulfillment of the Project's EM&A requirements as specified in the EM&A Manual during construction of the Project. ET shall report to the Project Proponent and the duties shall include:
  - Conduct baseline monitoring, impact monitoring and post-construction monitoring and the associated in-situ and laboratory tests to monitor various environmental parameters as required in the EM&A Manual and the EP
  - Analyze the environmental monitoring and audit data, review the success of EM&A
    programme and the adequacy of mitigation measures implemented, confirm the validity of
    the EIA predictions and identify any adverse environmental impacts arising
  - Carry out regular site inspection to investigate and audit the Contractors' site practice, equipment/plant and work methodologies with respect to pollution control and environmental mitigation, and effect proactive action to pre-empt problems
  - Monitor compliance with conditions in the EP, environmental protection, pollution prevention and control regulations and contract specifications



- Audit environmental conditions on site
- Report on the environmental monitoring and audit results to EPD, the Consultant, the IEC and Contractor(s) or their delegated representatives
- Recommend suitable mitigation measures to the Contractor in the case of exceedance of Action and Limit levels in accordance with the Event and Action Plans
- Liaise with the IEC on all environmental performance matters and timely submit all relevant EM&A proforma for approval by IEC
- Advise the Contractor(s) on environmental improvement, awareness, enhancement measures etc., on site
- Adhere to the procedures for carrying out complaint investigation
- Set up a dedicated web site where the project information, all environmental monitoring and audit data and reports described in Condition 5.2 of the EP, and all finalized submissions and plans required under the EP are to be placed for public inspection
- Upload the environmental monitoring results to the dedicated web site in accordance with requirements of the EP and EM&A Manual
- To carry out the Operational Phase Landfill Gas monitoring during effluent drainage system maintenance for one year

### <u>Independent Environmental Checker (IEC)</u>

- 2.1.5 IEC will be employed for this Project. The Independent Environmental Checker (IEC) should not be in any way an associated body of the Contractor(s) or the ET for the Project. The IEC should be employed by the Permit Holder (i.e., CEDD) prior to the commencement of the construction of the Project. The IEC should have at least 7 years' experience in EM&A and have relevant professional qualifications. The duty of IEC should be:
  - Provide proactive advice to the Project Consultant and the Project Proponent on EM&A matters related to the project, independent from the management of construction works, but empowered to audit the environmental performance of construction
  - Review and audit all aspects of the EM&A programme implemented by the ET
  - Review and verify the monitoring data and all submissions in connection with the EP and EM&A Manual submitted by the ET
  - Arrange and conduct regular, at least monthly site inspections of the works during construction phase, and ad hoc inspections if significant environmental problems are identified
  - Check compliance with the agreed Event / Action Plan in the event of any exceedance
  - Check compliance with the procedures for carrying out complaint investigation
  - Check the effectiveness of corrective measures
  - Feedback audit results to ET by signing off relevant EM&A proforma
  - Check that the mitigation measures are effectively implemented
  - Report the works conducted, the findings, recommendation and improvement of the site inspections, after reviewing ET's and Contractor's works, and advices to the Project Consultant and Project Proponent on a monthly basis

#### 2.2 CONSTRUCTION PROGRESS

3-month rolling construction program of the each Works Contract is enclosed in *Appendix C*; and the major construction activities undertaken in the Reporting Period is presented in below sub-sections.

## Contract 1 (Contract No. NE/2017/07)

- 2.2.2 The major construction activities of Contract 1 undertaken in this Reporting Period are:-
  - Precast Pier and box girder installation at Portion II
  - Stage Concrete for pile caps at portion II
  - ABWF works, E&M Work and External Work a Portion V Plant Room Building
  - 1, 2, 3 and 4 round arch rib segment assembly
  - Precast Pier fabrication for Pier W5



#### Contract 2 (Contract No. NE/2017/08)

- 2.2.3 The major construction activities of Contract 2 undertaken in this Reporting Period are:-
  - Excavation (Portion III,VI)
  - Drainage Installation (Portion VI)
  - Footing construction(Portion VI)
  - Excavation & RC works (Superstructure) (Portion III)
  - RC construction for U-trough(Portion III)
  - Sheet-pilling (Portion VI)
  - Seawall modification
  - ELS & manhole construction at SMH012 &SMH011
  - Noise barrier installation(Portion VI)

#### 2.3 SUMMARY OF ENVIRONMENTAL SUBMISSIONS

2.3.1 The required documents list below shall be to submit to EPD for retention:

Table 2-1 Documents Submission under Environmental Permit Requirement

EP condition	Submission to EPD	Requirement	Situation
1.11		no later than 1 month prior to the commencement of construction of the Project	<ul> <li>Contract 1 notified EPD on 19         Oct 2018</li> <li>Contract 2 notified EPD on 12         Dec 2018</li> </ul>
2.3	the Community Liaison Group (CLG), the membership, the terms of reference and the contact details	commencement of construction of the Project	<ul> <li>CLG setting has submitted to EPD on 9 Oct 2018</li> </ul>
2.4	Organization of Main	No later than 2 weeks before the commencement of construction of the Project	<ul> <li>Management Organization of Contract 1 was submitted to EPD on 2 October 2018</li> <li>Management Organization of Contract 2 was submitted to EPD on 12 December 2018</li> </ul>
2.5	Waste Management Plan (WMP)	No later than 1 month before commencement of construction of the Project	<ul> <li>WMP of Contract 1 was submitted to EPD in 11 October 2018</li> <li>WMP of Contract 2 was submitted to EPD in 14 December 2018</li> </ul>
2.6	Landscape Mitigation Plan (LSMP)	No later than 1 month before commencement of construction of the Project	<ul> <li>LSMP was submitted on 1 Nov 2018</li> </ul>
2.7	Landfill Gas Hazards	No later than 1 month before commencement of construction of the Project	<ul> <li>QLGHA of the Project was submitted to EPD on 1 November 2018</li> </ul>

- 2.3.2 Upon completed baseline monitoring, a Baseline Monitoring Report was verified by IEC on 19 November 2018 and submitted to EPD on that day for endorsement.
- 2.3.3 The notification of Project dedicated web site to EPD was made on 9 January 2019 (http://www.envcbltko.hk/).
- 2.3.4 Summary of the relevant permits, licenses, and/or notifications on environmental protection for the Project are presented in *Table 2-2*.



Table 2-2 Status of Environmental Licenses and Permits of the Project Works (Contract 1)

			License/Permit Status				
Item	Description	Permit no./	Valid Period				
Ittili	Description	Account no./ Ref. no.	From	То	Status		
1	Notification pursuant to Air pollution Control (Construction Dust) Regulation				Notified on 11 July 2018		
2	Chemical Waste Producer Registration	5213-839-C1232 -19	28 Aug 2018	N/A			
3	Water Pollution Control Ordinance - Discharge License	WT00032842-20 18 WT00034178-20 19	1 Mar 2019 15 Jul 2019	31 Mar 2024 31 Jul 2024	Valid until 31 March 2024 Valid until 31 July 2024		
4	Billing Account for Disposal of Construction Waste	7031412	24 Jul 2018	N/A			

Remark: No evening work and night work was carried out for Contract 1

Table 2-3 Status of Environmental Licenses and Permits of the Project Works (Contract 2)

		License/Permit Status				
Item	Description	Permit no./	Valid Period			
Item		Account no./ Ref. no.	From	То	Status	
1	Notification pursuant to Air pollution Control (Construction Dust) Regulation				Notified on 31 October 2018	
2	Chemical Waste Producer Registration	5213-839-B2500 -04	22 Nov 2018	N/A		
3	Water Pollution Control Ordinance - Discharge License	WT00034244-20 19	8 Jul 2019	31 Jul 2024	Valid until 31 July 2024	
4	Billing Account for Disposal of Construction Waste	7032702	8 Nov 2018	N/A		
5	Construction Noise Permit	GW-RE0123-21	15 Feb 2021	14 May 2021	Valid until 14 May 2021	

Remark: No evening work and night work was carried out for Contract 2



# 3. SUMMARY OF ENVIRONMENTAL MONITORING PROGRAMMES AND REQUIREMENTS

#### 3.1 GENERAL

3.1.1 The Environmental Monitoring and Audit Programmes and requirements are set out in the Approved EM&A manual. Environmental issues such as air quality, construction noise and water quality were identified as the key issues during the construction phase of the Project. A summary of EM&A programmes and requirements are presented in the sub-sections below.

#### 3.2 MONITORING PARAMETERS

3.2.1 Monitoring parameters of air quality, noise and water quality are summarized in *Table 3-1*.

**Table 3-1** Summary of EM&A Requirements

Environmental Issue	Parameters			
A 12 ( 1112 11TX)	1-hour TSP by Real-Time Portable Dust Meter; and 24-hour TSP by High Volume Air Sampler			
Noise	<ul> <li>Leq (30min) in six consecutive Leq(5 min) between 07:00-19:00 on normal weekdays</li> <li>Supplementary information for data auditing, statistical results such as L<sub>10</sub> and L<sub>90</sub> shall also be obtained for reference.</li> </ul>			
Water Quality	<ul> <li>In-situ measurement – Dissolved Oxygen (DO) concentration (mg/L) &amp; saturation (%), pH, Salinity (mg/L), Temperature (°C) and Turbidity (NTU); and</li> <li>Laboratory analysis – SS (mg/L)</li> </ul>			

#### 3.3 MONITORING LOCATIONS

Air Quality and Construction Noise

3.3.1 According to the Approved EM&A Manual Section 5.4 and Section 6.3, three (3) representative air sensitive receivers (ASR) and four (4) representative noise sensitive receivers were designated as monitoring stations. The designated air quality and noise monitoring locations are listed in *Table 3-2* and *Table 3-3*, and illustrated in *Appendix D*.

Table 3-2 Designated Air Quality Monitoring Location recommended in EM&A Manual

ID	Location in the EM&A Manual	Currently Situation
AM1	Tung Wah Group of Hospitals Aided Primary School & Secondary School	Not yet construct
AM2	Lohas Park Stage 2 (Planned Development in Area 86)	Available for resident occupation in February 2021
AM3	Lohas Park Stage 3 (Planned Development in Area 86)	Under Construction

Table 3-3 Designated Construction Noise Monitoring Location recommended by EM&A Manual

ID	Location	Currently Situation	
CNMS-1	Lohas Park Stage 1(Planned Development in Area 86, Package 4) (Southeast facade)	Available for resident occupation in November 2019	
CNMS-2	Lohas Park Stage 1 (Planned Development in Area 86, Package 6) (Southeast facade)	Available for resident occupation in February 2021	
CNMS-3	Lohas Park Stage 3 (Planned Development in Area 86,Package 11) (West facade)	Under Construction	
CNMS-4	Tung Wah Group of Hospitals Aided Primary School & Secondary School (Southwest facade)	Not yet construct	

3.3.2 As observed and confirmed by ET and IEC during the joint site visit on 29<sup>th</sup> August 2018, the designated air quality and noise monitoring locations are under construction or yet to construct. It is considered that these designated locations are not appropriate to perform air quality and noise monitoring. In this regard, alternative locations were proposed as interim arrangement to carry out



air quality and noise monitoring before occupation of the designated monitoring location. A letter enclosed with the alternative location proposal and IEC verification (Our Ref: TCS00975/18/300/L0038) was sent to EPD on 19<sup>th</sup> October 2018 and the proposal was agreed by EPD. Therefore, air quality and construction noise impact monitoring would be performed at the agreed alternative locations until the designated sensitive receivers occupied and granted the premises.

- 3.3.3 1-Hour TSP air quality and construction noise monitoring was commenced in February 2021 regarding the handover of residential units o purchases for LP6. However, the installation of High Volume Sampler (HVS) for 24-Hour TSP is still pending approval from LP6 property management team. Therefore, the 24-Hour TSP will be commenced once the approval was obtained from LP6 property management team.
- 3.3.4 The designated and interim alternative monitoring location for impact air quality and noise monitoring in the Reporting Period are summarized in Table 3-4 and illustrated in *Appendix D*.

Table 3-4 Designated and interim alternative location for air quality and noise monitoring in the Reporting Period

<b>Location ID</b>	<b>Monitoring Parameter</b>	Location
AM2	1-Hour TSP Air Quality	Lohas Park Phase 6
AM4	1-Hour TSP Air Quality	Podium of Lohas Park Phase 2A (Le Prestige)
AM5	24-Hour TSP Air Quality	Boundary of Site Office near Junction of Wan Po Road and Wan O Road
CNMS-1	Noise (L <sub>eq</sub> , L <sub>10</sub> & L <sub>90</sub> )	Podium of Lohas Park Package 4
CNMS-2	Noise (L <sub>eq</sub> , L <sub>10</sub> & L <sub>90</sub> )	Lohas Park Package 6
CNMS-5	Noise (L <sub>eq</sub> , L <sub>10</sub> & L <sub>90</sub> )	Podium of Lohas Park Phase 2A (Le Prestige)

Remark: Since 24-Hour TSP Air Quality monitoring is not granted at AM4 Lohas Park Phase 2A, the 24-Hour TSP monitoring was therefore proposed at AM5 which is located at the boundary of the project site office.

#### Water Quality

3.3.5 According to Table 7.1 of the approved EM&A Manual Section 7.4, two Control Stations (C3 & C4), six (6) sensitive receivers (CC1, CC2, CC3, CC4, CC13 & SWI1) and one (1) Gradient station (I1) are recommended to perform water quality monitoring. Details and coordinate of these water quality monitoring stations are described in *Table 3-5* and the locations is shown in *Appendix D*.

Table 3-5 Location of Water Quality Monitoring Station

Station	Coordinates		Decovintion	
Station	Easting	Northing	Description	
CC1	843201	816416	Sensitive Receiver – Coral Sites at Chiu Keng Wan	
CC2	844076	817091	Sensitive Receiver – Coral Sites at Junk Bay	
CC3	844606	817941	Sensitive Receiver – Coral Sites at Junk Island	
CC4	845444	815595	Sensitive Receiver – Coral Sites at Fat Tong Chau West	
CC13	844200	817495	Sensitive Receiver – Coral Sites at Junk Bay near Chiu Keng Wan	
SWI1	845512	817442	Sensitive Receiver – Tseung Kwan O Salt Water Intake	
C3	843821	816211	Control Station (Ebb Tide) – within Junk Bay	
C4	844621	815770	Control Station (Flood Tide) – within Junk Bay	
I1	844602	817675	<b>Gradient Station</b> – in between Lam Tin Tunnel (LTT) and CBL	

#### 3.4 MONITORING FREQUENCY AND PERIOD

3.4.1 To according with the approved *EM&A Manual*, impact monitoring requirements are presented as follows.

#### Air Quality Monitoring

- 3.4.2 Air quality impact monitoring frequency is as follows:
  - Once every 6 days of 24-hour TSP and 3 times of 1-hour TSP monitoring; during course of works throughout the construction period



#### Construction Noise Monitoring

- 3.4.3 Construction noise monitoring frequency is as follows:
  - One set of Leq<sub>(30min)</sub> measurements in a weekly basis between 07:00 and 19:00 hours on normal weekdays during course of works as throughout the construction period
  - If construction works are extended to include works during the hours of 1900-0700, additional weekly impact monitoring shall be carried out during evening and night-time works. Applicable permits under the NCO shall be obtained by the Contractor.

#### Water Quality (Marine Water) Monitoring

- 3.4.4 Marine water impact monitoring frequency is as follows:
  - Three days a week, at mid ebb and mid flood tides during course of pile excavation works for the bridge pier foundations underway. Moreover, the intervals between 2 consecutive sets of monitoring day shall not be less than 36 hours.

## 3.5 MONITORING EQUIPMENT

#### Air Quality Monitoring

3.5.1 The 24-hour and 1-hour TSP levels shall be measured by following the standard high volume sampling method as set out in the *Title 40 of the Code of Federal Regulations, Chapter 1 (Part 50)*, Appendix *B*. If the ET proposes to use a direct reading dust meter to measure 1-hour TSP levels, it shall submit sufficient information to the IEC to prove that the instrument is capable of achieving a comparable results to the HVS. The instrument should be calibrated regularly, and the 1-hour sampling shall be determined on yearly basis by the HVS to check the validity and accuracy of the results measured by direct reading method. The filter paper of 24-hour TSP measurement shall be determined by HOKLAS accredited laboratory. The equipment used for air quality monitoring is listed in *Table 3-6*.

Table 3-6 Air Quality Monitoring Equipment

	Equipment	Model
24-hour TSP	High Volume Air Sampler	TISCH High Volume Air Sampler, HVS Model TE-5170
	Calibration Kit	TISCH Model TE-5025A (S/N: 1612)
1- hour TSP	Portable Dust Meter	Laser Dust Monitor Sibata LD-3B Laser Dust Monitor (S/N: 3Y6503 & 366410)

#### Noise Monitoring

3.5.2 Sound level meter in compliance with the International Electrotechnical Commission Publications 651: 1979 (Type 1) and 804: 1985 (Type 1) specifications shall be used for carrying out the noise monitoring. The sound level meter shall be checked using an acoustic calibrator. The wind speed shall be checked with a portable wind speed meter capable of measuring the wind speed in ms<sup>-1</sup>. Noise equipment will be used for impact monitoring is listed in *Table 3-7*.

**Table 3-7 Construction Noise Monitoring Equipment** 

Equipment	Model
Integrating Sound Level Meter	Rion NL-52 ( S/N:00142581)
Calibrator	Rion NC-74 (S/N:34246492)
Portable Wind Speed Indicator	Anemometer AZ Instrument 8908

#### Water Quality Monitoring

- For water quality monitoring, the equipment should fulfill the requirement under the Approved *EM&A Manual Section 7.2*. The requirement is summarized below:
  - Dissolved Oxygen and Temperature Measuring Equipment The instrument should be a portable, weatherproof dissolved oxygen measuring instrument completed with cable, sensor, comprehensive operation manuals, and should be operable from a DC power source. It should be capable of measuring: dissolved oxygen levels in the range of 0-20 mg/L and 0-200% saturation; and a temperature of 0-45 degrees Celsius. It should have a membrane



- electrode with automatic temperature compensation complete with a cable of not less than 35 m in length. Sufficient stocks of spare electrodes and cable should be available for replacement where necessary.
- Turbidity Measurement Equipment The instrument shall be a portable, weatherproof turbidity-measuring instrument complete with comprehensive operation manual. The equipment shall use a DC power source. It shall have a photoelectric sensor capable of measuring turbidity between 0-1000 NTU.
- Salinity Measurement Instrument A portable salinometer capable of measuring salinity in the range of 0-40 ppt should be provided for measuring salinity of the water at each monitoring location.
- Water Depth Detector A portable, battery-operated echo sounder should be used for the determination of water depth at each designated monitoring station. A detector affixed to the bottom of the works boat, if the same vessel is to be used throughout the monitoring programme, is preferred.
- **Positioning Device** hand-held or boat-fixed type digital Global Positioning System (GPS) with way point bearing indication or other equipment instrument of similar accuracy, should be provided and used during water quality monitoring to ensure the monitoring vessel is at the correct location before taking measurements.
- Water Sampling Equipment A water sampler, consisting of a transparent PVC or glass cylinder of not less than two liters, which can be effectively sealed with cups at both ends, should be used. The water sampler should have a positive latching system to keep it open and prevent premature closure until released by a messenger when the sampler is at the selected water depth.
- 3.5.4 Equipment used for water quality impact monitoring is listed in *Table 3-8*.

**Table 3-8** Water Monitoring Equipment

Equipment	Model	
A Digital Global Positioning System	GPS12 Garmin	
Water Depth Detector	Eagle Sonar CUDA 300	
Water Sampler	A 2-litre transparent PVC cylinder with latex cups at both ends	
Thermometer & DO meter	YSI ProDSS Digital Sampling System Water Quality Meter	
pH meter		
Turbidimeter	1 St F10D35 Digital Sampling System water Quanty Meter	
Salinometer		
Sample Container	High density polythene bottles (provided by laboratory)	
Storage Container	'Willow' 33-litter plastic cool box with Ice pad	

## 3.6 MONITORING PROCEDURES Air Quality

#### 1-hour TSP

- 3.6.1 The 1-hour TSP monitor was a brand named "Sibata LD-3 Laser Dust monitor Particle Mass Profiler & Counter" which is a portable, battery-operated laser photometer. The 1-hour TSP meter provides a real time 1-hour TSP measurement based on 90° light scattering. The 1-hour TSP monitor consists of the following:
  - (a.) A pump to draw sample aerosol through the optic chamber where TSP is measured;
  - (b.) A sheath air system to isolate the aerosol in the chamber to keep the optics clean for maximum reliability; and
  - (c.) A built-in data logger compatible with Windows based program to facilitate data collection, analysis and reporting.

#### 24-hour TSP

- 3.6.2 The equipment used for 24-hour TSP measurement is TISCH, Model TE-5170 TSP High Volume Air Sampler, which complied with *EPA Code of Federal Regulation, Appendix B to Part 50*. The High Volume Air Sampler (HVS) consists of the following:
  - (a.) An anodized aluminum shelter;



- (b.) A 8"x10" stainless steel filter holder;
- (c.) A blower motor assembly;
- (d.) A continuous flow/pressure recorder;
- (e.) A motor speed-voltage control/elapsed time indicator;
- (f.) A 7-day mechanical timer, and
- (g.) A power supply of 220v/50 Hz
- 3.6.3 For HVS for 24-hour TSP monitoring, the HVS is mounted in a metallic cage with a top for protection and also it is sat on the existing ground or the roof of building. The flow rate of the HVS between 0.6m³/min and 1.7m³/min will be properly set in accordance with the manufacturer's instruction to within the range recommended in *EPA Code of Federal Regulation, Appendix B to Part 50*. Glass Fiber Filter 8" x 10" of TE-653 will be used for 24-Hour TSP monitoring and would be supplied by laboratory. The general procedures of sampling are described as below:-
  - A horizontal platform with appropriate support to secure the samples against gusty wind should be provided;
  - No two samplers should be placed less than 2 meters apart;
  - The distance between the sampler and an obstacle, such as building, must be at least twice the height that the obstacle protrudes above the sample;
  - A minimum of 2 meters of separation from any supporting structure, measured horizontally is required;
  - Before placing any filter media at the HVS, the power supply will be checked to ensure the sampler work properly;
  - The filter paper will be set to align on the screen of HVS to ensure that the gasket formed an air tight seal on the outer edges of the filter. Then filter holder frame will be tightened to the filter hold with swing bolts. The holding pressure should be sufficient to avoid air leakage at the edge.
  - The mechanical timer will be set for a sampling period of 24 hours (00:00 mid-night to 00:00 mid-night next day). Information will be recorded on the field data sheet, which would be included the sampling data, starting time, the weather condition at current and the filter paper ID with the initial weight;
  - After sampling, the filter paper will be collected and transfer from the filter holder of the HVS to a sealed envelope and sent to a local HOKLAS accredited laboratory for quantifying.
- 3.6.4 All the sampled 24-hour TSP filters will be kept in normal air conditioned room conditions, i.e. 70% HR (Relative Humidity) and 25°C, for six months prior to disposal.
- 3.6.5 The HVS used for 24-hour TSP monitoring will be calibrated in two months interval for in accordance with the manufacturer's instruction using the NIST-certified standard calibrator (Tisch Calibration Kit Model TE-5025A) to establish a relationship between the follow recorder meter reading in cfm (cubic feet per minute) and the standard flow rate, Qstd, in m³/min. Motor brushes of HVS will be regularly replaced. The calibration certificates of the air quality monitoring equipment used for the impact monitoring and the HOKLAS accredited certificate of laboratory was provided in Appendix G.

## **Noise Monitoring**

- 3.6.6 As referred to in the Technical Memorandum (TM) issued under the NCO, sound level meters in compliance with the International Electrotechnical Commission Publications 651:1979 (Type 1) and 804:1985 (Type 1) specifications shall be used for carrying out the noise monitoring. Immediately prior to and following each noise measurement the accuracy of the sound level meter shall be checked using an acoustic calibrator generating a known sound pressure level at a known frequency. Measurements may be accepted as valid only if the calibration levels from before and after the noise measurement agree to within 1.0 dB.
- 3.6.7 All noise measurements will be performed with the meter set to FAST response and on the



A-weighted equivalent continuous sound pressure level (Leq). Leq $_{(30 \text{ min})}$  in six consecutive Leq $_{(5 \text{ min})}$  measurements will be used as the monitoring parameter for the time period between 07:00-19:00 hours on weekdays throughout the construction period.

- 3.6.8 The sound level meter will be mounted on a tripod at a height of 1.2 m and placed at the assessment point and oriented such that the microphone is pointed to the site with the microphone facing perpendicular to the line of sight. The windshield will be fitted for all measurements. Where a measurement is to be carried out at a building, the assessment point would normally be at a position 1 m from the exterior of the building façade. Where a measurement is to be made for noise being received at a place other than a building, the assessment point would be at a position 1.2 m above the ground in a free-field situation, i.e. at least 3.5 m away from reflective surfaces such as adjacent buildings or walls.
- 3.6.9 Immediately prior to and following each noise measurement the accuracy of the sound level meter will be checked using an acoustic calibrator generating a known sound pressure level at a known frequency. Measurements will be accepted as valid only if the calibration level from before and after the noise measurement agrees to within 1.0 dB.
- 3.6.10 Noise measurements will not be made in fog, rain, wind with a steady speed exceeding 5m/s or wind with gusts exceeding 10m/s. The wind speed will be checked with a portable wind speed meter capable of measuring the wind speed in m/s.
- 3.6.11 The sound level meter and calibrator are calibrated and certified by a laboratory accredited under HOKLAS or any other international accreditation scheme at yearly basis. The calibration certificates of noise monitoring equipment used for the impact monitoring was provided in Appendix G.

#### **Marine Water Quality**

- 3.6.12 Marine water quality monitoring would be conducted at all designated locations in accordance with Table 7.1 of the approved EM&A Manual. The procedures of water sampling, in-situ measurement and chemical analysis are described as below:
  - A Global Positioning System (GPS) will be used to ensure that the correct location was selected prior to sample collection. A portable, battery-operated echo sounder was used for the determination of water depth at each designated monitoring station.
  - The marine water sampler will be lowered into the water body at a predetermined depth. The trigger system of the sampler is activated with a messenger and opening ends of the sampler are closed accordingly then the sample of water is collected.
  - During the sampling, the sampling container will be rinsed to use a portion of the marine water sample before the water sample is transferred to the container. Upon sampling completion, the container will be sealed with a screw cap.
  - Before the sampling process, general information such as the date and time of sampling, weather condition and tidal condition as well as the personnel responsible for the monitoring will be recorded on the monitoring field data sheet.
  - In-situ measurement including water temperature, turbidity, dissolved oxygen, salinity, pH and water depth will be recorded at the identified monitoring station and depth. At each station, marine water samples will be collected at three depths: 1m below water surface, 1m above sea bottom and at mid-depth when the water depth exceeds 6m. Samples at 1m below water surface and 1m above sea bottom will be collected when the water depth is between 3m and 6m. And sample at mid-depth will be taken when the water depth is below 3m.
  - For the in-situ measurement, two consecutive measurements of sampling depth, temperature, dissolved oxygen, salinity, turbidity and pH concentration will be measured at the sea. The YSI ProDSS Multifunctional Meter will be retrieved out of the water after the first measurement and then re-deployed for the second measurement. Where the difference in the value between the first and second readings of each set is more than 25% of the value of the first reading, the reading is discarded and further readings is taken.
  - Marine water sample will be collected by using a water sampler. The high-density polythene



bottles will be filled after the water sample collected from the sea. Before the water sample being fills into the sampling bottles, the sampling bottles will be pre-rinsed with the same water sample. The sampling bottles will then be packed in cool-boxes (cooled at 4°C without being frozen), and delivered to HOKLAS accredited laboratory for the chemical analysis as followed APHA *Standard Methods for the Examination of Water and Wastewater* 19ed 2540D, unless otherwise specified.

3.6.13 Before each round of monitoring, the dissolved oxygen probe will be calibrated by wet bulb method; a zero check in distilled water will be performed with the turbidity and salinity probes. The turbidity probe also will be checked with a standard solution of known NTU and known value of the pH standard solution were used to check the accuracy of pH value before each monitoring day. Moreover, all in-situ measurement equipment used marine water monitoring will be calibrated at three months interval.

#### Laboratory Analysis

3.6.14 All water samples included the duplicate samples, was tested with chemical analysis as specified in the EM&A Manual by a HOKALS accredited laboratory - ALS Technichem (HK) Pty Ltd. The chemicals analysis method and reporting limit show *Table 3-9*.

Table 3-9 Testing Method and Reporting Limit of the Chemical Analysis

Parameter	ALS Method Code	In-house Method Reference (1)	Reporting Limit
Total Suspended Solids	EA025	APHA 2540D	1 mg/L

Note:

- 1. The exact method shall depend on the laboratory accredited method. APHA = Standard Methods for the Examination of Water and Wastewater by the American Public Health Association.
- 3.6.15 The determination works will start within 24 hours after collection of the water samples or within the holding time as advised by the laboratory.

## **Meteorological Information**

- 3.6.16 The meteorological information including wind direction, wind speed, humidity and temperature etc. of impact monitoring is extracted from the closest Tseung Kwan O Hong Kong Observatory Station. Moreover, the data of rainfall and air pressure would be extracted from King's Park Station.
- 3.6.17 For marine water quality monitoring, tidal information would be referred to tide gauge at Tai Miu Wan

#### 3.7 DETERMINATION OF ACTION/LIMIT (A/L) LEVELS

3.7.1 The baseline results form the basis for determining the environmental acceptance criteria for the impact monitoring. A summary of the Action/Limit (A/L) Levels for air quality, construction noise and water quality are shown in *Tables 3-10*, *3-11* and *3-12* respectively.

Table 3-10 Action & Limit Levels of Air Quality (1-Hour & 24-Hr TSP)

Manitaring Station	Action Level (μg /m³)		Limit Level (μg/m³)	
Monitoring Station	1-Hour TSP	24-Hr TSP	1-Hour TSP	24-Hr TSP
AM2	278	NA	500	NA
AM4	278	NA	500	NA
AM5	NA	190	NA	260
Note: 1-Hour & 24-Hr	ote: 1-Hour & 24-Hr TSP of Action Level = $(Average \ Baseline \ Results \times 1.3 + Limit \ level)/2$			



Table 3-11 Action and Limit Levels for Construction Noise, dB(A)

Monitoring Location	Action Level	Limit Level	
	Time Period: 0700-1900 hours on normal weekdays (Leq30min)		
CNMS-1	When one or more documented complaints are received	75 dB(A)	
CNMS-2 CNMS-5	Time Period: 1900-2300 ho	ours on all days (Leq15min)	
	When one or more documented complaints are received	<i>55</i> dB(A)	

#### Remarks:

- 1. Construction noise monitoring will be resumed at the designated locations CNMS-2, CNMS-3 and CNMS4 once they are available and permission are granted;
- 2. The designated locations CNMS-2 and CNMS-3 are located at residential building which are still under construction, Limit Level of 75dB(A) will be adopted until they are occupied;
- 3. The designated location CNMS-4 is located at planned school and still not yet to construction. When the school occupied and operated, Limit Level of 70dB(A) should be adopted and should be reduced to 65dB(A) during examination period; and
- 4. If construction works are required during restricted hours, the conditions stipulated in the construction noise permit issued by the Noise Control Authority shall be followed.

Table 3-12 Action and Limit Levels for Water Quality

14510012	Action and Limit Levels for Water Quanty				
Monitoring	Depth Average of SS (mg/L)				
Station	Action Level		Li	imit Level	
CC1	7.8	OR 120% of upstream control	9.3	OR 130% of upstream control	
CC2	9.0	station at the same tide of the same day	9.2	station at the same tide of the same day	
CC3	8.2	(Control Station C3	9.0	(Control Station C3	
CC4	13.8	at Ebb tide and Control Station C4 at	15.4	at Ebb tide and Control Station C4 at	
CC13	8.9	Flood tide), whichever is higher	10.3	Flood tide) , whichever is higher	
SWI1	8	mg/L		10 mg/L	
		Dissolved Ovy	gon (mg/L)		
Monitoring	Dissolved Oxygen (mg Depth Average of Surface and Mid-depth			Bottom	
Location	Location		Action Leve		
CC1	5.8	Limit Level 5.7	5.3	5.2	
CC2	5.8	5.7	5.3	5.1	
CC3	5.5	5.4	4.9	4.7	
CC4	5.7	5.7	5.5	5.4	
CC13	5.6	5.5	5.3	5.2	
SWI1	5.4	4.8	5.1	5.0	
				1	
Monitoring		Depth Average of T	<b>Surbidity (NTU</b>		
Location	Actio	on Level	Li	imit Level	
CC1	5.8	<b>OR</b> 120% of	6.0	<b>OR</b> 130% of	
CC2	4.6	upstream control station at the same	5.5	upstream control station at the same	
CC3	4.8	tide of the same day	5.4	tide of the same day	
CC4	6.1	(Control Station C3 at Ebb tide and	7.1	(Control Station C3 at Ebb tide and	
CC13	6.0	Control Station C4 at Flood tide),	6.3	Control Station C4 at Flood tide),	
SWI1	6.1	whichever is higher	7.1	whichever is higher	



- 3.7.2 Should non-compliance of the environmental quality criteria occurs, remedial actions will be triggered according to the Event and Action Plan which presented in *Appendix E*.
- 3.8 DATA MANAGEMENT AND DATA QA/QC CONTROL
- 3.8.1 All monitoring data will be handled by the ET's in-house data recording and management system. The monitoring data recorded in the equipment will be downloaded directly from the equipment at the end of each monitoring day. The downloaded monitoring data will input into a computerized database properly maintained by the ET. The laboratory results will be input directly into the computerized database and checked by personnel other than those who input the data.
- 3.8.2 For monitoring parameters that require laboratory analysis, the local laboratory shall follow the QA/QC requirements as set out under the HOKLAS scheme for the relevant laboratory tests.



## 4. AIR QUALITY MONITORING

#### 4.1 GENERAL

- 4.1.1 As notified that Lohas Park Package 6 was available for resident occupation in late January 2021, air quality monitoring at designated monitoring location AM2 was therefore commenced in February 2021. Since the installation of High Volume Sampler for 24-Hour TSP monitoring is under review by Property Management Team of Lohas Park Package 6, the 24-Hour TSP at designated monitoring location AM2 will be commenced once approval was obtained.
- 4.1.2 In the Reporting Period, 1-Hour TSP monitoring was performed at designated monitoring location AM2 and interim alternative monitoring locations AM4, and 24-Hr TSP of air quality monitoring was performed at interim alternative monitoring locations AM5. The air quality monitoring schedule is presented in *Appendix F*.
- 4.1.3 Valid calibration certificates of monitoring equipment are shown in *Appendix G* and the monitoring results are summarized in the following sub-sections

#### 4.2 RESULTS OF AIR QUALITY MONITORING IN THE REPORTING MONTH

4.2.1 During the Reporting Period, 30 sessions of 1-hour TSP and 6 sessions of 24-hours TSP monitoring were carried out and the monitoring results are summarized in *Table 4-1* and *Table 4-2*. The detailed 24-hour TSP monitoring data are presented in *Appendix H* and the relevant graphical plots are shown in *Appendix I*.

Table 4-1 1-Hour TSP Air Quality Impact Monitoring Results for AM4 and 24-Hour TSP Air Quality Impact Monitoring Results for AM5

Al	AM5			AM4		
24-Hr TS	SP (μg/m <sup>3</sup> )		1-Hour TSP (µg/m³)			
Date	Meas. Result	Date	Start Time	1st Meas.	2 <sup>nd</sup> Meas.	3 <sup>rd</sup> Meas.
1-Mar-21	92	3-Mar-21	10:08	65	74	70
6-Mar-21	79	9-Mar-21	10:03	72	77	68
12-Mar-21	89	15-Mar-21	13:46	69	61	65
18-Mar-21	78	20-Mar-21	9:27	68	67	71
24-Mar-21	157	26-Mar-21	14:29	76	65	72
30-Mar-21	55					
Average (Range)	92 (55 – 157)	Aver (Ran	•		69 (61 – 77)	

Table 4-2 1-Hour TSP Air Quality Impact Monitoring Results for AM2

		AM	2	
		1-Hour TSP	$(\mu g/m^3)$	
Date	Start Time	1st Meas.	2 <sup>nd</sup> Meas.	3 <sup>rd</sup> Meas.
3-Mar-21	9:38	71	74	65
9-Mar-21	9:15	70	74	78
15-Mar-21	13:16	66	72	63
20-Mar-21	13:00	76	83	80
26-Mar-21	14:00	85	74	79
Avera (Rang			74 (63 – 85)	

- 4.2.2 As shown in *Table 4-1* and *Table 4-2*, all the 1-hour TSP and 24-hour TSP monitoring results were below the Action / Limit Levels. No Notification of Exceedance (NOE) was issued in this Reporting Period.
- 4.2.3 The meteorological data during impact monitoring period is summarized in *Appendix J*.



#### 5. CONSTRUCTION NOISE MONITORING

#### 5.1 GENERAL

- 5.1.1 As notified that Lohas Park Package 6 was available for resident occupation in late January 2021, construction noise monitoring at designated monitoring location CNMS-2 was therefore commenced in February 2021.
- 5.1.2 In the Reporting Period, construction noise quality monitoring was performed at designated monitoring location **CNMS-1 & CNMS-2**, and interim alternative monitoring location **CNMS-5**. The construction noise monitoring schedule is presented in *Appendix F*.
- 5.1.3 Valid calibration certificates of monitoring equipment is shown in *Appendix G* and the construction noise monitoring results are summarized in the following sub-sections:

#### 5.2 RESULTS OF NOISE MONITORING

5.2.1 12 sessions of daytime construction noise monitoring were performed at both the designated monitoring location CNMS-1 & CNMS-2 and the interim alternative location CNMS-5 in the reporting period. The daytime noise monitoring results are summarized in *Table 5-1* to *Table 5-3*. The detailed noise monitoring data are presented in *Appendix H* and the relevant graphical plots are shown in *Appendix I*.

Table 5-1 Daytime Construction Noise Impact Monitoring Results at CNMS-1

Date	Time	Measurement Result (dB(A))		
Date	Time	L <sub>eq30min</sub>	Façade Correction	
3-Mar-21	10:32	60.8	NA	
9-Mar-21	9:41	69.4	NA	
15-Mar-21	14:04	68.5	NA	
26-Mar-21	13:48	70.1	NA	

Table 5-2 Daytime Construction Noise Impact Monitoring Results at CNMS-2

Data	T:	Measurement Result (dB(A))	
Date	Time	L <sub>eq30min</sub>	Façade Correction
3-Mar-21	9:45	62.0	NA
9-Mar-21	10:27	66.5	NA
15-Mar-21	13:10	70.5	NA
26-Mar-21	14:37	66.6	NA

Table 5-3 Daytime Construction Noise Impact Monitoring Results at CNMS-5

Data	Timo	Measurement Result (dB(A))		
Date	Time	L <sub>eq30min</sub>	Façade Correction	
3-Mar-21	13:05	62.7	NA	
9-Mar-21	13:49	61.5	NA	
15-Mar-21	14:52	67.4	NA	
26-Mar-21	15:22	63.6	NA	

- 5.2.2 As shown in *Table 5-1* to *Table 5-3*, all the measured results were below 75dB(A) of the acceptance criteria. No adverse weather condition which may affect the monitoring result was encountered during the course of noise monitoring in the reporting period.
- 5.2.3 No evening noise monitoring was carried out at both the designated monitoring location CNMS-1 & CNMS-2, and the interim alternative location CNMS-5.



## 6. WATER QUALITY MONITORING

## 6.1 GENERAL

- 6.1.1 According to the approved EM&A Manual Section 7.6.1, the impact marine water quality monitoring work shall be carried out during the CBL piling and pile excavation works (marine construction activity) of the Project. Impact marine water quality monitoring was commenced in December 2018 when CBL piling and pile excavation works started.
- As confirmed, all the marine piling and piling excavation work were completed in January 2020 and all pile cap installation work was completed in mid-March 2020. Due to the marine construction works that requires marine water quality monitoring as stated in the EM&A Manual were completed, the impact water quality monitoring was ceased with effect from 1 May 2020 and IEC has no particular comment on this arrangement.
- 6.1.3 No impact water quality monitoring was therefore carried out in the reporting period.



#### 7. WASTE MANAGEMENT

## 7.1 GENERAL WASTE MANAGEMENT

7.1.1 Waste management would be carried out by an on-site Environmental Officer or an Environmental Consultant from time to time.

#### 7.2 RECORDS OF WASTE QUANTITIES

- 7.2.1 All types of waste arising from the construction work are classified into the following:
  - Construction & Demolition (C&D) Material;
  - Chemical Waste; and
  - General Refuse
- 7.2.2 According to the information provided by Contractor of Contract 1 and Contract 2, waste disposal was made in the Reporting period are summarized in *Tables 7-1* and *7-2*.

Table 7-1 Summary of Quantities of Inert C&D Materials

	Contract 1		Contract 2	
Type of Waste	Quantity	Disposal Location	Quantity	Disposal Location
Total C&D Materials (Inert) ('000m <sup>3</sup> )	0.060	-	2.449	-
Reused in this Contract (Inert) ('000m <sup>3</sup> )	0	-	0	-
Reused in other Projects (Inert) ('000m <sup>3</sup> )	0	ı	0	-
Disposal as Public Fill (Inert) ('000m <sup>3</sup> )	0.060	TKO 137	2.449	TKO 137
Imported Fill ('000m <sup>3</sup> )	0	-	0	-

Table 7-2 Summary of Quantities of C&D Wastes

	Cont	ract 1	Contract 2	
Type of Waste	Quantity	Disposal Location	Quantity	Disposal Location
Recycled Metal ('000kg)	0	-	0.006	Collected by licensed collector
Recycled Paper / Cardboard Packing ('000kg)	0.099	Collected by paper recycling company	0.070	Collected by paper recycling company
Recycled Plastic ('000kg)	0	-	0.030	Collected by licensed collector
Chemical Wastes ('000kg)	0	-	0	-
General Refuses ('000m³)	0.512	NENT	0.026	NENT

7.2.3 The Monthly Summary Waste Flow Table of the Contracts 1 and Contract 2 are shown in *Appendix K*.



#### 8. SITE INSPECTION

#### **8.1** REQUIREMENTS

8.1.1 According to the approved EM&A Manual, the environmental site inspection shall be formulation by ET Leader. Weekly environmental site inspections should carry out to confirm the environmental performance.

## **8.2** FINDINGS / DEFICIENCIES DURING THE REPORTING MONTH Contract 1

- 8.2.1 In this Reporting Month, weekly joint site inspection to evaluate site environmental performance for the *Contract 1* was carried out by the Project Consultant, ET and the Contractor on 4, 9, 17, 24 & 31 March 2021. Moreover, the Independent Environmental Checker (IEC) monthly site inspection was conducted on 9 March 2021.
- 8.2.2 The findings / deficiencies of *Contract 1* that observed during the weekly site inspection are listed in *Table 8-1* and the site layout plan was provided in **Appendix A**.

**Table 8-1** Site Observations of the Contract 1 (Contract No. NE/2017/07)

Date	Findings / Deficiencies	Follow-Up Status
4 March 2021	Observation:  Drip tray should be provided for chemicao stroage on-site.(Portion II, W1)	Chemical storage on-site was removed.
9 March 2021	Observation:  • Stagnant water cumulated inside the I beam should be cleaned to prevent mosquito breeding. (Portion II, W1)  • Drip tray should be provided for chemical storage on-site. (Work Area A)	<ul> <li>Stagnant water cumulated inside the I beam was cleaned to prevent mosquito breeding.</li> <li>Drip tray was provided for chemical storage on-site.</li> </ul>
17 March 2021	No adverse environmental issue was observed.	• NA
24 March 2021	No adverse environmental issue was observed.	• NA
31 March 2021	Observation: Drip tray should be provided for cheimcal storage on-site. (Work Area A)	Chemical storage on-site was removed.

#### Contract 2

- 8.2.3 In this Reporting Month, weekly joint site inspection to evaluate site environmental performance for the *Contract 2* were carried out by the Project Consultant, ET and the Contractor on 4, 9, 17, 24 & 31 March 2021. Moreover, the Independent Environmental Checker (IEC) monthly site inspection was conducted on 9 March 2021.
- 8.2.4 The findings / deficiencies of *Contract 2* that observed during the weekly site inspection are listed in *Table 8-2* and the site layout plan was provided in *Appendix A*.

**Table 8-2** Site Observations of the Contract 2 (Contract No. NE/2017/08)

Date	Findings / Deficiencies	Follow-Up Status
4 March 2021	No adverse environmental issue was observed.	• NA
9 March 2021	Observation:  NRMM label should be displayed for NRMM unsing on-site. (Portion VI)  Waste skip should be covered to	for the road work machine.



Date	Findings / Deficiencies	Follow-Up Status
	prevent the waste storage inside blowing out during the windy season. (Portion VI)  General refuse storage on-site should be cleaned more frequency. (Portion III)	<ul> <li>by tarpaulin sheet.</li> <li>General refuse have been removed.</li> </ul>
17 March 2021	Observation:  • Proper dust mitigation should be provided for excavation works to reduce dust impact. (Portion VI)	Watering has been provided for excavation works and haul work to reduce dust impact.
24 March 2021	Observation:  • Proper dust mitigation should be provided for stockpile storage on-site.  (Portion VI)	The stockpile has been removed.
31 March 2021	Observation: Drip tray should be provided for chemical storage on-site.(Portion VI)	Chemical containers have been removed.

#### 8.3 IMPLEMENTATION STATUS OF SURFACE RUNOFF MITIGATION MEASURES

8.3.1 During the inspection of the reporting month, implementation of surface runoff mitigation measures were observed in both Contracts. The surface runoff mitigation measures observed during the weekly site inspection of Contract 1 and Contract 2 are summarized below and the photo recorded was provided in **Appendix L**.

## Contract 1 (Contract No. NE/2017/07)

- 8.3.2 The surface runoff mitigation measures of Contract 1 implemented in this Reporting Period are:-
  - Treatment facilities was installed at site to treat the site generated water prior discharge.

## Contract 2 (Contract No. NE/2017/08)

- 8.3.3 The surface runoff mitigation measures of Contract 2 implemented in this Reporting Period are:-
  - Treatment facilities was installed at site to treat the site generated water prior discharge.
- 8.3.4 Overall, the surface runoff mitigation measures of Contract 1 and Contract 2 observed during the inspection of the reporting period are efficient.



#### 9. LANDFILL GAS MONITORING

#### 9.1 GENERAL REQUIREMENT

- 9.1.1 Pursuant to Section 13 of the Project's EM&A Manual, landfill gas monitoring shall perform during excavation work within the 250m Consultation Zone of Tseung Kwan O Stage II & III Landfill. For landfill gas monitoring requirements, pre entry and routine measurement shall be undertaken in accordance with the *Factories and Industrial Undertaking (Confined Spaces) Regulation*.
- 9.1.2 According to Environmental Mitigation Implementation Schedule (EMIS) S14.7.6, portable monitoring equipment can be used to conduct landfill gas monitoring. Moreover, the frequency and areas to be monitored should be set down prior to commencement of the works either by the Safety Officer or by an appropriately qualified person.

#### 9.2 LIMIT LEVELS AND EVENT AND ACTION PLAN

9.2.1 In event of the trigger levels specified in Table 14.6 of the EIA report being exceeded, a person, such as the Safety Officer, shall be nominated, with deputies, to be responsible for dealing with any emergency which may occur due to LFG. In an emergency situation the nominated person, or his deputies, shall have the necessary authority and shall ensure that the confined space is evacuated and the necessary works implemented for reducing the concentrations of gas. The Limit levels and relevant Action Plans for landfill gas detected in utilities and any on-site areas following construction is listed in *Table 9-1*.

Table 9-1 Actions in the Event of Landfill Gas Being Detected in Excavations

Parameter	Limit Level	Actions
	>10% LEL (i.e.	Post "No Smoking" signs
	>0.5% by volume)	Prohibit hot works
Methane		• Ventilate to restore methane to <10% LEL
Methane	>20% LEL (i.e.	Stop excavation works
	>1% by volume)	Evacuate personnel/prohibit entry
		• Increase ventilation to restore methane to <10% LEL
	>0.5%	• Ventilate to restore carbon dioxide to <0.5%
Carbon	>1.5%	Stop excavation works
dioxide		Evacuate personnel/prohibit entry
		• Increase ventilation to restore carbon dioxide to <0.5%
	<19%	Ventilation to restore oxygen >19%
Ovvegon	<18%	Stop excavation works
Oxygen		Evacuate personnel/prohibit entry
		• Increase ventilation to restore oxygen to >19%

9.2.2 In the event of the trigger levels specified in Table 9-1 being exceeded, the Safety Officer shall be responsible for dealing with any emergency which may occur due to landfill gas.

#### 9.3 LANDFILL GAS MONITORING

- 9.3.1 In the Reporting Period, landfill gas monitoring was conducted at the zone Wan O Road which excavation work of Contract 2 was carried out. A Crowcon gas detector was used for the landfill gas monitoring and the valid calibration certificate is presented in **Appendix G**.
- 9.3.2 There were a total of **27** days monitoring were carried by the Safety Officer or an approved and qualified persons. The results of landfill gas measurement are summarized in **Table 9-2**. Moreover, database of monitoring result is attached in **Appendix H**.



Table 9-2 Summary of Landfill Gas Measurement Results

Landfill Gas Action Level	Limit Level	Detectable at LMR		
Parameter	Parameter Action Level	Limit Levei	Min	Max
Methane	>10% LEL (>0.5% v/v)	>20% LEL (>1% v/v)	0.0%	0.0%
Oxygen	<19%	<18%	20.6%	20.8%
Carbon Dioxide	>0.5%	>1.5%	0.0%	0.0%

9.3.3 The measurement results shown that slightly methane and Carbon Dioxide concentration were detected, oxygen concentration measured was over 19.0 %. No exceedance was triggered and therefore no corrective action was required accordingly.



#### 10. ENVIRONMENTAL COMPLAINT AND NON-COMPLIANCE

#### 10.1 ENVIRONMENTAL COMPLAINT, SUMMONS AND PROSECUTION

10.1.1 In the Reporting Period, Five (5) environmental complaint was received with respect to air quality and construction noise arising from the Project. Besides, no summons and prosecution under the EM&A Programme was lodged for the project. Investigation for the complaints was undertaken by the ET and presented below.

#### Complaint received on 16 March 2021

- A complaint was received by CEDD regarding the operation of working barge at Junk Bay at around 7 am in the morning which cause noise nuisance to nearby residents.
- 10.1.3 According to the works schedule of Contract 1, all the marine work conducted between 15 and 20 March 2021 was commenced after 08:00 in the morning. No marine work was conducted between 07:00 and 08:00 from 15 to 20 March 2021 and was confirmed by RSS.
- 10.1.4 The Investigation conducted by the ET revealed that the complaint is not related to the Project since no marine work was carried out by the Contractor of Contract 1 CRBC during the complaint period.

## Complaint received on 17 March 2021

- 10.1.5 A complaint was received by CEDD regarding the construction works near Road D9 which cause dust nuisance to the resident.
- 10.1.6 As advised by the Contractor of Contract 1, no land base construction work was carried out near Road D9 during the complaint period. Besides, as advised by the Contractor of Contract 2, excavation and lateral support (ELS) work was carried out near Lohas Park Phase 2A and excavation work was carried out near Lohas Park Phase 6 during the complaint period.
- 10.1.7 In order to reduce the dust impact to the nearby resident, the Contractor of Contract 2 has provided several dust mitigation measures properly for the construction works at Road D9.
- 10.1.8 The Investigation conducted by the ET revealed that the complaint is related to the Project. However, dust mitigation measure has been provided properly by the Contractor of Contract 2 to minimize the dust nuisance to the residents. Nevertheless, the Contractors were reminded to implement the dust mitigation measures as far as practicable to reduce dust impact to the public.

#### Complaint received on 18 March 2021

- 10.1.9 A complaint was received by EPD regarding the noise nuisance generated by hammering work at Works Area A between 07:00 07:30 on 10 March 2021.
- 10.1.10 According to the works schedule of Contract 1, no construction work was conducted at Works Area A on 10 March 2021 between 07:00 and 08:00 and was confirmed by RSS.
- 10.1.11 The Investigation conducted by the ET revealed that the complaint is not related to the Project since no marine work was carried out by CRBC at Work Area A during the complaint period.

## Complaint received on 18 March 2021

- 10.1.12 A complaint was received by CEDD regarding the noise nuisance generated from the construction area near Ocean Shores Tower 1 at around 7 am on 21 February 2021 which cause noise nuisance to nearby residents.
- 10.1.13 According to the works schedule of Contract 1, no marine work was conducted between 07:00 and 08:00 on 21 February 2021. In addition, all the marine works conducted recently around the complaint period (i.e. between 17 and 24 February 2021) were commenced after 08:00 in the morning and was confirmed by RSS.
- 10.1.14 The Investigation conducted by the ET revealed that the complaint is not related to the Project since no marine work was carried out by the Contractor of Contract 1 CRBC during the complaint



period.

## Complaint received on 21 March 2021

- 10.1.15 A complaint was received by 1823 regarding the operation of marine work at Junk Bay on 21 March 2021 Sunday.
- 10.1.16 According to the works schedule of Contract 1, no marine work was conducted on 21 March 2021 and was confirmed by RSS.
- 10.1.17 The Investigation conducted by the ET revealed that the complaint is not related to the Project since no marine work was carried out by the Contractor of Contract 1 CRBC during the complaint period.
- 10.1.18 The statistical summary table of environmental complaint is presented in *Tables 10-1*, *10-2* and *10-3*.

**Table 10-1** Statistical Summary of Environmental Complaints

Donauting Davied	Contract	Environmental Complaint Statistics		
Reporting Period	Contract	Frequency	Cumulative	<b>Complaint Nature</b>
1 – 31 March 2021	1	4	16	Noise
1 – 31 March 2021	2	1	9	Air

Table 10-2 Statistical Summary of Environmental Summons

Donouting Dowled	Contract	Environmental Summons Statistics		
Reporting Period	Contract	Frequency	Cumulative	<b>Summons Nature</b>
1 – 31 March 2021	1	0	0	NA
1 – 31 March 2021	2	0	0	NA

**Table 10-3** Statistical Summary of Environmental Prosecution

Reporting Period	Contract	Environmental Prosecution Statistics		
	Contract	Frequency	Cumulative	<b>Prosecution Nature</b>
1 – 31 March 2021	1	0	0	NA
1 – 31 March 2021	2	0	0	NA



#### 11. IMPLEMENTATION STATUS OF MITIGATION MEASURES

## 11.1 GENERAL REQUIREMENTS

- 11.1.1 The environmental mitigation measures that recommended in the Implementation Schedule for Environmental Mitigation Measures (ISEMM) in the approved EM&A Manual covered the issues of dust, noise, water and waste and they are summarized presented in *Appendix M*.
- 11.1.2 The Contractors had been implementing the required environmental mitigation measures according to the Environmental Monitoring and Audit Manual subject to the site condition. Environmental mitigation measures generally implemented by the Contractors in this Reporting Month are summarized in *Table 11-1* and photo record of water mitigation measure was provided in **Appendix L**.

Table 11-1 Environmental Mitigation Measures in the Reporting Month

Table 11-1	Environmental Mitigation Measures in the Reporting Month
Issues	Environmental Mitigation Measures
Construction Noise	• Regularly to maintain all plants, so only the good condition plants were used on-site;
	<ul> <li>If possible, all mobile plants onsite operation has located far from NSRs;</li> <li>When machines and plants (such as trucks) were not in using, it was switched off;</li> <li>Wherever possible, plant was prevented oriented directly the nearby NSRs;</li> <li>Provided quiet powered mechanical equipment to use onsite;</li> <li>Weekly noise monitoring was conducted to ensure construction noise meet the criteria.</li> </ul>
Air Quality	• Stockpile of dusty material was covered entirely with impervious sheeting or sprayed with water so as to maintain the entire surface wet;
	<ul> <li>The construction plants regularly maintained to avoid the emissions of black smoke;</li> </ul>
	The construction plants switched off when it not in use;
	Water spraying on haul road and dry site area was provided regularly;
	• Where a vehicle leaving the works site is carrying a load of dusty materials, the load has covered entirely with clean impervious sheeting; and
	Before any vehicle leaving the works site, wheel watering has been performed.
Water Quality	Debris and refuse generated on-site collected daily;
	Oils and fuels were stored in designated areas;
	The chemical waste storage as sealed area provided;
	• Site hoarding with sealed foot were provided surrounding the boundary of working site to prevent wastewater or site surface water runoff get into public areas; and
	<ul> <li>Portable chemical toilets were provided on-site. A licensed contractor was regularly disposal and maintenance of these facilities.</li> </ul>
	Silt curtain was installed and maintained in accordance with EP condition
Waste and	• Excavated material reused on site as far as possible to minimize off-site disposal.
Chemical	Scrap metals or abandoned equipment should be recycled if possible;
Management	• Waste arising kept to a minimum and be handled, transported and disposed of in a suitable manner;
	• Disposal of C&D wastes to any designated public filling facility and/or landfill
	followed a trip ticket system; and
	• Chemical waste handled in accordance with the Code of Practice on the Packaging, Handling and Storage of Chemical Wastes.
General	<ul> <li>The site is generally kept tidy and clean.</li> <li>Mosquito control is performed to prevent mosquito breeding on site.</li> </ul>

#### 11.2 TENTATIVE CONSTRUCTION ACTIVITIES IN THE COMING MONTH

11.2.1 Tentative construction activities to be undertaken in April 2021 should be included:-

#### Contract 1

- Pile Cap construction work
- Construction of Cast-in situ works for pier E1 and W1
- Installation of Precast V-pier
- 2 stage Pile Cap Casting
- Construct Cast in-situ diaphragm



- Installation of second Batch of Precast Deck
- Install Main Span of Steel Deck

## Contract 2

- Excavation (Portion III,VI)
- Drainage Installation (Portion VI)
- Footing construction(Portion VI)
- Excavation & RC works (Superstructure) (Portion III)
- RC construction for U-trough(Portion III)
- Seawall modification
- ELS & manhole construction at SMH012 &SMH011
- Noise barrier installation(Portion VI)

#### 11.3 IMPACT FORECAST

- 11.3.1 Potential environmental impacts arising from the works of the Contracts 1 and Contract 2 include:
  - Construction waste
  - Air quality
  - Construction noise
  - Water quality
- 11.3.2 Environmental mitigation measures shall be properly implemented and maintained as per the Mitigation Implementation Schedule in **Appendix L** to ensure site environmental performance is acceptable.



#### 12. CONCLUSIONS AND RECOMMENDATIONS

#### 12.1 CONCLUSIONS

- 12.1.1 This is the monthly EM&A report as presented the monitoring results and inspection findings for the reporting period from *I*<sup>st</sup> to *3I*<sup>st</sup> *March 2021*.
- 12.1.2 In the Reporting Period, four (4) construction noise action level exceedance was recorded. Investigation was undertaken by ET. The daytime construction noise action level exceedances triggered was not Project related.
- 12.1.3 In this Reporting Period, no 1-Hour TSP or 24-Hr TSP air quality monitoring exceedance was recorded. No NOE or the associated corrective actions were therefore issued.
- 12.1.4 In the Reporting Period, five (5) environmental complaints were recorded for the Project with respect to dust issue and construction noise arising from the Project. Investigation for the complaints were undertaken by ET and considered that the noise complaints were not Project related and the dust complaint was Project related. Although the dust complaint was considered Project related, dust mitigation measures were found implemented properly by the Contractor and the Contractor was reminded to keep review on the dust mitigation measures implemented reduce to dust nuisance to nearby resident.
- 12.1.5 No notification of summons or prosecution were received and recorded for the Project.

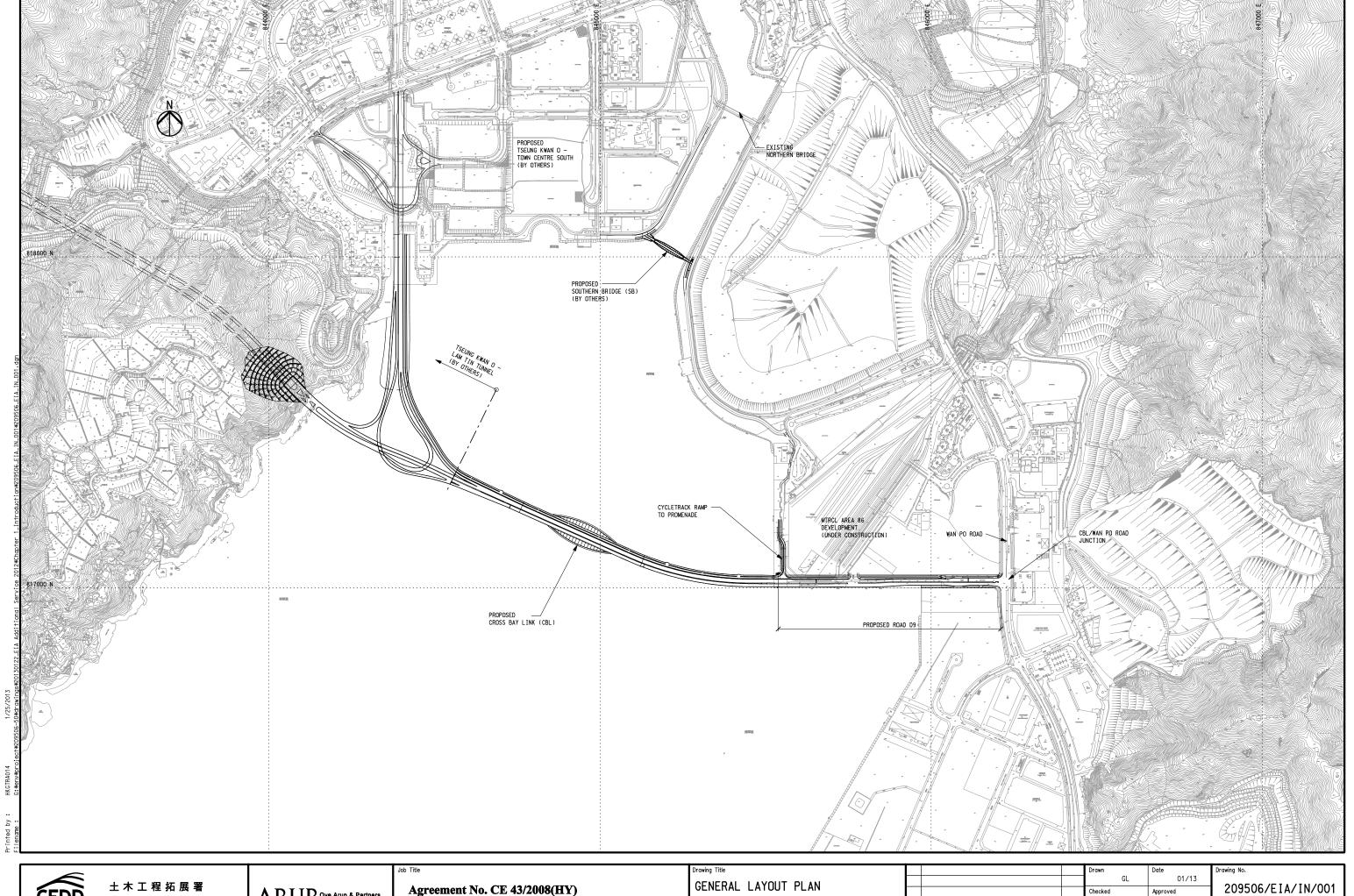
#### 12.2 RECOMMENDATIONS

- 12.2.1 Due to wet season is approaching, the Contractor was reminded that all the works being undertaken must fulfill environmental statutory requirements and to paid attention to water quality mitigation measures to prevent surface runoff into nearby water bodies or public areas.
- 12.2.2 Construction noise would be the key environmental issue as Lohas Park Phase 4 & 6 were already available for resident occupation. The noise mitigation measures such as use of quiet plants and installation of temporary noise barrier at the construction noise predominate area should be fully implemented in accordance with the EM&A requirement.



## Appendix A

**Project Layout Plan** 

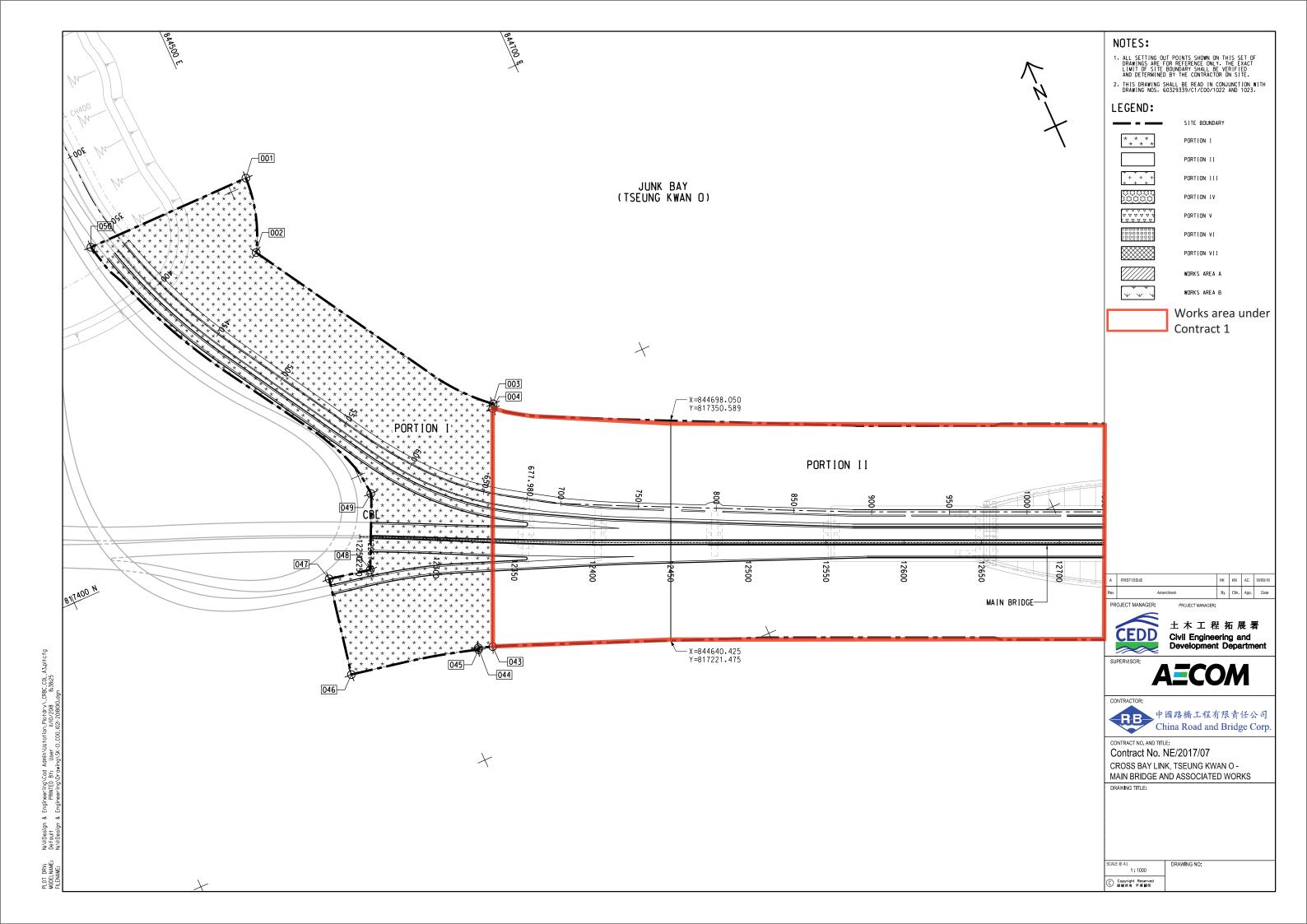


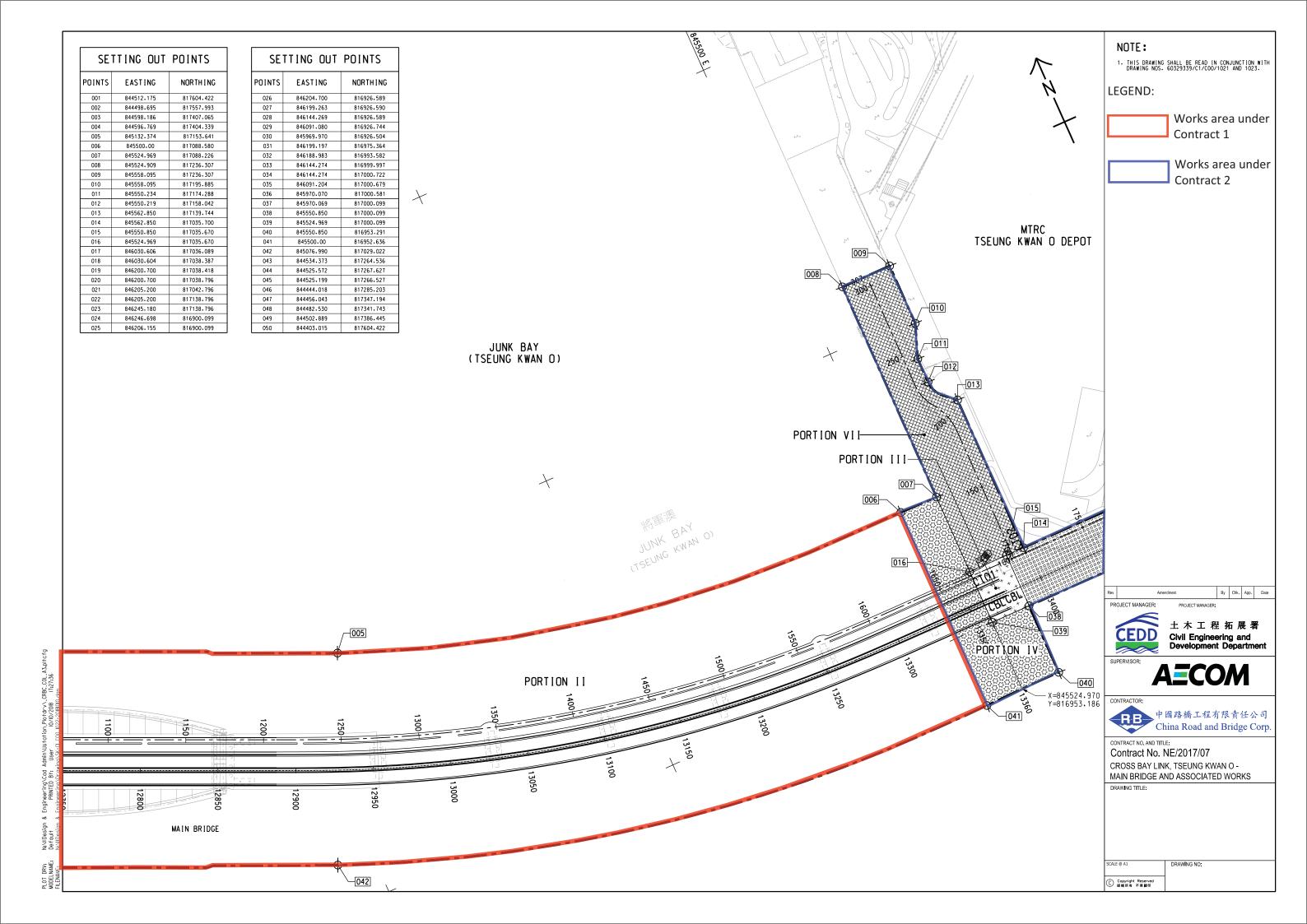
Civil Engineering and Development Department

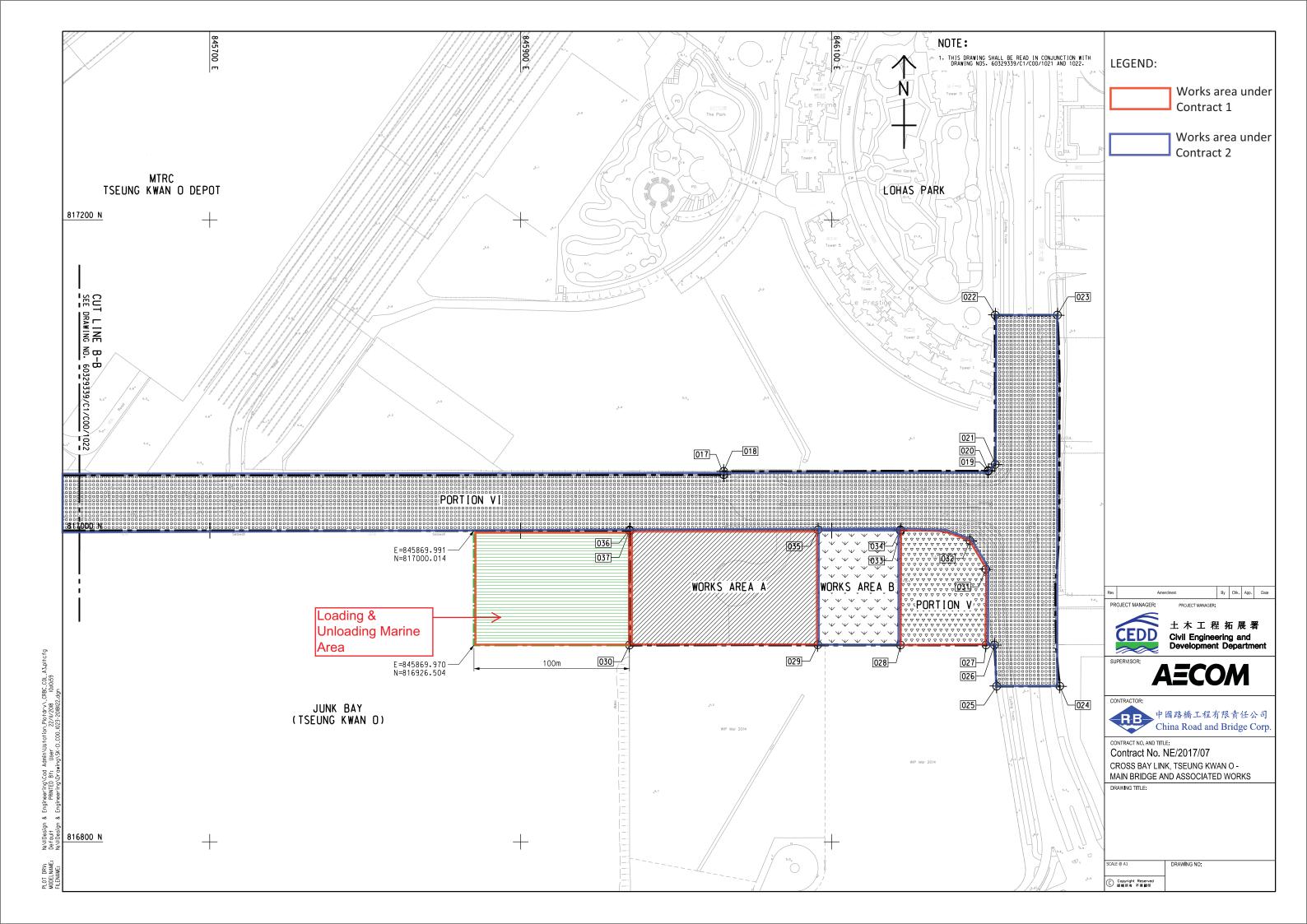
ARUP Ove Arup & Partners Hong Kong Limited

Agreement No. CE 43/2008(HY) Cross Bay Link, Tseung Kwan O – Investigation

B SECOND ISSUE A FIRST ISSUE Scale 1:5000 on A1 & 1:10000 on A3 FINAL







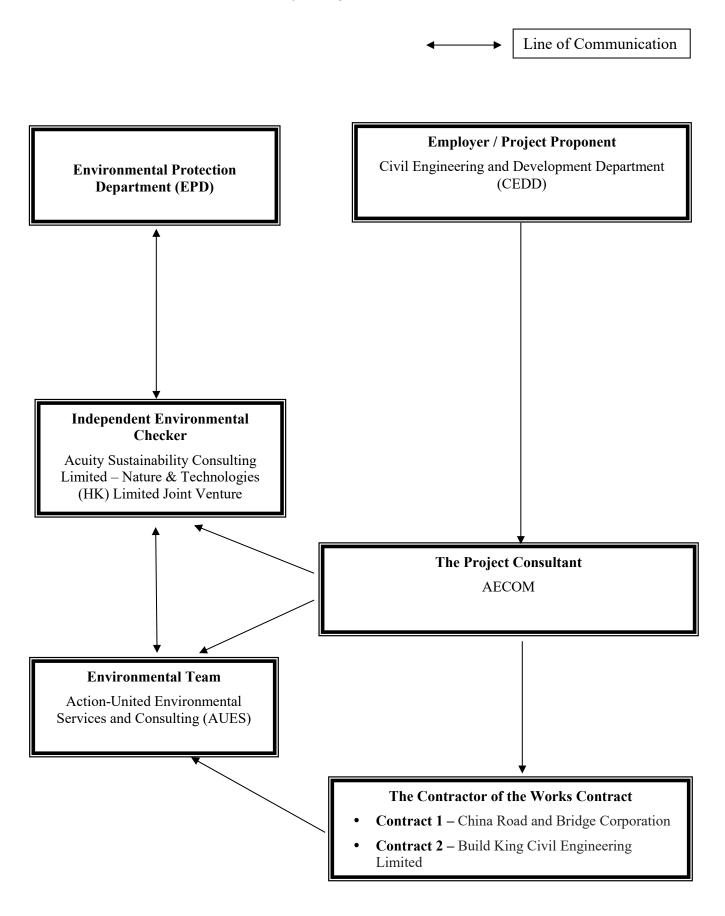


## Appendix B

Project Organization Chart & Contact Details of Key Personnel for the Project



#### **Project Organization Structure**





#### **Contact Details of Key Personnel for the Project**

Organization	Project Role	Name of Key Staff	Tel No.	Fax No.
CEDD	Project Proponent	CK Lam	2301 1398	2714 5174
CEDD	Project Proponent	Sheri Leung	2301 1398	2714 5174
AECOM	Senior Resident Engineer	Jackie Chan	3595 8045	3596 6118
AECOM	Resident Engineer	Kingman Chan	3595 8045	3596 6118
ASC – N&T JV	Independent Environmental Checker	Kevin Li	2698 6833	2698 9383
ASC – N&T JV	Senior Environmental Consultant	Tandy Tse	2698 6833	2698 9383
AUES	Environmental Team Leader	T. W. Tam	2959 6059	2959 6079
AUES	Environmental Consultant	Ben Tam	2959 6059	2959 6079
AUES	Environmental Consultant	Martin Li	2959 6059	2959 6079
CRBC	Site Agent	Raymond Suen	9779 8871	2283 1689
CRBC	Environmental Officer	Calvin So	9724 6254	2283 1689
CRBC	Environmental Supervisor	Lila Lui	9790 5433	2283 1689
Build King	Site Agent	Stephen Leung	9071 7657	TBA
Build King	Environmental Officer	Michael Lam	6476 4299	TBA
Build King	Environmental Supervisor	Kenneth Hung	6170 9304	TBA

#### Legend:

CEDD (Employer) – Civil Engineering and Development Department

AECOM (Project Consultant) – AECOM Asia Co. Ltd.

ASC – N&T JV (IEC) – Acuity Sustainability Consulting Limited – Nature & Technologies (HK) Limited Joint Venture

AUES (ET) – Action-United Environmental Services & Consulting

CRBC (the Main Contractor of the Works Contract 1) – China Road and Bridge Corporation

Build King (the Main Contractor of the Works Contract 2) - Build King Civil Engineering Limited



## **Appendix C**

**3-Month Rolling Construction Programme** 



#### **Contract 1**

Data Date :08-Ma Sheet 1 of 6	r-21 Con	ntract	No.	NE/2017/07	7 Cross B	ay Link, T	Seng Kwa	an O	- Main	Brid	ge and	l Asso	ociat	ed Works	
ctivity ID	Achinj/Name	Original Ren Duration	naining Duration	Start	Planned+Start	Finish	Planned+Finish	Total Float	Activity% Complete	TRA /ar	iance+-+Finish+Dal	21	28	March 2021         April 2021         May 2021           07         14         21         28         04         11         18         25         02         09         16         23         30         06	June 2021 13 20 27
Cross Bay Link,Tse	ung Kwan O Main Bridge and Associated Works - Submission	1446	434	06-Aug-18 A	06-Aug-18	16-May-22	21-Jul-22	344			66				
Executive Summar	, ,	1446	434	06-Aug-18 A	06-Aug-18	16-May-22	21-Jul-22	-93			66				
ESP Section 1 of t ESP10720	he Works- All Works within Portion I of the Site (Entrusted Works of TKOI Viaduct) Pre-drilling Works	0	0	09-Mar-21 09-Mar-21	09-Feb-21 09-Feb-21	16-Sep-21 09-Mar-21	19-Aug-21 21-Mar-21	-47 -10	0%	0	-28 13			Pre-drilling Works	
ESP10740	Piling Works	140	140	26-Mar-21	26-Feb-21	12-Aug-21	15-Jul-21	-55	0%	0	-28	-			
ESP10760	Pile Cap Construction	102	102	07-Jun-21	10-May-21	16-Sep-21	19-Aug-21	-47	0%	0	-28				
	Vorks-All Works within Portion II,III,IV and VI	1240	434	17-Sep-18 A	28-Feb-19	16-May-22	21-Jul-22	-93	070	Ů,	66				
ESP 3ection 2 of 1	CBL Main Bridge and Marine Viaduct	1240	434	17-Sep-18 A	28-Feb-19	16-May-22	21-Jul-22	-93	65%	0	66				
ESP11000	Pier	221	39	16-Mar-20 A	09-Mar-20	16-Apr-21	15-Oct-20	31	82.35%	0	-183	-		Pier	
ESP11020	Main Span (Steel) and Arch Ribs	102	102	12-Apr-21	12-Apr-21	22-Jul-21	22-Jul-21	-34	0%	0	0				
ESP11040	West Side Span Deck	104	104	23-May-21	23-May-21	03-Sep-21	03-Sep-21	-77	0%	0	0				
ESP11060	East Side Span Deck	90	90	23-May-21	23-May-21	20-Aug-21	20-Aug-21	-63	0%	0	0				
ESP11080	Concrete Bridge Decks	395	173	05-Jun-20 A	09-Jul-20	28-Aug-21	07-Aug-21	17	56.2%	0	-21	-			
ESP11160	E&M Works for CBL Main Bridge and Marine Viaduct	434	434	09-Mar-21	09-Feb-21	16-May-22	16-May-22	-93	0%	0	0				
	he Works-All Works within Portion V (CBL E&M Plantroom)	206	49	30-Jul-20 A	15-Aug-20	26-Apr-21	09-Feb-21	201	070	0	-77			▼ ESP Section 5 of the Works-All Works within Portion V (CBL	. F&M Plantroom)
ESP11300	E&M Works and FSD Inspection	159	49	30-Jul-20 A	15-Aug-20	26-Apr-21	20-Jan-21	201	69.18%	0	-96			E&M Works and FSD Inspection	······
ESP11310	Key Date 1- Completion of all Works in Portion V of the Site necessary to comply with the requirements from	0	0			08-Mar-21*	09-Feb-21	-55	0%	0	-28		•	Key Date 1- Completion of all Works in Portion V of the Site necessary to comply with the requirements from FSD and CLP	
Access Date	FSD and CLP	0	0	09-Mar-21	09-Feb-21	09-Mar-21	09-Feb-21	-55			-28			Access Date	
ESP10060	Access Date of Portion I	0	0	09-Mar-21*	09-Feb-21			-55	0%	0	-28			Access Date of Portion I	
Contractual Key D	ates and Section of the Works	0	0	08-Mar-21	08-Feb-21	08-Mar-21	08-Feb-21	-55			-28		,	Contractual Key Dates and Section of the Works	
Key Dates		0	0	08-Mar-21	08-Feb-21	08-Mar-21	08-Feb-21	-55	20/		-28			Key Dates  Ver Date 1. Completion of All Works in Dation V of the City appropriate comply with the programment from ESD and CLD.	
ESP10220	Key Date 1- Completion of all Works in Portion V of the Site necessary to comply with the requirements from FSD and CLP	0	0			08-Mar-21*	08-Feb-21	-55	0%	0	-28			Key Date 1- Completion of all Works in Portion V of the Site necessary to comply with the requirements from FSD and CLP	
Anticipated Key D  Key Dates	ates and Section of the Works	0	0	08-Mar-21 08-Mar-21	09-Feb-21 09-Feb-21	08-Mar-21 08-Mar-21	09-Feb-21 09-Feb-21	-55 -55			-28 -28		,	Anticipated Key Dates and Section of the Works  Key Dates	
ESP11360	Key Date 1- Completion of all Works in Portion V of the Site necessary to comply with the requirements from	0	0	00-iviai-21	07-100-21	08-Mar-21*	09-Feb-21	-55	0%	0	-28			Key Date 1- Completion of all Works in Portion V of the Site necessary to comply with the requirements from FSD and CLP	
Preliminaries, Cor	FSD and CLP tractor's Design & Method Statement Submission & Approval	1215	259	06-Aug-18 A	06-Aug-18	22-Nov-21	02-Dec-21	-24			10				
ESP10400	Temporary Works Design	695	8	13-Aug-18 A	13-Aug-18	16-Mar-21	07-Jul-20	-54	98.85%	0	-252			Temporary Works Design	
ESP10420	Method Statement Submission for Major Construction Works	736	40	27-Aug-18 A	27-Aug-18	17-Apr-21	31-Aug-20	0	94.57%	0	-229			Method Statement Submission for Major Construction Works	
ESP10440	Contractor's Design Submission and Approval	869	135	06-Aug-18 A	06-Aug-18	21-Jul-21	21-Dec-20	56	84.46%	0	-212				
ESP10500	Project Manager's Acceptance of Subcontractors	556	0	14-Aug-18 A	21-Feb-19	09-Mar-21	29-Aug-20	144	100%	0	-191			Project Manager's Acceptance of Subcontractors	
ESP10560	Procurement, Factory Acceptance Test, Delivery and Temporary Storage of Major E&M Equipment	0	0	13-May-20 A	09-Jun-20	09-Mar-21	09-Jun-20	127	0%	0	-273			Procurement, Factory Acceptance Test, Delivery and Temporary Storage of Major E&M Equipment	
ESP10570	Precasting of Precast Shell (TKOI Entrustment Works)	200	200	09-Mar-21	09-Feb-21	24-Sep-21	27-Aug-21	0	0%	0	-28				:
ESP10580	Precasting of Precast Segments (TKOI Entrustment Works)	359	259	16-Sep-20 A	09-Oct-20	22-Nov-21	02-Oct-21	-24	27.86%	0	-51				
ESP10640	Fabrication of Steel Arch Bridge and Side Spans	623	17	30-Aug-19 A	08-Apr-19	25-Mar-21	20-Dec-20	-97	97.27%	0	-95			Fabrication of Steel Arch Bridge and Side Spans	
ESP10660	Assembly of Steel Arch Bridge	418	34	12-Jul-20 A	11-Oct-20	11-Apr-21	02-Dec-21	-100	91.87%	0	235			Assembly of Steel Arch Bridge	
ESP10680	Assembly of Side Spans	102	55	16-Jan-21 A	09-Feb-21	02-May-21	21-May-21	-97	46.08%	0	19	-		- Assembly of Side Spans	
EW, NCE, CE and I	• MI	274	0	10-Feb-21 A		08-Mar-21 A								EW, NCE, CE and PMI	
	npensation Event NCE	0	0	10-Feb-21 A		11-Feb-21 A						f Compen			
NCE3001	NCE150 - Weather Conditions (Jan21)	0	0	11-Feb-21 A					100%	0		eather Con	`		
NCE3021	NCE151 - Independent Checking Marine Consultant for Steel Side Span	0	0	10-Feb-21 A					100%	0		ependent C	hecking !	Marine Consultant for Steel Side Span	
Compensation Ev		0	0	11-Feb-21 A		05-Mar-21 A								npensation Event (CE)	
CE2381	CE121 - Engaging a HOKLAS Lab for Cast Iron Drainage (January 2021 - April 2021)	0	0	11-Feb-21 A					100%	0		1 :		ab for Cast Iron Drainage (January 2021 - April 2021)	
CE2401	CE122 - Photo and Video for Delivery, positioning of Steel Arch Bridge	0	0	22-Feb-21 A					100%	0				Video for Delivery, positioning of Steel Arch Bridge	
CE2421	CE123 -Stainless Steel Rail for Arch Inspection Cradle	0	0	01-Mar-21 A					100%	0				stainless Steel Rail for Arch Inspection Cradle	
CE2441	CE124 - Engaging a HOKLAS Lab for Testing of Stairless Steel Threaded Rods (August 2020 - June 2021)	0	0	24-Feb-21 A					100%	0		◆ CE12		ng a HOKLAS Lab for Testing of Stairless Steel Threaded Rods (August 2020 - June 2021)	
CE2461	CE125 - Provisions for Government Optical Fiber System (GOFS) at E&M Plantroom	0	0	05-Mar-21 A					100%	0			◆ CE	25 - Provisions for Government Optical Fiber System (GOFS) at E&M Plantroom	
Project Manager's PMI2901	Instruction PMI  PMI163 -Service of Public Relations (PR) Event for Positioning Steel Arch Bridge	0	0	11-Feb-21 A 17-Feb-21 A		08-Mar-21 A			100%	0		63 -Servi	ce of Pub	Project Manager's Instruction PMI c Relations (PR) Event for Positioning Steel Arch Bridge	
PMI2921	PMI164 -Photo and Video for Delivery and Positioning Steel Arch Bridge	0	0	17-Feb-21 A					100%	0				o for Delivery and Positioning Steel Arch Bridge	
PMI2941	PMI165 - Engaging a HOKLAS Lab for Testing of Cast Iron Drainage Goods (January 2021 - April 2021)	0	0	11-Feb-21 A					100%	0				Lab forTesting of Cast Iron Drainage Goods (January 2021 - April 2021)	
		0												ging a HOKLAS Lab for Testing of Stainless Steel Threaded Rod (August 2020 - June 2021)	
PMI2961	PMI167 - Engaging a HOKLAS Lab for Testing of Stainless Steel Threaded Rod (August 2020 - June 2021)  PMI160 - Parisod Functional Lighting System under Cross Pary Link	0	0	24-Feb-21 A					100%	0		1 WIII	_	PMI169 - Revised Functional Lighting System under Cross Bay Link	
PMI2981	PMI169 - Revised Functional Lighting System under Cross Bay Link	0	0	08-Mar-21 A					100%	0		!		PMI170 - Request for Quotation - Remote Monitoring Unit (RMU) for SCADA System (PMI No. 170)	
PMI3001	PMI170 - Request for Quotation - Remote Monitoring Unit (RMU) for SCADA System (PMI No. 170)	0	0	08-Mar-21 A	00.75 5	00.24	00.71.71		100%	0	20				
Access Date PAD1020	Access To Portion I (For Pile Holes: 5B,9B, 5C,9C) ** Assume on 2021/03/09	0	0	09-Mar-21 09-Mar-21*	09-Feb-21 09-Feb-21	09-Mar-21	09-Feb-21	-55 -55	0%		-28 -28			Access Date  Access To Portion I (For Pile Holes: 5B,9B, 5C,9C) ** Assume on 2021/03/09	
	ractor's Design & Method Statement Submission & Approval	528	135	15-Jul-19 A	10-Feb-20	21-Jul-21	23-Jun-21	-55	070		-28	<u> </u>		, , , , , , , , , , , , , , , , , , , ,	
				10 vai 1) A	.0 100 20			50			20		1	Date Revision Checked	Annound
	g Level of Effort Remaining Work • Milestone	- 1				C	RBC						08-1	Date Revision Checked  lar-21 Monthly updated on 08 March 2021	Approved
Primary B					Thre	ee Month I	Rolling Pr	ograi	mme				33 11		
Actual Wo	rk ♦ Baseline Milestone				`		<del>-</del>	9							

Data Date:08-Mar-21 Contract No. NE/2017/07 Cross Bay Link, Tseng Kwan O - Main Bridge and Associated Works Sheet 2of 6 13-Ian-20 A 10-Feb-20 16-Mar-21 Temporary Works Desig Temporary Works Design Design of temporary works for superstructure of steel bridge (incl. 35 days TRA) 141 13-Jan-20 A 10-Feb-20 -203 Design of temporary works for superstructure of steel bridge (incl. 35 days TRA) 16-Mar-21 22-Jul-20 TDS2140 -46 95.04% 13-Nov-20 Method Statement Submission for Major Construction Works Method Statement Submission for Major Construction Works 15-Jul-19 A Method statement submission for delivery of steel bridge deck of side span (incl. 35 days TRA) MDS1220 Method statement submission for delivery of steel bridge deck of side span (incl. 35 days TRA) 81 0 15-Jul-19 A 13-Nov-20 17-Apr-21 A 15-Feb-21 100% -53 19-Nov-19 A 27-Mar-20 21-Jul-21 23-Jun-21 Contractor's Design Submission and Approval Design of Isolation panel and its structural frame (incl. 7 days TRA) Design of Isolation panel and its structural frame (incl. 7 days TRA) 97 27-Mar-20 -219 CDS1120 19-Nov-19 A 97 CDS1140 Design of Functional lighting system,road lighting system,etc (incl. 7 days TRA) 97 31-Mar-21 03-Mar-21 21-Jul-21 23-Jun-21 48 0% -24 CDS1230 Design of cycle rack (incl. 14 days TRA) 111 111 09-Mar-21 09-Feb-21 15-Jul-21 17-Jun-21 13 0% 14 -24 08-Feb-21 Preliminaries, Submission, Subcontracting and Procurement 08-Mar-2 08-Mar-21 Preliminaries. Submission, Subcontracting and Procurement Project Manager's Acceptance of Subcontractors Project Manager's Acceptance of Subcontractors Waterproofing Works Waterproofing Works 08-Mar-21 08-Feb-21 144 0% -28 17-Feb-20 A Precasting & Fabrication Works **Fabrication of Precast Shell and Precast Segments** 318 259 09-Dec-20 A 09\_Ian\_2 22-Nov-21 29-Oct-21 09-Jan-21 P-PS3145 Fabrication of Precast shell for pile cap of TKO entrustment work (total 17nos) 240 200 09-Dec-20 A 09-Jan-21 24-Sep-21 05-Sep-21 0 16.67% -19 09-Jan-21 Fabrication of Precast segments for TKOI Viaduct (total 255nos) (incl. 21 days TRA) 05-Jan-21 A 259 13-Feb-21 22-Nov-21 -24 0% -24 P-PF1180 Pre-Stressing of Precast segments for TKOI Viaduct 09-Mar-21 29-Oct-21 ▼ Fabrication of Steel Arch Bridge and Side Spans 17-Feb-20 A 27-Jul-20 Fabrication of Steel Arch Bridge and Side Spans Main Bridge Spans and Arch Rib Fabrication Main Bridge Spans and Arch Rib Fabrication 27-Jul-20 Full Assembly Work for Main Steel Span and Arch Rib Steel Bridge Sub-Element Installation Work stallation UnderDeck Maintenance Walkway Installation UnderDeck Maintenance Walkway 27-Jul-20 A 19-May-21 -100 37 P-SAB2221 09-Aug-20 12-Apr-21 Walkway Installation P-SAB2241 Walkway Installation 288 27-Jul-20 A 27-Jul-20 12-Apr-21 10-May-21 -100 87.85% 28 301 48 Dehumidification Installation for Steel Bridge P-SAR2281 Dehumidification Installation for Steel Bridge 28 27-Jul-20 A 27-Jul-20 05-Apr-21 23-May-21 -100 90.7% gmental Deck Assembly Work 27-Feb-21 A 02-Feb-2 18-Jan-21 A Deck Segment Joint Assembly for C18/19 +C20 100% -25 Deck Segment Joint Assembly for C18/19 +C20 P-SAB2201 16 18-Jan-21 A 18-Jan-21 27-Feb-21 A 02-Feb-21 0 C08 ~ C17 Jointing wih Section C18 ~C20 Segment Section C08 ~ C17 Jointing wih Section C18 ~ C20 12 0 28-Dec-20 A 13-Jan-21 09-Feb-21 A 24-Jan-21 100% -16 Arch Rib Full Assembly Work Arch Rib Full Ass 17-Feb-20 A 31-Mar-21 A 23-Mar-2 Erection and set up of Sub Assembly Frame for Steel Arch Rib 17-Feb-21 P-SAB1481 40 0 28-Dec-20 A 09-Jan-21 08-Feb-21 A 100% North Arch Rib Full Assembly and Jointing Work To Steel Deck Jointing of North Arch Rib NG02 ~ NG06 to Steel Deck and North Arch Rib P-SAB2541 Jointing of North Arch Rib NG02 ~ NG06 to Steel Deck and North Arch Rib 05-Feb-21 A 24-Feb-21 15-Feb-21 A 15-Mar-21 100% 28 Jointing of North Arch Rib NG07 ~ NG13 to Steel Deck and North Arch Rib 17 Jointing of North Arch Rib NG07 ~ NG13 to Steel Deck and North Arch Rib 20 17-Feb-20 A 19-Mar-21 100% P-SAB2561 28-Feb-21 02-Mar-21 A Touch Up Work for Arch Rib and Removal of Temporary Support 01-Mar-21 A 15-Mar-21 08-Mar-21 A 19-Mar-21 100% 11 Touch Up Work for Arch Rib and Removal of Temporary Support South Arch Rib Full Assembly and Jointing Work To Steel Deck outh Arch Rib Full Assembly and Jointing Work To Steel Deck P-SAB2601 Jointing of South Arch Rib SG01 to Steel Deck 20-Jan-21 A 20-Jan-21 15-Feb-21 A 03-Feb-21 100% -12 Jointing of South Arch Rib SG02 ~ SG06 to Steel Deck and South Arch Rib 20 05-Feb-21 A 100% -31 Jointing of South Arch Rib SG02 ~ SG06 to Steel Deck and South Arch Rib P-SAB2641 0 09-Feb-21 31-Mar-21 A 28-Feb-21 Jointing of South Arch Rib SG07 ~ SG13 to Steel Deck and South Arch Rib 20 17-Feb-20 A 04-Mar-21 02-Mar-21 A 23-Mar-21 100% 21 Jointing of South Arch Rib SG07 ~ SG13 to Steel Deck and South Arch Rib 15 Touch Up Work for Arch Rib and Removal of Temporary Support P-SAB2681 Touch Up Work for Arch Rib and Removal of Temporary Support 01-Mar-21 A 19-Mar-21 08-Mar-21 A 23-Mar-21 100% ■ Sub-Element Installation: Work for Main Span 13-Feb-2 11-Apr-21 ion Work for Main Spar 9-Feb-21 0% P-SAB2701 Anemometer Installation 16-Mar-21 31-Mar-21 22-Mar-21 06-Apr-21 -84 15 10 0% 15 Frame Support Installation for Roll Out and Delivery P-SAB2721 Frame Support Installation for Roll Out and Delivery 14-Mar-21 29-Mar-21 23-Mar-21 07-Apr-21 -85 Cably Stay Installation and Pre-Stressing P-SAB2741 Cably Stay Installation and Pre-Stressing 14 14 09-Mar-21 24-Mar-21 22-Mar-21 06-Apr-21 -84 0% 15 Track Installation for the Inspection Gantry Maintenance Work Track Installation for the Inspection Gantry Maintenance Work 50 -4 30 13-Feb-21 -100 P-SAB2761 09-Feb-21 A 07-Apr-21 03-Apr-21 40% Steel Bridge Walkway Installation P-SAB2781 Steel Bridge Walkway Installation 50 30 09-Feb-21 A -100 40% -4 13-Feb-21 07-Apr-21 03-Apr-21 Installation of Dehumidification System for Main Span 50 09-Feb-21 A 13-Feb-21 -100 -4 Installation of Dehumidification System for Main Span P-SAB2801 07-Apr-21 03-Apr-21 0 Remove/Release the Temporary Support and Roll out to Delivery Barge P-SAB2821 Remove/Release the Temporary Support and Roll out to Delivery Barge 4 08-Apr-21 08-Apr-21 11-Apr-21 11-Apr-21 -100 0% ▼ Completion of the Main Deck Completion of the Main Deck Fabrication and Ready to Dispatch Completion of the Main Deck Fabrication and Ready to Dispatch P-SAB2841 11-Apr-21\* 11-Apr-21 -100 Arch Rib External Painiting 09-Feb-2 20-Feb-2 ing For South Arch Rib External Painting For SG07 to SG13 P-SAB2061 External Painting For SG07 to SG13 08-Feb-21 A 09-Feb-2 10-Feb-21 A 20-Feb-21 100% ing For North Arch Rib P-SAB2001 External Painting For NG07 to NG13 08-Feb-21 A 20-Feb-21 External Painting For NG07 to NG13 12 09-Feb-21 10-Feb-21 A 10 Sides Span Fabrication Sub-Assembly of Side Spans Sub-Assembly Work for Section of C23 to C28 Main Deck of Steel bridge Sub-Assembly Work for Section of C23 to C28 Main Deck of Steel bridge 29-Dec-20 A 17-Jan-21 24-Feb-21 A 14-Mar-21 18 Full Assembly Work for Sides Span Fast Side Span Assembly Work Revision Checked Approved Remaining Level of Effort Remaining Work Milestone **CRBC** 08-Mar-21 Monthly updated on 08 March 2021 Primary Baseline Summary Critical Remaining Work Three Month Rolling Programme Actual Work Baseline Milestone

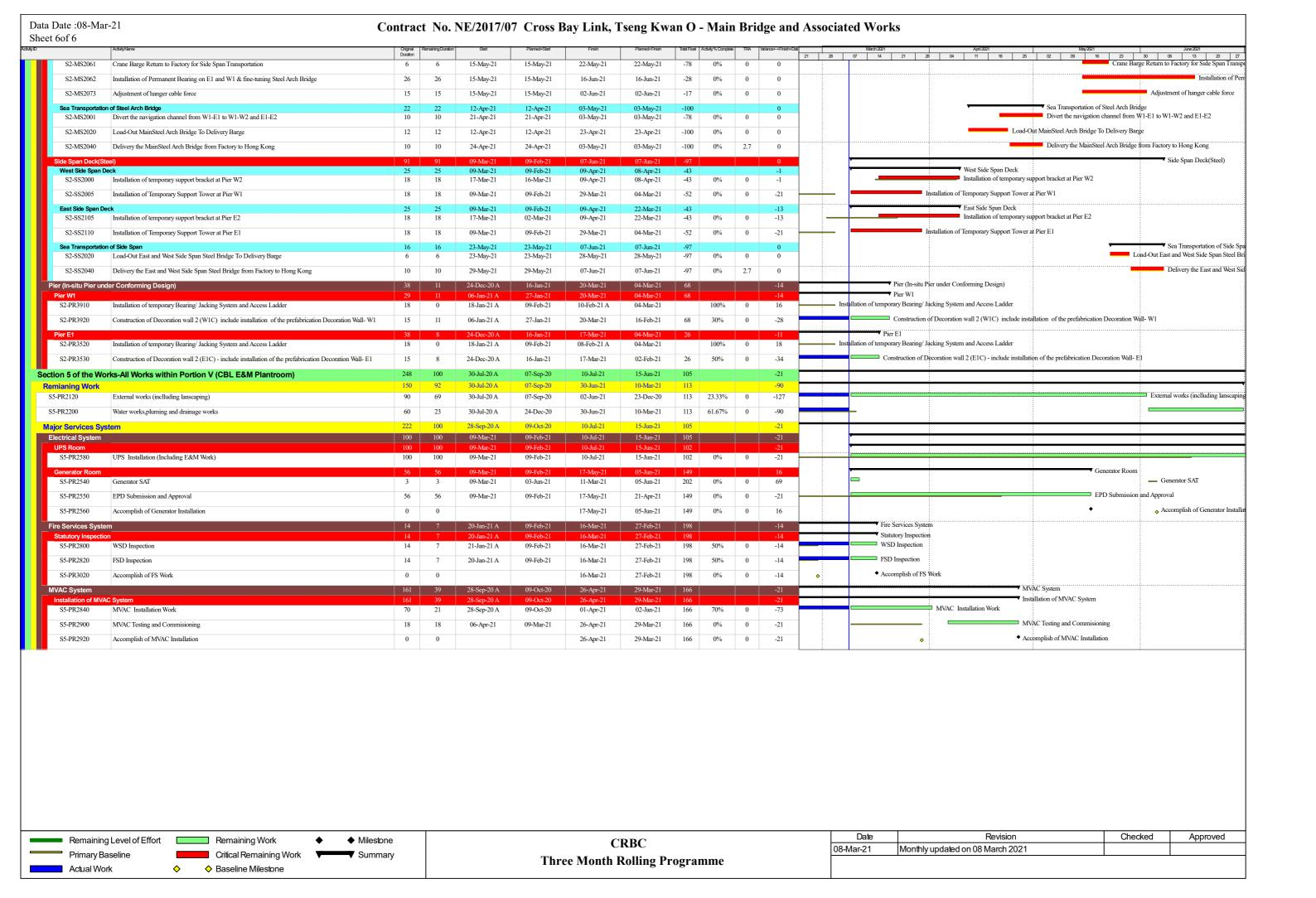
Data Date:08-Mar-21 Contract No. NE/2017/07 Cross Bay Link, Tseng Kwan O - Main Bridge and Associated Works Sheet 3of 6 P-SAB2881 Full Assembly and Touch up of East Side Span C01 to C06 55 22 01-Feb-21 A 23-Feb-21 30-Mar-21 18-Apr-21 60% West Side Span Assembly Work e Support Installation for Roll Out and Delivery Frame Support Installation for Roll Out and Delivery 100% 14 P-SAB2920 0 19-Feb-21 A 09-Feb-21 03-Mar-21 A 22-Feb-21 -9 50 -97 24 Full Assembly and Touch up of West Side Span C21 To C28 P-SAB2921 Full Assembly and Touch up of West Side Span C21 To C28 05-Mar-21 A 06-Mar-21 31-Mar-21 24-Apr-21 Sub-Element Installation Work for Sides Span 20-Mar-2 16-Mar-21 02-May-21 Track Installation for the Inspection Gantry Maintenance Work P-SAB2961 Track Installation for the Inspection Gantry Maintenance Work 40 40 20-Mar-21 16-Mar-21 28-Apr-21 24-Apr-21 -97 0% -4 istallation of Dehumidification System for Sides Spans Installation of Dehumidification System for Sides Spans 40 40 -97 0% P-SAB2981 20-Mar-21 16-Mar-21 28-Apr-21 24-Apr-21 4 -97 0% -4 Remove/Release the Temporary Support and Roll out to Delivery Barge P-SAB3001 Remove/Release the Temporary Support and Roll out to Delivery Barge 29-Apr-21 25-Apr-21 02-May-21 28-Apr-21 ▼ Completion of the Sides Deck Completion of the Sides Span Fabrication and Ready to Dispatch Completion of the Sides Span Fabrication and Ready to Dispatch 28-Apr-21 -97 0% Sand Blasting and Painting For Side Span Sand Blasting and Painting for the Steel Bridge of Section C22 to C28 Sand Blasting and Painting for the Steel Bridge of Section C22 to C28 26-Feb-21 A 15-Feb-21 25-Mar-21 17-Mar-21 -97 45.16% -8 28-Jan-21 08-Feb-2 16-Jul-2 Section 1 of the Works-All Works within Portion I of the Site (Entrusted Works of TKOI Viaduct) **Bored Piling Works** 08-Mar-21 20-Feb-2 -28 13-Aug-2 16-Jul-21 Bored Piling Construction Group 1 - 2 Nos. Bored Piling Rig Bored Piling Construction for Pile 5B (Bridge S400) - 1no.Piling Rig Piling Platform Erection for Bored Pile 5B Piling Platform Erection for Bored Pile 5B S1-BP-10010 26-Mar-21 26-Feb-21 31-Mar-21 03-Mar-21 -28 0% -55 Bored Piling Construction for Pile 5B - Bridge S400 (2 Piles) - 1 Piling Rig 20 20 -55 0% -28 Bored Piling Construction for Pile 5B - Bridge S400 (2 Piles) - 1 Piling Rig 31-Mar-21 03-Mar-21 20-Apr-21 Piling Platform dismantle from Pile 5B and relocate to Pile 5C S1-BP-10030 Piling Platform dismantle from Pile 5B and relocate to Pile 5C 20-Apr-21 23-Mar-21 27-Apr-21 30-Mar-21 -55 0% -28 Group 1 Bored Pile Test and Dismantle All Platform S1-BP-10210 100 100 05-May-21 07-Apr-21 13-Aug-21 16-Jul-21 -55 0% -28 ▼ Bored Piling Construction for Pile 9B (Bridge CT) - 1no.Piling Rig Piling Platform Erection for Bored Pile 9B Piling Platform Erection for Bored Pile 9B S1-BP-10040 26-Mar-21 26-Feb-21 31-Mar-21 03-Mar-21 -55 0% -28 20 Bored Piling Construction for Pile 9B - Bridge CT (2Piles) - 1 Piling Rig Bored Piling Construction for Pile 9B - Bridge CT (2Piles) - 1 Piling Rig 20 31-Mar-21 03-Mar-21 20-Apr-21 23-Mar-21 -55 0% -28 S1-BP-10060 Piling Platform dismantle from Pile 9B and relocate to Pile 9C 7 20-Apr-21 23-Mar-21 27-Apr-21 30-Mar-21 -55 0% -28 Piling Platform dismantle from Pile 9B and relocate to Pile 9C Bored Piling Construction for Pile 5C (Bridge S40) Bored Piling Construction for Pile 5C - Bridge S400 (2 Piles) - 1 Piling Rig 20 27-Apr-21 30-Mar-21 17-May-21 -55 0% -28 Bored Piling Construction for Pile 5C - Bridge S400 (2 Piles 20 Piling Platform dismantle from Pile 5C and relocate to Pile 5H Piling Platform dismantle from Pile 5C and relocated -55 -28 S1-BP-10080 17-May-21 19-Apr-21 24-May-21 0% 26-Apr-21 ▼ Bored Piling Construction for Pile 9C (Bridge CT) Bored Piling Construction for Pile 9C - Bridge CT (2 Piles) Bored Piling Construction for Pile 9C - Bridge CT (2 Piles) - 1 Piling Rig 20 27-Apr-21 30-Mar-21 17-May-21 0% 20 19-Apr-21 -55 -28 Piling Platform dismantle from Pile 9C and relocate to Pile 9H 17-May-21 19-Apr-21 24-May-21 26-Apr-21 -55 0% -28 Piling Platform dismantle from Pile 9C and reloc Bored Piling Constru n for Pile 5H (Bridge S400) - 1no.Piling Rig Bored Piling Construction for Pile 5H - Bridge S400 (2 Piles) - 1 Piling Rig 20 20 24-May-21 26-Apr-21 -28 Bored Piling Constru -30 Bored Piling Construc Bored Piling Construc Bored Piling Construction for Pile 9H - Bridge CT (2 Piles) - 1 Piling Rig 20 24-May-21 26-Apr-21 -55 0% on Group 2 - 2 Nos. Bored Piling Rig ▼ Bored Piling Construction for Pile 5D (Bridge S400) - 1no.Piling Rig Piling Platform Erection for Bored Pile 5D 20-Feb-21 23-Mar-21 S1-BP-10220 Bored Piling Construction for Pile 5D - Bridge S400 (2 Piles) - 1 Piling Rig -26 S1-BP-10230 Bored Piling Construction for Pile 5D - Bridge S400 (2 Piles) - 1 Piling Rig 20 20 23-Mar-21 25-Feb-21 12-Apr-21 17-Mar-21 -41 0% 7 -41 -26 Piling Platform dismantle from Pile 5D and relocate to Pile 5E S1-BP-10240 Piling Platform dismantle from Pile 5D and relocate to Pile 5E 7 12-Apr-21 17-Mar-21 19-Apr-21 24-Mar-21 0% S1-BP-10400 18-Mar-21 Group 2 Bored Pile Test and Dismantle All Platform 100 100 21-Mar-21 29-Jun-21 26-Jun-21 -25 0% -3 Bored Piling Construction for Pile 9D (Bridge CT) - Ino.Piling Rig S1-BP-10250 Piling Platform Erection for Bored Pile 9D 08-Mar-21 05-Mar-21 13-Mar-21 10-Mar-21 Piling Platform Erection for Bored Pile 9D 0% 5 -31 -3 Bored Piling Construction for Pile 9D - Bridge CT (2 Piles) - 1 Piling Rig -3 S1-BP-10260 Bored Piling Construction for Pile 9D - Bridge CT (2 Piles) - 1 Piling Rig 20 20 13-Mar-21 10-Mar-21 02-Apr-21 30-Mar-21 -31 0% Piling Platform dismantle from Pile 9D and relocate to Pile 9E -3 S1-BP-10270 Piling Platform dismantle from Pile 9D and relocate to Pile 9E 02-Apr-21 30-Mar-21 09-Apr-21 06-Apr-21 -31 0% Bored Piling Construction for Pile 5E (Bridge S400) - 1no.Pi Bored Piling Construction for Pile 5E - Bridge S400 (2 Piles) - 1 Piling Bored Piling Construction for Pile 5E - Bridge S400 (2 Piles) - 1 Piling Rig S1-BP-10280 24-Mar-21 0% 20 20 19-Apr-21 09-May-21 13-Apr-21 -41 -26 -26 Piling Platform dismantle from Pile 5E and relocate to Pile 5 Piling Platform dismantle from Pile 5E and relocate to Pile 5F 7 09-May-21 -41 0% S1-BP-10290 13-Apr-21 16-May-21 20-Apr-21 Bored Piling Construction for Pile 9E (Bridge CT) - Ino. Piling Rig Bored Piling Construction for Pile 9E - Bridge S400 (2 Piles) - 1 Piling Rig Bored Piling Construction for Pile 9E - Bridge S400 (2 Piles) - 1 Piling Rig 20 09-Apr-21 06-Apr-21 0% 29-Apr-21 26-Apr-21 -31 -3 7 Piling Platform dismantle from Pile 9E and relocate to Pile 9F S1-BP-10310 Piling Platform dismantle from Pile 9E and relocate to Pile 9F 29-Apr-21 26-Apr-21 06-May-21 03-May-21 -31 0% -3 Bored Piling Construction for Pil S1-BP-10320 Bored Piling Construction for Pile 5F - Bridge CT (2 Piles) - 1 Piling Rig 20 20 16-May-21 20-Apr-21 05-Jun-21 10-May-21 -40 0% -26 Piling Platform dismantle from Pile 5F and relocate to Pile 5G -27 -26 Piling Platform disn S1-BP-10330 05-Jun-21 10-May-21 12-Jun-21 17-May-21 0% Bored Piling Construction for Pile 9F Bored Piling Construction for Pile 9F - Bridge 400 (2 Piles) - 1 Piling Rig 06-May-21 03-May-21 Bored Piling Construction for Pile 9F - Bridge 26-May-21 23-May-21 Piling Platform dismantle from 9F ar S1-BP-10350 Piling Platform dismantle from 9F and relocate to 9G 26-May-21 23-May-21 02-Jun-21 30-May-21 -31 0% -3 Bored Pil Bored Piling Construction for Pile 9G - Bridge CT (2 Piles) - 1 Piling Rig 20 20 02-Jun-21 30-May-21 22-Jun-21 19-Jun-21 -31 0% Bored Pil Revision Checked Approved ◆ Milestone Remaining Level of Effort Remaining Work **CRBC** 08-Mar-21 Monthly updated on 08 March 2021 Primary Baseline Summary Critical Remaining Work **Three Month Rolling Programme** Actual Work Baseline Milestone

Contract No. NE/2017/07 Cross Bay Link, Tseng Kwan O - Main Bridge and Associated Works Sheet 4of 6 Pile Cap Construction 16-May-2 26-Apr-2 ▼ Pile Cap Co Pile Cap Construction Group 1 - 2 Construction Teams Pile Cap Co Precast Shell Preparation Work Precast Shell Preparation Work For Pile Cap 5B (1 Pile Cap) - 1 Construction Team 14 24-May-21 26-Apr-21 07-Jun-21 10-May-21 -53 0% -28 14 10-May-21 -53 -28 Precast Shell Installation and Pile Head Trimming for Pile Cap 5B (1 Pile Cap) - 1 Construction Team 14 07-Jun-21 21-Jun-21 24-May-21 0% Pile Cap C Precast Shell Preparation Work For Pile Cap 9B (1 Pile Cap) - 1 Construction Team 24-May-21 07-Jun-21 26-Apr-21 10-May-21 -53 -28 14 14 -53 -28 Precast She Precast Shell Installation and Pile Head Trimming For Pile Cap 9B (1 Pile Cap) - 1 Construction Team 07-Jun-21 10-May-21 21-Jun-21 24-May-21 Pile Cap Co Precast Shell Preparation Work For Pile Cap 5C (1 Pile Cap) - 1 Construction Team 14 07-Jun-21 10-May-21 21-Jun-21 -28 Precast She Pile Cap Co S1-PC-10100 Precast Shell Preparation Work For Pile Cap 9C (1 Pile Cap) - 1 Construction Team 14 07-Jun-21 10-May-21 21-Jun-21 24-May-21 -41 0% Precast She Pile Cap Con ▼ Pile Cap Constructio Precast Shell Preparation Work For Pile Cap 5D (1 Pile Cap) - 1 Construction Team 16-May-21 03-May-21 30-May-21 -41 0% -13 Precast Shell Preparation Work For Pile 14 -13 14 14 17-May-21 13-Jun-21 -41 S1-PC-10320 Precast Shell Installation and Pile Head Trimming For Pile Cap 5D (1 Pile Cap) - 1 Construction Team 30-May-21 31-May-21 0% Precast Shell Preparation Work For Pile Cap 9D (1 Pile Cap) - 1 Construction Team S1-PC-10340 14 16-May-21 03-May-21 30-May-21 0% 14 17-May-21 -41 -13 Precast Shell Installa Precast Shell Installation and Pile Head Trimming For Pile Cap 9D (1 Pile Cap) - 1 Construction Team 14 14 30-May-21 17-May-21 13-Jun-21 31-May-21 -41 0% -13 n for Pile Cap 5E (Bridge S400) - 1 Construction Tea Pile Cap Cor Precast Shell Preparation Work For Pile Cap 5E (1 Pile Cap) - 1 Construction Team 14 14 05-Jun-21 23-May-21 19-Jun-21 Precast Shell -40 Pile Cap Cor Precast Shell Preparation Work For Pile Cap 9E (1 Pile Cap) - 1 Construction Team 14 05-Jun-21 23-May-21 19-Jun-21 06-Jun-21 -13 Precast Shell Pre-drilling Works 28-Jan-21 A 08-Feb-2 07-Apr-21 Pre-drilling Works Group 1 - 4 Nos. Pre-Drilling Rigs ▼ Pre -Drilling Construction Group 1 - 4 Nos. Pre-Drilling Rigs Pre -Drilling for Pier 5B (Bridge S400)- 2 Nos. Drilling Rigs Platform Erection and Pre-Drilling Rig Mobilisation for Pre - Drilling Work For Pile 5B S1-PD-10010 Platform Erection and Pre-Drilling Rig Mobilisation for Pre - Drilling Work For Pile 5B 5 09-Mar-21 09-Feb-21 14-Mar-21 14-Feb-21 -55 0% -28 Pre-Drilling for Pile 5B (2 holes) Bridge S400 - 2 Drilling Rigs Pre-Drilling for Pile 5B (2 holes) Bridge S400 - 2 Drilling Rigs 14-Mar-21 14-Feb-21 21-Mar-21 21-Feb-21 -55 0% -28 Dismantle Platform and Pre-Drilling Rig from Pile 5B and Relocate to Pile 5C S1-PD-10030 Dismantle Platform and Pre-Drilling Rig from Pile 5B and Relocate to Pile 5C 5 21-Mar-21 21-Feb-21 26-Mar-21 26-Feb-21 -55 0% -28 Pre -Drilling for Pier 9B (Bridge CT) - 2 Nos. Drilling Rigs Platform Erection and Pre-Drilling Rig Mobilisation for Pre - Drilling Work For Pile 9B Platform Erection and Pre-Drilling Rig Mobilisation for Pre - Drilling Work For Pile 9B 09-Mar-21 09-Feb-21 14-Mar-21 14-Feb-21 -28 7 Pre-Drilling for Pile 9B (2 holes) Bridge CT - 2 Drilling Rigs 7 -55 -28 Pre-Drilling for Pile 9B (2 holes) Bridge CT - 2 Drilling Rigs 0% S1-PD-10050 14-Mar-21 14-Feb-21 21-Mar-21 21-Feb-21 Dismantle Platform and Pre-Drilling Rig from Pile 9B and Relocate to Pile 9C S1-PD-10060 Dismantle Platform and Pre-Drilling Rig from Pile 9B and Relocate to Pile 9C 5 5 21-Mar-21 21-Feb-21 26-Mar-21 26-Feb-21 -55 0% -28 ▼ Pre -Drilling for Pier 5C (Bridge S400)- 2 Nos. Drilling Rigs Pre-Drilling for Pile 5C (2 holes) Bridge S400 - 2 Drilling Rigs Pre-Drilling for Pile 5C (2 holes) Bridge S400 - 2 Drilling Rigs 26-Mar-21 26-Feb-21 02-Apr-21 05-Mar-21 Dismantle Platform and Pre-Drilling Rig from Pile 5C and Relocate to Pile 5F 02-Apr-21 -42 0% -28 Dismantle Platform and Pre-Drilling Rig from Pile 5C and Relocate to Pile 5F 07-Apr-21 Pre-Drilling for Pier 9C (Bridge CT) - 2 Nos. Drilling Rigs Pre-Drilling for Pile 9C (2 holes) Bridge CT - 2 Drilling Rigs Pre-Drilling for Pile 9C (2 holes) Bridge CT - 2 Drilling Rigs 26-Mar-21 26-Feb-21 0% 02-Apr-21 -42 -28 -28 Dismantle Platform and Pre-Drilling Rig from Pile 9C and Relocate to Pile 9F 5 -42 0% S1-PD-10100 Dismantle Platform and Pre-Drilling Rig from Pile 9C and Relocate to Pile 9F 5 02-Apr-21 05-Mar-21 07-Apr-21 10-Mar-21 re -Drilling for Pier 1L (Bridge ML) - 3 Nos. Drilling Rigs Pre-Drilling for Pile 1L (3 holes) Bridge ML - 3 Drilling Rigs S1-PD-10190 Pre-Drilling for Pile 1L (3 holes) Bridge ML - 3 Drilling Rigs 03-Apr-21 28-Jan-21 A 22-Feb-21 A 10-Apr-21 100% 46 2 02-Feb-21 A 100% 23 Dismantle Platform of Pre-Drill Pile 1L 17-Mar-21 23-Feb-21 A re -Drilling for Pier 2L (Bridge ML) - 1 Nos. Drilling Rig Pre-Drilling for Pile No. 2L (2 holes) - 1 Machine Pre-Drilling for Pile No. 2L (2 holes) - 1 Machine 10-Mar-21 24-Feb-21 A 24-Mar-21 2 — Dismantle Platform of Pre-Drill Pile 2L 28 S1-PD-10220 0 06-Feb-21 A 24-Mar-21 25-Feb-21 A 100% Dismantle Platform of Pre-Drill Pile 21. 26-Mar-21 Pre -Drilling Construction Group 2 - 2 Nos Pre-Drilling Rigs Pre -Drilling Construction Group 2 - 2 Nos Pre-Drilling Rigs Pre -Drilling for:Pier 5D (Bridge S400)- 1 No. Drilling Rig Pre-Drilling for Pile 5D (2 holes) Bridge S400 - 1 Drilling Rig Pre-Drilling for Pile 5D (2 holes) Bridge S400 - 1 Drilling Rig 14 04-Feb-21 A 13-Feb-21 15-Mar-21 27-Feb-21 -41 48.22% -16 Dismantle Platform and Pre-Drilling Rig from Pile 5D and Relocate to Pile 5E S1-PD-10250 Dismantle Platform and Pre-Drilling Rig from Pile 5D and Relocate to Pile 5E 3 08-Feb-21 A 15-Feb-21 18-Mar-21 20-Feb-21 -41 40% -26 Pre -Drilling for Pier 9D (Bridge CT)-1 No. Drilling Rig Platform Erection and Pre-Drilling Rig Mobilisation for Pre - Drilling Work For Pile 9D Platform Erection and Pre-Drilling Rig Mobilisation for Pre - Drilling Work For Pile 9D S1-PD-10260 20-Feb-21 A 08-Feb-21 25-Feb-21 A 14-Feb-21 100% -11 Pre-Drilling for Pile 9D (2 holes) Bridge CT - 1 Drilling Rigs S1-PD-10270 Pre-Drilling for Pile 9D (2 holes) Bridge CT - 1 Drilling Rigs 14 0 22-Feb-21 A 14-Feb-21 27-Feb-21 A 28-Feb-21 100% — Dismantle Platform and Pre-Drilling Rig from Pile 9D and Relocate to Pile 9E S1-PD-10280 Dismantle Platform and Pre-Drilling Rig from Pile 9D and Relocate to Pile 9E 25-Feb-21 A 28-Feb-21 01-Mar-21 A 05-Mar-21 100% 4 -Drilling for Pier 9E (Bridge CT)- 1 No. Drilling Rig ■ Pre-Drilling for Pile 9E (2 holes) Bridge CT - 2 Drilling Rigs Pre-Drilling for Pile 9E (2 holes) Bridge CT - 2 Drilling Rigs 14 05-Feb-21 A 04-Mar-21 19-Feb-21 A 18-Mar-21 100% 27 31 Dismantle Platform and Pre-Drilling Rig from Pile 9E and Relocate to Pile 9G S1-PD-10320 Dismantle Platform and Pre-Drilling Rig from Pile 9E and Relocate to Pile 9G 0 06-Feb-21 A 18-Mar-21 20-Feb-21 A 23-Mar-21 100% ng for Pier 2K (Bridge ML) - 2 No. Drilling Rig Pre-Drilling for Pile 2K (2 holes) Bridge CT - 2 Drilling Rigs Pre-Drilling for Pile 2K (2 holes) Bridge CT - 2 Drilling Rigs 04-Feb-21 A 23-Mar-21 25-Feb-21 A 30-Mar-21 100% 33 2 31 - Dismantle Platform of Pre-Drill Pile 2K Dismantle Platform of Pre-Drill Pile 2K 0 06-Feb-21 A 27-Mar-21 26-Feb-21 A 100% Section 2 of Works-All Works within Portion II,III,IV and VI 425 144 28-Oct-19 A 09-Jul-20 30-Jul-21 Revision Checked Approved Remaining Level of Effort Remaining Work Milestone CRBC 08-Mar-21 Monthly updated on 08 March 2021 Primary Baseline Summary Critical Remaining Work **Three Month Rolling Programme** Actual Work Baseline Milestone

Data Date:08-Mar-21


Contract No. NE/2017/07 Cross Bay Link, Tseng Kwan O - Main Bridge and Associated Works Sheet 5of 6 **CBL Main Bridge and Marine Viaduct** 09-Inl-20 Pier Erection with Crane Barge 1000 Tons Pier W2 Pier W2 Rebar Fixing and 2nd Stage of Cross Beam Construction - W2 Rebar Fixing and 2nd Stage of Cross Beam Construction - W2 22-Jan-21 A 80% -13 S2-PR3070 10 2 09-Feb-21 10-Mar-21 23-Feb-21 -43 ■ Installation of temp. bearing/jacking system -W2 5 11-Mar-21 05-Mar-21 -43 0% -9 S2-PR3080 Installation of temp, bearing/jacking system -W2 5 01-Mar-21 16-Mar-21 Pier F2 Rebar Fixing and 2nd Stage of Cross Beam Construction - E2 Rebar Fixing and 2nd Stage of Cross Beam Construction - E2 10 25-Jan-21 A 09-Feb-21 10-Mar-21 -43 80% -13 S2-PR3390 23-Feb-21 5 -43 Installation of tempi. bearing/jacking system-E2 S2-PR 3400 Installation of temp. bearing/jacking system-E2 11-Mar-21 24-Feb-21 16-Mar-21 01-Mar-21 0% -13 Pier Erection with crane barge 4000 Tons Pier W5 05-Mar-21 A 09-Feb-2 27-Mar-21 Installation of Pier -W5 S2-PR3300 4 05-Mar-21 A 05-Mar-21 A 16-Feb-21 -15 09-Feb-21 S2-PR3320 Rebar fixing and 2nd stage Concreting for connection between pier and pile cap -W5 19 08-Mar-21 A 17-Feb-21 10-Mar-21 25 15.79% -14 Rebar fixing and 2nd stage Concreting for connection between pier and pile cap -W5 26-Mar-21 10 In-situ concrete infill for cross beam -W5 S2-PR3330 In-situ concrete infill for cross beam -W5 10 27-Mar-21 11-Mar-21 10-Apr-21 22-Mar-21 25 0% -14 -14 Installation of temp. Bearing/jacking system -W5 S2-PR3340 Installation of temp, Bearing/jacking system -W5 12-Apr-21 23-Mar-21 16-Apr-21 27-Mar-21 25 0% Remaining Works of East Side of Precast Girder 20-Oct-20 A 24-Feb-2 160 28-Jun-21 06-Sen-2 Construction of in-situ diaphragm at Pier E3 ,Pier E4,Pier E5.Pier E6 78.75% S2-CB2950 160 34 20-Oct-20 A 24-Feb-21 28-Jun-21 06-Sep-21 0 59 ▼ SE7-A Preparation Work, Roll Out and Delivery of Precast Box Girder Span E7 - Abut. EA(South Deck) 08-Apr-21 Preparation Work, Roll Out and Delivery of Precast Box Girde 11 04-May-21 15-May-21 20-Apr-21 -21 ■ Erection of precast girder for span E7 - Abutment EA(South 21-Apr-21 S2-CB2330 Erection of precast girder for span E7 - Abutment EA(South Deck) 17-May-21 21-Apr-21 17-May-21 0% -21 Remove Supporting Beam and Delivery B S2-CB2340 Remove Supporting Beam and Delivery Barge Return to Factory 10 10 18-May-21 22-Apr-21 29-May-21 04-May-21 0 0% -21 ▼ NE3-4 Preparation Work, Roll Out and Delivery of Precast Box Girder Span E3 - E4 (North Deck) S2-CB2350 Preparation Work, Roll Out and Delivery of Precast Box Girder Span E3 - E4 (North Deck) 09-Mar-21 09-Feb-21 20-Mar-21 24-Feb-21 -21 11 11 ■ Erection of Precast Girder for Span E3 - E4 (North Deck) S2-CB2360 Erection of Precast Girder for Span E3 - E4 (North Deck) 22-Mar-21 25-Feb-21 22-Mar-21 25-Feb-21 0 0% -21 Remove Supporting Beam and Delivery Barge Return to Factory 10 0% -21 S2-CB2370 Remove Supporting Beam and Delivery Barge Return to Factory 10 23-Mar-21 26-Feb-21 06-Apr-21 09-Mar-21 Preparation Work, Roll Out and Delivery of Precast Box Girder Span E2 - E3(North Deck) S2-CB2410 Preparation Work, Roll Out and Delivery of Precast Box Girder Span E2 - E3(North Deck) 10-Mar-21 07-Apr-21 19-Apr-21 22-Mar-21 -21 11 11 Erection of Precast Girder for Span E2 - E3(North Deck) S2-CB2420 Erection of Precast Girder for Span E2 - E3(North Deck) 23-Mar-21 23-Mar-21 0% -21 Remove Supporting Beam and Delivery Barge Return to Factory 10 07-Apr-21 0% -21 24-Mar-21 03-May-21 0 S2-CB2430 Remove Supporting Beam and Delivery Barge Return to Factory 10 21-Apr-21 S2-CB2440 Preparation Work, Roll Out and Delivery of Precast Box Girder Span E2 - E3 (South Deck) Preparation Work, Roll Out and Delivery of Precast Box Girder Span E2 - E3 (South Deck) 11 11-Mar-21 -21 11 20-Apr-21 23-Mar-21 08-Apr-21 Erection of Precast Girder for Span E2 - E3 (South Deck) -21 S2-CB2450 Erection of Precast Girder for Span E2 - E3 (South Deck) 21-Apr-21 24-Mar-21 21-Apr-21 24-Mar-21 10 Remove Supporting Beam and Delivery Barge Return to Factory S2-CB2460 Remove Supporting Beam and Delivery Barge Return to Factory 10 22-Apr-21 25-Mar-21 04-May-21 08-Apr-21 0% -21 06-May-21 12-Jun-21 18-May-2 Preparation Work, Roll Out and Delivery of Precast Box Girder Span W2 - W3 (North Deck) S2-CB2470 01-Jun-21 06-May-21 12-Jun-21 18-May-21 0% -21 11 SW5-4 Preparation Work, Roll Out and Delivery of Precast Box Girder Span W4 - W5 (South Deck) 31-May-21 05-May-21 31-May-21 05-May-21 0% -21 Frenaration Work, Roll Out and Delive S2-CB2530 ■ Erection of Precast Girder for Span W -21 S2-CB2540 Erection of Precast Girder for Span W4 - W5 (South Deck) 01-Jun-21 06-May-21 01-Jun-21 06-May-21 0% 10 -21 10 0% S2-CB2550 Remove Supporting Beam and Delivery Barge Return to Factory 02-Jun-21 07-May-21 12-Jun-21 18-May-21 0 Preparation Work, Roll Out and Delivery of Precast Box Girder Span E3 - E4 (South Deck) S2-CB2380 Preparation Work, Roll Out and Delivery of Precast Box Girder Span E3 - E4 (South Deck) 09-Mar-21 0% -21 24-Feb-21 Erection of Precast Girder for Span E3 - E4 (South Deck) S2-CB2390 Erection of Precast Girder for Span E3 - E4 (South Deck) 23-Mar-21 26-Feb-21 23-Mar-21 26-Feb-21 0 0% -21 10 Remove Supporting Beam and Delivery Barge Return to Factory 27-Feb-21 0% -21 10 24-Mar-21 07-Apr-21 10-Mar-21 0 S2-CB2400 Remove Supporting Beam and Delivery Barge Return to Factory Construction of in-situ diaphragm at Pier W3 and Pier W4 28 28 25-May-21 28-Apr-21 -21 ▼ Crane Barge Mobilisation For 2nd BaachConcrete Deck Installation 15-Mar-21 ◆ Mobilization of crane barge (~4000T) for 2nd barge of concrete Deck Installation \*\* Assume 15/03/2021 S2-CB3000 Mobilization of crane barge (~4000T) for 2nd barge of concrete Deck Installation \*\* Assume 15/03/2021 0 0 15-Mar-213 16-Feb-21 0 0% 0 -23 NW5-4 Preparation Work, Roll Out and Delivery of Precast Box Gi S2-CB2290 Preparation Work, Roll Out and Delivery of Precast Box Girder Span W4 - W5 (North Deck) 05-May-21 17-May-21 0% -21 11 09-Apr-21 21-Apr-21 S2-CB2300 Erection of Precast Girder for Span W4 - W5 (North Deck) 1 18-May-21 22-Apr-21 18-May-21 22-Apr-21 0% 0 -21 ■ Erection of Precast Girder for Span W4 - W5 (North Deck Remove Supporting Beam and Deliver 10 0% -21 S2-CB2310 Remove Supporting Beam and Delivery Barge Return to Factory 10 20-May-21 23-Apr-21 31-May-21 05-May-21 0 Procurement and delivery of bearing system Procurement and delivery of bearing system S2-CB2485 180 28-Oct-19 A 09-Jul-20 14-May-21 10-Feb-21 S2-CB2486 Procurement and delivery of fabricated movement joints 180 68 20-Oct-20 A 09-Nov-20 01-Jun-21 19-Jun-21 33 62.22% 15 S2-CB2488 Procurement and delivery of bituminous materials 180 117 03-Sep-20 A 02-Jan-21 30-Jul-21 35% 10 11-Aug-21 Steel Bridge Main Span (Steel Erection of Steel Positioning of Main Steel Arch Bridge Positioning of Main Steel Arch Bridge 04-May-21 -78 0% 0 Date Revision Checked Approved Remaining Level of Effort Remaining Work ◆ Milestone **CRBC** 08-Mar-21 Monthly updated on 08 March 2021 Primary Baseline Summary Critical Remaining Work **Three Month Rolling Programme** ♦ Baseline Milestone Actual Work

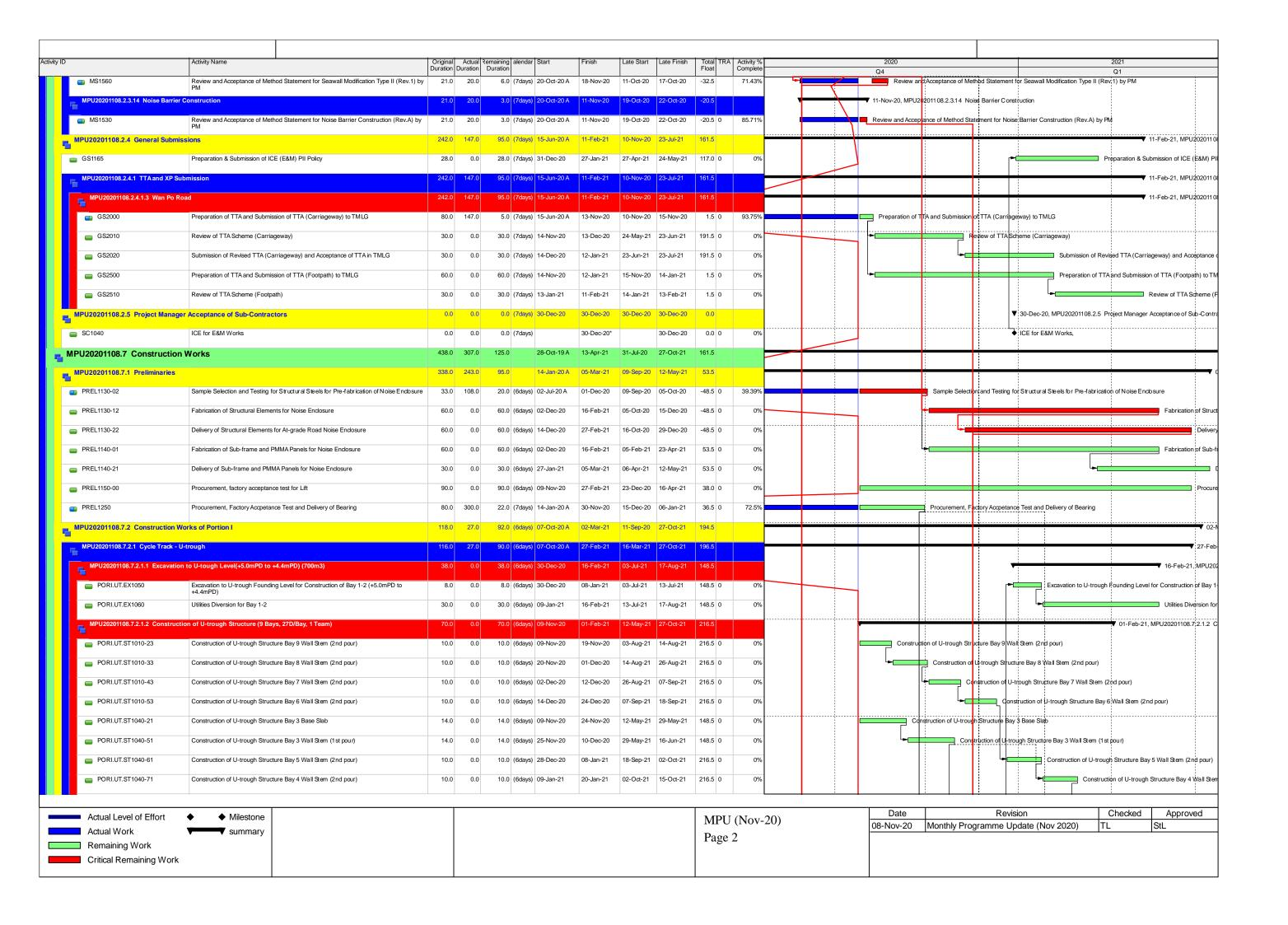
Data Date:08-Mar-21

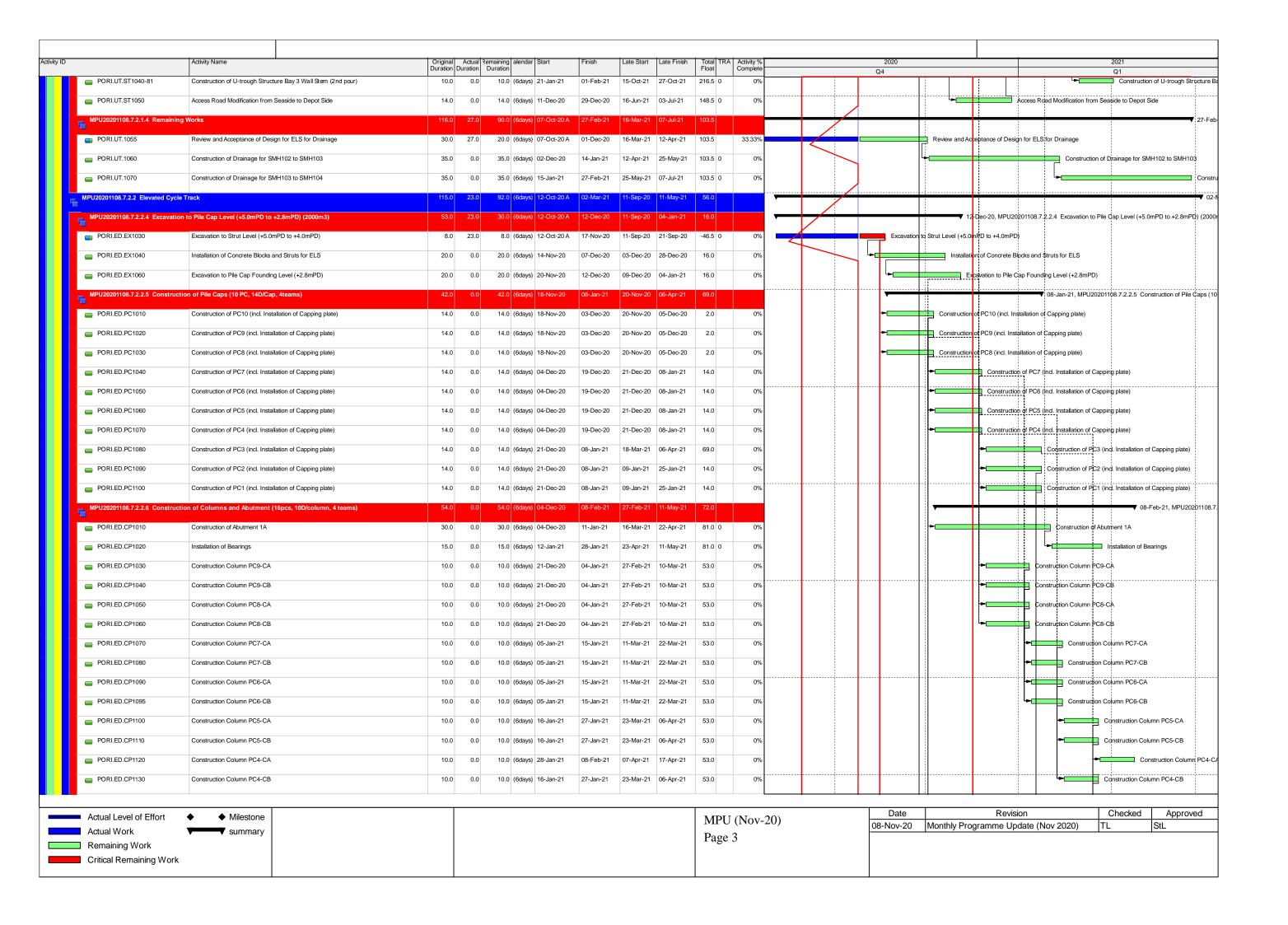


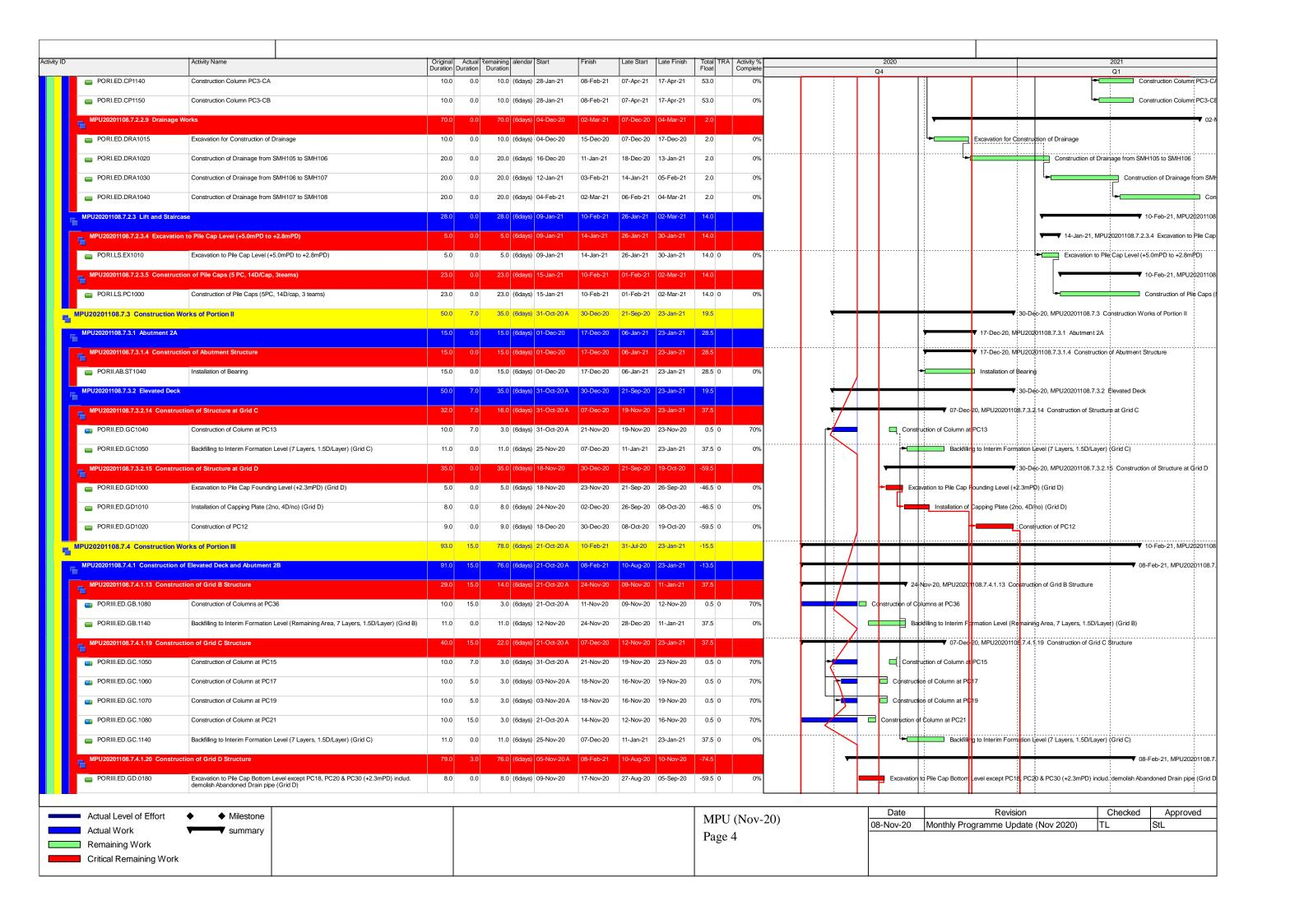


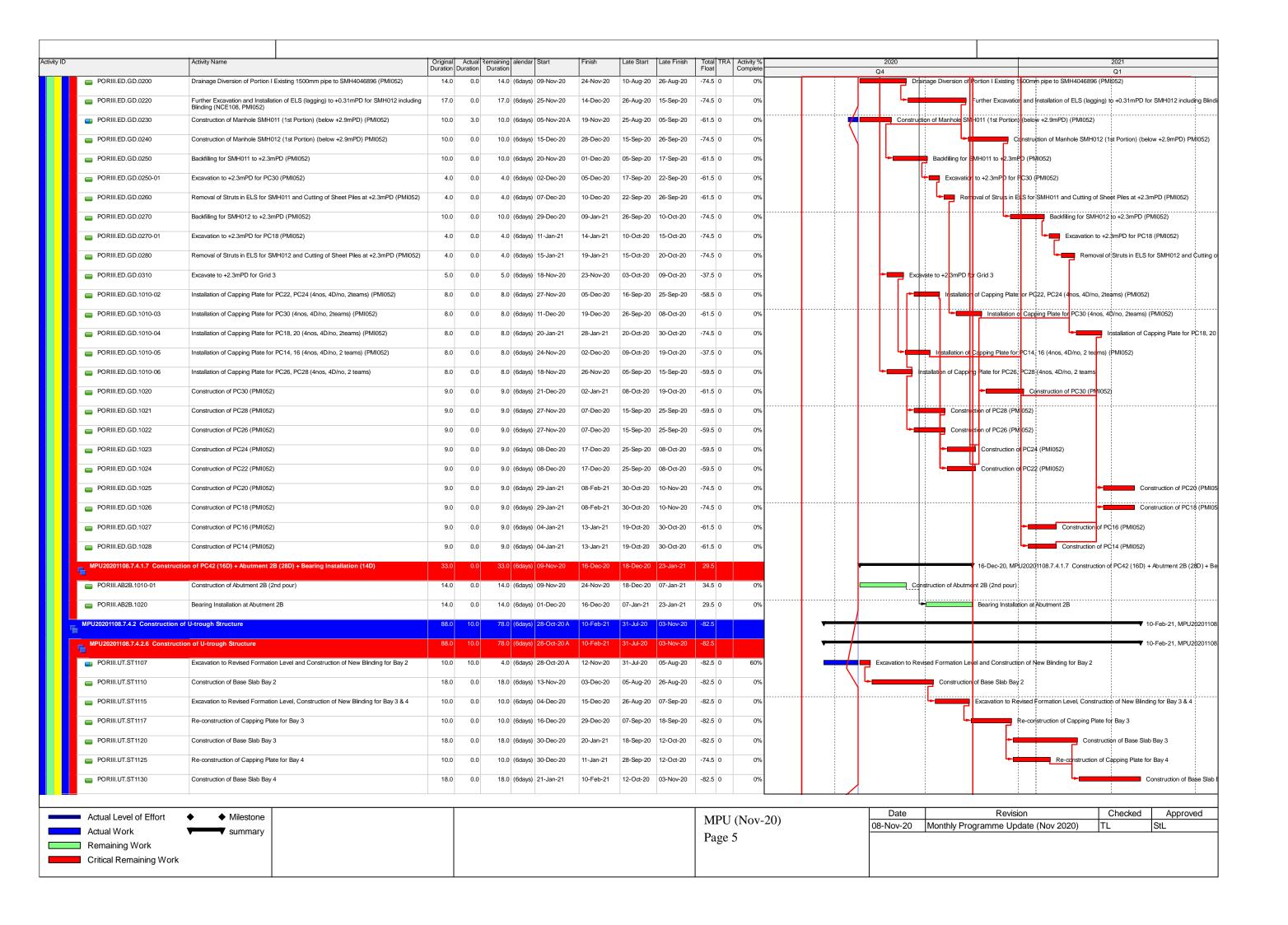
**Contract 2** 

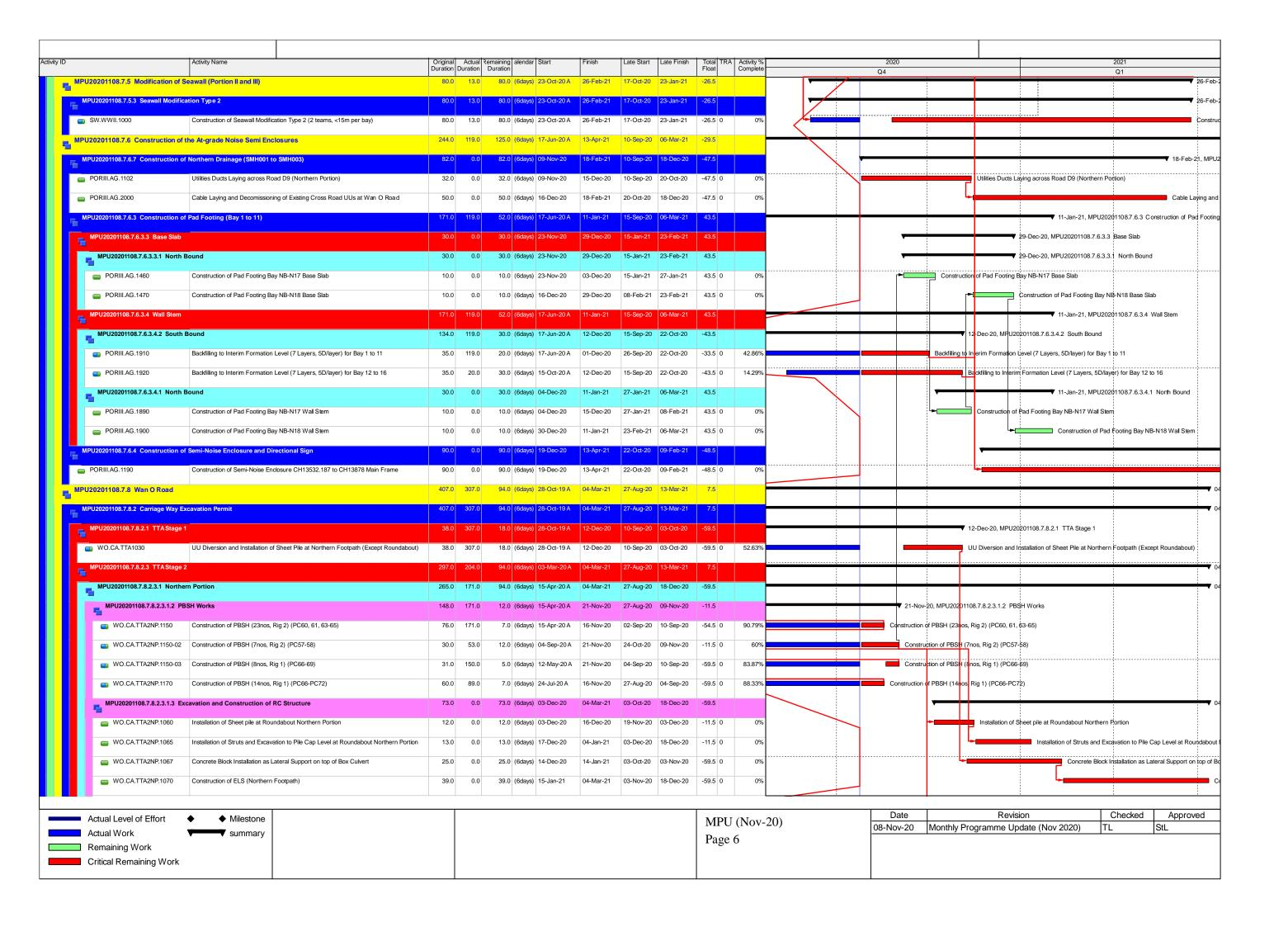


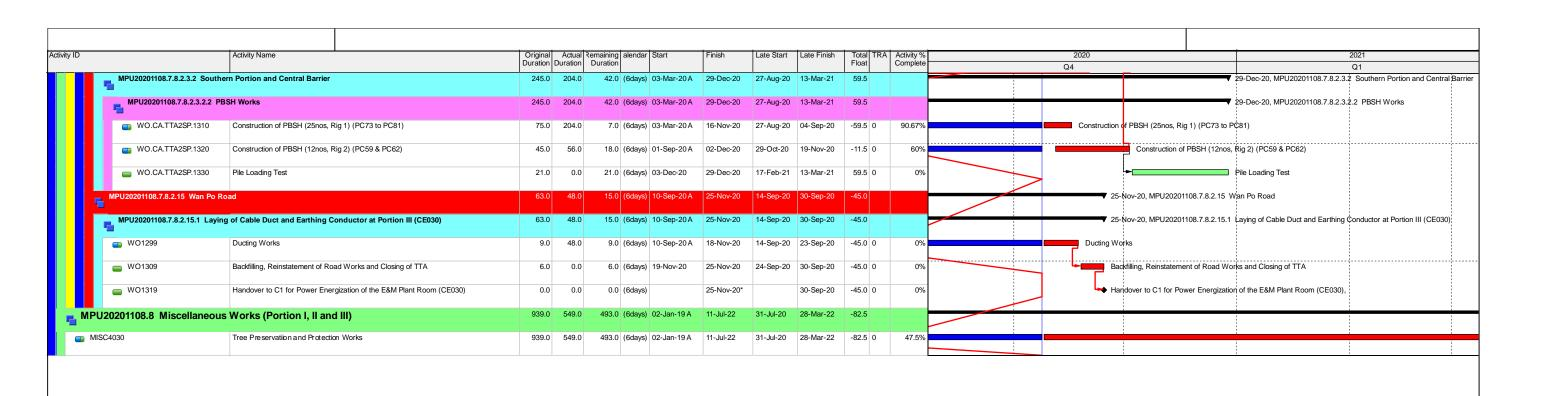












Actual Level of Effort
Actual Work
Remaining Work
Critical Remaining Work

Actual Level of Effort
Actual Level of Effort
Actual Level of Effort
O8-Nov-20
Monthly Programme Update (Nov 2020)
TL
StL

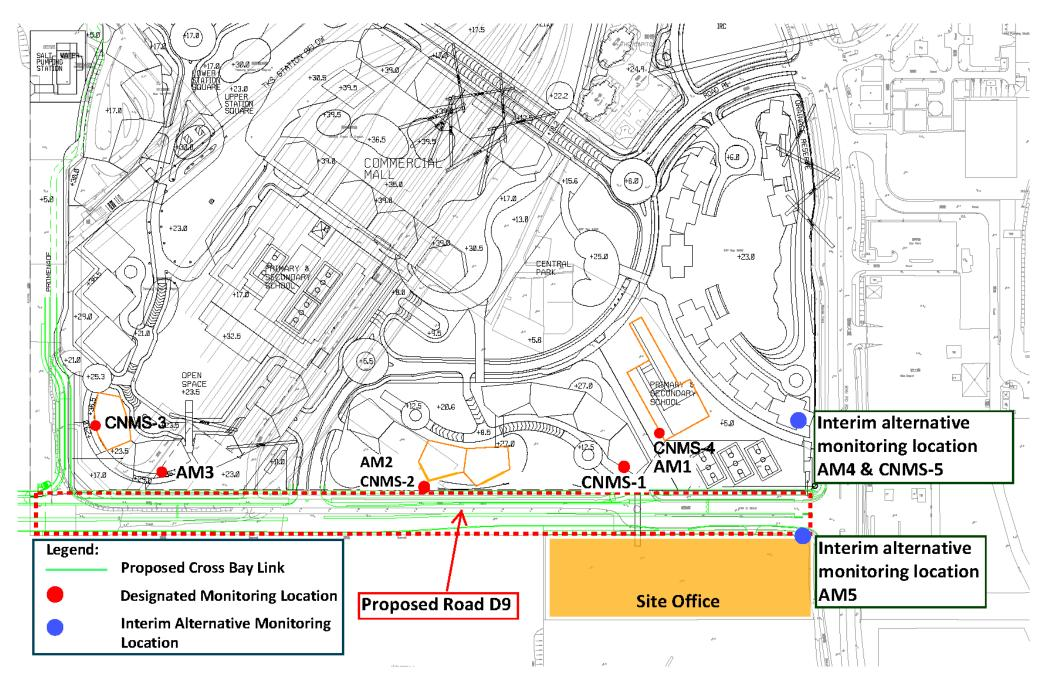
Critical Remaining Work

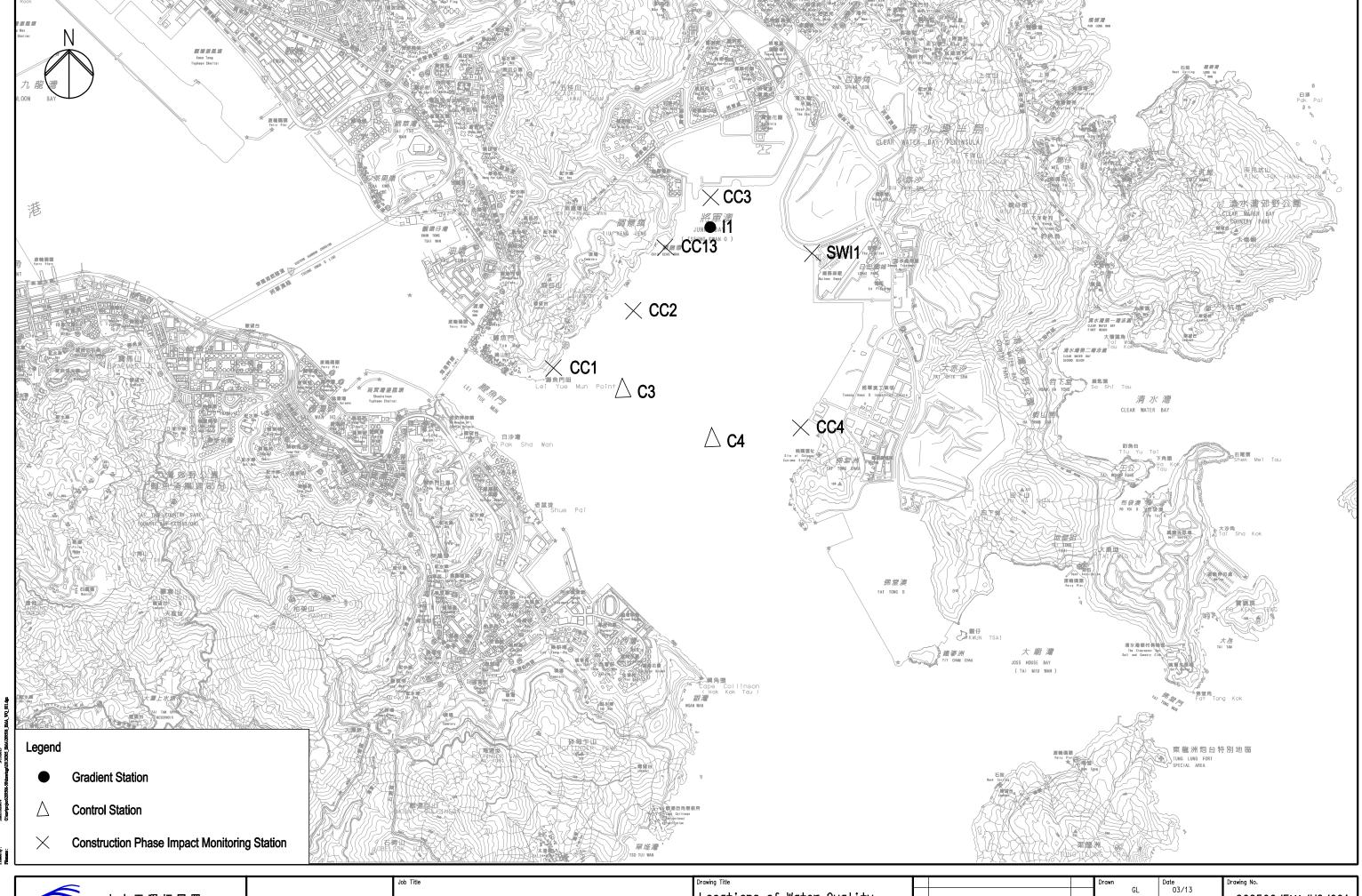


## Appendix D

Monitoring Location (Air Quality, Noise and Water Quality)









土木工程拓展署
Civil Engineering and
Development Department

ARUP Ove Arup & Partners Hong Kong Limited

Agreement No. CE 43/2008(HY)
Cross Bay Link, Tseung Kwan O - Investigation

Locations of Water Quality Monitoring Stations

			Drawn	Date	Drawing No.			
				GL	03/13	200506 (514 (90 (	0 /0/	004
С	THIRD ISSUE	03/13	Checked		Approved	209506/EMA/W	u/U	ן וע
3	SECOND ISSUE	01/13		JP	SI			
4	FIRST ISSUE	03/11	Scale 1:30000 (A3)		70000 (47)	Status Rev.		۲ ا
ev.	Description	Date		11	30000 (A3)	FINAL		J



## **Appendix E**

**Event and Action Plan** 

# CEDD Contract Agreement No. EDO/04/2018 - Environmental Team for Cross Bay Link, Tseung Kwan O Event and Action Plan for Air Quality Monitoring



	ACTION				
EVENT	Environmental Team (ET)	Independent Environmental Checker (IEC)	Project Consultant	Contractor	
ACTION LEVEL					
Exceedance for one sample	<ol> <li>Identify source, investigate the causes of exceedance and propose remedial measures;</li> <li>Inform IEC and Project Consultant;</li> <li>Repeat measurement to confirm finding;</li> <li>Increase monitoring frequency to daily.</li> </ol>	Check monitoring data submitted by ET;     Check Contractor's working method.	1. Notify Contractor.	Rectify any unacceptable practice;     Amend working methods if appropriate.	
Exceedance for	1. Identify source;	Check monitoring data	1. Confirm receipt of	1. Submit proposals for	
two or more consecutive samples	<ol> <li>Inform IEC and Project Consultant;</li> <li>Advise the Project Consultant on the effectiveness of the proposed remedial measures;</li> <li>Repeat measurements to confirm findings;</li> <li>Increase monitoring frequency to daily;</li> <li>Discuss with IEC and Contractor on remedial actions required;</li> <li>If exceedance continues, arrange meeting with IEC and Project Consultant;</li> <li>If exceedance stops, cease additional monitoring.</li> </ol>	submitted by ET; 2. Check Contractor's working method; 3. Discuss with ET and Contractor on possible remedial measures; 4. Advise the ET on the effectiveness of the proposed remedial measures; 5. Supervise Implementation of remedial measures.	notification of exceedance in writing; 2. Notify Contractor; 3. Ensure remedial measures properly implemented.	remedial actions to IEC within 3 working days of notification; 2. Implement the agreed proposals; 3. Amend proposal if appropriate.	

# CEDD Contract Agreement No. EDO/04/2018 - Environmental Team for Cross Bay Link, Tseung Kwan O Event and Action Plan for Air Quality Monitoring



	ACTION			
EVENT	Environmental Team (ET)	Independent Environmental Checker (IEC)	Project Consultant	Contractor
LIMIT LEVEL				
Exceedance for one sample	I. Identify source, investigate the causes of exceedance and propose remedial measures;     Inform Project Consultant, Contractor, IEC and EPD;     Repeat measurement to confirm finding;     Increase monitoring frequency to daily;     Assess effectiveness of Contractor's remedial actions and keep IEC, EPD and Project Consultant informed of the results.	1. Check monitoring data submitted by ET; 2. Check Contractor's working method; 3. Discuss with ET and Contractor on possible remedial measures; 4. Advise the Project Consultant on the effectiveness of the proposed remedial measures; 5. Supervise implementation of remedial measures.	Confirm receipt of notification of failure in writing;     Notify Contractor;     Ensure remedial measures properly implemented.	1. Take immediate action to avoid further exceedance; 2. Submit proposals for remedial actions to IEC within 3 working days of notification; Implement the agreed proposals; 4. Amend proposal if appropriate.

# CEDD Contract Agreement No. EDO/04/2018 Environmental Team for Cross Bay Link, Tseung Kwan O Event and Action Plan for Air Quality Monitoring



EVENT	Environmental Team (ET)	Independent Environmental Checker (IEC)	Project Consultant	Contractor
LIMIT LEVEL				
Exceedance for two or more consecutive samples	1. Notify IEC, Project Consultant, Contractor and EPD; 2. Identify source; 3. Repeat measurement to confirm findings; 4. Increase monitoring frequency to daily; 5. Carry out analysis of Contractor's working procedures to determine possible mitigation to be implemented; 6. Arrange meeting with IEC and Project Consultant to discuss the remedial actions to be taken; 7. Assess effectiveness of Contractor's remedial actions and keep IEC, EPD and Project Consultant informed of the results; 8. If exceedance stops, cease additional monitoring.	1. Discuss amongst Project Consultant, ET, and Contractor on the potential remedial actions; 2. Review Contractor's remedial actions whenever necessary to assure their effectiveness and advise the Project Consultant accordingly; 3. Supervise the implementation of remedial measures.	1. Confirm receipt of notification of exceedance in writing; 2. Notify Contractor; 3. In consultation with the IEC, agree with the Contractor on the remedial measures to be implemented; 4. Ensure remedial measures properly implemented; 5. If exceedance continues, consider what portion of the work is responsible and instruct the Contractor to stop that portion of work until the exceedance is abated.	1. Take immediate action to avoid further exceedance; 2. Submit proposals for remedial actions to IEC within 3 working days of notification; 3. Implement the agreed proposals; 4. Resubmit proposals if problem still not under control; 5. Stop the relevant portion of works as determined by the Project Consultant until the exceedance is abated.

## CEDD Contract Agreement No. EDO/04/2018 Environmental Team for Cross Bay Link, Tseung Kwan O Event and Action Plan for Construction Noise Monitoring



	ACTION				
EVENT	Environmental Team (ET)	Independent Environmental Checker (IEC)	Project Consultant	Contractor	
Action Level	<ol> <li>Notify IEC and contractor;</li> <li>Carry out investigation;</li> <li>Report the results of investigation to the IEC, Project Consultant and Contractor;</li> <li>Discuss with the Contractor and formulate remedial measures;</li> <li>Increase monitoring frequency to check mitigation effectiveness.</li> </ol>	1. Review the analysed results submitted by the ET; 2. Review the proposed remedial measures by the Contractor and advise the Project Consultant accordingly; 3. Supervise the implementation of remedial measures.	Confirm receipt of notification of exceedance in writing; 2. Notify Contractor;     Require Contractor to propose remedial measures for the analysed noise problem;     Ensure remedial measures are properly implemented	Submit noise mitigation proposals to IEC;     Implement noise mitigation proposals.	
Limit Level	1. Identify source; 2. Inform IEC, Project Consultant, EPD and Contractor; 3. Repeat measurements to confirm findings; 4. Increase monitoring frequency; 5. Carry out analysis of Contractor's working procedures to determine possible mitigation to be implemented; 6. Inform IEC, Project Consultant and EPD the causes and actions taken for the exceedances; 7. Assess effectiveness of Contractor's remedial actions and keep IEC, EPD and Project Consultant informed of the results; 8. If exceedance stops, cease additional monitoring.	1. Discuss amongst Project Consultant, ET, and Contractor on the potential remedial actions; 2. Review Contractors remedial actions whenever necessary to assure their effectiveness and advise the Project Consultant accordingly; 3. Supervise the implementation of remedial measures.	1. Confirm receipt of notification of exceedance in writing; 2. Notify Contractor; 3. Require Contractor to propose remedial measures for the analysed noise problem; 4. Ensure remedial measures properly implemented; 5. If exceedance continues, consider what portion of the work is responsible and instruct the Contractor to stop that portion of work until the exceedance is abated.	1. Take immediate action to avoid further exceedance; 2. Submit proposals for remedial actions to IEC within 3 working days of notification; 3. Implement the agreed proposals; 4. Resubmit proposals if problem still not under control; 5. Stop the relevant portion of works as determined by the Project Consultant until the exceedance is abated.	

# CEDD Contract Agreement No. EDO/04/2018 Environmental Team for Cross Bay Link, Tseung Kwan O Event and Action Plan for Marine Water Quality Monitoring



	ACTION				
EVENT	Environmental Team (ET)	Independent Environmental Checker (IEC)	Project Consultant	Contractor	
Action level being exceeded by one sampling day at water sensitive receiver(s)	1. Identify the source(s) of impact by comparing the results with those collected at the gradient stations and the control stations as appropriate; 2. If exceedance is found to be caused by the marine works, repeat <i>in-situ</i> measurement to confirm findings; 3. Inform IEC and contractor; 4. Check monitoring data, all plant, equipment and Contractor's working methods; 5. If exceedance occurs at WSD salt water intake, inform WSD; 6. Discuss mitigation measures with IEC and Contractor; 7. Repeat measurement on next day of exceedance.	1. Discuss mitigation measures with ET and Contractor; 2. Review proposal on mitigation measures submitted by Contractor and advise the Project Consultant accordingly; 3. Assess the effectiveness of the implemented mitigation measures.	Discuss proposed mitigation measures with IEC;     Make agreement on the mitigation proposal.	1. Inform the Project Consultant and confirm notification of the non- compliance in writing; 2. Rectify unacceptable practice; 3. Check all plant and equipment; 4. Amend working methods if appropriate; 5. Discuss with ET and IEC and propose mitigation measures to IEC and Project Consultant; 6. Implement the agree mitigation measures.	
Action level being exceeded by two or more consecutive sampling days at water sensitive receiver(s)	1. Identify the source(s) of impact by comparing the results with those collected at the gradient stations and the control stations as appropriate;  2. If exceedance is found to be caused by the marine works, repeat <i>in-situ</i> measurement to confirm findings;  3. Inform IEC and contractor;  4. Check monitoring data, all plant, equipment and Contractor's working methods;  5. Discuss mitigation measures with IEC, and Contractor;  6. Ensure mitigation measures are	1. Discuss mitigation measures with ET and Contractor; 2. Review proposal on mitigation measures submitted by Contractor and advise the Project Consultant accordingly; 3. Assess the effectiveness of the implemented mitigation measures.	1. Discuss proposed mitigation measures with IEC; 2. Make agreement on the mitigation proposal; 3. Assess the effectiveness of the implemented mitigation measures.	1. Inform the Project Consultant and confirm notification of the noncompliance in writing; 2. Rectify unacceptable practice; 3. Check all plant and equipment and consider changes of working methods; 4. Discuss with ET, IEC and Project Consultant and propose mitigation measures to IEC and Project Consultant within 3 working	

# CEDD Contract Agreement No. EDO/04/2018 Environmental Team for Cross Bay Link, Tseung Kwan O Event and Action Plan for Marine Water Quality Monitoring



	ACTION				
EVENT	Environmental Team (ET)	Independent Environmental Checker (IEC)	Project Consultant	Contractor	
	implemented; 7. Prepare to increase the monitoring frequency to daily; 8. If exceedance occurs at WSD salt water intake, inform WSD; 9. Repeat measurement on next day of exceedance.			days; 5. Implement the agreed mitigation measures.	
Limit level being exceeded by one sampling day at water sensitive receiver(s)	1. Identify the source(s) of impact by comparing the results with those collected at the gradient stations and the control stations as appropriate;  2. If exceedance is found to be caused by the marine works, repeat <i>in-situ</i> measurement to confirm findings;  3. Inform IEC, contractor and EPD  4. Check monitoring data, all plant, equipment and Contractor's working methods;  5. Discuss mitigation measures with IEC, ER and Contractor;  6. Ensure mitigation measures are implemented;  7. If exceedance occurs at WSD salt water intake, inform WSD.  8. ET should contact AFCD if the limit level is exceeded by one sampling day or two or more consecutive sampling days at water sensitive receiver(s).	1.Discuss mitigation measures with ET and Contractor; 2. Review proposal on mitigation measures submitted by Contractor and advise the Project Consultant accordingly; 3. Assess the effectiveness of the implemented mitigation measures.	1. Discuss proposed mitigation measures with IEC, ET and Contractor; 2. Request Contractor to critically review the working methods; 3. Make agreement on the mitigation measures to be implemented; 4. Assess the effectiveness of the implemented mitigation measures.	1. Inform the Project Consultant and confirm notification of the noncompliance in writing; 2. Rectify unacceptable practice; 3. Check all plant and equipment and consider changes of working methods; 4. Discuss with ET, IEC and Project Consultant and submit proposal of mitigation measures to IEC and Project Consultant within 3 working days of notification; 5. Implement the agreed mitigation measures.	
Limit level	1. Identify the source(s) of impact by	1. Discuss mitigation	1. Discuss proposed	1. Inform the Project	
being exceeded	comparing the results with those	measures with ET and	mitigation measures with	Consultant and confirm	
by two or more	collected at the gradient stations and the	Contractor;	IEC, ET and Contractor;	notification of the	

# CEDD Contract Agreement No. EDO/04/2018 Environmental Team for Cross Bay Link, Tseung Kwan O Event and Action Plan for Marine Water Quality Monitoring



	ACTION				
EVENT	Environmental Team (ET)	Independent Environmental Checker (IEC)	Project Consultant	Contractor	
consecutive	control stations as appropriate;	2. Review proposal on	2. Request Contractor to	noncompliance in writing;	
sampling days at	2. If exceedance is found to be caused	mitigation measures	critically review the	2. Rectify unacceptable	
water sensitive	by the marine works, repeat <i>in-situ</i>	submitted by Contractor	working methods;	practice;	
receiver(s)	measurement to confirm findings;	and advise the Project	3. Make agreement on the	3. Check all plant and	
	3. Inform IEC, contractor and EPD;	Consultant	mitigation measures to be	equipment and consider	
	4. Check monitoring data, all plant,	accordingly;	implemented;	changes of working methods;	
	equipment and Contractor's working	3. Assess the effectiveness of	4. Assess the effectiveness	4. Discuss with ET, IEC and	
	methods;	the implemented mitigation	of the implemented	Project Consultant and	
	5. Discuss mitigation measures with	measures.	mitigation measures;	submit proposal of mitigation	
	IEC, and Contractor;		5. Consider and instruct, if	measures to IEC and Project	
	6. Ensure mitigation measures are		necessary, the Contractor	Consultant within 3 working	
	implemented;		to slow down or to stop all	days of notification;	
	7. Prepare to increase the monitoring		or part of the marine work	5. Implement the agreed	
	frequency to daily;		until no exceedance of	mitigation measures;	
	8. If exceedance occurs at WSD salt		Limit level.	6. As directed by the	
	water intake, inform WSD;			Engineer, to slow down or to	
	9. Repeat measurement on next day of			stop all or part of the	
	exceedance.			construction activities.	



## Appendix F

Impact Monitoring Schedule of the Reporting Month and Coming Month



#### Impact Monitoring Schedule for the reporting month – March 2021

Date		Noise Monitoring	Air Quality	Monitoring
		(Leq30min)	1-Hour TSP	24-Hour TSP*
Mon	1-Mar-21	` •		✓
Tue	2-Mar-21			
Wed	3-Mar-21	✓	✓	
Thu	4-Mar-21			
Fri	5-Mar-21			
Sat	6-Mar-21			✓
Sun	7-Mar-21			
Mon	8-Mar-21			
Tue	9-Mar-21	✓	✓	
Wed	10-Mar-21			
Thu	11-Mar-21			
Fri	12-Mar-21			✓
Sat	13-Mar-21			
Sun	14-Mar-21			
Mon	15-Mar-21	✓	✓	
Tue	16-Mar-21			
Wed	17-Mar-21			
Thu	18-Mar-21			✓
Fri	19-Mar-21			
Sat	20-Mar-21		✓	
Sun	21-Mar-21			
Mon	22-Mar-21			
Tue	23-Mar-21			
Wed	24-Mar-21			✓
Thu	25-Mar-21			
Fri	26-Mar-21	✓	✓	
Sat	27-Mar-21			
Sun	28-Mar-21			
Mon	29-Mar-21			
Tue	30-Mar-21			✓
Wed	31-Mar-21			

<sup>\*24-</sup>Hour TSP at AM2 will be commenced once approval of High Volume Sample (HVS) installation at LP6 was obtained.

✓	Monitoring Day
	Sunday or Public Holiday



Impact Monitoring Schedule for coming month – April 2021

		Noise Monitoring	Air Quality	Monitoring	
	Date	(Leq30min)	1-Hour TSP	24-Hour TSP*	
Thu	1-Apr-21	✓	✓	✓	
Fri	2-Apr-21				
Sat	3-Apr-21				
Sun	4-Apr-21				
Mon	5-Apr-21				
Tue	6-Apr-21				
Wed	7-Apr-21	✓	✓	✓	
Thu	8-Apr-21				
Fri	9-Apr-21		✓		
Sat	10-Apr-21				
Sun	11-Apr-21				
Mon	12-Apr-21				
Tue	13-Apr-21			✓	
Wed	14-Apr-21	✓	✓		
Thu	15-Apr-21				
Fri	16-Apr-21				
Sat	17-Apr-21				
Sun	18-Apr-21				
Mon	19-Apr-21			✓	
Tue	20-Apr-21	<b>✓</b>	<b>✓</b>		
Wed	21-Apr-21				
Thu	22-Apr-21				
Fri	23-Apr-21				
Sat	24-Apr-21			✓	
Sun	25-Apr-21				
Mon	26-Apr-21	✓	✓		
Tue	27-Apr-21				
Wed	28-Apr-21				
Thu	29-Apr-21			✓	
Fri	30-Apr-21		✓		

<sup>\*24-</sup>Hour TSP at AM2 will be commenced once approval of High Volume Sample (HVS) installation at LP6 was obtained.

✓	Monitoring Day
	Sunday or Public Holiday



# Appendix G

**Calibration Certificates of Equipment and Accreditation Laboratory Certificate** 

#### TSP SAMPLER CALIBRATION CALCULATION SPREADSHEET

Location: Junction of Wan Po Road and Wan O Road

Date of Calibration: 27-Feb-21 Next Calibration Date: 27-Apr-21

Location ID: AM5

Next Candration Date: 27-Apr-Technician: Ho

Name and Model: TISCH HVS Model TE-5170

#### CONDITIONS

Sea Level Pressure (hPa) Temperature (°C)

1014
18.8

Corrected Pressure (mm Hg)
Temperature (K)

760.5 292

#### **CALIBRATION ORIFICE**

Make->	TISCH
Model->	5025A
Serial # ->	1612

Qstd Slope -> Qstd Intercept ->

2.10574 -0.00985

#### **CALIBRATION**

Plate	H20 (L)	H2() (B)	H20	Ostd	Ţ	IC	LINEAR
	1120 (L)	1120 (IV)	1120	_	1	IC	
No.	(in)	(in)	(in)	(m3/min)	(chart)	corrected	REGRESSION
18	5.90	5.90	11.8	1.654	57	58.23	Slope = 24.8341
13	3.80	3.80	7.6	1.328	51	52.10	Intercept = 18.0836
10	2.50	2.50	5.0	1.078	45	45.97	Corr. coeff. = 0.9934
7	1.90	1.90	3.8	0.941	40	40.86	
5	1.30	1.30	2.6	0.779	36	36.78	

#### Calculations:

Qstd = 1/m[Sqrt(H20(Pa/Pstd)(Tstd/Ta))-b]

IC = I[Sqrt(Pa/Pstd)(Tstd/Ta)]

Qstd = standard flow rate

IC = corrected chart respones

I = actual chart response

m = calibrator Qstd slope

b = calibrator Qstd intercept

Ta = actual temperature during calibration ( deg K

Pstd = actual pressure during calibration ( mm Hg

## For subsequent calculation of sampler flow:

1/m(( I )[Sqrt(298/Tav)(Pav/760)]-b)

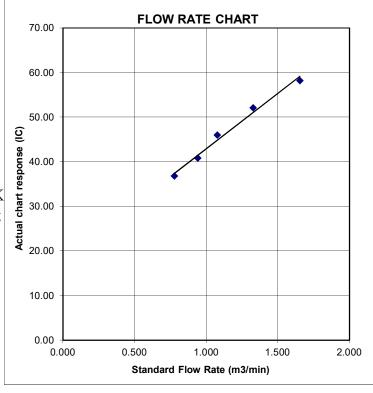
m = sampler slope

b = sampler intercept

I = chart response

Tav = daily average temperature

Pav = daily average pressure





RECALIBRATION DUE DATE:

January 19, 2022

# Certificate of Calibration

**Calibration Certification Information** 

Cal. Date: January 19, 2021

Rootsmeter S/N: 438320

Ta: 294 Pa: 755.1 °K

Operator: Jim Tisch

Calibration Model #: TE-5025A

Calibrator S/N: 1941

mm Hg

Run	Vol. Init (m3)	Vol. Final (m3)	ΔVol. (m3)	ΔTime (min)	ΔP (mm Hg)	ΔH (in H2O)
1	1	2	1	1.4830	3.2	2.00
2	3	4	- 1	1.0420	6.4	4.00
3	5	6	1	0.9290	8.0	5.00
4	7	8	1	0.8840	8.8	5.50
5	9	10	1	0.7340	12.9	8.00

	Data Tabulation							
Vstd	Qstd	$\sqrt{\Delta H\left(\frac{Pa}{Pstd}\right)\left(\frac{Tstd}{Ta}\right)}$		Qa	$\sqrt{\Delta H (Ta/Pa)}$			
(m3)	(x-axis)	(y-axis)	Va	(x-axis)	(y-axis)			
1.0029	0.6762	1.4192	0.9958	0.6715	0.8824			
0.9986	0.9583	2.0071	0.9915	0.9516	1.2479			
0.9965	1.0726	2.2440	0.9894	1.0650	1.3952			
0.9954	1.1260	2.3535	0.9883	1.1180	1.4633			
0.9899	1.3487	2.8385	0.9829	1.3391	1.7648			
150 S V	m=	2.10574	1900	m=	1.31858			
QSTD	b=	-0.00985	QA	b=	-0.00612			
	r=	0.99992		r=	0.99992			


	Calculation	ns	
Vstd=	ΔVol((Pa-ΔP)/Pstd)(Tstd/Ta)	Va=	ΔVol((Pa-ΔP)/Pa)
Qstd=	Vstd/ΔTime	Qa=	Va/ΔTime
	For subsequent flow ra	te calculatio	ns:
Qstd=	$1/m\left(\left(\sqrt{\Delta H\left(\frac{Pa}{Pstd}\right)\left(\frac{Tstd}{Ta}\right)}\right)-b\right)$	Qa=	$1/m\left(\left(\sqrt{\Delta H\left(Ta/Pa\right)}\right)-b\right)$

	Standard Conditions
Tstd:	298.15 °K
Pstd:	760 mm Hg
	Key
ΔH: calibrator	manometer reading (in H2O)
ΔP: rootsmete	er manometer reading (mm Hg)
Ta: actual abs	olute temperature (°K)
Pa: actual bar	ometric pressure (mm Hg)
b: intercept	
m: slope	

#### RECALIBRATION

US EPA recommends annual recalibration per 1998
40 Code of Federal Regulations Part 50 to 51,
Appendix B to Part 50, Reference Method for the
Determination of Suspended Particulate Matter in
the Atmosphere, 9.2.17, page 30

FAX: (513)467-9009



#### Sun Creation Engineering Limited

Calibration & Testing Laboratory

# Certificate of Calibration 校正證書

Certificate No. : C204290

證書編號

ITEM TESTED / 送檢項目 (Job No. / 序引編號: IC20-1324)

Date of Receipt / 收件日期: 30 July 2020

Description / 儀器名稱

Sound Calibrator (EQ083)

Manufacturer / 製造商 Rion

Model No. / 型號 Serial No./編號

NC-74 34246492

Supplied By / 委託者

Action-United Environmental Services and Consulting

Unit A, 20/F., Gold King Industrial Building, 35-41 Tai Lin Pai Road, Kwai Chung, N.T.

TEST CONDITIONS / 測試條件

Temperature / 溫度 :  $(23 \pm 2)^{\circ}C$  Relative Humidity / 相對濕度:  $(50 \pm 25)\%$ 

Line Voltage / 電壓

#### TEST SPECIFICATIONS / 測試規範

Calibration check

DATE OF TEST / 測試日期 2 August 2020

#### TEST RESULTS / 測試結果

The results apply to the particular unit-under-test only.

The results do not exceed manufacturer's specification.

The results are detailed in the subsequent page(s).

The test equipment used for calibration are traceable to National Standards via:

- The Government of The Hong Kong Special Administrative Region Standard & Calibration Laboratory
- The Bruel & Kjaer Calibration Laboratory, Denmark
- Agilent Technologies / Keysight Technologies
- Fluke Everett Service Center, USA

Tested By 測試

H T Wong Assistant Engineer

Certified By 核證

K C Lee Engineer Date of Issue 簽發日期

3 August 2020

The test equipment used for calibration is traceable to the National Standards as specified in this certificate. This certificate shall not be reproduced except in full, without the prior written approval of this laborator

本證書所載校正用之測試器材均可測源至國際標準。局部初印本證書需先獲本實驗所書而批准。



# Certificate of Calibration 校正證書

Certificate No.: C204290

證書編號

1. The unit-under-test (UUT) was allowed to stabilize in the laboratory for over 12 hours before the commencement of the test.

2. The results presented are the mean of 3 measurements at each calibration point.

3. Test equipment:

Equipment IDDescriptionCertificate No.CL130Universal CounterC203952CL281Multifunction Acoustic CalibratorCDK1806821TST150AMeasuring AmplifierC201309

Test procedure : MA100N.

5. Results:

5.1 Sound Level Accuracy

UUT	Measured Value	Mfr's Spec.	Uncertainty of Measured Value (dB)
Nominal Value	(dB)	(dB)	
94 dB, 1 kHz	94.0	± 0.3	± 0.2

5.2 Frequency Accuracy

UUT Nominal Value	Measured Value	Mfr's	Uncertainty of Measured Value
(kHz)	(kHz)	Spec.	(Hz)
1	1.002	1 kHz ± 1 %	± 1.

Remark: The uncertainties are for a confidence probability of not less than 95 %.

#### Note:

Only the original copy or the laboratory's certified true copy is valid.

The values given in this Certificate only relate to the values measured at the time of the test and any uncertainties quoted will not include allowance for the equipment long term drift, variations with environment changes, vibration and shock during transportation, overloading, mis-handling, or the capability of any other laboratory to repeat the measurement. Sun Creation Engineering Limited shall not be liable for any loss or damage resulting from the use of the equipment.

The test equipment used for calibration is traceable to the National Standards as specified in this certificate. This certificate shall not be reproduced except in full, without the prior written approval of this laboratory.

本證書所載校正用之測試器材均可溯源至國際標準。局部複印本證書需先獲本實驗所書而批准。



#### Sun Creation Engineering Limited

Calibration & Testing Laboratory

# Certificate of Calibration 校正證書

Certificate No. : C205469

證書編號

ITEM TESTED / 送檢項目 (Job No. / 序引編號: IC20-1324) Date of Receipt / 收件日期: 22 September 2020

Description / 儀器名稱 Sound Level Meter (EQ015)

Manufacturer / 製造商 Rion Model No. / 型號 NL-52 Serial No. / 編號 00142581

Supplied By / 委託者 Action-United Environmental Services and Consulting

> Unit A, 20/F., Gold King Industrial Building, 35-41 Tai Lin Pai Road, Kwai Chung, N.T.

TEST CONDITIONS / 測試條件

Temperature / 温度 :  $(23 \pm 2)^{\circ}C$ Relative Humidity / 相對濕度:  $(50 \pm 25)\%$ 

Line Voltage / 電壓

TEST SPECIFICATIONS / 測試規範

Calibration

DATE OF TEST / 測試日期 29 September 2020

TEST RESULTS / 測試結果

The results apply to the particular unit-under-test only.

The results do not exceed manufacturer's specification. (after adjustment)

The results are detailed in the subsequent page(s).

The test equipment used for calibration are traceable to National Standards via:

- The Government of The Hong Kong Special Administrative Region Standard & Calibration Laboratory

- Agilent Technologies / Keysight Technologies

- Fluke Everett Service Center, USA

- The Bruel & Kjaer Calibration Laboratory, Denmark

Tested By

測試

K P Cheuk

Assistant Engineer

Certified By

核證

Date of Issue 簽發日期

30 September 2020

Engineer

The test equipment used for calibration is traceable to the National Standards as specified in this certificate. This certificate shall not be reproduced except in full, without the prior written approval of this laboratory

E-mail/電郵: callab@suncreation.com

本證書所載校正用之測試器材均可溯源至國際標準。局部複印本證書需先獲本實驗所書面批准。



#### Sun Creation Engineering Limited

Calibration & Testing Laboratory

# Certificate of Calibration 校正證書

Certificate No.:

C205469

證書編號

- 1. The unit-under-test (UUT) was allowed to stabilize in the laboratory for over 12 hours, and switched on to warm up for over 10 minutes before the commencement of the test.
- 2. Self-calibration using the internal standard (After Adjustment) was performed before the test 6.1.1.2 to 6.3.2.
- 3. The results presented are the mean of 3 measurements at each calibration point.
- 4. Test equipment:

Equipment ID

Description

Certificate No.

CL280 CL281

40 MHz Arbitrary Waveform Generator Multifunction Acoustic Calibrator C200258

CDK1806821

- 5. Test procedure: MA101N.
- 6. Results:
- 6.1 Sound Pressure Level
- 6.1.1 Reference Sound Pressure Level

6.1.1.1 Before Adjustment

	UUT Setting			Applied Value		UUT	IEC 61672
Range (dB)	Function	Frequency Weighting	Time Weighting	Level (dB)	Freq. (kHz)	Reading (dB)	Class 1 Spec. (dB)
30 - 130	$L_{A}$	Α	Fast	94.00	1	* 92.4	± 1.1

<sup>\*</sup> Out of IEC 61672 Class 1 Spec.

6.1.1.2 After Adjustment

	UUT	Setting		Applie	d Value	UUT	IEC 61672
Range (dB)	Function	Frequency Weighting	Time Weighting	Level (dB)	Freq. (kHz)	Reading (dB)	Class 1 Spec. (dB)
30 - 130	L <sub>A</sub>	A	Fast	94.00	1	94.0	± 1.1

6.1.2 Linearity

Tel/電話: (852) 2927 2606

	UU'	T Setting		Applie	d Value	UUT
Range (dB)	Function	Frequency Weighting	Time Weighting	Level (dB)	Freq. (kHz)	Reading (dB)
30 - 130	$L_{A}$	A	Fast	94.00	1	94.0 (Ref.)
				104.00		104.0
				114.00		114.2

IEC 61672 Class 1 Spec. :  $\pm$  0.6 dB per 10 dB step and  $\pm$  1.1 dB for overall different.


The test equipment used for calibration is traceable to the National Standards as specified in this certificate. This certificate shall not be reproduced except in full, without the prior written approval of this laboratory.

E-mail/III II: callab/a/suncreation.com

本證書所載校正用之測試器材均可溯源至國際標準。局部複印本證書需先獲本實驗所書面批准。

Sun Creation Engineering Limited – Calibration & Testing Laboratory c/o 4/F, 1 Hing On Lane, Tuen Mun, New Territories, Hong Kong 輝創工程有限公司 - 校正及檢測實驗所 c/o 香港新界屯門興安里一號四樓

Fax/傳真: (852) 2744 8986



#### Sun Creation Engineering Limited

Calibration & Testing Laboratory

# Certificate of Calibration 校正證書

Certificate No.: C205469

證書編號

6.2 Time Weighting

	UUT	Setting		Applie	d Value	UUT	IEC 61672
Range (dB)	Function	Frequency Weighting	Time Weighting	Level (dB)	Freq. (kHz)	Reading (dB)	Class 1 Spec.
30 - 130	$L_A$	A	Fast	94.00	1	94.0	Ref.
			Slow			94.0	± 0.3

#### 6.3 Frequency Weighting

6.3.1 A-Weighting

	UUT	Setting		Appl	ied Value	UUT	IEC 61672
Range (dB)	Function	Frequency Weighting	Time Weighting	Level (dB)	Freq.	Reading (dB)	Class 1 Spec. (dB)
30 - 130	LA	A	Fast	94.00	63 Hz	67.7	-26.2 ± 1.5
	W. 1				125 Hz	77.8	-16.1 ± 1.5
					250 Hz	85.3	$-8.6 \pm 1.4$
					500 Hz	90.7	-3.2 ± 1.4
					1 kHz	94.0	Ref.
		1			2 kHz	95.2	$+1.2 \pm 1.6$
					4 kHz	95.0	$+1.0 \pm 1.6$
					8 kHz	93.0	-1.1 (+2.1; -3.1)
					12.5 kHz	89.6	-4.3 (+3.0 ; -6.0)

6.3.2 C-Weighting

	UUT	Setting		Appl	ied Value	UUT	IEC 61672
Range (dB)	Function	Frequency Weighting	Time Weighting	Level (dB)	Freq.	Reading (dB)	Class 1 Spec. (dB)
30 - 130	$L_{C}$	C	Fast	94.00	63 Hz	93.1	$-0.8 \pm 1.5$
					125 Hz	93.8	$-0.2 \pm 1.5$
					250 Hz	94.0	$0.0 \pm 1.4$
					500 Hz	94.0	$0.0 \pm 1.4$
					1 kHz	94.0	Ref.
					2 kHz	93.8	$-0.2 \pm 1.6$
					4 kHz	93.2	-0.8 ± 1.6
					8 kHz	91.1	-3.0 (+2.1; -3.1)
					12.5 kHz	87.6	-6.2 (+3.0 ; -6.0)

The test equipment used for calibration is traceable to the National Standards as specified in this certificate. This certificate shall not be reproduced except in full, without the prior written approval of this laboratory.

本證書所載校正用之測試器材均可溯源至國際標準。局部複印本證書需先獲本實驗所書面批准。



#### Sun Creation Engineering Limited

Calibration & Testing Laboratory

# Certificate of Calibration 校正證書

Certificate No.: C205469

證書編號

Remarks: - UUT Microphone Model No.: UC-59 & S/N: 15585

- Mfr's Spec. : IEC 61672 Class 1

- Uncertainties of Applied Value : 94 dB : 63 Hz - 125 Hz :  $\pm$  0.35 dB

104 dB : 1 kHz : ± 0.10 dB (Ref. 94 dB) 114 dB : 1 kHz : ± 0.10 dB (Ref. 94 dB)

- The uncertainties are for a confidence probability of not less than 95 %.

Note:

Only the original copy or the laboratory's certified true copy is valid.

The values given in this Certificate only relate to the values measured at the time of the test and any uncertainties quoted will not include allowance for the equipment long term drift, variations with environment changes, vibration and shock during transportation, overloading, mis-handling, or the capability of any other laboratory to repeat the measurement. Sun Creation Engineering Limited shall not be liable for any loss or damage resulting from the use of the equipment.

The test equipment used for calibration is traceable to the National Standards as specified in this certificate. This certificate shall not be reproduced except in full, without the prior written approval of this laboratory.

本證書所載校正用之測試器材均可溯源至國際標準。局部複印本證書需先獲本實驗所書面批准。

## ALS Technichem (HK) Pty Ltd

## ALS Laboratory Group

ANALYTICAL CHEMISTRY & TESTING SERVICES



#### SUB-CONTRACTING REPORT

HK2102511 : MR BEN TAM WORK ORDER CONTACT

**CLIENT** : ACTION UNITED ENVIRONMENT

SERVICES AND CONSULTING

: RM A 20/F., GOLD KING IND BLDG, NO. 35-41 **ADDRESS** SUB-BATCH : 1

> DATE RECEIVED : 15-JAN-2021 TAI LIN PAI ROAD, KWAI CHUNG, N.T. HONG DATE OF ISSUE : 26-JAN-2021

KONG

**PROJECT** NO. OF SAMPLES: 1

**CLIENT ORDER** 

## General Comments

Samples(s) was/ were submitted by client. Sample(s) arrived laboratory in ambient condition. The result(s) related only to the item(s) tested.

Sample information (Project name, Sample ID, Sampling date/time, etc.) is provided by client.

Calibration was subcontracted to and analysed by Action United Environmental Services & Consulting.

#### Signatories

This document has been signed by those names that appear on this report and are the authorised signatories

Sianatories Position

Richard Fung Managing Director

This is the Final Report and supersedes any preliminary report with this batch number.

All pages of this report have been checked and approved for release.

: HK2102511 WORK ORDER

SUB-BATCH

: 1 : ACTION UNITED ENVIRONMENT SERVICES AND CONSULTING CLIENT

PROJECT



ALS Lab	Client's Sample ID	Sample	Sample Date	External Lab Report No.
ID		Туре		
HK2102511-001	S/N: 3Y6503	AIR	15-Jan-2021	S/N: 3Y6503

## **Equipment Verification Report (TSP)**

#### **Equipment Calibrated:**

Type: Laser Dust monitor

Manufacturer: Sibata LD-3B

Serial No. 3Y6503

Equipment Ref: EQ112

Job Order HK2102511

#### **Standard Equipment:**

Standard Equipment: Higher Volume Sampler

Location & Location ID: AUES office (calibration room)

Equipment Ref: HVS 018

Last Calibration Date: 8 October 2020

### **Equipment Verification Results:**

Testing Date: 31 December 2020

Hour	Time	Mean Temp °C	Mean Pressure (hPa)	Concentration in mg/m³ (Standard Equipment)	Total Count (Calibrated Equipment)	Count/Minute (Total Count/60min)
2hr01min	09:16 ~ 11:17	10.9	1027.0	0.058	3127	25.8
2hr01min	11:19 ~ 11:20	10.9	1027.0	0.027	1347	11.1
2hr01min	11:22 ~ 13:23	10.9	1027.0	0.026	1298	10.8

Sensitivity Adjustment Scale Setting (Before Calibration) 655 (CPM)

Sensitivity Adjustment Scale Setting (After Calibration) 655 (CPM)

#### Linear Regression of Y or X

Slope (K-factor): 0.0022

Correlation Coefficient 0.9985

Date of Issue 8 January 2021

#### Remarks:

- 1. Strong Correlation (R>0.8)
- 2. Factor 0.0022 should be apply for TSP monitoring

\*If R<0.5, repair or re-verification is required for the equipment

0.07 0.06 0.05 0.04 0.03 0.02 0.01 0 5 10 15 20 25 30

Operator: Fai So Signature: Date: 8 January 2021

QC Reviewer: Ben Tam Signature: Date: 8 January 2021

#### TSP SAMPLER CALIBRATION CALCULATION SPREADSHEET

Location: Gold King Industrial Building, Kwai Chung Date of Calibration: 8-Oct-20
Location ID: Calibration Room Next Calibration Date: 8-Jan-21

#### CONDITIONS

Sea Level Pressure (hPa)
Temperature (°C)

1015.2 25.5

Corrected Pressure (mm Hg)
Temperature (K)

761.4 299

#### **CALIBRATION ORIFICE**

Make-> TISCH
Model-> 5025A
Calibration Date-> 7-Feb-20

Qstd Slope ->
Qstd Intercept ->
Expiry Date->

2.03014 -0.04616 7-Feb-21

#### **CALIBRATION**

Plate	H20 (L)	H2O (R)	H20	Qstd	I	IC	LINEAR
No.	(in)	(in)	(in)	(m3/min)	(chart)	corrected	REGRESSION
18	6.4	6.4	12.8	1.785	56	56.00	Slope = 38.0056
13	5.1	5.1	10.2	1.596	49	49.00	Intercept = -11.6655
10	4	4	8.0	1.416	42	42.00	Corr. coeff. = 0.9991
8	2.5	2.5	5.0	1.124	32	32.00	
5	1.5	1.5	3.0	0.876	21	21.00	

#### Calculations:

Qstd = 1/m[Sqrt(H20(Pa/Pstd)(Tstd/Ta))-b]

IC = I[Sqrt(Pa/Pstd)(Tstd/Ta)]

Qstd = standard flow rate

IC = corrected chart response

I = actual chart response

m = calibrator Qstd slope

b = calibrator Qstd intercept

Ta = actual temperature during calibration ( deg K )

Pstd = actual pressure during calibration ( mm Hg )

#### For subsequent calculation of sampler flow:

1/m(( I )[Sqrt(298/Tav)(Pav/760)]-b)

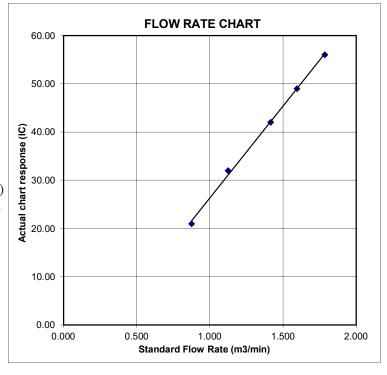
m = sampler slope

b = sampler intercept

I = chart response

Tav = daily average temperature

Pav = daily average pressure





## RECALIBRATION DUE DATE:

February 7, 2021

# Certificate of Calibration

**Calibration Certification Information** 

Cal. Date: February 7, 2020 Rootsmeter S/N: 438320

Ta: 295

°K

Operator: Jim Tisch

Pa: 745.5

mm Hg

Calibration Model #: TE-5025A

Calibrator S/N: 1612

Run	Vol. Init (m3)	Vol. Final (m3)	ΔVol. (m3)	ΔTime (min)	ΔP (mm Hg)	ΔH (in H2O)
1	1	2	1	1.3730	3.2	2.00
2	3	4	1	0.9820	6.4	4.00
3	5	6	1	0.8780	8.0	5.00
4	7	8	1	0.8340	8.8	5.50
5	9	10	1	0.6900	12.8	8.00

		Data Tabulat	ion		
Vstd (m3)	Qstd (x-axis)	$\sqrt{\Delta H\left(\frac{Pa}{Pstd}\right)\left(\frac{Tstd}{Ta}\right)}$ (y-axis)	Va	Qa (x-axis)	$\sqrt{\Delta H \left( \text{Ta/Pa} \right)}$ (y-axis)
0.9866	0.7186	1.4078	0.9957	0.7252	0.8896
0.9824	1.0004	1.9909	0.9914	1.0096	1.2581
0.9802	1.1165	2.2259	0.9893	1.1267	1.4066
0.9792	1.1741	2.3345	0.9882	1.1849	1.4753
0.9739	1.4114	2.8155	0.9828	1.4244	1.7792
	m=	2.03014		m=	1.27124
QSTD	b=	-0.04616	QA	b=	-0.02917
	r=	0.99995		r=	0.99995

	Calculation	ns	
Vstd=	ΔVol((Pa-ΔP)/Pstd)(Tstd/Ta)	Va=	ΔVol((Pa-ΔP)/Pa)
Qstd=	Vstd/∆Time	Qa=	Va/ΔTime
	For subsequent flow ra	te calculatio	ns:
Qstd=	$1/m\left(\left(\sqrt{\Delta H\left(\frac{Pa}{Pstd}\right)\left(\frac{Tstd}{Ta}\right)}\right)-b\right)$	Qa=	$1/m\left(\left(\sqrt{\Delta H\left(Ta/Pa\right)}\right)-b\right)$

	Standard Conditions
Tstd:	298.15 °K
Pstd:	760 mm Hg
	Key
ΔH: calibrator	manometer reading (in H2O)
ΔP: rootsmete	er manometer reading (mm Hg)
Ta: actual abs	olute temperature (°K)
Pa: actual bar	ometric pressure (mm Hg)
b: intercept	
m: slope	

#### RECALIBRATION

US EPA recommends annual recalibration per 1998 40 Code of Federal Regulations Part 50 to 51, Appendix B to Part 50, Reference Method for the Determination of Suspended Particulate Matter in the Atmosphere, 9.2.17, page 30

Tisch Environmental, Inc. 145 South Miami Avenue Village of Cleves, OH 45002 www.tisch-env.com

TOLL FREE: (877)263-7610 FAX: (513)467-9009

## ALS Technichem (HK) Pty Ltd

## ALS Laboratory Group

ANALYTICAL CHEMISTRY & TESTING SERVICES



#### **SUB-CONTRACTING REPORT**

CONTACT : MR BEN TAM WORK ORDER : HK2102507

CLIENT : ACTION UNITED ENVIRONMENT

SERVICES AND CONSULTING

ADDRESS : RM A 20/F., GOLD KING IND BLDG, NO. 35-41 SUB-BATCH : 1

TAI LIN PAI ROAD, KWAI CHUNG, N.T. HONG

DATE RECEIVED : 15-JAN-2021

DATE OF ISSUE : 26-JAN-2021

KONG

PROJECT : NO. OF SAMPLES : 1

CLIENT ORDER :---

## General Comments

 Samples(s) was/ were submitted by client. Sample(s) arrived laboratory in ambient condition. The result(s) related only to the item(s) tested.

- Sample information (Project name, Sample ID, Sampling date/time, etc.) is provided by client.
- Calibration was subcontracted to and analysed by Action United Environmental Services & Consulting.

#### Signatories

This document has been signed by those names that appear on this report and are the authorised signatories

Signatories Position

Richard Fung Managing Director

This is the Final Report and supersedes any preliminary report with this batch number.

All pages of this report have been checked and approved for release.

: HK2102507 WORK ORDER

SUB-BATCH

: 1 : ACTION UNITED ENVIRONMENT SERVICES AND CONSULTING CLIENT

PROJECT



ALS Lab	Client's Sample ID	Sample	Sample Date	External Lab Report No.
ID		Туре		
HK2102507-001	S/N: 366410	AIR	15-Jan-2021	S/N: 366410

## **Equipment Verification Report (TSP)**

#### **Equipment Calibrated:**

Type: Laser Dust monitor

Manufacturer: Sibata LD-3B

Serial No. 366410

Equipment Ref: EQ110

Job Order HK2102507

#### **Standard Equipment:**

Standard Equipment: Higher Volume Sampler

Location & Location ID: AUES office (calibration room)

Equipment Ref: HVS 018

Last Calibration Date: 8 October 2020

### **Equipment Verification Results:**

Testing Date: 31 December 2020

Hour	Time	Mean Temp °C	Mean Pressure (hPa)	Concentration in mg/m³ (Standard Equipment)	Total Count (Calibrated Equipment)	Count/Minute (Total Count/60min)
2hr01min	09:16 ~ 11:17	10.9	1027.0	0.058	3158	26.1
2hr01min	11:19 ~ 11:20	10.9	1027.0	0.027	1608	13.3
2hr01min	11:22 ~ 13:23	10.9	1027.0	0.026	1107	9.2

0.07

Sensitivity Adjustment Scale Setting (Before Calibration) 674 (CPM)

Sensitivity Adjustment Scale Setting (After Calibration) 674 (CPM)

#### Linear Regression of Y or X

 Slope (K-factor):
 0.0022

 Correlation Coefficient
 0.9895

 Date of Issue
 8 January 2021

#### 0.06 0.05 0.04 0.03 0.02 y = 0.0022x + 0.0016 R<sup>2</sup> = 0.9791 0.01 0 5 10 15 20 25 30

#### Remarks:

1. Strong Correlation (R>0.8)

2. Factor 0.0022 should be apply for TSP monitoring

\*If R<0.5, repair or re-verification is required for the equipment

Operator : \_\_\_\_\_\_ Fai So\_\_\_\_ Signature : \_\_\_\_\_\_ Date : \_\_\_\_\_ 8 January 2021

QC Reviewer: Ben Tam Signature: Date: 8 January 2021

#### TSP SAMPLER CALIBRATION CALCULATION SPREADSHEET

Location: Gold King Industrial Building, Kwai Chung Date of Calibration: 8-Oct-20
Location ID: Calibration Room Next Calibration Date: 8-Jan-21

#### CONDITIONS

Sea Level Pressure (hPa)
Temperature (°C)

1015.2 25.5

Corrected Pressure (mm Hg)
Temperature (K)

761.4 299

#### **CALIBRATION ORIFICE**

Make-> TISCH
Model-> 5025A
Calibration Date-> 7-Feb-20

Qstd Slope ->
Qstd Intercept ->
Expiry Date->

2.03014 -0.04616 7-Feb-21

#### **CALIBRATION**

Plate	H20 (L)	H2O (R)	H20	Qstd	I	IC	LINEAR
No.	(in)	(in)	(in)	(m3/min)	(chart)	corrected	REGRESSION
18	6.4	6.4	12.8	1.785	56	56.00	Slope = 38.0056
13	5.1	5.1	10.2	1.596	49	49.00	Intercept = -11.6655
10	4	4	8.0	1.416	42	42.00	Corr. coeff. = 0.9991
8	2.5	2.5	5.0	1.124	32	32.00	
5	1.5	1.5	3.0	0.876	21	21.00	

#### Calculations:

Qstd = 1/m[Sqrt(H20(Pa/Pstd)(Tstd/Ta))-b]

IC = I[Sqrt(Pa/Pstd)(Tstd/Ta)]

Qstd = standard flow rate

IC = corrected chart response

I = actual chart response

m = calibrator Qstd slope

b = calibrator Qstd intercept

Ta = actual temperature during calibration ( deg K )

Pstd = actual pressure during calibration ( mm Hg )

#### For subsequent calculation of sampler flow:

1/m(( I )[Sqrt(298/Tav)(Pav/760)]-b)


m = sampler slope

b = sampler intercept

I = chart response

Tav = daily average temperature

Pav = daily average pressure





## RECALIBRATION DUE DATE:

February 7, 2021

# Certificate of Calibration

**Calibration Certification Information** 

Cal. Date: February 7, 2020 Rootsmeter S/N: 438320

Ta: 295

°K

Operator: Jim Tisch

Pa: 745.5

mm Hg

Calibration Model #: TE-5025A

Calibrator S/N: 1612

Run	Vol. Init (m3)	Vol. Final (m3)	ΔVol. (m3)	ΔTime (min)	ΔP (mm Hg)	ΔH (in H2O)
1	1	2	1	1.3730	3.2	2.00
2	3	4	1	0.9820	6.4	4.00
3	5	6	1	0.8780	8.0	5.00
4	7	8	1	0.8340	8.8	5.50
5	9	10	1	0.6900	12.8	8.00

		Data Tabulat	ion		
Vstd (m3)	Qstd (x-axis)	$\sqrt{\Delta H\left(\frac{Pa}{Pstd}\right)\left(\frac{Tstd}{Ta}\right)}$ (y-axis)	Va	Qa (x-axis)	$\sqrt{\Delta H \left( \text{Ta/Pa} \right)}$ (y-axis)
0.9866	0.7186	1.4078	0.9957	0.7252	0.8896
0.9824	1.0004	1.9909	0.9914	1.0096	1.2581
0.9802	1.1165	2.2259	0.9893	1.1267	1.4066
0.9792	1.1741	2.3345	0.9882	1.1849	1.4753
0.9739	1.4114	2.8155	0.9828	1.4244	1.7792
	m=	2.03014		m=	1.27124
QSTD	b=	-0.04616	QA	b=	-0.02917
	r=	0.99995		r=	0.99995

	Calculation	ns	
Vstd=	ΔVol((Pa-ΔP)/Pstd)(Tstd/Ta)	Va=	ΔVol((Pa-ΔP)/Pa)
Qstd=	Vstd/∆Time	Qa=	Va/ΔTime
	For subsequent flow ra	te calculatio	ns:
Qstd=	$1/m\left(\left(\sqrt{\Delta H\left(\frac{Pa}{Pstd}\right)\left(\frac{Tstd}{Ta}\right)}\right)-b\right)$	Qa=	$1/m\left(\left(\sqrt{\Delta H\left(Ta/Pa\right)}\right)-b\right)$

	Standard Conditions
Tstd:	298.15 °K
Pstd:	760 mm Hg
	Key
ΔH: calibrator	manometer reading (in H2O)
ΔP: rootsmete	er manometer reading (mm Hg)
Ta: actual abs	olute temperature (°K)
Pa: actual bar	ometric pressure (mm Hg)
b: intercept	
m: slope	

#### RECALIBRATION

US EPA recommends annual recalibration per 1998 40 Code of Federal Regulations Part 50 to 51, Appendix B to Part 50, Reference Method for the Determination of Suspended Particulate Matter in the Atmosphere, 9.2.17, page 30

Tisch Environmental, Inc. 145 South Miami Avenue Village of Cleves, OH 45002 www.tisch-env.com

TOLL FREE: (877)263-7610 FAX: (513)467-9009



## **Calibration Certificate**

Number: CCP/80000

Customer:

Hong Kong Landfill Restoration Group Limited

Contact Person:

Mr. Stanley Cheng

Detector Model:

**RKI** Eagle

Serial Number:

E094106

Sensor Type	Calibration gas & concentration	Fresh air reading	Span Set to	Gas Mfg. Co. Cylinder / Lot No.
CH4	50% vol	0% vol	50% vol	SPANTECH / M70/05/2020-1 to 6
СН4	50% LEL	0% LEL	50% LEL	SPANTECH / M63/05/2020-1 to 6
O2	18% vol	20.9% vol	18% vol	SPANTECH / M63/05/2020-1 to 6
CO2	30% vol	0% vol	30% vol	SPANTECH / AG3431-7-1

Next Calibration Date: 30th July 2021

Remarks: Instrument PASSED - fit for service.

Authorized Signature

Technical Department

Date: 31st July 2020

FireMark Hong Kong Limited
Flat A, 11/F., Hop Hing Industrial Building, 704 Castle Peak Road, Lai Chi Kok,
Kowloon, Hong Kong
Tel: (852) 2751 8871 Fax: (852) 2751 8806



# Appendix H

**Database of Monitoring Results** 



24-hour TSI	P Monitoring	Data for A	AM5												
DATE	SAMPLE NUMBER		APSED TIM	ME	CHART READING			AVG TEMP	AVG AIR PRESS	STANDARD FLOW RATE	AIR VOLUME	FILTER WEIGHT (g)		DUST WEIGHT COLLECTED	24-hr TSP
	NUMBER	INITIAL	FINAL	(min)	MIN	MAX	AVG	(℃)	(hPa)	(m³/min)	(std m <sup>3</sup> )	INITIAL	FINAL	(g)	$(\mu g/m^3)$
1-Mar-21	26921	17558.87	17582.87	1440.00	52	52	52.0	21.9	1016.2	1.38	1987	2.6473	2.8293	0.1820	92
6-Mar-21	26828	17582.87	17606.87	1440.00	50	50	50.0	21	1018.7	1.30	1878	2.6369	2.7858	0.1489	79
12-Mar-21	26376	17606.87	17630.87	1440.00	50	50	50.0	23.2	1018.4	1.30	1867	2.6868	2.8528	0.1660	89
18-Mar-21	26923	17630.87	17654.87	1440.00	48	50	49.0	23.4	1013.2	1.25	1800	2.6514	2.7913	0.1399	78
24-Mar-21	26910	17654.87	17678.87	1440.00	58	58	58.0	24.1	1015.2	1.61	2323	2.6641	3.0296	0.3655	157
30-Mar-21	26227	17680.87	17704.87	1440.00	50	50	50.0	26.6	1006.2	1.27	1833	2.6818	2.7827	0.1009	55

Daytime No	ise Mea	asureme	ent Resu	ılts (dB)	at CNN	MS1														
	Start	1st	Leq (5n	nin)	2nd	Leq (51	nin)	3rd	Leq (51	min)	4th	Leq (5r	nin)	5th	Leq (5n	nin)	6th	Leq (5n	nin)	
Date	Time	Leq,	L10, dB(A)	L90, dB(A)	Leq, dB(A)	L10, dB(A)	L90,	Leq, dB(A)	L10,	L90, dB(A)	Leq, dB(A)	L10, dB(A)	L90, dB(A)	Leq, dB(A)	L10, dB(A)	L90, dB(A)	Leq, dB(A)	L10, dB(A)	L90, dB(A)	Leq30min, dB(A)
3-Mar-21	10:32	62.5	65.0	57.0	61.6	63.5	55.5	62.4	65.0	57.5	60.0	63.0	55.0	58.4	60.5	55.5	57.7	59.5	54.5	60.8
9-Mar-21	9:41	67.0	67.5	66.5	68.4	69.5	66.5	69.2	69.5	68.5	69.1	69.5	68.5	69.5	69.5	69.0	71.6	72.0	70.0	69.4
15-Mar-21	14:04	69.5	71.5	66.0	70.2	71.0	68.5	68.3	70.0	65.5	68.8	70.5	66.0	66.1	67.5	64.0	66.5	68.5	64.0	68.5
26-Mar-21	13:48	70.4	69.5	65.0	71.8	74.5	65.0	72.4	74.5	68.5	67.7	71.0	63.0	70.3	75.5	762.5	62.0	64.0	60.5	70.1
Daytime No	ise Mea	sureme	ent Resu	ılts (dB)	at CNN	MS2		I.				U.	<u>.</u>	Ţ.		Ţ.		I.		
J.			Leg (5n			Leg (51	nin)	3rd	Leq (51	min)	4th	Leg (5r	nin)	5th	Leg (5n	nin)	6th	Leq (5n	nin)	
Date	Start	Leq,		L90,	Leq,	L10,	L90,	Leq,	L10,	L90,	Leq,	L10,	L90,	Leq,	L10.	L90,	Leq,	L10.	L90,	Leq30min, dB(A)
	Time		dB(A)			dB(A)	,	dB(A)	/	dB(A)		dB(A)			dB(A)			dB(A)		1 / ( /
3-Mar-21	9:45	62.9	66.0	57.0	64.4	66.5	57.5	60.3	62.5	55.5	63.5	67.0	56.0	58.6	61.5	54.5	59.3	61.0	56.0	62.0
9-Mar-21	10:27	71.7	76.0	51.5	67.8	61.5	52.0	57.7	60.5	54.5	59.2	62.0	55.0	61.0	63.0	56.5	65.5	65.5	54.0	66.5
15-Mar-21	13:10	70.7	72.0	68.5	70.1	71.0	68.5	69.9	71.5	68.0	70.4	70.5	68.0	69.7	71.0	67.0	71.8	72.0	67.5	70.5
26-Mar-21	14:37	69.1	70.5	65.5	68.6	71.5	65.0	64.8	66.5	62.5	65.6	69.5	60.0	64.2	65.5	63.0	64.1	66.0	60.0	66.6
Daytime No	ise Mea	asureme	ent Resu	ılts (dB)	at CNN	MS5														
	Start	1st	Leq (5n	nin)	2nd	Leq (51	nin)	3rd	Leq (51	min)	4th	Leq (5r	nin)	5th	Leq (5n	nin)	6th	Leq (5n	nin)	
Date	Time	Leq, dB(A)	L10, dB(A)	L90, dB(A)	Leq30min, dB(A)															
3-Mar-21	13:05	61.4	64.0	55.5	61.7	65.0	55.0	63.4	65.5	56.5	63.0	66.0	55.5	62.1	66.0	55.0	63.8	66.0	56.5	62.7
9-Mar-21	13:49	60.6	61.5	59.5	60.8	62.0	59.5	60.8	61.5	60.0	61.4	62.5	60.5	61.5	62.0	60.5	63.2	66.0	60.0	61.5
15-Mar-21	14:52	66.1	67.0	65.0	66.3	67.5	64.5	66.1	67.0	64.5	69.2	70.5	66.5	68.5	69.5	67.5	66.9	68.0	65.5	67.4
26-Mar-21	15:22	64.0	66.5	60.5	61.9	63.5	60.0	63.9	65.5	62.0	63.6	64.5	62.5	64.1	65.5	62.0	63.5	66.0	61.0	63.6

Landfill Gas Monitoring Results (Wan O Road)

						s Monitoring	g Results (	Wan O Road)	xygen (%)		Carbo	on Dioxide (%	)
Monitoring	Date	Time	Weather	Temperature (°C)		Action	Limit	Measurement	Action	Limit	Measurement	Action	Limit
Location	Duce	11110	,, cutilci		Result	Level	Level	Result	Level	Level	Result	Level	Level
	1/3/2021	8:30	C	20	0	10	20	20.8		18		0.5	1.5
	1/3/2021	14:00	Sunny	25	0	10	20	20.8	19	18	0	0.5	1.5
	2/3/2021	8:30	C	19	0	10	20	20.7	19	18	0	0.5	1.5
	2/3/2021	14:00	Sunny	26	0	10	20	20.8	19	18	0	0.5	1.5
	3/3/2021	8:30	г.	17	0	10	20	20.7	19	18	0	0.5	1.5
	3/3/2021	14:00	Fine	20	0	10	20	20.8	19	18	0	0.5	1.5
	4/3/2021	8:30	D - i	17	0	10	20	20.7	19	18	0	0.5	1.5
	4/3/2021	14:00	Rain	20	0	10	20	20.8	19	18	0	0.5	1.5
	5/3/2021	8:30	Fine	19	0	10	20	20.7	19	18	0	0.5	1.5
	5/3/2021	14:00	rine	21	0	10	20	20.8	19	18	0	0.5	1.5
	6/3/2021	8:30	Rain	20	0	10	20	20.8	19	18	0	0.5	1.5
	6/3/2021	14:00	Kam	22	0	10	20	20.7	19	18	0	0.5	1.5
	8/3/2021	8:30	Fine	18	0	10	20	20.8	19	18	0	0.5	1.5
	8/3/2021	14:00	rine	22	0	10	20	20.7	19	18	0	0.5	1.5
	9/3/2021	8:30	Sunny	18	0	10	20	20.8	19	18	0	0.5	1.5
	9/3/2021	14:00	Sullily	23	0	10	20	20.8	19	18	0	0.5	1.5
	10/3/2021	8:30	Sunny	19	0	10	20	20.8	19	18	0	0.5	1.5
	10/3/2021	14:00	Sullily	22	0	10	20	20.6	19	18	0	0.5	1.5
	11/3/2021	8:30	Sunny	19	0	10	20	20.8	19	18	0	0.5	1.5
	11/3/2021	14:00	Sullily	24	0	10	20	20.8	19	18	0	0.5	1.5
	12/3/2021	8:30	Sunny	20	0	10	20	20.8	19	18	0	0.5	1.5
	12/3/2021	14:00	Sullily	27	0	10	20	20.7	19	18	0	0.5	1.5
	13/3/2021	8:30	Fine	20	0	10	20	20.8	19	18	0	0.5	1.5
	13/3/2021	14:00	Fille	25	0	10	20	20.8	19	18	0	0.5	1.5
	15/3/2021	8:30	Sunny	20	0	10	20	20.7	19	18	0	0.5	1.5
	15/3/2021	14:00	Sullily	26	0	10	20	20.8	19	18	0	0.5	1.5
Wan O Road	16/3/2021	8:30	Fine	21	0	10	20	20.8	19	18	0	0.5	1.5
Wall O Road	16/3/2021	14:00	Tille	28	0	10	20	20.7	19	18	0	0.5	1.5
	17/3/2021	8:30	Sunny	21	0	10	20	20.8	19	18	0	0.5	1.5
	17/3/2021	14:00	Sumiy	28	0	10	20	20.7	19	18	0	0.5	1.5
	18/3/2021	8:30	Sunny	22	0	10	20	20.8	19	18	0	0.5	1.5
	18/3/2021	14:00	Sumy	26	0	10	20	20.8	19	18	0	0.5	1.5
	19/3/2021	8:30	Fine	23	0	10	20	20.6	19	18	0	0.5	1.5
	19/3/2021	14:00	1 1110	27	0	10	20	20.8	19	18	0	0.5	1.5
	20/3/2021	8:30	Fine	22	0	10	20	20.7	19	18	0	0.5	1.5
	20/3/2021	14:00		30	0	10	20	20.8	19	18	0	0.5	1.5
	22/3/2021	8:30	Sunny	16	0	10	20	20.8	19	18	0	0.5	1.5
	22/3/2021	14:00	J	21	0	10	20	20.6	19	18	0	0.5	1.5
	23/3/2021	8:30	Sunny	18	0	10	20	20.7	19	18	0	0.5	1.5
	23/3/2021	14:00		20	0	10	20	20.8	19	18		0.5	1.5
	24/3/2021	8:30	Sunny	18	0	10	20	20.7	19	18	0	0.5	1.5
	24/3/2021	14:00		24	0	10	20	20.8	19	18	0	0.5	1.5
	25/3/2021	8:30	Sunny	20	0	10	20	20.8	19	18	0	0.5	1.5
	25/3/2021	14:00		25	0	10	20	20.8	19	18	0	0.5	1.5
	26/3/2021	8:30	Sunny	19	0	10	20	20.7	19	18	0	0.5	1.5
	26/3/2021	14:00		25	0	10	20	20.8	19	18	0	0.5	1.5
	27/3/2021	8:30	Sunny	21	0	10	20	20.7	19	18	0	0.5	1.5
	27/3/2021	14:00		28	0	10	20	20.6	19	18	0	0.5	1.5
	29/3/2021	8:30	Sunny	23	0	10	20	20.8	19	18		0.5	1.5
	29/3/2021	14:00		28	0	10	20	20.8	19	18		0.5	1.5
	30/3/2021	8:30	Sunny	25	0	10	20	20.7	19	18		0.5	1.5
	30/3/2021	14:00		29	0	10							1.5
	31/3/2021	8:30	Sunny	25	0	10	20	20.8		18		0.5	1.5
	31/3/2021	14:00	,	29	0	10	20	20.7	19	18	0	0.5	1.5

# Remark:

Parameter	Criteria	Measurement
Ovvegon	Action Level	< 19%
Oxygen	Limit Level	< 18%
Methane	Action Level	> 10% LEL (> 0.5% v/v)
Methane	Limit Level	> 20% LEL (>1% v/v)
Carbon	Action Level	> 0.5%
Dioxide	Limit Level	> 1.5%

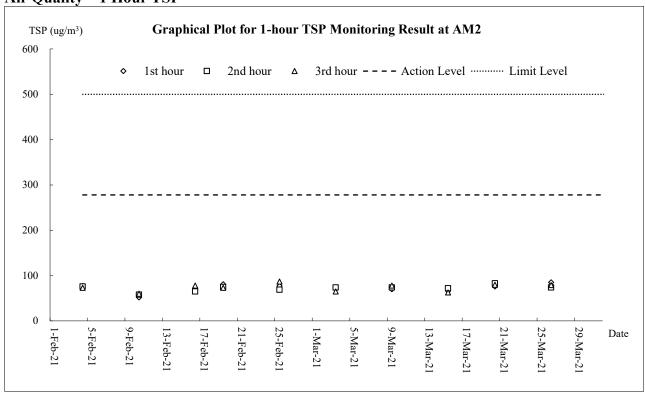



# Appendix I

**Graphical Plots of Monitoring Results** 



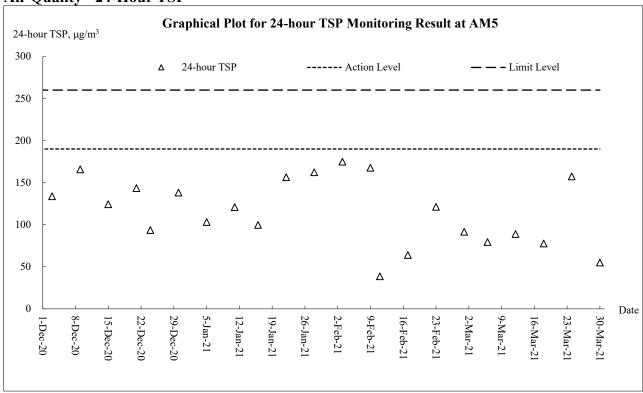
Air Quality - 1 Hour TSP





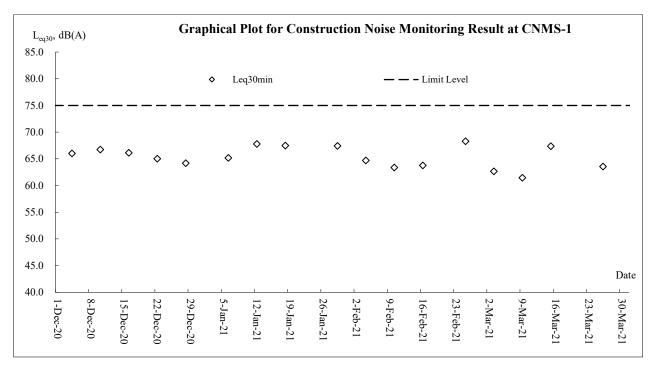


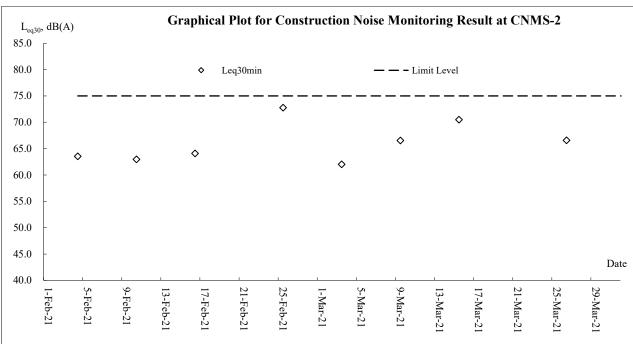
**Air Quality - 24-Hour TSP** 



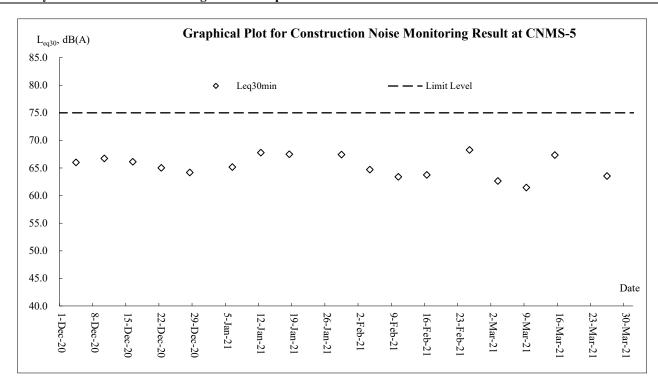


#### **Construction Noise**











# Appendix J

**Meteorological Data** 



				Tseung Kwan O Station				
Date		Weather	Total Rainfall (mm)	Mean Air Temp. (°C)	Wind Speed (km/h)	Mean Relative Humidity (%)	Wind Direction (degree)	
1-Mar-21	Mon	Cloudy with a few rain and mist patches.	Trace	21.6	Maintena nce	79.2	Maintenance	
2-Mar-21	Tue	Moderate easterly winds.	Trace	21.5	10	70.2	E/NE	
3-Mar-21	Wed	Becoming cloudy tonight.	0.3	18	9.7	81	NE	
4-Mar-21	Thu	Mainly fine. Hot in the afternoon.	1	18	6	88.5	N/NE	
5-Mar-21	Fri	Mainly cloudy. One or two rain and mist patches	Trace	19	5	92.5	N/NW	
6-Mar-21	Sat	Cloudy with a few rain and mist patches.	1.5	19.8	5.5	91	N/NE	
7-Mar-21	Sun	Mainly cloudy.	0.2	19.2	6	92	N/NE	
8-Mar-21	Mon	Moderate easterly winds.	0.3	19.2	7	85.5	N/NE	
9-Mar-21	Tue	Sunny intervals during the day.	0	19.6	7.5	79	NE	
10-Mar-21	Wed	Mainly cloudy.	Trace	19.1	8	82.5	NE	
11-Mar-21	Thu	Moderate easterly winds, occasionally fresh offshore.	0	20.2	9.5	80.5	N/NE	
12-Mar-21	Fri	Light to moderate easterly winds.	0	22.8	7.0	79.2	E/NE	
13-Mar-21	Sat	Moderate easterly winds.	Trace	Maintena nce	8.5	Maintenance	E/NE	
14-Mar-21	Sun	Sunny intervals during the day.	0	Maintena nce	6.0	Maintenance	NE	
15-Mar-21	Mon	Light to moderate easterly winds.	0	Maintena nce	8.5	Maintenance	NE	
16-Mar-21	Tue	Becoming cloudy tonight.	0	23.7	6.2	76	S	
17-Mar-21	Wed	Mainly fine. Hot in the afternoon.	Trace	24.3	7	79	S	
18-Mar-21	Thu	Mainly cloudy. One or two rain and mist patches	0.2	22.7	6.2	79	N/NE	
19-Mar-21	Fri	Becoming cloudy overnight with one or two light rain patches and coastal mist.	Trace	24	7	87.5	NE	
20-Mar-21	Sat	Rather warm with sunny periods during the day.	0	24.3	8.7	81.5	NE	
21-Mar-21	Sun	Bright periods in the afternoon.	0	20	10.2	64.5	NE	
22-Mar-21	Mon	Moderate easterly winds.	Trace	17.4	6.7	62.2	NE	
23-Mar-21	Tue	Sunny intervals during the day.	0	18.3	6.2	58.2	N/NE	
24-Mar-21	Wed	Light to moderate easterly winds.	0	20.6	6.2	66.2	E/NE	
25-Mar-21	Thu	Mainly fine. Hot in the afternoon.	0	21.5	8.7	71	E/NE	
26-Mar-21	Fri	Mainly cloudy. One or two rain and mist patches	0	21.4	10	70	NE	
27-Mar-21	Sat	Sunny intervals during the day.	0	24.3	11.2	69.5	NE	
28-Mar-21	Sun	Moderate southerly winds.	0	25.1	6.2	71.7	S/SW	
29-Mar-21	Mon	Mainly cloudy.	0	26.5	7.5	76.5	S/SW	
30-Mar-21	Tue	Hot with sunny periods and isolated showers	0	27.5	6.2	73.7	S	
31-Mar-21	Wed	Moderate southerly winds.	0	26.6	7	79.5	S	



# Appendix K

**Waste Flow Table** 



## **Contract 1**

## Monthly Summary Waste Flow Table for 2021 (year)

Name of Person completing the record: <u>Calvin So (EO)</u>

Project: Cross Bay Link, TKO, Main Bridge and Associated Works

Contract No.: NE/2017/07

Troject . Ci	Toject : Cross Bay Link, TKO, Main Bridge and Associated Works										2017/07		
	Actual Quantities of Inert C&D Materials Generated Monthly							Actual Quantities of C&D Wastes Generated Monthly					
Month	Total Quantity Generated	Hard Rock and Large Broken Concrete	Reused in the Contract	Reused in other Projects	Disposed as Public Fill	Imported Fill	Metals	Paper/ cardboard packaging	Plastics (see Note 3)	Chemical Waste	Others, e.g. general refuse		
	(in '000m <sup>3</sup> )	(in '000m <sup>3</sup> )	(in '000m <sup>3</sup> )	(in '000m <sup>3</sup> )	(in '000m <sup>3</sup> )	(in '000m <sup>3</sup> )	(in '000 kg)	(in '000kg)	(in '000kg)	(in '000kg)	(in '000 m <sup>3</sup> )		
Jan	0.132	0.000	0.000	0.000	0.132	0.000	0.000	0.113	0.000	0.000	0.399		
Feb	0.108	0.000	0.000	0.000	0.108	0.000	0.000	0.186	0.000	0.000	0.351		
Mar	0.060	0.000	0.000	0.000	0.060	0.000	0.000	0.099	0.000	0.000	0.512		
Apr	0.000	0.000	0.000	0.000	0.000	0.000	0.000	0.000	0.000	0.000	0.000		
May	0.000	0.000	0.000	0.000	0.000	0.000	0.000	0.000	0.000	0.000	0.000		
Jun	0.000	0.000	0.000	0.000	0.000	0.000	0.000	0.000	0.000	0.000	0.000		
Sub-total	0.300	0.000	0.000	0.000	0.300	0.000	0.000	0.398	0.000	0.000	1.262		
Jul	0.000	0.000	0.000	0.000	0.000	0.000	0.000	0.000	0.000	0.000	0.000		
Aug	0.000	0.000	0.000	0.000	0.000	0.000	0.000	0.000	0.000	0.000	0.000		
Sep	0.000	0.000	0.000	0.000	0.000	0.000	0.000	0.000	0.000	0.000	0.000		
Oct	0.000	0.000	0.000	0.000	0.000	0.000	0.000	0.000	0.000	0.000	0.000		
Nov	0.000	0.000	0.000	0.000	0.000	0.000	0.000	0.000	0.000	0.000	0.000		
Dec	0.000	0.000	0.000	0.000	0.000	0.000	0.000	0.000	0.000	0.000	0.000		
Total	0.300	0.000	0.000	0.000	0.300	0.000	0.000	0.398	0.000	0.000	1.262		

#### Note:

- 1. For non-inert portion of C&D material, assume the density of 1 m<sup>3</sup> general refuse is equal to 200 kg.
- 2. For inert portion of C&D material, assume 6 m<sup>3</sup> per each full-filled dump truck.
- 3. All values are round off to the third decimal places.



**Contract 2** 

#### Monthly Summary Waste Flow Table for 2021 Year

	Actual Quantities of Inert C&D Materials Generated Monthly							Actual Quantities of C&D Wastes Generated Monthly					
Month	Total Quantity Generated	Hard Rock and Large Borken Concrete	Reused in the Contract	Reused in other Projects	Disposal as Public Fill	Imported Fill	Metals	Paper / Cardboard Packaging	Plastics (See note 3)	Chemical Waste	Other, e.g. general refuse		
	[in '000m <sup>3</sup> ]	[in '000m <sup>3</sup> ]	[in '000m <sup>3</sup> ]	[in '000m <sup>3</sup> ]	[in '000m <sup>3</sup> ]	[in '000m <sup>3</sup> ]	[in '000kg]	[in '000kg]	[in '000kg]	[in '000kg]	[in '000m <sup>3</sup> ]		
Jan	1.685	0.000	0.000	0.000	1.685	0.744	0.005	0.050	0.020	0.000	0.032		
Feb*	0.244	0.000	0.000	0.000	0.244	0.307	0.005	0.050	0.020	0.000	0.011		
Mar	2.449	0.000	0.000	0.000	2.449	0.000	0.006	0.070	0.030	0.000	0.026		
Apr													
May													
June													
SUB- TOTAL	4.377	0.000	0.000	0.000	4.377	1.051	0.016	0.170	0.070	0.000	0.068		
Jul													
Aug													
Sep													
Oct													
Nov		_		_		_		_		_			
Dec	_				•		_						
<b>TOTAL</b>	4.377	0.000	0.000	0.000	4.377	1.051	0.016	0.170	0.070	0.000	0.068		

Note: Conversion to 1000m<sup>3</sup> for general refuse is weight in 1000kg multiply by 0.002

Conversion to 1000m<sup>3</sup> for Inert C&D is weight in 1000kg multiply by 0.0005

Plastics refer to plastic bottles / containers, plastic sheets / foam from packaging material Plastics refer to plastic bottles / containers, plastic sheets / foam from packaging material

Assume the loaded volume of a dump truck for internal inert waste transfer is 17.9  $\rm m^3$  \* The Quantity of Imported Fill was updated in February 2021



# **Appendix** L

Implementation Record of Water Mitigation Measures in the Reporting Month

## Water Quality Mitigation Measures under NE/2017/07 (Contract 1)



Treatment facilities was installed at site to treat the site generated water prior discharge.

## Water Quality Mitigation Measures under NE/2017/08 (Contract 2)



Treatment facilities was installed at site to treat the site generated water prior discharge.



## Appendix M

**Implementation Schedule for Environmental Mitigation Measures** 



		Objectives of the		Impler	nentation	Requirements			
EIA Ref	<b>Environmental Protection Measures/ Mitigation Measures</b>	Recommended Measures & Main Concerns to Address	Location/ Timing	Agent	Stage	and/or Standards to be Achieved			
Dust Impact (Contraction Phase)									
S5.5.5.1	Regular watering under good site practice shall be adopted. In accordance with the "Control of Open Fugitive Dust Sources" (USEPA AP-42), watering once per hour on exposed worksites and haul road is recommended to achieve dust removal efficiency of 91.7%.	Good construction site practices to control the dust impact on the nearby sensitive receivers to within the relevant criteria	All construction sites	Contractor	Construction stage	<ul> <li>APCO (Cap. 311);</li> <li>and</li> <li>Air Pollution</li> <li>Control</li> <li>(Construction</li> <li>Dust) Regulation</li> </ul>			
S5.5.5.3	<ul> <li>The following dust suppression measures shall also be incorporated by the Contractor to control the dust nuisance throughout the construction phase:</li> <li>Any excavated or stockpiled dusty material shall be covered entirely by impervious sheeting or sprayed with water to maintain the entire surface wet and then removed or backfilled or reinstated where practicable within 24 hours of the excavation or unloading;</li> <li>Any dusty materials remaining after a stockpile is removed shall be wetted with water and cleared from the surface of roads;</li> <li>A stockpile of dusty material shall not extend beyond the pedestrian barriers, fencing or traffic cones;</li> <li>The load of dusty materials on a vehicle leaving a construction site shall be covered entirely by impervious sheeting to ensure that the dusty materials do not leak from the vehicle;</li> <li>Where practicable, vehicle washing facilities with high pressure water jet shall be provided at every discernible or designated vehicle exit point. The area where vehicle washing takes place and the road section between the washing facilities and the exit point shall be paved with concrete, bituminous materials or hardcores;</li> <li>When there are open excavation and reinstatement works, hoarding of not less than 2.4m high shall be provided as far as practicable along the site boundary with provision for public crossing. Good site practice shall also be adopted by the Contractor to ensure the conditions of the hoardings are properly maintained throughout the construction period;</li> <li>The portion of any road leading to the construction site that is within 30m of a vehicle entrance or exit shall be kept clear</li> </ul>	Good construction site practices to control the dust impact on the nearby sensitive receivers to within the relevant criteria	All construction sites	Contractor	Construction stage	APCO (Cap. 311); and     Air Pollution     Control     (Construction     Dust) Regulation			



EIA Ref		Objectives of the		Implementation		Requirements	
EIA Kei	<b>Environmental Protection Measures/ Mitigation Measures</b>	Recommended Measures & Main Concerns to Address		Agent	Stage	and/or Standards to be Achieved	
	<ul> <li>of dusty materials;</li> <li>Surfaces where any pneumatic or power driven drilling, cutting, polishing or other mechanical breaking operation takes place shall be sprayed with water or a dust suppression chemical continuously;</li> <li>Any area that involves demolition activities shall be sprayed with water or a dust suppression chemical immediately prior to, during and immediately after the activities so as to maintain the entire surface wet;</li> <li>Where a scaffolding is erected around the perimeter of a building under construction, effective dust screens, sheeting or netting shall be provided to enclose the scaffolding from the ground floor level of the building, or a canopy should be provided from the first floor level up to the highest level of the scaffolding;</li> <li>Any skip hoist for material transport shall be totally enclosed by impervious sheeting;</li> <li>Exposed earth shall be properly treated by compaction, turfing, hydroseeding, vegetation planting or sealing with latex, vinyl, bitumen, shortcrete or other suitable surface stabiliser within six months after the last construction activity on the construction site or part of the construction site where the exposed earth lies.</li> </ul>						
S5.5.5.4	For the barging facilities at the site compound, the following good site practice is required:  • All road surfaces within the barging facilities shall be paved.  • Vehicles should pass through designated wheel wash facilities.  • Continuous water spray shall be installed at the loading point.	Good construction site practices to control the dust impact on the nearby sensitive receivers to within the relevant criteria	Site compound	Contractor	Construction stage	<ul> <li>APCO (Cap. 311);</li> <li>and</li> <li>Air Pollution Control (Construction Dust) Regulation</li> </ul>	
S5.5.5.5	An audit and monitoring programme during the construction phase should be implemented by the Contractor to ensure that the construction dust impacts are controlled to within the HKAQO. Detailed requirements for the audit and monitoring programmes are given separately in the EM&A manual.	Monitor the 1-Hour and 24-Hr TSP levels at the representative dust monitoring stations to ensure compliance with relevant criteria throughout the construction period	Selected representative dust monitoring station (Drawing no. 209506/EMA/AIR/001)	Contractor	Construction stage	APCO (Cap. 311); and     Air Pollution Control (Construction Dust) Regulation	



		Objectives of the		Implementation		Requirements	
EIA Ref	Environmental Protection Measures/ Mitigation Measures	Recommended Measures &	Location/ Timing	Agent	Stage	and/or Standards to	
56.6.4.2	Cood site mustice and naise management	Main Concerns to Address	All construction sites		Construction	be Achieved	
S6.6.4.3	Good site practice and noise management techniques:	To minimize construction noise impact arising from	All construction sites	Contractor		• Annex 5, TM-EIAO	
	Only well-maintained plant shall be operated on-site and the	the Project on the affected			stage	I M-LIAO	
	plant shall be serviced regularly during the construction programme;	NSRs					
	• Machines and plant (such as trucks, cranes) that are in intermittent use shall be shut down between work periods or throttled down to a minimum;						
	• Plant known to emit noise strongly in one direction, where possible, shall be orientated so that the noise is directed away from nearby NSRs;						
	• Silencers or mufflers on construction equipment shall be properly fitted and maintained during the construction works;						
	• Mobile plant shall be sited as far away from NSRs as possible and practicable; and						
	• Material stockpiles, site office and other structures shall be effectively utilised, where practicable, to screen noise from on-site construction activities.						
S6.6.4.5-6	Use of quiet powered mechanical equipment and working methods	Reduce noise levels of plant items	All construction sites	Contractor	Construction stage	• Annex 5, TM-EIAO	
S6.6.4.7	Install site hoarding at the site boundaries between noisy construction activities and NSRs	Reduce the construction noise levels at low-level zone of NSRs through partial screening	All construction sites	Contractor	Construction stage	• Annex 5, TM-EIAO	
S6.6.4.8-11	Use of temporary or movable noise barriers and full enclosure for relatively fixed plant source	Screen the noisy plant items to be used at all construction sites	For plant items listed in Table 6.7 and Appendix 6.1 of the EIA report at all construction sites	Contractor	Construction stage	• Annex 5, TM-EIAO	
	Implement a noise monitoring programme under the EM&A manual	Monitor the construction noise levels at the selected representative locations	Selected representative noise monitoring stations ( <b>Drawing no. 209506/EMA/NS/001</b> & <b>209506/EMA/NS/002</b> )	Contractor	Construction stage	• Annex 5, TM-EIAO	
S6.7.3.1	Partial enclosures along Road D9 and application of low noise surfacing material along CBL and Road D9	To minimize road traffic noise impact arising from the CBL and Road D9 on the affected NSRs	CBL and Road D9 (Drawing no. 209506/EMA/NS/003)	CEDD/ Contractor	During operational stage	• Annex 5, TM-EIAO	



		Objectives of the		Implen	nentation	Requirements
EIA Ref	Environmental Protection Measures/ Mitigation Measures	Recommended Measures &	Location/ Timing	Agent	Stage	and/or Standards to
		Main Concerns to Address		rigent	Stage	be Achieved
	lity Impact (Contraction Phase)			T ~	~ .	m
S8.6.4.3	Marine Piling and Pile Excavation Works Marine piling and	To control potential	During marine piling	Contractor	Construction	• TM-EIAO; and
	pile excavation works shall be undertaken in such a manner as	impacts from marine piling	and pile excavation		stage	• WPCO
	to minimize re-suspension of sediments. Standard good	and pile excavation works	works			
	practice measures shall be implemented, including the					
	following requirements:					
	• All marine piling and pile excavation works shall be					
	conducted within a floating single silt curtain.					
	• Mechanical closed grabs (with a size of5m3) shall be					
	designed and maintained to avoid spillage and should seal					
	tightly while being lifted.					
	• Barges shall have tight fitting seals to their bottom openings to prevent leakage of material.					
	Any pipe leakages shall be repaired quickly. Plant should not					
	be operated with leaking pipes.					
	• Loading of barges shall be controlled to prevent splashing of					
	dredged material to the surrounding water. Barges shall not					
	be filled to a level which will cause overflow of materials or					
	pollution of water during loading or transportation.					
	• Excess material shall be cleaned from the decks and exposed					
	fittings of barges before the vessel is moved.					
	Adequate freeboard shall be maintained on barges to reduce					
	the likelihood of decks being washed by wave action.					
	• All vessels shall be sized such that adequate clearance is					
	maintained between vessels and the sea bed at all states of					
	the tide to ensure that undue turbidity is not generated by					
	turbulence from vessel movement or propeller wash.					
	• The works shall not cause foam, oil, grease, litter or other					
	objectionable matter to be present in the water within and					
	adjacent to the works site.					
S8.6.4.4	Construction Site Runoff	Control potential water	All construction sites	Contractor	Construction	<ul> <li>TM-EIAO; and</li> </ul>
	In accordance with the Practice Note for Professional Persons	quality impacts from			stage	• WPCO
	on Construction Site Drainage, Environmental Protection	construction site run-off				
	Department, 1994 (ProPECC PN 1/94), construction phase					
	mitigation measures, where appropriate, shall include the					
	following:					
	• The design of efficient silt removal facilities shall be based					
	on the guidelines in Appendix A1 of ProPECC PN 1/94. The					

### CEDD Contract Agreement No. EDO/04/2018 -Environmental Team for Cross Bay Link, Tseung Kwan O Monthly Environmental Monitoring & Audit Report – March 2021



		Objectives of the		Implementation		Requirements
EIA Ref		Recommended Measures & Main Concerns to Address	Location/ Timing	Agent	Stage	and/or Standards to be Achieved
	detailed design of the sand/silt traps shall be undertaken by the contractor prior to the commencement of construction;  Open stockpiles of construction materials (for example, aggregates, sand and fill material) of more than 50m3 shall be covered with tarpaulin or similar fabric during rainstorms. Measures shall be taken to prevent the washing away of construction materials, soil, silt or debris into any marine water bodies;  All vehicles and plant shall be cleaned before leaving a construction site to ensure no earth, mud, debris and the like is deposited by them on roads. An adequately designed and sited wheel washing facilities shall be provided at every construction site exit where practicable. Wash-water shall have sand and silt settled out and removed at least on a weekly basis to ensure the continued efficiency of the process. The section of access road leading to, and exiting from, the wheel-wash bay to the public road shall be paved with sufficient backfall toward the wheel-wash bay to prevent vehicle tracking of soil and silty water to public roads and drains;  Construction solid waste, debris and rubbish on site shall be collected, handled and disposed of properly to avoid water quality impacts;  All fuel tanks and storage areas shall be provided with locks and sited on sealed areas, within bunds of a capacity equal to 110% of the storage capacity of the largest tank to prevent spilled fuel oils from reaching water sensitive receivers nearby; and  Regular environmental audit on the construction site shall be carried out in order to prevent any malpractices. Notices shall be posted at conspicuous locations to remind the workers not to discharge any sewage or wastewater into the					
S8.6.4.6	meander, wetlands and fish ponds.  Sewage from workforce  • Portable chemical toilets and sewage holding tanks shall be provided for handling the construction sewage generated by	Control potential water quality impacts from sewage	All construction sites	Contractor	Construction stage	• TM-EIAO; and • WPCO
	the workforce;  • A licensed contractor shall be employed to provide	se nage				

### CEDD Contract Agreement No. EDO/04/2018 -Environmental Team for Cross Bay Link, Tseung Kwan O Monthly Environmental Monitoring & Audit Report – March 2021



		Objectives of the		Impler	nentation	Requirements
EIA Ref	<b>Environmental Protection Measures/ Mitigation Measures</b>	Recommended Measures & Main Concerns to Address	Location/ Timing	Agent	Stage	and/or Standards to be Achieved
	appropriate and adequate portable toilets and be responsible for appropriate disposal and maintenance.					
	Monitoring Implement a marine water quality monitoring programme under the EM&A on level of suspended solids (SS) / turbidity and dissolved oxygen (DO) shall be carried out.	Control potential water quality impacts from marine piling and pile excavation works	Selected monitoring stations ( <b>Drawing no.</b> 209506/EMA/WQ/001)	Contractor	Construction station	TM-EIAO; and WPCO
S8.7.3.2	Operational phase – Runoff from road surface Proper drainage systems with silt traps and oil interceptors shall be installed, maintained and cleaned at regular intervals.	Control potential water quality impacts from road surface runoff	CBL and Road D9	Contractor	Construction and operational stage	TM-EIAO; and WPCO
Waste Mar	nagement (Contraction Phase)					
89.5.2	<ul> <li>Good Site Practices</li> <li>Recommendations for good site practices:</li> <li>Nomination of an approved personnel to be responsible for the implementation of good site practices, arrangements for collection and effective deposal to an appropriate facility of all wastes generated at the site;</li> <li>Training of site personnel in proper waste management and chemical handling procedures;</li> <li>Provision of sufficient waste disposal points and regular collection for disposal;</li> <li>Separation of chemical wastes for special handling and appropriate treatment at the Chemical Waste Treatment Centre;</li> <li>Regular cleaning and maintenance programme for drainage systems, sumps and oil interceptors; and</li> <li>Implementation of a recording system for the amount of wastes generated/recycled and disposal sites.</li> </ul>		All construction sites	Contractor	Construction stage	<ul> <li>Waste Disposal Ordinance (Cap. 54);</li> <li>ETWB TCW No. 19/2005</li> </ul>



		Objectives of the		Implen	nentation	Requirements
EIA Ref	<b>Environmental Protection Measures/ Mitigation Measures</b>		Location/ Timing	Agent	Stage	
S9.5.4	<ul> <li>Environmental Protection Measures/ Mitigation Measures</li> <li>Waste Reduction Measures</li> <li>Recommendations for achieving waste reduction include:         <ul> <li>On-site reuse of any material excavated as far as practicable;</li> <li>Segregation and storage of different types of waste in different containers, skips or stockpiles to enhance reuse or recycling of material and their proper disposal;</li> <li>Collection of aluminum cans and waste paper by individual collectors during construction should be encouraged. Separately labelled recycling bins should also be provided to segregate these wastes from other general refuse by the workforce;</li> <li>Recycling of any unused chemicals and those with remaining functional capacity as far as possible;</li> <li>Prevention of the potential damage or contamination to the construction materials though proper storage and good site practices;</li> <li>Planning and stocking of construction materials should be made carefully to minimize amount of waste generated avoid unnecessary generation of waste; and</li> </ul> </li> <li>Training on the importance of appropriate waste</li> </ul>	Recommended Measures & Main Concerns to Address  To reduce amount of waste generated during construction phase	All construction sites	Agent	Stage Construction stage	<ul> <li>and/or Standards to be Achieved</li> <li>Waste Disposal Ordinance (Cap. 54);</li> <li>ETWB TCW No. 19/2005</li> </ul>
S9.5.5-6	management procedures, including waste reduction, reuse and recycling should be provided to workers.  Storage, Collection and Transportation of Waste Recommendations for proper storage include:  Waste such as soil should be handled and stored well to ensure secure containment;  Stockpiling area should be provided with covers and water spraying system to prevent materials from being washed away and to reduce wind-blown litter; and  Different locations should be designated to stockpile each material to enhance reuse.  With respect to the collection and transportation of waste from the construction works, the following is recommended:  Remove waste in a timely manner;  Employ trucks with cover or enclosed containers for waste transportations;  Obtain relevant waste disposal permits from the appropriate	To reduce the environmental implications of improper storage	All construction sites	Contractor	Construction stage	<ul> <li>Waste Disposal Ordinance (Cap. 54);</li> <li>ETWB TCW No. 19/2005</li> </ul>



		Objectives of the	0 1 (75)	Implementation		Requirements
EIA Ref	<b>Environmental Protection Measures/ Mitigation Measures</b>	Recommended Measures & Main Concerns to Address	Location/ Timing	Agent	Stage	and/or Standards to be Achieved
	<ul> <li>authorities; and</li> <li>Disposal of waste should be done at licensed waste disposal facilities.</li> </ul>					
S9.5.8-11	<ul> <li>C&amp;D Materials</li> <li>The following mitigation measures shall be implemented in handling the waste:</li> <li>Maintain temporary stockpiles and reuse excavated fill material for backfilling and reinstatement;</li> <li>Carry out on-site sorting;</li> <li>Make provisions in the Contract documents to allow and promote the use of recycled aggregates where appropriate;</li> <li>Implement a trip-ticket system for each works contract to ensure that the disposal of C&amp;D materials are properly documented and verified;</li> <li>Disposal of the C&amp;D materials onto any sensitive locations such as agricultural lands, etc. should be avoided. The Contractor shall propose the final disposal sites to the Project Proponent and get its approval before implementation;</li> <li>Standard formwork or pre-fabrication order to minimise the arising of C&amp;D materials. The use of more durable formwork or plastic facing for the construction works should be considered. Metal hoarding should be used to enhance the possibility of recycling. The purchasing of construction materials will be carefully planned in order to avoid over ordering and wastage; and</li> <li>The Contractor should recycle as much of the C&amp;D materials as possible on-site. Public fill and C&amp;D waste should be segregated and stored in different containers or skips to enhance reuse or recycling of materials and their proper disposal. Where practicable, concrete and masonry can be crushed and used as fill. Steel reinforcement bar can be used by scrap steel mills. Different areas of the sites should be considered for such segregation and storage.</li> </ul>	Good site practice to minimize the waste generation and recycle the C&D materials as far as practicable so as to reduce the amount for final disposal	All construction sites	Contractor	Construction stage	<ul> <li>Waste Disposal Ordinance (Cap. 54);</li> <li>ETWB TCW No. 19/2005</li> <li>ETWB TCW No. 06/2010</li> </ul>
S9.5.13	Excavated Marine Sediments  During transportation and disposal of the excavated marine sediments, the following measures shall be taken to minimize potential environmental impacts:  • Bottom opening of barges should be fitted with tight fitting	To minimize potential impacts on water quality	All construction sites where applicable	Contractor	Construction stage	• ETWBTC (Works) No. 34/2002



		Objectives of the		Implementation		Requirements
EIA Ref	<b>Environmental Protection Measures/ Mitigation Measures</b>	Recommended Measures & Main Concerns to Address	Location/ Timing	Agent	Stage	and/or Standards to be Achieved
	seals to prevent leakage of material. Excess material should be cleaned from the decks and exposed fittings of barges and hopper dredgers before the vessel is moved;  • Monitoring of the barge loading should be conducted to ensure that loss of material does not take place during transportation;  • Transport barges or vessels should be equipped with automatic self-monitoring devices as specified by the DEP; and  • Barges should not be filled to a level that would cause the overflow of materials or sediment-laden water during loading or transportation.					
S9.5.14-17	For those processes which generate chemical waste, the Contractor shall identify any alternatives that generate reduced quantities or even no chemical waste, or less dangerous types of chemical waste.	To ensure proper management of chemical waste	All construction sites	Contractor	Construction stage	• Waste Disposal (Chemical Waste) (General) Regulation;
	If chemical waste is produced at the construction site, the Contractor is required to register with EPD as chemical waste producers. Chemical waste shall be handled in accordance with the Code of Practice on the Packaging, Handling and Storage of Chemical Wastes as follows. Containers used for storage of chemical wastes shall:					Code of Practice on the Packaging, Labelling and Storage of Chemical Waste
	• Be suitable for the substance they are holding, resistant to corrosion, maintained in a good condition, and securely closed;					
	<ul> <li>Have a capacity of less than 450 L unless the specification have been approved by EPD; and</li> <li>Display a label in English and Chinese in accordance with</li> </ul>					
	instructions prescribed in Schedule 2 of the Regulations.  The storage area for chemical wastes shall:					
	<ul> <li>Be clearly labelled and used solely for the storage of chemical wastes;</li> <li>Be enclosed on at least 3 sides;</li> </ul>					
	• Have an impermeable floor and bunding of capacity to accommodate 110% of the volume of the largest container or 20% by volume of the chemical waste stored in the area, whichever is greatest;					



		Objectives of the	0 I (' /TE' '	Implementation		Requirements	
EIA Ref	<b>Environmental Protection Measures/ Mitigation Measures</b>	Recommended Measures & Main Concerns to Address	Location/ Timing	Agent	Stage	and/or Standards to be Achieved	
	<ul> <li>Have adequate ventilation;</li> <li>Be covered to prevent rainfall entering (water collected within the bund must be tested and disposed as chemical waste, if necessary); and</li> <li>Be arranged so that incompatible materials are adequately separated.</li> <li>Disposal of chemical waste shall:</li> <li>Be via a licensed waste collector; and</li> <li>Be to a facility licensed to receive chemical waste, such as the CWTC which also offers a chemical waste collection service and can supply the necessary storage containers; or</li> <li>Be to a re-user of the waste, under approval from EPD.</li> </ul>	Name Concerns to reduces				be remeved	
S9.5.18	Sewage An adequate number of portable toilets shall be provided for the on-site construction workers. Any waste shall be transferred to a sewage treatment works by a licensed collector.	Proper handling of sewage from worker to avoid odour, pest and litter impacts	All construction sites	Contractor	Construction stage	• Waste Disposal Ordinance (Cap. 54)	
S9.5.19	General Refuse General refuse generated on-site shall be stored in enclosed bins or compaction units separately from construction and chemical wastes. Recycling bins shall also be provided to encourage recycling. A reputable waste collector shall be employed by the Contractor to remove general refuse from the site on a daily basis separately from the construction and chemical wastes. Burning of refuse on construction sites is prohibited by law.	Minimize production of general refuse and avoid odour, pest and litter impacts	All construction sites	Contractor	Construction stage	• Waste Disposal Ordinance (Cap. 54)	
S10.7.2.4	Good Site Practices – The integrity and effectiveness of all silt curtains shall be regularly inspected. Effluent monitoring should be incorporated to make sure that the discharged effluent from construction sites meets the relevant effluent discharge guidelines.	To minimize potential impacts on water quality and protect marine communities within Junk Bay	All construction sites	Contractor	Construction stage	TM-EIAO; and WPCO	
S10.7.2.5	Site runoff control – For works on land, standard site runoff control measures will be established and strictly enforced to ensure that discharge of contaminated or silt-laden runoff into marine waters is minimized.	To minimize potential impacts on water quality and protect marine communities within Junk Bay		Contractor	Construction stage	TM-EIAO; and WPCO	
S10.9.1.1	The marine water quality monitoring programme recommended in Chapter 8 of this EIA report and this EMIS would also serve to protect the marine communities inside Junk Bay.	To minimize potential impacts on water quality and protect marine	Selected monitoring stations ( <b>Drawing no.</b> 209506/EMA/WQ/001)	Contractor	Construction stage	• TM-EIAO; and • WPCO	



		Objectives of the	a	Implementation		Requirements
EIA Ref	<b>Environmental Protection Measures/ Mitigation Measures</b>	Recommended Measures & Main Concerns to Address	Location/ Timing	Agent	Stage	and/or Standards to be Achieved
		communities within Junk Bay				
S11.6.2.2	Good Site Practices: – The integrity and effectiveness of all silt curtains should be regularly inspected. Effluent monitoring shall be incorporated to make sure that the discharged effluent from construction sites meets the relevant effluent discharge guidelines.	To minimize potential impacts on water quality and protect fishery resources	All construction sites	Contractor	Construction stage	• TM-EIAO; and • WPCO
S11.6.2.3	Site runoff control - For works on land, standard site runoff control measures will be established and strictly enforced to ensure that discharge of contaminated or silt-laden runoff is minimized.	To minimize potential impacts on water quality and protect fishery resources		Contractor	Construction stage	TM-EIAO; and WPCO
S11.8.1.1	The marine water quality monitoring programme recommended in Chapter 8 of this EIA report and this EMIS would also serve to protect the fishery resources.	To minimize potential impacts on water quality and protect fishery resources	Selected monitoring stations ( <b>Drawing no.</b> 209506/EMA/WQ/001)	Contractor	Construction stage	• TM-EIAO; and • WPCO
Landscape	and Visual					
S13.8.1.2	<ul> <li>The following mitigation measures should be implemented in the construction stage</li> <li>CM1 – The construction area and contractor's temporary works areas should be minimized to avoid impacts on adjacent landscape.</li> <li>CM2 – Reduction of construction period to practical minimum.</li> <li>CM3 – Topsoil, where identified, should be stripped and stored for re-use in the construction of the soft landscape works, where the soil material meets acceptable criteria and where practical. The Contract Specification shall include storage and reuse of topsoil as appropriate.</li> <li>CM4 – Existing trees on boundary of the Project Area shall be carefully protected during construction. Detailed Tree Protection Specification shall be provided in the Contract Specification. Under this specification, the Contractor shall be required to submit, for approval, a detailed working method statement for the protection of trees prior to undertaking any works adjacent to all retained trees, including trees in contractor's works areas. (Tree protection measures will be detailed at Tree Removal Application stage).</li> </ul>	Minimize effects of landscape and visual impacts	Work site/during construction	Funded and implemented by CEDD		



		Objectives of the		Implementation		Requirements
EIA Ref	Environmental Protection Measures/ Mitigation Measures	Recommended Measures & Main Concerns to Address	Location/ Timing	Agent	Stage	and/or Standards to be Achieved
	<ul> <li>CM5 – Trees unavoidably affected by the works shall be transplanted where practical. Trees should be transplanted straight to their final receptor site and not held in a temporary nursery. A detailed Tree Transplanting Specification shall be provided in the Contract Specification, if applicable. Sufficient time for necessary tree root and crown preparation periods shall be allowed in the project programme.</li> <li>CM6 – Advance screen planting to proposed roads and associated structures.</li> <li>CM7 – hydroseeding or sheeting of soil stockpiles with visually unobtrusive material (in earth tone).</li> <li>CM8 – Screening of construction works by hoardings/noise barriers around works area in visually unobtrusive colours, to screen Works.</li> <li>CM9 – Control night-time lighting and glare by hooding all lights.</li> <li>CM10 – Ensure no run-off into water body adjacent to the Project Area.</li> <li>CM11 – Avoidance of excessive height and bulk of</li> </ul>					
S13.8.1.2	buildings and structures  OM1 – Compensatory tree planting for all felled trees shall be provided to the satisfaction of relevant Government departments. Required numbers and locations of compensatory trees shall be determined and agreed separately with Government during the Tree Felling Application process under ETWBTC 3/2006.	Minimize effects of landscape and visual impacts	of the proposed works	Funded and implemented by CEDD. Maintained by CEDD and LCSD.	construction and operational stages	
S13.8.1.2	<ul> <li>The following mitigation measures should be implemented in the operational stage:</li> <li>OM2 – A continuous belt of screen planting along the roads. Planting of the belt of trees shall be carried out as advance works ahead of other site formation and building works.</li> <li>OM3 – Maximise soft landscape of the site, where space permits, roadside berms /slope treatment works should be created.</li> <li>OM4 – During detailed design, refine structure layout to create a planting strips along the roads to enhance greenery.</li> <li>OM5 – Use appropriate (visually unobtrusive and</li> </ul>	Minimize effects of landscape and visual impacts	CBL and Road D9/during construction and operation	Funded and implemented by CEDD. Maintained by CEDD and LCSD.	construction and operational	



		Objectives of the		Impler	nentation	Requirements
EIA Ref	<b>Environmental Protection Measures/ Mitigation Measures</b>	Recommended Measures & Main Concerns to Address	Location/ Timing	Agent	Stage	and/or Standards to be Achieved
	non-reflective) building materials and colours, and aesthetic design in built structures.  OM6 – Streetscape elements (e.g. paving, signage, street furniture, lighting etc.) shall be sensitively designed in a manner that responds to the local context, and minimizes potential negative landscape and visual impacts. Lighting units should be directional and minimize unnecessary light spill.  OM7 – Avoidance of excessive height and bulk of buildings and structures					
Landfill G						
S14.7.5	<ul> <li>Precautionary measures The following guidance has been extracted from the EPD's Landfill Gas Hazard Assessment Guidance Note Guidance to ensure a robust and comprehensive set of measures to protect workers are provided.</li> <li>During all works, safety procedures shall be implemented to minimize the risks of fires and explosions, asphyxiation of workers (especially in confined space) and toxicity effects resulting from contact with contaminated soils and groundwater.</li> <li>Safety officers who are specifically trained with regard to LFG and leachate related hazards and the appropriate actions to take in adverse circumstances shall be present on all worksites throughout the works.</li> <li>All personnel who work on site and all visitors to the site shall be made aware of the possibility of ignition of gas in the vicinity of the works, the possible presence of contaminated water and the need to avoid physical contact with it.</li> <li>Those staff who work in, or have responsibility for "at risk" areas, including all excavation workers, supervisors and engineers working within the consultation zone, shall receive appropriate training on working in areas susceptible to LFG hazards.</li> <li>Enhanced personal hygiene practices including washing thoroughly after working and eating only in "clean" areas shall be adopted where contact may have been made with</li> </ul>	Health and safety of the workers	Construction sites within 250m Consultation Zone (Drawing no. 209506/EMA/LFG/001)	Contractor	Construction stage	• Landfill Gas Hazard Assessment Guidance Note (EPD/TR8/97)

### CEDD Contract Agreement No. EDO/04/2018 -Environmental Team for Cross Bay Link, Tseung Kwan O Monthly Environmental Monitoring & Audit Report – March 2021



leachate.  • Ground level construction plant shall be fitted with vertical exhausts at least 0.6m above ground level and with spark arrestors.  • During piping assembly or ducting construction, all valves/seals shall be closed immediately after installation. As construction progresses, all valves/seals should be closed as installed to prevent the migration of gases through the pipeline/conduit. All piping /ducting shall be capped at the end of each working day.  • Mobile offices, equipment stores, mess rooms etc. shall be located on an area which has been proven to be gas free (by survey with portable gas detectors) and ongoing monitoring shall be carried out to ensure that these areas remain gas free. Alternatively, such buildings shall be raised clear of the ground. If buildings are raised clear of the ground, the minimum, clear separation distance (as measured from the highest point on the ground surface to the underside of the lowest floor joist) shall be 500mm. However, in this case, it is highly recommended that all the site offices, equipment stores and mess rooms should be located outside the 250m Consultation Zone.  • Smoking and naked flames shall be prohibited within confined spaces. "No Smoking" and "No Naked Flame" notices in Chinese and English shall be posted prominently around the construction site. Safety notices shall be posted warning of the potential hazards.  • Welding, flame-cutting or other hot works may only be carried out in confined spaces when controlled by a "permit to work" procedure, properly authorized by the Safety			Objectives of the		Implen	nentation	Requirements
Ground level construction plant shall be fitted with vertical exhausts at least 0.6m above ground level and with spark arrestors.  During piping assembly or ducting construction, all valves/seals shall be closed immediately after installation. As construction progresses, all valves/seals should be closed as installed to prevent the migration of gases through the pipielmic/conduit. All priping /ducting shall be capped at the end of each working day.  Mobile offices, equipment stores, mess rooms etc. shall be located on an area which has been proven to be gas free (by survey with portable gas detectors) and ongoing monitoring shall be carried out to ensure that these areas remain gas free. Alternatively, such buildings shall be raised clear of the ground, lf buildings are raised clear of the ground, the minimum, clear separation distance (as measured from the highest point on the ground surface to the underside of the lowest floor joist) shall be 500mm. However, in this case, it is highly recommended that all the site offices, equipment stores and mess rooms should be located outside the 250m Consultation Zone.  Smoking and naked flames shall be prohibited within confined spaces. "No Smoking" and "No Naked Flame" notices in Chinese and English shall be posted prominently around the construction site. Safety notices shall be posted warning of the potential hazards.  Welding, flame-cutting or other hot works may only be carried out in confined spaces when controlled by a "permit to work" procedure, properly authorized by the Safety	EIA Ref	<b>Environmental Protection Measures/ Mitigation Measures</b>		Location/ Timing	Agent	Stage	and/or Standards to be Achieved
the requirements for continuous monitoring of methane, carbon dioxide and oxygen throughout the period during which the hot works are in progress. The procedure shall also require the presence of an appropriately qualified person who shall be responsible for reviewing the gas measurements	EIA Ref	leachate.  Ground level construction plant shall be fitted with vertical exhausts at least 0.6m above ground level and with spark arrestors.  During piping assembly or ducting construction, all valves/seals shall be closed immediately after installation. As construction progresses, all valves/seals should be closed as installed to prevent the migration of gases through the pipeline/conduit. All piping /ducting shall be capped at the end of each working day.  Mobile offices, equipment stores, mess rooms etc. shall be located on an area which has been proven to be gas free (by survey with portable gas detectors) and ongoing monitoring shall be carried out to ensure that these areas remain gas free. Alternatively, such buildings shall be raised clear of the ground. If buildings are raised clear of the ground, the minimum, clear separation distance (as measured from the highest point on the ground surface to the underside of the lowest floor joist) shall be 500mm. However, in this case, it is highly recommended that all the site offices, equipment stores and mess rooms should be located outside the 250m Consultation Zone.  Smoking and naked flames shall be prohibited within confined spaces. "No Smoking" and "No Naked Flame" notices in Chinese and English shall be posted prominently around the construction site. Safety notices shall be posted warning of the potential hazards.  Welding, flame-cutting or other hot works may only be carried out in confined spaces when controlled by a "permit to work" procedure, properly authorized by the Safety Office. The permit to work procedure shall set down clearly the requirements for continuous monitoring of methane, carbon dioxide and oxygen throughout the period during which the hot works are in progress. The procedure shall also require the presence of an appropriately qualified person		Location/ Timing	Agent	Stage	



		Objectives of the		Implen	nentation	Requirements
EIA Ref	Environmental Protection Measures/ Mitigation Measures	Recommended Measures & Main Concerns to Address	Location/ Timing	Agent	Stage	and/or Standards to be Achieved
	<ul> <li>unacceptable or hazardous conditions. Only those workers who are appropriately trained and fully aware of the potentially hazardous conditions which may arise shall be permitted to carry out hot works in confined areas.</li> <li>During the construction works, adequate fire extinguishers and breathing apparatus sets shall be made available on site and appropriate training given in their use.</li> </ul>					
S14.7.6	<ul> <li>Landfill gas monitoring</li> <li>The following monitoring shall be undertaken when construction works are carried out in confined space within the 250m Consultation Zone:</li> <li>The works area shall be monitored for methane, carbon dioxide and oxygen using appropriately calibrated portable gas detection equipment. The monitoring requirements and procedures specified in Paragraphs 8.23 to 8.28 of EPD's Guidance Note shall be followed. The monitoring frequency and areas to be monitored shall be set down prior to commencement of the works. Depending on the results of the measurements, actions required will vary. As a minimum these shall encompass the actions specified in Table 14.6 of the EIA report.</li> <li>When portable monitoring equipment is used, the frequency and areas to be monitored should be set down prior to commencement of the works either by the Safety Officer or by an appropriately qualified person.</li> <li>All measurements shall be made with the monitoring tube located not more than 10mm from the surface.</li> <li>A standard form, detailing the location, time of monitoring and equipment used together with the gas concentrations measured, shall be used when undertaking manual monitoring to ensure that all relevant data are recorded.</li> <li>If methane (flammable gas) or carbon dioxide concentrations are in excess of the trigger levels or that of oxygen is below the level specified in the Emergency Management in the following section, then evacuation shall be initiated.</li> </ul>	Health and safety of the workers	Confined space of construction sites within 250m Consultation Zone	Contractor	Construction stage	• Landfill Gas Hazard Assessment Guidance Note (EPD/TR8/97)
S14.7.8-9	Emergency management In the event of the trigger levels specified in Table 14.6 of the EIA report being exceeded, a person, such as the Safety	Health and safety of the workers	Confined space of construction sites within 250m Consultation Zone	Contractor	Construction stage	• Landfill Gas Hazard Assessment



		Objectives of the		Implen	nentation	Requirements
EIA Ref	<b>Environmental Protection Measures/ Mitigation Measures</b>	Recommended Measures & Main Concerns to Address	Location/ Timing	Agent	Stage	and/or Standards to be Achieved
	Officer, shall be nominated, with deputies, to be responsible for dealing with any emergency which may occur due to LFG.					Guidance Note (EPD/TR8/97)
	In an emergency situation the nominated person, or his deputies, shall have the necessary authority and shall ensure that the confined space is evacuated and the necessary works implemented for reducing the concentrations of gas.					
S14.7.16	<ul> <li>Protection measures – Operational phase</li> <li>An assumed presence of landfill gas shall be adopted at all times by maintenance workers;</li> <li>all maintenance workers inspecting any manhole shall be fully trained in the issue of LFG hazard;</li> <li>any manhole which is large enough to permit to access to personnel shall be subject to entry safety procedure;</li> <li>Code of Practice on Safety and Health at Work in Confined Spaces shall be followed to ensures compliance with the Factories and Industrial Undertakings (Confined Spaces) Regulations of the Factories and Industrial Undertakings Ordinance;</li> <li>a strictly regulated "work permit procedure" shall be implemented and the relevant safety procedures must be rigidly followed; and</li> <li>Adequate communication with maintenance staff shall be maintained with respect to LFG.</li> </ul>	Health and safety of the workers	Utility maintenance areas within 250m Consultation Zone/during operational period	Utility companies	Operational stage	Landfill Gas     Hazard     Assessment     Guidance Note     (EPD/TR8/97);     and     Code of Practice     on Safety and     Health at Work in     Confined Space
S14.7.17	General recommended precautionary & protection measures – Operational phase  LGF surveillance exercise shall be undertaken by the utility companies at the utility manholes/inspection chambers. The surveillance exercise shall be undertaken for the duration of the site occupancy, or until such time that EPD agree that surveillance is no longer required and this shall be based on all the available monitoring data for methane, carbon dioxide and oxygen.	Health and safety of the workers	Utility maintenance areas within 250m Consultation Zone/during operational period	Utility companies	Operational stage	Landfill Gas     Hazard     Assessment     Guidance Note     (EPD/TR8/97);     and     Code of Practice     on Safety and     Health at Work in     Confined Space