

JOB NO.: TCS00975/18

CEDD CONTRACT AGREEMENT NO. EDO/04/2018 - ENVIRONMENTAL TEAM FOR CROSS BAY LINK, TSEUNG KWAN O

MONTHLY ENVIRONMENTAL MONITORING & AUDITING REPORT OF THE PROJECT – JANUARY 2022

PREPARED FOR
CIVIL ENGINEERING AND DEVELOPMENT DEPARTMENT
(CEDD)

Date Reference No. Prepared By Certified By

14 February 2022 TCS00975/18/600/R0609v2

Martin Li (Environmental Consultant) Tam Tak Wing (Environmental Team Leader)

Version	Date	Remarks			
1	11 February 2022	First Submission			
2	14 February 2022	Amended against IEC's comments			



Acuity Sustainability Consulting Limited – Nature & Technologies (HK) Limited Joint Venture



Our ref: PL-202202025

AECOM Asia Company Limited 8/F., Grand Central Plaza, Tower 2 138 Shatin Rural Committee Road Shatin, New Territories, Hong Kong

Attention: Mr. Conrad NG

16 February 2022

Dear Sir,

Contract No. NE/2017/07 & NE/2017/08 Cross Bay Link, Tseung Kwan O Monthly EM&A Report for January 2022

I refer to the email of the ET concerning the Monthly EM&A Report for January 2022 (Version 2) with Ref. No. TCS00975/18/600/R0609v2. We have no adverse comment on it and verify the captioned monthly report according to Conditions 1.9 and 4.4 of Environmental Permit with No. EP-459-2013.

Yours faithfully,

Li Wai Ming Kevin

Independent Environmental Checker

cc. Mr. T.W. TAM (ETL)

Ms. Sheri S.Y. LEUNG (CEDD)



EXECUTIVE SUMMARY

- ES01 Civil Engineering and Development Department (hereafter referred as "CEDD") is the Project Proponent and the Permit Holder of the Project Cross Bay Link, Tseung Kwan O (hereinafter referred as "the Project") which is a Designated Project to be implemented under Environmental Permit number EP-459/2013 (hereinafter referred as "the EP-459/2013" or "the EP").
- ES02 AUES was awarded the CEDD Contract Agreement No. EDO/04/2018 Environmental Team for Cross Bay Link, Tseung Kwan O (hereinafter called "the Service Contract"). The Services under the Service Contract is to provide environmental monitoring and audit (EM&A) services for the Works Contracts pursuant to the requirement of Environmental Team (ET) under the Approved EM&A Manual to ensure that the environmental performance of the Works Contracts comply with the requirement specified in the EM&A Manual and EIA Report of Agreement No. CE 43/2008 (HY) Cross Bay Link, Tseung Kwan O Investigation and other relevant statutory requirements.
- ES03 To facilitate management, the proposed Works of the project was divided into two Civil Engineering and Development Department (CEDD) Works contracts included *Contract 1* (*Contract No. NE/2017/07*) and *Contract 2* (*Contract No. NE/2017/08*). The date for commencement of Contract 1 was 3rd December 2018 while the date for commencement of Contract 2 was 17th January 2019.
- ES04 According to the Approved Environmental Monitoring & Audit (EM&A) Manual, air quality, noise and water quality monitoring are required to be conducted during the construction phase of the Project. As part of the EM&A programme, baseline monitoring shall undertake before the Project construction work commencement to determine the ambient environment condition. The baseline air quality, background noise and water quality monitoring has been carried out between 21st September 2018 and 13th November 2018 at the designated and interim locations. The baseline monitoring report under the EP-459/2013 has been compiled by the ET and verified by Independent Environmental Checker (hereinafter the "IEC") prior submitted to EPD on 19th November 2018 for endorsement.
- ES05 This is the 38th Monthly EM&A report presenting the monitoring results and inspection findings for the reporting period from 1 to 31 January 2022 (hereinafter 'the Reporting Period').

CONSTRUCTION WORKS CONDUCTED AT THE REPORTING MONTH

- ES06 The major construction activities of Contract 1 (Contract No. NE/2017/07) undertaken in this Reporting Period are:-
 - Predrilling, Pilling Work, Precast Segment Fabrication, Precast Pier Fabrication, Precast Shell Installation at Portion I
 - E&M Work and External Work at Portion V Plant Room Building
 - Welding work of parapet base plate on steel bridge
 - Waterproofing works for division area and footpath area for steel bridge
- ES07 The major construction activities of Contract 2 (Contract No. NE/2017/08) undertaken in this Reporting Period are:-
 - UU Diversion
 - Road Work along Wan Po Road
 - Excavation and Demolition of existing wave wall at Portion I
 - Monitoring and Instrumentation works
 - RC construction for U-trough at Portion III, parapet at elevated deck
 - RC construction for lift shaft and stair case
 - TCSS Cross road ducts installation at Wan Po Road
 - Modification of Type 1 Wave wall
 - Drainage work at Portion I, III
 - RC Construction of foundation at Wan O Road
 - Deck construction at cycle track ramp



- Utilities installation along At Grade Road
- SENB installation at At-Grade Road, Portion III, U-trough

ENVIRONMENTAL MONITORING AND AUDIT ACTIVITIES

ES08 Environmental monitoring activities under the EM&A program in this Reporting Period are summarized in the following table.

Table ES-4 Summary Environmental Monitoring Activities Undertaken in the Reporting Period

Issues	Enviro	Sessions	
Air Quality	1-Hour TSF	30	
Air Quality	24-Hr TSP		12
	Leq (30min) Daytime	12
Construction Noise	Leq (5min)	Evening ^(Note 1)	0
	Leq (5min)		0
Water Quality	Marine Wat	0	
	Contract 1	ET Regular Environmental Site Inspection	3
Inspection /	Contract 1	Joint site audit with Project Consultant and IEC	1
Audit ^(Note 4)	G 2	ET Regular Environmental Site Inspection	3
	Contract 2	Joint site audit with Project Consultant and IEC	1

Note 1 Total sessions are counted by every 3 consecutive Leq5min

BREACH OF ACTION AND LIMIT (A/L) LEVELS

ES09 No air quality monitoring exceedance was recorded in this Reporting Period. For construction noise monitoring, no exceedance was recorded in this Reporting Period. The statistics of environmental exceedance and investigation of exceedance are summarized in the following table.

Table ES-5 Summary Environmental Monitoring Parameter Exceedance in the Reporting Period

E	Manitanina	A -4:	Limit	Event & Action		
Environmental Issues	Parameters			Investigation Results	Corrective Actions	
Air Quality	1-Hour TSP	0	0			
	24-Hr TSP	0	0			
	Leq _{30min} Daytime	0	0			
Construction Noise	Leq _{5min} Evening	0	0			
	Leq _{5min} Night	0	0			
Water Onality	DO	0	0			
Water Quality (Marine Water)	Turbidity	0	0			
(Marine water)	SS	0	0			

ENVIRONMENTAL COMPLAINT

ES10 In the reporting period, no environmental complaints was recorded for the Project. The statistics of environmental complaint are summarized in the following table.

Note 2 Total sessions are counted by monitoring days

Note 3 Since the marine construction works that requires marine water quality monitoring as stated in the EM&A Manual were completed, the impact water quality monitoring was ceased with effect from 1 May 2020.

Note 4 No site inspection was carried out from 10 to 16 January 2022 due to confirmed cases of Coronavirus among site workers.



Table ES-6 Summary Environmental Complaint Records in the Reporting Period

Reporting	Controot	Enviro	Related with the		
Period	Contract	Frequency	Cumulative	Complaint Nature	Works Contract(s)
1 – 31 January	1	0	25	NA	NA
2022	2	0	15	NA	NA

NOTIFICATION OF SUMMONS AND SUCCESSFUL PROSECUTIONS

ES11 No environmental summons or prosecutions was received in this Reporting Period for the Project. The statistics of environmental summons or prosecutions are summarized in the following tables.

Table ES-7 Summary Environmental Summons Records in the Reporting Period

Reporting	Contract	Enviro	Related with the		
Period	Contract	Frequency	Cumulative	Complaint Nature	Works Contract(s)
1 - 31 January	1	0	0	NA	NA
2022	2	0	0	NA	NA

Table ES-8 Summary Environmental Prosecutions Records in the Reporting Period

Reporting Contract		Environ	Related with the		
Period	Contract	Frequency	Cumulative	Complaint Nature	Works Contract(s)
1 - 31 January	1	0	0	NA	NA
2022	2	0	0	NA	NA

REPORTING CHANGE

ES12 There is no reporting change made for this monthly report.

SITE INSPECTION BY EXTERNAL PARTIES

ES13 No site inspection was undertaken by EPD and AFCD within the Reporting Period.

FUTURE KEY ISSUES

- ES14 Due to the coming month is dry and windy season for Hong Kong, the Contractor was reminded that all the works to undertaking must be fulfill environmental statutory requirement, especially construction dust come from working sites of the Project.
- ES15 Construction noise would be the key environmental issue as Lohas Park Phase 4 & 6 were already available for resident occupation. The noise mitigation measures such as use of quiet plants and installation of temporary noise barrier at the construction noise predominate area should be fully implemented in accordance with the EM&A requirement.



Table of Contents

1.	INTRODUC	CTION	3
	1.1 P	PROJECT BACKGROUND	3
	1.2 R	REPORT STRUCTURE	3
2.	PROJECT (ORGANIZATION AND CONSTRUCTION PROGRESS AND SUBMISSION	5
	2.1 P	PROJECT ORGANIZATION	5
		CONSTRUCTION PROGRESS	6
	2.3 S	UMMARY OF ENVIRONMENTAL SUBMISSIONS	7
3.	SUMMARY	OF ENVIRONMENTAL MONITORING PROGRAMMES AND	
	REQUIREN		9
		GENERAL	9
		MONITORING PARAMETERS	9
		MONITORING LOCATIONS	9
		MONITORING FREQUENCY AND PERIOD	10
		MONITORING EQUIPMENT	11
		MONITORING PROCEDURES	12 15
		DETERMINATION OF ACTION/LIMIT (A/L) LEVELS DATA MANAGEMENT AND DATA QA/QC CONTROL	17
4.	-	ITY MONITORING	18
		GENERAL RESULTS OF A ID OUALITY MONITORING IN THE REPORTING MONTH	18 18
		RESULTS OF AIR QUALITY MONITORING IN THE REPORTING MONTH	
5.		CTION NOISE MONITORING	19
		GENERAL	19
	5.2 R	RESULTS OF NOISE MONITORING	19
6.		JALITY MONITORING	20
	6.1	GENERAL	20
7.	WASTE MA	ANAGEMENT	21
		GENERAL WASTE MANAGEMENT	21
	7.2 R	RECORDS OF WASTE QUANTITIES	21
8.	SITE INSPI	ECTION	22
	8.1 R	REQUIREMENTS	22
	8.2 F	FINDINGS / DEFICIENCIES DURING THE REPORTING MONTH	22
	8.3 II	MPLEMENTATION STATUS OF SURFACE RUNOFF MITIGATION MEASURES	22
9.	LANDFILL	GAS MONITORING	24
	9.1	GENERAL REQUIREMENT	24
	9.2 L	IMIT LEVELS AND EVENT AND ACTION PLAN	24
	9.3 L	ANDFILL GAS MONITORING	24
10.	ENVIRONN	MENTAL COMPLAINT AND NON-COMPLIANCE	26
		ENVIRONMENTAL COMPLAINT, SUMMONS AND PROSECUTION	26
	10.1 E	at the mile com Emit, beimions mib i Robbee mon	
11.			2.7
11.	IMPLEME	NTATION STATUS OF MITIGATION MEASURES	27 27
11.	IMPLEME 11.1		27 27 27
11.	IMPLEME 11.1 C 11.2 T	NTATION STATUS OF MITIGATION MEASURES GENERAL REQUIREMENTS	27
	IMPLEME 11.1 C 11.2 T 11.3 In	NTATION STATUS OF MITIGATION MEASURES GENERAL REQUIREMENTS 'ENTATIVE CONSTRUCTION ACTIVITIES IN THE COMING MONTH MPACT FORECAST	27 27 28
	IMPLEMENT 11.1 C 11.2 T 11.3 In CONCLUST	NTATION STATUS OF MITIGATION MEASURES GENERAL REQUIREMENTS 'ENTATIVE CONSTRUCTION ACTIVITIES IN THE COMING MONTH	27 27



LIST OF TABLES

DIOI OI IIID	
Table 2-1	DOCUMENTS SUBMISSION UNDER ENVIRONMENTAL PERMIT REQUIREMENT
TABLE 2-2	STATUS OF ENVIRONMENTAL LICENSES AND PERMITS OF THE PROJECT WORKS (CONTRACT 1)
TABLE 2-3	STATUS OF ENVIRONMENTAL LICENSES AND PERMITS OF THE PROJECT WORKS (CONTRACT 2)
TABLE 3-1	SUMMARY OF EM&A REQUIREMENTS
TABLE 3-2	DESIGNATED AIR QUALITY MONITORING LOCATION RECOMMENDED IN EM&A MANUAL
TABLE 3-3	DESIGNATED CONSTRUCTION NOISE MONITORING LOCATION RECOMMENDED IN EM&A MANUAL
TABLE 3-4	DESIGNATED AND INTERIM ALTERNATIVE LOCATION FOR AIR QUALITY AND NOISE MONITORING IN THE REPORTING PERIOD
TABLE 3-5	LOCATION OF WATER QUALITY MONITORING STATION
TABLE 3-6	AIR QUALITY MONITORING EQUIPMENT
TABLE 3-7	CONSTRUCTION NOISE MONITORING EQUIPMENT
TABLE 3-8	WATER MONITORING EQUIPMENT
Table 3-9	TESTING METHOD AND REPORTING LIMIT OF THE CHEMICAL ANALYSIS
TABLE 3-10	ACTION AND LIMIT LEVELS FOR AIR QUALITY
TABLE 3-11	ACTION AND LIMIT LEVELS FOR CONSTRUCTION NOISE
TABLE 3-12	ACTION AND LIMIT LEVELS FOR WATER QUALITY
TABLE 4-1	1-Hour TSP Air Quality Impact Monitoring results for AM4 and 24-Hour TSP Air Quality Impact Monitoring results for AM5 $$
TABLE 4-2	1-HOUR TSP AIR QUALITY IMPACT MONITORING RESULTS FOR AM2 AND 24-HOUR TSP AIR QUALITY IMPACT MONITORING RESULTS FOR AM2A
TABLE 5-1	DAYTIME CONSTRUCTION NOISE IMPACT MONITORING RESULTS AT CNMS-1
TABLE 5-2	DAYTIME CONSTRUCTION NOISE IMPACT MONITORING RESULTS AT CNMS-2
TABLE 5-3	DAYTIME CONSTRUCTION NOISE IMPACT MONITORING RESULTS AT CNMS-5
Table 7-1	SUMMARY OF QUANTITIES OF INERT C&D MATERIALS
TABLE 7-2	SUMMARY OF QUANTITIES OF C&D WASTES
TABLE 8-1	SITE OBSERVATIONS OF CONTRACT 1
TABLE 8-2	SITE OBSERVATIONS OF CONTRACT 1
TABLE 9-1	ACTIONS IN THE EVENT OF LANDFILL GAS BEING DETECTED IN EXCAVATIONS
TABLE 9-2	SUMMARY OF LANDFILL GAS MEASUREMENT RESULTS
Table 10-1	STATISTICAL SUMMARY OF ENVIRONMENTAL COMPLAINTS
TABLE 10-2	STATISTICAL SUMMARY OF ENVIRONMENTAL SUMMONS
TABLE 10-3	STATISTICAL SUMMARY OF ENVIRONMENTAL PROSECUTION
TABLE 11-1	ENVIRONMENTAL MITIGATION MEASURES IN THE REPORTING MONTH

LIST OF APPENDICES

APPENDIX A	PROJECT LAYOUT PLAN
APPENDIX B	PROJECT ORGANIZATION CHART & CONTACT DETAILS OF KEY PERSONNEL
APPENDIX C	3-MONTH ROLLING CONSTRUCTION PROGRAM
APPENDIX D	MONITORING LOCATION (AIR QUALITY, NOISE AND WATER QUALITY)
APPENDIX E	EVENT AND ACTION PLAN
APPENDIX F	IMPACT MONITORING SCHEDULE OF THE REPORTING MONTH AND COMING MONTH
APPENDIX G	CALIBRATION CERTIFICATES OF EQUIPMENT AND THE ACCREDITATION LABORATORY CERTIFICATE
APPENDIX H	DATABASE OF MONITORING RESULTS
APPENDIX I	GRAPHICAL PLOTS OF MONITORING RESULTS
APPENDIX J	METEOROLOGICAL DATA
APPENDIX K	WASTE FLOW TABLE
APPENDIX L	IMPLEMENTATION RECORD OF WATER MITIGATION MEASURES IN THE REPORTING MONTH
APPENDIX M	IMPLEMENTATION SCHEDULE FOR ENVIRONMENTAL MITIGATION MEASURES (ISEMM)



1. INTRODUCTION

1.1 PROJECT BACKGROUND

- 1.1.1 Civil Engineering and Development Department (hereafter referred as "CEDD") is the Project Proponent and the Permit Holder of the Project Cross Bay Link, Tseung Kwan O (hereinafter referred as "the Project") which is a Designated Project to be implemented under Environmental Permit number EP-459/2013 (hereinafter referred as "the EP-459/2013" or "the EP").
- 1.1.2 AUES was awarded the CEDD Contract Agreement No. EDO/04/2018 Environmental Team for Cross Bay Link, Tseung Kwan O (hereinafter called "the Service Contract"). The Services under the Service Contract is to provide environmental monitoring and audit (EM&A) services for the Works Contracts pursuant to the requirement of Environmental Team (ET) under the Approved EM&A Manual to ensure that the environmental performance of the Works Contracts comply with the requirement specified in the EM&A Manual and EIA Report of Agreement No. CE 43/2008 (HY) Cross Bay Link, Tseung Kwan O Investigation and other relevant statutory requirements.
- 1.1.3 To facilitate management, the proposed Works of *Cross Bay Link, Tseung Kwan O* (hereinafter called "the Project") was divided into two Civil Engineering and Development Department (CEDD) Works contracts included *Contract 1 (Contract No. NE/2017/07)* and *Contract 2 (Contract No. NE/2017/08)*. The details of each contract Works are summarized below and the delineation of each contract is shown in *Appendix A*.

Contract 1 (Contract No. NE/2017/07)

- (i) 400m section of marine viaducts of steel deck sections including the Eternal Arch Bridge;
- (ii) 600m section of marine viaducts of concrete deck sections;
- (iii) An E&M Plantroom and associated building services; and
- (iv) E&M provisions.

Contract 2 (Contract No. NE/2017/08)

- (i) Elevated deck structures along Road D9;
- (ii) A 210m section of cycle track and footpath ramp bridge;
- (iii) A 630m section of noise semi-enclosure covering the entire length of Road D9, and;
- (iv) Lift, staircase, modification of existing seawall along Road D9, landscaping and miscellaneous works.
- 1.1.4 The date for commencement of Contract 1 is 3^{rd} December 2018 while the date for commencement of Contract 2 is 17^{th} January 2019.
- 1.1.5 As part of the EM&A programme, baseline monitoring shall be undertaken before the Project construction work commencement to determine the ambient environmental condition. The baseline air quality, background noise and water quality monitoring has been carried out between 21st September 2018 and 13th November 2018 at the designated and interim locations. The baseline monitoring report under the EP-459/2013 has been compiled by the ET and verified by Independent Environmental Checker (hereinafter the "IEC") prior submitted to EPD on 19th November 2018 for endorsement.
- 1.1.6 This is the **38th** Monthly EM&A report presenting the monitoring results and inspection findings for the reporting period from *1* to *31 January 2022* (hereinafter 'the Reporting Period').

1.2 REPORT STRUCTURE

1.2.1 The Environmental Monitoring and Audit (EM&A) Monthly Report is structured into the following sections:-

Section 1 Introduction

Section 2 Project Organization and Construction Progress

Section 3 Summary of Impact Monitoring Requirements

Section 4 Air Quality Monitoring

Section 5 Construction Noise Monitoring



Section 6	Water Quality Monitoring
Section 7	Waste Management
Section 8	Site Inspections
Section 9	Landfill Gas Monitoring
Section 10	Environmental Complaints and Non-Compliance
Section 11	Implementation Status of Mitigation Measures
Section 12	Conclusions and Recommendations



2. PROJECT ORGANIZATION AND CONSTRUCTION PROGRESS AND SUBMISSION

2.1 PROJECT ORGANIZATION

2.1.1 The project organization is shown in *Appendix B*. The responsibilities of respective parties are:

The Project Consultant

- 2.1.2 The Project Consultant (hereinafter "the Consultant") is responsible for overseeing the construction works and for ensuring that the works are undertaken by the Contractor in accordance with the specification and contract requirements. The duties and responsibilities of the Consultant with respect to EM&A are:
 - Monitor the Contractors' compliance with contract specifications, including the implementation and operation of the environmental mitigation measures and their effectiveness
 - Monitor Contractors', ET's and IEC's compliance with the requirements in the Environmental Permit (EP) and EM&A Manual
 - Facilitate ET's implementation of the EM&A programme
 - Participate in joint site inspection by the ET and IEC
 - Oversee the implementation of the agreed Event / Action Plan in the event of any exceedance
 - Adhere to the procedures for carrying out complaint investigation

The Contractor(s) of Works Contract(s)

- 2.1.3 There will be one contractor for each individual works contract. The Contractor(s) should report to the Consultant. The duties and responsibilities of the Contractor are:
 - Comply with the relevant contract conditions and specifications on environmental protection
 - Participate in the site inspections by the ET and IEC, and undertake any corrective actions
 - Provide information / advice to the ET regarding works programme and activities which may contribute to the generation of adverse environmental impacts
 - Submit proposals on mitigation measures in case of exceedances of Action and Limit levels in accordance with the Event / Action Plans
 - Implement measures to reduce impact where Action and Limit levels are exceeded
 - Adhere to the procedures for carrying out complaint investigation

Environmental Team (ET)

- 2.1.4 ET shall not be in any way an associated body of the Contractor(s) and employed by the Permit Holder (i.e., CEDD) to conduct the EM&A programme. The ET should be managed by the ET Leader. The ET Leader shall be a person who has at least 7 years' experience in EM&A and has relevant professional qualifications. Suitable qualified staff should be included in the ET, and resources for the implementation of the EM&A programme should be allocated in time under the Contract(s), to enable fulfillment of the Project's EM&A requirements as specified in the EM&A Manual during construction of the Project. ET shall report to the Project Proponent and the duties shall include:
 - Conduct baseline monitoring, impact monitoring and post-construction monitoring and the associated in-situ and laboratory tests to monitor various environmental parameters as required in the EM&A Manual and the EP
 - Analyze the environmental monitoring and audit data, review the success of EM&A
 programme and the adequacy of mitigation measures implemented, confirm the validity of
 the EIA predictions and identify any adverse environmental impacts arising
 - Carry out regular site inspection to investigate and audit the Contractors' site practice, equipment/plant and work methodologies with respect to pollution control and environmental mitigation, and effect proactive action to pre-empt problems
 - Monitor compliance with conditions in the EP, environmental protection, pollution prevention and control regulations and contract specifications
 - Audit environmental conditions on site



- Report on the environmental monitoring and audit results to EPD, the Consultant, the IEC and Contractor(s) or their delegated representatives
- Recommend suitable mitigation measures to the Contractor in the case of exceedance of Action and Limit levels in accordance with the Event and Action Plans
- Liaise with the IEC on all environmental performance matters and timely submit all relevant EM&A proforma for approval by IEC
- Advise the Contractor(s) on environmental improvement, awareness, enhancement measures etc., on site
- Adhere to the procedures for carrying out complaint investigation
- Set up a dedicated web site where the project information, all environmental monitoring and audit data and reports described in Condition 5.2 of the EP, and all finalized submissions and plans required under the EP are to be placed for public inspection
- Upload the environmental monitoring results to the dedicated web site in accordance with requirements of the EP and EM&A Manual
- To carry out the Operational Phase Landfill Gas monitoring during effluent drainage system maintenance for one year

Independent Environmental Checker (IEC)

- 2.1.5 IEC will be employed for this Project. The Independent Environmental Checker (IEC) should not be in any way an associated body of the Contractor(s) or the ET for the Project. The IEC should be employed by the Permit Holder (i.e., CEDD) prior to the commencement of the construction of the Project. The IEC should have at least 7 years' experience in EM&A and have relevant professional qualifications. The duty of IEC should be:
 - Provide proactive advice to the Project Consultant and the Project Proponent on EM&A matters related to the project, independent from the management of construction works, but empowered to audit the environmental performance of construction
 - Review and audit all aspects of the EM&A programme implemented by the ET
 - Review and verify the monitoring data and all submissions in connection with the EP and EM&A Manual submitted by the ET
 - Arrange and conduct regular, at least monthly site inspections of the works during construction phase, and ad hoc inspections if significant environmental problems are identified
 - Check compliance with the agreed Event / Action Plan in the event of any exceedance
 - Check compliance with the procedures for carrying out complaint investigation
 - Check the effectiveness of corrective measures
 - Feedback audit results to ET by signing off relevant EM&A proforma
 - Check that the mitigation measures are effectively implemented
 - Report the works conducted, the findings, recommendation and improvement of the site inspections, after reviewing ET's and Contractor's works, and advices to the Project Consultant and Project Proponent on a monthly basis

2.2 CONSTRUCTION PROGRESS

3-month rolling construction program of the each Works Contract is enclosed in *Appendix C*; and the major construction activities undertaken in the Reporting Period is presented in below sub-sections.

Contract 1 (Contract No. NE/2017/07)

- 2.2.2 The major construction activities of Contract 1 undertaken in this Reporting Period are:-
 - Predrilling, Pilling Work, Precast Segment Fabrication, Precast Pier Fabrication, Precast Shell Installation at Portion I
 - E&M Work and External Work at Portion V Plant Room Building
 - Welding work of parapet base plate on steel bridge
 - Waterproofing works for division area and footpath area for steel bridge



Contract 2 (Contract No. NE/2017/08)

- 2.2.3 The major construction activities of Contract 2 undertaken in this Reporting Period are:-
 - UU Diversion
 - Road Work along Wan Po Road
 - Excavation and Demolition of existing wave wall at Portion I
 - Monitoring and Instrumentation works
 - RC construction for U-trough at Portion III, parapet at elevated deck
 - RC construction for lift shaft and stair case
 - TCSS Cross road ducts installation at Wan Po Road
 - Modification of Type 1 Wave wall
 - Drainage work at Portion I, III
 - RC Construction of foundation at Wan O Road
 - Deck construction at cycle track ramp
 - Utilities installation along At Grade Road
 - SENB installation at At-Grade Road, Portion III, U-trough

2.3 SUMMARY OF ENVIRONMENTAL SUBMISSIONS

2.3.1 The required documents list below shall be to submit to EPD for retention:

 Table 2-1
 Documents Submission under Environmental Permit Requirement

EP	Submission to EPD	Requirement	Situation
condition	Submission to EFD	Kequirement	Situation
	construction of the	no later than 1 month prior to the commencement of construction of the Project	
2.3	the Community Liaison Group (CLG), the membership, the terms of reference and the contact details	construction of the Project	EPD on 9 Oct 2018
2.4	Organization of Main	No later than 2 weeks before the commencement of construction of the Project	
2.5	_	No later than 1 month before commencement of construction of the Project	
	Plan (LSMP)	No later than 1 month before commencement of construction of the Project	• LSMP was submitted on 1 Nov 2018
	Landfill Gas Hazards	No later than 1 month before commencement of construction of the Project	-

- 2.3.2 Upon completed baseline monitoring, a Baseline Monitoring Report was verified by IEC on 19 November 2018 and submitted to EPD on that day for endorsement.
- 2.3.3 The notification of Project dedicated web site to EPD was made on 9 January 2019 (http://www.envcbltko.hk/).
- 2.3.4 Summary of the relevant permits, licenses, and/or notifications on environmental protection for the Project are presented in *Table 2-2*.



Table 2-2 Status of Environmental Licenses and Permits of the Project Works (Contract 1)

		License/Permit Status				
Item	Description	Permit no./	Valid 1	Period		
Item	Description	Account no./ Ref. no.	From	То	Status	
1	Notification pursuant to Air pollution Control (Construction Dust) Regulation				Notified on 11 July 2018	
2	Chemical Waste Producer Registration	5213-839-C1232 -19	28 Aug 2018	N/A		
3	Water Pollution Control	WT00032842-20	1 Mar	31 Mar	Valid until 31	
	Ordinance - Discharge	18	2019	2024	March 2024	
	License	WT00034178-20 19	15 Jul 2019	31 Jul 2024	Valid until 31 July 2024	
4	Billing Account for Disposal of Construction Waste	7031412	24 Jul 2018	N/A		
5	Construction Noise Permit	GW-RE1282-21	31 Dec 2021	30 Mar 2022	Valid until 30 Mar 2022	

Remark: No evening work and night work was carried out for Contract 1

Table 2-3 Status of Environmental Licenses and Permits of the Project Works (Contract 2)

		License/Permit Status			
Item	Description	Permit no./	Valid Period		
Item	Description	Account no./ Ref. no.	From	То	Status
1	Notification pursuant to Air pollution Control (Construction Dust) Regulation		-		Notified on 31 October 2018
2	Chemical Waste Producer Registration	5213-839-B2500 -04	22 Nov 2018	N/A	
3	Water Pollution Control Ordinance - Discharge License	WT00034244-20 19	8 Jul 2019	31 Jul 2024	Valid until 31 July 2024
4	Billing Account for Disposal of Construction Waste	7032702	8 Nov 2018	N/A	
5	Construction Noise Permit	GW-RE1208-21	3 Dec 2021	31 Mar 2022	Valid until 31 Mar 2022

Remark: No evening work and night work was carried out for Contract 2



3. SUMMARY OF ENVIRONMENTAL MONITORING PROGRAMMES AND REQUIREMENTS

3.1 GENERAL

3.1.1 The Environmental Monitoring and Audit Programmes and requirements are set out in the Approved EM&A manual. Environmental issues such as air quality, construction noise and water quality were identified as the key issues during the construction phase of the Project. A summary of EM&A programmes and requirements are presented in the sub-sections below.

3.2 MONITORING PARAMETERS

3.2.1 Monitoring parameters of air quality, noise and water quality are summarized in *Table 3-1*.

Table 3-1 Summary of EM&A Requirements

Environmental Issue	Parameters			
Air Quality	1-hour TSP by Real-Time Portable Dust Meter; and 24-hour TSP by High Volume Air Sampler			
Noise	 Leq (30min) in six consecutive Leq(5 min) between 07:00-19:00 on normal weekdays Supplementary information for data auditing, statistical results such as L₁₀ and L₉₀ shall also be obtained for reference. 			
Water Quality	 In-situ measurement – Dissolved Oxygen (DO) concentration (mg/L) & saturation (%), pH, Salinity (mg/L), Temperature (°C) and Turbidity (NTU); and Laboratory analysis – SS (mg/L) 			

3.3 MONITORING LOCATIONS

Air Quality and Construction Noise

3.3.1 According to the Approved EM&A Manual Section 5.4 and Section 6.3, three (3) representative air sensitive receivers (ASR) and four (4) representative noise sensitive receivers were designated as monitoring stations. The designated air quality and noise monitoring locations are listed in *Table 3-2* and *Table 3-3*, and illustrated in *Appendix D*.

Table 3-2 Designated Air Quality Monitoring Location recommended in EM&A Manual

ID	Location in the EM&A Manual	Currently Situation
AM1	Tung Wah Group of Hospitals Aided Primary School & Secondary School	Not yet construct
AM2	Lohas Park Stage 2 (Planned Development in Area 86)	Available for resident occupation in February 2021
AM3	Lohas Park Stage 3 (Planned Development in Area 86)	Under Construction

Table 3-3 Designated Construction Noise Monitoring Location recommended by EM&A Manual

ID	Location	Currently Situation	
CNMS-1	Lohas Park Stage 1(Planned Development in Area 86, Package 4) (Southeast facade)	Available for resident occupation in November 2019	
CNMS-2	Lohas Park Stage 1 (Planned Development in Area 86, Package 6) (Southeast facade)	Available for resident occupation in February 2021	
CNMS-3	Lohas Park Stage 3 (Planned Development in Area 86,Package 11) (West facade)	Under Construction	
CNMS-4	Tung Wah Group of Hospitals Aided Primary School & Secondary School (Southwest facade)	Not yet construct	

3.3.2 As observed and confirmed by ET and IEC during the joint site visit on 29th August 2018, the designated air quality and noise monitoring locations are under construction or yet to construct. It is considered that these designated locations are not appropriate to perform air quality and noise monitoring. In this regard, alternative locations were proposed as interim arrangement to carry out



air quality and noise monitoring before occupation of the designated monitoring location. A letter enclosed with the alternative location proposal and IEC verification (Our Ref: TCS00975/18/300/L0038) was sent to EPD on 19th October 2018 and the proposal was agreed by EPD. Therefore, air quality and construction noise impact monitoring would be performed at the agreed alternative locations until the designated sensitive receivers occupied and granted the premises.

- 3.3.3 1-Hour TSP air quality and construction noise monitoring was commenced in February 2021 regarding the handover of residential units to purchases for LP6. However, the installation of High Volume Sampler (HVS) for 24-Hour TSP is still pending approval from LP6 property management team. Therefore, an interim alternative monitoring location AM2a was proposed near the LP 6 for the 24-Hour TSP monitoring during the request of HVS installation is being reviewed by LP6 Property Management Office.
- 3.3.4 The designated and interim alternative monitoring location for impact air quality and noise monitoring in the Reporting Period are summarized in Table 3-4 and illustrated in *Appendix D*.

Table 3-4 Designated and interim alternative location for air quality and noise monitoring in the Reporting Period

Location ID	Monitoring Parameter	Location
AM2	1-Hour TSP Air Quality	Lohas Park Phase 6
AM2a	24-Hour TSP Air Quality	Near Lohas Park Phase 6
AM4	1-Hour TSP Air Quality	Podium of Lohas Park Phase 2A (Le Prestige)
AM5	24-Hour TSP Air Quality	Boundary of Site Office near Junction of Wan
AIVIS		Po Road and Wan O Road
CNMS-1	Noise (L _{eq} , L ₁₀ & L ₉₀)	Podium of Lohas Park Package 4
CNMS-2	Noise (L _{eq} , L ₁₀ & L ₉₀)	Lohas Park Package 6
CNMS-5	Noise (L _{eq} , L ₁₀ & L ₉₀)	Podium of Lohas Park Phase 2A (Le Prestige)

Remark: Since 24-Hour TSP Air Quality monitoring is not granted at AM4 Lohas Park Phase 2A, the 24-Hour TSP monitoring was therefore proposed at AM5 which is located at the boundary of the project site office.

Water Quality

3.3.5 According to Table 7.1 of the approved EM&A Manual Section 7.4, two Control Stations (C3 & C4), six (6) sensitive receivers (CC1, CC2, CC3, CC4, CC13 & SWI1) and one (1) Gradient station (I1) are recommended to perform water quality monitoring. Details and coordinate of these water quality monitoring stations are described in *Table 3-5* and the locations is shown in *Appendix D*.

Table 3-5 Location of Water Quality Monitoring Station

Station	Coordinate		Description	
Station	Easting	Northing	Description	
CC1	843201	816416	Sensitive Receiver – Coral Sites at Chiu Keng Wan	
CC2	844076	817091	Sensitive Receiver – Coral Sites at Junk Bay	
CC3	844606	817941	Sensitive Receiver – Coral Sites at Junk Island	
CC4	845444	815595	Sensitive Receiver – Coral Sites at Fat Tong Chau West	
CC13	844200	817495	Sensitive Receiver – Coral Sites at Junk Bay near Chiu Keng Wan	
SWI1	845512	817442	Sensitive Receiver – Tseung Kwan O Salt Water Intake	
C3	843821	816211	Control Station (Ebb Tide) – within Junk Bay	
C4	844621	815770	Control Station (Flood Tide) – within Junk Bay	
I1	844602	817675	Gradient Station – in between Lam Tin Tunnel (LTT) and CBL	

3.4 MONITORING FREQUENCY AND PERIOD

3.4.1 To according with the approved *EM&A Manual*, impact monitoring requirements are presented as follows.

Air Quality Monitoring

- 3.4.2 Air quality impact monitoring frequency is as follows:
 - Once every 6 days of 24-hour TSP and 3 times of 1-hour TSP monitoring; during course of



works throughout the construction period

Construction Noise Monitoring

- 3.4.3 Construction noise monitoring frequency is as follows:
 - One set of Leq_(30min) measurements in a weekly basis between 07:00 and 19:00 hours on normal weekdays during course of works as throughout the construction period
 - If construction works are extended to include works during the hours of 1900-0700, additional weekly impact monitoring shall be carried out during evening and night-time works. Applicable permits under the NCO shall be obtained by the Contractor.

Water Quality (Marine Water) Monitoring

- 3.4.4 Marine water impact monitoring frequency is as follows:
 - Three days a week, at mid ebb and mid flood tides during course of pile excavation works for the bridge pier foundations underway. Moreover, the intervals between 2 consecutive sets of monitoring day shall not be less than 36 hours.

3.5 MONITORING EQUIPMENT

Air Quality Monitoring

3.5.1 The 24-hour and 1-hour TSP levels shall be measured by following the standard high volume sampling method as set out in the *Title 40 of the Code of Federal Regulations, Chapter 1 (Part 50)*, Appendix *B*. If the ET proposes to use a direct reading dust meter to measure 1-hour TSP levels, it shall submit sufficient information to the IEC to prove that the instrument is capable of achieving a comparable results to the HVS. The instrument should be calibrated regularly, and the 1-hour sampling shall be determined on yearly basis by the HVS to check the validity and accuracy of the results measured by direct reading method. The filter paper of 24-hour TSP measurement shall be determined by HOKLAS accredited laboratory. The equipment used for air quality monitoring is listed in *Table 3-6*.

Table 3-6 Air Quality Monitoring Equipment

Equipment		Model
24-hour TSP	High Volume Air Sampler	TISCH High Volume Air Sampler, HVS Model TE-5170
	Calibration Kit	TISCH Model TE-5025A (S/N: 1612)
1- hour TSP	Portable Dust Meter	Laser Dust Monitor Sibata LD-3B Laser Dust Monitor (S/N: 456660 & 456662)

Noise Monitoring

3.5.2 Sound level meter in compliance with the International Electrotechnical Commission Publications 651: 1979 (Type 1) and 804: 1985 (Type 1) specifications shall be used for carrying out the noise monitoring. The sound level meter shall be checked using an acoustic calibrator. The wind speed shall be checked with a portable wind speed meter capable of measuring the wind speed in ms⁻¹. Noise equipment will be used for impact monitoring is listed in *Table 3-7*.

Table 3-7 Construction Noise Monitoring Equipment

Equipment	Model
Integrating Sound Level Meter	Rion NL-52 (S/N:00464681)
Calibrator	Rion NC-74 (S/N:34657231)
Portable Wind Speed Indicator	Anemometer AZ Instrument 8908

Water Quality Monitoring

- 3.5.3 For water quality monitoring, the equipment should fulfill the requirement under the Approved *EM&A Manual Section 7.2*. The requirement is summarized below:
 - **Dissolved Oxygen and Temperature Measuring Equipment** The instrument should be a portable, weatherproof dissolved oxygen measuring instrument completed with cable, sensor, comprehensive operation manuals, and should be operable from a DC power source. It should be capable of measuring: dissolved oxygen levels in the range of 0-20 mg/L and



- 0-200% saturation; and a temperature of 0-45 degrees Celsius. It should have a membrane electrode with automatic temperature compensation complete with a cable of not less than 35 m in length. Sufficient stocks of spare electrodes and cable should be available for replacement where necessary.
- *Turbidity Measurement Equipment* The instrument shall be a portable, weatherproof turbidity-measuring instrument complete with comprehensive operation manual. The equipment shall use a DC power source. It shall have a photoelectric sensor capable of measuring turbidity between 0-1000 NTU.
- Salinity Measurement Instrument A portable salinometer capable of measuring salinity in the range of 0-40 ppt should be provided for measuring salinity of the water at each monitoring location.
- Water Depth Detector A portable, battery-operated echo sounder should be used for the determination of water depth at each designated monitoring station. A detector affixed to the bottom of the works boat, if the same vessel is to be used throughout the monitoring programme, is preferred.
- **Positioning Device** hand-held or boat-fixed type digital Global Positioning System (GPS) with way point bearing indication or other equipment instrument of similar accuracy, should be provided and used during water quality monitoring to ensure the monitoring vessel is at the correct location before taking measurements.
- Water Sampling Equipment A water sampler, consisting of a transparent PVC or glass cylinder of not less than two liters, which can be effectively sealed with cups at both ends, should be used. The water sampler should have a positive latching system to keep it open and prevent premature closure until released by a messenger when the sampler is at the selected water depth.
- 3.5.4 Equipment used for water quality impact monitoring is listed in *Table 3-8*.

Table 3-8 Water Monitoring Equipment

Equipment	Model	
A Digital Global Positioning System	GPS12 Garmin	
Water Depth Detector	Eagle Sonar CUDA 300	
Water Sampler	A 2-litre transparent PVC cylinder with latex cups at both	
water Sampler	ends	
Thermometer & DO meter	VCI DroDCC Digital Committing Cystems Water Ovality Mater	
pH meter		
Turbidimeter	YSI ProDSS Digital Sampling System Water Quality Meter	
Salinometer		
Sample Container	High density polythene bottles (provided by laboratory)	
Storage Container	'Willow' 33-litter plastic cool box with Ice pad	

3.6 MONITORING PROCEDURES Air Quality

1-hour TSP

- 3.6.1 The 1-hour TSP monitor was a brand named "Sibata LD-3 Laser Dust monitor Particle Mass Profiler & Counter" which is a portable, battery-operated laser photometer. The 1-hour TSP meter provides a real time 1-hour TSP measurement based on 90° light scattering. The 1-hour TSP monitor consists of the following:
 - (a.) A pump to draw sample aerosol through the optic chamber where TSP is measured;
 - (b.) A sheath air system to isolate the aerosol in the chamber to keep the optics clean for maximum reliability; and
 - (c.) A built-in data logger compatible with Windows based program to facilitate data collection, analysis and reporting.

24-hour TSP

3.6.2 The equipment used for 24-hour TSP measurement is TISCH, Model TE-5170 TSP High Volume Air Sampler, which complied with *EPA Code of Federal Regulation, Appendix B to Part 50*. The High Volume Air Sampler (HVS) consists of the following:



- (a.) An anodized aluminum shelter;
- (b.) A 8"x10" stainless steel filter holder;
- (c.) A blower motor assembly;
- (d.) A continuous flow/pressure recorder;
- (e.) A motor speed-voltage control/elapsed time indicator;
- (f.) A 7-day mechanical timer, and
- (g.) A power supply of 220v/50 Hz
- 3.6.3 For HVS for 24-hour TSP monitoring, the HVS is mounted in a metallic cage with a top for protection and also it is sat on the existing ground or the roof of building. The flow rate of the HVS between 0.6m³/min and 1.7m³/min will be properly set in accordance with the manufacturer's instruction to within the range recommended in *EPA Code of Federal Regulation, Appendix B to Part 50*. Glass Fiber Filter 8" x 10" of TE-653 will be used for 24-Hour TSP monitoring and would be supplied by laboratory. The general procedures of sampling are described as below:-
 - A horizontal platform with appropriate support to secure the samples against gusty wind should be provided;
 - No two samplers should be placed less than 2 meters apart;
 - The distance between the sampler and an obstacle, such as building, must be at least twice the height that the obstacle protrudes above the sample;
 - A minimum of 2 meters of separation from any supporting structure, measured horizontally is required;
 - Before placing any filter media at the HVS, the power supply will be checked to ensure the sampler work properly;
 - The filter paper will be set to align on the screen of HVS to ensure that the gasket formed an air tight seal on the outer edges of the filter. Then filter holder frame will be tightened to the filter hold with swing bolts. The holding pressure should be sufficient to avoid air leakage at the edge.
 - The mechanical timer will be set for a sampling period of 24 hours (00:00 mid-night to 00:00 mid-night next day). Information will be recorded on the field data sheet, which would be included the sampling data, starting time, the weather condition at current and the filter paper ID with the initial weight;
 - After sampling, the filter paper will be collected and transfer from the filter holder of the HVS to a sealed envelope and sent to a local HOKLAS accredited laboratory for quantifying.
- 3.6.4 All the sampled 24-hour TSP filters will be kept in normal air conditioned room conditions, i.e. 70% HR (Relative Humidity) and 25°C, for six months prior to disposal.
- 3.6.5 The HVS used for 24-hour TSP monitoring will be calibrated in two months interval for in accordance with the manufacturer's instruction using the NIST-certified standard calibrator (Tisch Calibration Kit Model TE-5025A) to establish a relationship between the follow recorder meter reading in cfm (cubic feet per minute) and the standard flow rate, Qstd, in m³/min. Motor brushes of HVS will be regularly replaced. The calibration certificates of the air quality monitoring equipment used for the impact monitoring and the HOKLAS accredited certificate of laboratory was provided in Appendix G.

Noise Monitoring

3.6.6 As referred to in the Technical Memorandum (TM) issued under the NCO, sound level meters in compliance with the International Electrotechnical Commission Publications 651:1979 (Type 1) and 804:1985 (Type 1) specifications shall be used for carrying out the noise monitoring. Immediately prior to and following each noise measurement the accuracy of the sound level meter shall be checked using an acoustic calibrator generating a known sound pressure level at a known frequency. Measurements may be accepted as valid only if the calibration levels from before and after the noise measurement agree to within 1.0 dB.



- 3.6.7 All noise measurements will be performed with the meter set to FAST response and on the A-weighted equivalent continuous sound pressure level (Leq). Leq_(30 min) in six consecutive Leq_(5 min) measurements will be used as the monitoring parameter for the time period between 07:00-19:00 hours on weekdays throughout the construction period.
- 3.6.8 The sound level meter will be mounted on a tripod at a height of 1.2 m and placed at the assessment point and oriented such that the microphone is pointed to the site with the microphone facing perpendicular to the line of sight. The windshield will be fitted for all measurements. Where a measurement is to be carried out at a building, the assessment point would normally be at a position 1 m from the exterior of the building façade. Where a measurement is to be made for noise being received at a place other than a building, the assessment point would be at a position 1.2 m above the ground in a free-field situation, i.e. at least 3.5 m away from reflective surfaces such as adjacent buildings or walls.
- 3.6.9 Immediately prior to and following each noise measurement the accuracy of the sound level meter will be checked using an acoustic calibrator generating a known sound pressure level at a known frequency. Measurements will be accepted as valid only if the calibration level from before and after the noise measurement agrees to within 1.0 dB.
- 3.6.10 Noise measurements will not be made in fog, rain, wind with a steady speed exceeding 5m/s or wind with gusts exceeding 10m/s. The wind speed will be checked with a portable wind speed meter capable of measuring the wind speed in m/s.
- 3.6.11 The sound level meter and calibrator are calibrated and certified by a laboratory accredited under HOKLAS or any other international accreditation scheme at yearly basis. The calibration certificates of noise monitoring equipment used for the impact monitoring was provided in Appendix G.

Marine Water Quality

- 3.6.12 Marine water quality monitoring would be conducted at all designated locations in accordance with Table 7.1 of the approved EM&A Manual. The procedures of water sampling, in-situ measurement and chemical analysis are described as below:
 - A Global Positioning System (GPS) will be used to ensure that the correct location was selected prior to sample collection. A portable, battery-operated echo sounder was used for the determination of water depth at each designated monitoring station.
 - The marine water sampler will be lowered into the water body at a predetermined depth. The trigger system of the sampler is activated with a messenger and opening ends of the sampler are closed accordingly then the sample of water is collected.
 - During the sampling, the sampling container will be rinsed to use a portion of the marine water sample before the water sample is transferred to the container. Upon sampling completion, the container will be sealed with a screw cap.
 - Before the sampling process, general information such as the date and time of sampling, weather condition and tidal condition as well as the personnel responsible for the monitoring will be recorded on the monitoring field data sheet.
 - In-situ measurement including water temperature, turbidity, dissolved oxygen, salinity, pH and water depth will be recorded at the identified monitoring station and depth. At each station, marine water samples will be collected at three depths: 1m below water surface, 1m above sea bottom and at mid-depth when the water depth exceeds 6m. Samples at 1m below water surface and 1m above sea bottom will be collected when the water depth is between 3m and 6m. And sample at mid-depth will be taken when the water depth is below 3m.
 - For the in-situ measurement, two consecutive measurements of sampling depth, temperature, dissolved oxygen, salinity, turbidity and pH concentration will be measured at the sea. The YSI ProDSS Multifunctional Meter will be retrieved out of the water after the first measurement and then re-deployed for the second measurement. Where the difference in the value between the first and second readings of each set is more than 25% of the value of the first reading, the reading is discarded and further readings is taken.



- Marine water sample will be collected by using a water sampler. The high-density polythene bottles will be filled after the water sample collected from the sea. Before the water sample being fills into the sampling bottles, the sampling bottles will be pre-rinsed with the same water sample. The sampling bottles will then be packed in cool-boxes (cooled at 4°C without being frozen), and delivered to HOKLAS accredited laboratory for the chemical analysis as followed APHA Standard Methods for the Examination of Water and Wastewater 19ed 2540D, unless otherwise specified.
- 3.6.13 Before each round of monitoring, the dissolved oxygen probe will be calibrated by wet bulb method; a zero check in distilled water will be performed with the turbidity and salinity probes. The turbidity probe also will be checked with a standard solution of known NTU and known value of the pH standard solution were used to check the accuracy of pH value before each monitoring day. Moreover, all in-situ measurement equipment used marine water monitoring will be calibrated at three months interval.

Laboratory Analysis

3.6.14 All water samples included the duplicate samples, was tested with chemical analysis as specified in the EM&A Manual by a HOKALS accredited laboratory - ALS Technichem (HK) Pty Ltd. The chemicals analysis method and reporting limit show *Table 3-9*.

Table 3-9 Testing Method and Reporting Limit of the Chemical Analysis

Parameter	ALS Method Code	In-house Method Reference (1)	Reporting Limit
Total Suspended Solids	EA025	APHA 2540D	1 mg/L

Note:

- 1. The exact method shall depend on the laboratory accredited method. APHA = Standard Methods for the Examination of Water and Wastewater by the American Public Health Association.
- 3.6.15 The determination works will start within 24 hours after collection of the water samples or within the holding time as advised by the laboratory.

Meteorological Information

- 3.6.16 The meteorological information including wind direction, wind speed, humidity and temperature etc. of impact monitoring is extracted from the closest Tseung Kwan O Hong Kong Observatory Station. Moreover, the data of rainfall and air pressure would be extracted from King's Park Station.
- 3.6.17 For marine water quality monitoring, tidal information would be referred to tide gauge at Tai Miu Wan.

3.7 DETERMINATION OF ACTION/LIMIT (A/L) LEVELS

3.7.1 The baseline results form the basis for determining the environmental acceptance criteria for the impact monitoring. A summary of the Action/Limit (A/L) Levels for air quality, construction noise and water quality are shown in *Tables 3-10*, *3-11* and *3-12* respectively.

Table 3-10 Action & Limit Levels of Air Quality (1-Hour & 24-Hr TSP)

Monitoring Station	Action Level (μg /m³)		Limit Level (µg/m³)	
Momitoring Station	1-Hour TSP	24-Hr TSP	1-Hour TSP	24-Hr TSP
AM2	278	NA	500	NA
AM2a	NA	190	NA	260
AM4	278	NA	500	NA
AM5	NA	190	NA	260
Note: 1-Hour & 24-Hr TSP of Action Level = $(Average\ Baseline\ Results \times 1.3 + Limit\ level)/2$				



Table 3-11 Action and Limit Levels for Construction Noise, dB(A)

Monitoring Location	Action Level	Limit Level	
	Time Period: 0700-1900 hours on normal weekdays (Leq30min)		
CNMS-1	When one or more documented complaints are received	75 dB(A)	
CNMS-2 CNMS-5	Time Period: 1900-2300 ho	urs on all days (Leq15min)	
	When one or more documented complaints are received	55 dB(A)	

Remarks:

- 1. Construction noise monitoring will be resumed at the designated locations CNMS-2, CNMS-3 and CNMS4 once they are available and permission are granted;
- 2. The designated locations CNMS-2 and CNMS-3 are located at residential building which are still under construction, Limit Level of 75dB(A) will be adopted until they are occupied;
- 3. The designated location CNMS-4 is located at planned school and still not yet to construction. When the school occupied and operated, Limit Level of 70dB(A) should be adopted and should be reduced to 65dB(A) during examination period; and
- 4. If construction works are required during restricted hours, the conditions stipulated in the construction noise permit issued by the Noise Control Authority shall be followed.

Table 3-12 Action and Limit Levels for Water Quality

Table 3-12	Action and Limit Levels for water Quanty					
Monitoring	Depth Average of SS (mg/L)					
Station	Acti	on Level	$\mathbf{L}_{\mathbf{i}}$	imit Level		
CC1	7.8	OR 120% of upstream control	9.3	OR 130% of upstream control		
CC2	9.0	station at the same tide of the same day	9.2	station at the same tide of the same day		
CC3	8.2	(Control Station C3	9.0	(Control Station C3		
CC4	13.8	at Ebb tide and Control Station C4 at	15.4	at Ebb tide and Control Station C4 at		
CC13	8.9	Flood tide), whichever is higher	10.3	Flood tide), whichever is higher		
SWI1	8	mg/L		10 mg/L		
		Dissolved Oxy	gen (mg/L)			
Monitoring	Depth Average of S	Surface and Mid-depth	g (g)	Bottom		
Location	Action Level	Limit Level	Action Leve	el Limit Level		
CC1	5.8	5.7	5.3	5.2		
CC2	5.8	5.7	5.3	5.1		
CC3	5.5	5.4	4.9	4.7		
CC4	5.7	5.7	5.5	5.4		
CC13	5.6	5.5	5.3	5.2		
SWI1	5.4	4.8	5.1	5.0		
Monitoring		Depth Average of T	urhidity (NTI)	1)		
Location	Action	on Level	•	imit Level		
CC1	5.8	OR 120% of	6.0	OR 130% of		
CC2	4.6	upstream control station at the same	5.5	upstream control station at the same		
CC3	4.8	tide of the same day	5.4	tide of the same day		
CC4	6.1	(Control Station C3 at Ebb tide and	7.1	(Control Station C3 at Ebb tide and		
CC13	6.0	Control Station C4 at Flood tide),	6.3	Control Station C4 at Flood tide),		
SWI1	6.1	whichever is higher	7.1	whichever is higher		



3.7.2 Should non-compliance of the environmental quality criteria occurs, remedial actions will be triggered according to the Event and Action Plan which presented in *Appendix E*.

3.8 DATA MANAGEMENT AND DATA QA/QC CONTROL

- 3.8.1 All monitoring data will be handled by the ET's in-house data recording and management system. The monitoring data recorded in the equipment will be downloaded directly from the equipment at the end of each monitoring day. The downloaded monitoring data will input into a computerized database properly maintained by the ET. The laboratory results will be input directly into the computerized database and checked by personnel other than those who input the data.
- 3.8.2 For monitoring parameters that require laboratory analysis, the local laboratory shall follow the QA/QC requirements as set out under the HOKLAS scheme for the relevant laboratory tests.



4. AIR QUALITY MONITORING

4.1 GENERAL

- 4.1.1 As notified that Lohas Park Package 6 was available for resident occupation in late January 2021, air quality monitoring at designated monitoring location AM2 was therefore commenced in February 2021. Since the installation of High Volume Sampler for 24-Hour TSP monitoring is still under review by Property Management Team of Lohas Park Package 6, an interim alternative monitoring location AM2a was proposed for the 24-Hour TSP monitoring and was commenced on 13 July 2021 upon agreed by ER and IEC.
- 4.1.2 In the Reporting Period, 1-Hour TSP monitoring was performed at designated monitoring location AM2 and interim alternative monitoring locations AM4, and 24-Hr TSP of air quality monitoring was performed at interim alternative monitoring locations AM2a and AM5. The air quality monitoring schedule is presented in *Appendix F*.
- 4.1.3 Valid calibration certificates of monitoring equipment are shown in Appendix G and the monitoring results are summarized in the following sub-sections

4.2 RESULTS OF AIR QUALITY MONITORING IN THE REPORTING MONTH

4.2.1 During the Reporting Period, *30* sessions of 1-hour TSP and *12* sessions of 24-hours TSP monitoring were carried out and the monitoring results are summarized in *Table 4-1* and *Table 4-2*. The detailed 24-hour TSP monitoring data are presented in *Appendix H* and the relevant graphical plots are shown in *Appendix I*.

Table 4-1 1-Hour TSP Air Quality Impact Monitoring Results for AM4 and 24-Hour TSP Air Quality Impact Monitoring Results for AM5

Al	M5	AM4				
24-Hr TS	$P(\mu g/m^3)$	1-Hour TSP (μg/m³)				
Date	Meas. Result	Date	Start Time	1st Meas.	2 nd Meas.	3 rd Meas.
5-Jan-22	110	6-Jan-22	13:38	66	69	65
11-Jan-22	86	12-Jan-22	10:06	81	86	88
17-Jan-22	125	18-Jan-22	14:00	65	68	69
22-Jan-22	40	24-Jan-22	9:00	53	55	51
28-Jan-22	98	29-Jan-22	13:00	110	98	90
31-Jan-22	22					
Average (Range)	80 (22 – 125)	Aver (Ran	C	74 (51 – 110)		

Table 4-2
1-Hour TSP Air Quality Impact Monitoring Results for AM2 and 24-Hour TSP Air Quality Impact Monitoring Results for AM2a

AM2a		AM2				
24-Hr TSP (μg/m ³)		1-Hour TSP (µg/m³)				
Date	Meas. Result	Date	Start Time	1st Meas.	2 nd Meas.	3 rd Meas.
5-Jan-22	66	6-Jan-22	14:23	72	67	70
11-Jan-22	88	12-Jan-22	10:03	74	66	71
17-Jan-22	56	18-Jan-22	16:13	59	64	62
22-Jan-22	43	24-Jan-22	9:45	57	62	61
28-Jan-22	34	29-Jan-22	13:15	95	88	109
31-Jan-22	23			-		
Average (Range)	52 (23 – 88)	Aver (Ran	C	72 (57 – 109)		

- 4.2.2 As shown in *Table 4-1* and *Table 4-2*, all the 1-hour TSP and 24-hour TSP monitoring results were below the Action / Limit Levels. No Notification of Exceedance (NOE) was issued in this Reporting Period.
- 4.2.3 The meteorological data during impact monitoring period is summarized in *Appendix J*.



5. CONSTRUCTION NOISE MONITORING

5.1 GENERAL

- 5.1.1 In the Reporting Period, construction noise quality monitoring was performed at designated monitoring location **CNMS-1 & CNMS-2**, and interim alternative monitoring location **CNMS-5**. The construction noise monitoring schedule is presented in *Appendix F*.
- 5.1.2 Valid calibration certificates of monitoring equipment is shown in *Appendix G* and the construction noise monitoring results are summarized in the following sub-sections:

5.2 RESULTS OF NOISE MONITORING

5.2.1 12 sessions of daytime construction noise monitoring were performed at both the designated monitoring location CNMS-1 & CNMS-2 and the interim alternative location CNMS-5 in the reporting period. The daytime noise monitoring results are summarized in *Table 5-1* to *Table 5-3*. The detailed noise monitoring data are presented in *Appendix H* and the relevant graphical plots are shown in *Appendix I*.

Table 5-1 Daytime Construction Noise Impact Monitoring Results at CNMS-1

Doto	Time	Measurement Result (dB(A))	
Date	Time	L _{eq30min}	Façade Correction
6-Jan-22	15:00	65.6	NA
12-Jan-22	11:28	64.2	NA
18-Jan-22	15:35	66.4	NA
24-Jan-22	10:22	69.8	NA

Table 5-2 Daytime Construction Noise Impact Monitoring Results at CNMS-2

Doto	T:	Measurement Result (dB(A))	
Date	Time	$L_{ m eq30min}$	Façade Correction
6-Jan-22	14:25	62.9	NA
12-Jan-22	10:20	57.3	NA
18-Jan-22	16:15	63.7	NA
24-Jan-22	9:47	59.0	NA

Table 5-3 Daytime Construction Noise Impact Monitoring Results at CNMS-5

Date	Time	Measurement Result (dB(A))	
Date	Time	L _{eq30min}	Façade Correction
6-Jan-22	13:40	64.6	NA
12-Jan-22	10:53	59.0	NA
18-Jan-22	14:02	64.6	NA
24-Jan-22	9:02	60.1	NA

5.2.2 As shown in *Table 5-1* to *Table 5-3*, all the measured results were below 75dB(A) of the acceptance criteria. No adverse weather condition which may affect the monitoring result was encountered during the course of noise monitoring in the reporting period.



6. WATER QUALITY MONITORING

6.1 GENERAL

- 6.1.1 According to the approved EM&A Manual Section 7.6.1, the impact marine water quality monitoring work shall be carried out during the CBL piling and pile excavation works (marine construction activity) of the Project. Impact marine water quality monitoring was commenced in December 2018 when CBL piling and pile excavation works started.
- As confirmed, all the marine piling and piling excavation work were completed in January 2020 and all pile cap installation work was completed in mid-March 2020. Due to the marine construction works that requires marine water quality monitoring as stated in the EM&A Manual were completed, the impact water quality monitoring was ceased with effect from 1 May 2020 and IEC has no particular comment on this arrangement.
- 6.1.3 No impact water quality monitoring was therefore carried out in the reporting period.



7. WASTE MANAGEMENT

7.1 GENERAL WASTE MANAGEMENT

7.1.1 Waste management would be carried out by an on-site Environmental Officer or an Environmental Consultant from time to time.

7.2 RECORDS OF WASTE QUANTITIES

- 7.2.1 All types of waste arising from the construction work are classified into the following:
 - Construction & Demolition (C&D) Material;
 - Chemical Waste; and
 - General Refuse
- 7.2.2 According to the information provided by Contractor of Contract 1 and Contract 2, waste disposal was made in the Reporting period are summarized in *Tables 7-1* and *7-2*.

Table 7-1 Summary of Quantities of Inert C&D Materials

	Cont	ract 1	Contract 2	
Type of Waste	Quantity	Disposal Location	Quantity	Disposal Location
Total C&D Materials (Inert) ('000m ³)	0.162	-	2.835	-
Reused in this Contract (Inert) ('000m ³)	0	-	0	-
Reused in other Projects (Inert) ('000m ³)	0	ı	0	-
Disposal as Public Fill (Inert) ('000m ³)	0.162	TKO 137	2.835	TKO 137
Imported Fill ('000m ³)	0	-	0.530	-

Table 7-2 Summary of Quantities of C&D Wastes

	Cont	ract 1	Contract 2	
Type of Waste	Quantity	Disposal Location	Quantity	Disposal Location
Recycled Metal ('000kg)	0	-	0	-
Recycled Paper / Cardboard Packing ('000kg)	0.171	Collected by paper recycling company	0	-
Recycled Plastic ('000kg)	0	-	0	-
Chemical Wastes ('000kg)	0	-	0	-
General Refuses ('000m³)	0.768	NENT	0.154	NENT

7.2.3 The Monthly Summary Waste Flow Table of the Contracts 1 and Contract 2 are shown in *Appendix K*.



8. SITE INSPECTION

8.1 REQUIREMENTS

- 8.1.1 According to the approved EM&A Manual, the environmental site inspection shall be formulation by ET Leader. Weekly environmental site inspections should carry out to confirm the environmental performance.
- 8.1.2 No site inspection was carried out from 10 to 16 January 2022 due to confirmed cases of Coronavirus among site workers.

8.2 FINDINGS / DEFICIENCIES DURING THE REPORTING MONTH Contract 1

- 8.2.1 In this Reporting Month, weekly joint site inspection to evaluate site environmental performance for the *Contract 1* was carried out by the Project Consultant, ET and the Contractor on 5, 20 & 28 January 2022. Moreover, the Independent Environmental Checker (IEC) monthly site inspection was conducted on 28 January 2022.
- 8.2.2 The findings / deficiencies of *Contract 1* that observed during the weekly site inspection are listed in *Table 8-1* and the site layout plan was provided in **Appendix A**.

Table 8-1 Site Observations of the Contract 1 (Contract No. NE/2017/07)

Date	Findings / Deficiencies		Follow-Up Status
5 January 2022	Observation: • Drip tray should be provided for chemical storage on-site. (Portion II)	•	Chemical storage on-site was removed.
20 January 2022	No adverse environmental issue was observed.	•	NA
28 January 2022	No adverse environmental issue was observed.	•	NA

Contract 2

- 8.2.3 In this Reporting Month, weekly joint site inspection to evaluate site environmental performance for the *Contract 2* were carried out by the Project Consultant, ET and the Contractor on 5, 20 & 28 January 2022. Moreover, the Independent Environmental Checker (IEC) monthly site inspection was conducted on 28 January 2022.
- 8.2.4 The findings / deficiencies of *Contract 2* that observed during the weekly site inspection are listed in *Table 8-2* and the site layout plan was provided in **Appendix A**.

Table 8-2 Site Observations of the Contract 2 (Contract No. NE/2017/08)

Date	Findings / Deficiencies	Follow-Up Status
5 January 2022	Observation: • Proper dust mitigation measures should be provided for stockpile of loose materials storage on-site. (Portion VI)	Stockpile has backfilled
20 January 2022	Observation: Broken geotextile installed for the manhole should be replaced. (Portion VI)	New geotextile has installed for manhole
28 January 2022	No adverse environmental issue was observed.	• NA

8.3 IMPLEMENTATION STATUS OF SURFACE RUNOFF MITIGATION MEASURES

8.3.1 During the inspection of the reporting month, implementation of surface runoff mitigation



measures were observed in both Contracts. The surface runoff mitigation measures observed during the weekly site inspection of Contract 1 and Contract 2 are summarized below and the photo recorded was provided in **Appendix L**.

Contract 1 (Contract No. NE/2017/07)

- 8.3.2 The surface runoff mitigation measures of Contract 1 implemented in this Reporting Period are:-
 - Treatment facilities was installed at site to treat the site generated water prior discharge.

Contract 2 (Contract No. NE/2017/08)

- 8.3.3 The surface runoff mitigation measures of Contract 2 implemented in this Reporting Period are:-
 - Treatment facilities was installed at site to treat the site generated water prior discharge.
- 8.3.4 Overall, the surface runoff mitigation measures of Contract 1 and Contract 2 observed during the inspection of the reporting period are efficient.



9. LANDFILL GAS MONITORING

9.1 GENERAL REQUIREMENT

- 9.1.1 Pursuant to Section 13 of the Project's EM&A Manual, landfill gas monitoring shall perform during excavation work within the 250m Consultation Zone of Tseung Kwan O Stage II & III Landfill. For landfill gas monitoring requirements, pre entry and routine measurement shall be undertaken in accordance with the *Factories and Industrial Undertaking (Confined Spaces) Regulation*.
- 9.1.2 According to Environmental Mitigation Implementation Schedule (EMIS) S14.7.6, portable monitoring equipment can be used to conduct landfill gas monitoring. Moreover, the frequency and areas to be monitored should be set down prior to commencement of the works either by the Safety Officer or by an appropriately qualified person.

9.2 LIMIT LEVELS AND EVENT AND ACTION PLAN

9.2.1 In event of the trigger levels specified in Table 14.6 of the EIA report being exceeded, a person, such as the Safety Officer, shall be nominated, with deputies, to be responsible for dealing with any emergency which may occur due to LFG. In an emergency situation the nominated person, or his deputies, shall have the necessary authority and shall ensure that the confined space is evacuated and the necessary works implemented for reducing the concentrations of gas. The Limit levels and relevant Action Plans for landfill gas detected in utilities and any on-site areas following construction is listed in *Table 9-1*.

Table 9-1 Actions in the Event of Landfill Gas Being Detected in Excavations

Parameter	Limit Level	Actions
	>10% LEL (i.e.	Post "No Smoking" signs
	>0.5% by volume)	Prohibit hot works
Methane		• Ventilate to restore methane to <10% LEL
Methane	>20% LEL (i.e.	Stop excavation works
	>1% by volume)	Evacuate personnel/prohibit entry
		• Increase ventilation to restore methane to <10% LEL
	>0.5%	• Ventilate to restore carbon dioxide to <0.5%
Carbon	>1.5%	Stop excavation works
dioxide		Evacuate personnel/prohibit entry
		• Increase ventilation to restore carbon dioxide to <0.5%
	<19%	Ventilation to restore oxygen >19%
Ovven	<18%	Stop excavation works
Oxygen		Evacuate personnel/prohibit entry
		• Increase ventilation to restore oxygen to >19%

9.2.2 In the event of the trigger levels specified in Table 9-1 being exceeded, the Safety Officer shall be responsible for dealing with any emergency which may occur due to landfill gas.

9.3 LANDFILL GAS MONITORING

- 9.3.1 In the Reporting Period, landfill gas monitoring was conducted at the zone Wan O Road which excavation work of Contract 2 was carried out. A Crowcon gas detector was used for the landfill gas monitoring and the valid calibration certificate is presented in **Appendix G**.
- 9.3.2 There were a total of **25** days monitoring were carried by the Safety Officer or an approved and qualified persons. The results of landfill gas measurement are summarized in **Table 9-2**. Moreover, database of monitoring result is attached in **Appendix H**.



Table 9-2 Summary of Landfill Gas Measurement Results

Landfill Gas	Action Lovel	Limit Level	Detectable	at LMR
Parameter	Action Level	Limit Level	Min	Max
Methane	>10% LEL (>0.5% v/v)	>20% LEL (>1% v/v)	0.0%	0.0%
Oxygen	<19%	<18%	20.6%	21.0%
Carbon Dioxide	>0.5%	>1.5%	0.0%	0.0%

9.3.3 The measurement results shown that slightly methane and Carbon Dioxide concentration were detected, oxygen concentration measured was over 19.0 %. No exceedance was triggered and therefore no corrective action was required accordingly.



10. ENVIRONMENTAL COMPLAINT AND NON-COMPLIANCE

10.1 Environmental Complaint, Summons and Prosecution

- 10.1.1 In the Reporting Period, no environmental complaints was received for the Project. Besides, no summons and prosecution under the EM&A Programme was lodged for the project.
- 10.1.2 The statistical summary table of environmental complaint is presented in *Tables 10-1*, *10-2* and *10-3*.

Table 10-1 Statistical Summary of Environmental Complaints

Reporting Period	Contract	Environmental Complaint Statistics			Related with the
		Frequency	Cumulative	Complaint Nature	Works Contract(s)
1 – 31 January 2022	1	0	25	NA	NA
	2	0	15	NA	NA

Table 10-2 Statistical Summary of Environmental Summons

Reporting	Contract	Environmental Summons Statistics			
Period		Frequency	Cumulative	Summons Nature	
1-31 January	1	0	0	NA	
2022	2	0	0	NA	

Table 10-3 Statistical Summary of Environmental Prosecution

Reporting	Contract	Environmental Prosecution Statistics			
Period Contract		Frequency	Cumulative	Prosecution Nature	
1 – 31 January	1	0	0	NA	
2022	2	0	0	NA	



11. IMPLEMENTATION STATUS OF MITIGATION MEASURES

11.1 GENERAL REQUIREMENTS

- The environmental mitigation measures that recommended in the Implementation Schedule for 11.1.1 Environmental Mitigation Measures (ISEMM) in the approved EM&A Manual covered the issues of dust, noise, water and waste and they are summarized presented in *Appendix M*.
- 11.1.2 The Contractors had been implementing the required environmental mitigation measures according to the Environmental Monitoring and Audit Manual subject to the site condition. Environmental mitigation measures generally implemented by the Contractors in this Reporting Month are summarized in *Table 11-1* and photo record of water mitigation measure was provided in **Appendix L**.

Table 11-1	Environmental Mitigation Measures in the Reporting Month		
Issues	Environmental Mitigation Measures		
Construction Noise	• Regularly to maintain all plants, so only the good condition plants were used on-site;		
	 If possible, all mobile plants onsite operation has located far from NSRs; When machines and plants (such as trucks) were not in using, it was switched off; Wherever possible, plant was prevented oriented directly the nearby NSRs; Provided quiet powered mechanical equipment to use onsite; Weekly noise monitoring was conducted to ensure construction noise meet the criteria. 		
Air Quality	• Stockpile of dusty material was covered entirely with impervious sheeting or sprayed with water so as to maintain the entire surface wet;		
	 The construction plants regularly maintained to avoid the emissions of black smoke; 		
	The construction plants switched off when it not in use;		
	Water spraying on haul road and dry site area was provided regularly;		
	• Where a vehicle leaving the works site is carrying a load of dusty materials, the load has covered entirely with clean impervious sheeting; and		
	Before any vehicle leaving the works site, wheel watering has been performed.		
Water Quality	Debris and refuse generated on-site collected daily;		
	Oils and fuels were stored in designated areas;		
	The chemical waste storage as sealed area provided;		
	• Site hoarding with sealed foot were provided surrounding the boundary of working site to prevent wastewater or site surface water runoff get into public areas; and		
	• Portable chemical toilets were provided on-site. A licensed contractor was regularly disposal and maintenance of these facilities.		
	Silt curtain was installed and maintained in accordance with EP condition		
Waste and	• Excavated material reused on site as far as possible to minimize off-site disposal.		
Chemical	Scrap metals or abandoned equipment should be recycled if possible;		
Management	 Waste arising kept to a minimum and be handled, transported and disposed of in a suitable manner; 		
	• Disposal of C&D wastes to any designated public filling facility and/or landfill		
	followed a trip ticket system; and		
	 Chemical waste handled in accordance with the Code of Practice on the Packaging, Handling and Storage of Chemical Wastes. 		
General	The site is generally kept tidy and clean.Mosquito control is performed to prevent mosquito breeding on site.		

11.2 TENTATIVE CONSTRUCTION ACTIVITIES IN THE COMING MONTH

11.2.1 Tentative construction activities to be undertaken in February 2022 should be included:-

- Fabrication of precast segment and Pier construction at portion 1
- Top Tension and Transverse Tension, Bottom Tension and External Tension; Construction of long stitching and concrete structure above deck; Welding of L3 parapet base plate on steel bridge; Waterproofing works for division area and footpath area at Portion II, III IV and VI.
- E&M installation work and external work at Portion V



Contract 2

- UU Diversion
- Excavation and Demolition of existing wave wall at Portion I
- RC construction for U-trough at Portion III, parapet at elevated deck
- TCSS Cross road ducts installation at Wan Po Road
- Drainage work at Wan O Road and Wan Po Road
- Deck construction at cycle track ramp
- Directional sign at Wan Po Road
- Monitoring and Instrumentation works
- RC construction for lift shaft and stair case
- Modification of Type 1 Wave wall
- RC Construction of foundation at Wan O Road
- Utilities installation along At Grade Road
- SENB installation at At-Grade Road, Portion III, U-trough

11.3 IMPACT FORECAST

- 11.3.1 Potential environmental impacts arising from the works of the Contracts 1 and Contract 2 include:
 - Construction waste
 - Air quality
 - Construction noise
 - Water quality
- 11.3.2 Environmental mitigation measures shall be properly implemented and maintained as per the Mitigation Implementation Schedule in **Appendix M** to ensure site environmental performance is acceptable.



12. CONCLUSIONS AND RECOMMENDATIONS

12.1 CONCLUSIONS

- 12.1.1 This is the monthly EM&A report as presented the monitoring results and inspection findings for the reporting period from *1* to *31 January 2022*.
- 12.1.2 In this Reporting Period, no 1-Hour TSP or 24-Hr TSP air quality monitoring and no noise exceedance was recorded. No NOE or the associated corrective actions were therefore issued.
- 12.1.3 In the Reporting Period, no environmental complaints was recorded for the Project.

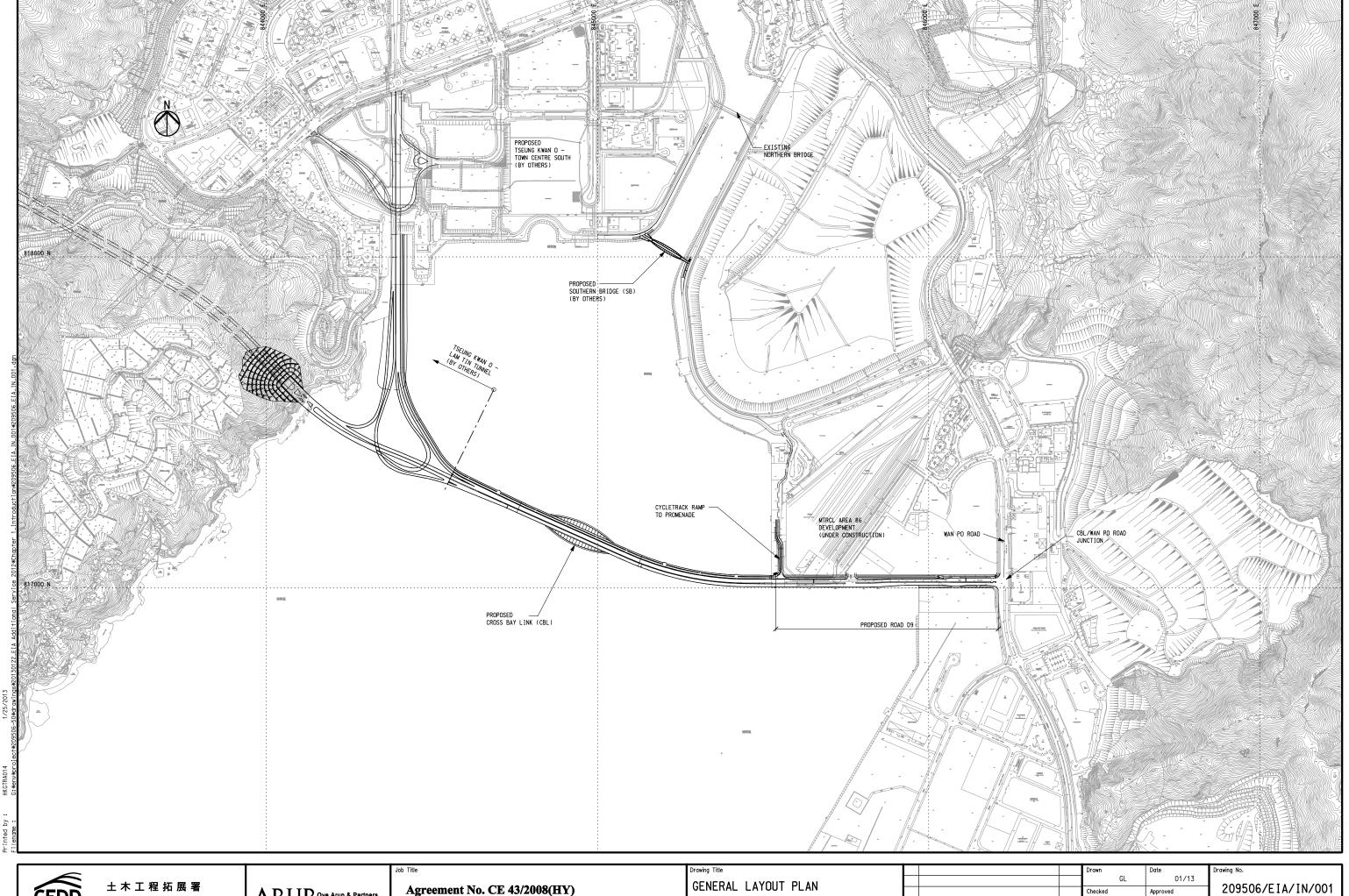
12.2 RECOMMENDATIONS

- 12.2.1 Due to the coming month is dry and windy season for Hong Kong, the Contractor was reminded that all the works to undertaking must be fulfill environmental statutory requirement, especially construction dust come from working sites of the Project.
- 12.2.2 Construction noise would be the key environmental issue as Lohas Park Phase 4 & 6 were already available for resident occupation. The noise mitigation measures such as use of quiet plants and installation of temporary noise barrier at the construction noise predominate area should be fully implemented in accordance with the EM&A requirement.



Appendix A

Project Layout Plan

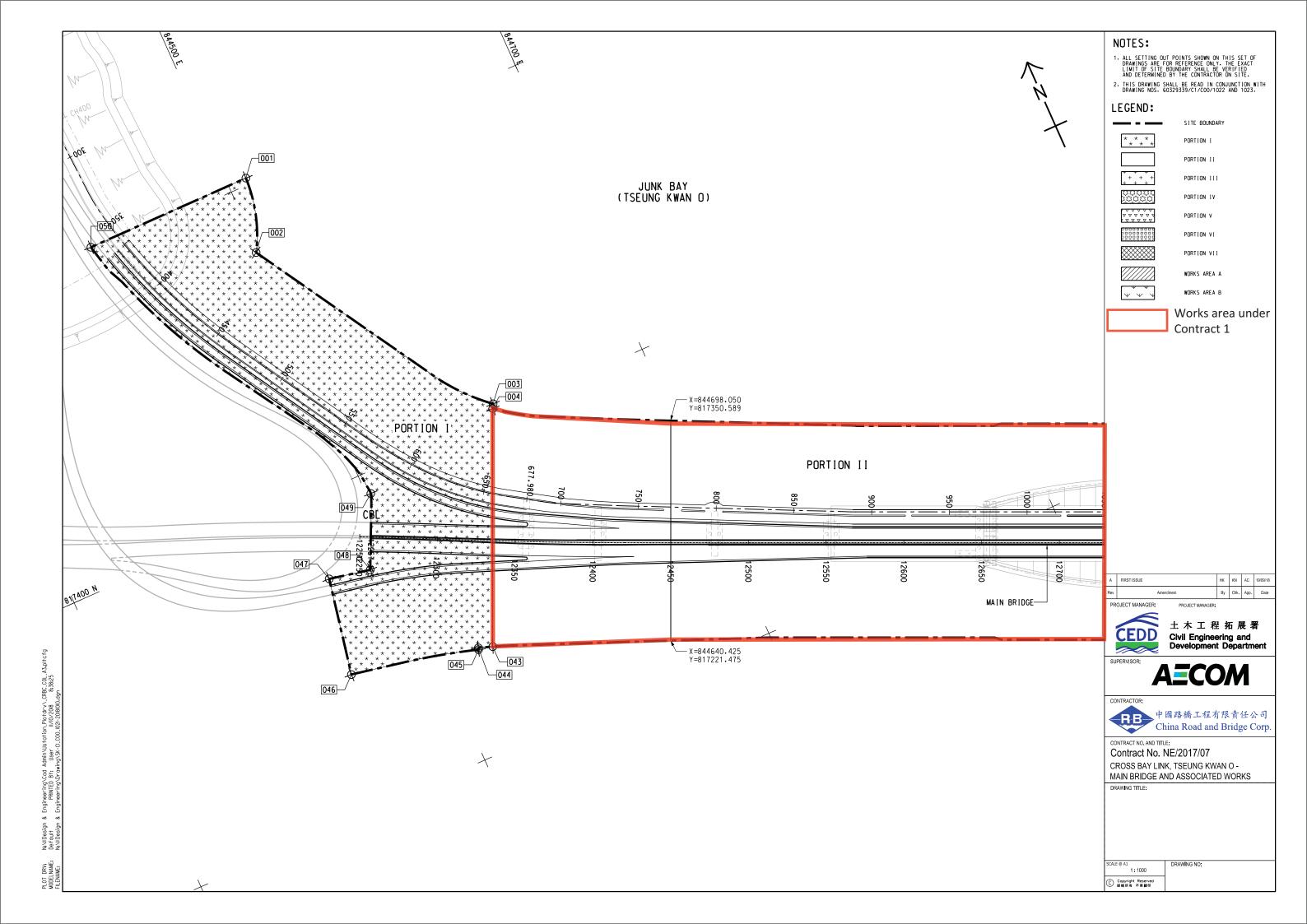


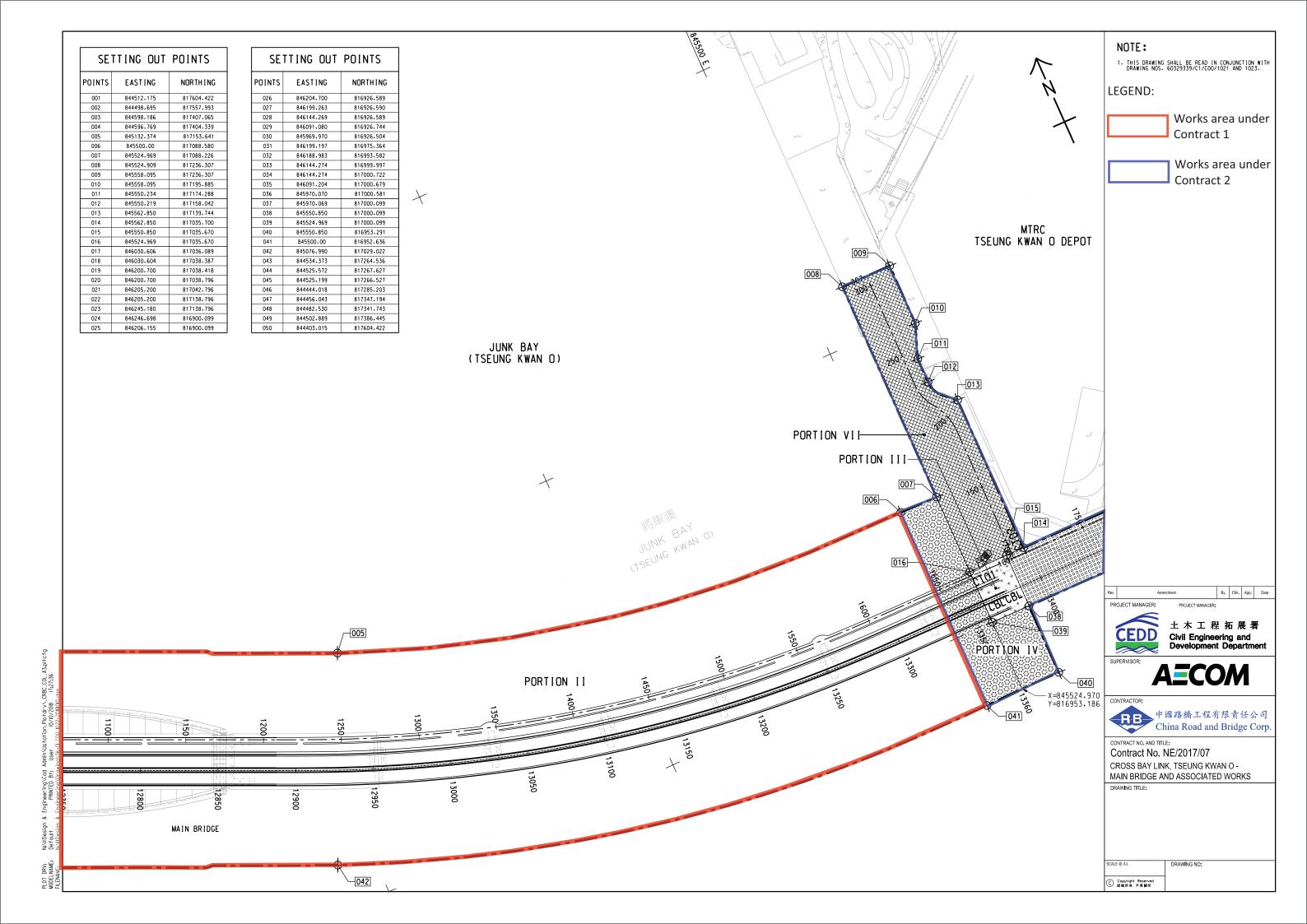
Civil Engineering and Development Department

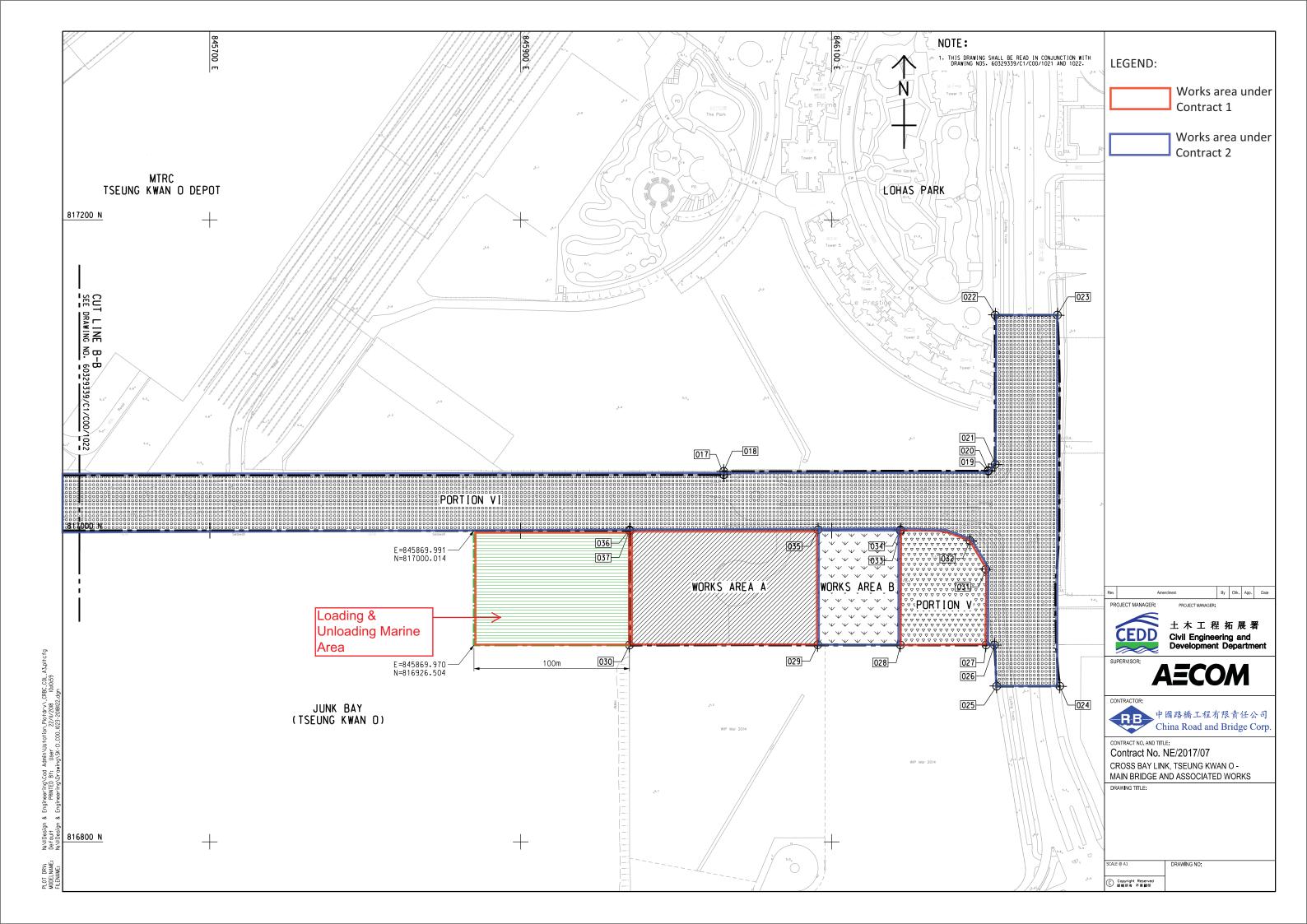
ARUP Ove Arup & Partners Hong Kong Limited

Agreement No. CE 43/2008(HY) Cross Bay Link, Tseung Kwan O – Investigation

B SECOND ISSUE A FIRST ISSUE Scale 1:5000 on A1 & 1:10000 on A3 FINAL







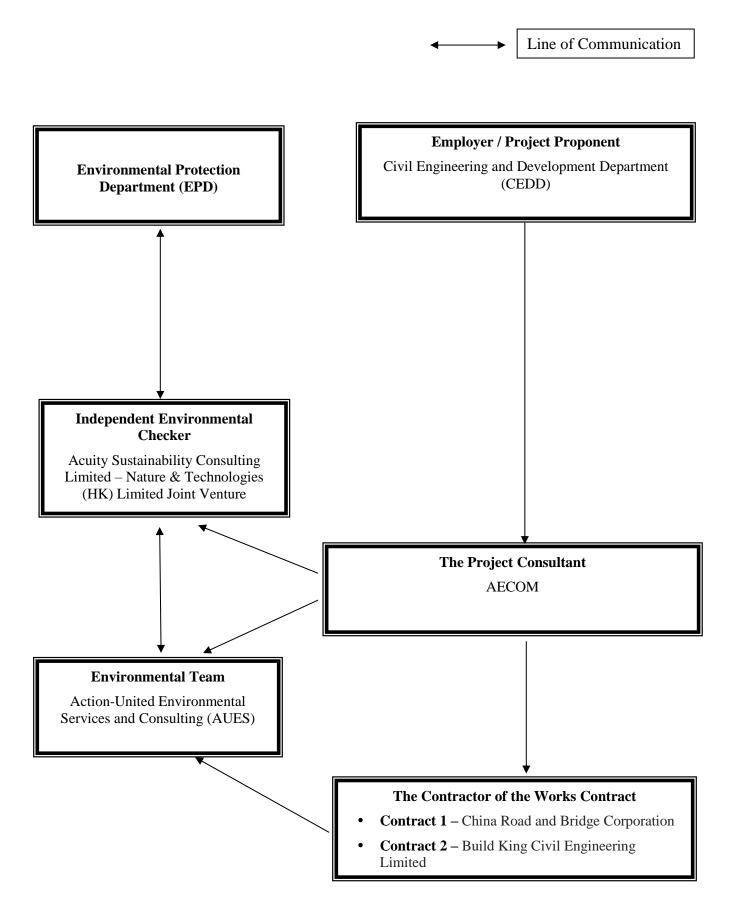


Appendix B

Project Organization Chart & Contact Details of Key Personnel for the Project



Project Organization Structure





Contact Details of Key Personnel for the Project

Organization	Project Role	Name of Key Staff	Tel No.	Fax No.
CEDD	Project Proponent	CK Lam	2301 1398	2714 5174
CEDD	Project Proponent	Sheri Leung	2301 1398	2714 5174
AECOM	Senior Resident Engineer	Jackie Chan	3595 8045	3596 6118
AECOM	Resident Engineer	Kingman Chan	3595 8045	3596 6118
ASC – N&T JV	Independent Environmental Checker	Kevin Li	2698 6833	2698 9383
ASC – N&T JV	Senior Environmental Consultant	Tandy Tse	2698 6833	2698 9383
AUES	Environmental Team Leader	T. W. Tam	2959 6059	2959 6079
AUES	Environmental Consultant	Ben Tam	2959 6059	2959 6079
AUES	Environmental Consultant	Martin Li	2959 6059	2959 6079
CRBC	Site Agent	Raymond Suen	9779 8871	2283 1689
CRBC	Environmental Officer	Calvin So	9724 6254	2283 1689
CRBC	Environmental Supervisor	Alice Ngai	9148 5688	2283 1689
Build King	Site Agent	Stephen Leung	9071 7657	NA
Build King	Environmental Officer	Louisa Fung	9271 5370	NA
Build King	Environmental Supervisor	Kenneth Hung	6170 9304	NA

Legend:

CEDD (Employer) - Civil Engineering and Development Department

AECOM (Project Consultant) – AECOM Asia Co. Ltd.

ASC – N&T JV (IEC) – Acuity Sustainability Consulting Limited – Nature & Technologies (HK) Limited Joint Venture

AUES (ET) – Action-United Environmental Services & Consulting

CRBC (the Main Contractor of the Works Contract 1) – China Road and Bridge Corporation

Build King (the Main Contractor of the Works Contract 2) - Build King Civil Engineering Limited



Appendix C

3-Month Rolling Construction Programme



Contract 1

Data Date :08-Jan Sheet 1 of 7	1-22	Contract No. NE/2017/	07 C	ross Bay I	ink, Tseng	Kwan	O - Main Br	ridge and Associated Works
tivity ID	ActivityName	Original Duration F	temaining Duration	Start	Finish	Physical % Complete	26 02	January/2022 February/2022 Merch/2022 April 2022
Cross Bay Link,Tse	ung Kwan O Main Bridge and Associated Works	638	182	30-Jul-20 A	08-Jul-22			
Access Date PAD1110	Access to Portion VI	0	0	08-Jan-22	08-Jan-22	00/		♦ Access Date ♦ Access to Portion VI
		111	20	08-Jan-22* 12-Jun-21 A	27-Jan-22	0%		Preliminaries, Contractor's Design & Method Statement Submission & Approval
	tractor's Design & Method Statement Submission & Approval gn Submission and Approval	111	20	12-Jun-21 A 12-Jun-21 A	27-Jan-22	_		Contractor's Design Submission and Approval
CDS1230	Design of cycle rack (incl. 14 days TRA)	111	20	12-Jun-21 A	27-Jan-22	65%		Design of cycle rack (incl. 14 days TRA)
Precasting & Fabri	cation Works	153	92	08-Nov-21 A	09-Apr-22	_		▼ Pre
	cast Segments (TKOI Entrustment Works)	153	92	08-Nov-21 A	09-Apr-22			▼ Fab
Pre-stressing Wor	ks rks for Bridge S400	98 75	92 75	02-Jan-22 A 05-Jan-22 A	09-Apr-22 25-Mar-22		· —	▼ Pre-stressing Works for Bridge S4
P-PF6000	Linking and stressing for 5B-5C (Linking yard No.1)	15	15	12-Jan-22	26-Jan-22	0%		Linking and stressing for 5B-5C (Linking yard No.1)
P-PF6020	Linking and stressing for 5E-5F (Linking yard No.1)	15	15	18-Feb-22	04-Mar-22	0%		Linking and stressing for 5E-5F (Linking yard No.1)
P-PF6040	Linking and stressing for 5H-W5 (Linking yard No.2)	15	0	05-Jan-22 A	07-Jan-22 A	100%	_	Linking and stressing for 5H-W5 (Linking yard:No.2)
P-PF6060	Linking and stressing for 5A-5B (Linking yard No.2)	15	15	23-Jan-22	06-Feb-22	0%		Linking and stressing for 5A-5B (Linking yard No.2)
P-PF6080	Linking and stressing for 5F-5G (Linking yard No.2)	15	15	22-Feb-22	08-Mar-22	0%		Linking and stressing for 5F-5G (Linking yard No.2)
P-PF6100	Linking and stressing for 5C-5D (Linking yard No.3)	15	15	10-Jan-22	24-Jan-22	0%		Linking and stressing for 5C-5D (Linking yard No.3)
P-PF6120	Linking and stressing for 5D-5E (Linking yard No.3)	15	15	09-Feb-22	23-Feb-22	0%		Linking and stressing for 5D-5E (Linking yard No.3)
P-PF6140	Linking and stressing for 5G-5H (Linking yard No.3)	15	15	11-Mar-22	25-Mar-22	0%		Linking and stressing for 5G-5H (
Pre-stressing Wo	rks for Bridge CT Linking and stressing for 9A-9B (Linking yard No.1)	88 15	82 15	02-Jan-22 A 03-Feb-22	30-Mar-22 17-Feb-22	0%	·	■ Linking and stressing for 9A-9B (Linking yard No.1)
P-PF7020	Linking and stressing for 9F-9G (Linking yard No.1) Linking and stressing for 9F-9G (Linking yard No.1)	15	15	05-Fe0-22 05-Mar-22	17-1eo-22 19-Mar-22	0%		Linking and stressing for 9F-9G (Linking yard
P-PF7040	Linking and stressing for 9C-9D (Linking yard No.2)	15	15	08-Jan-22	22-Jan-22	0%		Linking and stressing for 9C-9D (Linking yard No.2)
P-PF7060	Linking and stressing for 9D-9E (Linking yard No.2)	15	15	07-Feb-22	21-Feb-22	0%		Linking and stressing for 9D-9E (Linking yard No.2)
P-PF7080	Linking and stressing for 9G-9H (Linking yard No.2)	15	15	16-Mar-22	30-Mar-22	0%		Linking and stressing fo
P-PF7100	Linking and stressing for 9H-W5 (Linking yard No.3)	15	0	02-Jan-22 A	05-Jan-22 A	100%	Li	inking and stressing for 9H-W5 (Linking yard No.3)
P-PF7120	Linking and stressing for 9B-9C (Linking yard No.3)	15	15	25-Jan-22	08-Feb-22	0%		Linking and stressing for 9B-9C (Linking yard No.3)
P-PF7140	Linking and stressing for 9E-9F (Linking yard No.3)	15	15	24-Feb-22	10-Mar-22	0%		Linking and stressing for 9E-9F (Linking yard No.3)
	rks for Bridge S200	81	92	08-Jan-22 A	09-Apr-22			Pre
P-PF8000	Linking and stressing for 2L-W5 (Linking yard No.1)	15	4	08-Jan-22 A	11-Jan-22	15%		Linking and stressing for 2L-W5 (Linking yard No.1)
P-PF8020	Linking and stressing for 2K-2L (Linking yard No.1)	15	15	20-Mar-22	03-Apr-22	0%		Linking and stre
P-PF8040	Linking and stressing for 2J-2K (Linking yard No.3)	15	15	26-Mar-22	09-Apr-22	0%		Lin
Fabrication Works		148	70	08-Nov-21 A	18-Mar-22			▼ Fabrication Works
P-PF2100	Fabrication of segment for 5G - 5H (5GDU0, 5GU1-13) (14nos) (Line No.1)	50	47	14-Dec-21 A 19-Dec-21 A	23-Feb-22 23-Feb-22	64.3%		▼ Precast Segments for Bridge S400 Fabrication of segment for SG - 5H (5GDU0, 5GU1-13) (14nos) (Line No.1)
P-PF2120	Fabrication of segment for 5F - 5G (5FDU0, 5FU1-13) (14nos) (Line No.2)	38	20	22-Dec-21 A	27-Jan-22	57.1%		Fabrication of segment for 5F - 5G (5FDU0, 5FU1-13) (14nos) (Line No.2)
P-PF2200	Fabrication of segment for Pier 5E (5ED0, 5EU0) (2nos) (Line No.5)	20	0	14-Dec-21 A	29-Dec-21 A	100%	Fabrication of se	egment for Pier 5E (5ED0, 5EU0) (2nos) (Line Nø.5)
Precast Segments	s for Bridge CT	148	60	08-Nov-21 A	08-Mar-22			▼ Precast Segments for Bridge CT
P-PF3100	Fabrication of segment for 9C-9D (9DDU0, 9CDU0, 9CU1-12) (14nos) (Line No.2)	50	0	08-Nov-21 A	26-Dec-21 A	100%	Fabrication of segment	nt for 9C-9D (9DDU0, 9CDU0, 9CU1-12) (14nos) (Line No.2)
P-PF3140	Fabrication of segment for 9F-9G (9FDU0, 9FU1-12) (13nos) (Line No.3)	61	56	12-Dec-21 A	04-Mar-22	69.2%		Fabrication of segment for 9F-9G (9FDU0, 9FU1-12) (13nos) (Line No.3)
P-PF3160	Fabrication of segment for 9A-9B & Pier 9G (9GDU0, 9AU1-12) (13nos) (Line No.4)	36	26	15-Dec-21 A	02-Feb-22	84.6%		Fabrication of segment for 9A-9B & Pier 9G (9GDU0, 9AU1-12) (13nos) (Line No.4)
P-PF3180	Fabrication of segment for 9G-9H (9GU1-12) (12nos) (Line No.4)	36	34	26-Dec-21 A	08-Mar-22	25%		Fabrication of segment for 9G-9H (9GU1-12) (12nos) (Line No.4)
P-PF3240	Fabrication of segment for Pier 9E (9ED0, 9EU0) (2nos) (Line No.5)	20	0	28-Dec-21 A	09-Jan-22 A	100%		Fabrication of segment for Pier 9E (9ED0, 9EU0) (2nos) (Line No.5)
P-PF4000	Fabrication of segment for 2J-2K (2JU1-13) (13nos) (Line No.2)	70 50	70 50	08-Jan-22 28-Jan-22	18-Mar-22 18-Mar-22	0%		Precast Segments for Bridge S200 Fabrication of segment for 2J-2K (2JU1-13) (13)
P-PF4080	Fabrication of segment for 2K-2L (2KDU0, 2KU1-13) (14nos) (Line No.6)	52	52	08-Jan-22	28-Feb-22	0%		Fabrication of segment for 2K-2L (2KDU0, 2KU1-13) (14nos) (Line No.6)
	cast Pier (TKOI Entrustment Works)	130	78	02-Dec-21 A	26-Mar-22			▼ Fabrication of Precast Pier (TKC
S1-PP1003	Fabrication of precast pier for Pier 5B	30	30	08-Jan-22	06-Feb-22	0%		Fabrication of precast pier for Pier 5B
S1-PP1004	Fabrication of precast pier for Pier 9B	30	30	18-Jan-22	16-Feb-22	0%		Fabrication of precast pier for Pier 9B
S1-PP1005	Fabrication of precast pier for Pier 9F	24	24	20-Feb-22	15-Mar-22	0%		Fabrication of precast pier for Pier 9F
S1-PP1006	Fabrication of precast pier for Pier 9H	24	2	02-Dec-21 A	09-Jan-22	85%		Fabrication of precast pier for Pier 9H
S1-PP1007	Fabrication of precast pier for Pier 5C	24	24	10-Jan-22	02-Feb-22	0%		Fabrication of precast pier for Pier 5C
S1-PP1008	Fabrication of precast pier for Pier 9C	24	24	03-Feb-22	26-Feb-22	0%		Fabrication of precast pier for Pier 9C
S1-PP1009	Fabrication of precast pier for Pier 9G	24	24	21-Feb-22	16-Mar-22	0%		Fabrication of precast pier for Pier 9G
S1-PP1010	Fabrication of precast pier for Pier 5D	24	20	08-Jan-22 A	29-Jan-22	15%		Fabrication of precast pier for Pier 5D
S1-PP1011	Fabrication of precast pier for Pier 9D	24	23	08-Jan-22 A	23-Feb-22	5%		Fabrication of precast pier for Pier 9D
S1-PP1012	Fabrication of precast pier for Pier 5F	24	24	07-Feb-22	02-Mar-22	0%		Fabrication of precast pier for Pier 5F
S1-PP1013	Fabrication of precast pier for Pier 2K	24	24	03-Mar-22	26-Mar-22	0%		Fabrication of precast pier for Pi
S1-PP1014	Fabrication of precast pier for Pier 5G	24	24	10-Feb-22	05-Mar-22	0%		Fabrication of precast pier for Pier 5G
Remainin	g Level of Effort Critical Remaining Work							Date Revision Checked Approved
Actual Wo	ork • Milestone	Thr	ee M	lonth Ro	lling Prog	gramn	ne (Januar	ry 2022 - April 2022)
Remainin	g Work Summary				<i>o</i> 18	_		·
								•

Data Date :08-Ja Sheet 2of 7	n-22 Contract	No. NE/2017	7/07 C	Cross Bay I	ink, Tseng	g Kwan	O - Main Br	ridge and Associated Works	
)	ActulyName	Original Duration	Remaining Duratio	on Start	Finish	Physical % Complete	26 02	January/2022 February/2022 09 16 23 30 06 13 20 27	March 2022 April 2022 06 13 20 27 03
S1-PP1015	Fabrication of precast pier for Pier 5E	48	9	04-Dec-21 A	16-Jan-22	80%		Fabrication of precast pier for Pier 5E	
S1-PP1016	Fabrication of precast pier for Pier 9E	48	15	10-Dec-21 A	22-Jan-22	80%	:	Fabrication of precast pier for Pier 9E	
	forks-All Works within Portion I of the Site (Entrusted Works of TKOI Viaduct)	324	180	24-Aug-21 A	06-Jul-22				A CONTRACTOR OF STORY
	rk (Works Available for Piles 5D,9D,5E, 9E, 5F, 9F, 5H, 9H, 1L, 2L) of Bridge Segments for Bridge ML	89	57	20-Dec-21 A 20-Dec-21 A	05-Mar-22 30-Dec-21 A		Stage 1 - Frect	tion of Bridge Segments for Bridge ML	onstruction Work (Works Available for Piles 5D,9D,5E, 9E, 5F, 9F, 5F
	n between Pier 1L-N and Pier W5 - Stage 1-1	19		20-Dec-21 A	27-Dec-21 A		▼ Segment Erection be	etween Pier 1L-N and Pier W5 - Stage 1-1	
S1-EB1070	Preparation work and delivery works for segment between Pier 1L-N and Pier W5 (B1-1)	7	0	20-Dec-21 A	26-Dec-21 A	100%	Preparation work and o	delivery works for segment between Pier 1L-N and Pier W5 (B1-1)	
S1-EB5020	Segment erection between Pier 1L-N and Pier W5	1	0	27-Dec-21 A	27-Dec-21 A	100%		tween Pier 1L-N and Pier W5	
_	n between Pier 1L-N and Pier 1K - Stage 1-2	20	0	24-Dec-21 A	28-Dec-21 A	1000/	Segment Erection	between Pier 1L-N and Pier 1K - Stage 1-2 nd delivery works for segment between Pier 1L-N and Pier 1K (B2-1)	
S1-EB1080	Preparation work and delivery works for segment between Pier 1L-N and Pier 1K (B2-1)		0	24-Dec-21 A	27-Dec-21 A				
S1-EB5040	Segment erection between Pier 1L-N and Pier 1K	1	0	28-Dec-21 A	28-Dec-21 A	100%		between Pier IL-N and Pier IK	
Segment Erection S1-EB1090	n between Pier 1L-S and Pier W5 - Stage 1-3 Preparation work and delivery works for segment between Pier 1L-S and Pier W5 (B3-1)	20	0	26-Dec-21 A 26-Dec-21 A	29-Dec-21 A 28-Dec-21 A	100%	*	or between Pier 1L-S and Pier W5 - Stage 1-3 and delivery works for segment between Pier 1L-S and Pier W5 (B3-1)	
S1-EB5060	Segment erection between Pier 1L-S and Pier W5	1	0	29-Dec-21 A	29-Dec-21 A	100%		n between Pier 1L-S and Pier W5	
	n between Pier 1L-S and Pier 1K - Stage 1-4	34	0	27-Dec-21 A	30-Dec-21 A		Ĭ	tion between Pier 1L-S and Pier 1K - Stage 1-4	
S1-EB1100	Preparation work and delivery works for segment between Pier 1L-S and Pier 1K (B4-1)	7	0	27-Dec-21 A	29-Dec-21 A	100%		k and delivery works for segment between Pier 1L-S and Pier 1K (B4-1)	
S1-EB5080	Segment erection between Pier 1L-S and Pier 1K	1	0	30-Dec-21 A	30-Dec-21 A	100%	Segment erecti	tion between Pier 1L-S and Pier 1K	
Stitching Work, T	CSS, Duct and Handover Works	77	57	31-Dec-21 A	05-Mar-22		·····	▼ S	titching Work, TCSS, Duct and Handover Works
S1-SW1000	Stitching works, laying of TCSS duct and handover to TCSS Contractor for Bridge ML	63	46	31-Dec-21 A	05-Mar-22	5%		S	titching works, laying of TCSS duct and handover to TCSS Contracto
S1-SW1020	Construction of site gantry at L1-W5	20	20	11-Feb-22	05-Mar-22	0%			onstruction of site gantry at L1-W5
S1-SW1040	Completion of Key Date 3A	0	0		05-Mar-22	0%		•0	ompletion of Key Date 3A
Construction Wo	rk (Works Available for Piles 5B,9B,5C,9C,5G,9G,2K)	324	180	24-Aug-21 A	06-Jul-22		:		
	e track, Road Surfacing, Street Furniture Installation and Remaining Works	97	97	07-Mar-22	06-Jul-22				
S1-RW3000	Footway and cycle track, Road Surfacing, Street Furniture Installation and Remaining Works for Bridge ML	60	60	07-Mar-22	21-May-22	0%			
S1-RW3020	Footway and cycle track, Road Surfacing, Street Furniture Installation and Remaining Works for Bridge S400	70	70	08-Apr-22	06-Jul-22	0%			_
S1-RW3040	Footway and cycle track, Road Surfacing, Street Furniture Installation and Remaining Works for Bridge CT	70	70	08-Apr-22	06-Jul-22	0%			_
	k for Piers 5B, 9B, 5C,9C, 5G,9G ecast Pier & 2nd Pour for Pile Cap	263	119	24-Aug-21 A	06-May-22				
	ecast Pier & 2nd Pour for Pile Cap - 2L	18	92 18	08-Jan-22 A 08-Jan-22 A	09-Apr-22 25-Jan-22			■ Installation of Precast Pier & 2nd Pour for Pile Cap - 2L	·
S1-PP2040	Preparation work and delivery works for Pier 2L	10	6	08-Jan-22 A	13-Jan-22	60%		Preparation work and delivery works for Pier 2L	
S1-PP3010	Installation of precast pier and 2st pour for pile cap 2L	10	10	14-Jan-22	25-Jan-22	0%		Installation of precast pier and 2st pour for pile cap 2L	
	ecast Pier & 2nd Pour for Pile Cap - 5B	37	37	07-Feb-22	15-Mar-22			—	■ Installation of Precast Pier & 2nd Pour for Pile Ca
S1-PP2060	Preparation work and delivery works for Pier 5B	10	10	07-Feb-22	16-Feb-22	0%		Preparation work and delivery work	
S1-PP3040	Installation of precast pier and 2st pour for pile cap 5B	10	10	04-Mar-22	15-Mar-22	0%			Installation of precast pier and 2st pour for pile cap
Installation of Posts S1-PP2080	Preparation work and delivery works for Pier 9B	36	36 10	17-Feb-22 17-Feb-22	24-Mar-22 26-Feb-22	0%		Preparation wo	▼ Installation of Precast Pier & 2n k and delivery works for Pier 9B
S1-PP3060	Installation of precast pier and 2st pour for pile cap 9B	10	10	14-Mar-22	24-Mar-22	0%			Installation of precast pier and 2
	ecast Pier & 2nd Pour for Pile Cap - 5C	22	22	03-Feb-22	24-Feb-22	0,0		▼ Installation of Preca	st Pier & 2nd Pour for Pile Cap - 5C
S1-PP2140	Preparation work and delivery works for Pier 5C	10	10	03-Feb-22	12-Feb-22	0%		Preparation work and delivery works for Pie	
S1-PP3120	Installation of precast pier and 2st pour for pile cap 5C	7	7	17-Feb-22	24-Feb-22	0%		Installation of preca	st pier and 2st pour for pile cap 5C
Installation of P	ecast Pier & 2nd Pour for Pile Cap - 9C	26	26	27-Feb-22	24-Mar-22			+	■ Installation of Precast Pier & 2n
S1-PP2160	Preparation work and delivery works for Pier 9C	10	10	27-Feb-22	08-Mar-22	0%			Preparation work and delivery works for Pier 9C
S1-PP3140	Installation of precast pier and 2st pour for pile cap 9C	10	10	14-Mar-22	24-Mar-22	0%			Installation of precast pier and 2
	ecast Pier & 2nd Pour for Pile Cap - 9G	24	24	17-Mar-22	09-Apr-22	201			Deponsition yearly and dality
S1-PP2180	Preparation work and delivery works for Pier 9G	10	10	17-Mar-22	26-Mar-22	0%			Preparation work and delive
S1-PP3160	Installation of precast pier and 2st pour for pile cap 9G	10	10	29-Mar-22	09-Apr-22	0%		_	7.18
Installation of Pi	Preparation work and delivery works for Pier 5G	30	30 10	06-Mar-22 06-Mar-22	04-Apr-22 15-Mar-22	0%			▼ Installatic Preparation work and delivery works for Pier 5G
S1-PP3240	Installation of precast pier and 2st pour for pile cap 5G	10	10	24-Mar-22	04-Apr-22	0%			Installatio
	ecast Pier & 2nd Pour for Pile Cap - 5H	21	21	08-Jan-22	28-Jan-22			▼ Installation of Precast Pier & 2nd Pour for Pile Cap - 5H	
S1-PP2020	Preparation work and delivery works for Pier 5H	10	10	08-Jan-22	17-Jan-22	0%		Preparation work and delivery works for Pier 5H	
S1-PP3020	Installation of precast pier and 2st pour for pile cap 5H	10	10	18-Jan-22	28-Jan-22	0%		Installation of precast pier and 2st pour for pile cap 5H	
Installation of P	ecast Pier & 2nd Pour for Pile Cap - 9H	75	75	10-Jan-22	25-Mar-22				■ Installation of Precast Pier &
S1-PP2120	Preparation work and delivery works for Pier 9H	10	10	10-Jan-22	19-Jan-22	0%		Preparation work and delivery works for Pier 9H	
S1-PP3100	Installation of precast pier and 2st pour for pile cap 9H	10	10	15-Mar-22	25-Mar-22	0%			Installation of precast pier and
	ecast Pier & 2nd Pour for Pile Cap - 5D	31	31	30-Jan-22	01-Mar-22	00.1		▼ Installatio Preparation work and delivery works for Pier 5D	n of Precast Pier & 2nd Pour for Pile Cap - 5D
S1-PP2200	Preparation work and delivery works for Pier 5D	9	9	30-Jan-22	07-Feb-22	0%			n of precast pier and 2st pour for pile cap 5D
S1-PP3180	Installation of precast pier and 2st pour for pile cap 5D	9	9	19-Feb-22	01-Mar-22	0%			
Installation of Postallation o	Preparation work and delivery works for Pier 5E	25 10	25 10	17-Jan-22 17-Jan-22	10-Feb-22 26-Jan-22	0%		Installation of Precast Pier & 2nd Pour for Pile C Preparation work and delivery works for Pier 5E	iр - ЭЕ
S1-PP3260	Installation of precast pier and 2st pour for pile cap 5E	10	10	27-Jan-22	10-Feb-22	0%		Installation of precast pier and 2st pour for pile c	ар 5E
	ecast Pier & 2nd Pour for Pile Cap - 9D	22	22	24-Feb-22	17-Mar-22	070			✓ Installation of Precast Pier & 2nd Pour for Pile
ii i i i i i i i i i i i i i i i i i i	Country of the out of the out of the out	22	22	24-100-22	1 / =IVIdI=ZZ		:	: : : : : : : : : : : : : : : : : : : :	and the second of the second o
Remaini	ng Level of Effort Critical Remaining Work								Revision Checked Approve
Actual W		ТЬ	roo N	Ionth Da	lling Pro	aramı	na (Tanuam	v 2022 - April 2022) 08-Jan-22 3MRP (Jan	22 -Apr 22)
Remaini		111	I CC IV	топин КО	ming rrog	graiiii	ne (Januar)	y 2022 - April 2022)	

Data Date :08-Jan- Sheet 3of 7	22	Contract No. NE/2017	7/07 C	ross Bay I	Link, Tseng	Kwan O	- Main Bri	dge and Associated V	Works				
ctivity ID	ActivlyName	Original Duration	Remaining Duration	Start	Finish	Physical % Complete	26 02	January 2022 09 16 23	90 06 Feb	bruary2022 13 20	27 06	March 2022 13 20 2	April 2022 27 03 10
S1-PP2220	Preparation work and delivery works for Pier 9D	10	10	24-Feb-22	05-Mar-22	0%						vork and delivery works for Pier 9D	
S1-PP3200	Installation of precast pier and 2st pour for pile cap 9D	10	10	07-Mar-22	17-Mar-22	0%						Installation of precast pi	ier and 2st pour for pile cap 9
	ast Pier & 2nd Pour for Pile Cap - 9E	24	24	23-Jan-22	15-Feb-22	20/		·	Dramamation yronds and a		cast Pier & 2nd Pour for Pile Ca	p - 9E	
S1-PP2300	Preparation work and delivery works for Pier 9E	10	10	23-Jan-22	01-Feb-22	0%			Preparation work and o			- OE	
S1-PP3280	Installation of precast pier and 2st pour for pile cap 9E	10	10	04-Feb-22	15-Feb-22	0%				installation of pre	cast pier and 2st pour for pile cap		6D
Installation of Pred S1-PP2240	ast Pier & 2nd Pour for Pile Cap - 5F Preparation work and delivery works for Pier 5F	22	22 10	03-Mar-22 03-Mar-22	24-Mar-22 12-Mar-22	0%						Preparation work and delivery work	ion of Precast Pier & 2nd Pour orks for Pier 5F
S1-PP3220	Installation of precast pier and 2st pour for pile cap 5F	10	10	14-Mar-22	24-Mar-22	0%						Installatic	: ion of precast pier and 2st pou
Installation of Pred	ast Pier & 2nd Pour for Pile Cap - 9F	23	23	16-Mar-22	07-Apr-22							¥	■ Installation
S1-PP2100	Preparation work and delivery works for Pier 9F	10	10	16-Mar-22	25-Mar-22	0%						Prepara	ration work and delivery work
S1-PP3080	Installation of precast pier and 2st pour for pile cap 9F	10	10	26-Mar-22	07-Apr-22	0%							Installatio
	of Bridge Segments	95	95	08-Jan-22	12-Apr-22								
	Segments for Bridge S400 and Bridge CT between Pier 5H and Pier W5 - Stage 2-1	95 22	95 22	08-Jan-22 08-Jan-22	12-Apr-22 29-Jan-22		-		Segment erection between Pi				·
S1-EB2002	Preparation work and delivery works for segment between Pier 5H and W5 (B2-2)	14	14	08-Jan-22	21-Jan-22	0%		-	rk and delivery works for segr		nd W5 (B2-2)		
	Segment erection between Pier 5H and Pier W5	1	1	29-Jan-22	29-Jan-22	0%		0	Segment erection between Pi	ier 5H and Pier W5			
	between Pier 9D and Pier 9E - Stage 2-11 Preparation work and delivery works for segment between Pier 9D and Pier 9E (B3-4)	44 14	44 14	22-Feb-22 22-Feb-22	06-Apr-22 07-Mar-22	0%					Preparati	on work and delivery works for seg	Segment er egment between Pier 9D and I
	Segment erection between Pier 9D and Pier 9E	1	1	06-Apr-22	06-Apr-22	0%							■ Segment er
	between Pier 5E and Pier 5F - Stage 2-12	34	34	05-Mar-22	07-Apr-22						·		▼ Segment
S1-EB2066	Preparation work and delivery works for segment between Pier 5E and Pier 5F (B4-4)	14	14	05-Mar-22	18-Mar-22	0%						Preparation work and	d delivery works for segment
S1-EB2067	Segment erection between Pier 5E and Pier 5F	1	1	07-Apr-22	07-Apr-22	0%							■ Segment
	between Pier 9E and Pier 9F - Stage 2-13 Preparation work and delivery works for segment between Pier 9E and Pier 9F (B1-5)	30 14	30 14	11-Mar-22 11-Mar-22	09-Apr-22 24-Mar-22	0%						Preparatio	
	Segment erection between Pier 9E and Pier 9F	14	14			0%						Tropulation	■ Segn
S1-EB2069	between Pier 5F and Pier 5G - Stage 2-10	28	28	09-Apr-22 09-Mar-22	09-Apr-22	076							▼ Segment erec
	Preparation work and delivery works for segment between Pier 5F and Pier 5G (B2-5)	14	14	09-Mar-22	05-Apr-22 22-Mar-22	0%					_	Preparation w	work and delivery works for s
S1-EB2075	Segment erection between Pier 5Fand Pier 5G	1	1	05-Apr-22	05-Apr-22	0%							■ Segment erec
	between Pier 9F and Pier 9G - Stage 2-15	23	23	20-Mar-22	11-Apr-22	224						-	Powerfine and S
	Preparation work and delivery works for segment between Pier 5G and Pier 5H (B3-5)	14	14	20-Mar-22	02-Apr-22	0%							Preparation work as
S1-EB2081	Segment erection between Pier 9F and Pier 9G	1	1	11-Apr-22	11-Apr-22	0%							■ S
	between Pier 5G and Pier 5H - Stage 2-14 Preparation work and delivery works for segment between Pier 5G and Pier 5H (B4-5)	16 14	16 14	26-Mar-22 26-Mar-22	10-Apr-22 08-Apr-22	0%							Seg Prepara
S1-EB2091	Segment erection between Pier 5G and Pier 5H	1	1	10-Apr-22	10-Apr-22	0%							■ Seg
Segment erection	between Pier 9G and Pier 9H- Stage 2-16	13	13	31-Mar-22	12-Apr-22								,
S1-EB2100	Preparation work and delivery works for segment between Pier 9G and Pier 9H (B1-6)	6	6	31-Mar-22	05-Apr-22	0%							Preparation w
S1-EB2101	Segment erection between Pier 9G and Pier 9H	1	1	12-Apr-22	12-Apr-22	0%							•
Segment erection S1-EB2005	between Pier 9H and Pier W5 - Stage 2-2 Preparation work and delivery works for segment between Pier 9H and W5 (B3-2)	78 14	78 14	08-Jan-22 08-Jan-22	26-Mar-22 21-Jan-22	0%		Preparation wor	: ork and delivery works for segr	ment between Pier 9H a	nd W5 (B3-2)	▼ Segm	ment erection between Pier 9I
S1-EB2008	Segment erection between Pier 9H and Pier W5	1	1	26-Mar-22	26-Mar-22	0%		1	, ,			■ Segn	ment erection between Pier 9F
	between Abutment 5A and Pier 5B - Stage 2-5	51	51	08-Feb-22	30-Mar-22				·····		<u>i</u>		
S1-EB2010	Preparation work and delivery works for segment between Abutment 5A and Pier 5B (B4-3)	14	14	08-Feb-22	21-Feb-22	0%				Prepa	aration work and delivery works	for segment between Abutment 5A	and Pier 5B (B4-3)
S1-EB2015	Segment erection between Abutment 5A and Pier 5B	1	1	30-Mar-22	30-Mar-22	0%							Segment erection between
	between Abutment 9A and Pier 9B - Stage 2-9	45	45	18-Feb-22	03-Apr-22	00/				¥	Propagation work	and delivery works for segment be	Segment erection
S1-EB2020	Preparation work and delivery works for segment between Abutment 9A and Pier 9B (B1-4) Segment erection between Abutment 9A and Pier 9B	14	14	18-Feb-22	03-Mar-22	0%					- Treparation work	and derivery works for segment oc	Segment erection
S1-EB2025	Segment erection between Adulment 9A and Pier 9B between Pier 5B and Pier 5C - Stage 2-7	1	1	03-Apr-22	03-Apr-22	0%							Segment erection bet
S1-EB2030	Preparation work and delivery works for segment between Pier 5B and Pier 5C (B2-3)	65 14	65 14	27-Jan-22 27-Jan-22	01-Apr-22 09-Feb-22	0%			Prepar	ration work and deliver	works for segment between Pie	r 5B and Pier 5C (B2-3)	· Segment election bet
S1-EB2035	Segment erection between Pier 5B and Pier 5C	1	1	01-Apr-22	01-Apr-22	0%							 Segment erection bet
Segment erection	between Pier 9B and Pier 9C - Stage 2-4	49	49	09-Feb-22	29-Mar-22				-				▼ Segment erection between I
S1-EB2040	Preparation work and delivery works for segment between Pier 9B and pier 9C (B3-3)	14	14	09-Feb-22	22-Feb-22	0%				Pre	paration work and delivery work	ts for segment between Pier 9B and	
S1-EB2045	Segment erection between Pier 9B and Pier 9C	1	1	29-Mar-22	29-Mar-22	0%							Segment erection between I
Segment erection S1-EB2050	between Pier 5C and Pier 5D - Stage 2-3 Preparation work and delivery works for segment between Pier 5C and 5D (B4-2)	62 14	62 14	25-Jan-22 25-Jan-22	27-Mar-22 07-Feb-22	0%			Preparation	n work and delivery wo	rks for segment between Pier 50		egment erection between Pier
S1-EB2055	Segment erection between Pier5C and Pier 5D	1	1	27-Mar-22	27-Mar-22	0%						■ Seş	egment erection between Piers
	between Pier 9C and Pier 9D - Stage 2-6	58	58	02-Feb-22	31-Mar-22				·				Segment erection between
S1-EB2060	Preparation work and delivery works for segment between Pier 9C and Pier 9D (B1-3)	14	14	02-Feb-22	15-Feb-22	0%				Preparation work	and delivery works for segment	between Pier 9C and Pier 9D (B1-3	-3)
S1-EB2061	Segment erection between Pier 9C and Pier 9D	1	1	31-Mar-22	31-Mar-22	0%							■ Segment erection between
	between Pier 5D and Pier 5E - Stage 2-8 Preparation work and delivery works for segment between Pier 5D and 5E (B2-4)	38 14	38 14	24-Feb-22 24-Feb-22	02-Apr-22 09-Mar-22	0%				₹-	Pron	aration work and delivery works for	Segment erection b
S1-EB2002 S1-EB5260	Preparation work and delivery works for segment between Pier 3D and 3E (B2-4) Segment erection between Pier 5D and Pier 5E	14	14	02-Apr-22	09-Mar-22 02-Apr-22	0/0					гер		Segment erection b
	Segment erection between Pier 3D and Pier 3E	76	23	02-Apr-22 08-Dec-21 A	02-Apr-22 03-Feb-22	070			Piling Works (For	Pier 5B, 9B, 5C, 9C, 5	G. 9G)		- Segment electron o
Bored Pile Machir	e 1	66	1	08-Dec-21 A 08-Dec-21 A	03-Feb-22 08-Jan-22		:	▼ Bored Pile Machine 1	1 mile moras (1011		-,,		
Piling Works for Pi	er 5B (Bridge S400)	7	1	20-Dec-21 A 20-Dec-21 A	08-Jan-22 08-Jan-22			Piling Works for Pier 5B (Bridge S400) Testing					
										Dete	D. A.		
Remaining	Level of Effort Critical Remaining Work								100	Date 3-Jan-22	Revision 3MRP (Jan 22 - Apr		d Approved
Actual Wo		Th	ree M	Ionth Ro	lling Pro	gramme	(January	y 2022 - April 2022	2)	Juli LL	Jointa (Jan 22 - Apr	/	
Remaining	g Work ▼ Summary												

Data Date :08-Jan Sheet 4of 7	-22 Contra	act No. NE/2017	/07 C	ross Bay L	ink, Tseng	Kwan O -	Main Brid	dge and Associated Works
activity ID	ActivityName	Original Duration	Remaining Duration	Start	Finish	Physical % Complete	26 02	January/2022 February/2022 March/2022 April 2022 OS 10 OS 16 23 30 OS 13 20 27 OS 10
S1-PW330	O Sonic Test, interface core and full core for bored pile for 5B1&5B2	7	1	20-Dec-21 A	08-Jan-22	75%		Sonic Test, interface core and full core for bored pile for 5B1&5B2
Piling Works for P	Pier 5C (Bridge S400)	7	0	08-Dec-21 A 08-Dec-21 A	29-Dec-21 A 29-Dec-21 A		 ▼ Piling Works for Pi ▼ Testing 	ier 5C (Bridge S400)
S1-PW314	O Sonic Test, interface core and full core for bored pile	7	0	08-Dec-21 A	29-Dec-21 A	100%	Sonic Test, interfac	ce core and full core for bored pile
Bored Pile Machin	ne 2 Pier 9B (Bridge CT)	18	8	20-Dec-21 A 11-Jan-22	18-Jan-22 18-Jan-22			▼ Bored Pile Machine 2 ▼ Piling Works for Pier 9B (Bridge CT)
Testing	80 Sonic Test, interface core and full core for bored pile 9B1&9B2	7 7	7	11-Jan-22 11-Jan-22	18-Jan-22 18-Jan-22	0%		Testing Sonic Test, interface core and full core for bored pile 9B1&9B2
	Pler 9C (Bridge CT)	7	1	20-Dec-21 A	10-Jan-22	078		Piling Works for Pier 9C (Bridge CT)
Testing	20 Sonic Test, interface core and full core for bored pile for 9C1&9C2	7	1	20-Dec-21 A 20-Dec-21 A 20-Dec-21 A	10-Jan-22 10-Jan-22	75%		Testing Sonic Test, interface core and full core for bored pile for 9C1&9C2
Bored Pile Machin	<u> </u>	7	7	19-Jan-22	26-Jan-22	7376		▼ Bored Pile Machine 3
	ier 5G (Bridge S400)	7	7	19-Jan-22	26-Jan-22			Piling Works for Pier 5G (Bridge S400)
S1-PW346	Sonic Test, interface core and full core for bored pile for 5G1&5G2	7	7	19-Jan-22 19-Jan-22	26-Jan-22 26-Jan-22	0%		Testing Sonic Test, interface core and full core for bored pile for 5G1&5G2
Bored Pile Machi		7	7	27-Jan-22	03-Feb-22			▼ Bored Pile Machine 4
Testing	Pier 9G (Bridge CT)	7 7	7	27-Jan-22 27-Jan-22	03-Feb-22 03-Feb-22			✓ Piling Works for Pier 9G (Bridge CT) ✓ Testing
	90 Sonic Test, interface core and full core for bored pile for 9G1&9G2	7	7	27-Jan-22	03-Feb-22	0%		Sonic Test, interface core and full core for bored pile for 9G1&9G2
Stitching Work, To S1-EB2120	CSS, Duct and Handover Works Stitching works, laying of TCSS duct and handover to TCSS Contractor	40	40	16-Mar-22 16-Mar-22	06-May-22 06-May-22	0%		
	cast Pile Cap & 1st Pour for Pile Cap	183	65	24-Aug-21 A	28-Mar-22			■ Installation of Precast Pile Cap
S1-PC1040	Installation of pilecap and 1st pour for Pier 9H (Bridge CT-2)	26	26	12-Feb-22	14-Mar-22	0%		Installation of pilecap and 1st pour for Pier 9H (Bridge CT-
S1-PC1060	Installation of pilecap and 1st pour for Pier 5D (Bridge S400-1)	26	26	17-Jan-22	18-Feb-22	0%		Installation of pilecap and 1st pour for Pier 5D (Bridge S400-1)
S1-PC1080	Installation of pilecap and 1st pour for Pier 5E (Bridge S400-1) (NCE No.168, 169, 170, 171, 172)	26	12	19-Sep-21 A	21-Jan-22	65%		Installation of pilecap and 1st pour for Pier 5E (Bridge S400-1) (NCE No.168, 169, 170, 171, 172)
S1-PC1120	Installation of pilecap and 1st pour for Pier 9D (Bridge CT-1)	26	26	26-Jan-22	28-Feb-22	0%		Installation of pilecap and 1st pour for Pier 9D (Bridge CT-1)
S1-PC1140	Installation of pilecap and 1st pour for Pier 9E (Bridge CT-1)	26	15	20-Sep-21 A	25-Jan-22	50%		Installation of pilecap and 1st pour for Pier 9E (Bridge CT-1)
S1-PC1160	Installation of pilecap and 1st pour for Pier 5F (Bridge S400-2)	26	9	24-Aug-21 A	18-Jan-22	70%		Installation of pilecap and 1st pour for Pier 5F (Bridge S400-2)
S1-PC1180	Installation of pilecap and 1st pour for Pier 9F (Bridge CT-2)	26	9	24-Aug-21 A	18-Jan-22	70%		Installation of pilecap and 1st pour for Pier 9F (Bridge CT-2)
S1-PC2002	Installation of pilecap and 1st pour for Pier 5B (Bridge S400-1)	26	26	29-Jan-22	03-Mar-22	0%		Installation of pilecap and 1st pour for Pier 5B (Bridge S400-1)
S1-PC2005	Installation of pilecap and 1st pour for Pier 9B (Bridge CT-1)	26	26	11-Feb-22	12-Mar-22	0%		Installation of pilecap and 1st pour for Pier 9B (Bridge CT-1)
S1-PC2020	Installation of pilecap and 1st pour for Pier 5C (Bridge 400-1)	26	26	14-Jan-22	16-Feb-22	0%		Installation of pilecap and 1st pour for Pier 5C (Bridge 400-1)
S1-PC2040	Installation of pilecap and 1st pour for Pier 9C (Bridge CT-1)	26	26	11-Feb-22	12-Mar-22	0%		Installation of pilecap and 1st pour for Pier 9C (Bridge CT-1)
S1-PC2120	Installation of pilecap and 1st pour for Pier 5G (Bridge S400-2)	26	26	22-Feb-22	23-Mar-22	0%		Installation of pilecap and 1st pour for Pi
S1-PC2140	Installation of pilecap and 1st pour for Pier 9G (Bridge CT-2)	26	26	26-Feb-22	28-Mar-22	0%		Installation of pilecap and 1st p
Construction Work		108	108	19-Jan-22	06-May-22			
S1-PP2320	cast Pier & 2nd Pour for Pile Cap (Pier 2K) Preparation work and delivery works for Pier 2K	26 10	26 10	27-Mar-22 27-Mar-22	21-Apr-22 05-Apr-22	0%		Preparation wo
S1-PP5600	Installation of precast pier and 2st pour for pile cap 2K	10	10	07-Apr-22	21-Apr-22	0%		
Piling Works for P	Pier 2K (Bridge S200-3)	37	37	19-Jan-22	05-Mar-22			▼ Piling Works for Pier 2K (Bridge S200-3)
S1-PW5000	Piling platform installation	2	2	19-Jan-22	20-Jan-22	0%		Piling platform installation
Pile 2K1 S1-PW5020	Drive Casing & Grab to excavate the soil	14 5	14 5	21-Jan-22 21-Jan-22	09-Feb-22 26-Jan-22	0%		▶ Pile 2K1 Drive Casing & Grab to excavate the soil
S1-PW5040	Install RCD and excavate the rock under rockhead level to founding level	6	6	27-Jan-22	05-Feb-22	0%		Install RCD and excavate the rock under rockhead level to founding level
S1-PW5060	Install steel cage and concreting	3	3	07-Feb-22	09-Feb-22	0%		Install steel cage and concreting
Pile 2K2	nistan seer eage and conference	14	14	10-Feb-22	25-Feb-22	0,0		Pile 2K2
S1-PW5080	Drive Casing & Grab to excavate the soil	5	5	10-Feb-22	15-Feb-22	0%		Drive Casing & Grab to excavate the soil
S1-PW5100	Install RCD and excavate the rock under rockhead level to founding level	6	6	16-Feb-22	22-Feb-22	0%		Install RCD and excavate the rock under rockhead level to founding level
S1-PW5120	Install steel cage and concreting	3	3	23-Feb-22	25-Feb-22	0%		Install steel cage and concreting
Testing		7	7	26-Feb-22	05-Mar-22	00/		Testing Sonic Test, interface core and full core for bored pile
S1-PW5140	Sonic Test, interface core and full core for bored pile	7	7	26-Feb-22	05-Mar-22	0%		Some rest, member core and full core for order pile
S1-EB3030	CSS, Duct and Handover Works Stitching works, laying of TCSS duct and handover to TCSS Contractor	18 18	18 18	12-Apr-22 12-Apr-22	06-May-22 06-May-22	0%		
Installation of Pre	cast Pile Cap & 1st Pour for Pile Cap	26	26	07-Mar-22	06-Apr-22			▼ Installation of
S1-PC5000	Installation of pilecap and 1st pour for Pier 2K (Bridge S200-3)	26	26	07-Mar-22	06-Apr-22	0%		Installation of
	of Bridge Segments e Segments for Bridge S200	85 85	85 85	26-Jan-22 26-Jan-22	20-Apr-22 20-Apr-22			
Segment erection	n between Pier 2L and Pier W5- Stage 3-1	62	62	26-Jan-22	28-Mar-22			Segment erection between Pier
	Preparation work and delivery works for segment between Pier 2L and Pier W5 (B1-2)	14	14	26-Jan-22	08-Feb-22	0%		Preparation work and delivery works for segment between Pier 2L and Pier W5 (B1-2)
S1-EB5240		1	1	28-Mar-22	28-Mar-22	0%		Segment erection between Pier
Segment erection S1-EB3010	n between Pier 2K and Pier 2L - Stage 3-3 Preparation work and delivery works for segment 2K - 2L (B2-6)	14 14	14 14	04-Apr-22 04-Apr-22	17-Apr-22 17-Apr-22	0%		
	n between Pier 2J and Pier 2K - Stage 3-2	14	14	07-Apr-22	20-Apr-22			
	Preparation work and delivery works for between Pier 2J and Pier 2K (B3-6)	14	14	07-Apr-22	20-Apr-22	0%		
	-All Works within Portion II,III,IV and VI	429	127	30-Aug-21 A	16-Jun-22			
CBL Main Bridge a Concrete Bridge	and Marine Viaduct	429 398	103	30-Aug-21 A 31-Aug-21 A	16-Jun-22 18-May-22			
	Cifed Demaining West			, , , , , , , , , , , , , , , , , , , ,			:	Date Revision Checked Approved
	g Level of Effort Critical Remaining Work				ı. r	,	(T	08- lan-22 3MRP (lan 22 - Apr 22)
Actual Wo		Thi	ree M	ionth Kol	ung Prog	gramme (January	7 2022 - April 2022)
		1						

Data Date:08-Jan-22 Contract No. NE/2017/07 Cross Bay Link, Tseng Kwan O - Main Bridge and Associated Works Sheet 5of 7 Top Tension and Transverse Tension Top and transverse tension at NW4 S2-CB3120 Top and transverse tension at NW4 14-Dec-21 A 05-Jan-22 A 100% Top and transverse tension at SW4 (NCE:No.169, 170, 171, 172) Top and transverse tension at SW4 (NCE No.169, 170, 171, 172) 02-Oct-21 A 10-Jan-22 Bottom Tension and External Tension Bottom tension and external tension for NW4-3 Bottom tension and external tension for NW4-3 S2-CB3245 18 18 11-Jan-22 31-Jan-22 Bottom tension and external tension for SW4-3 S2-CB3250 Bottom tension and external tension for SW4-3 30-Dec-21 A 20-Jan-22 external tension for SE3-4 S2-CB3267 Bottom tension and external tension for SE3-4 10-Dec-21 A 30-Dec-21 A 100% S2-CB3340 Bottom tension and external tension for NE2-3 18 18 28-Jan-22 21-Feb-22 Bottom tension and external tension for NE2-Bottom tension and external tension for SE2-3 S2-CB3360 Bottom tension and external tension for SE2-3 18 18 28-Jan-22 21-Feb-22 Bottom tension and external tension for NW3-2 S2-CB3370 Bottom tension and external tension for NW3-2 18 18 26-Jan-22 18-Feb-22 18 18-Feb-22 S2-CB3380 Bottom tension and external tension for SW3-2 26-Jan-22 ▼ Construction of Long Stitching Construction of long stitching for W5-W3 S2-CB3420 Construction of long stitching for W5-W3 27 27 21-Jan-22 24-Feb-22 Construction of long stitching for W3-W2 S2-CB3430 Construction of long stitching for W3-W2 27 27 14-Feb-22 16-Mar-22 Construction of long stitching for E3-E4 S2-CB3520 Construction of long stitching for E3-E4 24-Nov-21 A 29-Dec-21 A 100% 27 Construction of long stitching for E2-E3 S2-CB3540 Construction of long stitching for E2-E3 27 09-Feb-22 11-Mar-22 S2-CB2488 Procurement and delivery of bituminous materials 240 103 31-Aug-21 A 18-May-22 S2-CB4900 Construction of planter type 1 and type 2 30 30 14-Feb-22 19-Mar-22 Construction of planter type 1 and type 2 Installation of Ducting and In-situ Concreting 30 21-Mar-22 S2-CB4920 28-Apr-22 20 25-Feb-22 Construction of concrete kerb for installation of S2-CB4960 Construction of concrete kerb for installation of L3 parapet 15 S2-CB4980 15 21-Mar-22 07-Apr-22 Installation of the L3 railing S2-CB5000 Installation of the isolation panel 15 07-Apr-22 27-Apr-22 S2-CB5100 Waterproofing works for cycle track and carriageway 30 30 19-Mar-22 27-Apr-22 Road Works and Surface Furniture at E2 - EA Construction of planter type 1 and type 2 S2-CB5160 Construction of planter type 1 and type 2 27-Oct-21 A 18-Mar-22 35% 35 35 Installation of Ducting and In-situ Concreting 10-Mar-22 S2-CB5180 23-Apr-22 Construction of concrete kerb for installation of L3 parapet S2-CB5210 Construction of concrete kerb for installation of L3 parapet 25 25 09-Feb-22 09-Mar-22 S2-CB5240 Installation of the L3 railing 04-Apr-22 01-Mar-22 S2-CB5260 Installation of the isolation panel 30 07-Mar-22 11-Apr-22 Installation of isolation PMMA panel S2-CB5280 20 20 12-Apr-22 10-May-22 S2-CB5300 Installation of the balustrade 24 24 17-Mar-22 14-Apr-22 35 35 S2-CB5360 Waterproofing works for cycle track and carriageway 19-Mar-22 04-May-22 Fabrication and delivery of steel post and tr S2-CB5480 Fabrication and delivery of steel post and transom for L3 parapet 60 60 08-Jan-22* 22-Mar-22 Fabrication and delivery of steel works for isolation pa S2-CB5500 Fabrication and delivery of steel works for isolation panel 13-Nov-21 A 16-Mar-22 10-Jan-22* S2-CB5520 Fabrication of PMMA panel 03-May-22 Construction of Sign Gantries ▼ Fabrication Works S2-FW1000 Fabrication of sign gantry post 25 19-Nov-21 A 24-Jan-22 Fabrication of sign gantry post 20 20 14-Feb-22 08-Mar-22 Fabrication of sign gantry transom S2-FW1020 Fabrication of sign gantry transom ■ Installation Works Installation of sign gantry post at E7-EA, E3-E4 & W3-W2 S2-CB4530 Installation of sign gantry post at E7-EA, E3-E4 & W3-W2 28-Feb-22 05-Mar-22 Survey of ganrty on site S2-CB4570 2 07-Mar-22 08-Mar-22 Survey of ganrty on site Installation of sign gantry transom S2-CB4610 07-Mar-22 15-Mar-22 Sand blasting works and waterproofing for division area (CE No.194 & No.207) (NCE No.176) Sand blasting works and waterproofing for division area (CE No.194 & No.207) (NCE No.176) S2-RW1000 65 28 27-Oct-21 A 12-Feb-22 25 13-Jan-22 14-Feb-22 Installation of pre-cast planter type 1 and type 2 Installation of pre-cast planter type 1 and type 2 50 22-Jan-22 24-Mar-22 allation of ducting and in-situ cor S2-RW1020 Installation of ducting and in-situ concreting S2-RW1062 Installation of lighting post, lighting cabinet and traffic sign post 28 28 25-Mar-22 30-Apr-22 S2-RW1066 Installation of the balustrade 45 45 25-Mar-22 23-May-22 S2-RW1068 Waterproofing and soiling for planter type 1 and type 2 15 25-Mar-22 12-Apr-22 Waterproofing for footpath S2-RW1069 Waterproofing for footpath 15 15 12-Jan-22 28-Jan-22 S2-RW1071 Road surfacing for footpath 15 29-Jan-22 18-Feb-22 Road surfacing for footpath 13-Apr-22 S2-RW1072 Paving block laying for footpath 50 50 16-Jun-22 Date Revision Checked Approved Remaining Level of Effort Critical Remaining Work 08-Jan-22 3MRP (Jan 22 - Apr 22) ◆ Milestone Three Month Rolling Programme (January 2022 - April 2022) Actual Work Remaining Work Summary

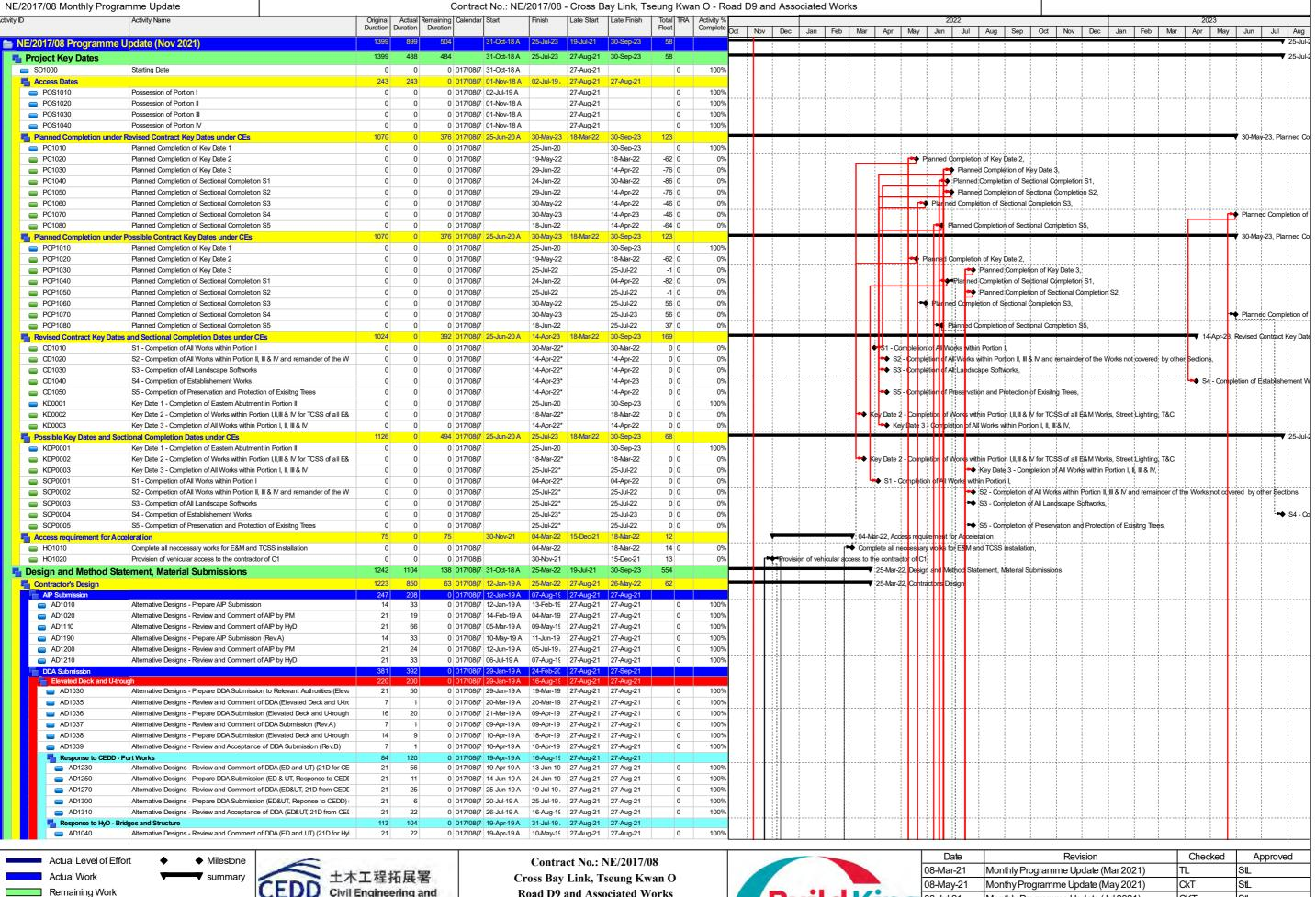
Contract No. NE/2017/07 Cross Bay Link, Tseng Kwan O - Main Bridge and Associated Works Sheet 6of 7 S2-RW1073 Sandblasting and waterproofing for cycle track 29-Jan-22 24-Feb-22 S2-RW1074 Sandblasting and waterproofing for carriageway 25-Feb-22 31-Mar-22 S2-RW1075 Road pavement for cycle track at Steel Bridge 12 12 01-Apr-22 19-Apr-22 S2-RW1076 27 27 04-Apr-22 11-May-22 Road pavement for carriageway at Steel Bridge Installation of steel plate for L3 parapet S2-RW1130 Installation of steel plate for L3 parapet 50 02-Nov-21 A 11-Jan-22 07-Mar-22 Installation of isolation steel pos Installation of isolation steel post 11-Jan-22 S2-RW1160 Installation of L3 railing 60 60 07-Feb-22 21-Apr-22 Fabrication and delivery of steel post and to Fabrication and delivery of steel post and transom for L3 parapet 22-Mar-22 Fabrication and delivery of steel works for isolation panel S2-CB5560 Fabrication and delivery of steel works for isolation panel 60 12-Nov-21 A 26-Feb-22 S2-CB5580 Fabrication of PMMA panel 10-Jan-22* 03-May-22 ▼ Preparation Works reparation Works 08-Feb-22 ▼ Activation of the Pendulum Bearing 08-Feb-22 Activation of permanent bearing and removal of temporary jacks from the Pier W1 (after completion of transition se S2-SB1520 Activation of permanent bearing and removal of temporary jacks from the Pier W1 (after completion of transition section) Painting of the Ring Wel Painting of the west side span ring weld (outside) Painting of the west side span ring weld (outside) S2-SB2030 28-Dec-21 A 100% 20 01-Dec-21 A Painting of the west side span ring weld (inside) S2-SB2040 Painting of the west side span ring weld (inside) 21-Jan-22 28-Jan-22 Painting of the east side span ring weld (inside) S2-SB2060 Painting of the east side span ring weld (inside) 06-Dec-21 A 28-Jan-22 \$2-\$B2080 Top coating of the steel deck 08-Jan-22 12-May-22 Removal of the Temporary Supports at Wil & E1 07-Feb-22 Removal of the temporary supports at W1 S2-SB2220 Removal of the temporary supports at W1 04-Jan-22 A ■ Removal of the temporary supports at W2 27-Jan-22 27-Jan-22 S2-SB2240 Removal of the temporary supports at W2 Removal of the temporary supports at E1 S2-SB2260 03-Jan-22 A Removal of the temporary supports at E1 ■ Removal of the temporary supports at E2 Removal of the temporary supports at E2 29-Jan-22 29-Jan-22 0% S2-SB2280 ▼ Construction of Steel-Concrete Transition Zone Construction of the west side transition Welding of the box out on steel deck (top) Welding of the box out on steel deck (top) 20-Dec-21 A 17-Jan-22 Stressing of the PT bar and tendons Stressing of the PT bar and tendons 04-Jan-22 A 25-Jan-22 S2-CT1080 Removal of the temporary jacks from the Pier W2 S2-CT1100 Removal of the temporary jacks from the Pier W2 26-Jan-22 26-Jan-22 Concreting of the transition section S2-CT1160 Concreting of the transition section 02-Nov-21 A 30-Dec-21 A Welding of the box out on steel deck (top) S2-CT1180 Welding of the box out on steel deck (top) 10 10 08-Jan-22 19-Jan-22 Stressing of the PT bar and tendons S2-CT1200 Stressing of the PT bar and tendons 20-Jan-22 27-Jan-22 Removal of the temporary jacks from the Pier E2 S2-CT1220 Removal of the temporary jacks from the Pier E2 28-Jan-22 28-Jan-22 UBG and AIC 25-Mar-22 S2-EM1320 Installation of the Arch Inspection Cradle 29-Apr-22 Testing of the UBG and SAT Testing of the UBG S2-EM1280 Testing of the UBG 27-Jan-22 05-Mar-22 S2-EM1300 SAT 07-Mar-22 09-Mar-22 S2-EM1360 SHMS installation 60 25 30-Aug-21 A 03-Mar-22 Dehumidification system installaion in the stay cables S2-EM1380 Dehumidification system installaion in the stay cables 10 31-Jan-22 14-Feb-22 S2-EM1400 Commission and testing of the dehumidification system 15-Feb-22 07-Jun-22 Section 3 of the Works-Comprises All of the Landscape Works S3-LW2000 Landscape works for CBL bridge 100 05-Mar-22 08-Jul-22 Section 5 of the Works-All Works within Portion V (CBL E&M Plantroom) 30-Jul-20 A 23-May-22 30-Jul-20 A Remaining Work Water works, pluming and drainage works S5-PR2200 Water works, pluming and drainage works 60 30-Jul-20 A 18-Jan-22 Installation of SCADA and con-S5-PR2285 63 63 Installation of SCADA and connect to dehumification system 08-Jan-22 25-Mar-22 S5-PR2290 Cable Installation Work After Access Permitted (Portion VI) 63 63 04-Mar-22 23-May-22 Major Services System UPS Installation (Including E&M Work) Generator Room Generator Installation (Including E&M Work) Generator Installation (Including E&M Work) 02-Oct-20 A 31-Jan-22 S5-PR2540 Generator SAT 04-Feb-22 07-Feb-22 Testing and Commisioning S5-PR2545 Testing and Commisioning 30 08-Feb-22 14-Mar-22 Revision Checked Approved Remaining Level of Effort Critical Remaining Work 08-Jan-22 3MRP (Jan 22 - Apr 22) Milestone Three Month Rolling Programme (January 2022 - April 2022) Actual Work Remaining Work Summary

Data Date:08-Jan-22

Contract No. NE/2017/07 Cross Bay Link, Tseng Kwan O - Main Bridge and Associated Works Data Date :08-Jan-22 Sheet 7of 7 S5-PR2560 Accomplish of Generator Installation 14-Mar-22 ■ MVAC System Installation of MVAC System MVAC Installation Work S5-PR2840 MVAC Installation Work 14-Feb-22 S5-PR2900 MVAC Testing and Commisioning 18 18 15-Feb-22 07-Mar-22 MVAC Testing and Commisioning ◆ Accomplish of MVAC Installation S5-PR2920 Accomplish of MVAC Installation 0 07-Mar-22



Contract 2



Civil Engineering and **Development Department**

Critical Remaining Work

Road D9 and Associated Works Page 1 of 26



	Date	Revision	Checked	Approved
	08-Mar-21	Monthly Programme Update (Mar 2021)	TL	StL
	08-May-21	Monthy Programme Update (May 2021)	CkT	StL
	08-Jul-21	Monthly Programme Update (Jul 2021)	CKT	StL
ś	16-Sep-21	Acceleration Programme	CKT	Stl

y ID	ramme Update Activity Name	Origina	al Actual Remainin			e Start Late Fi	ish Total TRA				Associated Works		2022										2023		
		Duratio	n Duration Duratio				Float	Complete	Oct N	Nov	Dec Jan Feb Mar Apr M	May Ju		ıl Aug	Sep	Oct	Nov	Dec	c Jar	n Feb	b Ma	r Ap	r Ma	y Ju	n Jul
NCE130	NCE130 - Extra Length of PBSH at Portion I		0 0	0 017/08(7 11-Sep-20 A	30-5	Sep-23	0	100%							1		1								
NCE131	NCE131 - Extra Length of PBSH at Portion III		0 0	0 017/08(7 11-Sep-20 A	30-5	Sep-23	0	100%		TI					-	-	-	-							
NCE132	NCE132 - Additional Works for Left-in Steel Casing for PBSH at Cycle Track I		0 0	0 017/08(7 11-Sep-20 A	30-5	Sep-23	0	100%	020, 11-	ep i żbi	<u> </u>					i									:
NCE133	NCE133 - Additional Works for Left-in Steel Casing for PBSH at Lift and Stair		0 0	0 017/08(7 11-Sep-20 A	30-5	Sep-23	0	100%	20, 1 -5€	ep • 20;4						:									
■ NCE134	NCE134 - Additional Works for Left-in Steel Casing for PBSH at Wan O Roac		0 0	0 017/08(7 11-Sep-20 A	30-5	Sep-23	0	100%	\							:		i	i	į					į
■ NCE135	NCE135 - Additional Point Load Test for Proof Drill Hole no. PC9,10-PD1		0 0	0 017/08(7 16-Sep-20 A	30-9	Sep-23	0	100%							i										
NCE136	NCE136 - Inclement Weather for the Period of 9 July 2020 to 8 August 2020		0 0	0 017/08(7 16-Sep-20 A	30-5	Sep-23	0	100%										-	1						
NCE137	NCE137 - Special Arrangement for Concrete Testing Services from the Public		0 0	0 017/08(7 08-Oct-20 A	30-9	Sep-23	0	100%	DA	:						:	i	i	i	į					
NCE138	NCE138 - Inclement Weather for the Period of 9 August 2020 to 8 Septemb		0 0	0 017/08(7 16-Oct-20 A	30-5	Sep-23	0	100%																	
NCE139	NCE139 - Works affected by the Tropical Cyclone Warning Signal No. No. 8 '		0 0	0 017/08(7 16-Oct-20 A	30-5	Sep-23	0	100%	16-Oc-20	A															
NCE140	NCE140 - Uncharted Steel Materials Found at Pre-Bored Socketed H-Pile Nc		0 0	0 017/08(7 28-Oct-20 A	30-9	Sep-23	0	100%	ad, 28-Oc	*-2 4 0 A															
NCE141	NCE141 - Uncharted Steel Materials Found at Pre-Bored Socketed H-Pile Nc		0 0	0 017/08(7 28-Oct-20 A	30-9	Sep-23	0		ad, 28-Oc	*-2 4 0 A						:									
■ NCE142	NCE142 - Extra Length of Pre-Bored Socketed H-Piles at Lift and Staircase i			0 017/08(7 28-Oct-20 A	30-9	Sep-23	0	100%		:								1							-
■ NCE143	NCE143 - Additional Works for Left-in Steel Casing for 610mm PBSH at Lift :		0 0	0 017/08(7 28-Oct-20 A	30-9	Sep-23	0		0, 28 Oct	t-2 0 A															
NCE144	NCE144 - Additional Works for Left-in Steel Casing for 610mm PBSH at War		0 0	0 017/08(7 28-Oct-20 A	30-9	Sep-23	0		8-Oct-20/	A :															
NCE145	NCE145 - Works affected by the Tropical Cyclone Warning Signal No. No. 8 '		0 0	0 017/08(7 30-Oct-20 A	30-5	Sep-23	0		2020, 30-	-O ct- 20	1 A				i		. <u>i</u>	i	i		i		<u>i</u>	L.i	
■ NCE146	NCE146 - Inclement Weather for the Period of 9 September 2020 to 8 Octol			0 017/08(7 05-Nov-20 A	30-9	Sep-23	0	100%																	
NCE148	NCE148 - Additional Works for Left-in Steel Casing for 610mm PBSH at War			0 017/08(7 24-Nov-20 A		Sep-23	0		2020, 241	No P	*				1	:		-							
■ NCE149	NCE149 - Extra Length of Pre-Bored Socketed H-Piles at Wan O Road in Po			0 017/08(7 25-Nov-20 A		Sep-23	0	100%													1				
NCE150	NCE150 - Inclement Weather for the Period of 9 October 2020 to 8 Novemb			0 017/08(7 08-Dec-20 A		Sep-23	0	100%						:		:	-					:	1		
NCE151	NCE151 - Additional Works for Left-in Steel Casing for 610mm PBSH at War			0 017/08(7 09-Feb-21 A		Sep-23	0	100%		Road i	h Nov 2020, 09-Feb-21 A													<u> </u>	
NCE152	NCE152 - Unexpected Obstruction to Manhole no. SMH011 at Road D9 in P			0 017/08(7 07-Jan-21 A		Sep-23	0	100%		lan i 2 1							1								
NCE153	NCE153 - Extra Works for Carry Out Laboratory Testings for Gully Formers up			0 017/08(7 07-Jan-21 A		Sep-23	0		1 1	111:	7-Jan-21 A				-	:		-				:			
■ NCE154	NCE154 - Unexpected Obstruction to Manhole no. SMH012 at Road D9 in P			0 017/08(7 18-Jan-21 A		Sep-23	0			18 -Ja n-											1				
■ NCE155	NCE155 - Works affected by COVID-19 - Additional Cost for Supply of Aggre			0 017/08(7 18-Jan-21 A		Sep-23	0			K diliri n	CNY, 18-Jan-21 A				:	:						:			
■ NCE156	NCE156 - Movement Joint Construction at 2nd Portion of Abutment 2B			0 017/08(7 18-Jan-21 A		Sep-23	0	100%																<u> </u>	
NCE157	NCE157 - Delay in Backfilling Works along At-Grade Road due to Repeated			0 017/08(7 18-Jan-21 A		Sep-23	0			111:	for General Fil, 18-Jan-21 A			:		:	1	-	:	:	1	:	:		
NCE158	NCE158 - Conflict between Existing Manhole No. SMH4046896 and Pile Cap			0 017/08(7 18-Jan-21 A		Sep-23	0			III.	vated Deck, 18-Jan-21 A														
NCE159	NCE159 - Delay in Using Imported General Fill from ND/2018/01 Due to Una			0 017/08(7 20-Jan-21 A		Sep-23	0			es Res	sult of Sulphate Content, 20-Jan-21 A							į	i	į					
NCE160	NCE160 - Additional Point Load Test for Proof Drill Hole no. PD-1 at PC77			0 017/08(7 05-Feb-21 A		Sep-23	0	100%	,	b- 2 11A						:									
NCE161	NCE161 - Additional Material Testing for Steel Works of Semi-Enclosure Nois			0 017/08(7 01-Mar-21 A		Sep-23	0			- L U3-	iniers after Hot Bend Treatment, 01-Mar-21 A		1.11		<u>i</u>		. <u>i</u>		<u>i</u>		<u>i</u>			<u> </u>	
NCE162	NCE162- Compulsory Valid Negative COVID-19 Test Result for Entry of Cons		0 0	0 017/08(7 05-Mar-21 A	30-5	Sep-23	0		- 1	111:	tion Sites, 05-Mar-21 A					:	1								
NCE163	NCE163 - Revision of Spacing of Movement Joints for Semi-Enclosure Noise			0 017/08(6 19-Mar-21 A		Sep-23					Barrier at Elevated Deck, 19-Mar-21 A														
■ NCE164	NCE164 - Inclement Weather Period of 9 Feb 2021 to 8 March 2021		0 0	0 017/08(6 29-Mar-21 A	30-5	Sep-23		100%	March 20	021, 29	War-21 A														!
■ NCE165	NCE165 - Unexpected CLP Power Cables at XYZ Junction near Manhole no		0 0	0 017/08(6 08-Apr-21 A	30-9	Sep-23				1111	nole no. SMH009, 08-Apr-21 A														
NCE166	NCE166 - Delay in Procurement of Watermain Pipes due to Revised Waterm		0 0	0 017/08(6 08-Apr-21 A	30-9	Sep-23		100%	due to Fe	evi sed , \	Watermain Layout and Lonitudinal Profile, 08-	pr 21 A			i										
NCE167	NCE167 - Ground Settlement Issue at Portion I		0 0	0 017/08(6 08-Apr-21 A	30-5	Sep-23		100%	pr-21 A						1			1	-						-
NCE168	NCE168 - Additional Coating fo Sub-Frame of the Semi-Enclosure Noise Bar		0 0	0 017/08(6 19-Apr-21 A	30-5	Sep-23		100%	Semi End	do sur e	Noise Barriers, 19-Apr-21 A														
NCE169	NCE169 - Lighting works for Traffic Sign		0 0	0 017/08(6 29-Apr-21 A	30-9	Sep-23		100%	r-21 A							:	1								
NCE170	NCE170 - Revised Landscape Softworks and Hardworks		0 0	0 017/08(6 30-Apr-21 A	30-5	Sep-23		100%	lardworks	s, 30 Ap	21A			į					i	į					
NCE171	NCE171 - Extra Works for Carry Out Laboratory Testings for Precast Concreti		0 0	0 017/08(6 03-Jun-21 A	30-9	Sep-23		100%	Laborator	ry te stii	ngs for Precast Concrete Pipes, 03-Jun-21 A						1								
NCE172	NCE172 - Extra Works for Carry Out Laboratory testings for Impact Resistance		0 0	0 017/08(6 26-May-21 A	30-5	Sep-23			boratory t	1117	s for Impact Resistance lest and Heat Reversion	n est οι ι	FVÇ Pip	s, 26-May	21¦A										
■ NCE173	NCE173 - Electric Suspension for Semi-Enclosure Noise Barrier Factory		0 0	0 017/08(6 28-Jun-21 A	30-5	Sep-23		100%	n for Semi	ni- Erici o	sure Noise Barrier Factory, 28-Jun-21 A														
NCE174	NCE174 - Inclement Weather for the Period of 9 May 2021 to 8 June 2021		0 0	0 017/08(6 29-Jun-21 A	30-5	Sep-23		100%	r for the P	erod o	9 May 2021 to 8 June 2021, 29 Jun-21 A														
Early Warning (EW)		86	0 653	0 10-Dec-18 A	08-Nov-21 29-5	Sep-23 30-Sep	23 562		-	08-No	21, Early Warning (EW)			į					i	į					
■ EW001	Temporary Discharges from LOHAS Park Development MTRC Contractors In		0 0	0 017/08(7	10-Dec-18	30-Sep	23 0	100%																	
■ EW002	Construction Debris and Domestic Waste Left Behind by MTRC's Contractors		0 0	0 017/08(7	10-Dec-18	30-Sep	23 0	100%		-					1		1				1				
■ EW003	Maintenance of EVA at Portion II and II for MTRC's Depot along Road D9		0 0	0 017/08(7	10-Dec-18	30-Sep		100%																	
■ EW004	Diversion of Existing Fire Service Main along D9 Road upon Possession of P			0 017/08(7	10-Dec-18	30-Sep		100%							:	:		-		:	1	:			
■ EW005	Severe Cracks and Abnormal Movement Observed on the Existing Road D9			0 017/08(7	14-Jan-19	30-Sep		100%													1				-
■ EW006	Uncharted Utilities (Hong Kong Broadband and CLP) identified at Road D9, '			0 017/08(7	17-Jan-19	30-Sep		100%								:		-							
■ EW007	Additional Works for Determination of Bond Properety of Steel Reinforcing B			0 017/08(7	25-Apr-19	30-Sep		100%				1	1-11-1				1							†	
■ EW008	Additional Works for Laying Concrete Blocks on Top of the Existing Seawall t		-	0 017/08(7	14-Feb-19	30-Sep		100%							:				-				-		-
■ EW009	Existing Public Lighting Columns Removal by Others		-	0 017/08(7	10-Feb-19	30-Sep		100%																	
■ EW010	Unexpeced CLP Cables Identified at Wan O Road		-	0 017/08(7	10-Jun-19	30-Sep		100%											-				-		
■ EW012	Obstruction of Construction of Elevated Deck and U-Trough by Unexpected (-	0 017/08(7	13-Feb-19	30-Sep		100%								:		-							
■ EW014	Unregistered Tree No. A0001 found at Wan O Road and obstruct the UU div		-	0 017/08(7	16-Feb-19	30-Sep		100%		-	 - 		1				· 							†	
■ EW015	Constraints on TTA Scheme for Full Enclosure in Wan O Road		-	0 017/08(7	21-Feb-19	30-Sep		100%																	
■ EW016	Accumilation of Settlement Values with the Existing Data		-	0 017/08(7	21-Feb-19	30-Sep		100%										i			1				
	Additional Works for Disposal of Unsuitable Materials to NENT in Lieu of TK(-	0 017/08(7	14-Mar-19	30-Sep		100%						:			-	-	-	:		:	-		
	,			0 017/08(7	10-Jun-19	30-Sep		100%													1				
■ EW017	Unexpected Traxcomm Cable Ducts at Portion I		-	0 017/08(7	14-Mar-19	30-Sep		100%			<u> </u>		1												
■ EW017 ■ EW018	Unexpected Traxcomm Cable Ducts at Portion I Obstruction of Construction of Elevated Deck and U-Trough by Unexpected (0 0			00 001			1.1	111		31 : I	1 11	1	;	:			i			1	- :		
EW017 EW018 EW019	Obstruction of Construction of Elevated Deck and U-Trough by Unexpected (-			30-Ser	23 በ	100%	1 1	1111	All 1 1 11 11 1 1 1 1 1 1 1 1 1 1 1 1 1		- 33				1								
EW017 EW018 EW019 EW023	Obstruction of Construction of Elevated Deck and U-Trough by Unexpected (Extra Length of Bored Pile No. PL131, 132, 133, 107, 110, 113, 149, 152		0 0	0 017/08(7	21-Jun-19	30-Sep 30-Sep		100%																	
EW017 EW018 EW019 EW023 EW024	Obstruction of Construction of Elevated Deck and U-Trough by Unexpected (Extra Length of Bored Pile No. PL131, 132, 133, 107, 110, 113, 149, 152 Unexpected WTT and HKT Ducts Identified at Wan O Road		0 0	0 017/08(7 0 017/08(7	21-Jun-19 26-Jul-19	30-Sep	23 0	100%								:									
EW017 EW018 EW019 EW023 EW024 EW025	Obstruction of Construction of Elevated Deck and U-Trough by Unexpected (Extra Length of Bored Pile No. PL131, 132, 133, 107, 110, 113, 149, 152 Unexpected WTT and HKT Ducts Identified at Wan O Road Uncertain Information of the Existing DN1800 drainage Pipe		0 0 0 0 0 0 0 0 0 0 0 0 0 0 0 0 0 0 0	0 017/08(7 0 017/08(7 0 017/08(7	21-Jun-19 26-Jul-19 , 16-Aug-19	30-Sep 30-Sep	23 0 23 0	100% 100%						2 2 2 2 3 2 3 4 5 5 7		: : : : : : : :									
EW017 EW018 EW019 EW023 EW024 EW025 EW026	Obstruction of Construction of Elevated Deck and U-Trough by Unexpected (Extra Length of Bored Pile No. PL131, 132, 133, 107, 110, 113, 149, 152 Unexpected WTT and HKT Ducts Identified at Wan O Road Uncertain Information of the Existing DN1800 drainage Pipe Delay in Response from HyD on Submission of Alternative Foundation desig		0 0 0 0 0 0 0 0 0 0 0 0 0 0 0 0 0 0 0	0 D17/08(7 0 D17/08(7 0 D17/08(7 0 D17/08(7	21-Jun-19 26-Jul-19, 16-Aug-18 20-Aug-18	30-Sep 30-Sep 30-Sep	23 0 23 0 23 0	100% 100% 100%							8 8 8 8 8 8 8 8 8 8 8										
EW017 EW018 EW019 EW023 EW024 EW025 EW026 EW027	Obstruction of Construction of Elevated Deck and U-Trough by Unexpected (Extra Length of Bored Pile No. PL131, 132, 133, 107, 110, 113, 149, 152 Unexpected WTT and HKT Ducts Identified at Wan O Road Uncertain Information of the Existing DN1800 drainage Pipe Delay in Response from HyD on Submission of Alternative Foundation desig Maintenance of EVA at Portion I for MTRC's Depot		0 0 0 0 0 0 0 0 0 0 0 0 0 0 0 0 0 0 0	0 017/08(7 0 017/08(7 0 017/08(7 0 017/08(7 0 017/08(7	21-Jun-19 26-Jul-19, 16-Aug-1§ 20-Aug-1§ 21-Aug-1§	30-Sep 30-Sep 30-Sep 30-Sep	23 0 23 0 23 0 23 0	100% 100% 100% 100%																	
EW017 EW018 EW019 EW023 EW024 EW025 EW026 EW027 EW028	Obstruction of Construction of Elevated Deck and U-Trough by Unexpected (Extra Length of Bored Pile No. PL131, 132, 133, 107, 110, 113, 149, 152 Unexpected WTT and HKT Ducts Identified at Wan O Road Uncertain Information of the Existing DN1800 drainage Pipe Delay in Response from HyD on Submission of Alternative Foundation desig Maintenance of EVA at Portion I for MTRC's Depot Unexpected Gas Main at Extent of Portion I		0 0 0 0 0 0 0 0 0 0 0 0 0 0 0 0 0 0 0	0 017/08(7 0 017/08(7 0 017/08(7 0 017/08(7 0 017/08(7 0 017/08(7	21-Jun-19 26-Jul-19, 16-Aug-1\$ 20-Aug-1\$ 21-Aug-1\$ 22-Aug-1\$	30-Sep 30-Sep 30-Sep 30-Sep 30-Sep	23 0 23 0 23 0 23 0 23 0 23 0	100% 100% 100% 100% 100%																	
EW017 EW018 EW019 EW023 EW024 EW025 EW026 EW027 EW028 EW029	Obstruction of Construction of Elevated Deck and U-Trough by Unexpected (Extra Length of Bored Pile No. PL131, 132, 133, 107, 110, 113, 149, 152 Unexpected WTT and HKT Ducts Identified at Wan O Road Uncertain Information of the Existing DN1800 drainage Pipe Delay in Response from HyD on Submission of Alternative Foundation desig Maintenance of EVA at Portion I for MTRC's Depot Unexpected Gas Main at Extent of Portion I Discrepancy of Finish Ground Level in Portion I		0 0 0 0 0 0 0 0 0 0 0 0 0 0 0 0 0 0 0	0 017/08(7 0 017/08(7 0 017/08(7 0 017/08(7 0 017/08(7 0 017/08(7 0 017/08(7	21-Jun-19 26-Jul-19, 16-Aug-15 20-Aug-15 21-Aug-15 22-Aug-15 23-Aug-15	30-Sep 30-Sep 30-Sep 30-Sep 30-Sep	23 0 23 0 23 0 23 0 23 0 23 0 23 0	100% 100% 100% 100% 100% 100%																	
EW017 EW018 EW019 EW023 EW024 EW025 EW026 EW027 EW028 EW028 EW029 EW030	Obstruction of Construction of Elevated Deck and U-Trough by Unexpected (Extra Length of Bored Pile No. PL131, 132, 133, 107, 110, 113, 149, 152 Unexpected WTT and HKT Ducts Identified at Wan O Road Uncertain Information of the Existing DN1800 drainage Pipe Delay in Response from HyD on Submission of Alternative Foundation desig Maintenance of EVA at Portion I for MTRC's Depot Unexpected Gas Main at Extent of Portion I Discrepancy of Finish Ground Level in Portion I Insufficiency of Information for Construction of Drainage works in U-Trough in		0 0 0 0 0 0 0 0 0 0 0 0 0 0 0 0 0 0 0	0 017/08(7 0 017/08(7 0 017/08(7 0 017/08(7 0 017/08(7 0 017/08(7 0 017/08(7 0 017/08(7	21-Jun-19 26-Jul-19, 16-Aug-1! 20-Aug-1! 21-Aug-1! 22-Aug-1! 23-Aug-1! 02-Sep-1!	30-Set 30-Set 30-Set 30-Set 30-Set 30-Set 30-Set	23 0 23 0 23 0 23 0 23 0 23 0 23 0 23 0	100% 100% 100% 100% 100% 100%		0 0 0 0 0 0 0 0 0 0 0 0 0 0 0 0 0 0 0															
EW017 EW018 EW019 EW023 EW024 EW025 EW025 EW026 EW027 EW028 EW029 EW030 EW031	Obstruction of Construction of Elevated Deck and U-Trough by Unexpected (Extra Length of Bored Pile No. PL131, 132, 133, 107, 110, 113, 149, 152 Unexpected WTT and HKT Ducts Identified at Wan O Road Uncertain Information of the Existing DN1800 drainage Pipe Delay in Response from HyD on Submission of Alternative Foundation desig Maintenance of EVA at Portion I for MTRC's Depot Unexpected Gas Main at Extent of Portion I Discrepancy of Finish Ground Level in Portion I Insufficiency of Information for Construction of Drainage works in U-Trough in Potential of Excessive Concrete Loss at Bored Piles No. PL132, PL133, P6,		0 0 0 0 0 0 0 0 0 0 0 0 0 0 0 0 0 0 0	0 317/08(7 0 317/08(7 0 317/08(7 0 317/08(7 0 317/08(7 0 317/08(7 0 317/08(7 0 317/08(7 0 317/08(7	21-Jun-19 26-Jul-19, 16-Aug-1! 20-Aug-1! 21-Aug-1! 22-Aug-1! 23-Aug-1! 02-Sep-1! 03-Sep-1!	30-Set 30-Set 30-Set 30-Set 30-Set 30-Set 30-Set	23 0 23 0 23 0 23 0 23 0 23 0 23 0 23 0	100% 100% 100% 100% 100% 100% 100%																	
EW017 EW018 EW019 EW023 EW024 EW025 EW026 EW027 EW028 EW029 EW030	Obstruction of Construction of Elevated Deck and U-Trough by Unexpected (Extra Length of Bored Pile No. PL131, 132, 133, 107, 110, 113, 149, 152 Unexpected WTT and HKT Ducts Identified at Wan O Road Uncertain Information of the Existing DN1800 drainage Pipe Delay in Response from HyD on Submission of Alternative Foundation desig Maintenance of EVA at Portion I for MTRC's Depot Unexpected Gas Main at Extent of Portion I Discrepancy of Finish Ground Level in Portion I Insufficiency of Information for Construction of Drainage works in U-Trough in		0 0 0 0 0 0 0 0 0 0 0 0 0 0 0 0 0 0 0	0 017/08(7 0 017/08(7 0 017/08(7 0 017/08(7 0 017/08(7 0 017/08(7 0 017/08(7 0 017/08(7	21-Jun-19 26-Jul-19, 16-Aug-1! 20-Aug-1! 21-Aug-1! 22-Aug-1! 23-Aug-1! 02-Sep-1!	30-Set 30-Set 30-Set 30-Set 30-Set 30-Set 30-Set	23 0 23 0 23 0 23 0 23 0 23 0 23 0 23 0	100% 100% 100% 100% 100% 100%																	

Actual Level of Effort

Actual Work

Remaining Work

Critical Remaining Work



Contract No.: NE/2017/08
Cross Bay Link, Tseung Kwan O
Road D9 and Associated Works

Page 10 of 26

		08
Build Kin	G	30
D uita Kii	18	16

Revision	Checked	Approved
hly Programme Update (Mar 2021)	TL	StL
hy Programme Update (May 2021)	CkT	StL
hly Programme Update (Jul 2021)	CKT	StL
leration Programme	CKT	Stl
	hy Programme Update (May 2021) hly Programme Update (Jul 2021)	hly Programme Update (Mar 2021) TL hy Programme Update (May 2021) CkT hly Programme Update (Jul 2021) CKT

	Activity Name			ng Calendar Start	Finish Late Star	rt Late Finish	Total TRA Activity %	
			uration Duratio					Nov Dec Jan Feb Mar Apr May Jun Jul Aug Sep Oct Nov Dec Jan Feb Mar Apr May Jun
PMI037	Request for Quotation - Additional Road Marking and Traffic Sign Poles	0		0 017/08(7	03-Jan-20	30-Sep-23	0 100%	
PMI038	Request for Quotation - Works affected by Strike Event, Riots and Blockage	0		0 017/08(7	08-Feb-20	30-Sep-23	0 100%	<u>/ </u>
PMI039	Request for Quotation - Enhancement Measures for TTA at Wan Po Road	0		0 017/08(7	08-Feb-20	30-Sep-23	0 100%	
PMI040	Request for Quotation - Works affected by Spreading of Novel Coronavirus	0		0 017/08(7	13-Feb-20	30-Sep-23	0 100%	
PMI041	Request for Quotation - Extra Length of PBSH PC24-P1, PC25-P3, PC26-P	0		0 017/08(7	20-Feb-20	30-Sep-23	0 100%	
PMI042	Request for Quotation - Extra Length of Pre-Bored Socketed H-Pile No	0		0 017/08(7	20-Feb-20	30-Sep-23	0 100%	
PMI043	Provision of Additional Computer Equipment	0		0 017/08(7	26-Feb-20	30-Sep-23	0 100%	<u>/ </u>
PMI044	Request for Quotation - Revised Details of Type D Semi-enclosure Noise Bar	0		0 017/08(7	04-Mar-20	30-Sep-23	0 100%	
PMI045	Request for Quotation - Revised Drainage Details at Eastbound of D9 Road	0		0 017/08(7	28-Feb-20	30-Sep-23	0 100%	
PMI046	Request for Quotation - Additional Works for Laying Concrete Blocks on Top	0		0 017/08(7	03-Mar-20	30-Sep-23	0 100%	
PMI047	Laying of Cable Duct and Earthing Conductor at Portion III	0		0 017/08(7	10-Mar-20	30-Sep-23	0 100%	
PMI048	Request for Quotation - Revised the Extent and Details of the Stem Wall for	0		0 017/08(7	13-Mar-20	30-Sep-23	0 100%	∤-1 :
PMI049	Request for Quotation - Extra Length of Pre-Bored Socketed H-Pile	0		0 017/08(7	16-Mar-20	30-Sep-23	0 100%	
PMI051	Request for Quotation - Extra Length of Pre-Bored Socketed H-Pile	0		0 017/08(7	22-Apr-20	30-Sep-23	0 100%	
PMI052	Request for Quotation - Revised Drainage Details at Portion I and Western F	0		0 017/08(7	25-Apr-20	30-Sep-23	0 100%	
PMI053	Request for Quotation - Uncharted Mass Concrete Conflict with Proposed PE	0		0 017/08(7	04-May-2(30-Sep-23	0 100%	
PMI054	Request for Quotation - Low Noise Road Surfacing	0		0 017/08(7	06-May-20	30-Sep-23	0 100%	
PMI055	Engaging a HOKLAS Laboratory for Impact Resistance Test and Heat Rever	0		0 017/08(7	06-May-20	30-Sep-23	0 100%	
PMI056	Request for Quotation - Additional E&M Facilities in the enclosed area under	0		0 017/08(7	07-May-20	30-Sep-23	0 100%	
PMI057	Request for Quotation - Extra Length of Pre-Bored Socketed H-Piles for Pile	0		0 017/08(7	20-May-2(30-Sep-23	0 100%	
PMI058	Request for Quotation - Extra Length of Pre-Bored Socketed H-Piles for Pile	0		0 017/08(7	20-May-20	30-Sep-23	0 100%	
PMI059	Request for Quotation - Extra Length of Pre-Bored Socketed H-Pile No. PC2	0		0 017/08(7	20-May-2(30-Sep-23	0 100%	<u>(</u>
PMI060	Additional Material Testing & Concrete Coring	0		0 017/08(7	08-Jun-20	30-Sep-23	0 100%	
PMI061	Request for Quotation - Revised Seawall Modification Works and Revision of	0	0	0 017/08(7	12-Jun-20	30-Sep-23	0 100%	
PMI062	Point Load Test for Proof Drilling Works of Pre-bored Socketed H-pile No. PC	0	0	0 017/08(7	10-Jul-20 i	30-Sep-23	0 100%	
PMI063	Request for Quotation - Extra Length of Pre-Bored Socketed H-Piles	0	0	0 017/08(7	27-Jul-20 ,	30-Sep-23	0 100%	
PMI064	Request for Quotation - Delay in PMMA Panel Production for Noise Barrier D	0	0	0 017/08(7	27-Jul-20 ,	30-Sep-23	0 100%	
PMI065	Engaging an Independent HOKLAS Accredited Laboratory for Testing of Sta	0	0	0 017/08(7	10-Aug-2(30-Sep-23	0 100%	/
PMI066	Request for Quotation - Details for Abutment 2B	0	0	0 017/08(7	18-Aug-20	30-Sep-23	0 100%	
PMI067	Request for Quotation - Revised Fresh Water Main Layout and Details	0	0	0 017/08(7	27-Aug-2(30-Sep-23	0 100%	
PMI068	Request for Quotation - Cancellation of Preservation and Protection of Existi	0		0 017/08(7	01-Sep-2(30-Sep-23	0 100%	
PMI069	Request for Quotation - Revised Power Cable Ducting Layout and Civil Provi	0		0 017/08(7	02-Sep-2(30-Sep-23	0 100%	
PMI070	Request for Quotation - Revised Details for Abutment 2A for the Installation c	0		0 017/08(7	10-Sep-2(30-Sep-23	0 100%	/ -
PMI071	Request for Quotation - Revised of U-Trough structure and Abutment 2B	0		0 017/08(7	06-Oct-20	30-Sep-23	0 100%	
PMI072	Request for Quotation -Additional Lightning Protection System for Semi-enc	0		0 017/08(7	16-Sep-2(30-Sep-23	0 100%	
PMI073	Removal of 5 nos. of Uncharted Trees at Wan O Road and Wan Po Road	0	-	0 017/08(7	16-Sep-2(30-Sep-23	0 100%	
PMI074	Request for Quotation - Extra Length of PBSH No. PC72-P1 and PC79-P1 a	0	-	0 017/08(7	17-Sep-2(30-Sep-23	0 100%	
PMI075	Request for Quotation - Extra Length of PBSH at Lift and Staircase in Portio	0	-	0 017/08(7	17-Sep-2(30-Sep-23	0 100%	∤-¶ ┊
PMI076	Request for Quotation - Extra Length of PBSH at Elevated Cycle Track in Po	0	-	0 017/08(7	17-Sep-20	30-Sep-23	0 100%	
PMI077	Point Load Test for Proof Drill Hole no. PC9, 10-PD1	0	-	0 017/08(7	07-Oct-20	30-Sep-23	0 100%	
	·	0					0 100%	
PMI078	Request for Quotation - Revised Drainage Details near Abutment 2A	0	-	0 017/08(7	16-Oct-20	30-Sep-23		
PMI079	Request for Quotation - Tropical Cyclone Warning Signal No. 8 on 19 August	-		0 017/08(7	22-Oct-20	30-Sep-23	0 100%	
PMI080	Engaging a HOKLAS Lab for Compression Tests of Concrete Cubes during	0		0 017/08(7	27-Oct-20	30-Sep-23	0 100% 020 to 2	5.July 20120,
PMI081	Revised Landscape Details at Wan O Road and Wan Po Road	-		0 017/08(7	27-Oct-20	30-Sep-23		
PMI082	Request for Quotation - Top Level of the Concrete Blocks for the Proposed \	0		0 017/08(7	04-Nov-20	30-Sep-23	0 100% rks for F	/ ⁰⁰ 916:
PMI083	Request for Quotation - Extra Length of PBSH at Lift and Staircase in Portio	0		0 017/08(7	04-Nov-20	30-Sep-23	0 100%	
PMI084	Request for Quotation - Seawall Modification Works Along MTRCL Promena	0		0 017/08(7	10-Nov-20	30-Sep-23	0 100%	<u> </u>
PMI085	Request for Quotation - Works affected by the Tropical Cyclone Warning Sign	0		0 017/08(7	13-Nov-20	30-Sep-23		O#10ef[2020.
PMI086	Request for Quotation - Revised the Type of Steel Vehicle Parapet and Tran	0		0 017/08(7	19-Nov-20	30-Sep-23	0 100% the Intel	ρο α μιτήμετ,
PMI087	Request for Quotation - Unexpected Rock Sample Retrieved from Interface (0		0 017/08(7	24-Nov-20	30-Sep-23	0 100% e no. Pl	1º4 :
PMI088	Request for Quotation - Revised Design for Lift Internal Panels and Door fror	0	0	0 017/08(7	25-Nov-20	30-Sep-23	0 100% I to Glaz	[P9] :
PMI089	Request for Quotation - Revised Design for Lift Internal Panels and Door fror	0	0	0 017/08(7	25-Nov-20	30-Sep-23	0 100% I to Glaz	[0] [1] [1] [1] [1] [1] [1] [1] [1] [1] [1
PMI090	Request for Quotation - Revised Drainage Details at Westbound of Road D9	0	0	0 017/08(7	02-Dec-20	30-Sep-23	0 100% oad,	
PMI091	Request for Quotation - Extra Length of Pre-Bored Socketed H-Pile at Wan (0	0	0 017/08(7	04-Dec-20	30-Sep-23	0 100% tion II	
PMI092	Request for Quotation - Additional Footpath Pavement Underneath Elevated	0	0	0 017/08(7	08-Jan-21	30-Sep-23	0 100% eck,	
PMI093	Request for Quotation - Revision of M.J. Detail	0	0	0 017/08(7	11-Jan-21	30-Sep-23	0 100%	
PMI094	Removal of Uncharted Tree Nos. A0006 and A0008 at Wan O Road and Wa	0	0	0 017/08(7	14-Jan-21	30-Sep-23	0 100% Po Roa	
PMI095	Request for Quotation - Revision of Interface Structure and Associated Detail	0	0	0 017/08(7	15-Jan-21	30-Sep-23	0 100%	
PMI096	Request for Quotation - Clarification of Detail for Wall Opening	0	0	0 017/08(7	28-Jan-21	30-Sep-23	0 100%	
PMI097	Request for Quotation - Revision of the Extent and Detail of Concrete Profile	0		0 017/08(7	28-Jan-21	30-Sep-23	0 100% file Barri	
PMI098	Engaging a HOKLAS Accredited Independent Laboratory for Testing of Gully	0		0 017/08(7	03-Feb-21	30-Sep-23		mes uri lo February 2021.
PMI099	Additional R.C. Corbel and Structural Steelwork Connection for Sign Gantry	0		0 017/08(7	09-Feb-21	30-Sep-23	0 100% antry of	ane Control Signal at U-Trough
PMI100	Request for Quotation - Conflict between Existing Manhole No. SMH404689	0		0 017/08(7	10-Feb-21	30-Sep-23		and Pile (Cap Not. PC20 at Elevated Deck,
PMI101	Point Load Test for Proof Drill Hole no. PD-1 at PC77	0		0 017/08(7	25-Feb-21	30-Sep-23	0 100%	
PMI102	Provision of Temporary Concrete Pavement at the Access to the E&M Plant	0		0 017/08(7	31-Mar-21	30-Sep-23		E&M Pant Room,
PMI103	Request for Quotation - Update Details of Semi-Enclosed Noise Barrier and	0		0 017/08(7	13-Apr-21	30-Sep-23		pise Bartler and Shifting the Sign Gantry at At-grade Roats,
		0		0 017/08(7	14-Apr-21			
PMI104	Request for Quotation - Additional TCSS Civil Provisions for Full Closure of C	-	-	- '	-	30-Sep-23	100% BIORS 10	Full Doşure of ÇBL under Adverse Weather Conditions.
PMI105	Risk Assessment for Lightning Protection System of the Semi-Enclosed Nois	0		0 017/08(7	22-Apr-21	30-Sep-23		
PMI106	Request for Quotation -Additional Civil Provisions of Lighting Pillar Box Foun	0		0 017/08(7	18-Jun-21	30-Sep-23		royalions of Lighting Pillar Box Floundation and Road Lighting Floundation
PMI107	Engaging a HOKLAS Accredited Independent Laboratory for Testing of Prec	0		0 017/08(7	24-Jun-21	30-Sep-23		endent Laboratory for Teisting of Precast Concrete Pines (2nd Batch).
PMI113	Acceleration for the access for C1	0		0 017/08(6	15-Dec-21	15-Dec-21	0 0%	Acceleration for the access for C1,
equest for Informa	ation (RFI)	125	125	0 24-Dec-18 A	31-May-19 27-Aug-2	21 27-Aug-21		<u>/ </u>



Actual Work


Critical Remaining Work

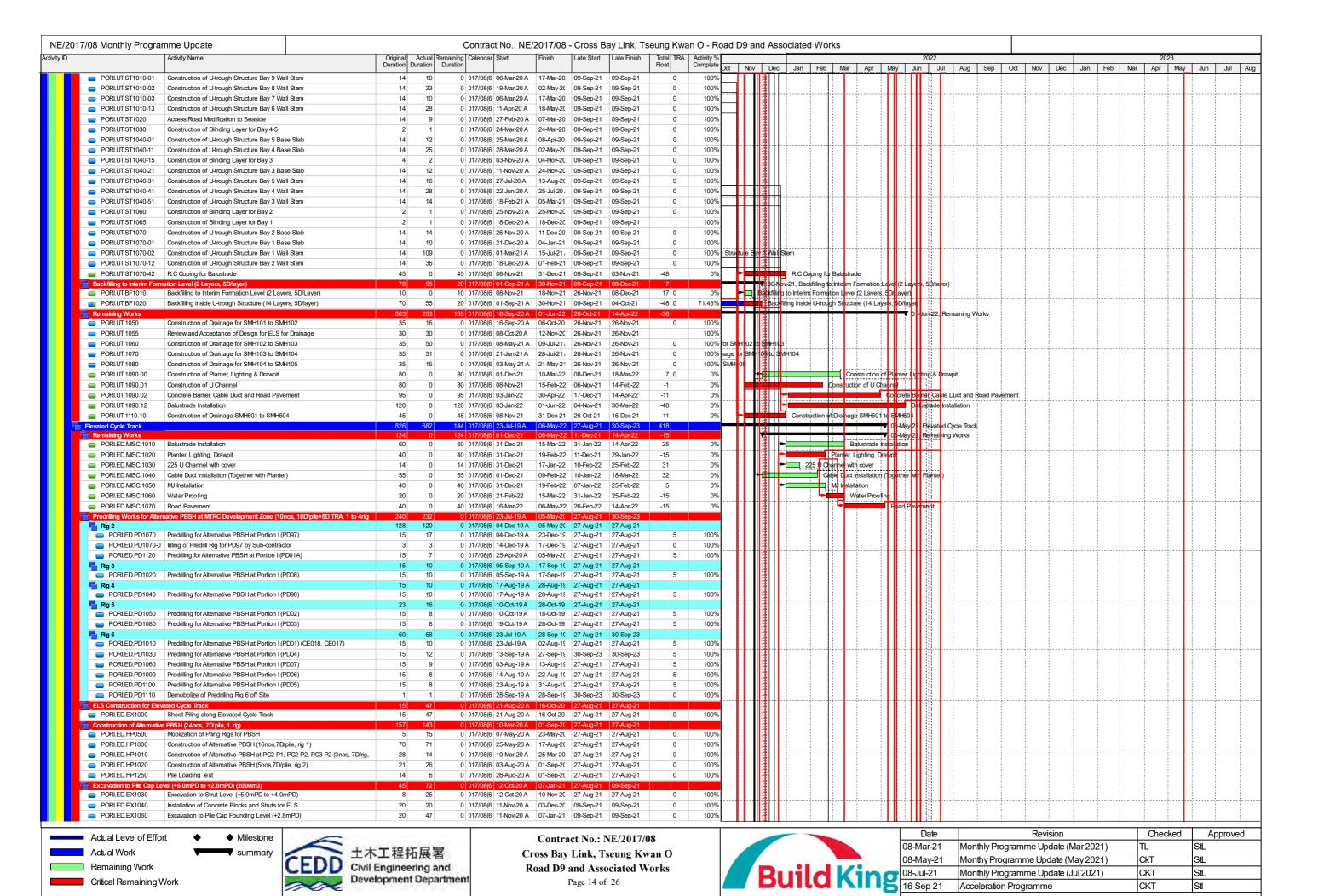
Remaining Work

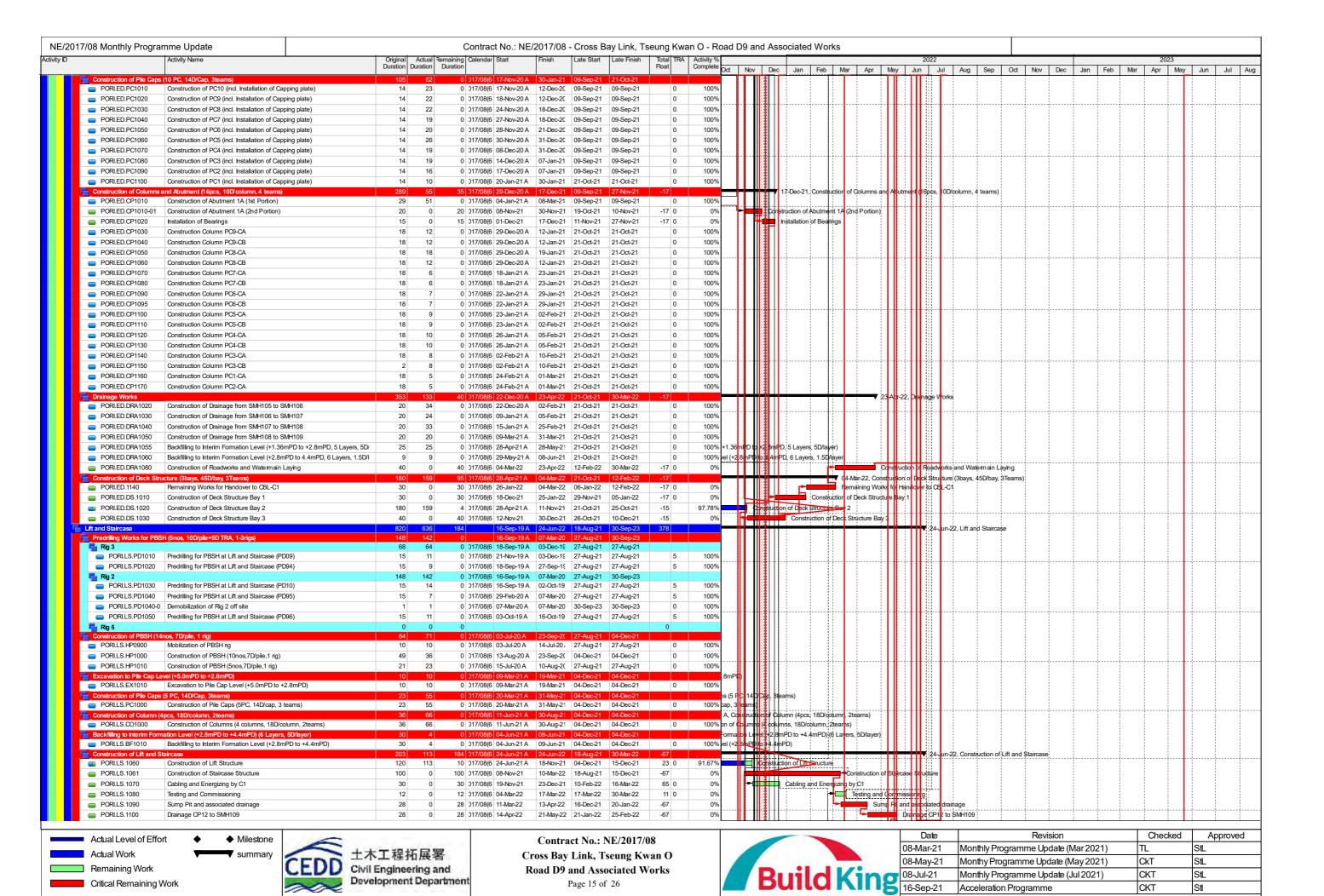
Cross Bay Link, Tseung Kwan O
Road D9 and Associated Works
Page 12 of 26

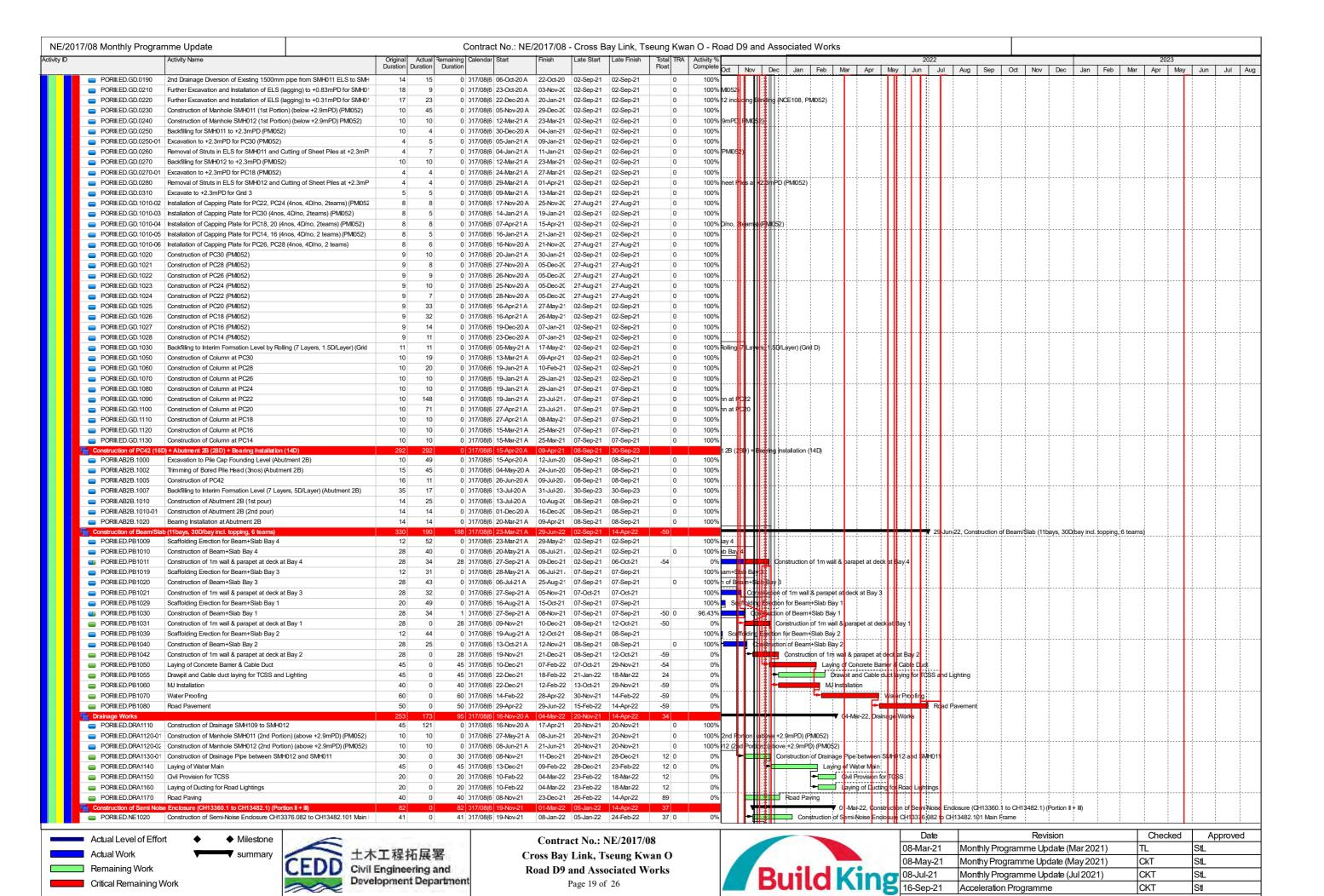


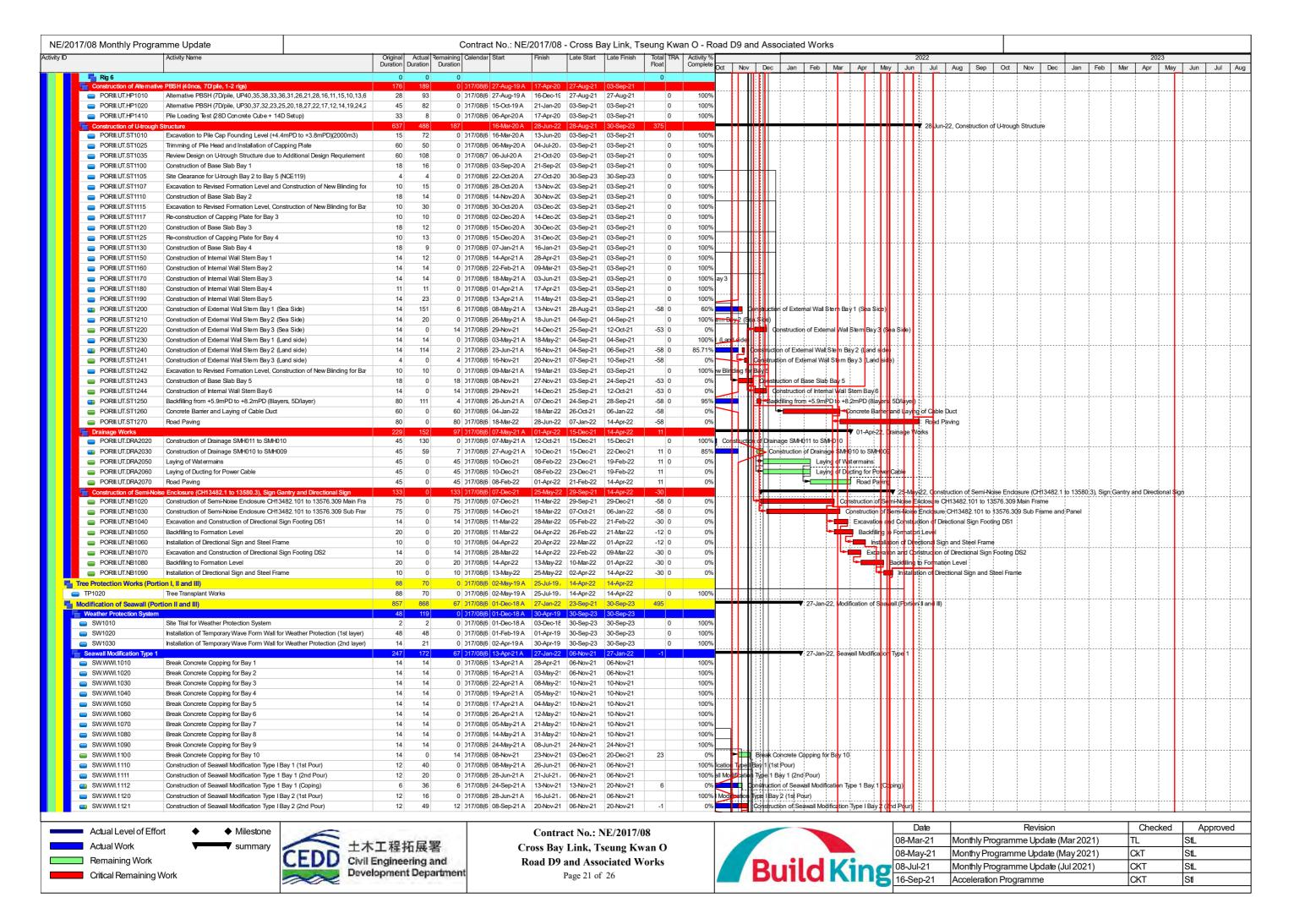
	Date	Revision	Checked	Approved
	08-Mar-21	Monthly Programme Update (Mar 2021)	TL	StL
	08-May-21	Monthy Programme Update (May 2021)	CkT	StL
	08-Jul-21	Monthly Programme Update (Jul 2021)	CKT	StL
5	16-Sep-21	Acceleration Programme	CKT	Stl

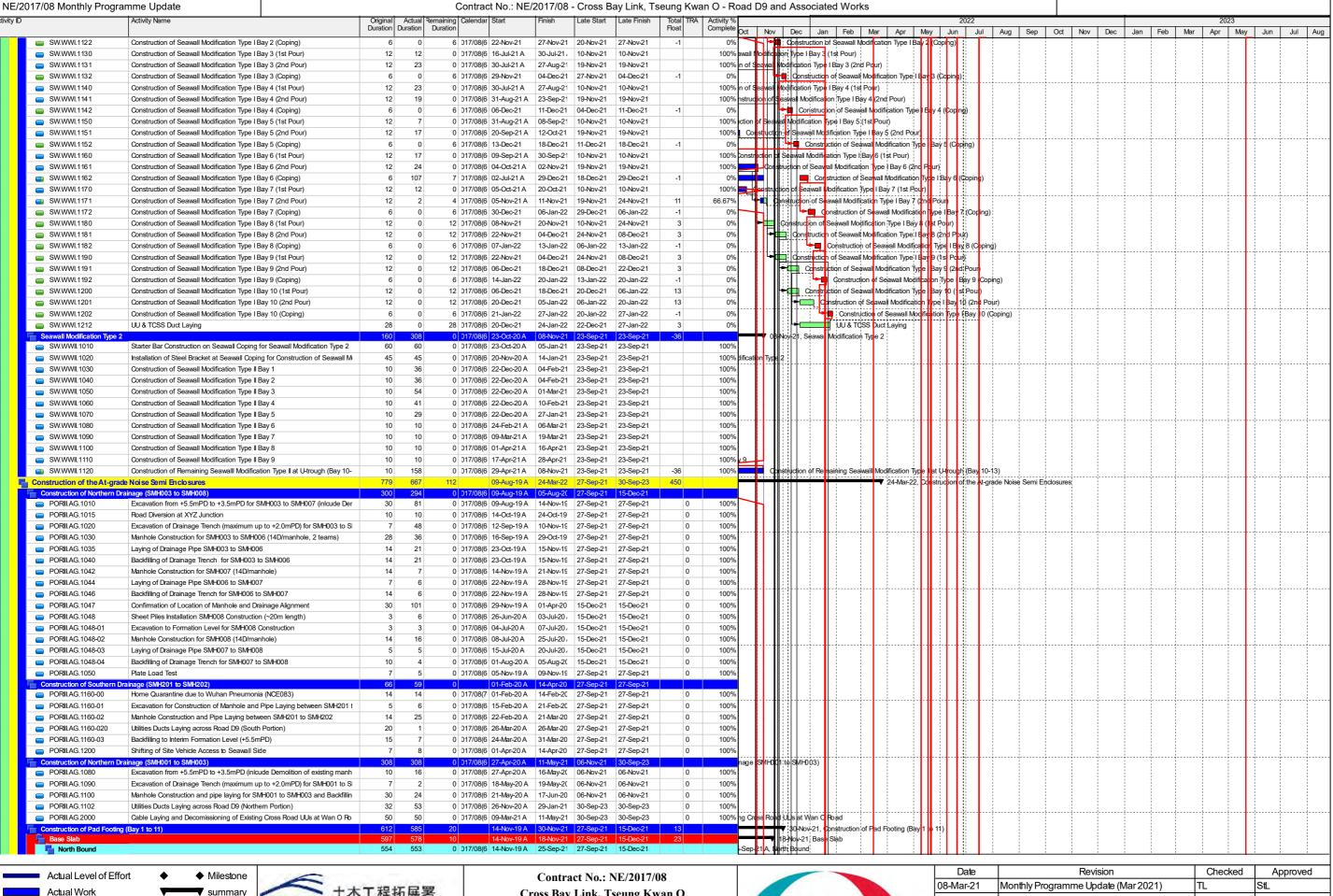














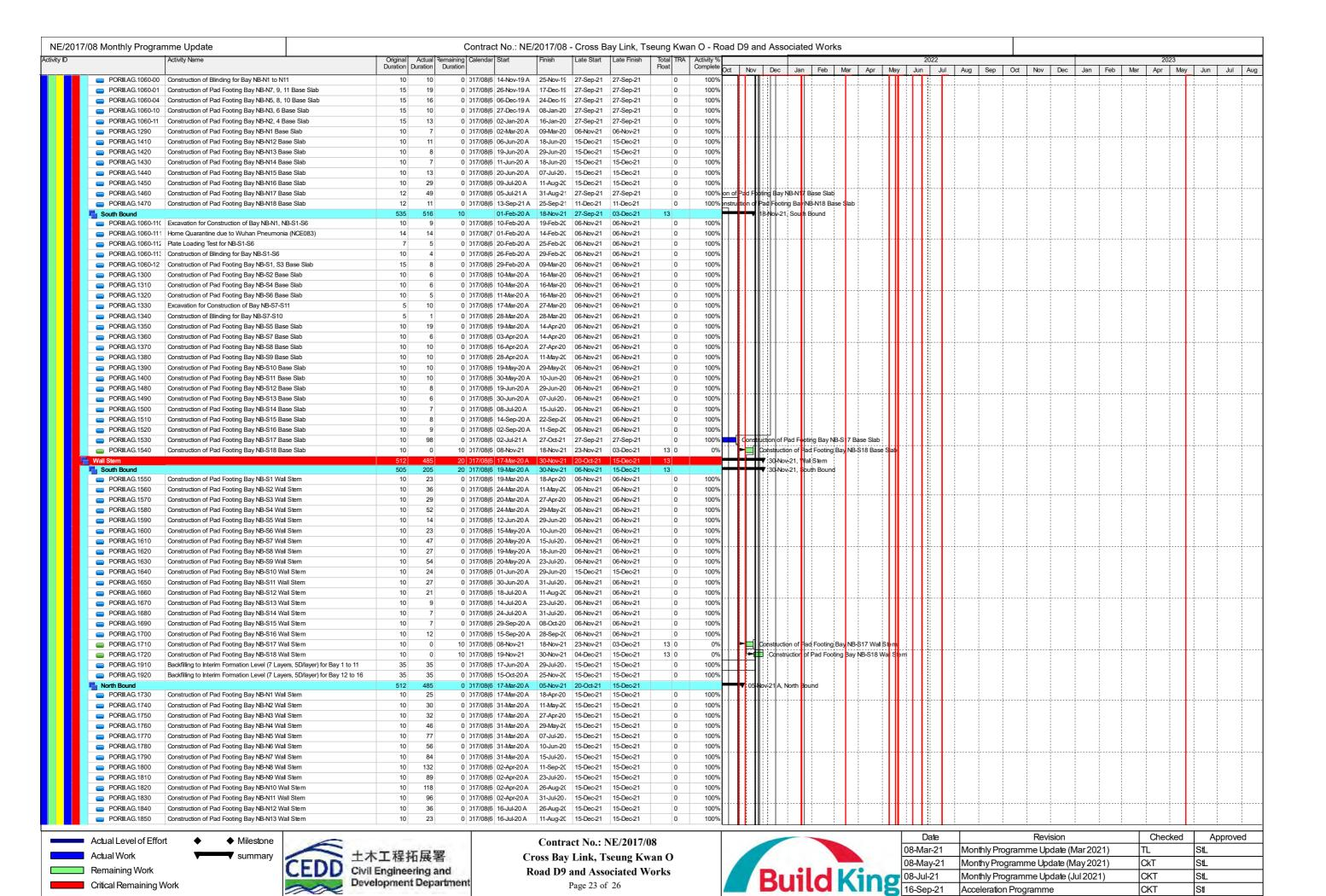
Remaining Work

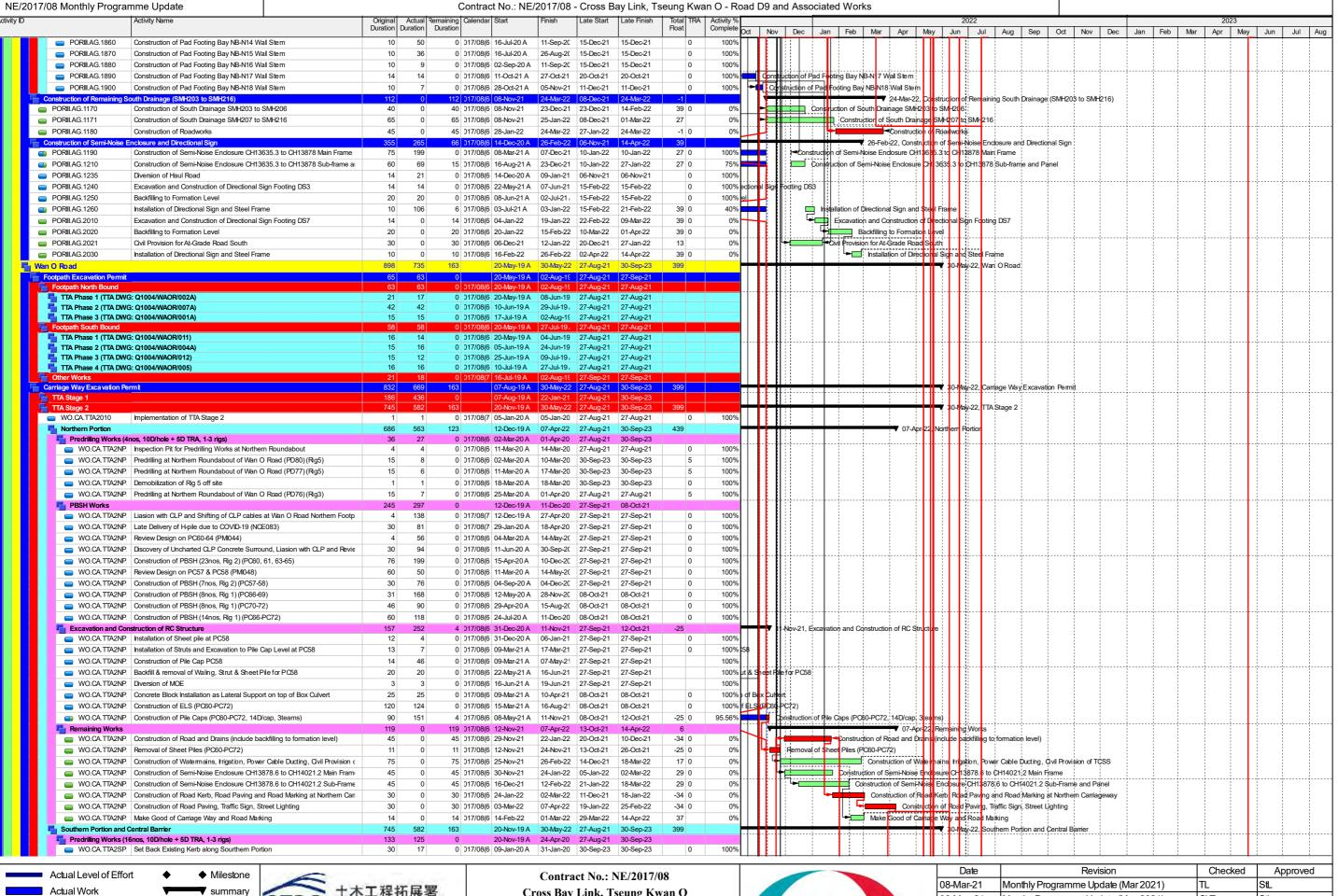
Critical Remaining Work

Cross Bay Link, Tseung Kwan O Road D9 and Associated Works



	Date	Revision	Checked	Approved
	08-Mar-21	Monthly Programme Update (Mar 2021)	TL	StL
	08-May-21	Monthy Programme Update (May 2021)	CkT	StL
•	08-Jul-21	Monthly Programme Update (Jul 2021)	CKT	StL
5	16-Sep-21	Acceleration Programme	CKT	Stl





mmary

Remaining Work

Critical Remaining Work

生木工程拓展署
Civil Engineering and
Development Department

Contract No.: NE/2017/08


Cross Bay Link, Tseung Kwan O

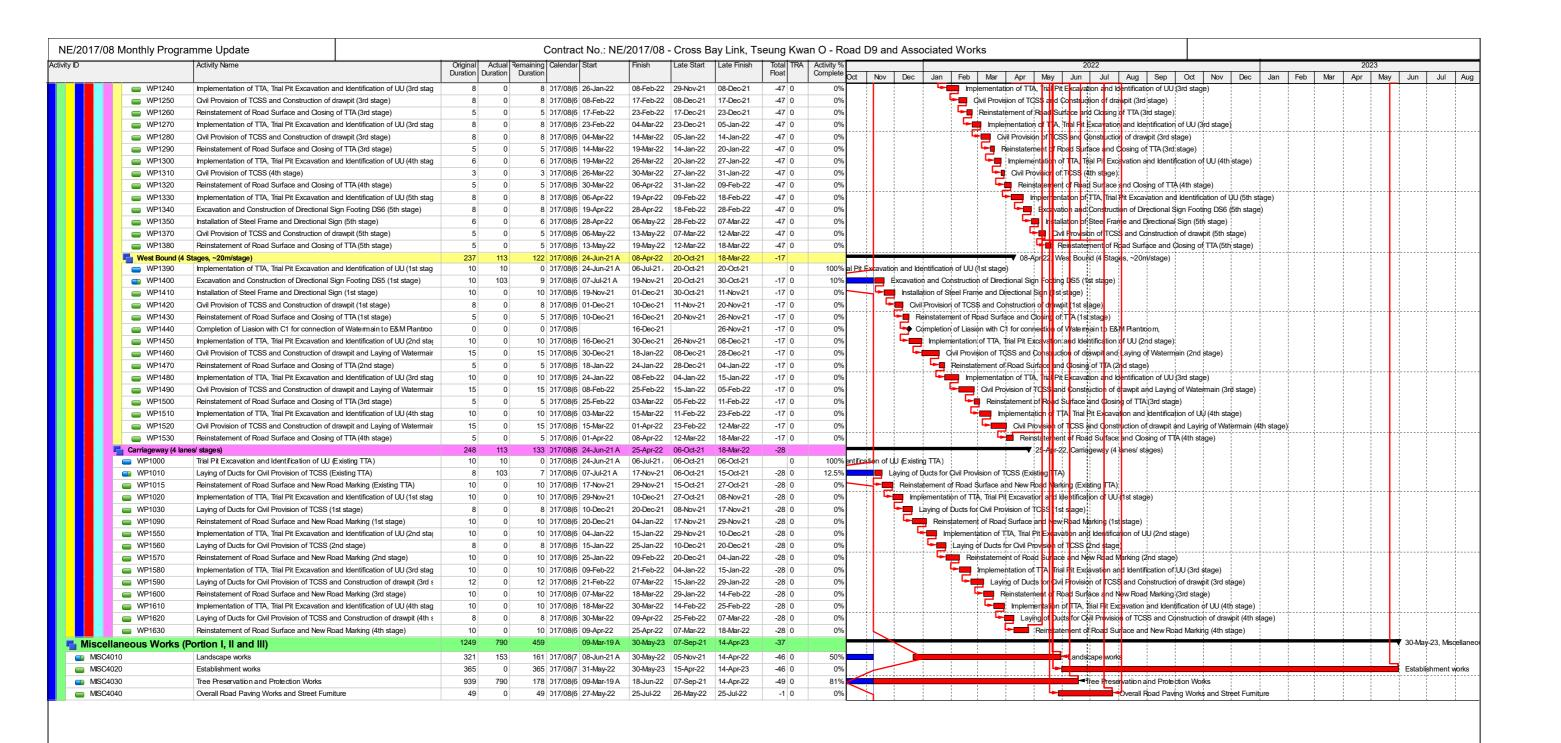
Road D9 and Associated Works

Page 24 of 26



Da	ate	Revision	Checked	Approved
08-Mai	08-Mar-21 Monthly Programme Update (Mar 2021)		TL	StL
08-May	May-21 Monthy Programme Update (May 2021)		CkT	StL
08-Jul-	21 N	Nonthly Programme Update (Jul 2021)	CKT	StL
16-Sep	16-Sep-21 Acceleration Programme		CKT	Stl











Contract No.: NE/2017/08 Cross Bay Link, Tseung Kwan O Road D9 and Associated Works

Page 26 of 26

	08
	08
Build King	08
Duitu King	16
	г

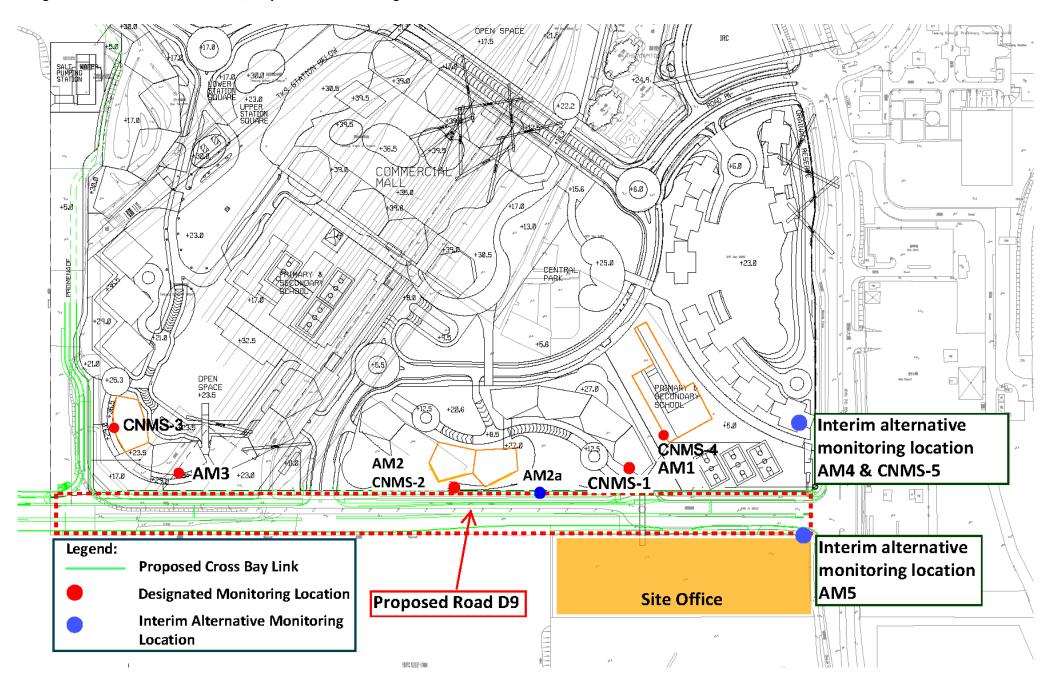
	Date	Revision	Checked	Approved
	08-Mar-21	Monthly Programme Update (Mar 2021)	TL	StL
	08-May-21 Monthy Programme Update (May 2021)		CkT	StL
	08-Jul-21	Monthly Programme Update (Jul 2021)	СКТ	StL
ś	16-Sep-21	Acceleration Programme	скт	Stl

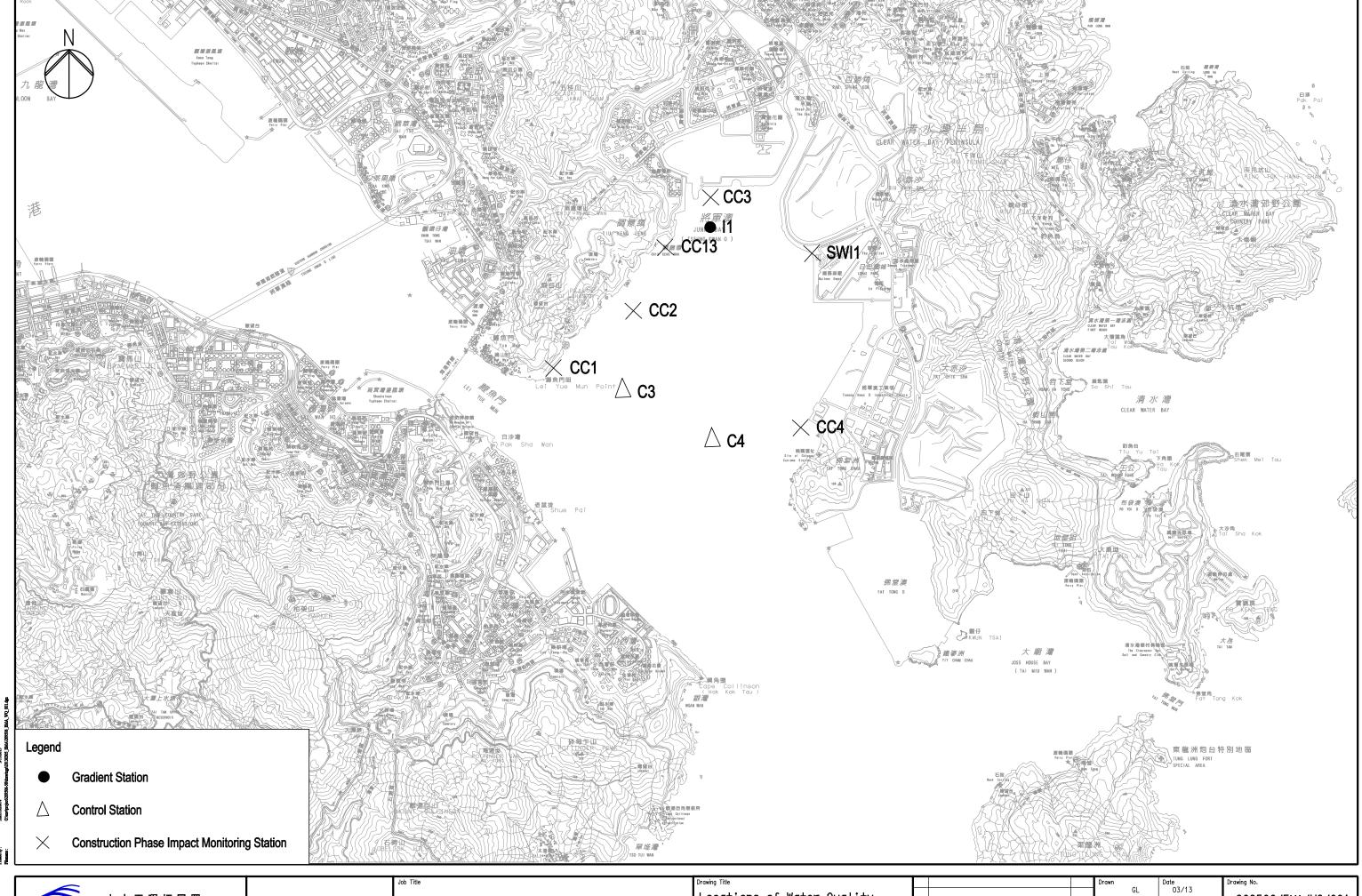


Appendix D

Monitoring Location (Air Quality, Noise and Water Quality)









エイエ性拍展者 Civil Engineering and Development Department ARUP Ove Arup & Partners Hong Kong Limited

Agreement No. CE 43/2008(HY) Cross Bay Link, Tseung Kwan O - Investigation Locations of Water Quality Monitoring Stations

			Drawn		Date	Drawing No.	
				GL	03/13	200500 /544 /W	0./004
С	THIRD ISSUE	03/13	Checked		Approved	209506/EMA/W	u/001
3	SECOND ISSUE	01/13		JP	\$1		
4	FIRST ISSUE	03/11	Scale	4.	70000 (47)	Status	Rev.
ev.	Description	Date		1 :	30000 (A3)	FINAL	C



Appendix E

Event and Action Plan

CEDD Contract Agreement No. EDO/04/2018 - Environmental Team for Cross Bay Link, Tseung Kwan O Event and Action Plan for Air Quality Monitoring



	ACTION					
EVENT	Environmental Team (ET)	Independent Environmental Checker (IEC)	Project Consultant	Contractor		
ACTION LEVEL						
Exceedance for one sample	I. Identify source, investigate the causes of exceedance and propose remedial measures; Inform IEC and Project Consultant; Repeat measurement to confirm finding; Increase monitoring frequency to daily.	Check monitoring data submitted by ET; Check Contractor's working method.	1. Notify Contractor.	Rectify any unacceptable practice; Amend working methods if appropriate.		
Exceedance for	1. Identify source;	Check monitoring data	1. Confirm receipt of	1. Submit proposals for		
two or more consecutive samples	 Inform IEC and Project Consultant; Advise the Project Consultant on the effectiveness of the proposed remedial measures; Repeat measurements to confirm findings; Increase monitoring frequency to daily; Discuss with IEC and Contractor on remedial actions required; If exceedance continues, arrange meeting with IEC and Project Consultant; If exceedance stops, cease additional monitoring. 	submitted by ET; 2. Check Contractor's working method; 3. Discuss with ET and Contractor on possible remedial measures; 4. Advise the ET on the effectiveness of the proposed remedial measures; 5. Supervise Implementation of remedial measures.	notification of exceedance in writing; 2. Notify Contractor; 3. Ensure remedial measures properly implemented.	remedial actions to IEC within 3 working days of notification; 2. Implement the agreed proposals; 3. Amend proposal if appropriate.		

CEDD Contract Agreement No. EDO/04/2018 - Environmental Team for Cross Bay Link, Tseung Kwan O Event and Action Plan for Air Quality Monitoring



	ACTION					
EVENT	Environmental Team (ET)	Independent Environmental Checker (IEC)	Project Consultant	Contractor		
LIMIT LEVEL						
Exceedance for one sample	I. Identify source, investigate the causes of exceedance and propose remedial measures; Inform Project Consultant, Contractor, IEC and EPD; Repeat measurement to confirm finding; Increase monitoring frequency to daily; Assess effectiveness of Contractor's remedial actions and keep IEC, EPD and Project Consultant informed of the results.	1. Check monitoring data submitted by ET; 2. Check Contractor's working method; 3. Discuss with ET and Contractor on possible remedial measures; 4. Advise the Project Consultant on the effectiveness of the proposed remedial measures; 5. Supervise implementation of remedial measures.	Confirm receipt of notification of failure in writing; Notify Contractor; Ensure remedial measures properly implemented.	1. Take immediate action to avoid further exceedance; 2. Submit proposals for remedial actions to IEC within 3 working days of notification; Implement the agreed proposals; 4. Amend proposal if appropriate.		

CEDD Contract Agreement No. EDO/04/2018 Environmental Team for Cross Bay Link, Tseung Kwan O Event and Action Plan for Air Quality Monitoring



	ACTION					
EVENT	Environmental Team (ET)	Independent Environmental Checker (IEC)	Project Consultant	Contractor		
LIMIT LEVEL						
Exceedance for two or more consecutive samples	1. Notify IEC, Project Consultant, Contractor and EPD; 2. Identify source; 3. Repeat measurement to confirm findings; 4. Increase monitoring frequency to daily; 5. Carry out analysis of Contractor's working procedures to determine possible mitigation to be implemented; 6. Arrange meeting with IEC and Project Consultant to discuss the remedial actions to be taken; 7. Assess effectiveness of Contractor's remedial actions and keep IEC, EPD and Project Consultant informed of the results; 8. If exceedance stops, cease additional monitoring.	1. Discuss amongst Project Consultant, ET, and Contractor on the potential remedial actions; 2. Review Contractor's remedial actions whenever necessary to assure their effectiveness and advise the Project Consultant accordingly; 3. Supervise the implementation of remedial measures.	1. Confirm receipt of notification of exceedance in writing; 2. Notify Contractor; 3. In consultation with the IEC, agree with the Contractor on the remedial measures to be implemented; 4. Ensure remedial measures properly implemented; 5. If exceedance continues, consider what portion of the work is responsible and instruct the Contractor to stop that portion of work until the exceedance is abated.	1. Take immediate action to avoid further exceedance; 2. Submit proposals for remedial actions to IEC within 3 working days of notification; 3. Implement the agreed proposals; 4. Resubmit proposals if problem still not under control; 5. Stop the relevant portion of works as determined by the Project Consultant until the exceedance is abated.		

CEDD Contract Agreement No. EDO/04/2018 Environmental Team for Cross Bay Link, Tseung Kwan O Event and Action Plan for Construction Noise Monitoring



	ACTION							
EVENT	Environmental Team (ET)	Independent Environmental Checker (IEC)	Project Consultant	Contractor				
Action Level	 Notify IEC and contractor; Carry out investigation; Report the results of investigation to the IEC, Project Consultant and Contractor; Discuss with the Contractor and formulate remedial measures; Increase monitoring frequency to check mitigation effectiveness. 	1. Review the analysed results submitted by the ET; 2. Review the proposed remedial measures by the Contractor and advise the Project Consultant accordingly; 3. Supervise the implementation of remedial measures.	Confirm receipt of notification of exceedance in writing; 2. Notify Contractor; Require Contractor to propose remedial measures for the analysed noise problem; Ensure remedial measures are properly implemented	Submit noise mitigation proposals to IEC; Implement noise mitigation proposals.				
Limit Level	1. Identify source; 2. Inform IEC, Project Consultant, EPD and Contractor; 3. Repeat measurements to confirm findings; 4. Increase monitoring frequency; 5. Carry out analysis of Contractor's working procedures to determine possible mitigation to be implemented; 6. Inform IEC, Project Consultant and EPD the causes and actions taken for the exceedances; 7. Assess effectiveness of Contractor's remedial actions and keep IEC, EPD and Project Consultant informed of the results; 8. If exceedance stops, cease additional monitoring.	1. Discuss amongst Project Consultant, ET, and Contractor on the potential remedial actions; 2. Review Contractors remedial actions whenever necessary to assure their effectiveness and advise the Project Consultant accordingly; 3. Supervise the implementation of remedial measures.	1. Confirm receipt of notification of exceedance in writing; 2. Notify Contractor; 3. Require Contractor to propose remedial measures for the analysed noise problem; 4. Ensure remedial measures properly implemented; 5. If exceedance continues, consider what portion of the work is responsible and instruct the Contractor to stop that portion of work until the exceedance is abated.	1. Take immediate action to avoid further exceedance; 2. Submit proposals for remedial actions to IEC within 3 working days of notification; 3. Implement the agreed proposals; 4. Resubmit proposals if problem still not under control; 5. Stop the relevant portion of works as determined by the Project Consultant until the exceedance is abated.				

CEDD Contract Agreement No. EDO/04/2018 Environmental Team for Cross Bay Link, Tseung Kwan O Event and Action Plan for Marine Water Quality Monitoring



		ACTION		
EVENT	Environmental Team (ET)	Environmental Team (ET) Independent Environmental Checker (IEC)		Contractor
Action level being exceeded by one sampling day at water sensitive receiver(s)	1. Identify the source(s) of impact by comparing the results with those collected at the gradient stations and the control stations as appropriate; 2. If exceedance is found to be caused by the marine works, repeat <i>in-situ</i> measurement to confirm findings; 3. Inform IEC and contractor; 4. Check monitoring data, all plant, equipment and Contractor's working methods; 5. If exceedance occurs at WSD salt water intake, inform WSD; 6. Discuss mitigation measures with IEC and Contractor; 7. Repeat measurement on next day of exceedance.	1. Discuss mitigation measures with ET and Contractor; 2. Review proposal on mitigation measures submitted by Contractor and advise the Project Consultant accordingly; 3. Assess the effectiveness of the implemented mitigation measures.	Discuss proposed mitigation measures with IEC; Make agreement on the mitigation proposal.	1. Inform the Project Consultant and confirm notification of the non- compliance in writing; 2. Rectify unacceptable practice; 3. Check all plant and equipment; 4. Amend working methods if appropriate; 5. Discuss with ET and IEC and propose mitigation measures to IEC and Project Consultant; 6. Implement the agree mitigation measures.
Action level being exceeded by two or more consecutive sampling days at water sensitive receiver(s)	1. Identify the source(s) of impact by comparing the results with those collected at the gradient stations and the control stations as appropriate; 2. If exceedance is found to be caused by the marine works, repeat <i>in-situ</i> measurement to confirm findings; 3. Inform IEC and contractor; 4. Check monitoring data, all plant, equipment and Contractor's working methods; 5. Discuss mitigation measures with IEC, and Contractor; 6. Ensure mitigation measures are	Discuss mitigation measures with ET and Contractor; Review proposal on mitigation measures submitted by Contractor and advise the Project Consultant accordingly; Assess the effectiveness of the implemented mitigation measures.	Discuss proposed mitigation measures with IEC; Make agreement on the mitigation proposal; Assess the effectiveness of the implemented mitigation measures.	1. Inform the Project Consultant and confirm notification of the noncompliance in writing; 2. Rectify unacceptable practice; 3. Check all plant and equipment and consider changes of working methods; 4. Discuss with ET, IEC and Project Consultant and propose mitigation measures to IEC and Project Consultant within 3 working

CEDD Contract Agreement No. EDO/04/2018 Environmental Team for Cross Bay Link, Tseung Kwan O Event and Action Plan for Marine Water Quality Monitoring



	ACTION								
EVENT	Environmental Team (ET)	Independent Environmental Checker (IEC)	Project Consultant	Contractor					
Limit level	implemented; 7. Prepare to increase the monitoring frequency to daily; 8. If exceedance occurs at WSD salt water intake, inform WSD; 9. Repeat measurement on next day of exceedance. 1. Identify the source(s) of impact by	1.Discuss mitigation	Discuss proposed	days; 5. Implement the agreed mitigation measures. 1. Inform the Project					
being exceeded by one sampling day at water sensitive receiver(s)	comparing the results with those collected at the gradient stations and the control stations as appropriate; 2. If exceedance is found to be caused by the marine works, repeat <i>in-situ</i> measurement to confirm findings; 3. Inform IEC, contractor and EPD 4. Check monitoring data, all plant, equipment and Contractor's working methods; 5. Discuss mitigation measures with IEC, ER and Contractor; 6. Ensure mitigation measures are implemented; 7. If exceedance occurs at WSD salt water intake, inform WSD. 8. ET should contact AFCD if the limit level is exceeded by one sampling day or two or more consecutive sampling days at water sensitive receiver(s).	measures with ET and Contractor; 2. Review proposal on mitigation measures submitted by Contractor and advise the Project Consultant accordingly; 3. Assess the effectiveness of the implemented mitigation measures.	mitigation measures with IEC, ET and Contractor; 2. Request Contractor to critically review the working methods; 3. Make agreement on the mitigation measures to be implemented; 4. Assess the effectiveness of the implemented mitigation measures.	Consultant and confirm notification of the noncompliance in writing; 2. Rectify unacceptable practice; 3. Check all plant and equipment and consider changes of working methods; 4. Discuss with ET, IEC and Project Consultant and submit proposal of mitigation measures to IEC and Project Consultant within 3 working days of notification; 5. Implement the agreed mitigation measures.					
Limit level being exceeded	1. Identify the source(s) of impact by comparing the results with those	1. Discuss mitigation measures with ET and	1. Discuss proposed mitigation measures with	1. Inform the Project Consultant and confirm					
by two or more	collected at the gradient stations and the	Contractor;	IEC, ET and Contractor;	notification of the					

CEDD Contract Agreement No. EDO/04/2018 Environmental Team for Cross Bay Link, Tseung Kwan O Event and Action Plan for Marine Water Quality Monitoring



	ACTION									
EVENT	Environmental Team (ET)	Independent Environmental Checker (IEC)	Project Consultant	Contractor						
consecutive	control stations as appropriate;	2. Review proposal on	2. Request Contractor to	noncompliance in writing;						
sampling days at	2. If exceedance is found to be caused	mitigation measures	critically review the	2. Rectify unacceptable						
water sensitive	by the marine works, repeat <i>in-situ</i>	submitted by Contractor	working methods;	practice;						
receiver(s)	measurement to confirm findings;	and advise the Project	3. Make agreement on the	3. Check all plant and						
	3. Inform IEC, contractor and EPD;	Consultant	mitigation measures to be	equipment and consider						
	4. Check monitoring data, all plant,	accordingly;	implemented;	changes of working methods;						
	equipment and Contractor's working	3. Assess the effectiveness of	4. Assess the effectiveness	4. Discuss with ET, IEC and						
	methods;	the implemented mitigation	of the implemented	Project Consultant and						
	5. Discuss mitigation measures with	measures.	mitigation measures;	submit proposal of mitigation						
	IEC, and Contractor;		5. Consider and instruct, if	measures to IEC and Project						
	6. Ensure mitigation measures are		necessary, the Contractor	Consultant within 3 working						
	implemented;		to slow down or to stop all	days of notification;						
	7. Prepare to increase the monitoring		or part of the marine work	5. Implement the agreed						
	frequency to daily;		until no exceedance of	mitigation measures;						
	8. If exceedance occurs at WSD salt		Limit level.	6. As directed by the						
	water intake, inform WSD;			Engineer, to slow down or to						
	9. Repeat measurement on next day of			stop all or part of the						
	exceedance.			construction activities.						



Appendix F

Impact Monitoring Schedule of the Reporting Month and Coming Month



Impact Monitoring Schedule for the reporting month – January 2022

		Noise Monitoring	Air Quali	ity Monitoring
	Date	(Leq30min)	1-Hour TSP	24-Hour TSP
Sat	1-Jan-22			
Sun	2-Jan-22			
Mon	3-Jan-22			
Tue	4-Jan-22			
Wed	5-Jan-22			✓
Thu	6-Jan-22	✓	✓	
Fri	7-Jan-22			
Sat	8-Jan-22			
Sun	9-Jan-22			
Mon	10-Jan-22			
Tue	11-Jan-22			✓
Wed	12-Jan-22	✓	✓	
Thu	13-Jan-22			
Fri	14-Jan-22			
Sat	15-Jan-22			
Sun	16-Jan-22			
Mon	17-Jan-22			✓
Tue	18-Jan-22	✓	✓	
Wed	19-Jan-22			
Thu	20-Jan-22			
Fri	21-Jan-22			
Sat	22-Jan-22			✓
Sun	23-Jan-22			
Mon	24-Jan-22	✓	✓	
Tue	25-Jan-22			
Wed	26-Jan-22			
Thu	27-Jan-22			
Fri	28-Jan-22			✓
Sat	29-Jan-22		✓	
Sun	30-Jan-22			
Mon	31-Jan-22			✓

✓	Monitoring Day
	Sunday or Public Holiday



Impact Monitoring Schedule for coming month – February 2022

		13. NOISE	Air Qua	lity Monitoring
		MONITORING	14. 1-HOUR TSP	15. 24-HOUR TSP
	Date	(L _{eq} 30min)		
Tue	1-Feb-22			
Wed	2-Feb-22			
Thu	3-Feb-22			
Fri	4-Feb-22	✓	✓	
Sat	5-Feb-22			✓
Sun	6-Feb-22			
Mon	7-Feb-22	✓	✓	
Tue	8-Feb-22			
Wed	9-Feb-22			
Thu	10-Feb-22			
Fri	11-Feb-22			✓
Sat	12-Feb-22		✓	
Sun	13-Feb-22			
Mon	14-Feb-22			
Tue	15-Feb-22			
Wed	16-Feb-22			
Thu	17-Feb-22			✓
Fri	18-Feb-22	✓	✓	
Sat	19-Feb-22			
Sun	20-Feb-22			
Mon	21-Feb-22			
Tue	22-Feb-22			
Wed	23-Feb-22			✓
Thu	24-Feb-22	✓	✓	
Fri	25-Feb-22			
Sat	26-Feb-22			
Sun	27-Feb-22			
Mon	28-Feb-22			

✓	Monitoring Day
	Sunday or Public Holiday



Appendix G

Calibration Certificates of Equipment and Accreditation Laboratory Certificate

TSP SAMPLER CALIBRATION CALCULATION SPREADSHEET

Location: Near Lohas Park Phase 6 Date of Calibration: 3-Jan-22
Location ID: AM2a Next Calibration Date: 3-Mar-22

Name and Model: TISCH HVS Model TE-5170 Technician: Eric

CONDITIONS

Sea Level Pressure (hPa) Temperature (°C) 1021.1 18.3 Corrected Pressure (mm Hg)
Temperature (K)

765.825 291

CALIBRATION ORIFICE

Make-> TISCH
Model-> 5025A
Serial # -> 1612

Qstd Slope -> Qstd Intercept ->

1.99838 -0.00903

CALIBRATION

Plate	H20 (L)	H2O (R)	H20	Qstd	I	IC	LINEAR
No.	(in)	(in)	(in)	(m3/min)	(chart)	corrected	REGRESSION
18	5.50	5.50	11.0	1.690	56	57.51	Slope = 33.0706
13	4.30	4.30	8.6	1.494	50	51.35	Intercept = 1.3194
10	3.60	3.60	7.2	1.368	44	45.18	Corr. coeff. = 0.9975
7	2.20	2.20	4.4	1.070	36	36.97	
5	1.40	1.40	2.8	0.855	29	29.78	

Calculations:

Qstd = 1/m[Sqrt(H20(Pa/Pstd)(Tstd/Ta))-b]

IC = I[Sqrt(Pa/Pstd)(Tstd/Ta)]

Qstd = standard flow rate

IC = corrected chart respones

I = actual chart response

m = calibrator Qstd slope

b = calibrator Qstd intercept

Ta = actual temperature during calibration (deg K

Pstd = actual pressure during calibration (mm Hg

For subsequent calculation of sampler flow:

1/m((I)[Sqrt(298/Tav)(Pav/760)]-b)

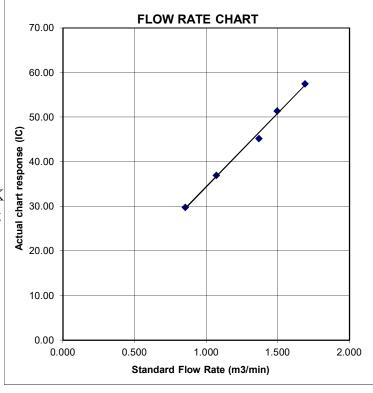
m = sampler slope

b = sampler intercept

I = chart response

Tav = daily average temperature

Pav = daily average pressure



TSP SAMPLER CALIBRATION CALCULATION SPREADSHEET

Location: Junction of Wan Po Road and Wan O Road D

O Road Date of Calibration: 3-Jan-22

Location ID: AM5

Next Calibration Date: 3-Mar-22

Name and Model: TISCH HVS Model TE-5170

Technician: Wai

CONDITIONS

Sea Level Pressure (hPa) Temperature (°C)

1021.1
18.3

Corrected Pressure (mm Hg)
Temperature (K)

765.825 291

CALIBRATION ORIFICE

Make->	TISCH
Model->	5025A
Serial # ->	1612

Qstd Slope -> Qstd Intercept ->

1.99838 -0.00903

CALIBRATION

Plate	H20 (L)	H2O (R)	H20	Qstd	I	IC	LINEAR
No.	(in)	(in)	(in)	(m3/min)	(chart)	corrected	REGRESSION
18	5.80	5.80	11.6	1.735	59	60.59	Slope = 26.1012
13	4.40	4.40	8.8	1.512	52	53.40	Intercept = 14.7109
10	2.50	2.50	5.0	1.141	43	44.16	Corr. coeff. = 0.9979
7	1.70	1.70	3.4	0.941	39	40.05	
5	1.30	1.30	2.6	0.824	35	35.94	

Calculations:

Qstd = 1/m[Sqrt(H20(Pa/Pstd)(Tstd/Ta))-b]

IC = I[Sqrt(Pa/Pstd)(Tstd/Ta)]

Qstd = standard flow rate

IC = corrected chart respones

I = actual chart response

m = calibrator Qstd slope

b = calibrator Qstd intercept

Ta = actual temperature during calibration (deg K

Pstd = actual pressure during calibration (mm Hg

For subsequent calculation of sampler flow:

1/m((I)[Sqrt(298/Tav)(Pav/760)]-b)

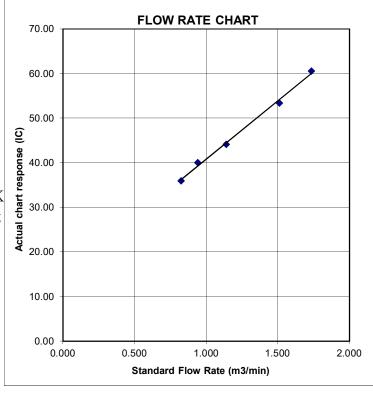
m = sampler slope

b = sampler intercept

I = chart response

Tav = daily average temperature

Pav = daily average pressure





RECALIBRATION DUE DATE:

December 27, 2022

libration

Calibration Certification Information

Cal. Date: December 27, 2021 Rootsmeter S/N: 438320

Ta: 295

°K

Operator: Jim Tisch Pa: 740.4

mm Hg

Calibration Model #: TE-5025A

Calibrator S/N: 1612

Run	Vol. Init (m3)	Vol. Final (m3)	ΔVol. (m3)	ΔTime (min)	ΔP (mm Hg)	ΔH (in H2O)
1	1	2	1	1.3890	3.2	2.00
2	3	4	1	0.9760	6.4	4.00
3	5	6	1	0.8740	7.9	5.00
4	7	8	1	0.8320	8.8	5.50
5	9	10	1	0.6870	12.7	8.00

		Data Tabulat	ion		
Vstd (m3)	Qstd (x-axis)	$\sqrt{\Delta H \left(\frac{Pa}{Pstd}\right) \left(\frac{Tstd}{Ta}\right)}$ (y-axis)	Va	Qa (x-axis)	$\sqrt{\Delta H \left(\text{Ta/Pa} \right)}$ (y-axis)
0.9799	0.7055	1.4029	0.9957	0.7168	0.8927
0.9756	0.9996	1.9841	0.9914	1.0157	1.2624
0.9736	1.1140	2.2183	0.9893	1.1320	1.4114
0.9724	1.1688	2.3265	0.9881	1.1876	1.4803
0.9673	1.4079	2.8059	0.9828	1.4306	1.7853
TO THE	m=	1.99838		m=	1.25135
QSTD	b=	-0.00903	QA	b=	-0.00574
27000	r=	0.99999		r=	0.99999

Calculation	ons	
Vstd= ΔVol((Pa-ΔP)/Pstd)(Tstd/Ta)	Va= ΔVol((Pa-ΔP)/Pa)	
Qstd= Vstd/ΔTime	Qa= Va/ΔTime	
For subsequent flow r	ate calculations:	
Qstd= $1/m\left(\left(\frac{Pa}{\sqrt{\Delta H\left(\frac{Pa}{Pstd}\right)\left(\frac{Tstd}{Ta}\right)}}\right)-b\right)$	Qa= $1/m\left(\left(\sqrt{\Delta H(Ta/Pa)}\right)-t\right)$	

	Standard Conditions
Tstd:	298.15 °K
Pstd:	760 mm Hg
	Key
ΔH: calibrator	manometer reading (in H2O)
ΔP: rootsmete	er manometer reading (mm Hg)
Ta: actual abs	olute temperature (°K)
Pa: actual bar	ometric pressure (mm Hg)
b: intercept	
m: slope	

RECALIBRATION

US EPA recommends annual recalibration per 1998 40 Code of Federal Regulations Part 50 to 51, Appendix B to Part 50, Reference Method for the Determination of Suspended Particulate Matter in the Atmosphere, 9.2.17, page 30

Tisch Environmental, Inc. 145 South Miami Avenue Village of Cleves, OH 45002

www.tisch-env.com

TOLL FREE: (877)263-7610

FAX: (513)467-9009

ALS Technichem (HK) Pty Ltd



ANALYTICAL CHEMISTRY & TESTING SERVICES



SUB-CONTRACTING REPORT

HK2111344 : MR BEN TAM WORK ORDER CONTACT

CLIENT : ACTION UNITED ENVIRONMENT

SERVICES AND CONSULTING

: RM A 20/F., GOLD KING IND BLDG, NO. 35-41 **ADDRESS** SUB-BATCH : 1

> DATE RECEIVED : 17-MAR-2021 TAI LIN PAI ROAD, KWAI CHUNG, N.T. HONG DATE OF ISSUE : 16-APR-2021

KONG

PROJECT NO. OF SAMPLES: 1

CLIENT ORDER

General Comments

Samples(s) was/ were submitted by client. Sample(s) arrived laboratory in ambient condition. The result(s) related only to the item(s) tested.

Sample information (Project name, Sample ID, Sampling date/time, etc.) is provided by client.

Calibration was subcontracted to and analysed by Action United Environmental Services & Consulting.

Signatories

This document has been signed by those names that appear on this report and are the authorised signatories

Sianatories Position

Richard Fung

Managing Director

This is the Final Report and supersedes any preliminary report with this batch number.

All pages of this report have been checked and approved for release.

: HK2111344 WORK ORDER

SUB-BATCH

: 1 : ACTION UNITED ENVIRONMENT SERVICES AND CONSULTING CLIENT

PROJECT



ALS Lab	Client's Sample ID	Sample	Sample Date	External Lab Report No.
ID		Туре		
HK2111344-001	S/N: 456660	AIR	17-Mar-2021	S/N: 456660

Equipment Verification Report (TSP)

Equipment Calibrated:

Type: Laser Dust monitor

Manufacturer: Sibata LD-3B

Serial No. 456660

Equipment Ref: EQ117

Job Order HK2111344

Standard Equipment:

Standard Equipment: Higher Volume Sampler

Location & Location ID: AUES office (calibration room)

Equipment Ref: HVS 018

Last Calibration Date: 13 January 2021

Equipment Verification Results:

Verification Date: 12 March 2021

Hour	Time	Mean Temp °C	Mean Pressure (hPa)	Concentration in mg/m³ (Standard Equipment)	Total Count (Calibrated Equipment)	Count/Minute (Total Count/60min)
2hr01min	09:30 ~ 11:31	22.0	1018.6	0.023	1732	14.3
2hr01min	11:35 ~ 11:36	22.0	1018.6	0.044	2308	19.0
2hr	11:40 ~ 13:40	22.0	1018.6	0.039	1957	16.3

Sensitivity Adjustment Scale Setting (Before Calibration) 615 (CPM)

Sensitivity Adjustment Scale Setting (After Calibration) 615 (CPM)

Linear Regression of Y or X

 Slope (K-factor):
 0.0022

 Correlation Coefficient (R)
 0.9631

 Date of Issue
 15 March 2021

Remarks:

- 1. Strong Correlation (R>0.8)
- 2. Factor 0.0022 should be apply for TSP monitoring

*If R<0.5, repair or re-verification is required for the equipment

0.035			/	
0.025			/	
0.023		/		
0.015		/	y = 0.0022	x-0.0014
0.015	/		$R^2 = 0$	9275

Operator: Fai So Signature: Date: 15 March 2021

QC Reviewer : Ben Tam Signature : Date : 15 March 2021

TSP SAMPLER CALIBRATION CALCULATION SPREADSHEET

Location: Gold King Industrial Building, Kwai Chung Date of Calibration: 13-Jan-21
Location ID: Calibration Room Next Calibration Date: 13-Apr-21

CONDITIONS

Sea Level Pressure (hPa)
Temperature (°C)

1019.8 13.4 Corrected Pressure (mm Hg)
Temperature (K)

764.85 286

CALIBRATION ORIFICE

Make-> TISCH
Model-> 5025A
Calibration Date-> 7-Feb-20

Qstd Slope -> Qstd Intercept -> Expiry Date-> 2.03014 -0.04616 7-Feb-21

CALIBRATION

Plate	H20 (L)	H2O (R)	H20	Qstd	I	IC	LINEAR
No.	(in)	(in)	(in)	(m3/min)	(chart)	corrected	REGRESSION
18	6.3	6.3	12.6	1.812	55	56.28	Slope = 39.9777
13	5.1	5.1	10.2	1.633	49	50.14	Intercept = -15.3902
10	4	4	8.0	1.448	42	42.98	Corr. coeff. = 0.9972
8	2.6	2.6	5.2	1.172	32	32.75	
5	1.8	1.8	3.6	0.979	22	22.51	

Calculations:

Qstd = 1/m[Sqrt(H20(Pa/Pstd)(Tstd/Ta))-b]

IC = I[Sqrt(Pa/Pstd)(Tstd/Ta)]

Qstd = standard flow rate

IC = corrected chart response

I = actual chart response

m = calibrator Qstd slope

b = calibrator Qstd intercept

Ta = actual temperature during calibration (deg K)

Pstd = actual pressure during calibration (mm Hg)

For subsequent calculation of sampler flow:

1/m((I)[Sqrt(298/Tav)(Pav/760)]-b)

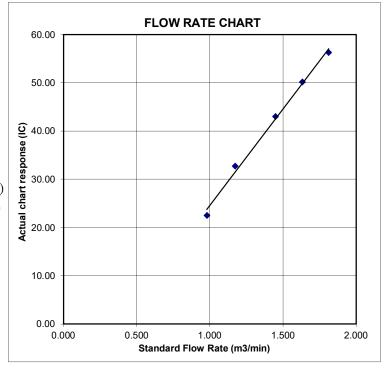
m = sampler slope

b = sampler intercept

I = chart response

Tav = daily average temperature

Pav = daily average pressure



ALS Technichem (HK) Pty Ltd

ALS Laboratory Group

ANALYTICAL CHEMISTRY & TESTING SERVICES



SUB-CONTRACTING REPORT

CONTACT : MR BEN TAM WORK ORDER : HK2111345

CLIENT : ACTION UNITED ENVIRONMENT

SERVICES AND CONSULTING

ADDRESS : RM A 20/F., GOLD KING IND BLDG, NO. 35-41 SUB-BATCH : 1

TAI LIN PAI ROAD, KWAI CHUNG, N.T. HONG

DATE RECEIVED : 17-MAR-2021

DATE OF ISSUE : 16-APR-2021

KONG

PROJECT : NO. OF SAMPLES : 1

CLIENT ORDER :---

General Comments

 Samples(s) was/ were submitted by client. Sample(s) arrived laboratory in ambient condition. The result(s) related only to the item(s) tested.

• Sample information (Project name, Sample ID, Sampling date/time, etc.) is provided by client.

• Calibration was subcontracted to and analysed by Action United Environmental Services & Consulting.

Signatories

This document has been signed by those names that appear on this report and are the authorised signatories

Signatories Position

Richard Fung

Managing Director

This is the Final Report and supersedes any preliminary report with this batch number.

All pages of this report have been checked and approved for release.

: HK2111345 WORK ORDER

SUB-BATCH

: 1 : ACTION UNITED ENVIRONMENT SERVICES AND CONSULTING CLIENT

PROJECT



ALS Lab	Client's Sample ID	Sample Type	Sample Date	External Lab Report No.
וט		Турс		
HK2111345-001	S/N: 456662	AIR	17-Mar-2021	S/N: 456662

Equipment Verification Report (TSP)

Equipment Calibrated:

Type: Laser Dust monitor

Manufacturer: Sibata LD-3B

Serial No. 456662

Equipment Ref: EQ118

Job Order HK2111345

Standard Equipment:

Standard Equipment: Higher Volume Sampler

Location & Location ID: AUES office (calibration room)

Equipment Ref: HVS 018

Last Calibration Date: 13 January 2021

Equipment Verification Results:

Verification Date: 12 March 2021

Hour	Time	Mean Temp °C	Mean Pressure (hPa)	Concentration in mg/m³ (Standard Equipment)	Total Count (Calibrated Equipment)	Count/Minute (Total Count/60min)
2hr01min	09:30 ~ 11:31	22.0	1018.6	0.023	1758	14.5
2hr01min	11:35 ~ 11:36	22.0	1018.6	0.044	2411	19.9
2hr	11:40 ~ 13:40	22.0	1018.6	0.039	1946	16.2

Sensitivity Adjustment Scale Setting (Before Calibration) 591 (CPM)
Sensitivity Adjustment Scale Setting (After Calibration) 591 (CPM)

Linear Regression of Y or X

 Slope (K-factor):
 0.0022

 Correlation Coefficient (R)
 0.9625

 Date of Issue
 15 March 2021

Remarks:

- 1. Strong Correlation (R>0.8)
- 2. Factor 0.0022 should be apply for TSP monitoring

*If R<0.5, repair or re-verification is required for the equipment

0.045					
0.04			-	/	_
0.035			-/		
0.03			-/-		
0.025		-			
0.02		/		n 0013	
0.015	,	/		2x - 0.0012 0.9264	
0.01	_/		.,,	mercs.	
0.005	/				
0 4					
0	5.	10	15	20	25

Operator: Fai So Signature: Date: 15 March 2021

QC Reviewer : Ben Tam Signature : Date : 15 March 2021

TSP SAMPLER CALIBRATION CALCULATION SPREADSHEET

Location: Gold King Industrial Building, Kwai Chung Date of Calibration: 13-Jan-21
Location ID: Calibration Room Next Calibration Date: 13-Apr-21

CONDITIONS

Sea Level Pressure (hPa)
Temperature (°C)

1019.8 13.4 Corrected Pressure (mm Hg)
Temperature (K)

764.85 286

CALIBRATION ORIFICE

Make-> TISCH
Model-> 5025A
Calibration Date-> 7-Feb-20

Qstd Slope -> Qstd Intercept -> Expiry Date-> 2.03014 -0.04616 7-Feb-21

CALIBRATION

Plate	H20 (L)	H2O (R)	H20	Qstd	I	IC	LINEAR
No.	(in)	(in)	(in)	(m3/min)	(chart)	corrected	REGRESSION
18	6.3	6.3	12.6	1.812	55	56.28	Slope = 39.9777
13	5.1	5.1	10.2	1.633	49	50.14	Intercept = -15.3902
10	4	4	8.0	1.448	42	42.98	Corr. coeff. = 0.9972
8	2.6	2.6	5.2	1.172	32	32.75	
5	1.8	1.8	3.6	0.979	22	22.51	

Calculations:

Qstd = 1/m[Sqrt(H20(Pa/Pstd)(Tstd/Ta))-b]

IC = I[Sqrt(Pa/Pstd)(Tstd/Ta)]

Qstd = standard flow rate

IC = corrected chart response

I = actual chart response

m = calibrator Qstd slope

b = calibrator Qstd intercept

Ta = actual temperature during calibration (deg K)

Pstd = actual pressure during calibration (mm Hg)

For subsequent calculation of sampler flow:

1/m((I)[Sqrt(298/Tav)(Pav/760)]-b)


m = sampler slope

b = sampler intercept

I = chart response

Tav = daily average temperature

Pav = daily average pressure





Sun Creation Engineering Limited

Calibration & Testing Laboratory

Certificate of Calibration 校正證書

Certificate No.: C216479

證書編號

ITEM TESTED / 送檢項目 (Job No. / 序引編號: IC21-2189)

Date of Receipt / 收件日期: 25 October 2021

Description / 儀器名稱

Sound Level Meter (EQ016)

Manufacturer / 製造商

Rion NL-52

Model No. / 型號 Serial No. / 編號

00464681

Supplied By / 委託者

Action-United Environmental Services and Consulting

Unit A, 20/F., Gold King Industrial Building, 35-41 Tai Lin Pai Road, Kwai Chung, N.T.

TEST CONDITIONS / 測試條件

Temperature / 温度 : (23 ± 2)°C

Relative Humidity / 相對濕度 :

 $(50 \pm 25)\%$

Line Voltage / 電壓 :

TEST SPECIFICATIONS / 測試規範

Calibration check

DATE OF TEST / 測試日期

9 November 2021

TEST RESULTS / 測試結果

The results apply to the particular unit-under-test only.

The results do not exceed manufacturer's specification.

The results are detailed in the subsequent page(s).

The test equipment used for calibration are traceable to National Standards via:

- The Government of The Hong Kong Special Administrative Region Standard & Calibration Laboratory
- Agilent Technologies / Keysight Technologies

- Fluke Everett Service Center, USA

Tested By

測試

K P Cheuk Project Engineer

Certified By

核證

K C/Lee Engineer Date of Issue 簽發日期

10 November 2021

The test equipment used for calibration is traceable to the National Standards as specified in this certificate. This certificate shall not be reproduced except in tall, without the prior written approval of this laboratory

本證書所載校正用之測試器材均可溯源至國際標準。局部複印本設計需先獲本實驗所書而批准。

Sun Creation Engineering Limited - Calibration & Testing Laboratory c/o 4/F, 1 Hing On Lane, Tuen Mun, New Territories, Hong Kong 顧創工程有限公司 - 校正及檢測實驗所 c/o 香港新界屯門興安里一號四樓



Sun Creation Engineering Limited

Calibration & Testing Laboratory

Certificate of Calibration 校正證書

Certificate No.: C216479

證書編號

仪正起盲

- The unit-under-test (UUT) was allowed to stabilize in the laboratory for over 12 hours, and switched on to warm up for over 10 minutes before the commencement of the test.
- 2. Self-calibration was performed before the test.
- 3. The results presented are the mean of 3 measurements at each calibration point.
- 4. Test equipment:

Equipment ID CL280

Description

Certificate No.

CL280 CL281 40 MHz Arbitrary Waveform Generator

C210084

Multifunction Acoustic Calibrator

AV210017

- 5. Test procedure: MA101N.
- 6. Results:
- 6.1 Sound Pressure Level

6.1.1 Reference Sound Pressure Level

	UUT	Setting		Applie	d Value	UUT	IEC 61672			
Range (dB)	Function	Frequency Weighting	Time Weighting	Level (dB)	Freq. (kHz)	Reading (dB)	Class 1 Spec. (dB)			
30 - 130	L_A	A	Fast	94.00	1	93.6	± 1.1			

6.1.2 Linearity

	UU	T Setting	Applie	d Value	UUT		
Range (dB)	Function	Frequency Weighting	Time Weighting	Level (dB)	Freq. (kHz)	Reading (dB)	
30 - 130	LA	A	Fast	94.00	1	93.6 (Ref.)	
			1 1 1	104.00		103.6	
				114.00		113.6	

IEC 61672 Class 1 Spec. : \pm 0.6 dB per 10 dB step and \pm 1.1 dB for overall different.

6.2 Time Weighting

	UUT	Setting		Applie	d Value	UUT	IEC 61672			
Range (dB)	Function	Frequency Weighting	Time Weighting	Level (dB)	Freq. (kHz)	Reading (dB)	Class 1 Spec. (dB)			
30 - 130	L _A	A	Fast	94.00	1	93.6	Ref.			
	Slow			93.6	± 0.3					

The test equipment used for calibration is traceable to the National Standards as specified in this certificate. This certificate shall not be reproduced except in full, without the prior written approval of this laboratory.

本證書所載校正用之測試器材均可溯源至國際標準。局部複印本證書需先獲本實驗所書面批准。

Sun Creation Engineering Limited – Calibration & Testing Laboratory
c/o 4/F, I Hing On Lane, Tuen Mun, New Territories, Hong Kong

鄭創工程有限公司 – 校正及檢測實驗所
c/o 香港新界屯門與安里一號四樓
Tel/電話: (852) 2927 2606 Fax/傳真: (852) 2744 8986 E-mail/電郵: callab@suncreation.com



Sun Creation Engineering Limited

Calibration & Testing Laboratory

Certificate of Calibration 校正證書

Certificate No.: C216479

證書編號

6.3 Frequency Weighting

A-Weighting 6.3.1

	UUT	Setting		Appl	ied Value	UUT	IEC 61672				
Range (dB)	Function	Frequency Time Weighting Weighting		Level (dB)	Freq.	Reading (dB)	Class 1 Spec. (dB)				
30 - 130	0 - 130 L _A		Fast	94.00	63 Hz	67.3	-26.2 ± 1.5 -16.1 ± 1.5 -8.6 ± 1.4 -3.2 ± 1.4				
				1.7	125 Hz	77.4	77.4 -16.1 ± 1.5				
				250 Hz	84.9	(dB) -26.2 ± 1.5 -16.1 ± 1.5 -8.6 ± 1.4 -3.2 ± 1.4 Ref. $+1.2 \pm 1.6$ $+1.0 \pm 1.6$					
					500 Hz	90.4	-3.2 ± 1.4				
					1 kHz	93.6	Ref.				
					2 kHz	94.8	$+1.2 \pm 1.6$				
					4 kHz	94.6	$+1.0 \pm 1.6$				
				8 kHz	92.6	rig Class 1 Spec. (dB) -26.2 \pm 1.5 -16.1 \pm 1.5 -8.6 \pm 1.4 -3.2 \pm 1.4 Ref. +1.2 \pm 1.6 +1.0 \pm 1.6 -1.1 (+2.1; -3.1)					
					16 kHz	85.7	-6.6 (+3.5; -17.0)				

6.3.2 C-Weighting

	UUT	Setting		Appl	ied Value	UUT	IEC 61672			
Range (dB)			Time Weighting	Level (dB)	Freq.	Reading (dB)	Class 1 Spec. (dB)			
30 - 130	L _C	C	Fast	94.00	63 Hz	92.7	-0.8 ± 1.5			
					125 Hz	93.4	-0.2 ± 1.5			
				250 Hz	93.6	0.0 ± 1.4				
					500 Hz	93.6	0.0 ± 1.4			
					1 kHz	93.6	Ref.			
					2 kHz	93.5	-0.2 ± 1.6			
					4 kHz	92.8	-0.8 ± 1.6			
				8 kHz	90.7	-3.0 (+2.1; -3.1)				
					16 kHz	83.7	-8.5 (+3.5; -17.0)			

The test equipment used for calibration is traceable to the National Standards as specified in this certificate. This certificate shall not be reproduced except in full, without the prior written approval of this laboratory.

本證書所載校正用之測試器材均可溯源至國際標準。局部複印本證書需先獲本實驗所書面批准。



Sun Creation Engineering Limited

Calibration & Testing Laboratory

Certificate of Calibration 校正證書

Certificate No.: C216479

證書編號

Remarks: - UUT Microphone Model No.: UC-59 & S/N: 17434

- Mfr's Spec. : IEC 61672 Class 1

- Uncertainties of Applied Value : 94 dB : 63 Hz - 125 Hz : \pm 0.35 dB

250 Hz - 500 Hz : $\pm 0.30 \text{ dB}$ 1 kHz : $\pm 0.20 \text{ dB}$ 2 kHz - 4 kHz : $\pm 0.35 \text{ dB}$ 8 kHz : $\pm 0.45 \text{ dB}$ 16 kHz : $\pm 0.70 \text{ dB}$

104 dB : 1 kHz : \pm 0.10 dB (Ref. 94 dB) 114 dB : 1 kHz : \pm 0.10 dB (Ref. 94 dB)

Note:

Only the original copy or the laboratory's certified true copy is valid.

The values given in this Certificate only relate to the values measured at the time of the test and any uncertainties quoted will not include allowance for the equipment long term drift, variations with environment changes, vibration and shock during transportation, overloading, mis-handling, or the capability of any other laboratory to repeat the measurement. Sun Creation Engineering Limited shall not be liable for any loss or damage resulting from the use of the equipment.

The test equipment used for calibration is traceable to the National Standards as specified in this certificate. This certificate shall not be reproduced except in full, without the prior written approval of this laboratory.

本證書所載校正用之測試器材均可溯源至國際標準+局部複印本證書需先獲本實驗所書面批准。

⁻ The uncertainties are for a confidence probability of not less than 95 %.



Sun Creation Engineering Limited

Calibration & Testing Laboratory

Certificate of Calibration 校正證書

Certificate No.: C216478

證書編號

ITEM TESTED / 送檢項目 (Job No. / 序引編號: IC21-2189)

Date of Receipt / 收件日期: 25 October 2021

Description / 儀器名稱 :

Sound Calibrator (EQ087)

Manufacturer / 製造商

Rion

Model No. / 型號 Serial No. / 編號 NC-74 34657231

Supplied By / 委託者

Action-United Environmental Services and Consulting

Unit A, 20/F., Gold King Industrial Building, 35-41 Tai Lin Pai Road, Kwai Chung, N.T.

TEST CONDITIONS / 測試條件

Temperature / 溫度 : (23 ± 2)°C

Relative Humidity / 相對濕度 : (50 ± 25)%

Line Voltage / 電壓 : ---

TEST SPECIFICATIONS / 測試規範

Calibration check

DATE OF TEST / 測試日期 :

9 November 2021

TEST RESULTS / 測試結果

The results apply to the particular unit-under-test only.

The results do not exceed manufacturer's specification.

The results are detailed in the subsequent page(s).

The test equipment used for calibration are traceable to National Standards via:

- The Government of The Hong Kong Special Administrative Region Standard & Calibration Laboratory
- Agilent Technologies / Keysight Technologies

- Fluke Everett Service Center, USA

Tested By 測試

K P Cheuk

Project Engineer

Certified By 核證

K C Lee Engineer Date of Issue 簽發日期 10 November 2021

The test equipment used for calibration is traceable to the National Standards as specified in this certificate. This certificate shall not be reproduced except in full, without the prior written approval of this laboratory.

本證書所載校正用之測試器材均可溯源至國際標準。局部複印本證書需先獲本實驗所書面批准。

Certificate of Calibration 校正證書

Certificate No.: C216478

證書編號

The unit-under-test (UUT) was allowed to stabilize in the laboratory for over 12 hours before the commencement of the test.

The results presented are the mean of 3 measurements at each calibration point.

3. Test equipment:

> Equipment ID Description Certificate No. Universal Counter C213954 CL130 Multifunction Acoustic Calibrator CL281 AV210017 TST150A Measuring Amplifier C201309

4. Test procedure: MA100N.

5. Results:

Sound Level Accuracy 5.1

UUT	Measured Value	Mfr's Spec. (dB)	Uncertainty of Measured Value
Nominal Value	(dB)		(dB)
94 dB, 1 kHz	94.1	± 0.3	± 0.2

5.2 Frequency Accuracy

UUT Nominal Value	Measured Value	Mfr's	Uncertainty of Measured Value
(kHz)	(kHz)	Spec.	(Hz)
1	1.001	1 kHz ± 1 %	±1

Remark: The uncertainties are for a confidence probability of not less than 95 %.

Note:

Only the original copy or the laboratory's certified true copy is valid.

The values given in this Certificate only relate to the values measured at the time of the test and any uncertainties quoted will not include allowance for the equipment long term drift, variations with environment changes, vibration and shock during transportation, overloading, mis-handling, or the capability of any other laboratory to repeat the measurement. Sun Creation Engineering Limited shall not be liable for any loss or damage resulting from the use of the equipment.

The test equipment used for calibration is traceable to the National Standards as specified in this certificate. This certificate shall not be reproduced except in full, without the prior written approval of this laboratory

本證書所載校正用之測試器材均可溯源至國際標準。局部複印本證書需先獲本實驗所書面批准。



Calibration Certificate for Gas-Pro

Number: CCP/80595

Customer Name:

Tops Instruments Supplies Co.

Address:

Unit 1-5, 20/F., Midas Plaza,

1 Tai Yau Street, Sanpokong, Hong Kong.

Detector Model:

Crowcon Gas-Pro Portable Gas Detector

Serial Number:

548062/01-001

		Alarm Le	vel Settings		
Sensor Type	Measuring Range	Alarm 1	Alarm 2	Test Gas	Result
CH4	0 to 100%LEL	20	40	50%LEL	Passed
CO (Dual Toxic)	0 to 500ppm	30	100	100ppm	Passed
H2S (Dual Toxic)	0 to 100ppm	5	10	25ppm	Passed
O2	0 to 25%vol	19.5	23.5	18.0%vol	Passed
CO2	0 to 5%vol	0.5	1.5	2%vol	Passed

Next Calibration Date: 12th April 2022

Remarks:

- The above equipment has been calibrated in accordance with the methods and procedures set out in Crowcon's LRQA validated ISO9001 quality manual.
- The test equipment used has been calibrated and is traceable to national standards. Standard Calibration gas
 mixtures have been prepared in accordance with BS EN ISO 6145-1-2008. This Gas Detector must be used in
 accordance to the instruction manual.

Authorized Signature

Technical Department

Date: 13th April 2021

FireMark Hong Kong Limited
Flat A, 11/F., Hop Hing Industrial Building, 704 Castle Peak Road, Lai Chi Kok,
Kowloon, Hong Kong.

Tel: (852) 2751 8871 Fax: (852) 2751 8806



Appendix H

Database of Monitoring Results



Air Quality – 24 Hour TSP

All Quali	ty – 27 m	ul 151														
24-hour TSF	P Monitoring	Data for A	M2a													
DATE	SAMPLE NUMBER		APSED TIN	ME		CHAR' EADIN		AVG TEMP	AVG AIR PRESS	STANDARD FLOW RATE	AIR VOLUME	FILTER V		DUST WEIGHT COLLECTED	24-nr 15P	
	NUMBER	INITIAL	FINAL	(min)	MIN	MAX	AVG	(℃)	(hPa)	(m³/min)	(std m ³)	INITIAL	FINAL	(g)	- (µg/m ³)	
5-Jan-22	62432	25237.78	25261.78	1440.00	40	41	40.5	20.4	1017.3	1.20	1723	2.6798	2.7943	0.1145	66	
11-Jan-22	27816	25261.78	25285.78	1440.00	42	42	42.0	15.8	1020.2	1.25	1807	2.7136	2.8729	0.1593	88	
17-Jan-22	27852	25285.78	25309.78	1440.00	41	41	41.0	17.8	1020.7	1.22	1756	2.7103	2.8083	0.0980	56	
22-Jan-22	27596	25309.78	25333.78	1440.00	41	42	41.5	16	1019.9	1.24	1783	2.7220	2.7983	0.0763	43	
28-Jan-22	27868	25333.78	25357.78	1440.00	31	32	31.5	15.6	1020.4	0.93	1341	2.7096	2.7553	0.0457	34	
31-Jan-22	27867	25357.78	25381.78	1440.00	29	30	29.5	16.2	1020.6	0.87	1251	2.6871	2.7163	0.0292	23	
24-hour TSF	Monitoring	Data for A	M5													
DATE	SAMPLE NUMBER		APSED TIN	МE	R	CHAR' EADIN	IG	AVG TEMP	AVG AIR PRESS	STANDARD FLOW RATE	AIR VOLUME	(g	FILTER WEIGHT DUST WEIGHT (g) COLLECTED		24-hr TSP (μg/m³)	
	NOWIDER	INITIAL	FINAL	(min)	MIN	MAX	AVG	(℃)	(hPa)	(m³/min)	(std m ³)	INITIAL	FINAL	(g)	(μg/III)	
5-Jan-22	62431	18880.89	18904.89	1440.00	45	46	45.5	20.4	1017.3	1.20	1723	2.6899	2.8794	0.1895	110	
11-Jan-22	27817	18904.89	18928.89	1440.00	45	45	45.0	15.8	1020.2	1.19	1719	2.7000	2.8482	0.1482	86	
17-Jan-22	27848	18928.89	18952.89	1440.00	45	46	45.5	17.8	1020.7	1.21	1739	2.7174	2.9350	0.2176	125	
22-Jan-22	27824	18952.89	18976.89	1440.00	40	42	41.0	17.3	1014.3	1.03	1481	2.7123	2.7714	0.0591	40	
28-Jan-22	27866	18976.89	19000.89	1440.00	44	45	44.5	18.8	1016.3	1.16	1673	2.7033 2.8678		0.1645	98	
31-Jan-22	27905	19000.89	19024.89	1440.00	39	40	39.5	14.6	1019.2	0.98	1413	2.7887	2.8195	0.0308	22	



Construction Noise

Construct	1011 1 11	OIDC																		
Daytime No	ise Mea	asureme	ent Resu	ılts (dB)	at CNI	MS1														
	Start	1st	Leq (5n	nin)	2nd	Leq (5n	nin)	3rd	Leq (5r	nin)	4th	Leq (5r	nin)	5th	Leq (5n	nin)	6th	Leq (5n	nin)	
Date	Start Time	Leq,	L10,	L90,	Leq,	L10,	L90,	Leq,	L10,	L90,	Leq,	L10,	L90,	Leq,	L10,	L90,	Leq,	L10,	L90,	Leq30min, dB(A)
	Time	dB(A)	dB(A)	dB(A)	dB(A)	dB(A)	dB(A)	dB(A)	dB(A)	dB(A)	dB(A)	dB(A)	dB(A)	dB(A)	dB(A)	dB(A)	dB(A)	dB(A)	dB(A)	
6-Jan-22	15:00	67.8	71.0	60.5	64.0	66.0	60.5	65.9	69.0	60.0	63.5	67.0	56.5	65.1	67.5	59.5	66.1	68.0	61.0	65.6
12-Jan-22	11:28	61.6	63.7	58.4	63.7	66.6	59.5	64.9	68.0	60.0	63.0	65.2	59.3	66.3	72.2	60.6	64.0	65.8	59.8	64.2
18-Jan-22	15:35	65.1	67.0	62.0	64.6	67.0	61.0	65.9	67.5	62.5	68.2	70.5	63.0	67.2	69.5	64.0	66.3	69.0	61.5	66.4
24-Jan-22	10:12	66.1	68.5	59.5	63.4	64.5	58.5	69.3	74.5	59.5	71.4	75.0	59.5	72.2	74.5	60.5	70.9	74.5	61.5	69.8
Daytime No	time Noise Measurement Results (dB) at CNMS2																			
	C44	1st	Leq (5n	nin)	2nd Leg (5min)		nin)	3rd	Leq (5r	nin)	4th	Leq (5r	nin)	5th	Leq (5n	nin)	6th	Leq (5n	nin)	
Date	Start Time	Leq,	L10,	L90,	Leq,	L10,	L90,	Leq,	L10,	L90,	Leq,	L10,	L90,	Leq,	L10,	L90,	Leq,	L10,	L90,	Leq30min, dB(A)
	1 ime		dB(A)	dB(A)		dB(A)	dB(A)	dB(A)	dB(A)	dB(A)	dB(A)	dB(A)	dB(A)		dB(A)	dB(A)	dB(A)	dB(A)	dB(A)	
6-Jan-22	14:25	61.2	63.5	58.5	62.8	64.5	59.0	62.8	63.5	61.5	62.2	63.0	60.5	61.9	63.0	59.5	65.1	63.5	58.0	62.9
12-Jan-22	10:20	57.9	59.0	52.8	56.8	58.2	52.8	59.4	63.2	53.5	58.5	63.1	52.1	54.9	57.3	51.3	53.8	56.0	50.6	57.3
18-Jan-22	16:15	65.7	67.0	64.5	65.9	66.5	65.0	65.5	66.0	65.0	62.5	65.5	53.0	58.4	59.0	52.0	55.0	56.0	52.0	63.7
24-Jan-22	9:47	59.4	60.5	56.5	58.7	60.0	56.5	59.3	59.0	55.0	58.9	60.0	56.5	58.4	59.5	56.0	59.3	61.5	56.0	59.0
Daytime No	ise Mea	asureme	ent Resu	ılts (dB)	at CNI	MS5														
	G4 4	1st	Leq (5n	nin)	2nd	Leq (5r	nin)	3rd Leq (5min)		4th	Leq (5r	nin)	5th	Leq (5n	nin)	6th	Leq (5n	nin)		
Date	Start	Leq,	L10,	L90,	Leq,	L10,	L90,	Leq,	L10,	L90,	Leq,	L10,	L90,	Leq,	L10,	L90,	Leq,	L10,	L90,	Leq30min, dB(A)
	Time	dB(A)	dB(A)	dB(A)	dB(A)	dB(A)		dB(A)	dB(A)	dB(A)	dB(A)	dB(A)	dB(A)	dB(A)	dB(A)	dB(A)	dB(A)	dB(A)	dB(A)	• , , ,
6-Jan-22	13:40	64.4	66.5	59.5	65.3	68.0	60.0	64.3	66.0	61.5	64.5	67.5	60.0	65.2	68.0	59.5	63.6	66.0	59.5	64.6
12-Jan-22	10:53	59.7	62.3	55.5	59.3	61.3	56.2	58.8	60.8	55.8	58.7	62.1	55.1	60.1	62.6	56.5	57.1	59.3	54.6	59.0
18-Jan-22	14:02	64.4	66.5	59.5	65.3	68.0	60.0	64.3	66.0	61.5	64.5	67.5	60.0	65.2	68.0	59.5	63.6	66.0	59.5	64.6
24-Jan-22	9:02	59.7	62.5	56.5	60.9	64.0	56.5	58.7	62.0	55.5	59.8	62.5	55.5	60.6	63.5	56.0	60.4	63.5	55.0	60.1

	Landfill Gas Monitoring Results (Wan O Road)												
Monitoring						thane (%)			xygen (%)			on Dioxide (%	
Location	Date	Time	Weather	Temperature (°C)		Action	Limit	Measurement	Action	Limit	Measurement	Action	Limit
	02/01/2022	0.00	0	1.7	Result	Level	Level	Result	Level	Level	Result	Level	Level
	03/01/2022	8:30	Sunny	17 21	0	10	20	20.7	19	18	0	0.5	1.5
	03/01/2022 04/01/2022	14:00	C	17	0	10	20	20.7	19	18	0	0.5	1.5
	04/01/2022	8:30	Sunny	22		10	20	20.7	19	18	0	0.5	1.5
	05/01/2022	14:00 8:30	Cloudy	18	0	10	20	20.7 20.8	19	18	0	0.5	1.5
	05/01/2022	8:30 14:00	Cloudy	24	0	10 10	20	20.8	19 19	18 18	0	0.5 0.5	1.5 1.5
	06/01/2022	8:30	Cloudy	18	0	10	20	20.8	19	18	0	0.5	1.5
	06/01/2022	14:00	Cloudy	24	0	10	20	20.8	19	18	0	0.5	1.5
	07/01/2022	8:30		17	0	10	20	20.8	19	18	0		1.5
	07/01/2022	14:00	Cloudy	21	0	10	20	20.8	19	18	0		1.5
	08/01/2022	8:30		16	0	10	20	20.7	19	18	0	0.5	1.5
	08/01/2022	14:00	Sunny	20	0	10	20	20.7	19	18	0	0.5	1.5
	10/01/2022	14:00		17	0	10	20	20.8	19	18	0		1.5
	10/01/2022	8:30	Sunny	21	0	10	20	20.7	19	18	0		1.5
	11/01/2022	8:30	_	14	0	10	20	20.7	19	18	0	0.5	1.5
	11/01/2022	14:00	Sunny	19	0	10	20	20.7	19	18	0	0.5	1.5
	12/01/2022	8:30		15	0	10	20	20.7	19	18	0		1.5
	12/01/2022	14:00	Sunny	18	0	10	20	20.7	19	18	0	0.0	1.5
	13/01/2022	8:30		16	0	10	20	20.5	19	18	0	0.5	1.5
	13/01/2022	14:00	Sunny	19	0	10	20	20.4	19	18	0	0.5	1.5
	14/01/2022	8:30		15	0	10	20	20,6	19	18	0	0.5	1.5
	14/01/2022	14:00	Sunny	17	0	10	20	20.7	19	18	0		1.5
	15/01/2022	8:30	Cloudy	17	0	10	20	20.7	19	18	0		1.5
	15/01/2022	14:00	Cloudy	20	0	10	20	20.7	19	18	0	0.5	1.5
W 0 D 1	17/01/2022	8:30	Cloudy	17	0	10	20	21	19	18	0	0.5	1.5
Wan O Road	17/01/2022	14:00	Cloudy	18	0	10	20	20.7	19	18	0	0.5	1.5
	18/01/2022	8:30	Sunny	15	0	10	20	20.7	19	18	0	0.5	1.5
	18/01/2022	14:00	Sullily	18	0	10	20	20.7	19	18	0	0.5	1.5
	19/01/2022	8:30	Sunny	15	0	10	20	20.7	19	18	0	0.5	1.5
	19/01/2022	14:00	Sumy	20	0	10	20	20.7	19	18	0	0.5	1.5
	20/01/2022	8:30	Cloudy	15	0	10	20	20.7	19	18	0	0.5	1.5
	20/01/2022	14:00	Cloudy	20	0	10	20	20.8	19	18	0	0.5	1.5
	21/01/2022	8:30	Cloudy	17	0	10	20	20.6	19	18	0	0.5	1.5
	21/01/2022	14:00	Dioday	20	0	10	20	21	19	18	0	0.5	1.5
	22/01/2022	8:30	Cloudy	17	0	10	20	20.3	19	18	0	0.5	1.5
	22/01/2022	14:00		18	0	10	20	20.7	19	18	0	0.5	1.5
	24/01/2022	8:30	Cloudy	19	0	10	20	20.7	19	18	0	0.5	1.5
	24/01/2022	14:00		22	0	10	20	20.7	19	18	0	0.5	1.5
	25/01/2022	8:00	Cloudy	18	0	10	20	20.6	19	18	0	0.0	1.5
	25/01/2022	14:00		21	0	10	20	20.6	19	18	0	0.5	1.5
	26/01/2022	8:30	Sunny	18	0	10	20	20.7	19	18	0	0.5	1.5
	26/01/2022	14:00		21	0	10	20	20.7	19	18	0	0.5	1.5
	27/01/2022	8:30	Sunny	18	0	10	20	20.7	19	18	0	0.0	1.5
	27/01/2022	14:00		22	0	10	20	20.7	19	18	0	0.0	1.5
	28/01/2022	8:30	Sunny	18 20	0	10	20	20.7	19	18	0	0.5	1.5
	28/01/2022	14:00			0	10	20	20.7	19	18	0	0.5	1.5
	29/01/2022 29/01/2022	8:30	Cloudy	16 20	0	10	20	20.7	19	18	0	0.10	1.5
	31/01/2022	14:00		14	0	10	20	20.7	19	18	0	0.0	1.5
		8:30	Sunny		0	10	20	20.7	19	18	0		1.5
	31/01/2022	14:00		16	0	10	20	20.7	19	18	0	0.5	1.5

Remark:

Parameter	Criteria	Measurement
Ovugan	Action Level	< 19%
Oxygen	Limit Level	< 18%
Methane	Action Level	> 10% LEL (> 0.5% v/v)
Methane	Limit Level	> 20% LEL (>1% v/v)
Carbon	Action Level	> 0.5%
Dioxide	Limit Level	> 1.5%





Appendix I

Graphical Plots of Monitoring Results



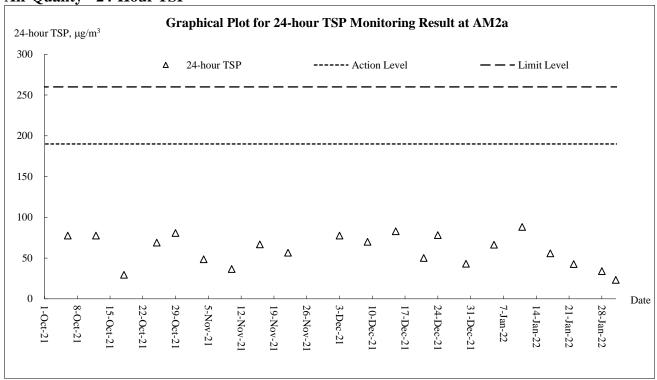
Air Quality - 1 Hour TSP

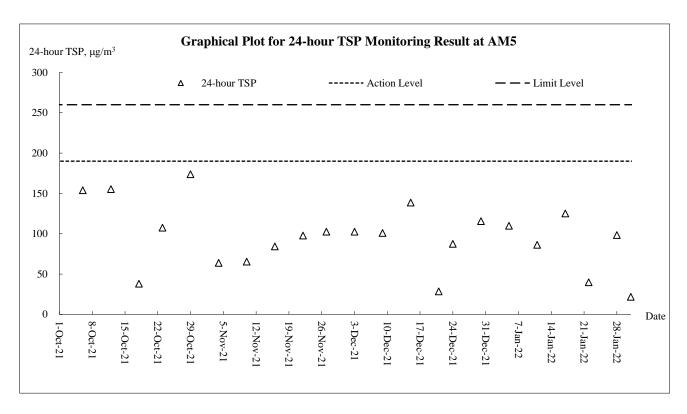






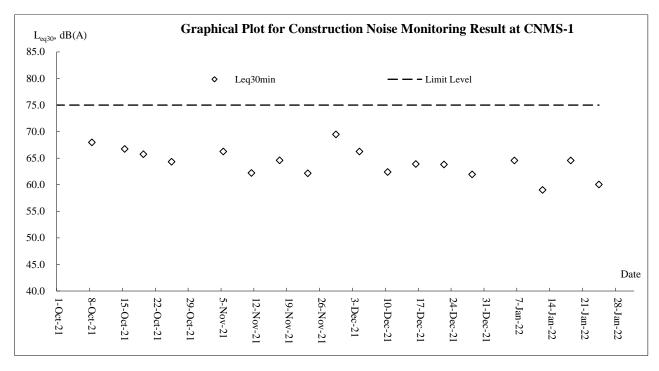
Air Quality - 24-Hour TSP

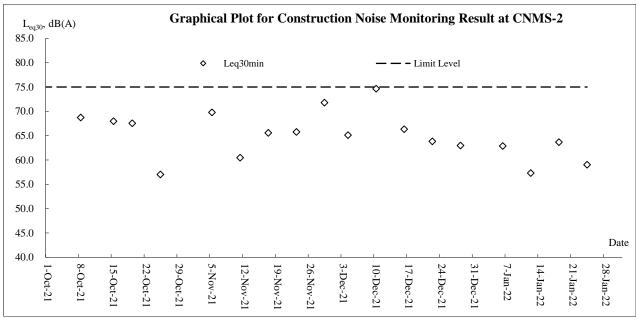




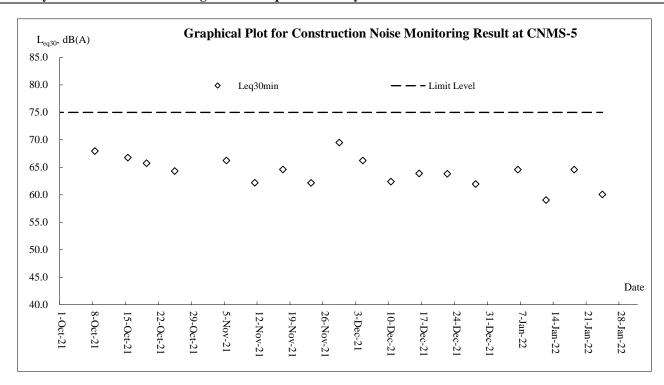


Construction Noise











Appendix J

Meteorological Data



				Ts	seung Kv	van O Station	<u> </u>
Date		Weather	Total Rainfall (mm)	Mean Air Temp. (°C)	Wind Speed (km/h)	Mean Relative Humidity (%)	Wind Direction (degree)
1-Jan-22	Sat	Sunny periods in the afternoon.	0	16.8	7	69	N/NE
2-Jan-22	Sun	Moderate to fresh easterly winds	0	18.5	6.2	71	N/NE
3-Jan-22	Mon	Becoming cloudy tonight.	0	18.2	8	75	E/NE
4-Jan-22	Tue	Mainly fine and dry in the afternoon.	0	18.7	7	74	E/NE
5-Jan-22	Wed	Mainly cloudy tonight.	Trace	21.1	6.2	73	E/NE
6-Jan-22	Thu	Moderate to fresh east to northeasterly winds.	0	20.7	6.2	74.7	E/NE
7-Jan-22	Fri	Mainly cloudy.	Trace	18.9	6.7	76.7	E/NE
8-Jan-22	Sat	Sunny intervals in the afternoon.	0	17.5	6.5	75	E/NE
9-Jan-22	Sun	Moderate east to northeasterly winds.	0	17.8	5	78.2	E/NE
10-Jan-22	Mon	Cool in the morning.	0	18.4	7	74.7	E/NE
11-Jan-22	Tue	Fine and dry. Moderate to fresh northerly winds	1.2	16	11	69.5	E/NE
12-Jan-22	Wed	Mainly cloudy and cool in the morning	0	15.4	7.5	70.7	N/NE
13-Jan-22	Thu	Becoming fine and dry in the afternoon.	Trace	17.4	6.2	64.5	E/NE
14-Jan-22	Fri	Mainly cloudy.	0	15.5	8.0	67.5	E/NE
15-Jan-22	Sat	Moderate north to northeasterly winds.	0	18.2	7.7	71.0	E/NE
16-Jan-22	Sun	Sunny periods during the day.	0	19.4	6.7	75.5	N/NE
17-Jan-22	Mon	Moderate to fresh northeasterly winds	0	17.7	8.2	85.5	N/NE
18-Jan-22	Tue	Cool with one or two rain patches tonight.	0.2	17.2	5.5	82.5	E/NE
19-Jan-22	Wed	Mainly Fine. Moderate northeasterly winds.	0	17.4	7.5	70.5	E/NE
20-Jan-22	Thu	Cloudy with a few rain patches.	0	17.5	7	69.2	E/NE
21-Jan-22	Fri	Moderate to fresh easterly winds	0	17.8	10	91.2	NE
22-Jan-22	Sat	Moderate to fresh east to northeasterly winds	0	17.8	7	87	E/NE
23-Jan-22	Sun	Becoming cloudy. Sunny intervals tomorrow.	0.1	19.4	5	85	E/NE
24-Jan-22	Mon	Sunny periods during the day.	1	20.1	5	89.5	E/NE
25-Jan-22	Tue	Moderate to fresh northeasterly winds	0	18.9	8.5	81.5	E/NE
26-Jan-22	Wed	Moderate to fresh easterly winds	Trace	19.3	7.5	83.7	NE
27-Jan-22	Thu	Becoming cloudy tonight.	Trace	19.9	6.7	85.5	NE
28-Jan-22	Fri	Mainly fine and dry in the afternoon.	Trace	18.8	6.7	90	E/NE
29-Jan-22	Sat	Moderate to fresh easterly winds	0.6	19.1	7.7	78.5	E/NE
30-Jan-22	Sun	Sunny periods in the afternoon.	0	16.5	9.2	58.7	E/NE
31-Jan-22	Mon	Moderate to fresh easterly winds	Trace	13.9	8	73.2	E/NE



Appendix K

Waste Flow Table



Contract 1

Monthly Summary Waste Flow Table for 2022 (year)

Name of Person completing the record: <u>Calvin So (EO)</u>

Project : Cr	Project: Cross Bay Link, TKO, Main Bridge and Associated Works Contract No.: NE/2017/07									2017/07	
		Actual Quantit	ies of Inert C&	D Materials Gei	nerated Monthly		Ac	tual Quantities	of C&D Wastes	s Generated Mo	nthly
Month	Total Quantity Generated	Hard Rock and Large Broken Concrete	Reused in the Contract	Reused in other Projects	Disposed as Public Fill	Imported Fill	Metals	Paper/ cardboard packaging	Plastics (see Note 3)	Chemical Waste	Others, e.g. general refuse
	(in '000m ³)	(in '000m ³)	(in '000m ³)	(in '000m ³)	(in '000m ³)	(in '000m ³)	(in '000 kg)	(in '000kg)	(in '000kg)	(in '000kg)	(in '000 m ³)
Jan	0.162	0.000	0.000	0.000	0.162	0.000	0.000	0.171	0.000	0.000	0.768
Feb	0.000	0.000	0.000	0.000	0.000	0.000	0.000	0.000	0.000	0.000	0.000
Mar	0.000	0.000	0.000	0.000	0.000	0.000	0.000	0.000	0.000	0.000	0.000
Apr	0.000	0.000	0.000	0.000	0.000	0.000	0.000	0.000	0.000	0.000	0.000
May	0.000	0.000	0.000	0.000	0.000	0.000	0.000	0.000	0.000	0.000	0.000
Jun	0.000	0.000	0.000	0.000	0.000	0.000	0.000	0.000	0.000	0.000	0.000
Sub-total	0.162	0.000	0.000	0.000	0.162	0.000	0.000	0.171	0.000	0.000	0.768
Jul	0.000	0.000	0.000	0.000	0.000	0.000	0.000	0.000	0.000	0.000	0.000
Aug	0.000	0.000	0.000	0.000	0.000	0.000	0.000	0.000	0.000	0.000	0.000
Sep	0.000	0.000	0.000	0.000	0.000	0.000	0.000	0.000	0.000	0.000	0.000
Oct	0.000	0.000	0.000	0.000	0.000	0.000	0.000	0.000	0.000	0.000	0.000
Nov	0.000	0.000	0.000	0.000	0.000	0.000	0.000	0.000	0.000	0.000	0.000
Dec	0.000	0.000	0.000	0.000	0.000	0.000	0.000	0.000	0.000	0.000	0.000
Total	0.162	0.000	0.000	0.000	0.162	0.000	0.000	0.171	0.000	0.000	0.768

Note:

- 2. For inert portion of C&D material, assume 6 m³ per each full-filled dump truck.
- 3. All values are round off to the third decimal places.

^{1.} For non-inert portion of C&D material, assume the density of 1 m³ general refuse is equal to 200 kg.



Contract 2

Monthly Summary Waste Flow Table for 2022 Year

		Actual Qua	ntities of Inert C&I) Materials Generat	ed Monthly			Actual Quantities	of C&D Wastes Go	enerated Monthly	
Month	Total Quantity Generated	Hard Rock and Large Borken Concrete	Reused in the Contract	Reused in other Projects	Disposal as Public Fill	Imported Fill	Metals	Paper / Cardboard Packaging	Plastics (See note 3)	Chemical Waste	Other, e.g. general refuse
	[in '000m ³]	[in '000m ³]	[in '000m ³]	[in '000m ³]	[in '000m ³]	[in '000m³]	[in '000kg]	[in '000kg]	[in '000kg]	[in '000kg]	[in '000m ³]
Jan	2.835	0.000	0.000	0.000	2.835	0.530	0.000	0.000	0.000	0.000	0.154
Feb	0.000										
Mar	0.000										
Apr	0.000										
May	0.000										
June	0.000										
SUB- TOTAL	2.835	0.000	0.000	0.000	2.835	0.530	0.000	0.000	0.000	0.000	0.154
Jul	0.000										
Aug	0.000										
Sep	0.000										
Oct	0.000										
Nov	0.000										
Dec	0.000								•		
TOTAL	2.835	0.000	0.000	0.000	2.835	0.530	0.000	0.000	0.000	0.000	0.154

Note: Conversion to 1000m³ for general refuse is weight in 1000kg multiply by 0.002

Conversion to 1000m³ for Inert C&D is weight in 1000kg multiply by 0.0005 Plastics refer to plastic bottles / containers, plastic sheets / foam from packaging material Plastics refer to plastic bottles / containers, plastic sheets / foam from packaging material

Assume the loaded volume of a dump truck for internal inert waste transfer is 17.9 m³



Appendix L

Implementation Record of Water Mitigation Measures in the Reporting Month

Water Quality Mitigation Measures under NE/2017/07 (Contract 1)



Treatment facilities was installed at site to treat the site generated water prior discharge.

Water Quality Mitigation Measures under NE/2017/08 (Contract 2)



Treatment facilities was installed at site to treat the site generated water prior discharge.



Appendix M

Implementation Schedule for Environmental Mitigation Measures



		Objectives of the		Implementation		Requirements
EIA Ref	Environmental Protection Measures/ Mitigation Measures	Recommended Measures & Main Concerns to Address	Location/ Timing	Agent	Stage	and/or Standards to be Achieved
Dust Impa	ct (Contraction Phase)					
S5.5.5.1	Regular watering under good site practice shall be adopted. In accordance with the "Control of Open Fugitive Dust Sources" (USEPA AP-42), watering once per hour on exposed worksites and haul road is recommended to achieve dust removal efficiency of 91.7%.	Good construction site practices to control the dust impact on the nearby sensitive receivers to within the relevant criteria	All construction sites	Contractor	Construction stage	 APCO (Cap. 311); and Air Pollution Control (Construction Dust) Regulation
S5.5.5.3	 The following dust suppression measures shall also be incorporated by the Contractor to control the dust nuisance throughout the construction phase: Any excavated or stockpiled dusty material shall be covered entirely by impervious sheeting or sprayed with water to maintain the entire surface wet and then removed or backfilled or reinstated where practicable within 24 hours of the excavation or unloading; Any dusty materials remaining after a stockpile is removed shall be wetted with water and cleared from the surface of roads; A stockpile of dusty material shall not extend beyond the pedestrian barriers, fencing or traffic cones; The load of dusty materials on a vehicle leaving a construction site shall be covered entirely by impervious sheeting to ensure that the dusty materials do not leak from the vehicle; Where practicable, vehicle washing facilities with high pressure water jet shall be provided at every discernible or designated vehicle exit point. The area where vehicle washing takes place and the road section between the washing facilities and the exit point shall be paved with concrete, bituminous materials or hardcores; When there are open excavation and reinstatement works, hoarding of not less than 2.4m high shall be provided as far as practicable along the site boundary with provision for public crossing. Good site practice shall also be adopted by the Contractor to ensure the conditions of the hoardings are properly maintained throughout the construction period; The portion of any road leading to the construction site that is within 30m of a vehicle entrance or exit shall be kept clear 	Good construction site practices to control the dust impact on the nearby sensitive receivers to within the relevant criteria	All construction sites	Contractor	Construction stage	APCO (Cap. 311); and Air Pollution Control (Construction Dust) Regulation



		Objectives of the		Impler	nentation	Requirements
EIA Ref	Environmental Protection Measures/ Mitigation Measures	Recommended Measures & Main Concerns to Address	Location/ Timing	Agent	Stage	and/or Standards to be Achieved
	 of dusty materials; Surfaces where any pneumatic or power driven drilling, cutting, polishing or other mechanical breaking operation takes place shall be sprayed with water or a dust suppression chemical continuously; Any area that involves demolition activities shall be sprayed with water or a dust suppression chemical immediately prior to, during and immediately after the activities so as to maintain the entire surface wet; Where a scaffolding is erected around the perimeter of a building under construction, effective dust screens, sheeting or netting shall be provided to enclose the scaffolding from the ground floor level of the building, or a canopy should be provided from the first floor level up to the highest level of the scaffolding; Any skip hoist for material transport shall be totally enclosed by impervious sheeting; Exposed earth shall be properly treated by compaction, turfing, hydroseeding, vegetation planting or sealing with latex, vinyl, bitumen, shortcrete or other suitable surface stabiliser within six months after the last construction activity on the construction site or part of the construction site where the exposed earth lies. 					De l'Atmoveu
\$5.5.5.4	For the barging facilities at the site compound, the following good site practice is required: • All road surfaces within the barging facilities shall be paved. • Vehicles should pass through designated wheel wash facilities. • Continuous water spray shall be installed at the loading point.	Good construction site practices to control the dust impact on the nearby sensitive receivers to within the relevant criteria	Site compound	Contractor	Construction stage	 APCO (Cap. 311); and Air Pollution Control (Construction Dust) Regulation
\$5.5.5.5	An audit and monitoring programme during the construction phase should be implemented by the Contractor to ensure that the construction dust impacts are controlled to within the HKAQO. Detailed requirements for the audit and monitoring programmes are given separately in the EM&A manual.	Monitor the 1-Hour and 24-Hr TSP levels at the representative dust monitoring stations to ensure compliance with relevant criteria throughout the construction period	Selected representative dust monitoring station (Drawing no. 209506/EMA/AIR/001)	Contractor	Construction stage	 APCO (Cap. 311); and Air Pollution Control (Construction Dust) Regulation



		Objectives of the		Impler	nentation	Requirements	
EIA Ref	Environmental Protection Measures/ Mitigation Measures	Recommended Measures & Main Concerns to Address	Location/ Timing	Agent	Stage	and/or Standards to be Achieved	
S6.6.4.3	 Good site practice and noise management techniques: Only well-maintained plant shall be operated on-site and the plant shall be serviced regularly during the construction programme; Machines and plant (such as trucks, cranes) that are in intermittent use shall be shut down between work periods or throttled down to a minimum; Plant known to emit noise strongly in one direction, where possible, shall be orientated so that the noise is directed away from nearby NSRs; Silencers or mufflers on construction equipment shall be properly fitted and maintained during the construction works; Mobile plant shall be sited as far away from NSRs as possible and practicable; and Material stockpiles, site office and other structures shall be effectively utilised, where practicable, to screen noise from on-site construction activities. 	To minimize construction noise impact arising from the Project on the affected NSRs	All construction sites	Contractor	Construction stage	• Annex 5, TM-EIAO	
S6.6.4.5-6	Use of quiet powered mechanical equipment and working methods	Reduce noise levels of plant items	All construction sites	Contractor	Construction stage	• Annex 5, TM-EIAO	
S6.6.4.7	Install site hoarding at the site boundaries between noisy construction activities and NSRs	Reduce the construction noise levels at low-level zone of NSRs through partial screening	All construction sites	Contractor	Construction stage	• Annex 5, TM-EIAO	
S6.6.4.8-11	Use of temporary or movable noise barriers and full enclosure for relatively fixed plant source	Screen the noisy plant items to be used at all construction sites	For plant items listed in Table 6.7 and Appendix 6.1 of the EIA report at all construction sites	Contractor	Construction stage	• Annex 5, TM-EIAO	
	Implement a noise monitoring programme under the EM&A manual	Monitor the construction noise levels at the selected representative locations	Selected representative noise monitoring stations (Drawing no. 209506/EMA/NS/001 & 209506/EMA/NS/002)	Contractor	Construction stage	• Annex 5, TM-EIAO	
S6.7.3.1	Partial enclosures along Road D9 and application of low noise surfacing material along CBL and Road D9	To minimize road traffic noise impact arising from the CBL and Road D9 on the affected NSRs	CBL and Road D9 (Drawing no. 209506/EMA/NS/003)	CEDD/ Contractor	During operational stage	• Annex 5, TM-EIAO	



		Objectives of the		Implen	nentation	Requirements
EIA Ref	Environmental Protection Measures/ Mitigation Measures	Recommended Measures &	Location/ Timing	Agent	Stage	and/or Standards to
_		Main Concerns to Address		rigent	Buge	be Achieved
	lity Impact (Contraction Phase)			T =:		
S8.6.4.3	Marine Piling and Pile Excavation Works Marine piling and	To control potential	During marine piling	Contractor	Construction	• TM-EIAO; and
	pile excavation works shall be undertaken in such a manner as	impacts from marine piling	and pile excavation		stage	• WPCO
	to minimize re-suspension of sediments. Standard good	and pile excavation works	works			
	practice measures shall be implemented, including the					
	following requirements:					
	• All marine piling and pile excavation works shall be					
	conducted within a floating single silt curtain.					
	• Mechanical closed grabs (with a size of5m3) shall be					
	designed and maintained to avoid spillage and should seal tightly while being lifted.					
	Barges shall have tight fitting seals to their bottom openings					
	to prevent leakage of material.					
	Any pipe leakages shall be repaired quickly. Plant should not					
	be operated with leaking pipes.					
	• Loading of barges shall be controlled to prevent splashing of					
	dredged material to the surrounding water. Barges shall not					
	be filled to a level which will cause overflow of materials or					
	pollution of water during loading or transportation.					
	• Excess material shall be cleaned from the decks and exposed					
	fittings of barges before the vessel is moved.					
	Adequate freeboard shall be maintained on barges to reduce					
	the likelihood of decks being washed by wave action.					
	• All vessels shall be sized such that adequate clearance is					
	maintained between vessels and the sea bed at all states of					
	the tide to ensure that undue turbidity is not generated by					
	turbulence from vessel movement or propeller wash.					
	• The works shall not cause foam, oil, grease, litter or other					
	objectionable matter to be present in the water within and					
00.6.4.4	adjacent to the works site. Construction Site Runoff	Control motortial system	All construction sites	Contractor	Construction	TM-EIAO; and
S8.6.4.4	In accordance with the Practice Note for Professional Persons	Control potential water quality impacts from	All construction sites	Contractor		• WPCO
	on Construction Site Drainage, Environmental Protection	construction site run-off			stage	WICO
	Department, 1994 (ProPECC PN 1/94), construction phase	construction site fun-off				
	mitigation measures, where appropriate, shall include the					
	following:					
	• The design of efficient silt removal facilities shall be based					
	on the guidelines in Appendix A1 of ProPECC PN 1/94. The					
	on the guidelines in Appendix A1 of ProPECC PN 1/94. The					



		Objectives of the		Impler	nentation	Requirements	
EIA Ref	Environmental Protection Measures/ Mitigation Measures	Recommended Measures & Main Concerns to Address	Location/ Timing	Agent	Stage	and/or Standards to be Achieved	
	detailed design of the sand/silt traps shall be undertaken by the contractor prior to the commencement of construction; Open stockpiles of construction materials (for example, aggregates, sand and fill material) of more than 50m3 shall be covered with tarpaulin or similar fabric during rainstorms. Measures shall be taken to prevent the washing away of construction materials, soil, silt or debris into any marine water bodies; All vehicles and plant shall be cleaned before leaving a construction site to ensure no earth, mud, debris and the like is deposited by them on roads. An adequately designed and sited wheel washing facilities shall be provided at every construction site exit where practicable. Wash-water shall have sand and silt settled out and removed at least on a weekly basis to ensure the continued efficiency of the process. The section of access road leading to, and exiting from, the wheel-wash bay to the public road shall be paved with sufficient backfall toward the wheel-wash bay to prevent vehicle tracking of soil and silty water to public roads and drains; Construction solid waste, debris and rubbish on site shall be collected, handled and disposed of properly to avoid water quality impacts; All fuel tanks and storage areas shall be provided with locks and sited on sealed areas, within bunds of a capacity equal to 110% of the storage capacity of the largest tank to prevent spilled fuel oils from reaching water sensitive receivers nearby; and Regular environmental audit on the construction site shall be carried out in order to prevent any malpractices. Notices shall be posted at conspicuous locations to remind the workers not to discharge any sewage or wastewater into the						
S8.6.4.6	meander, wetlands and fish ponds. Sewage from workforce • Portable chemical toilets and sewage holding tanks shall be provided for handling the construction sewage generated by	Control potential water quality impacts from sewage	All construction sites	Contractor	Construction stage	TM-EIAO; and WPCO	
	the workforce; • A licensed contractor shall be employed to provide						



		Objectives of the		Impler	nentation	Requirements
EIA Ref	Environmental Protection Measures/ Mitigation Measures	Recommended Measures & Main Concerns to Address	Location/ Timing	Agent	Stage	and/or Standards to be Achieved
	appropriate and adequate portable toilets and be responsible for appropriate disposal and maintenance.					
	Monitoring Implement a marine water quality monitoring programme under the EM&A on level of suspended solids (SS) / turbidity and dissolved oxygen (DO) shall be carried out.	Control potential water quality impacts from marine piling and pile excavation works	Selected monitoring stations (Drawing no. 209506/EMA/WQ/001)	Contractor	Construction station	TM-EIAO; and WPCO
S8.7.3.2	Operational phase – Runoff from road surface Proper drainage systems with silt traps and oil interceptors shall be installed, maintained and cleaned at regular intervals.	Control potential water quality impacts from road surface runoff	CBL and Road D9	Contractor	Construction and operational stage	TM-EIAO; and WPCO
Waste Mai	nagement (Contraction Phase)					
S9.5.2	 Good Site Practices Recommendations for good site practices: Nomination of an approved personnel to be responsible for the implementation of good site practices, arrangements for collection and effective deposal to an appropriate facility of all wastes generated at the site; Training of site personnel in proper waste management and chemical handling procedures; Provision of sufficient waste disposal points and regular collection for disposal; Separation of chemical wastes for special handling and appropriate treatment at the Chemical Waste Treatment Centre; Regular cleaning and maintenance programme for drainage systems, sumps and oil interceptors; and Implementation of a recording system for the amount of wastes generated/recycled and disposal sites. 	Good site practices which ensure waste generated during construction phase is properly managed	All construction sites	Contractor	Construction stage	 Waste Disposal Ordinance (Cap. 54); ETWB TCW No. 19/2005



		Objectives of the		Implen	nentation	Requirements
EIA Ref	Environmental Protection Measures/ Mitigation Measures	Recommended Measures &	Location/ Timing	Agent	Stage	and/or Standards to
S9.5.4	 Waste Reduction Measures Recommendations for achieving waste reduction include: On-site reuse of any material excavated as far as practicable; Segregation and storage of different types of waste in different containers, skips or stockpiles to enhance reuse or recycling of material and their proper disposal; Collection of aluminum cans and waste paper by individual collectors during construction should be encouraged. Separately labelled recycling bins should also be provided to segregate these wastes from other general refuse by the workforce; Recycling of any unused chemicals and those with remaining functional capacity as far as possible; Prevention of the potential damage or contamination to the construction materials though proper storage and good site practices; Planning and stocking of construction materials should be made carefully to minimize amount of waste generated avoid unnecessary generation of waste; and Training on the importance of appropriate waste management procedures, including waste reduction, reuse and recycling should be provided to workers. 	Main Concerns to Address To reduce amount of waste generated during construction phase	All construction sites	Agent	Stage Construction stage	• Waste Disposal Ordinance (Cap. 54); • ETWB TCW No. 19/2005
S9.5.5-6	 Storage, Collection and Transportation of Waste Recommendations for proper storage include: Waste such as soil should be handled and stored well to ensure secure containment; Stockpiling area should be provided with covers and water spraying system to prevent materials from being washed away and to reduce wind-blown litter; and Different locations should be designated to stockpile each material to enhance reuse. With respect to the collection and transportation of waste from the construction works, the following is recommended: Remove waste in a timely manner; Employ trucks with cover or enclosed containers for waste transportations; Obtain relevant waste disposal permits from the appropriate 	To reduce the environmental implications of improper storage	All construction sites	Contractor	Construction stage	 Waste Disposal Ordinance (Cap. 54); ETWB TCW No. 19/2005



		Objectives of the		Implementation		Requirements	
EIA Ref	Environmental Protection Measures/ Mitigation Measures	Recommended Measures & Main Concerns to Address	Location/ Timing	Agent	Stage	and/or Standards to be Achieved	
	authorities; andDisposal of waste should be done at licensed waste disposal facilities.						
S9.5.8-11	C&D Materials The following mitigation measures shall be implemented in handling the waste: • Maintain temporary stockpiles and reuse excavated fill material for backfilling and reinstatement; • Carry out on-site sorting; • Make provisions in the Contract documents to allow and promote the use of recycled aggregates where appropriate; • Implement a trip-ticket system for each works contract to ensure that the disposal of C&D materials are properly documented and verified; • Disposal of the C&D materials onto any sensitive locations such as agricultural lands, etc. should be avoided. The Contractor shall propose the final disposal sites to the Project Proponent and get its approval before implementation; • Standard formwork or pre-fabrication order to minimise the arising of C&D materials. The use of more durable formwork or plastic facing for the construction works should be considered. Metal hoarding should be used to enhance the possibility of recycling. The purchasing of construction materials will be carefully planned in order to avoid over ordering and wastage; and • The Contractor should recycle as much of the C&D materials as possible on-site. Public fill and C&D waste should be segregated and stored in different containers or skips to enhance reuse or recycling of materials and their proper disposal. Where practicable, concrete and masonry can be crushed and used as fill. Steel reinforcement bar can be used by scrap steel mills. Different areas of the sites should be considered for such segregation and storage.	Good site practice to minimize the waste generation and recycle the C&D materials as far as practicable so as to reduce the amount for final disposal	All construction sites	Contractor	Construction stage	 Waste Disposal Ordinance (Cap. 54); ETWB TCW No. 19/2005 ETWB TCW No. 06/2010 	
\$9.5.13	Excavated Marine Sediments During transportation and disposal of the excavated marine sediments, the following measures shall be taken to minimize potential environmental impacts: • Bottom opening of barges should be fitted with tight fitting	To minimize potential impacts on water quality	All construction sites where applicable	Contractor	Construction stage	• ETWBTC (Works) No. 34/2002	



		Objectives of the		Implen	nentation	Requirements	
EIA Ref	Environmental Protection Measures/ Mitigation Measures	Recommended Measures & Main Concerns to Address	Location/ Timing	Agent	Stage	and/or Standards to be Achieved	
	seals to prevent leakage of material. Excess material should be cleaned from the decks and exposed fittings of barges and hopper dredgers before the vessel is moved; • Monitoring of the barge loading should be conducted to ensure that loss of material does not take place during transportation; • Transport barges or vessels should be equipped with automatic self-monitoring devices as specified by the DEP; and • Barges should not be filled to a level that would cause the overflow of materials or sediment-laden water during loading or transportation.						
S9.5.14-17	For those processes which generate chemical waste, the Contractor shall identify any alternatives that generate reduced quantities or even no chemical waste, or less dangerous types of chemical waste.	To ensure proper management of chemical waste	All construction sites	Contractor	Construction stage	• Waste Disposal (Chemical Waste) (General) Regulation;	
	If chemical waste is produced at the construction site, the Contractor is required to register with EPD as chemical waste producers. Chemical waste shall be handled in accordance with the Code of Practice on the Packaging, Handling and Storage of Chemical Wastes as follows. Containers used for storage of chemical wastes shall: • Be suitable for the substance they are holding, resistant to					Code of Practice on the Packaging, Labelling and Storage of Chemical Waste	
	corrosion, maintained in a good condition, and securely closed;						
	 Have a capacity of less than 450 L unless the specification have been approved by EPD; and Display a label in English and Chinese in accordance with 						
	 instructions prescribed in Schedule 2 of the Regulations. The storage area for chemical wastes shall: Be clearly labelled and used solely for the storage of chemical wastes; 						
	 Be enclosed on at least 3 sides; Have an impermeable floor and bunding of capacity to accommodate 110% of the volume of the largest container or 20% by volume of the chemical waste stored in the area, whichever is greatest; 						



		Objectives of the			Implementation		Requirements	
EIA Ref	Environmental Protection Measures/ Mitigation Measures	Recommended Measures & Main Concerns to Address	Location/ Timing	Agent	Stage	and/or Standards to be Achieved		
	 Have adequate ventilation; Be covered to prevent rainfall entering (water collected within the bund must be tested and disposed as chemical waste, if necessary); and Be arranged so that incompatible materials are adequately separated. Disposal of chemical waste shall: Be via a licensed waste collector; and Be to a facility licensed to receive chemical waste, such as the CWTC which also offers a chemical waste collection service and can supply the necessary storage containers; or Be to a re-user of the waste, under approval from EPD. 	Main Concerns to Address				be Achieved		
S9.5.18	Sewage An adequate number of portable toilets shall be provided for the on-site construction workers. Any waste shall be transferred to a sewage treatment works by a licensed collector.	Proper handling of sewage from worker to avoid odour, pest and litter impacts	All construction sites	Contractor	Construction stage	• Waste Disposal Ordinance (Cap. 54)		
S9.5.19	General Refuse General refuse generated on-site shall be stored in enclosed bins or compaction units separately from construction and chemical wastes. Recycling bins shall also be provided to encourage recycling. A reputable waste collector shall be employed by the Contractor to remove general refuse from the site on a daily basis separately from the construction and chemical wastes. Burning of refuse on construction sites is prohibited by law.	Minimize production of general refuse and avoid odour, pest and litter impacts	All construction sites	Contractor	Construction stage	• Waste Disposal Ordinance (Cap. 54)		
S10.7.2.4	Good Site Practices – The integrity and effectiveness of all silt curtains shall be regularly inspected. Effluent monitoring should be incorporated to make sure that the discharged effluent from construction sites meets the relevant effluent discharge guidelines.	To minimize potential impacts on water quality and protect marine communities within Junk Bay	All construction sites	Contractor	Construction stage	TM-EIAO; and WPCO		
S10.7.2.5	Site runoff control – For works on land, standard site runoff control measures will be established and strictly enforced to ensure that discharge of contaminated or silt-laden runoff into marine waters is minimized.	To minimize potential impacts on water quality and protect marine communities within Junk Bay		Contractor	Construction stage	TM-EIAO; and WPCO		
S10.9.1.1	The marine water quality monitoring programme recommended in Chapter 8 of this EIA report and this EMIS would also serve to protect the marine communities inside Junk Bay.	To minimize potential impacts on water quality and protect marine	Selected monitoring stations (Drawing no. 209506/EMA/WQ/001)	Contractor	Construction stage	TM-EIAO; and WPCO		



		Objectives of the		Implementation		Requirements	
EIA Ref	Environmental Protection Measures/ Mitigation Measures	Recommended Measures & Main Concerns to Address	Location/ Timing	Agent	Stage	and/or Standards to be Achieved	
		communities within Junk Bay					
S11.6.2.2	Good Site Practices: – The integrity and effectiveness of all silt curtains should be regularly inspected. Effluent monitoring shall be incorporated to make sure that the discharged effluent from construction sites meets the relevant effluent discharge guidelines.	To minimize potential impacts on water quality and protect fishery resources	All construction sites	Contractor	Construction stage	• TM-EIAO; and • WPCO	
S11.6.2.3	Site runoff control - For works on land, standard site runoff control measures will be established and strictly enforced to ensure that discharge of contaminated or silt-laden runoff is minimized.	To minimize potential impacts on water quality and protect fishery resources	All construction sites	Contractor	Construction stage	• TM-EIAO; and • WPCO	
S11.8.1.1	The marine water quality monitoring programme recommended in Chapter 8 of this EIA report and this EMIS would also serve to protect the fishery resources.	To minimize potential impacts on water quality and protect fishery resources	Selected monitoring stations (Drawing no. 209506/EMA/WQ/001)	Contractor	Construction stage	• TM-EIAO; and • WPCO	
Landscape	and Visual						
S13.8.1.2	 The following mitigation measures should be implemented in the construction stage CM1 – The construction area and contractor's temporary works areas should be minimized to avoid impacts on adjacent landscape. CM2 – Reduction of construction period to practical minimum. CM3 – Topsoil, where identified, should be stripped and stored for re-use in the construction of the soft landscape works, where the soil material meets acceptable criteria and where practical. The Contract Specification shall include storage and reuse of topsoil as appropriate. CM4 – Existing trees on boundary of the Project Area shall be carefully protected during construction. Detailed Tree Protection Specification shall be provided in the Contract Specification. Under this specification, the Contractor shall be required to submit, for approval, a detailed working method statement for the protection of trees prior to undertaking any works adjacent to all retained trees, including trees in contractor's works areas. (Tree protection measures will be detailed at Tree Removal Application stage). 	Minimize effects of landscape and visual impacts	Work site/during construction	Funded and implemented by CEDD			



			Implen	nentation	Requirements	
EIA Ref	Environmental Protection Measures/ Mitigation Measures	Recommended Measures & Main Concerns to Address	Location/ Timing	Agent	Stage	and/or Standards to be Achieved
	 CM5 – Trees unavoidably affected by the works shall be transplanted where practical. Trees should be transplanted straight to their final receptor site and not held in a temporary nursery. A detailed Tree Transplanting Specification shall be provided in the Contract Specification, if applicable. Sufficient time for necessary tree root and crown preparation periods shall be allowed in the project programme. CM6 – Advance screen planting to proposed roads and associated structures. CM7 – hydroseeding or sheeting of soil stockpiles with visually unobtrusive material (in earth tone). CM8 – Screening of construction works by hoardings/noise barriers around works area in visually unobtrusive colours, to screen Works. CM9 – Control night-time lighting and glare by hooding all lights. CM10 – Ensure no run-off into water body adjacent to the Project Area. CM11 – Avoidance of excessive height and bulk of 					
S13.8.1.2	buildings and structures OM1 – Compensatory tree planting for all felled trees shall be provided to the satisfaction of relevant Government departments. Required numbers and locations of compensatory trees shall be determined and agreed separately with Government during the Tree Felling Application process under ETWBTC 3/2006.	Minimize effects of landscape and visual impacts	Within the site boundary of the proposed works	Funded and implemented by CEDD. Maintained by CEDD and LCSD.	construction and operational stages	
S13.8.1.2	 The following mitigation measures should be implemented in the operational stage: OM2 – A continuous belt of screen planting along the roads. Planting of the belt of trees shall be carried out as advance works ahead of other site formation and building works. OM3 – Maximise soft landscape of the site, where space permits, roadside berms /slope treatment works should be created. OM4 – During detailed design, refine structure layout to create a planting strips along the roads to enhance greenery. OM5 – Use appropriate (visually unobtrusive and 	Minimize effects of landscape and visual impacts	CBL and Road D9/during construction and operation	Funded and implemented by CEDD. Maintained by CEDD and LCSD.	construction and operational	



		Objectives of the Recommended Measures & Lo Main Concerns to Address	Location/ Timing	Implementation		Requirements
EIA Ref				Agent	Stage	and/or Standards to be Achieved
	 non-reflective) building materials and colours, and aesthetic design in built structures. OM6 – Streetscape elements (e.g. paving, signage, street furniture, lighting etc.) shall be sensitively designed in a manner that responds to the local context, and minimizes potential negative landscape and visual impacts. Lighting units should be directional and minimize unnecessary light spill. OM7 – Avoidance of excessive height and bulk of buildings and structures 					
Landfill G	as					
S14.7.5	 Precautionary measures The following guidance has been extracted from the EPD's Landfill Gas Hazard Assessment Guidance Note Guidance to ensure a robust and comprehensive set of measures to protect workers are provided. During all works, safety procedures shall be implemented to minimize the risks of fires and explosions, asphyxiation of workers (especially in confined space) and toxicity effects resulting from contact with contaminated soils and groundwater. Safety officers who are specifically trained with regard to LFG and leachate related hazards and the appropriate actions to take in adverse circumstances shall be present on all worksites throughout the works. All personnel who work on site and all visitors to the site shall be made aware of the possibility of ignition of gas in the vicinity of the works, the possible presence of contaminated water and the need to avoid physical contact with it. Those staff who work in, or have responsibility for "at risk" areas, including all excavation workers, supervisors and engineers working within the consultation zone, shall receive appropriate training on working in areas susceptible to LFG hazards. Enhanced personal hygiene practices including washing thoroughly after working and eating only in "clean" areas shall be adopted where contact may have been made with 	Health and safety of the workers	Construction sites within 250m Consultation Zone (Drawing no. 209506/EMA/LFG/001)	Contractor	Construction stage	• Landfill Gas Hazard Assessment Guidance Note (EPD/TR8/97)



	Environmental Protection Measures/ Mitigation Measures	Objectives of the	Location/ Timing	Implementation		Requirements
EIA Ref		Recommended Measures & Main Concerns to Address		Agent	Stage	and/or Standards to be Achieved
EIA Kei	 leachate. Ground level construction plant shall be fitted with vertical exhausts at least 0.6m above ground level and with spark arrestors. During piping assembly or ducting construction, all valves/seals shall be closed immediately after installation. As construction progresses, all valves/seals should be closed as installed to prevent the migration of gases through the pipeline/conduit. All piping /ducting shall be capped at the end of each working day. Mobile offices, equipment stores, mess rooms etc. shall be located on an area which has been proven to be gas free (by survey with portable gas detectors) and ongoing monitoring shall be carried out to ensure that these areas remain gas free. Alternatively, such buildings shall be raised clear of the ground. If buildings are raised clear of the ground, the minimum, clear separation distance (as measured from the highest point on the ground surface to the underside of the lowest floor joist) shall be 500mm. However, in this case, it is highly recommended that all the site offices, equipment stores and mess rooms should be located outside the 250m Consultation Zone. Smoking and naked flames shall be prohibited within confined spaces. "No Smoking" and "No Naked Flame" notices in Chinese and English shall be posted prominently around the construction site. Safety notices shall be posted warning of the potential hazards. Welding, flame-cutting or other hot works may only be carried out in confined spaces when controlled by a "permit to work" procedure, properly authorized by the Safety Office. The permit to work procedure shall set down clearly the requirements for continuous monitoring of methane, carbon dioxide and oxygen throughout the period during which the hot works are in progress. The procedure shall also require the presence of an appropriately qualified person who shall be responsible for reviewing the gas measurements 		Location/ Timing	Agent	Stage	



		Objectives of the	Implen	nentation	Requirements	
EIA Ref	Environmental Protection Measures/ Mitigation Measures	Recommended Measures & Main Concerns to Address	Location/ Timing	Agent	Stage	and/or Standards to be Achieved
	 unacceptable or hazardous conditions. Only those workers who are appropriately trained and fully aware of the potentially hazardous conditions which may arise shall be permitted to carry out hot works in confined areas. During the construction works, adequate fire extinguishers and breathing apparatus sets shall be made available on site and appropriate training given in their use. 					
S14.7.6	 Landfill gas monitoring The following monitoring shall be undertaken when construction works are carried out in confined space within the 250m Consultation Zone: The works area shall be monitored for methane, carbon dioxide and oxygen using appropriately calibrated portable gas detection equipment. The monitoring requirements and procedures specified in Paragraphs 8.23 to 8.28 of EPD's Guidance Note shall be followed. The monitoring frequency and areas to be monitored shall be set down prior to commencement of the works. Depending on the results of the measurements, actions required will vary. As a minimum these shall encompass the actions specified in Table 14.6 of the EIA report. When portable monitoring equipment is used, the frequency and areas to be monitored should be set down prior to commencement of the works either by the Safety Officer or by an appropriately qualified person. All measurements shall be made with the monitoring tube located not more than 10mm from the surface. A standard form, detailing the location, time of monitoring and equipment used together with the gas concentrations measured, shall be used when undertaking manual monitoring to ensure that all relevant data are recorded. If methane (flammable gas) or carbon dioxide concentrations are in excess of the trigger levels or that of oxygen is below the level specified in the Emergency Management in the 	Health and safety of the workers	Confined space of construction sites within 250m Consultation Zone	Contractor	Construction stage	• Landfill Gas Hazard Assessment Guidance Note (EPD/TR8/97)
S14.7.8-9	following section, then evacuation shall be initiated. Emergency management	Health and safety of the	Confined space of	Contractor	Construction	• Landfill Gas
	In the event of the trigger levels specified in Table 14.6 of the EIA report being exceeded, a person, such as the Safety	workers	construction sites within 250m Consultation Zone		stage	Hazard Assessment



	Environmental Protection Measures/ Mitigation Measures	Objectives of the Recommended Measures & Main Concerns to Address	Location/ Timing	Implementation		Requirements
EIA Ref				Agent	Stage	and/or Standards to be Achieved
	Officer, shall be nominated, with deputies, to be responsible for dealing with any emergency which may occur due to LFG.					Guidance Note (EPD/TR8/97)
	In an emergency situation the nominated person, or his deputies, shall have the necessary authority and shall ensure that the confined space is evacuated and the necessary works implemented for reducing the concentrations of gas.					
S14.7.16	 Protection measures – Operational phase An assumed presence of landfill gas shall be adopted at all times by maintenance workers; all maintenance workers inspecting any manhole shall be fully trained in the issue of LFG hazard; any manhole which is large enough to permit to access to personnel shall be subject to entry safety procedure; Code of Practice on Safety and Health at Work in Confined Spaces shall be followed to ensures compliance with the Factories and Industrial Undertakings (Confined Spaces) Regulations of the Factories and Industrial Undertakings Ordinance; a strictly regulated "work permit procedure" shall be implemented and the relevant safety procedures must be rigidly followed; and Adequate communication with maintenance staff shall be maintained with respect to LFG. 	Health and safety of the workers	Utility maintenance areas within 250m Consultation Zone/during operational period	Utility companies	Operational stage	Landfill Gas Hazard Assessment Guidance Note (EPD/TR8/97); and Code of Practice on Safety and Health at Work in Confined Space
S14.7.17	General recommended precautionary & protection measures – Operational phase LGF surveillance exercise shall be undertaken by the utility companies at the utility manholes/inspection chambers. The surveillance exercise shall be undertaken for the duration of the site occupancy, or until such time that EPD agree that surveillance is no longer required and this shall be based on all the available monitoring data for methane, carbon dioxide and oxygen.	Health and safety of the workers	Utility maintenance areas within 250m Consultation Zone/during operational period	Utility companies	Operational stage	 Landfill Gas Hazard Assessment Guidance Note (EPD/TR8/97); and Code of Practice on Safety and Health at Work in Confined Space