





Service Contract No. WD/02/2021

Environmental Team for Hung Shui Kiu/Ha Tsuen New Development Area Stage 1 – **Site Formation and Engineering Infrastructure**

Monthly EM&A Report (February 2023)

(Environmental Permit No. EP-528/2017)

Document No.

ASCL	/	210168223	/	MRPT03	/	1
Publisher		Project Code		Sequential No.		Revision Index

	Prepared by:	Certified by:
Name	Howard Chan	F. C. Tsang
Position	Environmental Team Consultant	Environmental Team Leader
Signature	Loward	Toang Fauldeurg
Date	15 March 2023	15 March 2023



Our ref.: LES/J2021-08/CS/L027

Date : 15 March 2023

By Post and Email

Civil Engineering and Development Department West Development Office 9/F, Sha Tin Government Office, 1 Sheung Wo Che Road, Sha Tin, New Territories

Attn: Ms. LIU Tze Kwan, Fiona, Chief Engineer/ West 2

Dear Ms. LIU,

Agreement No. WD/01/2021 Hung Shui Kiu / Ha Tsuen New Development Area Stage 1 Works – Independent Environmental Checker Verification of Monthly EM&A Report (February 2022)

Reference is made to the captioned report (Document No. ASCL / 210168223 / MRPT03 / 0 dated 15 March 2023) provided by the Environmental Team (ET) with the ET Leader's certification. We hereby verify the captioned for submission under Condition 3.4 of Environmental Permit No. EP-528/2017.

Yours faithfully, For and On Behalf Of Lam Environmental Services Limited

Raymond Dai

Independent Environmental Checker

c.c.: Acuity Sustainability Consulting Limited Mr. F.C. Tsang (By email)
Mott MacDonald Hong Kong Limited (Site office) Mr. Tom Fan (By email)

Service Contract No. WD/02/2021 Environmental Team for Hung Shui Kui/ Ha Tsuen New Development Area Stage 1 Works – Site Formation and Engineering Infrastructure Monthly EM&A Report (February 2023)





Revision History

Rev.	Description of Modification	Date
0.	First issue for comments	08/03/2023
1.	Second issue for comments	15/03/2022





TABLE OF CONTENT

E	XECUTIVE SUMMARY	1
	KEY CONSTRUCTION WORKS IN THE REPORTING PERIOD	
	ENVIRONMENTAL MONITORING AND AUDIT PROGRAMME	1
	Breaches of Action and Limit Levels	2
1	INTRODUCTION	3
	Project Background	3
	Project Organization.	
	CONSTRUCTION WORKS PROGRAMME AND CONSTRUCTION WORKS AREA	
	LICENSE, NOTIFICATIONS AND PERMITS	
	SUBMISSION STATUS UNDER ENVIRONMENTAL PERMIT	5
2	AIR QUALITY	6
	MONITORING REQUIREMENT	6
	MONITORING LOCATION	6
3	WATER QUALITY	7
	MONITORING REQUIREMENT	7
	MONITORING LOCATION	
	MONITORING PARAMETER AND FREQUENCY	8
	SAMPLING DEPTHS & REPLICATION	
	MONITORING EQUIPMENT	
	MONITORING METHODOLOGY	
	QA/QC REQUIREMENTS	
	EVENT AND ACTION PLAN	
	RESULTS AND OBSERVATIONS	
4	WASTE MANAGEMENT	14
5	ENVIRONMENTAL SITE INSPECTION AND AUDIT	15
	IMPLEMENTATION STATUS OF ENVIRONMENTAL MITIGATION MEASURES	15
6	ENVIRONMENTAL NON-CONFORMANCE	16
	SUMMARY OF EXCEEDANCES	
	SUMMARY OF ENVIRONMENTAL NON-COMPLIANCE	16
	SUMMARY OF ENVIRONMENTAL COMPLAINT	
	SUMMARY OF ENVIRONMENTAL SUMMON AND SUCCESSFUL PROSECUTION	16
7	FUTURE KEY ISSUES	17
	RECOMMENDATION	17
8	CONCLUSIONS AND RECOMMENDATIONS	19
	Conclusion	19
	COMMENTS/ RECOMMENDATIONS	10





LIST OF TABLES

Table I	Summary of EM&A activities in the Reporting Period
Table II	Summary of Exceedance in the Reporting Period
Table 1.1	Status of Environmental License, Notifications and Permits
Table 2.1	Summary of Proposed Air Quality Monitoring Location
Table 3.1	Summary of Impact Water Quality Monitoring Stations
Table 3.2	Parameters measured in the Impact Water Quality Monitoring
Table 3.3	Water Quality Monitoring Equipment
Table 3.4	Method for Laboratory Analysis for Water Samples
Table 3.5	Detection Limits and Precision for Water Quality Determinates
Table 3.6	Derived Action and Limit Levels for Water Quality
Table 5.1	Summary of Site Inspections and Recommendations

LIST OF FIGURES

Figure 1	Layout Plan for Road D1
Figure 2.1	Air Quality Monitoring Locations
Figure 3.1	Locations of Impact Water Quality Monitoring Stations

LIST OF APPENDICES

Appendix A	Construction Programme
Appendix B	Project Organization Chart
Appendix C	Project Implementation Schedule (PIS)
Appendix D	Environmental Monitoring Schedule
Appendix E	Calibration Certification
Appendix F	Water Quality Monitoring Results and Graphical Presentation
Appendix G	Quality Control Report for Suspended Solids
Appendix H	Event and Action Plan
Appendix I	Waste Generation in the Reporting Month
Appendix J	Summary of Complaint, Notification of summons and Prosecution
Appendix K	Summary of Submission Status under Environmental Permit
Appendix L	Laboratory Report for Suspended Solids





EXECUTIVE SUMMARY

This is the 3rd Monthly Environment Monitoring and Audit (EM&A) Report for Hung Shui Kiu/ Ha Tsuen New Development Area Stage 1 Works – Site Formation and Engineering Infrastructure (the Project). This report was prepared by Acuity Sustainability Consulting Limited under Service Contract No. WD/02/2021 Environmental Team for Hung Shui Kiu / Ha Tsuen New Development Area Stage 1 Works – Site Formation and Engineering Infrastructure (hereinafter called the "Service Contract"). This report documents the findings of EM&A works during the reporting period from 1 February to 28 February 2023.

The project construction was commenced on 5 December 2022 and the construction phase EM&A programme started on 6 December 2022.

Key Construction Works in the Reporting Period

A summary of construction activities undertaken during the reporting period is presented below:

- Construction of box culvert at Site 3-8
- Erection of reinforcement and formworks at Site 3-8
- Concreting of base slab at Site 3-8

Environmental Monitoring and Audit Programme

The monthly EM&A programme was undertaken by the ET in accordance with the Updated EM&A Manual. A summary of the monitoring and audit activities during the reporting period is presented below:

Table I Summary of EM&A activities in the Reporting Period

EM&A Activities	Date		
Water Quality Monitoring	2, 4, 6, 8, 10, 14, 16, 18, 21, 23, 25 and 27 February 2023		
Weekly Environmental Site Inspection	10, 17, 24 and 27 February 2023		





Breaches of Action and Limit Levels

Summary of the environmental exceedances of the reporting month is tabulated in **Table II**.

Table II Summary of Exceedance in the Reporting Period

Environmental Monitoring	Parameter	No. of non- project related exceedances		Total No. of non-project related exceedances	No. of exceedances related to the the project		Total No. of exceedance related to the project
		AL	LL		AL	LL	rJ***
Water Quality	pН	0	0	0	0	0	0
	DO	0	0	0	0	0	0
	Turbidity	0	0	0	0	0	0
	SS	0	0	0	0	0	0

Water Quality

All water quality monitoring was conducted as scheduled in the reporting period. No action or limit level exceedance was recorded during the reporting period.

Complaint Log

No environmental complaint was received in the reporting period.

Notification of Summons and Successful Prosecutions

No notification of summons or successful prosecutions was received in the reporting period.

Reporting Changes

There was no reporting change in the reporting period.

Future Key Issues

The major site activities for the coming months are summarized below:

- Construction of box culvert at Site 3-8
- Erection of reinforcement and formworks at Site 3-8
- Concreting of base slab and wall at Site 3-8





1 Introduction

Project Background

- 1.1. The HSK/HT NDA occupies an area of approximately 714 ha and is located in the northwestern part of the New Territories, midway between Tuen Mun and Tin Shui Wai New Towns. It is bounded by Tin Ying Road/ Ping Ha Road/ Kiu Hung Road to the east, Castle Peak Road to the south, Kong Sham Western Highway ("KSWH") to the west, and Tin Ha Road, Lau Fau Shan Road and hillslopes along Deep Bay Road to the north. In the wider context, the proposed Project is strategically located in close proximity to Shenzhen, particularly Shenzhen Bay Control Point, Qianhai, and Shekou and efficiently linked with the Greater Pearl River Delta ("PRD") region. The KSWH and the possible highway connecting the Project area with the Tuen Mun - Chek Lap Kok Link, the Hong Kong International Airport, Kwai Tsing Container Terminals, and the Hong Kong-Zhuhai-Macao Bridge and its Boundary Crossing facilities. New strategic highway infrastructure connecting the Project area with the urban area will also be planned to address the long-term development needs of North West New Territories ("NWNT"). The proposed West Rail Hung Shui Kiu Station ("HSK Station"), with its alignment traversing the Project allows convenient and efficient access to and from the Project area.
- 1.2. The works under HSK/HT NDA Stage 1 works comprises the construction of interim section of new distributor road (Road D1) (hereinafter call "the Project") that is a designated project ("DP") (defined under item A1 in Schedule 2 of the Environmental Impact Assessment Ordinance) connecting the site for the first batch of multi-storey buildings ("MSBs") at Sites 3-6, 3-7 and 3-8 to the existing Ha Tsuen Roundabout of KSWH.
- 1.3. The HSK/HT NDA Stage 1 works would be implemented under a fast track programme, involving various complex tasks for providing infrastructure and forming the five development sites to be conducted in parallel, so as to tie in with operation of the development MSBs or other land-efficient means and population intake of the village resite house in 2025 tentatively.
- 1.4. The scope of works for interim section of Road D1 comprise the followings:
 - (i) Site formation works for Site 3-7 and Site 3-8;
 - (ii) Land decontamination works including ground investigation works for Site 3-7 and Site 3-8 and other areas within the boundaries of the site;
 - (iii) Construction of a district distributor road connecting to the existing interchange underneath KSWH, construction of local roads, widening of a section of Fung Kong Tsuen Road and associated junction/ road improvements; and





- (iv) Engineering infrastructure works comprising sewerage works (including a pumping station), drainage works (including a detention pond), waterworks and landscaping works.
- 1.5. Pursuant to the Environmental Impact Assessment Ordinance (EIAO), the Director of Environmental Protection Department (EPD) granted the Environmental Permits (Nos.: EP-526/2017, EP-527/2017, EP-528/2017, EP-529/2017, EP-530/2017 and EP-531/2017) to the CEDD for the Project. The HSK/HT NDA Stage 1 works comprise the interim section of Road D1 that is governed under Environmental Permit No. EP-528/2017. No other DPs are identified within the scope of HSK/HT NDA Stage 1 works.
- 1.6. Acuity Sustainability Consulting Limited (ASCL) is commissioned by Civil Engineering and Development Department (CEDD) to undertake the Environmental Team (ET) services as required and/or implied, both explicitly and implicitly, in the Environmental Permit (EP), Environmental Impact Assessment (EIA) Report (Register No. AEIAR-203/2016) and Environmental Monitoring and Audit (EM&A) Manual for the Project; and to carry out the EM&A programme in fulfillment of the EIA Report's, EM&A requirements under Service Contract No. WD/02/2021.
- 1.7. For construction phase of the Project, the construction has been commenced on 5 December 2022 and the construction phase EM&A programme was started on 6 December 2022.
- 1.8. This is the 3rd Monthly EM&A Report summarizing the key findings of the construction phase EM&A programme from 1 February to 28 February 2023 (the reporting period) and is submitted to fulfill the requirements in Condition 3.4 of EP-528/2017 and Section 15.3 of the Updated EM&A Manual of the Project.

Project Organization

- 1.9. Different parties with different levels of involvement in the Project organization include:
 - Project Proponent Civil Engineering and Development Department (CEDD)
 - Supervisor / Engineer's Representative (ER) Mott MacDonald Hong Kong Limited
 - Contractor China Geo-Engineering Corporation
 - Environmental Team (ET) Acuity Sustainability Consulting Limited
 - Independent Environmental Checker (IEC) Lam Environmental Services Limited
- 1.10. The key personnel contact names and numbers are summarized in **Appendix B.**





Construction Works Programme and Construction Works Area

- 1.11. The construction works commenced on 5 December 2022. The construction works programme and the construction works area of the Project are shown in **Appendix A** and **Figure 1** respectively. A summary of construction activities undertaken during this reporting period is presented below:
 - Construction of box culvert at Site 3-8
 - Erection of reinforcement and formworks at Site 3-8
 - Concreting of base slab Site at 3-8

License, Notifications and Permits

1.12. A summary of the relevant permits, licences, and/or notifications on environmental protection for this Project is presented in **Table 1.1**.

Table 1.1 Status of Environmental License, Notifications and Permits

Damest / Linnary No.	Valid	Period	Status			
Permit / License No.	From	То	Status			
Environmental Permit						
EP-528/2017	21/02/2017	N/A	Valid			
Notification pursuant to Air Pollution	Control (Const	ruction Dust) Re	egulation			
467008	29/04/2021	N/A	Valid			
Billing Account for Disposal of Cons	Billing Account for Disposal of Construction Waste					
7040500	13/05/2021	N/A	Valid			
Registration of Chemical Waste Prod	ucer					
467007	29/04/2021	N/A	Valid			
Effluent Discharge License under Wa	Effluent Discharge License under Water Pollution Control Ordinance					
N/A	N/A	N/A	Under application			
Construction Noise Permit (CNP)			-			
GW-RN0011-23	01/02/2023	30/04/2023	Valid			

Submission Status under Environmental Permit

1.13. The summary of submission status under Environmental Permit EP-528/2021 was presented in **Appendix K**.





2 Air Quality

Monitoring Requirement

2.1. In accordance with the Updated EM&A Manual, the ET shall carry out impact monitoring during the construction phase of the Project. 1-hour Total Suspended Particulates (TSP) should be conducted at a frequency of at least three times in every six days when the highest dust impact occurs.

Monitoring Location

2.2. According to the Updated EM&A Manual, the designated locations for impact air quality monitoring are listed in **Table 2.1** and their locations are shown in **Figure 2.1**.

Table 2.1 Summary of Proposed Air Quality Monitoring Location

Station(s)	EIA ID	Monitoring Location		
AM23	P1032	Planned Port Back-up, Storage and Workshop (at Site 3-6)		
AM24	P1501	Planned Port Back-up, Storage and Workshop (at Site 3-8)		
AM25a -		San Wai Sewage Treatment Plant near the Planned Port Back-up, Storage and Workshop (at Site 3-14)		

- 2.3. In accordance with the Table A2.4 in Appendix A of the Updated EM&A Manual, impact air quality monitoring will be carried out at monitoring stations AM23, AM24 and AM25a after the occupation of the planned port back-up, storage and workshop.
- 2.4. As confirmed with ER, the planned port back-up, storages and workshops at Site 3-6, Site 3-8 and Site 3-14 are not constructed yet. Thus, the impact air quality monitoring will be carried out at AM23, AM24 and AM25a after the construction and occupation of these planned port back-up, storages and workshops. No air quality monitoring was carried out in this reporting month.





3 Water Quality

Monitoring Requirement

- 3.1. In accordance with the Updated EM&A Manual, impact water quality monitoring should be carried out three days per week at all designated monitoring stations during the construction period. The interval between two sets of monitoring should not be less than 36 hours.
- 3.2. Replicate in-situ measurements of dissolved oxygen (DO), temperature, turbidity, pH, and suspended solids (SS) for each independent sampling event shall be collected to ensure a robust statistically interpretable database.

Monitoring Location

3.3. Impact water quality monitoring was conducted at 6 monitoring stations which is summarized in **Table 3.1**. The location of water quality monitoring stations is shown in **Figure 3.1**.

Table 3.1 Summary of Impact Water Quality Monitoring Stations

Station	Description	Easting	Northing
U1	Upstream Station	815936	834150
U2	Upstream Station	816240	834009
SW	Gradient station (Downstream of U1 and the construction site of Road D1)	816304	834321
НТ	Gradient station (Downstream of U2 and the construction site of Road D1)	816866	834314
TKW1	Gradient station (Downstream of the construction site of Road D1)	816563	834686
TKW	Gradient station (Downstream of TKW1 and construction site of Road D1)	816594	834690

Remark: The original water quality monitoring station DB was surrounded by scrubs and vegetation and located along the steep slope of the hill to south-west of Fung Kong Tsuen. The watercourse runs towards the north of Road D1, but no downstream watercourse was identified. Thus, water quality monitoring station DB is not recommended for this Contract without upstream/ downstream monitoring locations identified. An updated water quality monitoring stations TKW and TKW1 were proposed by ET and approved by IEC and EPD.





Monitoring Parameter and Frequency

3.4. The parameters that have been selected for measurement in-situ and in the laboratory are those that are either determined in the EIA to be those that are likely be affected by the construction works or a standard check on water quality conditions. Parameters to be measured in the impact water quality monitoring are listed in **Table 3.2**.

Table 3.2 Parameters measured in the Impact Water Quality Monitoring

Parameters	Units	Abbreviations	Frequency					
In-situ measurements								
Dissolved oxygen	mg/L	DO						
Dissolved oxygen saturation	%	DO%						
Temperature	°C	-	3 days per week					
pН	-	-						
Turbidity	NTU	-						
Laboratory measurements								
Suspended Solids	mg/L	SS						

3.5. Monitoring location and position, time, sampling depth, weather conditions and any special phenomena or work underway nearby was also be recorded.

Sampling Depths & Replication

3.6. During impact water quality monitoring, each station was sampled, and measurements / water samples was taken at three depths, 1 m below the water surface, mid-depth and 1 m above riverbed. If the water depth was less than 6 m, mid-depth might be omitted. If the water depth was less than 3 m, mid-depth sampling only. For *in situ* measurements, duplicate readings were made at each water depth at each station. Duplicate water samples were collected at each water depth at each station.

Monitoring Equipment

3.7. A multi-parameter meter (Model HORIBA U-53) was used to measure DO, turbidity, salinity, pH, and temperature.





Dissolved Oxygen and Temperature Measuring Equipment

- 3.8. The instrument for measuring dissolved oxygen and temperature should be portable and weatherproof complete with cable, sensor, and use DC power source. The equipment was capable of measuring:
 - A dissolved oxygen level in the range of 0 20 mg/L and 0 200% saturation; and
 - The temperature within 0 45 °C.
- 3.9. The equipment had a membrane electrode with automatic temperature compensation complete with a cable.
- 3.10. Sufficient stocks of spare electrodes and cables were available for replacement where necessary.

Turbidity Measurement Equipment

3.11. Turbidity was measured *in situ* by using the nephelometric method. The instrument was portable and weatherproof using a DC power source complete with cable, sensor and comprehensive operation manuals. The equipment was capable of measuring turbidity between 0 and 1000 NTU. The probe cable was not less than 25 m in length.

Water Depth Detector

3.12. A portable, battery-operated and handheld echo sounder was used for the determination of water depth at each designated monitoring station.

pН

3.13. The instrument was consisting of a potentiometer, a glass electrode, a reference electrode and a temperature-compensating device. It was readable to 0.1 pH value in a range of 0 to 14. Standard buffer solutions of at least pH 7 and pH 10 were used for calibration of the instrument before and after use.

Sample Container and Storage

3.14. Following collection, water samples for laboratory analysis were stored in high density polyethylene bottles with appropriate preservatives added, packed in the ice (cooled to 4 °C without being frozen). The sample were delivered to Acumen Laboratory and Testing Limited (ACUMEN) (HOKLAS Registration No. 241) and analysed as soon as possible after collection of the water samples. Sufficient volume of samples was collected to achieve the detection limit.





Calibration of *In Situ* Instruments

- 3.15. The pH meter, DO meter and turbidimeter were checked and calibrated before use. DO meter and turbidimeter were certified before use and subsequently recalibrated at quarterly basis throughout all stage of water quality monitoring programme. Response of sensors and electrodes were checked with certified standard solutions before each use. Wet bulb calibration for a DO meter was carried out before measurement.
- 3.16. For the on-site calibration of field equipment (Multi-parameter Water Quality System), the BS 1427:2009, "Guide to on-site test methods for analysis of waters" was observed.

Back-up Equipment

- 3.17. Sufficient stocks of spare parts were maintained for replacements when necessary. Backup monitoring equipment was also be made available so that monitoring can proceed uninterrupted even when some equipment is under maintenance, calibration, etc.
- 3.18. **Table 3.3** summarizes the equipment used in the water quality monitoring programme. Copies of the calibration certificates of multi-parameter water quality monitoring system are shown in **Appendix E**.

Table 3.3 Water Quality Monitoring Equipment

Equipment	Brand and Model Number	Quantity		
Multi-parameter Water Quality System	HORIBA U-53	1		

Monitoring Methodology

3.19. A multi-parameter meter (Model HORIBA U-53) was used to measure DO, turbidity, salinity, pH and temperature.

Operating/ Analytical Procedures

3.20. At each measurement, two consecutive measurements of DO concentration, DO saturation, salinity, turbidity, pH and temperature were taken. The probes were retrieved out of water after the first measurement and then re-deployed for the second measurement. Where the difference in the value between the first and second readings of each set was more than 25% of the value of the first reading, the reading was discarded, and further readings were taken.





Laboratory Analytical Methods

3.21. Duplicate samples from each independent sampling event are required for all parameters. Analysis of suspended solids were carried out by ACUMEN and comprehensive quality assurance and control procedures in place in order to ensure the quality and consistency of the results. The reporting limit and detection limit are provided in **Table 3.4** and the detection limits for the *in situ* measurement are shown in **Table 3.5**.

Table 3.4 Method for Laboratory Analysis for Water Samples

Determinant	Proposed Method	Limit of Reporting				
Total Suspended Solid (SS)	APHA 2540 D	1.0 mg/L				

Table 3.5 Detection Limits and Precision for Water Quality Parameters

Parameters	Detection limit	Accuracy	Precision		
DO	0-20 mg/L	± 0.1 mg/L			
Temperature	0 – 45 °C	± 0.1 °C	2501		
рН	0 - 14	± 0.1	25%		
Turbidity	0 – 1000 NTU	±2NTU			

QA/QC Requirements

Decontamination Procedures

3.22. Water sampling equipment used during the course of the monitoring process was decontaminated by manual washing and rinsed with distilled water after each sampling event. All of the disposable components/ accessories were discarded after sampling.

Sampling Management and Supervision

3.23. All sampling bottles were labelled with the sample ID numbers (including the sampling station), and sampling date. Water samples were dispatched to the testing laboratory for analysis as soon as possible. All the collected samples were stored in a cool box to keep the temperature less than 4 °C but without frozen. All water samples were handled under chain of custody protocols and relinquished to the laboratory representatives at locations specified by the laboratory.





Quality Control Measures for Sample Testing

- 3.24. Quality control of laboratory analysis of water samples was performed by ACUMEN for every batch of 20 samples:
 - One method blank; and
 - One set of QC sample

Event and Action Plan

3.25. Should any non-compliance of the criteria occur, action in accordance with the Event and Action Plan in **Appendix H** shall be followed. Investigation of the exceedances of environmental quality performance limits should be conducted, and the ET will immediately notify the IEC and the EPD, as appropriate. The notification should be followed up with advice to the IEC and the EPD on the results of the investigation, proposed actions and success of the action taken, with any necessary follow-up proposals.

Results and Observations

- 3.26. All water quality monitoring was conducted as scheduled in the reporting month. The water quality monitoring schedule for this reporting month is shown in **Appendix D**.
- 3.27. The monitoring results and graphical presentation of water quality monitoring at the monitoring stations are shown in **Appendix F**. No action or limit level exceedance was recorded in the reporting period. Action and Limit Levels for impact water quality monitoring are presented in **Table 3.6**.





Table 3.6 Derived Action and Limit Levels for Water Quality

Parameters	Action Levels	Limit Levels								
SW										
DO (mg/L)	3.7	3.5								
Turbidity (NTU)	21.4	22.9								
SS (mg/L)	9.7	9.9								
рН	Less than 6.6 or greater than 8.4	Less than 6.5 or greater than 8.5								
HT										
DO (mg/L)	2.4	2.2								
Turbidity (NTU)	32.3	32.6								
SS (mg/L)	34.0	38.7								
рН	Less than 6.6 or greater than 8.4	Less than 6.5 or greater than 8.5								
TKW1										
DO (mg/L)	2.8	2.8								
Turbidity (NTU)	27.9	29.2								
SS (mg/L)	16.0	18.4								
рН	Less than 6.6 or greater than 8.4	Less than 6.5 or greater than 8.5								
TKW										
DO (mg/L)	2.5	2.4								
Turbidity (NTU)	24.2	24.6								
SS (mg/L)	19.8	21.6								
pH	Less than 6.5 or greater than 8.5									

Notes:

- (1) For DO, non-compliance of the water quality limit occurs when monitoring result is lower than the limit.
- (2) For Turbidity and SS, non-compliance of the water quality limit occurs when monitoring result is higher than the limit.
- (3) The Action Levels and Limit Levels for dissolved oxygen only apply to mid-depth.





4 Waste Management

- 4.1. Waste generated from the Project include inert construction and demolition (C&D) materials and non-inert C&D wastes in the reporting period. The amount of waste generated by the construction works of the Project during the reporting period are shown in **Appendix I**.
- 4.2. Construction and demolition (C&D) materials sorting was carried out on site. Sufficient receptacles were provided for general refuse collection and sorting. Excavated inert C&D materials were reused to minimize the disposal of C&D waste to public fill.
- 4.3. The Contractor is advised to minimize the wastes generated through recycling or reusing. All applicable mitigation measures stipulated in the Updated EM&A Manual and waste management plans will be fully implemented.





5 Environmental Site Inspection and Audit

- 5.1. Site inspections were carried out by ET on a weekly basis to monitor the implementation of proper environmental pollution control mitigation measures for the Project. During the reporting period, site inspections were carried out on 10, 17, 24 and 27 February 2023. Joint IEC site inspection was carried out on 27 February 2023.
- 5.2. Bi-weekly landscape and visual site audits were carried out by a Registered Landscape Architect (RLA) on 17 and 27 February 2023. No particular observation was recorded in this reporting period.
- 5.3. During site inspection in the reporting period, no non-conformance was identified. Key observations and reminders during the site inspection and landscape and visual site audit are described in **Table 5.1.**

Table 5.1 Summary of Site Inspections and Recommendations

	<u> </u>	g und itecommendations						
Inspection Date	Key Observation / Reminders	Follow-up Action						
10 Feb 2023	 It is noted that the Contractor had implemented dust control measures on site. However, the Contractor was reminded to review the frequency of water spraying at site 3-6 to reduce dust generation. The Contract was reminded to keep the site exit free of dust. 	 Water sprinklers were deployed on site to reduce dust generation. Site exit was cleaned regularly. 						
17 Feb 2023	No major environmental deficiency was observed.	N/A						
24 Feb 2023	1. Exposed site surface and unpaved road shall be regular watering to reduce dust emission. (Site 3-8)	1. Water spraying was provided on site to reduce dust generation.						
27 Feb 2023	No major environmental deficiency was observed.	N/A						

Implementation Status of Environmental Mitigation Measures

5.4. According to the EIA Report, EP and the Updated EM&A Manual, the mitigation measures detailed in the documents are recommended to be implemented during the construction phase. A summary of the Project Implementation Schedule is provided in **Appendix C**.





6 Environmental Non-Conformance

Summary of Exceedances

- 6.1. No action or limit level exceedance were recorded during the water quality monitoring in the reporting period.
- 6.2. Should the monitoring results of the environmental monitoring parameters at any designated monitoring stations indicate that the Action / Limit Levels are exceeded, the actions in accordance with the Event and Action Plans in **Appendix H** would be carried out.
- 6.3. Bi-weekly landscape and visual site audits were carried out by a Registered Landscape Architect (RLA) on 17 and 27 February 2023. No particular observation was recorded during the audits.
- 6.4. Should the audit results indicate that the nonconformity occasion, the actions in accordance with the Event and Action Plans in **Appendix H** would be carried out.
 - Summary of Environmental Non-Compliance
- 6.5. No environmental non-compliance was recorded in the reporting period.
 - Summary of Environmental Complaint
- 6.6. No environmental complaint was received in the reporting period. The Cumulative Complaint Log is presented in **Appendix J**.
 - Summary of Environmental Summon and Successful Prosecution
- 6.7. There was no successful environmental prosecution or notification of summons received since the Project commencement. The Cumulative Log for environmental summon and successful prosecution is presented in **Appendix J**.





7 Future Key Issues

- 7.1. Works to be undertaken in the next reporting period are summarized in below:
 - Construction of box culvert at Site 3-8
 - Erection of reinforcement and formworks at Site 3-8
 - Concreting of base slab and wall at Site 3-8
- 7.2. Potential environmental impacts arising from the above construction activities are mainly associated with construction dust impact, noise impact, water quality impact and waste management.

Recommendation

7.3. The key environmental mitigation measures for the Project in the coming reporting period associated with above construction activities will include:

Dust

- Regular watering to reduce dust emissions from exposed site surface;
- Stockpile of dusty materials shall be covered entirely by impervious sheeting;
- Provide vehicles washing facilities at all site exits to wash away any dusty materials from vehicle body;
- NRMM Labels should be displayed on the applicable equipment on site by the Contractor;
- Provision of water sprinklers along the haul road for dust suppression.
- All vehicle and plant should be cleaned before they leave a construction site

Noise

- Only well-maintained plant should be operated on-site, and plant should be maintained regularly during the construction programme;
- Quality Powered Mechanical Equipment (QPME) should be adopted as far as possible.

Water Quality

 No effluent discharge would be allowed before acquired the effluent discharge license.





Waste Management

- Provision of sufficient waste disposal points and regular collection of waste;
- Regular cleaning and maintenance programme for drainage system; and
- Chemical containers shall be stored with drip tray underneath.

Landscape and Visual

- Construction activities shall be carefully designed to minimize impact in existing retained trees.
- 7.4. The construction programme for the Project for next reporting period is presented in **Appendix A**.





8 Conclusions and Recommendations

Conclusion

- 8.1. This Monthly EM&A Report presents the EM&A works during the reporting period from 1 to 28 February 2023 in accordance with the Updated EM&A Manual.
- 8.2. No action or limit level exceedance was recorded during the water quality monitoring in the reporting period.
- 8.3. Environmental site inspections were conducted on 10, 17, 24 and 27 February 2023 by the ET in the reporting period.
- 8.4. No environmental complaint was received in the reporting period.
- 8.5. No notification of summons and prosecution was received in the reporting period.
- 8.6. The ET will keep track on the construction works to confirm compliance of environmental requirements and the proper implementation of all necessary mitigation measures.
- 8.7. No change of EM&A programme was made in this reporting period.

Comments/Recommendations

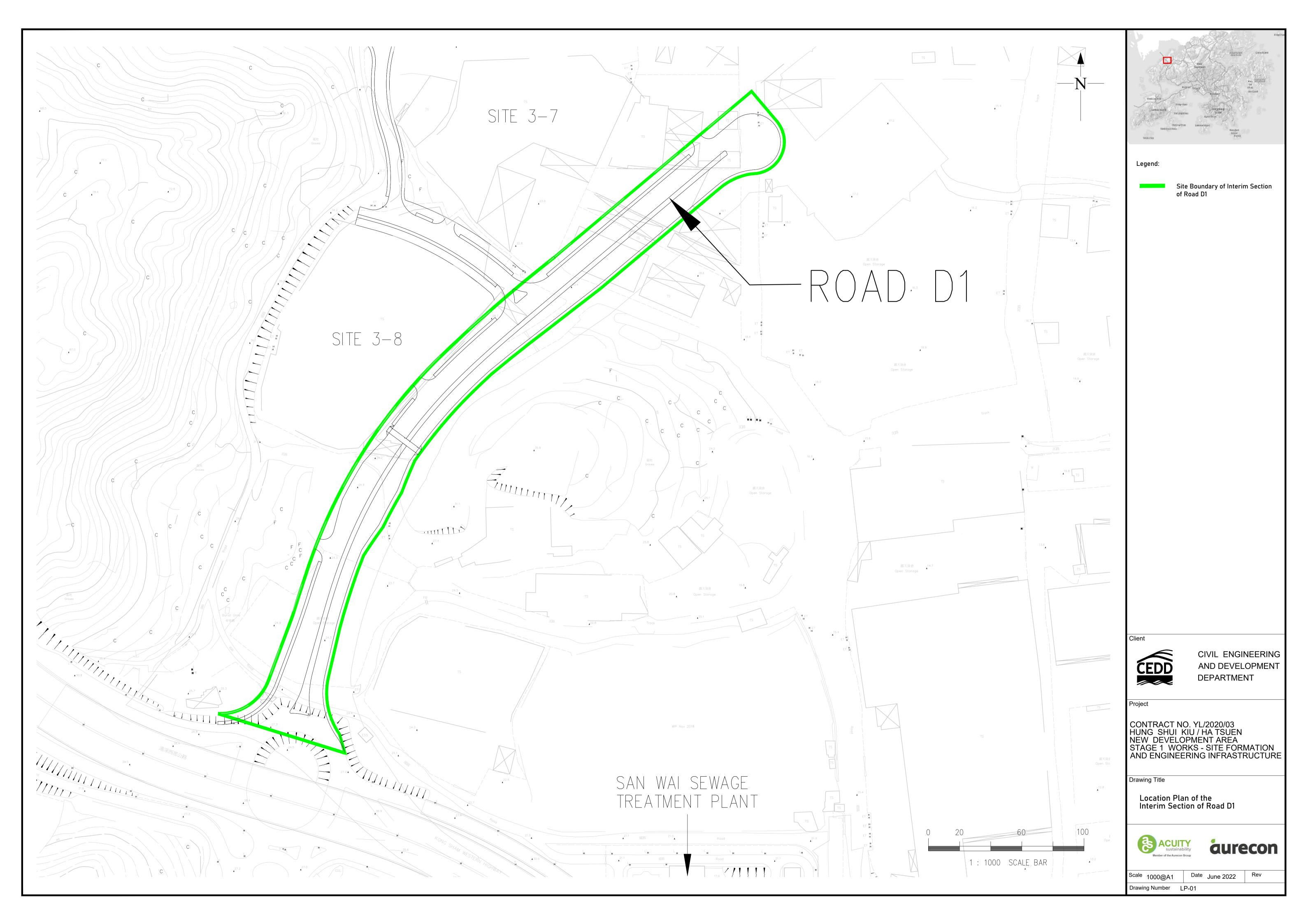
8.8. No further comment or recommendation was provided in this Monthly EM&A Report.

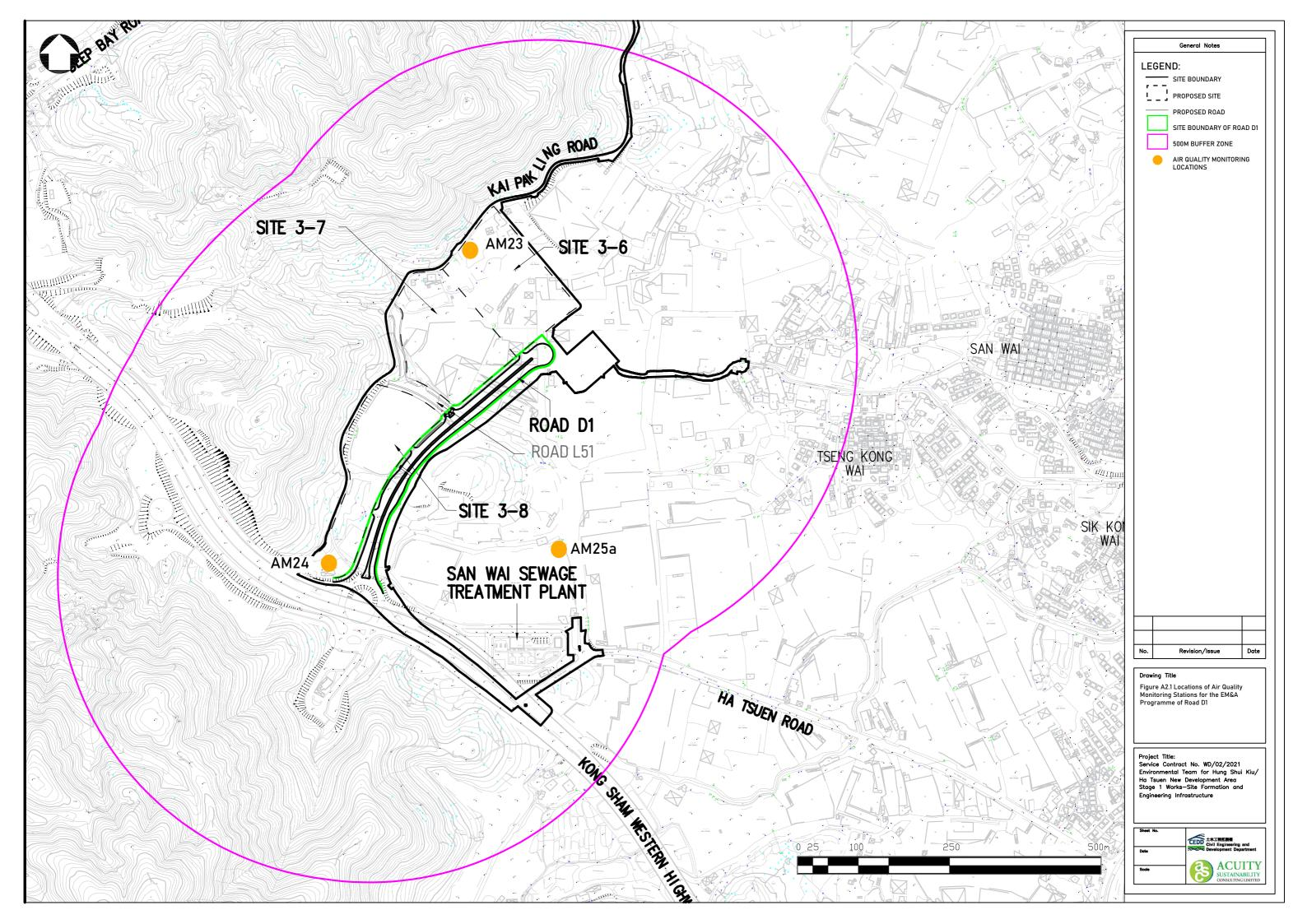
Service Contract No. WD/02/2021 Environmental Team for Hung Shui Kui/ Ha Tsuen New Development Area Stage 1 Works – Site Formation and Engineering Infrastructure Monthly EM&A Report

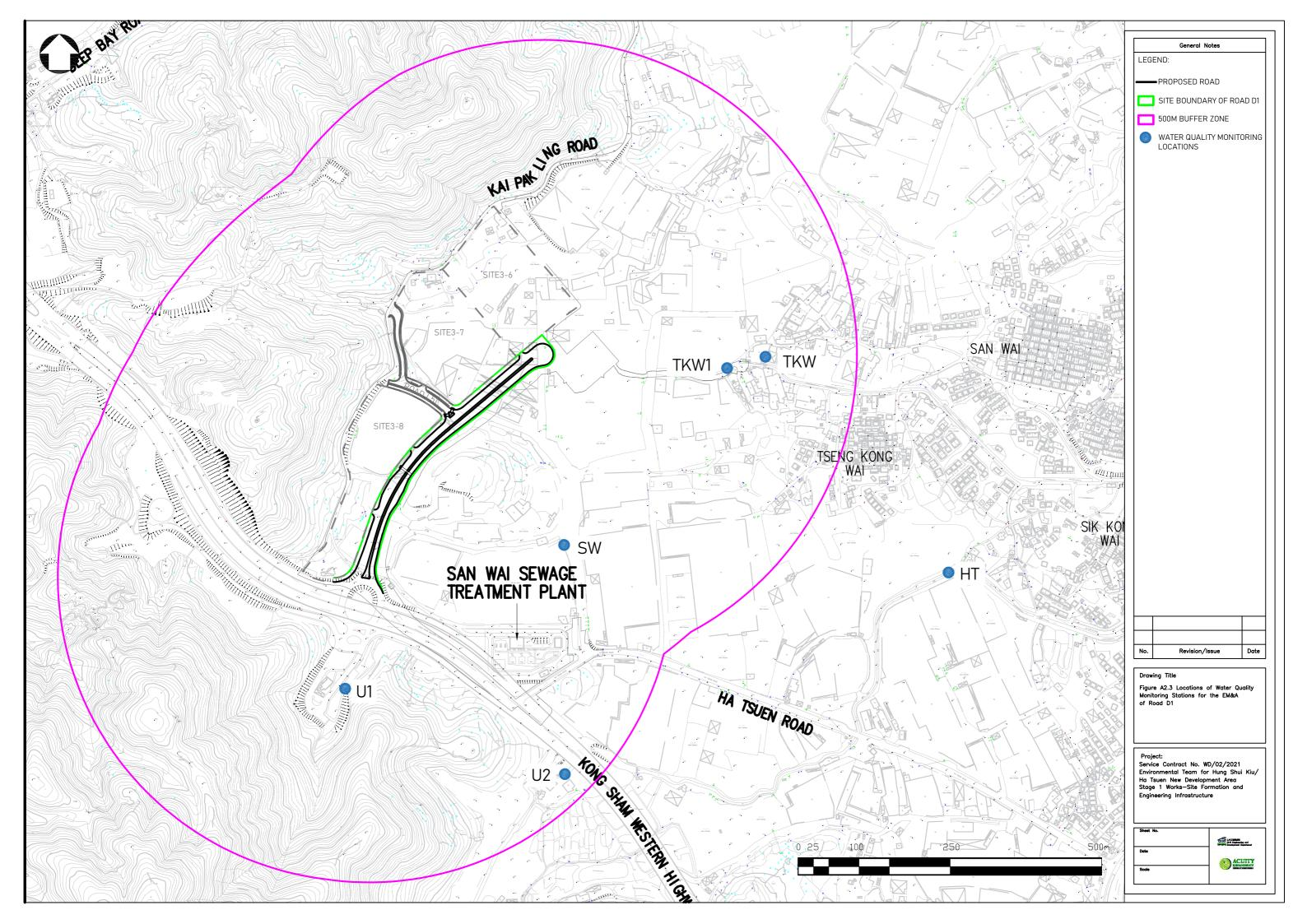




Figure(s)







Service Contract No. WD/02/2021 Environmental Team for Hung Shui Kui/ Ha Tsuen New Development Area Stage 1 Works – Site Formation and Engineering Infrastructure Monthly EM&A Report

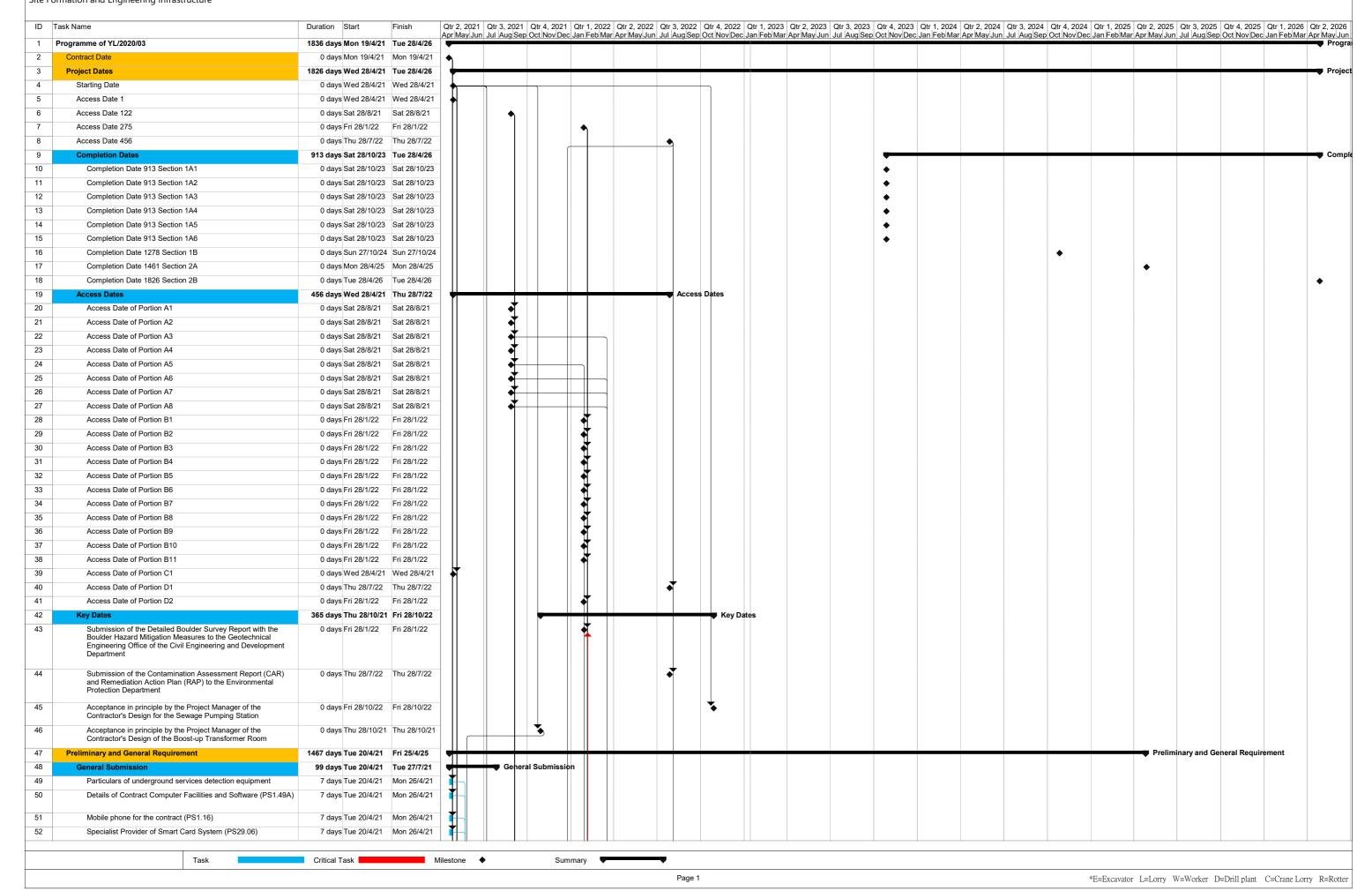




Appendix A Construction Programme

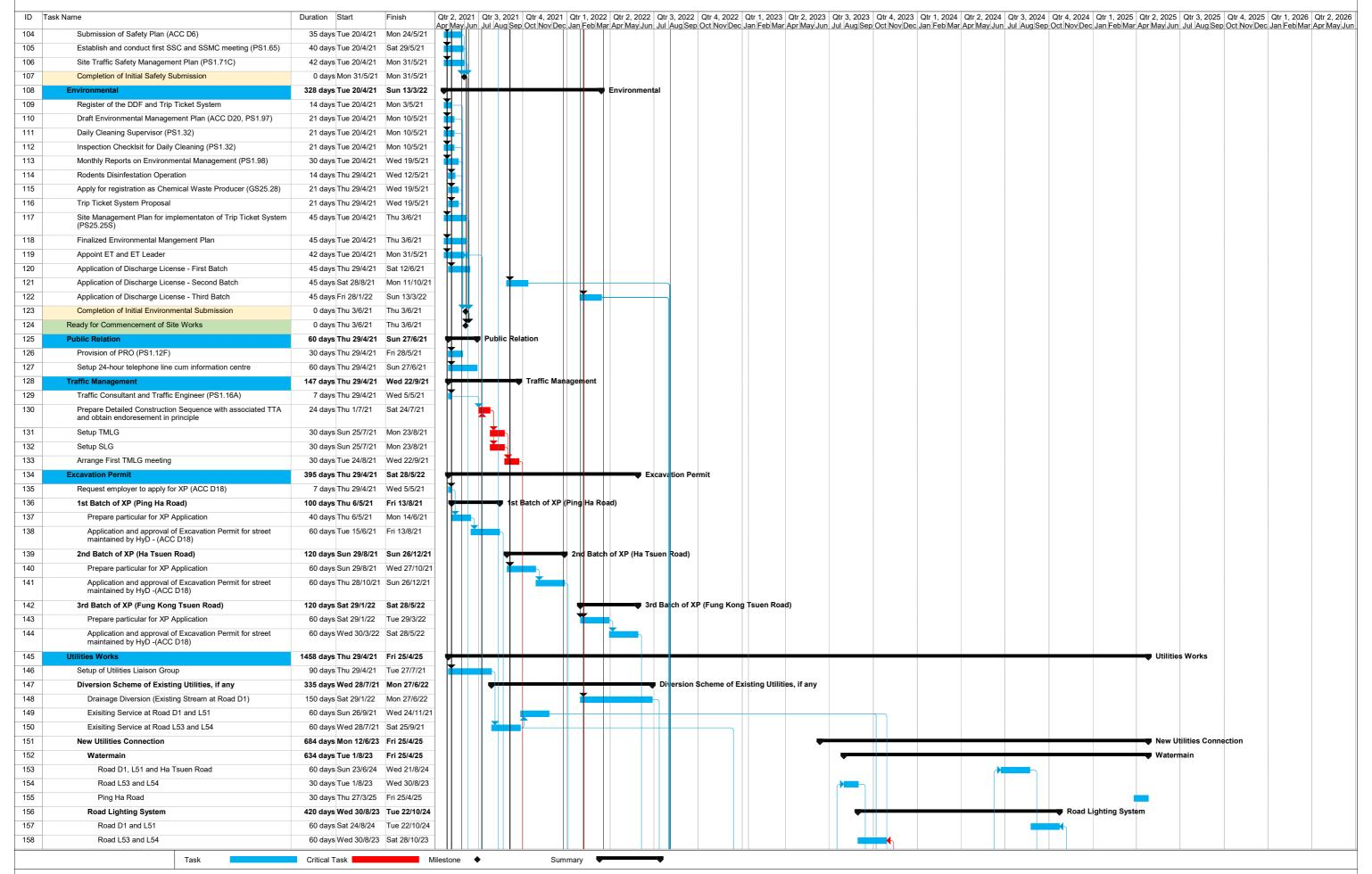
07 Oct 2022

Hung Shui Kiu/Ha Tsuen New Development Area Stage 1 Works - Site Formation and Engineering Infrastructure




ID T	ask Name	Duration Start	Finish															Qtr 4, 2025 Qtr 1, 2026 Qtr 2, 2026
53	Proposal of Security System (PS1.53A)	14 days Tue 20/4/21	Mon 3/5/21	Apr May J	un Jul Aug	Sep Oct Nov	Dec Jan	Feb Mar Apr May Ju	n Jul Aug Sep	Oct Nov Dec Jar	Feb Mar Apr May Jun	Jul Aug Sep Oct Nov De	ec Jan Feb Mar Apr May Jur	Jul Aug Sep	Oct Nov Dec Jan Feb	Mar Apr May Jun	Jul Aug Sep	Oct Nov Dec Jan Feb Mar Apr May Jun
54	Professional photographer and use of aircraft (PS1.55S)	1 day Thu 29/4/21		 														
55	Procedures for selecting Subcontractors (ACC C9)	21 days Tue 20/4/21	Mon 10/5/21	- 														
56	Competitive process for selection of supplier of plant and materials, equipment and insurance (ACC C11)	21 days Tue 20/4/21		1														
57	Designated bank and payment of wages to all the site personnel (PS29.05)	14 days Tue 20/4/21	Mon 3/5/21	1														
58	Hygiene and Welfare facilities (PS1.50A)	14 days Thu 29/4/21	Wed 12/5/21															
59	Necessary Arrangement with Bank to implement the arrangement on payment of wages to Workers (ACC E6)	14 days Thu 29/4/21	Wed 12/5/21	1														
60	Professional video production company and a competent video director (PS1.119)	14 days Thu 29/4/21	Wed 12/5/21															
61	Details of ESIS and DRIS System (PS1.129)	14 days Thu 29/4/21	Wed 12/5/21															
62	Hoarding Plan (PS1.48)	14 days Thu 29/4/21	Wed 12/5/21															
63	Transport for PM and Supervisor (PS1.52)	14 days Thu 29/4/21	Wed 12/5/21															
64	Sub-contractor Management Plan (ACC C5)	30 days Tue 20/4/21	Wed 19/5/21	 														
65	Weather Protection Scheme against inclement weather (PS1.86)	30 days Thu 29/4/21	Fri 28/5/21															
66	Temp Drainage Management Plan	30 days Thu 29/4/21	Fri 28/5/21															
67	Contingency Plan to deal with Flooding	30 days Thu 29/4/21	Fri 28/5/21															
68	Supply of Brand New Survey Equipment (PS Appendix 1.17)	30 days Thu 29/4/21	Fri 28/5/21															
69	Site Uniform (PS1.88)	30 days Thu 29/4/21	Fri 28/5/21															
70	PII insurance Policy	60 days Tue 20/4/21	Fri 18/6/21	+														
71	Book with a certification body acceptable to the Employer the date of audit for the ISO 9001:2015 certification	90 days Thu 29/4/21	Tue 27/7/21															
72	Completion of Initial General Submission	0 days Fri 28/5/21	Fri 28/5/21	🤻														
73	Programme	104 days Tue 20/4/21	Sun 1/8/21	┤╃┼┼	P Pr	gramme												
74	First Programme (CDP1 3)	14 days Tue 20/4/21	Mon 3/5/21	🕌														
75	Acceptance of the First Programme	30 days Tue 4/5/21	Wed 2/6/21	│ 														
76	Expanded and more detailed version of the first programme (PSA 1.3)	60 days Thu 3/6/21	Sun 1/8/21															
77	First Monthly Progress Report (PS1.08A)	30 days Tue 4/5/21	Wed 2/6/21															
78	Completion of Initial Programme Submission	0 days Wed 2/6/21	Wed 2/6/21	 														
79	Appointment of Personnel	99 days Tue 20/4/21	Tue 27/7/21	₩	- Apı	ointment of	Personi	nel										
80	Contractor's Labour Officer (PS29.09)	7 days Tue 20/4/21	Mon 26/4/21	╡ ╬┼┼														
81	Contractor's Surveyor (PS1.09)	7 days Thu 29/4/21	Wed 5/5/21														## ## ## ## ## ## ## ## ## ## ## ## ##	
82	List of Staff for Construction Management Team (ACC D1)	14 days Thu 29/4/21	Wed 12/5/21	1 														
83	RSO and SS (ACC D1)	14 days Thu 29/4/21	Wed 12/5/21															
84	EO and ES (ACC D1)	14 days Thu 29/4/21	Wed 12/5/21															
85	Site Agents and Employees (PS1.12)	14 days Thu 29/4/21	Wed 12/5/21	1 													5	
86	Construction Manager (PS1.12A)	14 days Thu 29/4/21	Wed 12/5/21															
87	Construction, Landscape and Land Decontanmination Leader (PS1.12B)	14 days Thu 29/4/21	Wed 12/5/21															
88	Geotechnical Engineer, Geologist, Geotechnical Supervisor and GFT (1.12C)	14 days Thu 29/4/21	Wed 12/5/21															
89	Foreman for Road and Drainage Works	14 days Thu 29/4/21	Wed 12/5/21	7 														
90	Particulars of Emergency Unit (PS1.99)	14 days Thu 29/4/21	Wed 12/5/21	│														
91	Tree Supervisor (PS26.02)	30 days Tue 20/4/21	Wed 19/5/21	7 														
92	Public Relocation Officer (PS 1.12F)	28 days Thu 29/4/21	Wed 26/5/21															
93	Quantity Surevying Clerk (PS1.49)	28 days Thu 29/4/21	Wed 26/5/21	7 [
94	Field and Drafting assistant (PS1.49C)	28 days Thu 29/4/21	Wed 26/5/21															
95	Independent Checking Engineer (PS1.105)	30 days Thu 29/4/21	Fri 28/5/21															
96	Employ CEG and TA (PS1.83)	90 days Thu 29/4/21	Tue 27/7/21															
97	BIM Team Leader (PS1.108)	90 days Thu 29/4/21	Tue 27/7/21															
98	Completion of Construction Management Team Submission	0 days Fri 28/5/21																
99	Safety	42 days Tue 20/4/21			Safety													
100	Draft Construction Health and Safety Plan (ACC D6)	14 days Tue 20/4/21		│ ╄ ↓														
101	Ad-hoc meeting with Supervisor ro discuss the draft Safety Plan (ACC D6)	7 days Tue 4/5/21																
102	Monthly Reports on Safety Performance (ACC D28)	30 days Tue 20/4/21																
103	Monthly Safety Report	30 days Tue 20/4/21	Wed 19/5/21															
	Task	Critical Task		Milestone	*	5	Summary	—										

Site Formation and Engineering Infrastructure




Site Formation and Engineering Infrastructure



Hung Shui Kiu/Ha Tsuen New Development Area Stage 1 Works -

Site Formation and Engineering Infrastructure



Site Formation and Engineering Infrastructure

Task


Critical Task

Milestone ◆

ID Task Name Duration Start Finish Qtr 2, 2021 | Qtr 3, 2021 | Qtr 4, 2021 | Qtr 4, 2021 | Qtr 4, 2021 | Qtr 1, 2022 | Qtr 2, 2022 | Qtr 3, 2022 | Qtr 3, 2022 | Qtr 4, 2022 | Qtr 1, 2023 | Qtr 2, 2023 | Qtr 3, 2023 | Qtr 4, 2023 | Qtr 4, 2023 | Qtr 1, 2024 | Qtr 1, 2024 | Qtr 1, 2024 | Qtr 1, 2025 | Qtr 2, 2025 | Qtr 3, 2025 | Qtr 3, 2025 | Qtr 4, 2025 | Qtr 1, 2026 | Qtr 2, 2026 | Qtr 3, 2026 | Qtr 4, 2026 | Qt Oct Nov/Dec Jan Feb Mar Apr May/Jun Jul Aug/Sep Oct Nov/Dec Jan Feb Mar Apr Ma 273 Submission and Endorsement by EPD 30 days Sat 15/5/21 Sun 13/6/21 274 Batch 2 55 days Mon 31/1/22 Sat 26/3/22 275 25 days Mon 31/1/22 Thu 24/2/22 Site Appraisal and Preparation of Plan 276 Submission and Endorsement by EPD 30 days Fri 25/2/22 Sat 26/3/22 277 Batch 3 55 days Wed 2/2/22 Mon 28/3/22 278 Site Appraisal and Preparation of Plan 25 days Wed 2/2/22 Sat 26/2/22 279 Submission and Endorsement by EPD 30 days Sun 27/2/22 Mon 28/3/22 280 Cement Solidification System 48 days Fri 13/5/22 Wed 29/6/22 281 Prepare and Submit Design 24 days Fri 13/5/22 Sun 5/6/22 282 ICE Certification, Approval and Consent 24 days Mon 6/6/22 Wed 29/6/22 283 Biopile System 48 days Fri 13/5/22 Wed 29/6/22 284 Prepare and Submit Design 24 days Fri 13/5/22 Sun 5/6/22 285 ICE Certification, Approval and Consent 24 days Mon 6/6/22 Wed 29/6/22 286 Demolition Works 84 days Sun 29/8/21 Sat 20/11/21 287 48 days Sun 29/8/21 Fri 15/10/21 Demolition of RC Structures less than 2-storey 288 Prepare and Submit Design 24 days Sun 29/8/21 Tue 21/9/21 289 ICE Certification, Approval and Consent 24 days Wed 22/9/21 Fri 15/10/21 290 Demolition of Steel Frame Structures 60 days Wed 22/9/21 Sat 20/11/21 291 Prepare and Submit Design 36 days Wed 22/9/21 Wed 27/10/21 ICE Certification, Approval and Consent 292 24 days Thu 28/10/21 Sat 20/11/21 293 60 days Sun 29/8/21 Wed 27/10/21 Drainage, Sewerage and Water Works ■ ELS Design (By Shoring Method) 294 ELS Design (By Shoring Method) 36 days Sun 29/8/21 Sun 3/10/21 295 Prepare and Submit Design 12 days Sun 29/8/21 Thu 9/9/21 296 ICE Certification, Approval and Consent 24 days Fri 10/9/21 Sun 3/10/21 297 Temporary Utility Support 36 days Fri 10/9/21 Fri 15/10/21 298 12 days Fri 10/9/21 Tue 21/9/21 Prepare and Submit Design 299 ICE Certification, Approval and Consent 24 days Wed 22/9/21 Fri 15/10/21 300 Formwork Design for Manhole Construction 36 days Wed 22/9/21 Wed 27/10/21 301 Prepare and Submit Design 12 days Wed 22/9/21 Sun 3/10/21 302 24 days Mon 4/10/21 Wed 27/10/21 ICE Certification, Approval and Consent 303 48 days Wed 30/3/22 Mon 16/5/22 Geotechnical Works 304 Working Platform 36 days Wed 30/3/22 Wed 4/5/22 305 Prepare and Submit Design 12 days Wed 30/3/22 Sun 10/4/22 306 ICE Certification, Approval and Consent 24 days Mon 11/4/22 Wed 4/5/22 307 Formwork Design for RC Structures 36 days Mon 11/4/22 Mon 16/5/22 Design for RC Structures 308 Prepare and Submit Design 12 days Mon 11/4/22 Fri 22/4/22 309 ICE Certification, Approval and Consent 24 days Sat 23/4/22 Mon 16/5/22 310 Pipe Jacking 60 days Sat 14/8/21 Tue 12/10/21 311 LS Design (By Sho 60 days Sat 14/8/21 Tue 12/10/21 ELS Design (By Shoring Method) 312 Prepare and Submit Design 30 days Sat 14/8/21 Sun 12/9/21 313 ICE Certification, Approval and Consent 30 days Mon 13/9/21 Tue 12/10/21 314 214 days Sat 28/8/21 Tue 29/3/22 315 36 days Sat 29/1/22 Sat 5/3/22 Formwork Design for Lagging Wall Construction (Soldier or Lagging Wall Construction (Soldier Pile Wall) 316 12 days Sat 29/1/22 Wed 9/2/22 Prepare and Submit Design 317 ICE Certification, Approval and Consent 24 days Thu 10/2/22 Sat 5/3/22 318 Formwork Design for Lagging Wall Construction (Bored 36 days Thu 10/2/22 Thu 17/3/22 for Lagging Wall Construction (Bored Pile Wall) Pile Wall) 319 12 days Thu 10/2/22 Mon 21/2/22 Prepare and Submit Design 320 24 days Tue 22/2/22 Thu 17/3/22 ICE Certification, Approval and Consent 321 Formwork Design for RC Capping Beam Construction 36 days Tue 22/2/22 Tue 29/3/22 for RC Capping Beam Construction 322 12 days Tue 22/2/22 Sat 5/3/22 Prepare and Submit Design 323 ICE Certification, Approval and Consent 24 days Sun 6/3/22 Tue 29/3/22 324 36 days Sat 28/8/21 Sat 2/10/21 Formwork Design for RC Retaining Wall Construction 325 Prepare and Submit Design 12 days Sat 28/8/21 Wed 8/9/21 326 ICE Certification, Approval and Consent 24 days Thu 9/9/21 Sat 2/10/21 327 **Detention Pond** 36 days Sat 29/1/22 Sat 5/3/22


Summary

Site Formation and Engineering Infrastructure




Hung Shui Kiu/Ha Tsuen New Development Area Stage 1 Works -

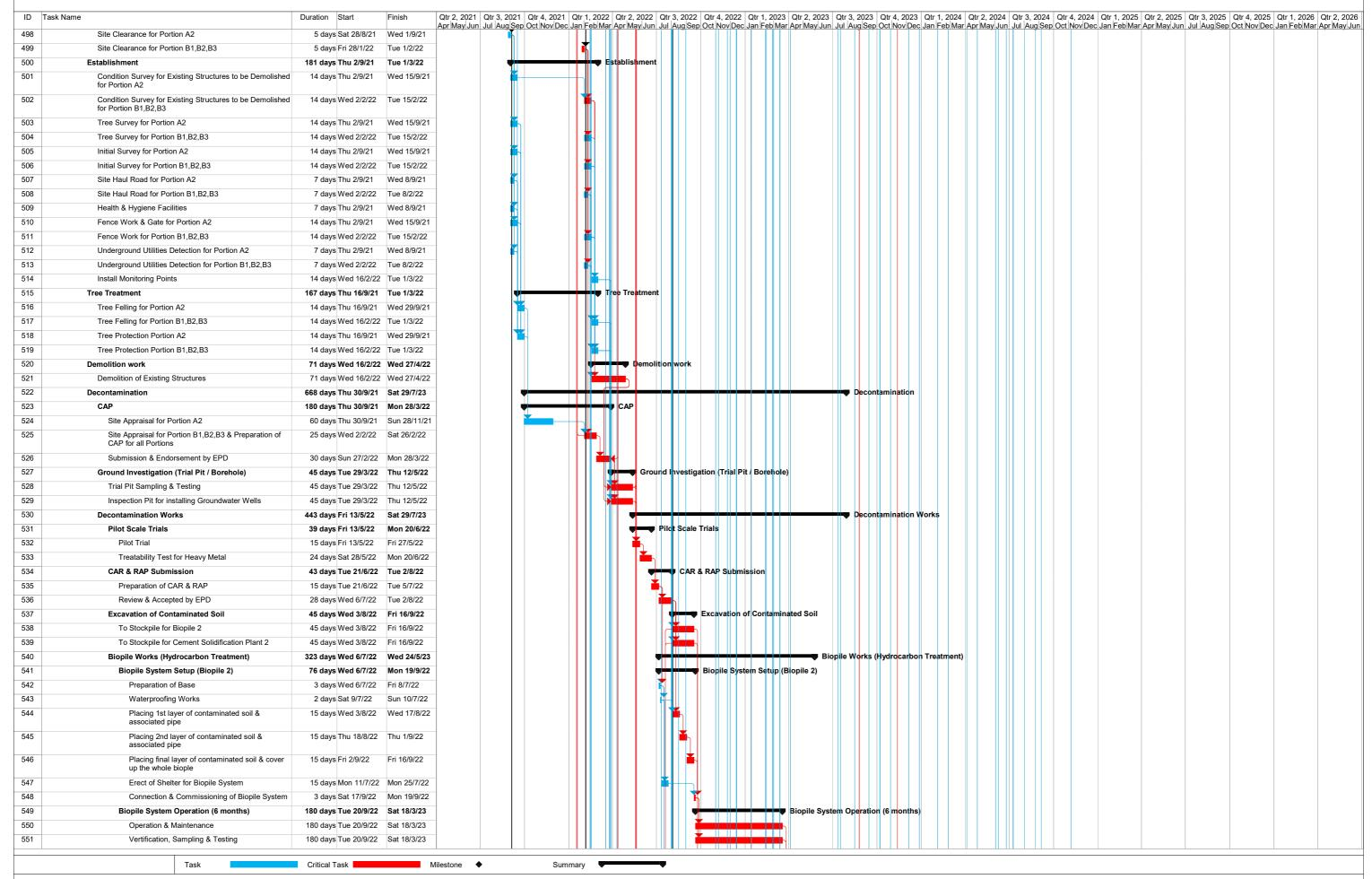
Site Formation and Engineering Infrastructure



Site Formation and Engineering Infrastructure

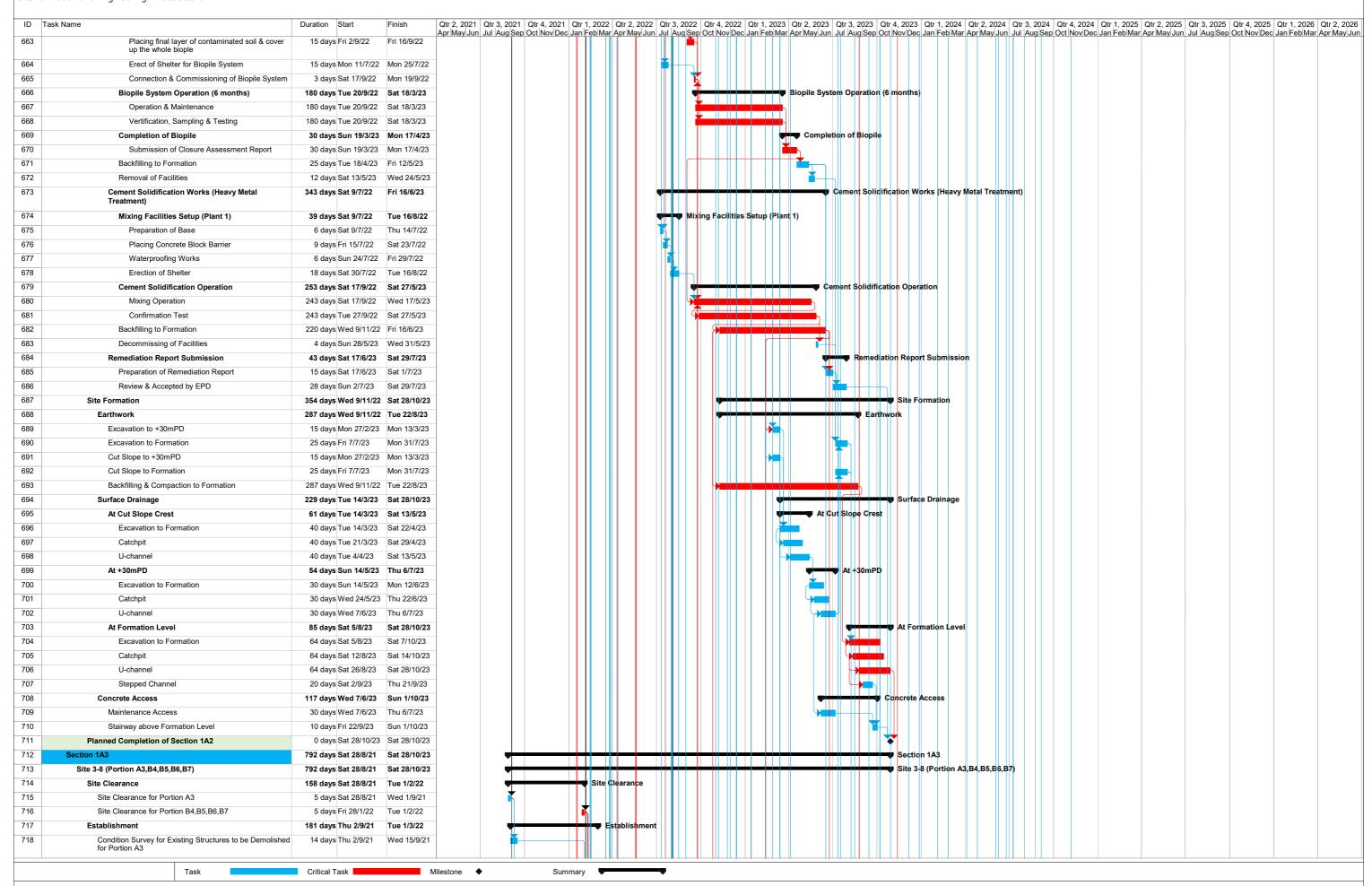


Site Formation and Engineering Infrastructure



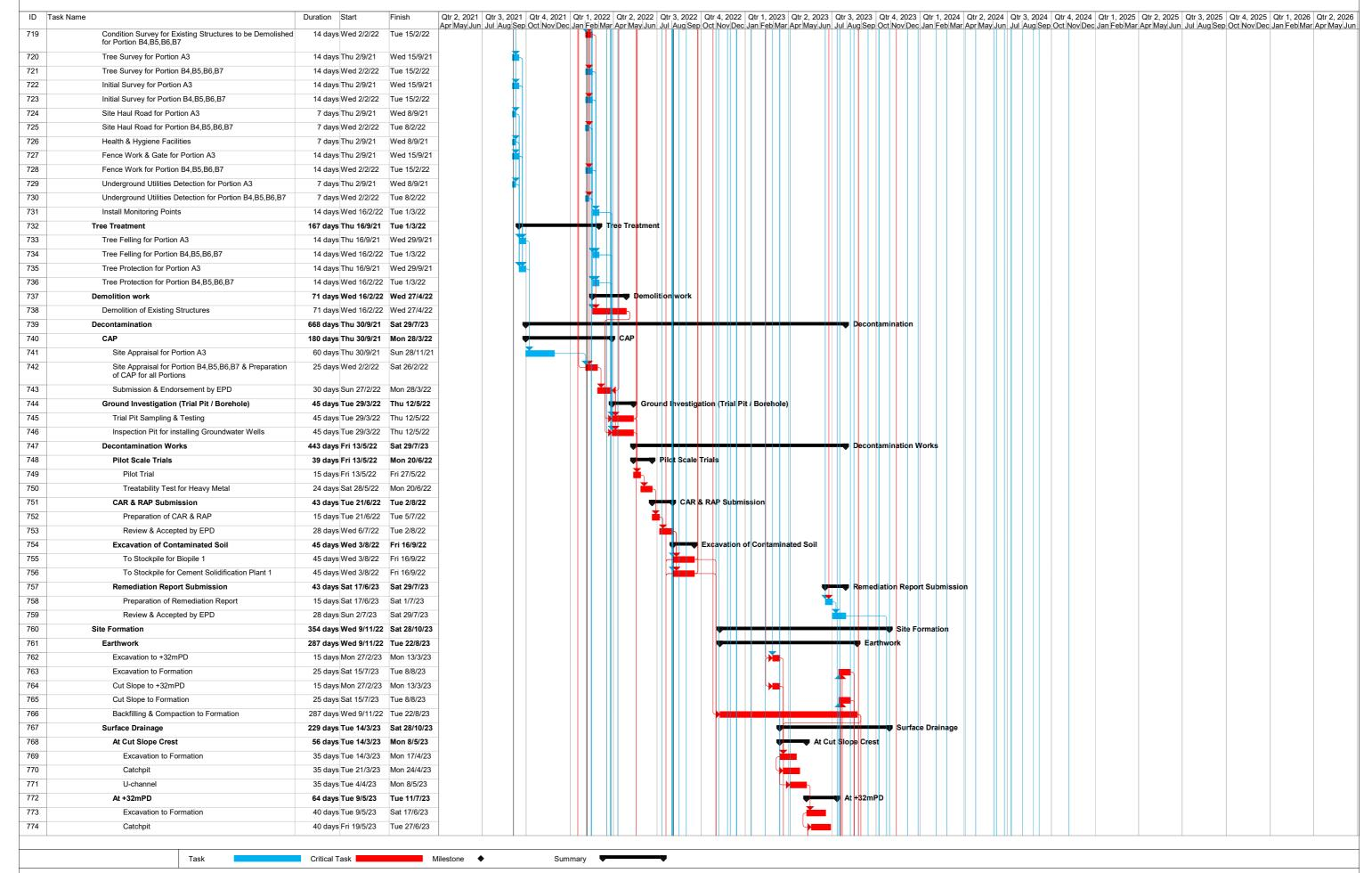
ID Task Name Duration Start Finish Qtr 2, 2021 | Qtr 3, 2021 | Qtr 4, 2021 | Qtr 4, 2021 | Qtr 4, 2021 | Qtr 4, 2022 | Qtr 2, 2022 | Qtr 3, 2022 | Qtr 4, 2022 | Qtr 4, 2022 | Qtr 4, 2022 | Qtr 1, 2023 | Qtr 2, 2023 | Qtr 3, 2023 | Qtr 4, 2023 | Qtr 4, 2024 | Qtr 1, 2024 | Qtr 1, 2024 | Qtr 1, 2025 | Qtr 3, 2025 | Qtr 3, 2025 | Qtr 3, 2025 | Qtr 4, 2025 | Qtr 1, 2026 | Qtr 2, 2026 | Qtr 3, 2026 | Qtr 4, 2026 | Qt Mar Apr May Jun Jul Aug Sep Oct Nov Dec Jan Feb Mar Apr May Jun Jul Aug Sep Oc 552 Completion of Biopile 30 days Sun 19/3/23 Mon 17/4/23 553 30 days Sun 19/3/23 Mon 17/4/23 Submission of Closure Assessment Report 554 Backfilling to Formation 25 days Tue 18/4/23 Fri 12/5/23 555 Removal of Facilities 12 days Sat 13/5/23 Wed 24/5/23 556 Cement Solidification Works (Heavy Metal 343 days Sat 9/7/22 Fri 16/6/23 557 Mixing Facilities Setup (Plant 2) 39 days Sat 9/7/22 Tue 16/8/22 558 6 days Sat 9/7/22 Preparation of Base Thu 14/7/22 559 9 days Fri 15/7/22 Sat 23/7/22 Placing Concrete Block Barrier 560 6 days Sun 24/7/22 Fri 29/7/22 Waterproofing Works 561 Erection of Shelter 18 days Sat 30/7/22 Tue 16/8/22 562 Cement Solidification Operation 253 days Sat 17/9/22 Sat 27/5/23 563 Mixing Operation 243 days Sat 17/9/22 Wed 17/5/23 564 Confirmation Test 243 days Tue 27/9/22 Sat 27/5/23 565 Backfilling to Formation 220 days Wed 9/11/22 Fri 16/6/23 566 Decommissing of Facilities 4 days Sun 28/5/23 Wed 31/5/23 567 Remediation Report Submission 43 days Sat 17/6/23 Sat 29/7/23 568 15 days Sat 17/6/23 Sat 1/7/23 Preparation of Remediation Report 569 Review & Accepted by EPD 28 days Sun 2/7/23 Sat 29/7/23 570 **Geotechnical Work** 142 days Wed 1/3/23 Thu 20/7/23 571 **Check Dam Construction** 142 days Wed 1/3/23 Thu 20/7/23 572 Excavation to Formation 1 day Wed 1/3/23 Wed 1/3/23 573 1 day Thu 2/3/23 Thu 2/3/23 Blinding Concrete 574 **RC Structure Construction** 140 days Fri 3/3/23 Thu 20/7/23 575 Base Slab & Wall Base 15 days Fri 3/3/23 Fri 17/3/23 576 25 days Sat 18/3/23 Tue 11/4/23 577 45 days Wed 12/4/23 Fri 26/5/23 Lower Portion of Wal 578 Upper Portion of Wall 45 days Sat 27/5/23 Mon 10/7/23 579 Baffle Structures 10 days Tue 11/7/23 Thu 20/7/23 580 354 days Wed 9/11/22 Sat 28/10/23 581 302 days Wed 9/11/22 Wed 6/9/23 Earthwork 582 15 days Tue 14/2/23 Tue 28/2/23 Excavation to +30mPD 583 Excavation to Formation 25 days Tue 11/7/23 Fri 4/8/23 584 Cut Slope to +30mPD 15 days Tue 14/2/23 Tue 28/2/23 585 Cut Slope to Formation 25 days Tue 11/7/23 Fri 4/8/23 586 Backfilling & Compaction to Formation 287 days Wed 9/11/22 Tue 22/8/23 587 15 days Wed 23/8/23 Wed 6/9/23 Trimming for Fill Slope 588 Surface Drainage 242 days Wed 1/3/23 Sat 28/10/23 589 61 days Wed 1/3/23 Sun 30/4/23 At Cut Slope Crest 590 Excavation to Formation 40 days Wed 1/3/23 Sun 9/4/23 591 Catchpit 40 days Wed 8/3/23 Sun 16/4/23 592 U-channel 40 days Wed 22/3/23 Sun 30/4/23 593 At +30mPD 54 days Mon 1/5/23 Fri 23/6/23 594 Excavation to Formation 30 days Mon 1/5/23 Tue 30/5/23 595 30 days Thu 11/5/23 Fri 9/6/23 Catchpit 596 30 days Thu 25/5/23 Fri 23/6/23 U-channe 597 Stepped Channel 10 days Thu 1/6/23 Sat 10/6/23 598 At Formation Level 85 days Sat 5/8/23 Sat 28/10/23 599 Excavation to Formation 64 days Sat 5/8/23 Sat 7/10/23 600 64 days Sat 12/8/23 Sat 14/10/23 Catchpit 601 U-channel 64 days Sat 26/8/23 Sat 28/10/23 602 Stepped Channel 20 days Sat 2/9/23 603 At Fill Slope Toe 52 days Thu 7/9/23 Sat 28/10/23 604 28 days Thu 7/9/23 Wed 4/10/23 Excavation to Formation 605 Catchpit 28 days Sun 17/9/23 Sat 14/10/23 606 U-channe 28 days Sun 1/10/23 Sat 28/10/23 607 130 days Thu 25/5/23 Sun 1/10/23 Concrete Access 608 Maintenance Access 30 days Thu 25/5/23 Fri 23/6/23 Task Critical Task Milestone ◆ Summary

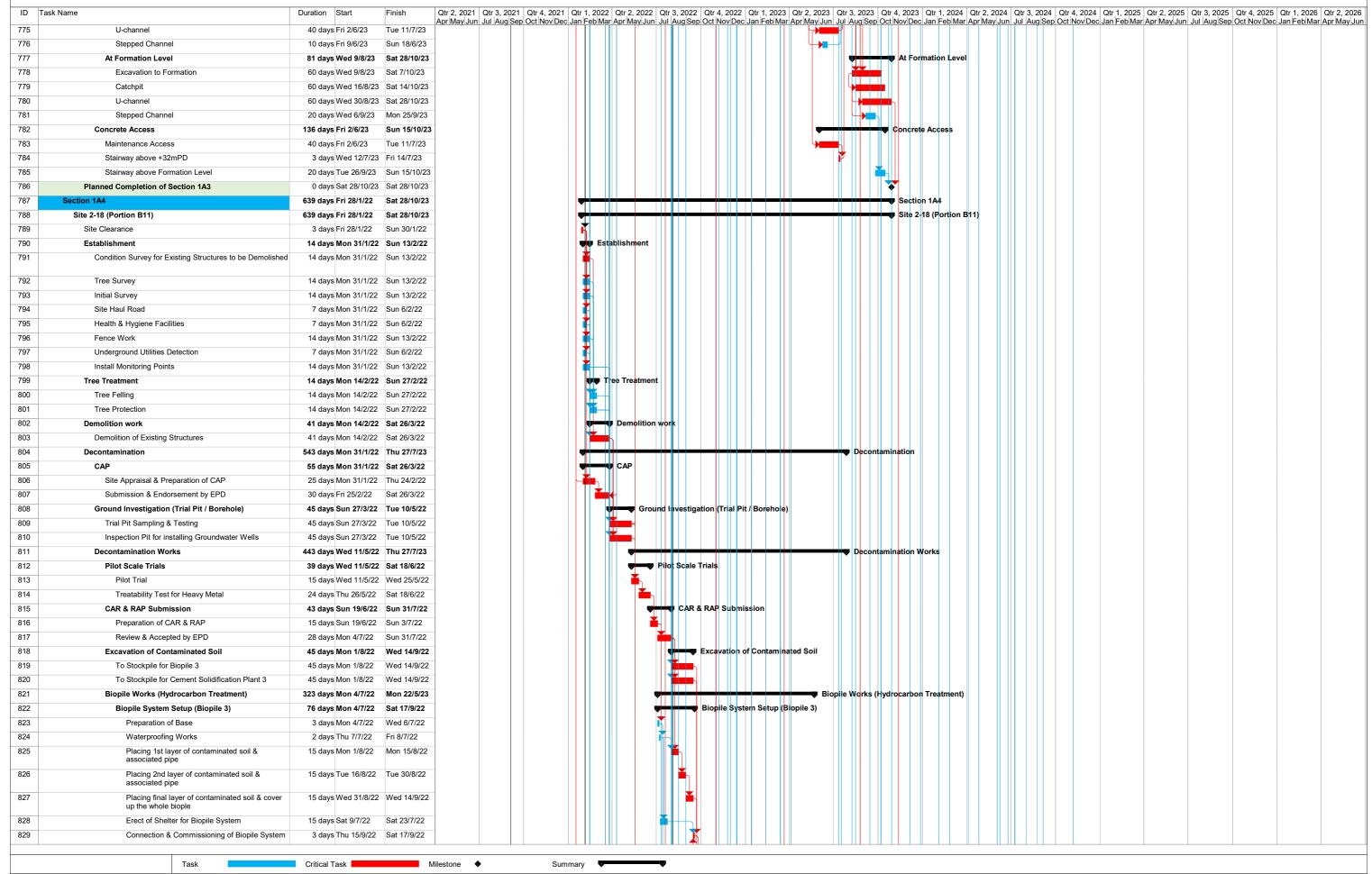
ID Task Name Duration Start Finish Qtr 2, 2021 | Qtr 3, 2021 | Qtr 4, 2021 | Qtr 4, 2021 | Qtr 4, 2021 | Qtr 4, 2022 | Qtr 2, 2022 | Qtr 3, 2022 | Qtr 4, 2022 | Qtr 4, 2022 | Qtr 4, 2022 | Qtr 1, 2023 | Qtr 2, 2023 | Qtr 3, 2023 | Qtr 4, 2023 | Qtr 4, 2024 | Qtr 1, 2024 | Qtr 1, 2024 | Qtr 1, 2025 | Qtr 3, 2025 | Qtr 3, 2025 | Qtr 3, 2025 | Qtr 4, 2025 | Qtr 1, 2026 | Qtr 2, 2026 | Qtr 3, 2026 | Qtr 4, 2026 | Qt eb Mar Apr May Jun Jul Aug Sep Oct Nov Dec Jan Feb Mar Apr May Jun Jul Aug Sep 609 Stairway above +30mPD 10 days Sat 24/6/23 Mon 3/7/23 610 10 days Fri 22/9/23 611 Planned Completion of Section 1A1 0 days Sat 28/10/23 Sat 28/10/23 612 792 days Sat 28/8/21 Sat 28/10/23 613 Site 3-7 (Portion A2,B2,B3,B5) 792 days Sat 28/8/21 Sat 28/10/23 Site 3-7 (Portion A2,B2,B3,B5) 614 Site Clearance 158 days Sat 28/8/21 Tue 1/2/22 615 5 days Sat 28/8/21 Wed 1/9/21 Site Clearance for Portion A2 616 5 days Fri 28/1/22 Tue 1/2/22 Site Clearance for Portion B2.B3.B5 617 Fstahlishment 181 days Thu 2/9/21 Tue 1/3/22 618 Condition Survey for Existing Structures to be Demolished 14 days Thu 2/9/21 Wed 15/9/21 for Portion A2 Condition Survey for Existing Structures to be Demolished for Portion B2,B3,B5 619 14 days Wed 2/2/22 Tue 15/2/22 620 Tree Survey for Portion A2 14 days Thu 2/9/21 Wed 15/9/21 621 Tree Survey for Portion B2,B3,B5 14 days Wed 2/2/22 Tue 15/2/22 622 Initial Survey for Portion A2 14 days Thu 2/9/21 Wed 15/9/21 623 Initial Survey for Portion B2,B3,B5 14 days Wed 2/2/22 Tue 15/2/22 624 Site Haul Road for Portion A2 7 days Thu 2/9/21 Wed 8/9/21 625 Site Haul Road for Portion B2,B3,B5 7 days Wed 2/2/22 Tue 8/2/22 626 Health & Hygiene Facilities 7 days Thu 2/9/21 Wed 8/9/21 627 Fence Work & Gate for Portion A2 14 days Thu 2/9/21 Wed 15/9/21 628 Fence Work for Portion B2,B3,B5 14 days Wed 2/2/22 Tue 15/2/22 629 Underground Utilities Detection for Portion A2 7 days Thu 2/9/21 Wed 8/9/21 630 Underground Utilities Detection for Portion B2,B3,B5 7 days Wed 2/2/22 Tue 8/2/22 Install Monitoring Points 631 14 days Wed 16/2/22 Tue 1/3/22 632 167 days Thu 16/9/21 Tue 1/3/22 Tree Treatment 633 14 days Thu 16/9/21 Wed 29/9/21 Tree Felling for Portion A2 634 Tree Felling for Portion B2,B3,B5 14 days Wed 16/2/22 Tue 1/3/22 635 Tree Protection Portion A2 14 days Thu 16/9/21 Wed 29/9/21 636 Tree Protection Portion B2,B3,B5 14 days Wed 16/2/22 Tue 1/3/22 637 Demolition work 71 days Wed 16/2/22 Wed 27/4/22 638 71 days Wed 16/2/22 Wed 27/4/22 Demolition of Existing Structures 639 668 days Thu 30/9/21 Sat 29/7/23 640 180 days Thu 30/9/21 Mon 28/3/22 641 Site Appraisal for Portion A2 60 days Thu 30/9/21 Sun 28/11/21 642 Site Appraisal for Portion B2,B3,B5 & Preparation of CAP for all Portions 25 days Wed 2/2/22 Sat 26/2/22 643 30 days Sun 27/2/22 Mon 28/3/22 Submission & Endorsement by EPD 644 Ground Investigation (Trial Pit / Borehole) 45 days Tue 29/3/22 Thu 12/5/22 645 Trial Pit Sampling & Testing 45 days Tue 29/3/22 Thu 12/5/22 646 Inspection Pit for installing Groundwater Wells 45 days Tue 29/3/22 Thu 12/5/22 647 443 days Fri 13/5/22 Sat 29/7/23 Decontamination Works 648 Scale Trials Pilot Scale Trials 39 days Fri 13/5/22 Mon 20/6/22 649 Pilot Trial 15 days Fri 13/5/22 Fri 27/5/22 650 Treatability Test for Heavy Metal 24 days Sat 28/5/22 Mon 20/6/22 651 **CAR & RAP Submission** 43 days Tue 21/6/22 Tue 2/8/22 652 Preparation of CAR & RAP 15 days Tue 21/6/22 Tue 5/7/22 653 Review & Accepted by EPD 28 days Wed 6/7/22 Tue 2/8/22 654 **Excavation of Contaminated Soil** 45 days Wed 3/8/22 Fri 16/9/22 655 To Stockpile for Biopile 1 45 days Wed 3/8/22 Fri 16/9/22 656 To Stockpile for Cement Solidification Plant 1 45 days Wed 3/8/22 Fri 16/9/22 657 Biopile Works (Hydrocarbon Treatment) 323 days Wed 6/7/22 Wed 24/5/23 658 Biopile System Setup (Biopile 1) 76 days Wed 6/7/22 Mon 19/9/22 659 3 days Wed 6/7/22 Fri 8/7/22 Preparation of Base 660 Waterproofing Works 2 days Sat 9/7/22 Sun 10/7/22 661 Placing 1st layer of contaminated soil & 15 days Wed 3/8/22 Wed 17/8/22 662 Placing 2nd layer of contaminated soil & 15 days Thu 18/8/22 Thu 1/9/22 Summary -Critical Task ■ Milestone ◆




Hung Shui Kiu/Ha Tsuen New Development Area Stage 1 Works -

Site Formation and Engineering Infrastructure






Site Formation and Engineering Infrastructure




Site Formation and Engineering Infrastructure

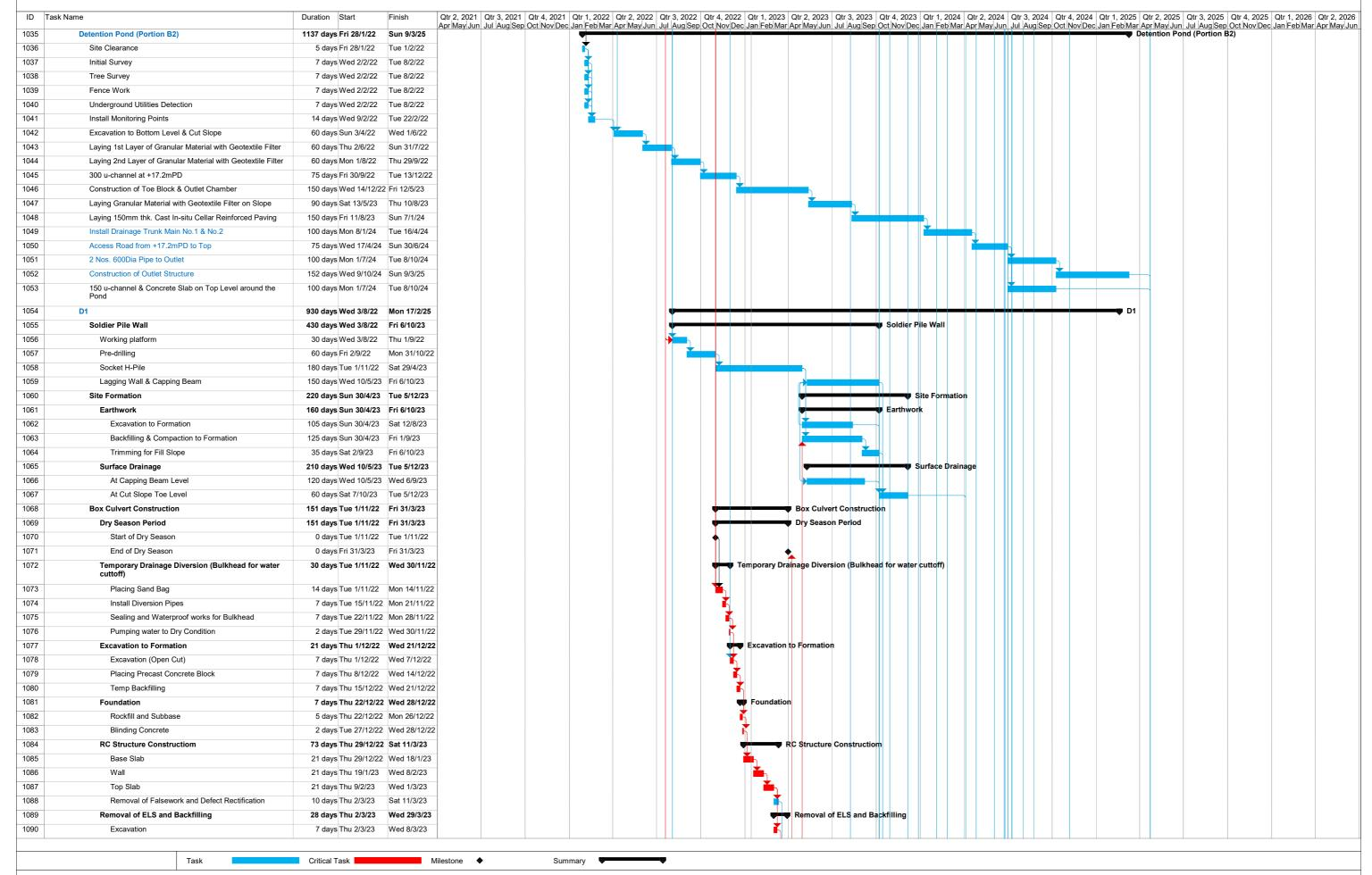


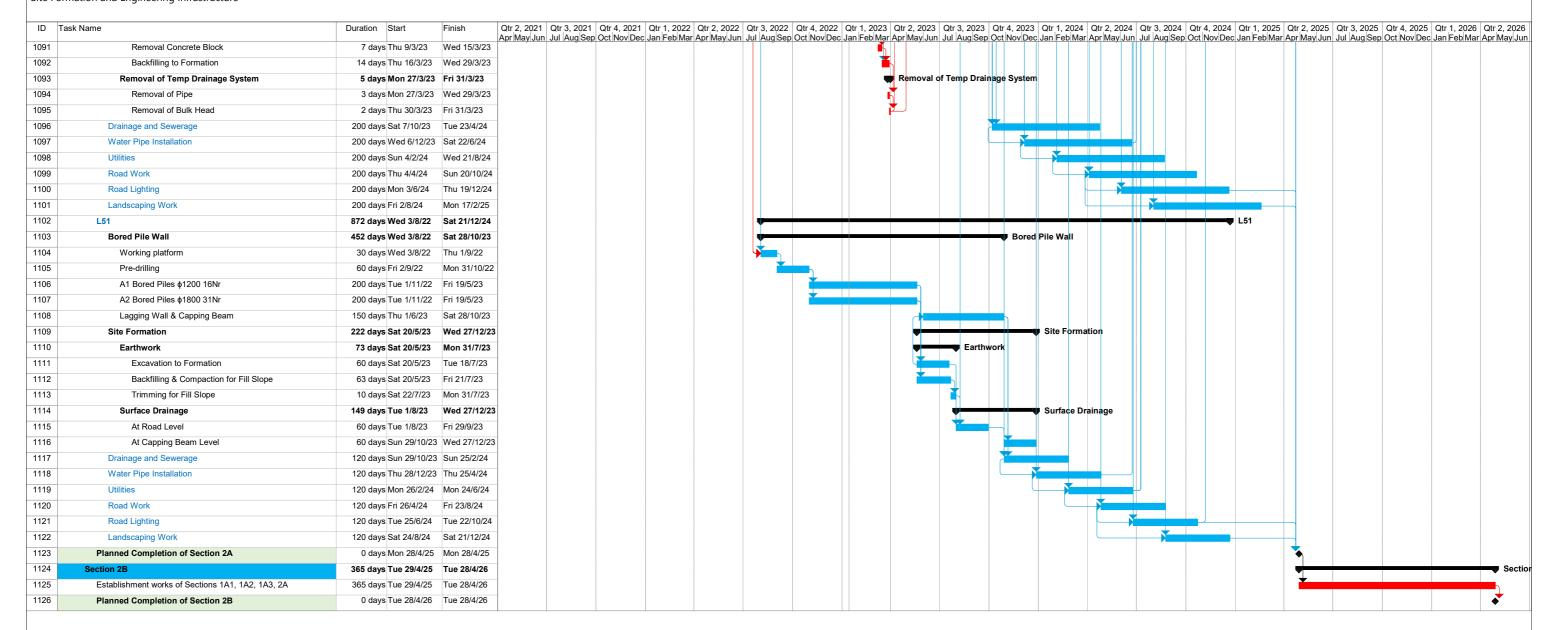
07 Oct 2022

Hung Shui Kiu/Ha Tsuen New Development Area Stage 1 Works - Site Formation and Engineering Infrastructure



Hung Shui Kiu/Ha Tsuen New Development Area Stage 1 Works - Site Formation and Engineering Infrastructure





Summary -

Critical Task

■ Milestone ◆

Task

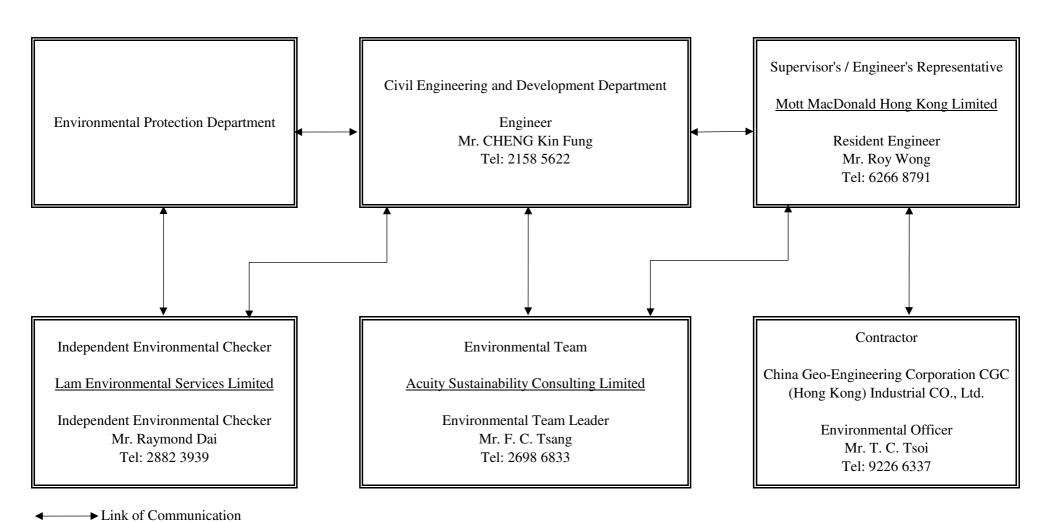




Appendix B
Project Organization Chart



Project Organization Chart







Appendix C

Project Implementation Schedule (PIS)





Environmental Mitigation Implementation Schedule (EMIS)

EM&A Ref.	Mitigation Measures	Objective of the recommended measure & main concerns to address	Implement Agent	Implementation Timing	Requirements and / or Standards to be Achieved	Implementation status
Air Quali	ty					
	Watering once per hour on active works areas, exposed areas and unpaved haul roads to reduce dust emission	To minimize the dust impact	Contractor	Construction Phase	Air Pollution Control Ordinance (APGO)	Implemented
	The active construction works area should be reduced to one-third of monthly average work of the respective Work Contract so as to alleviate adverse dust impact.				(APCO) • To control the dust impact to meet HKAQO and TM-EIAO criteria	Implemented
	When there are open excavation and spoil handling works, hoarding of 3m high should be provided along the construction site boundary adjacent to the non-construction areas such as residential, educational institutes or recreation area in use so as to minimize the dust impact.					To be Implemented
S4.10	 Dust suppression measures stipulated in Air Pollution Control (Construction Dust) Regulation and good site practices: Use of regular watering to reduce dust emissions from exposed site surfaces and unpaved roads, particularly during dry weather. Use of frequent watering for particularly dusty construction areas and areas close to Air Sensitive Receivers (ASRs). Side enclosure and covering of any aggregate or dusty material storage piles to reduce emissions. Where this is not practicable owing to frequent usage, watering shall be applied to aggregate fines. Open stockpiles shall be avoided or covered. Where possible, prevent placing dusty material storage piles near ASRs. Tarpaulin covering of all dusty vehicle loads transported to, from and between site locations. Establishment and use of vehicle wheel and body washing facilities at the exit points of the site. 				Air Pollution Control (Construction Dust) Ordinance (APCO) To control the dust impact to meet HKAQO and TM- EIAO criteria	Implemented after observation





EM&A Ref.	Mitigation Measures	Objective of the recommended measure & main concerns to address	Implement Agent	Implementation Timing	Requirements and / or Standards to be Achieved	Implementation status
	 Provision of wind shield and dust extraction units or similar dust mitigation measures at the loading area of barging point, and use of water sprinklers at the loading area where dust generation is likely during the loading process of loose material, particularly in dry seasons/periods. Provision of not less than 2.4m high hoarding from ground level along site boundary where adjoins a road, streets or other accessible to the public except for a site entrance or exit. Good site practice shall also be adopted by the Contractor to ensure the conditions of the hoardings are properly maintained throughout the construction period. Imposition of speed controls for vehicles on site haul roads. Where possible, routing of vehicles and positioning of construction plant should be at the maximum possible distance from ASRs. Every stock of more than 20 bags of cement or dry pulverised fuel ash (PFA) should be covered entirely by impervious sheeting or placed in an area sheltered on the top and the 3 sides. 					
Construct						
S5.13	Use of quiet plant which should be made reference to the Powered Mechanical Equipment (PME) listed in the Technical Memorandum or the Quality Powered Mechanical Equipment (QPME) / other commonly used PME listed in Environmental Protection Department (EPD) web pages as far as possible which includes the Sound Power Level (SWLs) for specific quiet PME.	Reduce the noise levels of plant items	Contractor	Construction Phase	EIAO-TM	Implemented





EM&A Ref.	Mitigation Measures	Objective of the recommended measure & main concerns to address	Implement Agent	Implementation Timing	Requirements and / or Standards to be Achieved	Implementation status
S5.13	Install movable noise barrier and enclosures. The movable noise barrier can provide 5 dB(A) noise reduction for mobile plant and 10 dB(A) noise reduction for static plant. The barrier material shall have a surface mass of not less than 14 kg/m2. The enclosures can provide 15 dB(A) noise reduction	Screen the noisy plant items to be used at all construction sites				To be implemented
S5.13	Proper workfront management and proper grouping of PME during construction activities operated at the critical work areas	Reduce the construction noise				Implemented
S5.13	Maintain the recommended minimum separation between the schools and the critical works areas during examination periods	impact				N/A
S5.13	 Good Site Management Practices only well-maintained plant should be operated on-site, and plant should be serviced regularly during the construction programme; machines and plant (such as trucks and cranes) that may be in intermittent use should be shut down between work periods or should be throttled down to a minimum; plant known to emit noise strongly in one direction, where possible, be orientated so that the noise is directed away from nearby NSRs silencers or mufflers on construction equipment should be properly fitted and maintained during the construction works mobile plant should be sited as far away from NSRs as possible and practicable; and material stockpiles, site offices and other structures should be effectively utilized, where practicable, to screen noise from on-site construction activities. 	Control construction airborne noise				Implemented
S5.13	Liaison with the school representative(s) to obtain the examination schedule so as to avoid noisy construction activities during school examination period.					N/A



EM&A Ref.	Mitigation Measures	Objective of the recommended measure & main concerns to address	Implement Agent	Implementation Timing	Requirements and / or Standards to be Achieved	Implementation status
S5.13	Set up a liaison group among CEDD, relevant government departments, contractors of the Works contracts, etc. during construction phase of the Project to ensure proper implementation of mitigation measures					To be implemented
Water Qu	ality					
S6.11	Surface run-off from construction sites should be discharged into stormwater drains via adequately designed sand/silt removal facilities such as sand traps, silt traps and sedimentation basins. Channels/earth bunds/sandbag barriers should be provided on site to properly direct stormwater to such silt removal facilities. Perimeter channels should be provided on site boundaries where necessary to intercept stormwater run-off from outside the site so that it will not wash across the site. Catchpits and perimeter channels should be constructed in advance of site formation works and earthworks.	To minimise impact from construction site run-off	Contractor	Construction Phase	Water Pollution Control Ordinance (WPCO), Technical Memorandum on EIA Ordinance (EIAO-TM), ProPECC PN 1/94, Technical	To be implemented
S6.11	Silt removal facilities, channels and manholes should be maintained, and the deposited silt and grit should be removed regularly, at the onset of and after each rainstorm to prevent local flooding. Any practical options for the diversion and realignment of drainage should comply with both engineering and environmental requirements in order to provide adequate hydraulic capacity of all drains.				Memorandum on Standards for Effluents Discharged into Drainage and Sewerage Systems, Inland	To be implemented
S6.11	Construction works should be programmed to minimise soil excavation works in rainy seasons (April to September). If excavation in soil cannot be avoided in these months or at any time of year when rainstorms are likely, for the purpose of preventing soil erosion, temporary exposed slope surfaces should be covered e.g. by tarpaulin, and temporary access roads should be protected by crushed stone or gravel, as excavation proceeds. Intercepting channels should be provided (e.g., along the crest / edge of excavation) to prevent stormwater run-off from washing across exposed soil surfaces. Arrangements should always be in place in such a way that adequate surface				and Coastal Waters (TM-DSS)	To be implemented





EM&A Ref.	Mitigation Measures	Objective of the recommended measure & main concerns to address	Implement Agent	Implementation Timing	Requirements and / or Standards to be Achieved	Implementation status
	protection measures can be safely carried out well before the arrival of a rainstorm.					
S6.11	Earthworks final surfaces should be well compacted, and the subsequent permanent work or surface protection should be carried out immediately after the final surfaces are formed to prevent erosion caused by rainstorms. Appropriate drainage like intercepting channels should be provided where necessary.					To be implemented
S6.11	Measures should be taken to minimise the ingress of rainwater into trenches. If excavation of trenches in wet seasons is necessary, they should be dug and backfilled in short sections. Rainwater pumped out from trenches or foundation excavations should be discharged into stormwater drains via silt removal facilities.					N/A
S6.11	Open stockpiles of construction materials (e.g., aggregates, sand and fill material) on sites should be covered with tarpaulin or similar fabric during rainstorms.					Implemented
S6.11	Manholes (including newly constructed ones) should always be adequately covered and temporarily sealed so as to prevent silt, construction materials or debris from getting into the drainage system, and to prevent stormwater run-off from getting into foul sewers. Discharge of surface run-off into foul sewers must always be prevented in order not to unduly overload the foul sewerage system.					To be implemented
S6.11	Good site practices should be adopted to remove rubbish and litter from construction sites so as to prevent the rubbish and litter from spreading from the site area. It is recommended to clean the construction sites on a regular basis.					Implemented
S6.11	Water used in ground boring and drilling for site investigation or rock / soil anchoring should as far as practicable be recirculated after sedimentation. When there is a need for final disposal, the wastewater should be discharged into stormwater drains via silt removal facilities.	To minimise impact from boring and drilling water				N/A





EM&A Ref.	Mitigation Measures	Objective of the recommended measure & main concerns to address	Implement Agent	Implementation Timing	Requirements and / or Standards to be Achieved	Implementation status
S6.11	All vehicles and plant should be cleaned before they leave a construction site to minimise the deposition of earth, mud, debris on roads. A wheel washing bay should be provided at every site exit if practicable and wash-water should have sand and silt settled out or removed before discharging into stormwater drains. The section of construction road between the wheel washing bay and the public road should be paved with backfall to reduce vehicle tracking of soil and to prevent site run-off from entering public road drains	To minimise impact from wheel washing water				Implemented
S6.11	Acidic wastewater generated from acid cleaning, etching, pickling and similar activities should be neutralised to within the pH range of 6 to 10 before discharging into foul sewers.	To minimise impact from acidic wastewater				N/A
\$6.11	There is a need to apply to EPD for a discharge licence for discharge of effluent from the construction site under the WPCO. The discharge quality must meet the requirements specified in the discharge licence. All the run-off and wastewater generated from the works areas should be treated so that it satisfies all the standards listed in the TM-DSS.	To minimise impact from effluent discharges				Implemented
S6.11	Beneficial uses of the treated effluent for other on-site activities such as dust suppression, wheel washing and general cleaning etc., can minimise water consumption and reduce the effluent discharge volume. If monitoring of the treated effluent quality from the works areas is required during the construction phase of the Project, the monitoring should be carried out in accordance with the relevant WPCO licence. The beneficial uses of the treated effluent for other on-site activities such as dust suppression, wheel washing and general cleaning etc., can minimise water consumption and reduce the effluent discharge volume. If monitoring of the treated effluent quality from the works areas is required during the construction phase of the Project, the monitoring should be carried out in accordance with the relevant WPCO licence.	To minimise impact from effluent discharges				Implemented





EM&A Ref.	Mitigation Measures	Objective of the recommended measure & main concerns to address	Implement Agent	Implementation Timing	Requirements and / or Standards to be Achieved	Implementation status
S6.11	To minimise the potential water quality impacts from the construction works located near any inland watercourses, the practices outlined in ETWB TC (Works) No. 5/2005 "Protection of natural streams/rivers from adverse impacts arising from construction works" should be adopted where applicable: • Impermeable sheet piles and cofferdams should be used as required to divert water flow from the construction works area so that all the construction works would be undertaken within a dry zone and physically separated from the watercourses. • The proposed works should preferably be carried out within the dry season where the flow in the stormwater culvert/water channel/stream is low. • The use of less or smaller construction plants may be specified in works areas close to the inland water bodies. • Temporary storage of materials (e.g. equipment, filling materials, chemicals and fuel) and temporary stockpile of construction materials should be located well away from any watercourses during carrying out of the construction works. • Stockpiling of construction materials and dusty materials should be covered and located away from any watercourses. • Construction debris and spoil should be covered up and/or disposed of as soon as possible to avoid being washed into the nearby water receivers. • Construction activities, which generate large amount of wastewater, should be carried out in a distance away from the watercourses, where practicable. • Mitigation measures to control site run-off from entering the nearby water environment should be implemented to minimise water quality impacts. Surface channels should	To minimise impact from construction works near watercourses			• WPCO, EIAO-TM, ETWB TC9Works) No. 5/2005	N/A





EM&A Ref.	Mitigation Measures	Objective of the recommended measure & main concerns to address	Implement Agent	Implementation Timing	Requirements and / or Standards to be Achieved	Implementation status
	 be provided along the edge of the waterfront within the work sites to intercept the run-off. Construction effluent, site run-off and sewage should be properly collected and/or treated. Any temporary works site inside the stormwater watercourses should be temporarily isolated, such as by placing of sandbags or silt curtains with lead edge at bottom and properly supported props to prevent adverse impact on the stormwater quality. Proper shoring may need to be erected in order to prevent soil/mud from slipping into the inland water bodies. 					
S6.11	The key water quality measure for protection of the revitalised drainage channel water is to avoid polluted site run-off from reaching the revitalised drainage channel water. Relevant mitigation measures should follow the practices outlined in ETWB TC (Works) No. 5/2005 "Protection of natural streams / rivers from adverse impacts arising from construction works" as listed below: • Impermeable sheet piles and cofferdams should be used as required to divert water flow from the construction works area so that all the construction works would be undertaken within a dry zone and physically separated from the revitalised drainage channel water. • The proposed works should preferably be carried out within the dry season where the flow in the revitalised drainage channel is low. • The use of less or smaller construction plants may be specified in works areas close to the revitalised drainage channel. • Temporary storage of materials (e.g. equipment, filling materials, chemicals and fuel) and temporary stockpile of construction materials should be located well away from	To minimise impact from revitalisation and greening of Drainage Channel Banks				N/A





EM&A Ref.	Mitigation Measures	Objective of the recommended measure & main concerns to address	Implement Agent	Implementation Timing	Requirements and / or Standards to be Achieved	Implementation status
	 the revitalised drainage channel during carrying out of the construction works. Stockpiling of construction materials and dusty materials should be covered and located away from the revitalised drainage channel water. Construction debris and spoil should be covered up and/or disposed of as soon as possible to avoid being washed into the nearby revitalised drainage channel. Construction activities, which generate large amount of wastewater, should be carried out a distance away from the revitalised drainage channel, where practicable. Mitigation measures to control site run-off from entering the nearby revitalised drainage channel should be implemented to minimise water quality impacts. Surface channels should be provided along the edge of the revitalised drainage channel within the work sites to intercept the run-off. Construction effluent, site run-off and sewage should be properly collected and/or treated. Any temporary works site inside the revitalised drainage channel should be temporarily isolated, such as by placing of sandbags or silt curtains with lead edge at bottom and properly supported props to prevent adverse impact on the revitalised drainage channel water. Proper shoring may need to be erected in order to prevent soil / mud from slipping into the revitalised drainage channel. 					
S6.11	The construction method and sequence of the proposed construction in watercourses / concrete flood storage pond for works sites of DP12 should be carefully designed so that all the construction works including any excavation and pilling operations would be undertaken within a dry zone and physically separated from the watercourses downstream.	To minimise impact from construction in watercourses / concrete flood storage pond			WPCO, EIAO-TM	N/A





EM&A Ref.	Mitigation Measures	Objective of the recommended measure & main concerns to address	Implement Agent	Implementation Timing	Requirements and / or Standards to be Achieved	Implementation status
S6.11	Impermeable sheet pile walls or cofferdam walls or steel casing should be installed to fully enclose the construction works area (including all the excavation and piling works) in the watercourse / pond prior to the commencement of any works in watercourse / pond. Dewatering of the construction works area or diversion of water flow should be undertaken before the construction works to avoid water flow in the construction works area. Silt removal facilities should be used to clarify the effluent generated from the dewatering operation before discharging back to the watercourse / drainage system.	To minimise impact from construction in watercourses / concrete flood storage pond			WPCO, EIAO-TM, TM-DSS	N/A
S6.11	Any construction works including excavation and pilling activities should be undertaken in a dry zone surrounded by the impermeable sheet pile walls or cofferdam walls or steel casing. Silt curtains should also be deployed around the construction works area inside the watercourse, where practicable, as a second layer of protection to further minimise sediment and contaminant release. All wastewater generated from the pilling activities should be regarded as part of the construction site effluent, which should be properly collected and treated as appropriate to meet the standards stipulated in the TM-DSS before disposal. It is recommended that the construction works in watercourses / pond should be undertaken in dry seasons, where practicable, when the water flow is low.	To minimise impact from construction in watercourses / concrete flood storage pond			WPCO, EIAO-TM	N/A
S6.11	Construction works for removal and diversion of watercourses should be undertaken within a dry zone. Where necessary, cofferdams or similar impermeable sheet pile walls should be used to isolate the works areas from the neighbouring waters.	To minimise impact from removal and diversion of watercourse			WPCO, EIAO-TM	N/A
S6.11	Construction works at watercourse should be undertaken only after flow diversion or dewatering operation is fully completed to avoid water flow in the works area. Dewatering of watercourse should be performed by diverting the water flow to new or temporary drainage. Where necessary, cofferdams or similar impermeable sheet pile walls should be used to isolate				WPCO, EIAO-TM, TM-DSS	N/A





EM&A Ref.	Mitigation Measures	Objective of the recommended measure & main concerns to address	Implement Agent	Implementation Timing	Requirements and / or Standards to be Achieved	Implementation status
	the works areas from neighbouring waters. The permanent or temporary drainage for carrying the diverted flow from existing watercourse to be removed should be constructed and completed before dewatering of that existing watercourse. Construction of all the proposed permanent and temporary drainage should be undertaken in a dry zone prior to receiving any water flow					
S6.11	The Contractor should provide a dry zone for all the construction works to be undertaken in watercourses and stormwater drainage following the tentative works sequence as described above or using other approved methods as appropriate to suit the works condition. The flow diversion works should be conducted in dry season, where possible, when the flow in the watercourse is low. The wastewater and ingress water from the site should be properly treated to comply with the WPCO and the TM-DSS before discharge.				WPCO, EIAO-TM, TM-DSS	N/A
S6.11	The site practices outlined in the ProPECC PN 1/94 "Construction Site Drainage" and ETWB TC (Works) No. 5/2005 "Protection of natural streams/rivers from adverse impacts arising from construction works" should be adopted for the proposed demolition or diversion of watercourses where applicable.				WPCO, EIAO-TM, ProPECC PN 1/94, ETWB TC (Works) No. 5/2005	Implemented
S6.11	Construction works at the existing ponds / wet areas should be conducted only after dewatering of these ponds / wet areas is fully completed. The drained water generated from the dewatering of these ponds / wet areas to be removed should be temporarily stored in appropriate storage tanks or containers for reuse on-site as far as possible. Any surplus drained water should be tankered away for proper disposal at STW in a controlled manner.	To minimise impact from removal of ponds / wet areas			WPCO, EIAO-TM	N/A
S6.11	It is recommended to drain only one pond at a time to minimise the potential water quality impact. Dewatering works at ponds / wet areas should be conducted within dry season to minimise the quantity of drained water. No direct discharge of drained					N/A





EM&A Ref.	Mitigation Measures	Objective of the recommended measure & main concerns to address	Implement Agent	Implementation Timing	Requirements and / or Standards to be Achieved	Implementation status
	water to the stormwater drainage system or marine water should be allowed.					
S6.11	Contractor must register as a chemical waste producer if chemical wastes would be produced from the construction activities. The Waste Disposal Ordinance (Cap 354) and its subsidiary regulations in particular the Waste Disposal (Chemical Waste) (General) Regulation, should be observed and complied with for control of chemical wastes.	To minimise impact from accidental spillage			WPCO, Waste Disposal Ordinance (WDO), Waste Disposal (Chemical Waste) (General) Regulation, EIAO- TM	Implemented
S6.11	Any service workshop and maintenance facilities should be located on hard standings within a bunded area, and sumps and oil interceptors should be provided. Maintenance of vehicles and equipment involving activities with potential for leakage and spillage should only be undertaken within the areas appropriately equipped to control these discharges.				WPCO, WDO, Waste Disposal (Chemical Waste) (General) Regulation, EIAO- TM	N/A
S6.11	 Disposal of chemical wastes should be carried out in compliance with the Waste Disposal Ordinance. The Code of Practice on the Packaging, Labelling and Storage of Chemical Wastes published under the Waste Disposal Ordinance details the requirements to deal with chemical wastes. General requirements are given as follows: Suitable containers should be used to hold the chemical wastes to avoid leakage or spillage during storage, handling and transport. Chemical waste containers should be suitably labelled, to notify and warn the personnel who are handling the wastes, to avoid accidents. Storage area should be selected at a safe location on site and adequate space should be allocated to the storage area. 					Implemented
S6.11	No discharge of sewage to the stormwater system and marine water will be allowed. Adequate and sufficient portable chemical toilets should be provided in the works areas to handle	To minimise impact from workforce sewage effluent			WPCO, EIAO-TM, TM-DSS	Implemented



Monthly El	Monthly EM&A Report						
EM&A Ref.	Mitigation Measures	Objective of the recommended measure & main concerns to address	Implement Agent	Implementation Timing	Requirements and / or Standards to be Achieved	Implementation status	
	sewage from construction workforce. A licensed waste collector should be employed to clean and maintain the chemical toilets on a regular basis.						
S6.11	Notices should be posted at conspicuous locations to remind the workers not to discharge any sewage or wastewater into the surrounding environment. Regular environmental audit of the construction site should be conducted to provide an effective control of any malpractices and achieve continual improvement of environmental performance on site.				WPCO, EIAO-TM	Implemented	
S6.11	Any excavated contaminated material and exposed contaminated surface should be properly housed and covered to avoid generation of contaminated run-off. Open stockpiling of contaminated materials should not be allowed. Any contaminated run-off or wastewater generated from the land decontamination processes should be properly collected and diverted to wastewater treatment facilities (WTF). The WTF shall deploy suitable treatment processes (e.g. oil interceptor / activated carbon) to reduce the pollution level to an acceptable standard and remove any prohibited substances (such as total petroleum hydrocarbon) to an undetectable range. All treated effluent from the wastewater treatment system shall meet the requirements as stated in TM-DSS and should be either discharged into the foul sewers or tankered away for proper disposal.	To minimise impact from contaminated site run-off and wastewater from land decontamination			WPCO, EIAO-TM, TM-DSS	N/A	
S6.11	No direct discharge of groundwater from contaminated areas should be adopted. Prior to any excavation works within the potentially contaminated areas, the baseline groundwater quality in these areas should be reviewed based on the past relevant site investigation data and any additional groundwater quality measurements to be performed with reference to Guidance Note for Contaminated Land Assessment and Remediation and the review results should be submitted to EPD for examination. If the review results indicated that the groundwater to be generated from the excavation works would	To minimise impact from groundwater from contaminated areas			WPCO, TM-DSS, Guidance Note for Contaminated Land Assessment and Remediation	N/A	





EM&A Ref.	Mitigation Measures	Objective of the recommended measure & main concerns to address	Implement Agent	Implementation Timing	Requirements and / or Standards to be Achieved	Implementation status
	be contaminated, this contaminated groundwater should be either properly treated or properly recharged into the ground in compliance with the requirements of the TM-DSS. If wastewater treatment is to be deployed for treating the contaminated groundwater, the wastewater treatment unit shall deploy suitable treatment processes (e.g. oil interceptor / activated carbon) to reduce the pollution level to an acceptable standard and remove any prohibited substances (such as total petroleum hydrocarbon) to an undetectable range. All treated effluent from the wastewater treatment plant shall meet the requirements as stated in the TM-DSS and should be either discharged into the foul sewers or tankered away for proper disposal.					
S6.11	If deployment of wastewater treatment is not feasible for handling the contaminated groundwater, groundwater recharging wells should be installed as appropriate for recharging the contaminated groundwater back into the ground. The recharging wells should be selected at places where the groundwater quality will not be affected by the recharge operation as indicated in section 2.3 of the TM-DSS. The baseline groundwater quality should be determined prior to the selection of the recharge wells and submit a working plan to EPD for agreement. Pollution levels of groundwater to be recharged shall not be higher than pollutant levels of ambient groundwater at the recharge well. Groundwater monitoring wells should be installed near the recharge points to monitor the effectiveness of the recharge wells and to ensure that no likelihood of increase of groundwater level and transfer of pollutants beyond the site boundary. Prior to recharge, free products should be removed as necessary by installing the petrol interceptor. The Contractor should apply for a discharge licence under the WPCO through the Regional Office of EPD for groundwater recharge operation or discharge of treated groundwater.	To minimise impact from groundwater from contaminated areas			WPCO, EIAO-TM, TM-DSS	N/A





EM&A Ref.	Mitigation Measures	Objective of the recommended measure & main concerns to address	Implement Agent	Implementation Timing	Requirements and / or Standards to be Achieved	Implementation status
S6.11	 The following measures should be implemented by the Contractors to minimise the chance of emergency construction site discharge (due to failure of treatment facilities such as sand traps, silt traps, sedimentation basins, oil interceptors etc.): Provide spare or standby treatment facilities of suitable capacities for emergency replacement in case damage or defect or malfunctioning of the duty treatment facilities is observed. Conduct daily integrity checking of the construction site drainage and treatment facilities to inspect malfunctions, in particular before, during and after a storm event. Carry out regular maintenance or desilting works to maintain effectiveness of the construction site drainage and treatment facilities in particular before, during and after a storm event. 	To minimise impact from construction site discharges			WPCO, EIAO-TM, TM-DSS	Implemented
S6.11	An Emergency Response Plan (ERP) should be developed to minimise the potential impact from construction site discharges under failure of treatment facilities during emergency situations or inclement weather. The ERP should give the emergency contacts to mobilise retention facilities and stakeholders to be notified as well as the details of the proposed construction site drainage system and the design and operation of duty and standby treatment facilities. The ERP should also provide the procedures and guidelines for routine integrity checking and maintenance of the drainage system and treatment facilities as well as the emergency response and rectification procedures to restore normal operation of the treatment facilities in case of treatment failure during emergency situation or inclement weather. The Best Management Practices (BMPs) in controlling water pollution arising from the construction activities and an event and action plan with action and limit levels for water quality monitoring should be included in the ERP. The ERP should be submitted	To minimise impact from construction site discharges				Implemented





EM&A Ref.	Mitigation Measures	Objective of the recommended measure & main concerns to address	Implement Agent	Implementation Timing	Requirements and / or Standards to be Achieved	Implementation status
	to the EPD for approval before commencement of the construction works.					
S6.11	Construction of the Project would involve diversion of the existing twin 800 mm diameter rising mains along Tin Ying Road. New sewerage facilities for receiving the diverted sewage flow from the existing rising mains should be constructed prior to the commencement of any demolition and construction works at the existing rising mains. All sewage flow running in the existing rising mains along Tin Ying Road should be diverted to the new sewerage system prior to any demolition and construction works at the existing rising mains. No discharge of sewage flow to the environment should be allowed during the sewerage diversion works.	To minimise impact from sewerage diversion works			WPCO, EIAO-TM	N/A
S6.11	All excavated materials generated from removal and diversion of watercourses, removal and construction works in ponds and wet areas as well as the proposed bridge pier construction works in watercourses should be collected and handled in compliance with the Waste Disposal Ordinance. Excavated sediment, if any, generated from the excavation activities in watercourses, ponds and wet areas should be tested and classified in accordance with the ETWB TCW No. 34/2002 for determining the disposal arrangement for the sediment. No direct disposal of the construction wastes or excavated materials into the stormwater drainage system and marine water should be allowed.	To manage the disposal of sediment			Waste Disposal Ordinance, ETWB TCW No. 34/2002	N/A





EM&A Ref.	Mitigation Measures	Objective of the recommended measure & main concerns to address	Implement Agent	Implementation Timing	Requirements and / or Standards to be Achieved	Implementation status
Waste Ma	nagement					
S8.2	 Good Site Practice The following good site practices are recommended during the construction phase: Nomination of an approved person, such as a site manager, to be responsible for the implementation of good site practices, Training of site personnel in proper waste management and chemical handling procedures. Provision of sufficient waste disposal points and regular collection of waste. Appropriate measures to minimize windblown litter and dust during handing, transportation and disposal of waste; and Preparation of a WMP in accordance with the ETWB TCW No. 19/2005 Environmental Management on Construction Sites and submitted it to the Engineer for approval. 	Minimise waste generation during construction	Contractor	Construction Phase	Waste Disposal Ordinance, Public Cleansing and Prevention of Nuisances Regulation (Cap. 132BK)	Implemented
S8.2	 Waste Reduction Measures Waste reduction is best achieved by proper planning and design at the planning and design phases, as well as by ensuring the implementation of good site practices. The following recommendations are proposed to achieve waste reduction: Segregation and storage of different types of waste in different containers or skips or stockpiles to enhance reuse or recycling of materials and their proper disposal. Adopt proper storage and site practices to minimise the potential for damage to, and contamination of, construction materials; Plan the delivery and stock of construction materials carefully to minimise the amount of waste generated; 				Waste Disposal Ordinance	Implemented





EM&A Ref.	Mitigation Measures	Objective of the recommended measure & main concerns to address	Implement Agent	Implementation Timing	Requirements and / or Standards to be Achieved	Implementation status
	 Sort out demolition debris and excavated materials from demolition works to recover reusable / recyclable portions (i.e. soil, rock, broken concrete, etc.); Maximize the use of reusable steel formwork to reduce the amount of C&D materials; Minimize over ordering concrete, mortars and cement grout by doing careful check before ordering; and Adopt pre-cast construction method instead of cast-in-situ method for construction of concrete structures as far as possible. 					
S8.2	 Storage of Waste Storage of materials on site may induce adverse environmental impacts if not properly managed. The following recommendations should be implemented to minimise the impacts: Waste, such as soil, should be handled and stored well to ensure secure containment, thus minimising the potential of pollution; Maintain and clean storage areas routinely; Stockpiling area should be provided with covers and water spraying system to prevent materials from being windblown or washed away; and Different locations should be designated to stockpile each material to enhance reuse. 	Minimise waste impacts during storage of waste			Waste Disposal Ordinance	Implemented





EM&A Ref.	Mitigation Measures	Objective of the recommended measure & main concerns to address	Implement Agent	Implementation Timing	Requirements and / or Standards to be Achieved	Implementation status
S8.2	 Collection and Transportation of Waste Waste hauler with appropriate permits should be employed by the Contractor for the collection and transportation of waste from works areas to respective disposal outlets. The following recommendation should be implemented to minimise the impacts: Remove waste in timely manner; Employ the trucks with cover or enclosed containers for waste transportation; Obtain relevant waste disposal permits from the appropriate authorities; and Dispose of waste at licensed waste disposal facilities. 	Minimise waste impacts during collection and transportation of waste			Waste Disposal Ordinance	Implemented
S8.2	Construction and Demolition (C&D) Materials Wherever practicable, C&D materials should be segregated from other waste to avoid contamination and ensure acceptability at the public filling areas or reclamation sites. The following mitigation measures should be implemented in handling the C&D materials: • Adopt "selective demolition" technique to demolish the existing structure and facilities with a view to recovering broken concrete effectively for recycling purpose, where possible; • Maintain the stockpile areas and reuse excavated fill material for backfilling; • Carry out on-site sorting to recover the inert C&D materials and reusable and recyclable materials prior to disposal offsite; • Make provisions in the contract documents to allow and promote the use of recycled aggregates where appropriate; and • Implement a trip-ticket system for each works contract in accordance with DEVB TC(W) No. 6/2010 Trip-ticket System for Disposal of Construction and Demolition	Minimise waste impacts from C&D materials			Waste Disposal Ordinance, Land (Miscellaneous Provisions) Ordinance, Waste Disposal (Charges for Disposal of Construction Waste) Regulation (Cap. 354N)	Implemented





EM&A Ref.	Mitigation Measures	Objective of the recommended measure & main concerns to address	Implement Agent	Implementation Timing	Requirements and / or Standards to be Achieved	Implementation status
	Material to ensure that the disposal of C&D materials are properly documented and verified The Contractor should be responsible for devising a system to work for on-site sorting of C&D materials. It is recommended that the system should include the identification of the source of generation, estimated quantity of waste generated, arrangement for on-site sorting and/or collection, designated stockpiling areas, frequency of collection by recycling contractors and frequency of removal off-site.					
S8.2	Asbestos Containing Materials Due to the potential large amount of asbestos containing materials during the site clearance stage, asbestos investigation is required. However, as asbestos investigation will involve a large number of buildings and most premises will involve private access, which cannot be obtained at this stage, it is considered that an asbestos specialist shall be employed by the responsible parties during the construction stage to investigate this issue. Sufficient and reasonable lead time shall be allowed for preparation, vetting and implementation of Asbestos Investigation Report and Asbestos Abatement Plan in accordance with Air Pollution Control Ordinance before commencement of any demolition or site clearance work.	Control the asbestos containing materials and ensure proper storage, handling and disposal			Code of Practice on Handling, Transportation and Disposal of Asbestos Waste ProPECC PN 2/97 Handling of Asbestos Containing Materials in Buildings	N/A
	 Some key precautionary measures related to the handling and disposal of asbestos are listed as following: Adoption of protection, such as full containment, mini containment, or segregation of work area; Provision of decontamination facilities for cleaning of workings, equipment and bagged waste before leaving the work area; Adoption of engineering control techniques to prevent fibre release from work area, such as use of negative pressure 					





EM&A Ref.	Mitigation Measures	Objective of the recommended measure & main concerns to address	Implement Agent	Implementation Timing	Requirements and / or Standards to be Achieved	Implementation status
	 equipment with high efficiency particulate air (HEPA) filters to control air flow between the work area and the outside environment; Wetting of asbestos containing materials before and during disturbance, minimising the breakage and dropping of asbestos containing materials, and packing of debris and waste immediately after it is produced; Cleaning of work area by wet wiping and vacuuming with HEPA-filtered vacuum cleaner; Coating on any surfaces previously in contact with or contained by asbestos with a sealant; Proper bagging, safe storage and disposal of asbestos and asbestos-contaminated waste; Pre-treatment of all effluent from the work area before discharged; and Air monitoring strategy to check the leakage and clearance of the work area during and after the asbestos work. 					
S8.2	Chemical Waste For those processes which generated chemical waste, it may be possible to find alternatives to eliminate the use of chemicals, to reduce the generation quantities or to select a chemical type of less impact on environment, health and safety as far as possible. If chemical waste is produced at the construction site, the Contractor will be required to register with the EPD as a chemical waste producer. Chemical waste should be stored in appropriate containers and collected by a licensed chemical waste contractor. Chemical waste (e.g. spent lubricant oil) should be recycled at an appropriate facility as far as possible, while chemical waste that cannot be recycled should be disposed of at either the CWTC, or another licensed facility.	Control the chemical waste and ensure proper storage, handling and disposal.			Waste Disposal (Chemical Waste) General) Regulation, Code of Practice on the Packaging, Labelling and Storage of Chemical Waste	Implemented





EM&A Ref.	Mitigation Measures	Objective of the recommended measure & main concerns to address	Implement Agent	Implementation Timing	Requirements and / or Standards to be Achieved	Implementation status
S8.2	General Refuse General refuse should be stored in enclosed bins separately from construction and chemical waste. Recycling bins should also be placed to encourage recycling. Preferably enclosed and covered areas should be provided for general refuse collection and routine cleaning for these areas should also be implemented to keep areas clean. A reputable waste collector should be employed to remove general refuse on a daily basis. It is expected that such arrangements would minimise potential environmental impacts.	Minimise production of general refuse and avoid odour, pest and litter impacts			Waste Disposal Ordinance	Implemented
	Excavated Sediment Since the amount of excavated sediment generated from the inland water removal / diversion works is expected to be small, all excavated sediment will be treated and reused on-site as backfilling materials for the Project. This approach avoids the need for off-site disposal that may result in impacts on the marine environment. In addition, all construction works near the watercourses should be undertaken within a dry zone and during dry season to avoid adverse impacts to the environment. The excavated sediment, if stockpiled on site, should be stored in enclosed containers and transported to the on-site treatment facilities as soon as practicable to minimise any potential odour impacts.	Proper handling of excavated sediment			Waste Disposal Ordinance	N/A
	Contaminated Soil It is considered unlikely that contaminated land issues, if any subject to site investigation, would be a concern during either the construction or the operational of the proposed development as remediation on contaminated area would be carried out prior to construction. However, as a precaution, it is recommended that standard good site practices should be implemented during the construction phase to minimise any potential exposure to contaminated soils or groundwater.	Proper handling of contaminated soil			Practice Guide for Investigation and Remediation of Contaminated Land	N/A



ACUITY	aurecon
--------	---------

EM&A Ref.	Mitigation Measures	Objective of the recommended measure & main concerns to address	Implement Agent	Implementation Timing	Requirements and / or Standards to be Achieved	Implementation status
Land Con	atamination					
-	Identified Potentially Contaminated Sites Prior to development of these sites, the Project Proponent should appoint a consultant to re-appraise these sites to update the corresponding findings and sampling and testing requirements presented in the Contamination Assessment Plan (CAP). Supplementary CAP(s), incorporating the findings of the site re-appraisal and the updated sampling and testing strategy, should be prepared and submitted to EPD for approval prior to conducting any site investigation (SI) works. SI works should then be carried out according to the supplementary CAP(s). Contamination Assessment Report (CAR(s)) and, if contaminated soil and/or groundwater identified, Remediation Action Plan (RAP(s)) should be prepared and submitted to EPD for approval. Remaining Non-Contaminated Sites After the sites are handed over to the Project Proponent for development, the Project Proponent should appoint a consultant to revisit these sites to assess the latest land uses and site conditions. If any of these sites are found to have potential land contamination issues, the Project Proponents appointed consultant should prepare and submit supplementary CAP(s) to EPD for approval prior to conducting any SI works. SI works should then be carried out according to the supplementary CAP(s). CAR(s) and, if contaminated soil and/or groundwater identified, RAP(s) should be prepared and submitted to EPD for approval	Identify the presence, nature and extent of contamination and formulate the necessary remedial actions	CEDD/ Detailed Design Consultant / Contractor	After the land is resumed and handed over to the Project Proponent and prior to commencement of any remediation / construction works.	EIAO-TM, Guidance Manual for Use of Risk- Based Remediation Goals (RBRGs) for Contaminated Land Management, Guidance Notes for Contaminated Land Assessment and Remediation; and Practice Guide for Investigation and Remediation of Contaminated Land	N/A N/A





EM&A Ref.	Mitigation Measures	Objective of the recommended measure & main concerns to address	Implement Agent	Implementation Timing	Requirements and / or Standards to be Achieved	Implementation status
-	Any contaminated soil and groundwater should be treated according to EPD's approved RAP(s) and RR(s) should be submitted to EPD for agreement after completion of the remediation works.	Remediate any contaminated soil and groundwater and demonstrate that the remediation works are adequate and is carried out in accordance with EPD's approved RAP(s).	Contractor	After the land is resumed and handed over to the PP and prior to commencement of any construction works.		N/A
Ecology						
S10.2.4	Scheduling the site formation and construction works at Sites 3-32, 3-33, 3-37, 3-39 and 3-40 outside the breeding season of ardeids	Minimise disturbance impacts to breeding ardeids in San Sang San Tsuen egretry	CEDD / Contractor	Construction phase	TM-EIAO	N/A
S10.2.5	Provision of screening (e.g., hoarding) at adjacent habitats within CA at northwest of San Sang San Tsuen.	Disturbance impacts (e.g. noise/vibration, visual) to adjacent habitats within the CA				N/A
S10.2.6	Hoarding around "Green Belt" zoning to mitigate construction disturbance impacts to the Crested Serpent Eagle habitat.	Minimise construction disturbance impacts to the Crested Serpent Eagle habitat				N/A
S10.2.7	Carefully design the construction methods and sequence of the proposed pier in the watercourses so that all piling and excavation works would be done within dry zone and physically separated from the watercourse downstream	Minimise potential water quality impacts to the habitats of the main channel and waterbird species				N/A



EM&A Ref.	Mitigation Measures	Objective of the recommended measure & main concerns to address	Implement Agent	Implementation Timing	Requirements and / or Standards to be Achieved	Implementation status
S10.2.8	An ecologist with relevant experience should be consulted before the clearance of any bat roost.	Ensure no bat roost would be damaged due to the proposed development				N/A
S10.2.10	Provision of hoarding for proper delineation of works boundary.	Minimise construction disturbance impacts to existing mitigation ponds				Implemented
S10.2.11	General dust and noise control measures.	Mitigate disturbance impacts to the surrounding habitats and associated wildlife				Implemented
S10.2.12	Night-time lighting control.	Minimise glare disturbance to wildlife				Implemented
S10.2.13 - S10.2.15	Good site practices during the construction phase to avoid any pollution entering any nearby watercourses.	Minimise water quality impacts to nearby water bodies				Implemented
Fisheries					L	
S.13.4.8	Follow the mitigation measures proposed in the water quality assessment for construction and operational phase.	To protect fisheries resources from potential indirect impacts arising from deterioration of water quality	Contractor	Construction phase	EIA, contractual requirments	N/A





EM&A Ref.	Mitigation Measures	Objective of the recommended measure & main concerns to address	Implement Agent	Implementation Timing	Requirements and / or Standards to be Achieved	Implementation status
Landscape	e and Visual					
CM1	Minimised construction area and contractor's temporary works areas The construction area and contractor's temporary works areas should be minimised. General Good Practice Measures - For areas unavoidably disturbed by the Project on a short-term basis e.g., works areas, the general principle to try and restore these to their former state to suit future land use, should be adhered to	Minimise impacts on adjacent landscape	Government/ Developer/ Detailed Design Consultant/ Contractor	Prior to construction, construction stages. This should be implemented as soon as the areas become available, to achieve early establishment	-	Implemented
CM2	Stripping and storing of topsoil Topsoil, where identified, should be stripped and stored for reuse in the construction of the soft landscape works, where practical. The Contract Specification shall include storage and reuse of topsoil as appropriate. On potentially contaminated sites (as per Section 8) where investigation results indicate soil contamination is present, the use of contaminated soils for planting is to be avoided where appropriate.	Minimise the loss of existing topsoil and reduce the need to provide imported material		Detailed design, construction stages	-	Implemented





EM&A Ref.	Mitigation Measures	Objective of the recommended measure & main concerns to address	Implement Agent	Implementation Timing	Requirements and / or Standards to be Achieved	Implementation status
СМЗ	Protection of existing trees Tree Protection & Preservation – Exiting trees to be retained within the Project site should be carefully protected during construction. Detailed Tree Protection Specification shall be provided in the Contract Specification. Under this specification, the Contractor shall be required to submit, for approval, a detailed working method statement for the protection of trees prior to undertaking any works adjacent to all retained trees, including trees in Contractor's works areas. A detailed tree survey will be carried out for the Tree Removal Application (TRA) process which will be carried out at the later detailed design stage of the Project. The detailed tree survey will propose which trees should be retained, transplanted or felled and will include details of tree protection measures for those trees to be retained.	Protect and Preserve Trees			ETWB Technical Circular Works (TCW) No. 29/2004 and 3/2006	Implemented
CM4	Transplantation of existing trees where practical Trees unavoidably affected by the Project works should be transplanted where practical. Trees should be transplanted straight to their final receptor site and not held in a temporary nursery as far as possible. A detailed Tree Transplanting Specification shall be provided in the Contract Specification, where applicable. Sufficient time for necessary tree root and crown preparation periods shall be allowed in the Project programme. A detailed transplanting proposal will be submitted to relevant government departments for approval in accordance with ETWBTC 2/2004 and 3/2006 and final locations of transplanted trees should be agreed prior to commencement of the work. For trees associated with highways e.g. roadside planting along highways, that are unavoidably affected and should be transplanted, HyD HQ/GN/13 'Interim Guidelines for Tree Transplanting Works under Highways Department's Vegetation Maintenance Ambit' should be referred to.	Transplant Trees where suitable for transplantation		Prior to Construction, Construction Phase & Maintenance in Operation Phase	ETWB TCW 3/2006 and 2/2004 HyD HQ/GN/13 Interim Guidelines for Tree Transplanting Works under Highways Department's Vegetation Maintenance Ambit	Implemented



EM&A Ref.	Mitigation Measures	Objective of the recommended measure & main concerns to address	Implement Agent	Implementation Timing	Requirements and / or Standards to be Achieved	Implementation status
CM5	Control of night-time lighting Control of night-time lighting and glare by hooding all lights. Construction day and night-time lighting should be controlled to minimise glare impact to adjacent VSRs during the construction phase.	Minimise impact of night-time lighting and glare	Government/ Developer/ Contractor	Construction stage	-	Implemented
CM6	Construction of decorative hoarding around construction works Erection of decorative mesh screens or construction hoardings around works areas in visually unobtrusive colours screen hoarding shall be erected along areas of the construction works site boundary where the works site borders publicly accessible routes and/or is close to visually sensitive receivers (VSRs). It is proposed that the screening be compatible with the surrounding environment and where possible, non-reflective, recessive colours be used.	To screen undesirable views of the works site.	Contractor	Construction stage	-	To be implemented
CM7	Reduction of construction period to practical minimum Reduction of construction period to practical minimum	Minimise length of exposure to construction works	Government/ Developer/ Detailed	Construction stage	-	Implemented
CM8	Prevention of run-off Limitation of / Ensuring no run-off into surrounding landscape and prohibit run-off from entering adjacent water bodies and waterways. Refer to guidelines	Minimise / limit impacts on surrounding landscape and adjacent water sea areas	Design Consultant/ Contractor	Construction stage	Guidelines for this include ETWB Technical Circular (Works) No. 5/2005 Protection of natural streams/rivers from adverse impacts arising from construction works; Building Department (BD) Practice Note for Authorised Persons and Registered Structural	Implemented



EM&A Ref.	Mitigation Measures	Objective of the recommended measure & main concerns to address	Implement Agent	Implementation Timing	Requirements and / or Standards to be Achieved	Implementation status
					Engineers 295: Protection of natural streams/rivers from adverse impacts arising from construction works	
CM9	Phasing of construction stage Phasing of the construction stage to reduce visual impacts.	Minimise visual impacts during the construction phase		Construction stage	-	To be implemented
CM10	Advance screen planting Advance screen planting of fast-growing tree and shrub species to noise barriers and hoardings. Trees shall be capable of reaching a height >10m within 10 years.	Minimise length of exposure without long term mitigation measures		Detailed design, construction stages	ETWB TCW 3/2006 and 2/2004	To be implemented
CM11	Minimise disturbance footprints To minimise landscape and visual impacts, the footprint and elevation of such elements should be optimised to reduce topographical/ landform changes, as well as reduce land take and interference with natural terrain. Where there is a need to significantly cut into the existing landform, retaining walls should be considered as well as cut slopes, to minimise landform changes and land resumption, while also considering visual amenity. Earthworks and engineered slopes should be designed to be a visually interesting landform, compatible with the surrounding landscape and to mimic the natural contouring and terrain e.g. introduction and continuation of natural features such as spurs and ridges where appropriate, to support assimilation with the hillside setting.	Reduce topographical changes and minimize land resumption		Detailed design, construction stages	GEO Publication No. 1/2011, Technical Guidelines on Landscape Treatment on Slopes	Implemented
CM12	Protection of existing water courses For all the natural rivers and streams inside the development area, consideration of protection measures should be made to minimise any impacts from the construction works.	Avoid direct impacts to watercourses	Detailed Design Consultant/ Contractor	Detailed design, construction stages	Guidelines for this include ETWB Technical Circular (Works) No.	N/A





EM&A Ref.	Mitigation Measures	Objective of the recommended measure & main concerns to address	Implement Agent	Implementation Timing	Requirements and / or Standards to be Achieved	Implementation status
	Avoid affecting Watercourses – In the detailed design, consideration should be made of watercourses, to minimise any impacts e.g. at new bridge crossings, viaducts, road alignment etc. Guidelines stated should be followed. Bridges and box culverts should also be used to minimise the necessity of watercourse modification and protect the watercourses where necessary.				5/2005 Protection of natural streams/rivers from adverse impacts arising from construction works; Building Department (BD) Practice Note for Authorised Persons and Registered Structural Engineers 295: Protection of natural streams/rivers from adverse impacts arising from construction works	
CM13	Hydroseeding on modified slopes Hydroseeding of modified slopes should be done as soon as grading works are completed to prevent erosion and subsequent loss of landscape resources and character. Woodland tree seedlings and/ or shrubs should be planted where slope gradient and site conditions allow. In addition, landscape planting should be provided for the retaining structures associated with modified slopes where conditions allow. All slope landscaping works should comply with GEO Publication No. 1/2011-Technical Guidelines on Landscape Treatment for Slopes.	To prevent erosion and subsequent loss of landscape resources and character. To ensure man-made slopes are as visually amenable as possible.	Government/ Developer/ Detailed Design Consultant/ Contractor	Prior to Construction, Construction Phase & Maintenance in Operation Phase	GEO publication (1999) – Use of Vegetation as Surface Protection on Slope; GEO Publication No. 1/2011- Technical Guidelines on Landscape Treatment for Slopes	To be implemented



EM&A Ref.	Mitigation Measures	Objective of the recommended measure & main concerns to address	Implement Agent	Implementation Timing	Requirements and / or Standards to be Achieved	Implementation status
Cultural I	Integrate Open Space Network with existing nullah conditions For watercourses affected during construction, measures should be sought to minimise the impact with respect to the existing nullah conditions, existing shrubs and trees along the banks. Where natural streams are unavoidably affected along some of their length, they can be diverted to avoid the proposed new developments and retain the integrity of the whole stream. Detailed design of any stream diversion should follow the Guidelines in ETWB Technical Circular (Works) No. 5/2005 (Protection of natural streams/rivers from adverse impacts arising from construction works) and appropriate construction methods should be used.	Minimise / limit impacts on surrounding landscape and adjacent water sea areas			ETWB TCW No. 5/2005 – Protection of natural streams/rivers from adverse impacts arising from construction works; DSD Practice Note No.1/2005, Guidelines on Environmental Considerations for River Channel Design	N/A
S13.1.1	The archaeological impact arising from the construction works should be assessed when the detailed design of the works is available. Preservation in situ is the top priority to safeguard the archaeological remains in the impacted area by amending the layout plans of the construction works. However, if the works cannot avoid disturbance to the archaeological deposit, depending on degree of direct impact, the following mitigation measures should be considered, such as archaeological surveys, archaeological watching brief, preservation by record and relocation of archaeological remains. The scope and programme of the archaeological fieldwork would be agreed with AMO.	Minimise impact to archaeology in SAIs	Contractor	Prior to construction phase commencement	Environmental Impact Assessment Ordinance EIAO (Cap.499) and Technical Memorandum (EIAO-TM) Guidance Note on Assessment of Impact on Sites of Culture Heritage in Environmental Impact Assessment Studies (GCH-EIA) Antiquities and Monuments Ordinance (A&MO)	N/A





EM&A Ref.	Mitigation Measures	Objective of the recommended measure & main concerns to address	Implement Agent	Implementation Timing	Requirements and / or Standards to be Achieved	Implementation status
					Hong Kong Planning Standards and Guidelines (HKPSG) Guidelines for Cultural Heritage Impact Assessment (GCHIA)	
S13.1.2	Further archaeological survey is required to be conducted at APA 1 and APA 2 to ascertain the extent of any archaeological remains within the APAs if any construction works will be carried out. Based on the findings of the survey, mitigation measures could be proposed, such as preservation in situ, preservation by record, or relocation of archaeological remains, in prior agreement with the AMO. Direct impact arising from the proposed development within APA 3 should be avoided as far as possible.	Minimise impact to archaeology in APAs.			EIAO-TM GCH-EIA A&MO HKPSG GCHIA	N/A
S13.1.5	Preservation by record (including cartographic and photographic record) prior to any construction works would be required for the directly impacted built heritage.	Minimise impact to built heritage			EIAO-TM GCH-EIA HKPSG GCHIA	N/A
-	A Conservation Management Plan should be proposed to implement future maintenance and management of the cultural heritage.	Maximise the public education, heritage and cultural tourism related opportunities in this area as heritage attractions.	CEDD		EIAO-TM GCH-EIA A&MO HKPSG GCHIA	N/A





Appendix D

Environmental Monitoring Schedule

Contract No. WD/02/2021

Environmental Team for Hung Shui Kiu/ Ha Tsuen New Development Area Stage 1 Works - Site Formation and Engineering Infrastructure

		Eı	nvironmental Monitoring Sched	ule		
			February 2023			
Sun	Mon	Tue	Wed	Thur	Fri	Sat
			1	Water Quality Monitoring (U1, U2, SW, HT, TKW, TKW1)	3	Water Quality Monitoring (U1, U2, SW, HT, TKW, TKW1)
5	6 Water Quality Monitoring (U1, U2, SW, HT, TKW, TKW1)	7	8 Water Quality Monitoring (U1, U2, SW, HT, TKW, TKW1)	9	10 Water Quality Monitoring (U1, U2, SW, HT, TKW, TKW1)	11
12	13	Water Quality Monitoring (U1, U2, SW, HT, TKW, TKW1)	15	16 Water Quality Monitoring (U1, U2, SW, HT, TKW, TKW1)	17	Water Quality Monitoring (U1, U2, SW, HT, TKW, TKW1)
19	20	Water Quality Monitoring (U1, U2, SW, HT, TKW, TKW1)	22	Water Quality Monitoring (U1, U2, SW, HT, TKW, TKW1)	24	Water Quality Monitoring (U1, U2, SW, HT, TKW, TKW1)
26	Water Quality Monitoring (U1, U2, SW, HT, TKW, TKW1)	28				

Water Quality Monitoring Station:

U1 - Upstream Station

U2 - Upstream Station

SW - Gradient station (downstream of U1 and the construction site of Road D1)

HT - Gradient station (downstream of U2 and the construction site of Road D1)

TKW1 - Gradient station (downstream of the construction site of Road D1)

TKW - Gradient station (downstream of the construction site of Road D1)

Contract No. WD/02/2021

Environmental Team for Hung Shui Kiu/ Ha Tsuen New Development Area Stage 1 Works

- Site Formation and Engineering Infrastructure

			e Environmental Monitoring			
			March 2023			
Sun	Mon	Tue	Wed	Thur	Fri	Sat
			Water Quality Monitoring (U1, U2, SW, HT, TKW, TKW1)	2	Water Quality Monitoring (U1, U2, SW, HT, TKW, TKW1)	4
5	6	7 Water Quality Monitoring (U1, U2, SW, HT, TKW, TKW1)	8	9 Water Quality Monitoring (U1, U2, SW, HT, TKW, TKW1)		11 Water Quality Monitoring (U1, U2, SW, HT, TKW, TKW1)
12	Water Quality Monitoring (U1, U2, SW, HT, TKW, TKW1)	14	Water Quality Monitoring (U1, U2, SW, HT, TKW, TKW1)		Water Quality Monitoring (U1, U2, SW, HT, TKW, TKW1)	18
19	20	Water Quality Monitoring (U1, U2, SW, HT, TKW, TKW1)		Water Quality Monitoring (U1, U2, SW, HT, TKW, TKW1)		Water Quality Monitoring (U1, U2, SW, HT, TKW, TKW1)
26		Water Quality Monitoring (U1, U2, SW, HT, TKW, TKW1)		30 Water Quality Monitoring (U1, U2, SW, HT, TKW, TKW1)	31	

Water Quality Monitoring Station:

- U1 Upstream Station
- U2 Upstream Station
- SW Gradient station (downstream of U1 and the construction site of Road D1)
- HT Gradient station (downstream of U2 and the construction site of Road D1)
- TKW1 Gradient station (downstream of the construction site of Road D1)
- TKW Gradient station (downstream of the construction site of Road D1)





Appendix E Calibration Certification



REPORT OF EQUIPMENT PERFORMANCE CHECK/ CALIBRATION

Test Report No.

: R-BB120089

Date of Issue

: 04 January 2023

Page No.

: 1 of 2

PART A - CUSTOMER INFORMATION

Acuity Sustainability Consulting Limited

Unit E, 12/F, Ford Glory Plaza 37-39 Wing Hong Street, Cheung Sha Wan, Kowloon, Hong Kong

PART B - SAMPLE INFORMATION

Name of Equipment:

HORIBA U-53

Manufacturer:

HORIBA

Serial Number:

S2A98W8H

Date of Received :

30 December 2022

Date of Calibration:

30 December 2022

Date of Next Calibration: Request No.:

29 March 2023 D-BB120089

PART C - REFERENCE METHODS/ DOCUMENTS FOR THE CALIBRATION

Test Parameter

Reference Method

pH value

APHA 21e 4500 H+

Temperature

Section 6 of international Accreditation New Zealand Technical Guide no. 3 Second edition March

2008: Working Thermometer Calibration Procedure

Salinity

APHA 21e 2520 B

Dissolved oxygen

APHA 21e 4500 O

Turbidity

APHA 21e 2130 B

PART D - CALIBRATION RESULT

(1) pH value

Target (pH unit)	Display Reading (pH unit)	Tolerance	Result
4.00	4.18	0.18	Satisfactory
7.42	7.26	-0.16	Satisfactory
10.01	9.86	-0.15	Satisfactory

Tolerance of pH value should be less than \pm 0.2 (pH unit)

(2) Temperature

Reading of Ref. thermometer (°C)	Display Reading (°C)	Tolerance	Result
15	13.89	-1.11	Satisfactory
26	26.25	0.25	Satisfactory
34	33.80	-0.20	Satisfactory

Tolerance of Temperature should be less than ± 2.0 (°C)

(3) Salinity

Expected Reading (g/L)	Display Reading (g/L)	Tolerance (%)	Result
10	10.10	1.00	Satisfactory
20	19.49	-2.55	Satisfactory
30	29.96	-0.13	Satisfactory

Tolerance of Salinity should be less than \pm 10.0 (%)

--- CONTINUED ON NEXT PAGE ---

AUTHORIZED SIGNATORY:

Assistant Manager (Chemical Testing)



專業化驗有限公司 QUALITY PRO TEST-CONSULT LIMITED

Unit 10, 5/F, Wah Wai Centre, 38-40 Au Pui Wan St., Fotan, Hong Kong Email: info@qualityprotest.com; Website: www.qualityprotest.com Tel: (852) 3956 8717; Fax: (852) 3956 3928

REPORT OF EQUIPMENT PERFORMANCE CHECK/ CALIBRATION

Test Report No.

: R-BB120089

Date of Issue

: 04 January 2023

Page No.

: 2 of 2

(4) Dissolved oxygen

Expected Reading (mg/L)	Display Reading (mg/L)	Tolerance	Result
9.01	8.90	-0.11	Satisfactory
5.82	5.64	-0.18	Satisfactory
2.29	1.89	-0.40	Satisfactory
0.74	1.10	0.36	Satisfactory

Tolerance of Dissolved oxygen should be less than \pm 0.5 (mg/L)

(5) Turbidity

Expected Reading (NTU)	Display Reading (NTU)	Tolerance (%)	Result
0	0.86	-	Satisfactory
10	9.86	-1.4	Satisfactory
20	21.3	6.5	Satisfactory
100	106	6.0	Satisfactory
. 800	798	-0.3	Satisfactory

Tolerance of Turbidity should be less than \pm 10.0 (%)

Remark(s)

- 'The "Date of Next Calibration" is recommended according to best practice principals as practiced by QPT or quoted form relevant international standards.
- ·The results relate only to the calibrated equipment as received
- 'The performance of the equipment stated in this report is checked with independent reference material and results compared against a calibrated secondary source.
- "Displayed Reading" denotes the figure shown on item under calibration/ checking regardless of equipment precision or significant figures.
- ·The "Tolerance Limit" mentioned is the acceptance criteria applicable for similar equipment used by Quality Pro Test-Consult Ltd. or quoted form relevant international standards.

--- END OF REPORT ---





Appendix F

Water Quality Monitoring Results and Graphical Presentation





Water Quality Monitoring Location : TKW1

			Water depth	Tempera	iture (°C)	P	H	DO (mg/L)	DC	(%)	Turbidit	ty (NTU)	Suspended S	Solids (mg/L)
Date	Start Time	Weather	(cm)	Value	Average	Value	Average	Value	Average	Value	Average	Value	Average	Value	Average
2/2/2023	14:47	Sunny	9	21.9	21.9	8.0	8.1	4.9	4.9	56.4	56.4	1.1	1.2	1.0	1.0
				21.9		8.1		4.9		56.3		1.2		1.0	
4/2/2023	15:22	Cloudy	9	22.1	22.1	7.4	7.4	4.5	4.5	51.9 51.9	51.9	1.9 2.0	2.0	1.9 2.0	2.0
				24.6		7.4		6.3		75.8		0.6		1.7	
6/2/2023	15:49	Cloudy	7	24.5	24.6	7.5	7.5	6.3	6.3	75.8	75.8	0.5	0.5	1.8	1.8
8/2/2023	16:20	Cloudy	8	24.7	24.7	7.3	7.3	5.2	5.2	62.9	62.9	0.7	0.8	2.4	2.2
0/2/2023	10.20	Croudy	Ü	24.7	21.7	7.3	7.13	5.2	5.2	62.9	02.7	0.8	0.0	1.9	2.2
10/2/2023	15:48	Cloudy	10	24.0	24.1	8.0	8.0	4.4	4.4	52.6	52.8	4.5	4.5	6.5	6.4
	-			24.1		8.0 7.7		4.4	-	53.0		4.5		6.2	
14/2/2023	15:20	Cloudy	8	21.9	21.9	7.7	7.7	6.5	6.5	74.2 74.2	74.2	15.4 15.6	15.5	9.4 9.9	9.7
16/2/2023	14:30	Cloudy	8	21.4	21.4	7.2	7.2	5.6	5.5	63.0	62.8	3.4	3.3	4.2	4.1
10/2/2023	14:50	Cloudy	٥	21.4	21.4	7.2	1.2	5.5	3.3	62.5	02.8	3.2	3.3	4.0	4.1
18/2/2023	15:53	Sunny	7	22.4	22.4	7.3	7.3	5.0	5.0	57.6	57.6	2.1	2.2	1.0	1.1
10/2/2023	13.55	Sumi	,	22.4	22.1	7.3	7.13	5.0	5.0	57.5	57.0	2.3	2.2	1.1	*
21/2/2023	16:56	Sunny	9	21.3	21.3	7.3	7.3	6.1	6.1	68.6	68.6	5.0	5.1	5.3	5.5
				21.3		7.3		6.1		68.6		5.1		5.6	
23/2/2023	16:17	Sunny	6	20.2	20.3	7.5	7.5	7.4	7.4	82.0 81.7	81.9	20.0	20.1	6.4	6.2
	-			21.0		7.4		5.4	-	61.0		10.6		2.0	
25/2/2023	15:37	Sunny	8	21.0	21.0	7.3	7.3	5.4	5.4	61.2	61.1	10.0	10.4	2.4	2.2
		_		21.9		7.2		6.9		78.7		6.9		1.2	
27/2/2023	16:00	Sunny	12	21.9	21.9	7.2	7.2	6.9	6.9	78.7	78.7	7.0	6.9	1.1	1.2

Water Quality N	Monitoring	Location :	: TKW
-----------------	------------	------------	-------

	a	***	Water depth	Tempera	ture (°C)	p	H	DO (mg/L)	DC	(%)	Turbidity (NTU)		Suspended S	Solids (mg/L
Date	Start Time	Weather	(cm)	Value	Average	Value	Average	Value	Average	Value	Average	Value	Average	Value	Average
2/2/2023	14:52	Sunny	13	21.9	21.9	8.1 8.0	8.0	4.6 4.6	4.6	53.0 53.0	53.0	0.4	0.5	1.2	1.1
4/2/2023	15:42	Cloudy	15	22.2	22.2	7.5 7.5	7.5	4.6 4.6	4.6	52.4 52.5	52.5	2.3	2.3	2.8	2.8
6/2/2023	16:00	Cloudy	15	24.4	24.4	7.4	7.5	6.5	6.5	77.5 77.4	77.5	0.7	0.7	1.0	1.0
8/2/2023	16:31	Cloudy	16	24.8	24.8	7.3	7.3	5.2	5.2	62.9	62.9	0.8	0.8	2.1	2.2
10/2/2023	16:01	Cloudy	14	23.8	23.8	8.0	8.0	5.8	5.8	68.7 68.7	68.7	4.5 4.5	4.5	8.3 8.2	8.3
14/2/2023	15:31	Cloudy	18	21.9	21.9	7.8	7.8	6.7	6.7	76.8 76.8	76.8	17.8 17.4	17.6	9.4 9.1	9.3
16/2/2023	14:46	Cloudy	17	21.3	21.4	7.1	7.1	4.4	4.4	50.0 49.9	50.0	2.5	2.5	2.3	2.4
18/2/2023	16:02	Sunny	17	22.6	22.6	7.3	7.3	3.7	3.8	42.8 44.1	43.5	3.0	3.0	2.0	2.2
21/2/2023	17:12	Sunny	15	21.5	21.5	7.3	7.3	6.0	6.1	68.7	68.9	6.2	6.2	5.2	5.2
23/2/2023	16:33	Sunny	14	20.3	20.3	7.5	7.5	7.2	7.2	79.8 79.7	79.8	21.7	22.2	4.7	4.8
25/2/2023	15:48	Sunny	16	21.0	21.0	7.4	7.4	5.3	5.3	59.8 59.7	59.8	10.7	10.6	1.8	2.0
27/2/2023	16:12	Sunny	15	21.9	21.9	7.3	7.3	6.8	6.9	78.4 78.5	78.5	19.2	18.8	1.2	1.3

|--|

Date	Start Time	Weather	Water depth	Tempera	nture (°C)	p	Н	DO (mg/L)	DC	0 (%)	Turbidit	ty (NTU)	Suspended S	Solids (mg/L)
Date	Start Time	Weather	(cm)	Value	Average	Value	Average	Value	Average	Value	Average	Value	Average	Value	Average
2/2/2023	13:27	Sunny	2	21.9	21.9	8.0 8.0	8.0	7.4	7.3	83.9 82.9	82.9	1.4	1.5	6.1	6.2
4/2/2023	14:22	Cloudy	3	21.8 21.8	21.8	8.0 8.0	8.0	4.6 4.6	4.6	51.9 21.9	36.9	1.1	1.1	3.5 3.3	3.4
6/2/2023	14:50	Cloudy	3	24.2	24.3	7.5 7.5	7.5	6.7	6.7	79.5 79.5	79.5	1.5	1.5	4.5	4.7
8/2/2023	15:21	Cloudy	2	24.5 24.5	24.5	7.3	7.3	5.3	5.3	63.4	63.4	2.2	2.2	5.6	5.6
10/2/2023	14:44	Cloudy	3	24.6	24.6	7.0	7.1	5.2	5.2	62.4 62.9	62.7	5.0	5.0	5.8	5.5
14/2/2023	14:07	Cloudy	3	23.0	23.0	8.0	8.0	5.6	5.6	65.3 64.7	65.0	5.3	5.3	7.8	7.6
16/2/2023	13:34	Cloudy	5	22.5 22.4	22.5	8.0 7.9	8.0	7.7	7.8	89.2 89.6	89.4	6.9	6.8	18.0 17.0	17.5
18/2/2023	14:49	Sunny	4	22.2	22.2	8.0	8.0	7.9	7.8	90.1 89.4	89.8	4.6 4.5	4.5	15.0 14.0	14.5
21/2/2023	15:50	Sunny	2	20.6	20.6	7.5	7.5	6.3	6.3	70.1 70.2	70.2	3.4	3.4	4.7	4.6
23/2/2023	15:23	Sunny	3	19.2	19.2	7.7	7.7	5.6	5.6	60.4 59.5	60.0	9.4 9.4	9.4	5.5 5.2	5.4
25/2/2023	14:40	Sunny	2	20.9	20.9	7.9	7.9	5.4	5.4	60.9	60.9	8.3 8.2	8.3	4.1	4.3
27/2/2023	15:05	Sunny	3	22.3	22.3	7.5	7.5	6.9	6.9	79.3 79.4	79.4	11.4	11.1	4.6	4.7



Water Quality Monitoring Location : SW

Date	Start Time	Weather	Water depth	Tempera	nture (°C)	p	Н	DO (mg/L)	DC	(%)	Turbidi	ty (NTU)	Suspended S	Solids (mg/L)
Date	Start Time	Weather	(cm)	Value	Average	Value	Average	Value	Average	Value	Average	Value	Average	Value	Average
2/2/2023	14:23	Sunny	10	21.8	21.8	7.8 7.8	7.8	5.9 5.9	5.9	67.2 67.2	67.2	1.8	1.7	3.4	3.2
4/2/2023	14:50	Cloudy	10	22.0	22.0	7.3	7.3	4.5 4.5	4.5	51.9 52.0	52.0	2.1	2.1	3.3	3.2
6/2/2023	15:32	Cloudy	10	24.1	24.1	7.6	7.6	6.4	6.4	76.7 76.7	76.7	0.5	0.5	6.8	6.5
8/2/2023	16:02	Cloudy	9	24.6	24.6	7.2	7.1	5.2	5.2	62.8	62.9	1.5	1.5	3.8	3.8
10/2/2023	15:24	Cloudy	11	24.0	24.0	7.9	7.9	6.2	6.2	73.9 73.9	73.9	3.0	3.1	3.2	3.1
14/2/2023	14:56	Cloudy	10	22.0 21.9	22.0	7.4	7.4	5.8	5.8	66.7	66.6	4.5	4.5	4.8	4.7
16/2/2023	14:13	Cloudy	7	21.5	21.5	7.1	7.1	4.4 4.2	4.3	49.7 47.6	48.7	4.9	4.8	3.6	3.7
18/2/2023	15:29	Sunny	8	22.5 22.5	22.5	7.2	7.3	5.5	5.5	63.7	63.8	2.1	2.2	3.9	3.7
21/2/2023	16:33	Sunny	8	21.2	21.2	7.3	7.3	4.8	4.8	53.7 53.9	53.8	2.5 2.5	2.5	4.8	5.1
23/2/2023	16:03	Sunny	7	20.0	20.0	7.5	7.5	7.0	7.0	77.1 77.1	77.1	6.6	6.5	5.1	5.2
25/2/2023	15:17	Sunny	8	21.0	21.0	7.2	7.2	4.8	4.9	54.3 54.6	54.5	7.0	7.0	5.7	5.5
27/2/2023	15:43	Sunny	9	22.0 22.0	22.0	7.1	7.1	6.8	6.8	77.5 77.4	77.5	14.4 15.7	15.1	3.1	3.0

Water Quality Monitoring Location : U2

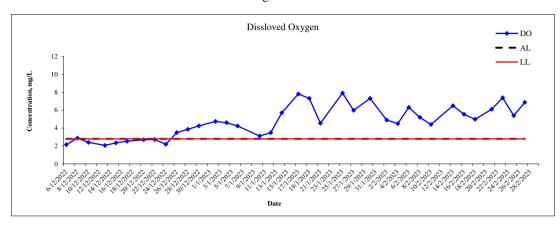
Water Quality			Water depth	Tempera	iture (°C)	p	Н	DO (mg/L)	DC	0 (%)	Turbidi	ty (NTU)	Suspended S	Solids (mg/L)
Date	Start Time	Weather	(cm)	Value	Average	Value	Average	Value	Average	Value	Average	Value	Average	Value	Average
2/2/2023	13:43	Sunny	32	21.8	21.8	7.8 7.8	7.8	7.0 7.0	7.0	79.9 79.3	79.3	1.6 1.6	1.6	2.8	2.8
4/2/2023	14:32	Cloudy	30	21.9	21.9	7.6	7.6	3.3	3.3	37.9 36.5	37.2	3.7	3.8	1.4	1.3
6/2/2023	15:03	Cloudy	24	24.2	24.2	7.5	7.4	6.7	6.6	79.5 77.5	78.5	1.6	1.5	2.6	2.5
8/2/2023	15:43	Cloudy	23	24.6	24.6	6.9	6.9	5.3	5.3	63.3	63.3	5.2	5.3	2.1	2.3
10/2/2023	15:09	Cloudy	29	24.4 24.4	24.4	7.3 7.3	7.3	4.5 4.3	4.4	53.9 51.6	52.8	4.8 4.7	4.8	2.5 2.1	2.3
14/2/2023	14:30	Cloudy	30	22.2 22.2	22.2	7.4	7.3	3.8	3.8	43.6 43.9	43.8	5.4 5.4	5.4	2.0 1.6	1.8
16/2/2023	13:52	Cloudy	30	21.6 21.6	21.6	7.3 7.2	7.3	7.4 7.4	7.4	84.4 83.6	84.0	6.8	6.7	1.6 1.8	1.7
18/2/2023	15:12	Sunny	30	22.3	22.3	7.6	7.6	7.6	7.6	87.3 87.4	87.4	4.3	4.3	2.3	2.3
21/2/2023	16:12	Sunny	34	20.9	20.9	7.4	7.4	6.2	6.2	69.5 69.2	69.4	4.1	4.1	1.1	1.2
23/2/2023	15:38	Sunny	31	20.4	20.4	7.5	7.5	5.2	5.3	57.3 58.2	57.8	6.4	6.4	6.0	6.0
25/2/2023	14:53	Sunny	28	21.0	21.0	7.3	7.3	5.4	5.4	60.3	60.4	9.3	9.2	3.4	3.7
27/2/2023	15:23	Sunny	28	22.1	22.1	7.2	7.2	6.9	6.8	78.6 78.3	78.5	12.3	12.5	2.2	2.1

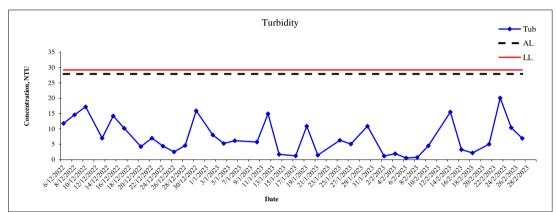
Water Quality Monitoring Location : HT

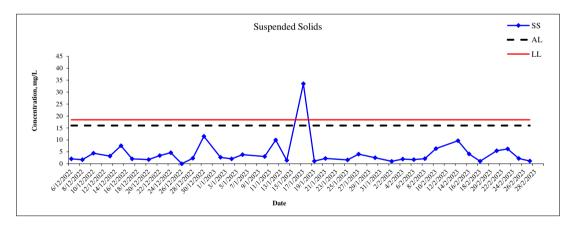
Date	Start Time	Weather	Water depth	Tempera	ture (°C)	P	Н	DO (mg/L)	DC	0 (%)	Turbidity (NTU)		Suspended Solids (mg/L)	
Date	Start Time	weather	(cm)	Value	Average	Value	Average	Value	Average	Value	Average	Value	Average	Value	Average
2/2/2023	15:39	Sunny	6	22.0 22.0	22.0	8.1 8.0	8.0	4.5 4.6	4.6	51.7 52.1	52.1	0.1	0.1	3.2 2.8	3.0
4/2/2023	16:02	Cloudy	7	22.1 22.1	22.1	7.5 7.5	7.5	4.1 4.1	4.1	46.5 46.5	46.5	2.2	2.2	2.4	2.3
6/2/2023	16:41	Cloudy	6	24.6 24.6	24.6	7.2 7.2	7.2	5.3 5.3	5.3	63.6 63.5	63.6	0.6	0.7	2.4	2.3
8/2/2023	16:59	Cloudy	8	24.8 24.8	24.8	7.2 7.1	7.2	4.1	4.1	49.7 49.6	49.7	0.2	0.1	5.7 6.2	6.0
10/2/2023	16:27	Cloudy	8	24.7	24.7	7.8	7.8	5.0	5.0	60.1 59.9	60.0	1.1	1.0	4.0	4.2
14/2/2023	15:54	Cloudy	8	22.5	22.5	7.7	7.7	6.5	6.5	74.6 74.7	74.7	6.8	6.7	4.5	4.6
16/2/2023	15:00	Cloudy	6	22.0	22.0	7.0	7.0	4.9	4.9	56.3 56.3	56.3	12.1	12.2	3.5	3.4
18/2/2023	16:28	Sunny	5	22.5 22.4	22.5	7.3	7.3	4.9	4.9	56.7 56.8	56.8	3.0	3.0	1.4	1.5
21/2/2023	17:32	Sunny	8	21.4	21.4	7.3	7.3	5.4	5.4	60.7	60.7	5.4	5.5	4.1	4.2
23/2/2023	17:06	Sunny	7	19.5 19.5	19.5	7.5	7.6	6.4	6.4	69.1	69.0	11.3	11.4	4.9	4.8
25/2/2023	16:24	Sunny	6	21.4	21.4	7.3	7.3	5.3	5.3	60.1	60.1	10.6	10.9	1.7	1.5
27/2/2023	16:28	Sunny	5	22.1	22.1	7.2	7.2	6.7	6.7	76.5 76.5	76.5	19.6	20.4	1.0	1.0

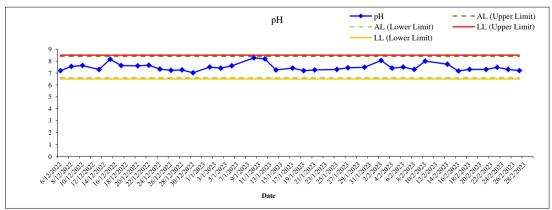


Monitoring Location: TKW1



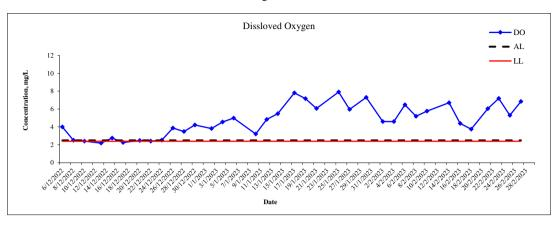


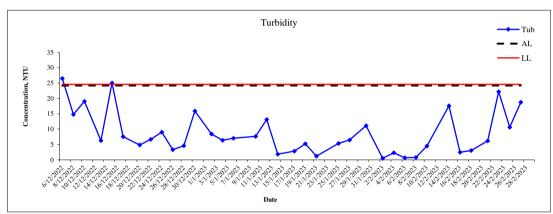


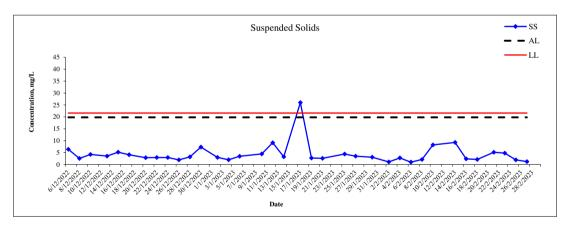


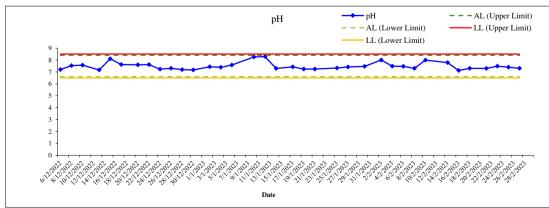


Monitoring Location: TKW



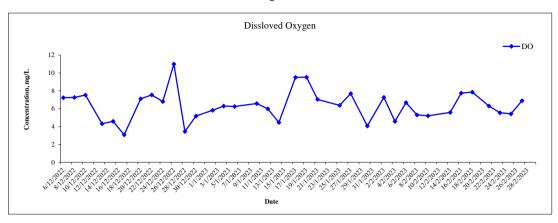


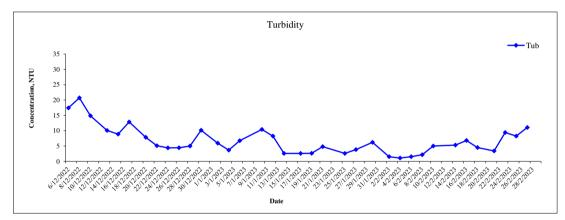


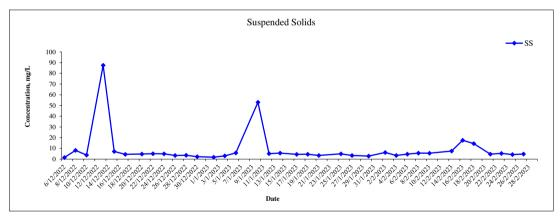


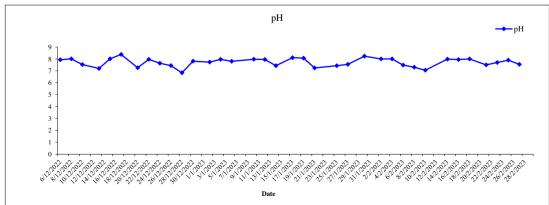


Monitoring Location: U1



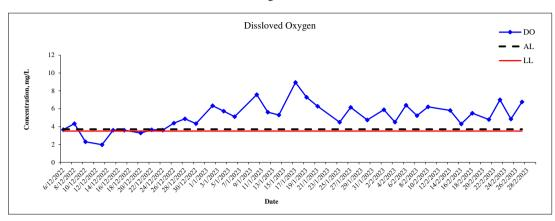


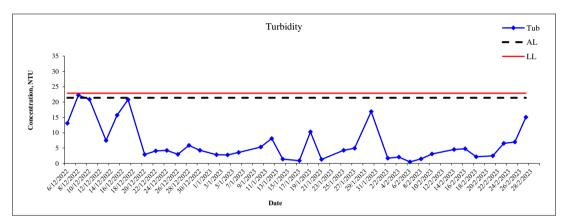


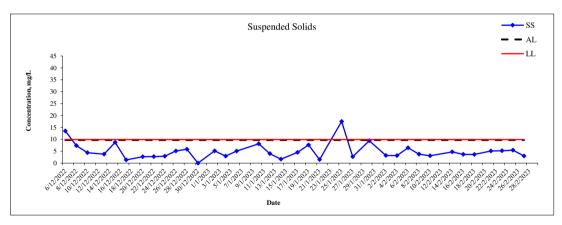


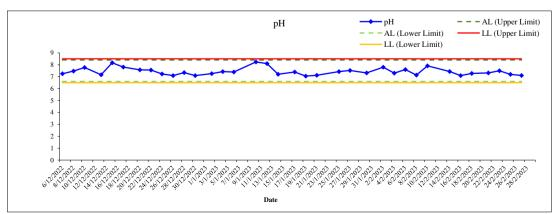


Monitoring Location: SW



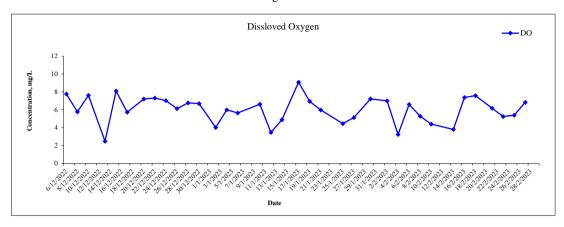


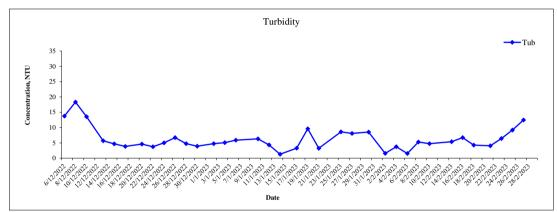


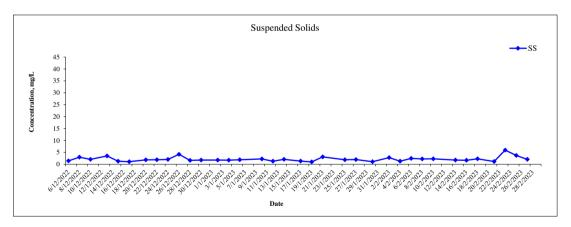


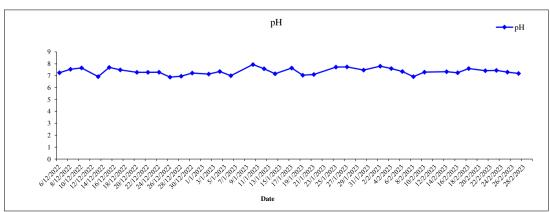


Monitoring Location: U2



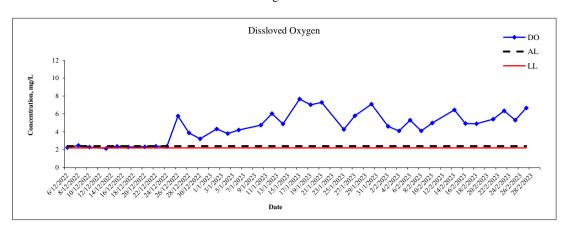


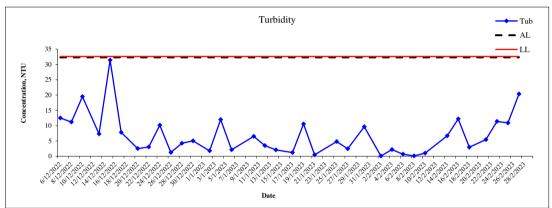


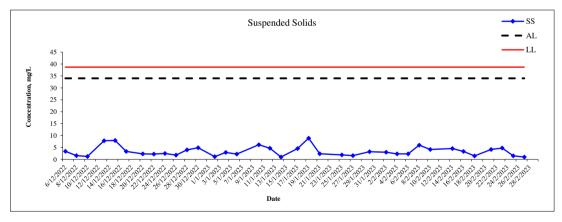


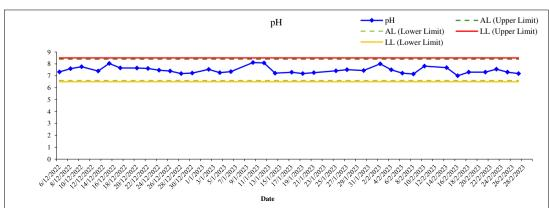


Monitoring Location: HT













Appendix G

Quality Control Report for Suspended Solids



Acumen Laboratory and Testing Limited

Flat/Rm D, 12/F, Ford Glory Plaza, Nos. 37-39 Wing Hong Street, Cheung Sha Wan, Kowloon, Hong Kong Tel: (852) 2333 6823 Fax: (852) 2333 1316

Page 1 of 1

Appendix - Quality Control Summary Table

Project Name: Hung Shui Kiu/Ha Tsuen New Development Area Stage 1 Works

		Method Bla	nk Report	Dı	uplicate Report		Sample Spik	ke Report	D / F-ii
		MDL	Result	Original Result	Duplicate Result	RPD	Spike concentration	Spike Recovery	Pass / Fail
Sampling Date	Job No.	mg/L	mg/L	mg/L	mg/L	%	mg/L	%	1
02/02/2023	R230157	0.22	0.06	6.01	6.37	-5.8	10	93.8	Pass
04/02/2023	R230158	0.22	0.08	5.55	5.93	-6.6	10	94.7	Pass
06/02/2023	R230180	0.22	0.07	6.70	6.31	6.0	10	93.8	Pass
08/02/2023	R230181	0.22	0.07	4.91	4.73	3.7	10	94.3	Pass
10/02/2023	R230195	0.22	0.10	5.93	5.63	5.2	10	96.3	Pass
14/02/2023	R230196	0.22	0.06	5.45	5.17	5.3	10	92.8	Pass
16/02/2023	R230230	0.22	0.07	5.52	5.35	3.1	10	94.6	Pass
18/02/2023	R230231	0.22	0.11	4.60	4.45	3.3	10	97.0	Pass
21/02/2023	R230274	0.22	0.08	5.80	5.51	5.1	10	98.5	Pass
23/02/2023	R230275	0.22	0.10	5.66	5.94	-4.8	10	93.9	Pass
25/02/2023	R230304	0.22	0.08	5.39	5.11	5.3	10	94.2	Pass
27/02/2023	R230305	0.22	0.09	5.13	4.91	4.4	10	97.6	Pass





Appendix H
Event and Action Plan



Table H1 Event and Action Plan for Water Quality

Event			ction	
Lvent	ET Leader	IEC	ER	Contractor
Action Level				
Action level being exceeded by one sampling day	 Repeat in-situ measurement to confirm findings; Identify source(s) of impact; Inform IEC and Contractor; Check monitoring data, all plant, equipment and Contractor's working methods; Discuss mitigation measures with IEC and Contractor; Repeat measurement on next day of exceedance. 	 Discuss with ET and Contractor on the mitigation measures; Review proposals on mitigation measures submitted by Contractor and advise the ER accordingly; Assess the effectiveness of the implemented mitigation measures. 	 Discuss with IEC on the proposed mitigation measures; Make agreement on the mitigation measures to be implemented. 	 Inform the ER and confirm notification of the noncompliance in writing; Rectify unacceptable practice; Check all plant and equipment; Consider changes of working methods; Discuss with ET and IEC and propose mitigation measures to IEC and ER; Implement the agreed mitigation measures.
Action Level being exceeded by more than one consecutive sampling days	 Repeat in-situ measurement to confirm findings; Identify source(s) of impact; Inform IEC and Contractor; Check monitoring data, all plant, equipment and Contractor's working methods; Discuss mitigation measures with IEC and Contractor; Ensure mitigation measures are implemented; Prepare to increase the monitoring frequency to daily; Repeat measurement on next day of exceedance. 	 Discuss with ET and Contractor on the mitigation measures; Review proposals on mitigation measures submitted by Contractor and advise the ER accordingly; Assess the effectiveness of the implemented mitigation measures. 	 Discuss with IEC on the proposed mitigation measures; Make agreement on the mitigation measures to be implemented; Assess the effectiveness of the implemented mitigation measures 	 Inform the Engineer and confirm notification of the noncompliance in writing; Rectify unacceptable practice; Check all plant and equipment; Consider changes of working methods; Discuss with ET and IEC and propose mitigation measures to IEC and ER within 3 working days; Implement the agreed mitigation measures.



Event		Ac	ction				
Event	ET Leader	IEC	ER	Contractor			
Limit Level Limit level being exceeded by one sampling day	 Repeat in-situ measurement to confirm findings; Identify source(s) of impact; Inform IEC and Contractor; 	 Discuss with ET and Contractor on the mitigation measures; Review proposals on 	 Discuss with IEC, ET and Contractor on the proposed mitigation measures; Request Contractor to 	 Inform the ER and confirm notification of the non-compliance in writing; Rectify unacceptable 			
	 Check monitoring data, all plant, equipment and Contractor's working methods; Discuss mitigation measures with IEC and Contractor; Ensure mitigation measures are implemented; Increase the monitoring frequency to daily until no exceedance of Limit Level. 	mitigation measures submitted by Contractor and advise the ER accordingly; Assess the effectiveness of the implemented mitigation measures.	 request contractor to critically review the working methods; Make agreement on the mitigation measures to be implemented; Assess the effectiveness of the implemented mitigation measures. 	practice; Check all plant and equipment; Consider changes of working methods; Discuss with ET, IEC and ER and propose mitigation measures to IEC and ER within 3 working days; Implement the agreed mitigation measures.			
Limit level being exceeded by more than one consecutive sampling days	 Repeat in-situ measurement to confirm findings; Identify source(s) of impact; Inform IEC, Contractor and EPD; Check monitoring data, all plant, equipment and Contractor's working methods; Discuss mitigation measures with IEC, ER and Contractor; Ensure mitigation measures are implemented; Increase the monitoring frequency to daily until no exceedance of Limit Level for two consecutive days. 	 Discuss with ET and Contractor on the mitigation measures; Review proposals on mitigation measures submitted by Contractor and advise the ER accordingly; Assess the effectiveness of the implemented mitigation measures. 	 Discuss with IEC, ET and Contractor on the proposed mitigation measures; Request Contractor to critically review the working methods; Make agreement on the mitigation measures to be implemented; Assess the effectiveness of the implemented mitigation measures. Consider and instruct, if necessary the Contractor to slow down or to stop all or part of the marine work 	 Inform the ER and confirm notification of the noncompliance in writing; Rectify unacceptable practice; Check all plant and equipment; Consider changes of working methods; Discuss with ET, IEC and ER and propose mitigation measures to IEC and ER within 3 working days; Implement the agreed mitigation measures. 			



Event	Action									
Event	ET Leader	IEC	ER	Contractor						
			until no exceedance if Limit Level.	• As directed by the ER, to slow down or to stop all or part of the marine work or construction activities.						



Table H2 Event/Action Plan for Landscape and Visual

Event		Ac	ction	
Event	ET	IEC	ER	Contractor
Design Check	1. Check final design conforms to the requirements of EP and prepare report.	Check report. Recommend remedial design if necessary.	Undertake remedial design if necessary.	-
Nonconformity on one occasion	1.Inform the IEC, ER and the Contractor 2.Discuss remedial actions with IEC, ER and Contractor 3.Monitor remedial actions until rectification has been completed	1.Check inspection report. 2.Check Contractor's working method 3.Discuss with ET, ER and Contractor on possible remedial measures. 4.Advise ER on effective of proposed remedial measures. 5.Check implementation of remedial measures	1.Confirm receipt of notification of nonconformity in writing 2.Review and agree on the remedial measures proposed by the Contractor 3.Ensure remedial measures are properly implemented	1.Identify source and investigate the nonconformity 2.Amend working methods agreed with ER as appropriate 3.Rectify damage and undertake any necessary replacement
Repeated nonconformity	1.Identify sources 2.Inform the Contractor, IEC and ER 3.Discuss inspection frequency 4.Discuss remedial actions with IEC, ER and Contractor 5.Monitor remedial actions until rectification has been completed 6. If nonconformity stops, cease additional monitoring	1.Check inspection report 2.Check Contractor's working method 3.Discuss with ET, ER and Contractor on possible remedial measures 4.Advise ER on effectiveness of proposed remedial measures	1.Notify the Contractor 2.In consultation with the ET and IEC, agree with the Contractor on the remedial measures to be implemented 3.Supervise implementation of remedial measures	1. Identify source and investigate the nonconformity 2. Amend working methods agreed with ER as appropriate 3. Rectify damage and undertake any necessary replacement. 4. Stop relevant portion of works as determined by ER until the nonconformity is abated.





Appendix I

Waste Generation in the Reporting Month



Monthly Summary Waste Flow Table for 2023 (year)

	Ac	tual Quantitie	s of Inert C&D	Materials Ge	nerated Mont	hly	Actual C	Quantities of (C&D Wastes (Generated N	Monthly
Month	Total Quantity Generated	Hard Rock and Large Broken Concrete ^1	Reused in the Contract	Reused in other Projects	Disposed as Public Fill	Imported Fill	Metals	Paper / Cardboard Packaging	Plastics (see Note 3)	Chemical Waste	Others e.g. general refuse
	(in '000m³)	(in '000m³)	(in '000m³)	(in '000m ³)	(in '000m ³)	(in '000m³)	(in '000kg)	(in '000kg)	(in '000kg)	(in '000kg)	(in '000m ³)
Jan	0.000	0.000	0.000	0.000	0.000	0.000	0.000	0.000	0.000	0.000	0.008
Feb	0.000	0.000	0.000	0.000	0.000	0.000	0.000	0.000	0.000	0.000	0.012
Mar											
Apr											
May											
Jun											
SUB-TOTAL	0.000	0.000	0.000	0.000	0.000	0.000	0.000	0.000	0.000	0.000	0.020
Jul											
Aug											
Sep											
Oct											
Nov											
Dec											
TOTAL	0.000	0.000	0.000	0.000	0.000	0.000	0.000	0.000	0.000	0.000	0.020





Appendix J

Summary of Complaint, Notification of summons and Prosecution





Statistical Summary of Environmental Complaints

Reporting Period	Environmental Complaint Statistics		
	Frequency	Cumulative	Complaint Nature
1 – 28 February 2023	0	0	N/A

Statistical Summary of Environmental Summons

Reporting Period	Environmental Summons Statistics		
	Frequency	Cumulative	Details
1 – 28 February 2023	0	0	N/A

Statistical Summary of Environmental Prosecution

Reporting Period	Environmental Prosecution Statistics		
	Frequency	Cumulative	Details
1 – 28 February 2023	0	0	N/A





Appendix K

Summary of Submission Status under Environmental Permit





Submission Status Under Environmental Permit EP-528/2017

EP Condition	Title of Submission	Submission Status
2.3	Management Organization of Main Construction Companies	Informed the Direct of EPD on 17 Oct 2022
2.4	Updated Environmental Monitoring and Audit Manual	23 Apr 2022 (1st Submission)
2.5	Location Plans	23 Feb 2023 (Deposited)
2.6	Supplementary Contamination Assessment Plan (CAP)	25 Feb 2022 (1st Submission)
2.7	Landscape and Visual Mitigation Plan	26 Jan 2023 (Deposited)





Appendix L

Laboratory Report for Suspended Solids



Acumen Laboratory and Testing Limited

Flat/Rm D, 12/F, Ford Glory Plaza, Nos. 37-39 Wing Hong Street, Cheung Sha Wan, Kowloon, Hong Kong HOKLAS 241 Tel: (852) 2333 6823 Fax: (852) 2333 1316



Page 1 of 3

TEST

Test Report

Report Number

Q230003aR230157

Job Number

R230157

Issue Date

10/02/2023

Applicant Name

Acuity Sustainability Consulting Limited

Applicant Address

Unit E. 12/F, Ford Glory Plaza, No. 37-39 Wing Hong Street,

Cheung Sha Wan, Kowloon, Hong Kong

Project Name

Hung Shui Kiu/Ha Tsuen New Development Area Stage 1 Works

Test Required

Total Suspended Solids (TSS)

Sampling Date

02/02/2023

Date Samples Received

02/02/2023

Sample Nature

Wastewater

Number of Samples Received

12

Condition Received

Type of Container

Sample(s) arrived laboratory in chilled condition

Laboratory ID

HDPE Plastic Bottles

R230157/1 - 12

Test Period

02/02/2023 - 03/02/2023

Method Used

APHA 23ed 2540D for Total Suspended Solids

Test Result

Refer to the results on page 2 - 3.

For and on behalf of

Acumen Laboratory and Testing Limited

Authorized Signature

Hui Wai Fung, Hunting

Laboratory Manager



Acumen Laboratory and Testing Limited
Flat/Rm D, 12/F, Ford Glory Plaza, Nos. 37-39 Wing Hong Street, Cheung Sha Wan, Kowloon, Hong Kong HOKLAS 241 Fax: (852) 2333 1316 Tel: (852) 2333 6823



Test Report

Page 2 of 3

Report Number

Q230003aR230157

Job Number

R230157

Issue Date

10/02/2023

Test Result:

Lab ID	Sampling Date	Client Sample ID	Total Suspended Solids (TSS), mg/L
R230157/1	02/02/2023	U2	2.8
R230157/2	02/02/2023	U2#	2.8
R230157/3	02/02/2023	U1	6.1
R230157/4	02/02/2023	U1#	6.2
R230157/5	02/02/2023	SW	3.4
R230157/6	02/02/2023	SW#	3.0
R230157/7	02/02/2023	нт	3.2
R230157/8	02/02/2023	HT#	2.8
R230157/9	02/02/2023	TKW1	<1
R230157/10	02/02/2023	TKW1#	<1
R230157/11	02/02/2023	TKW	1.2
R230157/12	02/02/2023	TKW#	<1



Acumen Laboratory and Testing Limited
Flat/Rm D, 12/F, Ford Glory Plaza, Nos. 37-39 Wing Hong Street, Cheung Sha Wan, Kowloon, Hong Kong Tel: (852) 2333 6823 Fax: (852) 2333 1316



Page 3 of 3

Test Report

Q230003aR230157

Job Number R230157

Issue Date 10/02/2023

Note:

Report Number

mg/L indicates milligram per liter 1.

< indicates less than. 2.

3. Reporting limit is 2.5mg/L for 1L sample

4. Reporting limit is 1 mg/L for 2.5L sample

Applicant name, applicant address, project name, sampling date, sample ID and sample nature are provided by applicant.

6. The result(s) relate only to the item(s) tested.

The result(s) are applied only to the sample(s) received.



Acumen Laboratory and Testing Limited Flat/Rm D, 12/F, Ford Glory Plaza, Nos. 37-39 Wing Hong Street, Cheung Sha Wan, Kowloon, Hong Kong

Tel: (852) 2333 6823 Fax: (852) 2333 1316



TEST

Page 1 of 3

Test Report

Report Number Q230003aR230158

Job Number R230158

Issue Date 10/02/2023

Applicant Name Acuity Sustainability Consulting Limited

Applicant Address Unit E, 12/F, Ford Glory Plaza, No. 37-39 Wing Hong Street,

Cheung Sha Wan, Kowloon, Hong Kong

Project Name Hung Shui Kiu/Ha Tsuen New Development Area Stage 1 Works

Test Required Total Suspended Solids (TSS)

Sampling Date 04/02/2023 **Date Samples Received** 04/02/2023 Sample Nature Wastewater

Number of Samples Received 12

Condition Received Sample(s) arrived laboratory in chilled condition

Type of Container **HDPE Plastic Bottles**

Laboratory ID R230158/1 - 12

Test Period 04/02/2023 - 06/02/2023

Method Used APHA 23ed 2540D for Total Suspended Solids

Test Result Refer to the results on page 2 - 3.

For and on behalf of

Acumen Laboratory and Testing Limited

Authorized Signature

Hui Wai Fung, Huntington

Laboratory Manager



Acumen Laboratory and Testing Limited
Flat/Rm D, 12/F, Ford Glory Plaza, Nos. 37-39 Wing Hong Street, Cheung Sha Wan, Kowloon, Hong Kong Fax: (852) 2333 1316 Tel: (852) 2333 6823



Test Report

Page 2 of 3

Q230003aR230158 Report Number

Job Number R230158

10/02/2023 Issue Date

Test Result:

Lab ID	Sampling Date	Client Sample ID	Total Suspended Solids (TSS), mg/L
R230158/1	04/02/2023	U2	1.4
R230158/2	04/02/2023	U2#	1.2
R230158/3	04/02/2023	U1	3.5
R230158/4	04/02/2023	U1#	3.3
R230158/5	04/02/2023	SW	3.3
R230158/6	04/02/2023	SW#	3.0
R230158/7	04/02/2023	НТ	2.4
R230158/8	04/02/2023	HT#	2.2
R230158/9	04/02/2023	TKW1	1.9
R230158/10	04/02/2023	TKW1#	2.0
R230158/11	04/02/2023	TKW	2.8
R230158/12	04/02/2023	TKW#	2.8

Hong Kong Accreditation Service (HKAS) has accredited Acumen Laboratory and Testing Limited (Reg. No. HOKLAS 241 - TEST) under the Hong Kong Laboratory Accreditation Scheme (HOKLAS) for specific laboratory activities as listed in the HOKLAS directory of accredited laboratories. This report is issued subject to Acumen Laboratory and Testing Limited standard TERMS AND CONDITIONS, and shall not be reproduced except in full or with written approval by Acumen Laboratory and Testing



Flat/Rm D, 12/F, Ford Glory Plaza, Nos. 37-39 Wing Hong Street, Cheung Sha Wan, Kowloon, Hong Kong Fax: (852) 2333 1316





Page 3 of 3

Report Number

Q230003aR230158

Job Number

R230158

Issue Date

10/02/2023

Note:

1. mg/L indicates milligram per liter

2. < indicates less than.

3. Reporting limit is 2.5mg/L for 1L sample

4. Reporting limit is 1 mg/L for 2.5L sample

5. Applicant name, applicant address, project name, sampling date, sample ID and sample nature are provided by applicant.

The result(s) relate only to the item(s) tested.

The result(s) are applied only to the sample(s) received.



Acumen Laboratory and Testing Limited

Flat/Rm D, 12/F, Ford Glory Plaza, Nos. 37-39 Wing Hong Street, Cheung Sha Wan, Kowloon, Hong Kong Tel: (852) 2333 6823 Fax: (852) 2333 1316



Page 1 of 3

Test Report

Report Number

Q230003aR230180

Job Number

R230180

Issue Date

13/02/2023

Applicant Name

Acuity Sustainability Consulting Limited

Applicant Address

Unit E, 12/F, Ford Glory Plaza, No. 37-39 Wing Hong Street,

Cheung Sha Wan, Kowloon, Hong Kong

Project Name

Hung Shui Kiu/Ha Tsuen New Development Area Stage 1 Works

Test Required

Total Suspended Solids (TSS)

Sampling Date

06/02/2023

Date Samples Received

06/02/2023

Sample Nature

Wastewater

Number of Samples Received

12

Condition Received

Sample(s) arrived laboratory in chilled condition

Type of Container

HDPE Plastic Bottles

Laboratory ID

R230180/1 - 12

Test Period

06/02/2023 - 07/02/2023

Method Used

APHA 23ed 2540D for Total Suspended Solids

Test Result

Refer to the results on page 2 - 3.

For and on behalf of

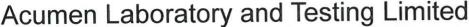
Acumen Laboratory and Testing Limited

Authorized Signature

Hui Wai Fung, Huntington

Laboratory Manager





Acumen Laboratory and Testing Limited
Flat/Rm D, 12/F, Ford Glory Plaza, Nos. 37-39 Wing Hong Street, Cheung Sha Wan, Kowloon, Hong Kong

Fax: (852) 2333 1316 Tel: (852) 2333 6823



Test Report

Page 2 of 3

Report Number

Q230003aR230180

Job Number

R230180

Issue Date

13/02/2023

Test Result:

Lab ID	Sampling Date	Client Sample ID	Total Suspended Solids (TSS), mg/L
R230180/1	06/02/2023	U2	2.6
R230180/2	06/02/2023	U2#	2.3
R230180/3	06/02/2023	U1	4.5
R230180/4	06/02/2023	U1#	4.8
R230180/5	06/02/2023	SW	6.8
R230180/6	06/02/2023	SW# *	6.1
R230180/7	06/02/2023	нт	2.4
R230180/8	06/02/2023	HT#	2.2
R230180/9	06/02/2023	TKW1	1.7
R230180/10	06/02/2023	TKW1#	1.8
R230180/11	06/02/2023	TKW	1.0
R230180/12	06/02/2023	TKW#	<1



Acumen Laboratory and Testing Limited

Flat/Rm D, 12/F, Ford Glory Plaza, Nos. 37-39 Wing Hong Street, Cheung Sha Wan, Kowloon, Hong Kong

HIMLAS 241 Tel: (852) 2333 6823 Fax: (852) 2333 1316



Page 3 of 3

Test Report

Report Number

Q230003aR230180

Job Number

R230180

Issue Date

13/02/2023

Note:

mg/L indicates milligram per liter

< indicates less than. 2.

3. Reporting limit is 2.5mg/L for 1L sample Reporting limit is 1 mg/L for 2.5L sample

Applicant name, applicant address, project name, sampling date, sample ID and sample nature are provided by applicant.

6. The result(s) relate only to the item(s) tested.

The result(s) are applied only to the sample(s) received.



Flat/Rm D, 12/F, Ford Glory Plaza, Nos. 37-39 Wing Hong Street, Cheung Sha Wan, Kowloon, Hong Kong HOKLAS 241 Tel: (852) 2333 6823 Fax: (852) 2333 1316

Page 1 of 3

Test Report

Q230003aR230181

Job Number R230181

Report Number

Issue Date 15/02/2023

Applicant Name Acuity Sustainability Consulting Limited

Applicant Address Unit E, 12/F, Ford Glory Plaza, No. 37-39 Wing Hong Street,

Cheung Sha Wan, Kowloon, Hong Kong

Project Name Hung Shui Kiu/Ha Tsuen New Development Area Stage 1 Works

Test Required Total Suspended Solids (TSS)

Sampling Date 08/02/2023 Date Samples Received 08/02/2023 Sample Nature Wastewater

Number of Samples Received 12

Condition Received Sample(s) arrived laboratory in chilled condition

Type of Container **HDPE Plastic Bottles** Laboratory ID R230181/1 - 12

Test Period 08/02/2023 - 09/02/2023

Method Used APHA 23ed 2540D for Total Suspended Solids

Test Result Refer to the results on page 2 - 3.

For and on behalf of

Acumen Laboratory and Testing Limited

Authorized Signature

Hui Wai Fung, Huntington

Laboratory Manager



Acumen Laboratory and Testing Limited Flat/Rm D, 12/F, Ford Glory Plaza, Nos. 37-39 Wing Hong Street, Cheung Sha Wan, Kowloon, Hong Kong

Tel: (852) 2333 6823 Fax: (852) 2333 1316



Page 2 of 3

Test Report

Report Number

Q230003aR230181

Job Number

R230181

Issue Date

15/02/2023

Test Result:

Lab ID	Sampling Date	Client Sample ID	Total Suspended Solids (TSS), mg/L
R230181/1	08/02/2023	U2	2.1
R230181/2	08/02/2023	U2#	2.4
R230181/3	08/02/2023	U1	5.6
R230181/4	08/02/2023	U1#	5.6
R230181/5	08/02/2023	SW	3.8
R230181/6	08/02/2023	SW#	3.7
R230181/7	08/02/2023	HT	5.7
R230181/8	08/02/2023	HT#	6.2
R230181/9	08/02/2023	TKW1	2.4
R230181/10	08/02/2023	TKW1#	1.9
R230181/11	08/02/2023	TKW	2.1
R230181/12	08/02/2023	TKW#	2.2

Hong Kong Accreditation Service (HKAS) has accredited Acumen Laboratory and Testing Limited (Reg. No. HOKLAS 241 - TEST) under the Hong Kong Laboratory Accreditation Scheme (HOKLAS) for specific laboratory activities as listed in the HOKLAS directory of accredited laboratories. This report is issued subject to Acumen Laboratory and Testing Limited standard TERMS AND CONDITIONS, and shall not be reproduced except in full or with written approval by Acumen Laboratory and Testing



Acumen Laboratory and Testing Limited

Flat/Rm D, 12/F, Ford Glory Plaza, Nos. 37-39 Wing Hong Street, Cheung Sha Wan, Kowloon, Hong Kong



Page 3 of 3

Test Report

Report Number

Q230003aR230181

Job Number

R230181

Issue Date

15/02/2023

Note:

mg/L indicates milligram per liter

< indicates less than.

3. Reporting limit is 2.5mg/L for 1L sample 4. 5. Reporting limit is 1 mg/L for 2.5L sample

Applicant name, applicant address, project name, sampling date, sample ID and sample nature are provided by applicant.

The result(s) relate only to the item(s) tested.

The result(s) are applied only to the sample(s) received.



Flat/Rm D, 12/F, Ford Glory Plaza, Nos. 37-39 Wing Hong Street, Cheung Sha Wan, Kowloon, Hong Kong Tel: (852) 2333 6823 Fax: (852) 2333 1316



HOKLAS 24-

Page 1 of 3

Test Report

Report Number

Q230003aR230195

Job Number

R230195

Issue Date

20/02/2023

Applicant Name

Acuity Sustainability Consulting Limited

Applicant Address

Unit E, 12/F, Ford Glory Plaza, No. 37-39 Wing Hong Street.

Cheung Sha Wan, Kowloon, Hong Kong

Project Name

Hung Shui Kiu/Ha Tsuen New Development Area Stage 1 Works

Test Required

Total Suspended Solids (TSS)

Sampling Date

10/02/2023

Date Samples Received

10/02/2023

Sample Nature

Wastewater

Number of Samples Received

12

Condition Received

Sample(s) arrived laboratory in chilled condition

Type of Container

HDPE Plastic Bottles

Laboratory ID

R230195/1 - 12

Test Period

10/02/2023 - 11/02/2023

Method Used

APHA 23ed 2540D for Total Suspended Solids

Test Result

Refer to the results on page 2 - 3.

For and on behalf of

Acumen Laboratory and Testing Limited

Authorized Signature

Hui Wai Fung, Huntington

Laboratory Manager

Chemical and Microbiological Division

Hong Kong Accreditation Service (HKAS) has accredited Acumen Laboratory and Testing Limited (Reg. No. HOKLAS 241 - TEST) under the Hong Kong Laboratory Accreditation Scheme (HOKLAS) for specific laboratory activities as listed in the HOKLAS directory of accredited laboratories. This report is issued subject to Acumen Laboratory and Testing Limited standard TERMS AND CONDITIONS, and shall not be reproduced except in full or with written approval by Acumen Laboratory and Testing Limited.





Tel: (852) 2333 6823 Fax: (852) 2333 1316

TEST

Page 2 of 3

Test Report

Report Number

Q230003aR230195

Job Number

R230195

Issue Date

20/02/2023

Test Result:

Lab ID	Sampling Date	Client Sample ID	Total Suspended Solids (TSS), mg/L
R230195/1	10/02/2023	U2	2.5
R230195/2	10/02/2023	U2#	2.1
R230195/3	10/02/2023	U1	5.8
R230195/4	10/02/2023	U1#	5.1
R230195/5	10/02/2023	SW	3.2
R230195/6	10/02/2023	SW#	3.0
R230195/7	10/02/2023	НТ	4.0
R230195/8	10/02/2023	HT#	4.3
R230195/9	10/02/2023	TKW1	6.5
R230195/10	10/02/2023	TKW1#	6.2
R230195/11	10/02/2023	TKW	8.3
R230195/12	10/02/2023	TKW#	8.2



Flat/Rm D, 12/F, Ford Glory Plaza, Nos. 37-39 Wing Hong Street, Cheung Sha Wan, Kowloon, Hong Kong HOKLAS Tel: (852) 2333 6823 Fax: (852) 2333 1316



Page 3 of 3

Test Report

Report Number

Q230003aR230195

Job Number

R230195

Issue Date

20/02/2023

Note:

mg/L indicates milligram per liter

2. < indicates less than.

Reporting limit is 2.5mg/L for 1L sample Reporting limit is 1 mg/L for 2.5L sample

Applicant name, applicant address, project name, sampling date, sample ID and sample nature are provided by applicant.

The result(s) relate only to the item(s) tested.

The result(s) are applied only to the sample(s) received.



Flat/Rm D, 12/F, Ford Glory Plaza, Nos. 37-39 Wing Hong Street, Cheung Sha Wan, Kowloon, Hong Kong HOMI Tel: (852) 2333 6823 Fax: (852) 2333 1316



Page 1 of 3

Test Report

Report Number

Q230003aR230196

Job Number

R230196

Issue Date

21/02/2023

Applicant Name

Acuity Sustainability Consulting Limited

Applicant Address

Unit E, 12/F, Ford Glory Plaza, No. 37-39 Wing Hong Street,

Cheung Sha Wan, Kowloon, Hong Kong

Project Name

Hung Shui Kiu/Ha Tsuen New Development Area Stage 1 Works

Test Required

Total Suspended Solids (TSS)

Sampling Date

14/02/2023

Date Samples Received

14/02/2023

Sample Nature

Wastewater

Number of Samples Received

12

Condition Received

Sample(s) arrived laboratory in chilled condition

Type of Container

HDPE Plastic Bottles

Laboratory ID

R230196/1 - 12

Test Period

14/02/2023 - 15/02/2023

Method Used

APHA 23ed 2540D for Total Suspended Solids

Test Result

Refer to the results on page 2-3.

For and on behalf of

Acumen Laboratory and Testing Limited

Authorized Signature

Hui Wai Fung, Huntington

Laboratory Manager







Page 2 of 3

Test Report

Report Number

Q230003aR230196

Job Number

R230196

Issue Date

21/02/2023

Test Result:

Lab ID	Sampling Date	Client Sample ID	Total Suspended Solids (TSS), mg/L
R230196/1	14/02/2023	U2	2.0
R230196/2	14/02/2023	U2#	1.6
R230196/3	14/02/2023	U1	7.8
R230196/4	14/02/2023	U1#	7.3
R230196/5	14/02/2023	SW	4.8
R230196/6	14/02/2023	SW#	4.6
R230196/7	14/02/2023	нт	4.5
R230196/8	14/02/2023	HT#	4.6
R230196/9	14/02/2023	TKW1	9.4
R230196/10	14/02/2023	TKW1#	9.9
R230196/11	14/02/2023	TKW	9.4
R230196/12	14/02/2023	TKW#	9.1

Hong Kong Accreditation Service (HKAS) has accredited Acumen Laboratory and Testing Limited (Reg. No. HOKLAS 241 - TEST) under the Hong Kong Laboratory Accreditation Scheme (HOKLAS) for specific laboratory activities as listed in the HOKLAS directory of accredited laboratories. This report is issued subject to Acumen Laboratory and Testing Limited standard TERMS AND CONDITIONS, and shall not be reproduced except in full or with written approval by Acumen Laboratory and Testing Limited.



Flat/Rm D, 12/F, Ford Glory Plaza, Nos. 37-39 Wing Hong Street, Cheung Sha Wan, Kowloon, Hong Kong Tel: (852) 2333 6823 Fax: (852) 2333 1316



OKLAS 24

Page 3 of 3

Test Report

Report Number

Q230003aR230196

Job Number

R230196

Issue Date

21/02/2023

Note:

1. mg/L indicates milligram per liter

< indicates less than.

Reporting limit is 2.5mg/L for 1L sample
 Reporting limit is 1 mg/L for 2.5L sample

5. Applicant name, applicant address, project name, sampling date, sample ID and sample nature are provided by applicant.

6. The result(s) relate only to the item(s) tested.

The result(s) are applied only to the sample(s) received.



Flat/Rm D, 12/F, Ford Glory Plaza, Nos. 37-39 Wing Hong Street, Cheung Sha Wan, Kowloon, Hong Kong HOKLAS 241 Tel: (852) 2333 6823 Fax: (852) 2333 1316



Page 1 of 3

Test Report

Report Number

Q230003aR230230

Job Number

R230230

Issue Date

24/02/2023

Applicant Name

Acuity Sustainability Consulting Limited

Applicant Address

Unit E, 12/F, Ford Glory Plaza, No. 37-39 Wing Hong Street,

Cheung Sha Wan, Kowloon, Hong Kong

Project Name

Hung Shui Kiu/Ha Tsuen New Development Area Stage 1 Works

Test Required

Total Suspended Solids (TSS)

Sampling Date

16/02/2023

Date Samples Received

16/02/2023

Sample Nature

Wastewater

Number of Samples Received

12

Condition Received

Sample(s) arrived laboratory in chilled condition

Type of Container

HDPE Plastic Bottles

Laboratory ID

R230230/1 - 12

Test Period

16/02/2023 - 17/02/2023

Method Used

APHA 23ed 2540D for Total Suspended Solids

Test Result

Refer to the results on page 2-3.

For and on behalf of

Acumen Laboratory and Testing Limited

Authorized Signature

Hui Wai Fung, Huntington

Laboratory Manager



Acumen Laboratory and Testing Limited

Flat/Rm D, 12/F, Ford Glory Plaza, Nos. 37-39 Wing Hong Street, Cheung Sha Wan, Kowloon, Hong Kong Tel: (852) 2333 6823

Fax: (852) 2333 1316



Page 2 of 3

Test Report

Report Number

Q230003aR230230

Job Number

R230230

Issue Date

24/02/2023

Test Result:

Lab ID	Sampling Date	Client Sample ID	Total Suspended Solids (TSS), mg/L
R230230/1	16/02/2023	U2	1.6
R230230/2	16/02/2023	U2#	1.8
R230230/3	16/02/2023	U1	18
R230230/4	16/02/2023	U1#	17
R230230/5	16/02/2023	SW	3.6
R230230/6	16/02/2023	SW#	3.8
R230230/7	16/02/2023	HT	3.5
R230230/8	16/02/2023	HT#	3.2
R230230/9	16/02/2023	TKW1	4.2
R230230/10	16/02/2023	TKW1#	4.0
R230230/11	16/02/2023	TKW	2.3
R230230/12	16/02/2023	TKW#	2.5

Hong Kong Accreditation Service (HKAS) has accredited Acumen Laboratory and Testing Limited (Reg. No. HOKLAS 241 - TEST) under the Hong Kong Laboratory Accreditation Scheme (HOKLAS) for specific laboratory activities as listed in the HOKLAS directory of accredited laboratories. This report is issued subject to Acumen Laboratory and Testing Limited standard TERMS AND CONDITIONS, and shall not be reproduced except in full or with written approval by Acumen Laboratory and Testing Limited



Flat/Rm D, 12/F, Ford Glory Plaza, Nos. 37-39 Wing Hong Street, Cheung Sha Wan, Kowloon, Hong Kong Fax: (852) 2333 6823 Fax: (852) 2333 1316



Test Report

Page 3 of 3

Report Number

Q230003aR230230

Job Number

R230230

Issue Date

24/02/2023

Note:

1. mg/L indicates milligram per liter

< indicates less than.

Reporting limit is 2.5mg/L for 1L sample
 Reporting limit is 1 mg/L for 2.5L sample

5. Applicant name, applicant address, project name, sampling date, sample ID and sample nature are provided by applicant.

The result(s) relate only to the item(s) tested.

The result(s) are applied only to the sample(s) received.



Flat/Rm D, 12/F, Ford Glory Plaza, Nos. 37-39 Wing Hong Street, Cheung Sha Wan, Kowloon, Hong Kong HOKLAS 241 Tel: (852) 2333 6823 Fax: (852) 2333 1316



Page 1 of 3

Test Report

Report Number

Q230003aR230231

Job Number

R230231

Issue Date

24/02/2023

Applicant Name

Acuity Sustainability Consulting Limited

Applicant Address

Unit E, 12/F, Ford Glory Plaza, No. 37-39 Wing Hong Street,

Cheung Sha Wan, Kowloon, Hong Kong

Project Name

Hung Shui Kiu/Ha Tsuen New Development Area Stage 1 Works

Test Required

Total Suspended Solids (TSS)

Sampling Date

18/02/2023

Date Samples Received

18/02/2023

Sample Nature

Wastewater

Number of Samples Received

12

Condition Received

Sample(s) arrived laboratory in chilled condition

Type of Container

HDPE Plastic Bottles

Laboratory ID

R230231/1 - 12

Test Period

18/02/2023 - 20/02/2023

Method Used

APHA 23ed 2540D for Total Suspended Solids

Test Result

Refer to the results on page 2 - 3.

For and on behalf of

Acumen Laboratory and Testing Limited

Authorized Signature

Hui Wai Fung, Huntington

Laboratory Manager



Acumen Laboratory and Testing Limited

Flat/Rm D, 12/F, Ford Glory Plaza, Nos. 37-39 Wing Hong Street, Cheung Sha Wan, Kowloon, Hong Kong

Fax: (852) 2333 1316 Tel: (852) 2333 6823



Test Report

Page 2 of 3

Report Number

Q230003aR230231

Job Number

R230231

Issue Date

24/02/2023

Test Result:

	s		
Lab ID	Sampling Date	Client Sample ID	Total Suspended Solids (TSS), mg/L
R230231/1	18/02/2023	U2	2.3
R230231/2	18/02/2023	U2#	2.3
R230231/3	18/02/2023	U1	15
R230231/4	18/02/2023	U1#	14
R230231/5	18/02/2023	SW	3.9
R230231/6	18/02/2023	SW#	3.4
R230231/7	18/02/2023	HT	1.4
R230231/8	18/02/2023	HT#	1.5
R230231/9	18/02/2023	TKW1	1.0
R230231/10	18/02/2023	TKW1#	1.1
R230231/11	18/02/2023	TKW	2.0
R230231/12	18/02/2023	TKW#	2.3



Flat/Rm D, 12/F, Ford Glory Plaza, Nos. 37-39 Wing Hong Street, Cheung Sha Wan, Kowloon, Hong Kong HONLAS 241 Tel: (852) 2333 6823 Fax: (852) 2333 1316



Page 3 of 3

Test Report

Report Number

Q230003aR230231

Job Number

R230231

Issue Date

24/02/2023

Note:

mg/L indicates milligram per liter

2. < indicates less than.

Reporting limit is 2.5mg/L for 1L sample 4. Reporting limit is 1 mg/L for 2.5L sample

Applicant name, applicant address, project name, sampling date, sample ID and sample nature are provided by applicant.

The result(s) relate only to the item(s) tested.

The result(s) are applied only to the sample(s) received.



Flat/Rm D, 12/F, Ford Glory Plaza, Nos. 37-39 Wing Hong Street, Cheung Sha Wan, Kowloon, Hong Kong Fax: (852) 2333 6823 Fax: (852) 2333 1316



HOKILAS 241

Page 1 of 3

Test Report

Report Number

Q230003aR230274

Job Number

R230274

Issue Date

01/03/2023

Applicant Name

Acuity Sustainability Consulting Limited

Applicant Address

Unit E, 12/F, Ford Glory Plaza, No. 37-39 Wing Hong Street,

Cheung Sha Wan, Kowloon, Hong Kong

Project Name

Hung Shui Kiu/Ha Tsuen New Development Area Stage 1 Works

Test Required

Total Suspended Solids (TSS)

Sampling Date

21/02/2023

Date Samples Received

21/02/2023

Sample Nature

Wastewater

Number of Samples Received

10

Condition Received

Sample(s) arrived laboratory in chilled condition

Type of Container

HDPE Plastic Bottles

Laboratory ID

R230274/1 - 12

Test Period

21/02/2023 - 22/02/2023

Method Used

APHA 23ed 2540D for Total Suspended Solids

Test Result

Refer to the results on page 2 - 3.

For and on behalf of

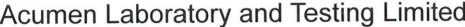
Acumen Laboratory and Testing Limited

Authorized Signature

Hui Wai Fung, Huntington

Laboratory Manager









Page 2 of 3

Test Report

Q230003aR230274

Job Number

Report Number

R230274

Issue Date

01/03/2023

Test Result:

		Ti de la companya de	
Lab ID	Sampling Date	Client Sample ID	Total Suspended Solids (TSS), mg/L
R230274/1	21/02/2023	U2	1.1
R230274/2	21/02/2023	U2#	1.3
R230274/3	21/02/2023	U1	4.7
R230274/4	21/02/2023	U1#	4.5
R230274/5	21/02/2023	SW	4.8
R230274/6	21/02/2023	SW#	5.4
R230274/7	21/02/2023	НТ	4.1
R230274/8	21/02/2023	HT#	4.2
R230274/9	21/02/2023	TKW1	5.3
R230274/10	21/02/2023	TKW1#	5.6
R230274/11	21/02/2023	TKW	5.2
R230274/12	21/02/2023	TKW#	5.1

Hong Kong Accreditation Service (HKAS) has accredited Acumen Laboratory and Testing Limited (Reg. No. HOKLAS 241 - TEST) under the Hong Kong Laboratory Accreditation Scheme (HOKLAS) for specific laboratory activities as listed in the HOKLAS directory of accredited laboratories. This report is issued subject to Acumen Laboratory and Testing Limited standard TERMS AND CONDITIONS, and shall not be reproduced except in full or with written approval by Acumen Laboratory and Testing Limited.



Acumen Laboratory and Testing Limited

Flat/Rm D, 12/F, Ford Glory Plaza, Nos. 37-39 Wing Hong Street, Cheung Sha Wan, Kowloon, Hong Kong

HOKLAS 241 Tel: (852) 2333 6823 Fax: (852) 2333 1316



TEST

Page 3 of 3

Test Report

Report Number

Q230003aR230274

Job Number

R230274

Issue Date

01/03/2023

Note

mg/L indicates milligram per liter

< indicates less than.

3. Reporting limit is 2.5mg/L for 1L sample Reporting limit is 1 mg/L for 2.5L sample

Applicant name, applicant address, project name, sampling date, sample ID and sample nature are provided by applicant.

The result(s) relate only to the item(s) tested.

The result(s) are applied only to the sample(s) received.



Flat/Rm D, 12/F, Ford Glory Plaza, Nos. 37-39 Wing Hong Street, Cheung Sha Wan, Kowloon, Hong Kong Tel: (852) 2333 6823 Fax: (852) 2333 1316



Page 1 of 3

Test Report

Report Number

Q230003aR230275

Job Number

R230275

Issue Date

02/03/2023

Applicant Name

Acuity Sustainability Consulting Limited

Applicant Address

Unit E, 12/F, Ford Glory Plaza, No. 37-39 Wing Hong Street,

Cheung Sha Wan, Kowloon, Hong Kong

Project Name

Hung Shui Kiu/Ha Tsuen New Development Area Stage 1 Works

Test Required

Total Suspended Solids (TSS)

Sampling Date

23/02/2023

Date Samples Received

23/02/2023

Sample Nature

Wastewater

Number of Samples Received

Condition Received

Sample(s) arrived laboratory in chilled condition

Type of Container

HDPE Plastic Bottles

Laboratory ID

R230275/1 - 12

Test Period

Method Used

23/02/2023 - 24/02/2023

APHA 23ed 2540D for Total Suspended Solids

Test Result

Refer to the results on page 2-3.

For and on behalf of

Acumen Laboratory and Testing Limited

Authorized Signature

Hui Wai Fung, Huntington

Laboratory Manager



Acumen Laboratory and Testing Limited

Flat/Rm D, 12/F, Ford Glory Plaza, Nos. 37-39 Wing Hong Street, Cheung Sha Wan, Kowloon, Hong Kong

HOKLAS 241 Tel: (852) 2333 6823 Fax: (852) 2333 1316



Page 2 of 3

Test Report

Q230003aR230275

Job Number R230275

02/03/2023 Issue Date

Test Result:

Report Number

Lab ID	Sampling Date	Client Sample ID	Total Suspended Solids (TSS), mg/L
R230275/1	23/02/2023	U2	6.0
R230275/2	23/02/2023	U2#	5.9
R230275/3	23/02/2023	U1	5.5
R230275/4	23/02/2023	U1#	5.2
R230275/5	23/02/2023	SW	5.1
R230275/6	23/02/2023	SW#	5.3
R230275/7	23/02/2023	нт	4.9
R230275/8	23/02/2023	HT#	4.6
R230275/9	23/02/2023	TKW1	6.4
R230275/10	23/02/2023	TKW1#	6.0
R230275/11	23/02/2023	TKW	4.7
R230275/12	23/02/2023	TKW#	4.9

Hong Kong Accreditation Service (HKAS) has accredited Acumen Laboratory and Testing Limited (Reg. No. HOKLAS 241 - TEST) under the Hong Kong Laboratory Accreditation Scheme (HOKLAS) for specific laboratory activities as listed in the HOKLAS directory of accredited laboratories. This report is issued subject to Acumen Laboratory and Testing Limited standard TERMS AND CONDITIONS, and shall not be reproduced except in full or with written approval by Acumen Laboratory and Testing Limited.



Flat/Rm D, 12/F, Ford Glory Plaza, Nos. 37-39 Wing Hong Street, Cheung Sha Wan, Kowloon, Hong Kong Tel: (852) 2333 6823 Fax: (852) 2333 1316



TEST

Page 3 of 3

Test Report

Report Number

Q230003aR230275

Job Number

R230275

Issue Date

02/03/2023

Note:

mg/L indicates milligram per liter

< indicates less than.

Reporting limit is 2.5mg/L for 1L sample Reporting limit is 1 mg/L for 2.5L sample 3. 4

Applicant name, applicant address, project name, sampling date, sample ID and sample nature are provided by applicant.

The result(s) relate only to the item(s) tested.

The result(s) are applied only to the sample(s) received.



Flat/Rm D, 12/F, Ford Glory Plaza, Nos. 37-39 Wing Hong Street, Cheung Sha Wan, Kowloon, Hong Kong Tel: (852) 2333 6823 Fax: (852) 2333 1316



HOKLAS 24

Page 1 of 3

Test Report

Report Number

Q230003aR230304

Job Number

R230304

Issue Date

06/03/2023

Applicant Name

Acuity Sustainability Consulting Limited

Applicant Address

Unit E, 12/F, Ford Glory Plaza, No. 37-39 Wing Hong Street,

Cheung Sha Wan, Kowloon, Hong Kong

Project Name

Hung Shui Kiu/Ha Tsuen New Development Area Stage 1 Works

Test Required

Total Suspended Solids (TSS)

Sampling Date

25/02/2023

Date Samples Received

25/02/2023

Sample Nature

Wastewater

Number of Samples Received

12

Condition Received

Sample(s) arrived laboratory in chilled condition

Type of Container

HDPE Plastic Bottles

Laboratory ID

R230304/1 - 12

Test Period

25/02/2023 - 27/02/2023

Method Used

APHA 23ed 2540D for Total Suspended Solids

Test Result

Refer to the results on page 2 - 3.

For and on behalf of

Acumen Laboratory and Testing Limited

Authorized Signature

Hui Wai Fung, Huntington

Laboratory Manager





Acumen Laboratory and Testing Limited
Flat/Rm D, 12/F, Ford Glory Plaza, Nos. 37-39 Wing Hong Street, Cheung Sha Wan, Kowloon, Hong Kong Fax: (852) 2333 1316 Tel: (852) 2333 6823

Test Report

Page 2 of 3

Report Number

Q230003aR230304

Job Number

R230304

Issue Date

06/03/2023

Test Result:

Lab ID	Sampling Date	Client Sample ID	Total Suspended Solids (TSS), mg/L
R230304/1	25/02/2023	U2	3.4
R230304/2	25/02/2023	U2#	4.0
R230304/3	25/02/2023	U1	4.1
R230304/4	25/02/2023	U1#	4.4
R230304/5	25/02/2023	SW	5.7
R230304/6	25/02/2023	SW#	5.2
R230304/7	25/02/2023	НТ	1.7
R230304/8	25/02/2023	HT#	1.3
R230304/9	25/02/2023	TKW1	2.0
R230304/10	25/02/2023	TKW1#	2.4
R230304/11	25/02/2023	TKW	1.8
R230304/12	25/02/2023	TKW#	2.1



Acumen Laboratory and Testing Limited
Flat/Rm D, 12/F, Ford Glory Plaza, Nos. 37-39 Wing Hong Street, Cheung Sha Wan, Kowloon, Hong Kong Tel: (852) 2333 6823 Fax: (852) 2333 1316



TEST

Page 3 of 3

Test Report

Report Number

Q230003aR230304

Job Number

R230304

Issue Date

06/03/2023

Note:

mg/L indicates milligram per liter

2. < indicates less than.

3. Reporting limit is 2.5mg/L for 1L sample

Reporting limit is 1 mg/L for 2.5L sample 4.

Applicant name, applicant address, project name, sampling date, sample ID and sample nature are provided by applicant.

The result(s) relate only to the item(s) tested.

The result(s) are applied only to the sample(s) received.



Flat/Rm D, 12/F, Ford Glory Plaza, Nos. 37-39 Wing Hong Street, Cheung Sha Wan, Kowloon, Hong Kong Fax: (852) 2333 6823 Fax: (852) 2333 1316



Page 1 of 3

Test Report

Report Number : Q230003aR230305

Job Number : R230305

Issue Date : 06/03/2023

Applicant Name : Acuity Sustainability Consulting Limited

Applicant Address : Unit E, 12/F, Ford Glory Plaza, No. 37-39 Wing Hong Street,

Cheung Sha Wan, Kowloon, Hong Kong

Project Name : Hung Shui Kiu/Ha Tsuen New Development Area Stage 1 Works

Test Required : Total Suspended Solids (TSS)

Sampling Date : 27/02/2023

Date Samples Received : 27/02/2023

Sample Nature : Wastewater

Number of Samples Received : 12

Condition Received : Sample(s) arrived laboratory in chilled condition

Type of Container : HDPE Plastic Bottles

Laboratory ID : R230305/1 – 12

Test Period : 27/02/2023 – 28/02/2023

Method Used : APHA 23ed 2540D for Total Suspended Solids

Test Result : Refer to the results on page 2-3.

For and on behalf of

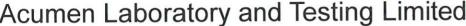
Acumen Laboratory and Testing Limited

Authorized Signature :

Hui Wai Fung, Huntington

Laboratory Manager









Test Report

Page 2 of 3

Report Number

Q230003aR230305

Job Number

R230305

Issue Date

06/03/2023

Test Result:

Lab ID	Sampling Date	Client Sample ID	Total Suspended Solids (TSS), mg/L
R230305/1	27/02/2023	U2	2.2
R230305/2	27/02/2023	U2#	2.0
R230305/3	27/02/2023	U1	4.6
R230305/4	27/02/2023	U1#	4.8
R230305/5	27/02/2023	SW	3.1
R230305/6	27/02/2023	SW#	2.9
R230305/7	27/02/2023	НТ	<1
R230305/8	27/02/2023	HT#	<1
R230305/9	27/02/2023	TKW1	1.2
R230305/10	27/02/2023	TKW1#	1.1
R230305/11	27/02/2023	TKW	1.2
R230305/12	27/02/2023	TKW#	1.3



Acumen Laboratory and Testing Limited

Flat/Rm D, 12/F, Ford Glory Plaza, Nos. 37-39 Wing Hong Street, Cheung Sha Wan, Kowloon, Hong Kong Tel: (852) 2333 6823 Fax: (852) 2333 1316

Page 3 of 3

Test Report

Report Number Q230003aR230305

Job Number R230305

Issue Date 06/03/2023

Note:

mg/L indicates milligram per liter

2. < indicates less than.

3. Reporting limit is 2.5mg/L for 1L sample Reporting limit is 1 mg/L for 2.5L sample

Applicant name, applicant address, project name, sampling date, sample ID and sample nature are provided by applicant.

The result(s) relate only to the item(s) tested.

The result(s) are applied only to the sample(s) received.