香港電燈有限公司 The Hongkong Electric Co., Ltd.



ENVIRONMENTAL IMPACT ASSESSMENT (EIA) ORDINANCE, CAP. 499

ENVIRONMENTAL PERMIT NO. EP-071/2000/C

LAMMA POWER STATION EXTENSION ENVIRONMENTAL MONITORING & AUDIT PROGRAMME AT OPERATIONAL PHASE

Report Title	Monthly EM&A Report (April 2016)
Date	11 May 2016
Certified by	AL DE TAY OF Engineers (1) To a land
Verified by	(Mr. IP Tat-Yan, Environmental Team Leader) Mr. Y T Tang
	(AECOM Asia Company Limited, Independent Environmental Checker)

TABLE OF CONTENT

EXECUTIVE SUMMARY

1.	INTRODUCTION	1
1.1 1.2 1.3	Background Project Organisation Construction Works undertaken during the Reporting Month	1 1 2
1.4	Summary of EM&A Requirements	3
2.	AIR QUALITY	5
2.1 2.2	Monitoring Requirements Monitoring Locations	5 5
2.3	Monitoring Equipment	5
2.4	Monitoring Parameters, Frequency and Duration	6
2.5 2.6	Monitoring Procedures and Calibration Details Results and Observations	6 7
3.	NOISE	
3.1 3.2	Monitoring Requirements Monitoring Locations	9 9
3.3	Monitoring Equipment	9
3.4	Monitoring Parameters, Frequency and Duration	9
3.5	Monitoring Procedures and Calibration Details	10
3.6	Results and Observations	11
4.	ENVIRONMENTAL AUDIT	13
4.1	Review of Environmental Monitoring Procedures	13
4.2	Assessment of Environmental Monitoring Results	13
4.3	Waste Management	13
4.4	Site Environmental Audit	14
4.5 4.6	Status of Environmental Licensing and Permitting Implementation Status of Environmental Mitigation Measures	14 15
4.0 4.7	Implementation Status of Environmental Willigation Weasures Implementation Status of Event/Action Plans	15
4.8	Implementation Status of Environmental Complaint Handling Procedures	15
5.	FUTURE KEY ISSUES	17
5.1	Key Issues for the Coming Month	17
5.2	Monitoring Schedules for the Next 3 Months	17
5.3	Construction Program for the Next 3 Months	17
6	CONCLUSION	10

LIST OF TABLES

Table 1.1	Construction Activities and Their Corresponding Environmental Mitigation
	Measures
Table 2.1	Air Quality Monitoring Locations
Table 2.2	Air Quality Monitoring Equipment
Table 2.3	Air Quality Monitoring Parameter, Duration and Frequency
Table 3.1	Noise Monitoring Equipment
Table 3.2	Noise Monitoring Duration and Parameter
Table 4.1	Summary of AL Level Exceedances on Monitoring Parameters
Table 4.2	Estimated Amounts of Waste in April 2016
Table 4.3	Summary of Environmental Licensing and Permit Status
Table 4.4	Environmental Complaints Received in April 2016
Table 4.5	Outstanding Environmental Complaints Carried Over

LIST OF FIGURES

Figure 1.1	Layout of Work Site
Figure 2.1	Location of Air Quality Monitoring Stations
Figure 3.1	Location of Noise Monitoring Stations

APPENDICES

Appendix A	Organization Chart
Appendix B	Action and Limit Levels for Air Quality and Noise
Appendix C	Environmental Monitoring Schedule
Appendix D	Air Quality Monitoring Results for April 2016
Appendix E	Noise Monitoring Results for April 2016
Appendix F	The QA/QC Procedures and Results
Appendix G	Event/Action Plans
Appendix H	Site Audit Summary
Appendix I	Summary of EMIS
Appendix J	Tentative Construction Programme
Appendix K	Monthly Waste Flow Table for April 2016

EXECUTIVE SUMMARY

This is the 73rd monthly Environmental Monitoring and Audit (EM&A) report for the Project "Construction of Lamma Power Station Extension" prepared by the Environmental Team (ET). This report presents the results of impact monitoring on air quality and noise for the said project in April 2016.

The reclamation and submarine pipeline works were completed with the first gas-fired combined cycle unit (viz. Unit L9) commissioned in October 2006, working currently on base load operation. To cope with the scheduled retirement of the existing units at Lamma Power Station, the second gas-fired combined cycle unit (viz. Unit L10) is planned for commercial operation in early 2020 and the associated construction work commenced in January 2016.

Air and noise monitoring were performed. The results were checked against the established Action/Limit (AL) levels. An on-site audit was conducted once per week. The implementation status of the environmental mitigation measures, Event/Action Plan and environmental complaint handling procedures were also checked.

Construction Activities Undertaken

Construction activities for Lamma Extension during the reporting month are tabulated as follows:

Item	Construction Activities	
· ·	Pre-drilling, grab excavation and bored pile construction works	
Unit L10 Ground Treatment Works	Band drain construction works	

Environmental Monitoring Works

All monitoring work at designated stations was performed as scheduled satisfactorily.

Air Quality

No exceedance of Action/Limit levels on 1-hour TSP and 24-hour TSP for air quality was recorded in the month.

Noise

Construction work for Lamma Extension was carried out during the restricted hours including evening-time, holidays and night-time under valid Construction Noise Permit. No exceedance of Action and Limit levels for noise arising from the construction of Lamma Extension was recorded in the month.

Site Environmental Audit

Site audits were carried out on a weekly basis to monitor environmental issues on the construction site. The site conditions were generally satisfactory. All required mitigation measures were implemented.

Environmental Licensing and Permitting

Description	Permit No.	Valid Period		Issued To	Date of
		From	To		Issuance
Varied Environmental Permit	EP-071/2000/C	18/05/05	-	HEC	18/05/05
Construction Noise Permit	GW-RS0104-16 (superseded by GW-RS0379-16)	05/02/16	31/07/16	Contractor	05/02/16
Construction Noise Permit	GW-RS0379-16	19/04/16	18/10/16	Contractor	19/04/16
WPCO Discharge Licence	WT00023765-2016	07/03/16	31/03/21	Contractor	09/03/16
Waste Disposal Billing Account	Account No.: 7024247	03/02/16	-	Contractor	03/02/16

Implementation Status of Environmental Mitigation Measures

Environmental mitigation measures for the construction activities as recommended in the EM&A manual were implemented in the reporting month.

Environmental Complaints

No complaint against the construction activities was received in the reporting month.

Future Key Issues

The future key issues to be considered in the coming month are as follows:

Unit L10 Piling Works

- to continue monitoring the noise level during construction and to ensure compliance with the CNP's already obtained;
- to continue executing the preventive measures for avoiding noise exceedance and keep monitoring/ reviewing the performance;
- to monitor and review the sufficiency of the dust suppression measures provided and increase the resources accordingly if necessary;
- to recycle and reuse wastewater from bored pipe construction work and to ensure compliance with the WPCO discharge licence already obtained.

Unit L10 Ground Treatment Works

- to continue monitoring the noise level during construction and to ensure compliance with the CNP's already obtained;
- to continue executing the preventive measures for avoiding noise exceedance and keep monitoring/ reviewing the performance;

- to monitor and review the sufficiency of the dust suppression measures provided and increase the resources accordingly if necessary.

Concluding Remarks

The environmental performance of the project was generally satisfactory.

1. INTRODUCTION

1.1 Background

The Environmental Team (hereinafter called the "ET") was formed within the Hongkong Electric Co. Ltd (HEC) to undertake Environmental Monitoring and Audit for "Construction of Lamma Power Station Extension" (hereinafter called the "Project"). Under the requirements of Section 6 of Environmental Permit EP-071/2000/C, an EM&A programme for impact environmental monitoring set out in the EM&A Manual (Construction Phase) is required to be implemented. In accordance with the EM&A Manual, environmental monitoring of air quality, noise and water quality and regular environmental audits are required for the Project. With the completion of reclamation and submarine pipeline works, no further marine water quality monitoring would be required.

The Project involves the construction of a gas-fired power station employing combined cycled gas turbine technology, forming an extension to the existing Lamma Power Station. The key elements of the Project including the construction activities associated with the transmission system and submarine gas pipeline are outlined as follows.

- dredging and reclamation to form approximately 22 hectares of usable area;
- construction of six 300MW class gas-fired combined cycle units;
- construction of a gas receiving station;
- construction of a transmission system linking the Lamma Extension to load centres on Hong Kong Island;
- laying of a gas pipeline for the supply of natural gas to the new power station

This report summarizes the environmental monitoring and audit work for the Project for the month of April 2016.

1.2 Project Organisation

An Environmental Management Committee (EMC) has been set up in HEC to oversee the Project. The management structure includes the following:

- Environmental Protection Department (The Authority);
- Environmental Manager (The Chairman of the Environmental Management Committee);
- Engineer;
- Independent Environmental Checker (IEC);
- Environmental Team (ET);
- Contractor.

The project organisation chart for the construction EM&A programme is shown in Appendix A.

1.3 Construction Works undertaken during the Reporting Month

Construction activities for Unit L10 piling works were pre-drilling, grab excavation and bored pile construction works. Construction activities for Unit L10 ground treatment works were band drain construction works. Layout plan for construction site is shown in Figure 1.1.

The main construction activities carried out during the reporting month and the corresponding environmental mitigation measures are summarized in Table 1.1. The implementation of major mitigation measures in the month is provided in Appendix I.

Table 1.1 Construction Activities and Their Corresponding Environmental Mitigation Measures

Item	Construction Activities	Environmental Mitigation Measures	
Unit L1	10 Piling Works		
1.	Pre-drilling Works	Air - Dust suppression measures implemented.	
		Noise - General noise mitigation measures employed at all work sites throughout the construction phase.	
		Waste Management - Waste Management Plan submitted and implemented.	
2.	Grab excavation works	Air - Dust suppression measures implemented.	
		Noise - General noise mitigation measures employed at all work sites throughout the construction phase.	
		Waste Management - Waste Management Plan submitted and implemented.	

Item	Construction Activities	Environmental Mitigation Measures	
3.	Bored pile construction	Water All wastewater will be pumped to the sedimentation ponds for desilting process. After that, wastewater will be re-used for construction activities or pumped for storage. Discharging to communal storm drain is the last priority. Noise General noise mitigation measures employed at all work sites throughout the construction phase.	
Unit L1	0 Ground Treatn	nent Works	
4.	Band drain construction	Air - Dust suppression measures implemented.	
		Noise - General noise mitigation measures employed at all work sites throughout the construction phase.	
		Waste Management - Waste Management Plan submitted and implemented.	

1.4 Summary of EM&A Requirements

The detailed EM&A monitoring work for air quality and noise are described in Sections 2 and 3 respectively. Regular environmental site audits for air quality, noise, water quality and waste management were carried out.

The following environmental audits are summarized in Section 4 of this report:

- Environmental monitoring results;
- Waste Management Records;
- Weekly site audit results;
- The status of environmental licensing and permits for the Project;
- The implementation status of environmental protection and pollution control/mitigation measures.

Future key issues will be reported in Section 5 of this report.

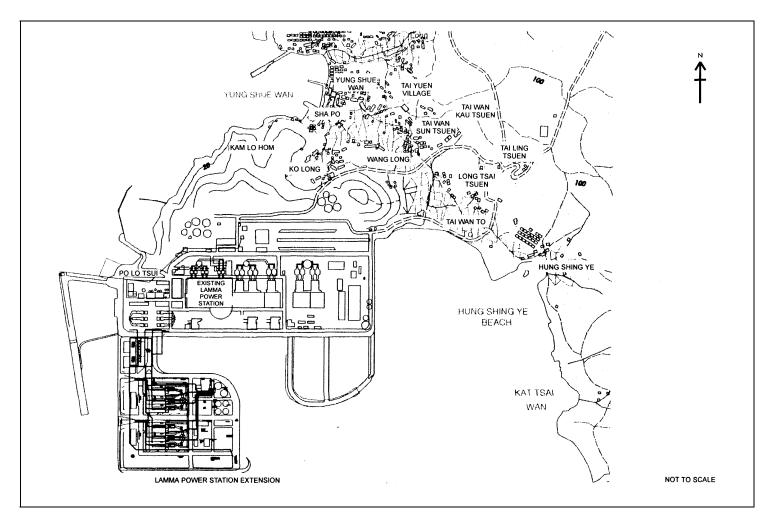


Figure 1.1 Layout of Work Site

2. AIR QUALITY

2.1 Monitoring Requirements

1-hour and 24-hour TSP monitoring at agreed frequencies were conducted to monitor air quality. The impact monitoring data were checked against the Action/Limit Levels as determined in the Baseline Monitoring Report (Construction Phase). Appendix B shows the established Action/Limit Levels for Air Quality.

2.2 Monitoring Locations

Three dust monitoring locations were selected for 1-hour TSP sampling (AM1, AM2 & AM3) while four monitoring locations were selected for 24-hour TSP sampling (AM1, AM2, AM3 and AM4). Table 2.1 tabulates the monitoring stations. The locations of the monitoring stations are shown in Figure 2.1.

Table 2.1 Air Quality Monitoring Locations

Location I.D.	Description
AM1	Reservoir
AM2	East Gate
AM3	Ash Lagoon
AM4	Tai Yuen Village

2.3 Monitoring Equipment

Continuous 24-hour TSP air quality monitoring was performed using the High Volume Air Samplers (HVAS), TEOM continuous dust monitor and the MINIVOL Portable Sampler at AM1&2, AM3 and AM4 respectively. TEOM continuous dust monitors were used to carry out 1-hour TSP monitoring at AM1, AM2 and AM3. Table 2.2 summarises the equipment used in dust monitoring.

Table 2.2 Air Quality Monitoring Equipment

Equipment	Model and Make
24-hour sampling:	
HVAS Sampler	Model TE5170x
	Tisch Environmental Inc.
Continuous TSP Dust Meter	TEOM continuous dust monitor Thermo Scientific
MINIVOL Portable Sampler	AIRMETRICS
1-hour sampling:	
Continuous TSP Dust Meter	TEOM continuous dust monitor
	Thermo Scientific

2.4 Monitoring Parameters, Frequency and Duration

Table 2.3 summarises the monitoring parameters, duration and frequency of air quality monitoring. The monitoring schedule for the reporting month is shown in Appendix C.

Table 2.3 Air Quality Monitoring Parameter, Duration and Frequency

Monitoring Stations	Parameter	Duration	Frequency
AM1	1-hour TSP	1	3 hourly samples every 6 days
Alvii	24-hour TSP	24	Once every 6 days
AM2	1-hour TSP	1	3 hourly samples every 6 days
	24-hour TSP	24	Once every 6 days
AM3	1-hour TSP	1	3 hourly samples every 6 days
AIVIS	24-hour TSP	24	Once every 6 days
AM4	24-hour TSP	24	Once every 6 days

2.5 Monitoring Procedures and Calibration Details

HVAS and MINIVOL (24- hour TSP Monitoring):

Preparation of Filter Papers

- Visual inspection of filter papers was carried out to ensure that there were no pinholes, tears and creases;
- The filter papers were then labeled before sampling.
- The filter papers were equilibrated at room temperature and relative humidity < 50% for at least 24 hours before weighing.

6

Field Monitoring

- During collection of the sampled filter paper, the information on the elapse timer was logged. Site observations around the monitoring stations, which might have affected the monitoring results, were also recorded. Major pollution sources, if any, would be identified and reported. The flow record chart for the previous sampling was checked to see if there was any abnormality.
- The post-sampling filter papers were removed carefully from the filter holder and folded to avoid loss of fibres or dust particles from the filter papers;
- The filter holder and its surrounding were cleaned;
- A pre-weighed blank filter paper for the next sampling was put in place and aligned carefully. The filter holder was then tightened firmly to avoid leakage;
- A new flow record chart was loaded into the flow recorder;
- The programmable timer was set for the next 24 hrs sampling period;
- The post-sampling filter papers were equilibrated at room temperature and relative humidity < 50% for at least 24 hours before weighing.

TEOM continuous dust monitor (24- hour TSP and 1- hour TSP Monitoring):

- The following parameters of the TEOM model dust meters are regularly checked to ensure proper functionality:
 - o Operation Mode;
 - o Frequency of the tapered element;
 - o Main flow;
 - o Bypass flow.

Maintenance & Calibration

- The monitoring equipment and their accessories are maintained in good working conditions.
- Monitoring equipment is calibrated at monthly intervals. Calibration details are shown in Appendix F.

2.6 Results and Observations

All dust monitoring works were conducted on schedule. All monitoring data and graphical presentation of the monitoring results are provided in Appendix D. Key findings and observations are provided below:

1-hour TSP

No exceedance of 1-hour TSP Action/Limit Level was recorded in the month.

24-hour TSP

No exceedance of 24-hour TSP Action/Limit Level was recorded in the month.

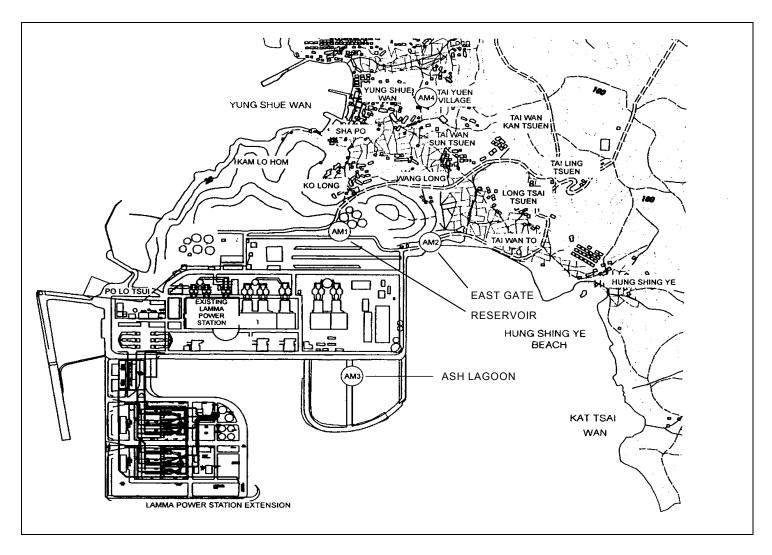


Figure 2.1 Location of Air Quality Monitoring Stations

3. NOISE

3.1 Monitoring Requirements

Continuous noise alarm monitoring at Ash Lagoon/Ching Lam were carried out to calculate the noise contributed by the construction activities at the two critical NSR's, viz. Long Tsai Tsuen/Hung Shing Ye and the school within the village of Tai Wan San Tsuen. The impact monitoring data for construction noise were checked against the limit levels specified in the EM&A Manual. With the availability of the construction noise permits, impact monitoring for the construction work during the restricted hours was also carried out. Section 4 presents the details of the construction noise permits.

The impact noise monitoring data were checked against the limit levels specified in the EM&A Manual. Appendix B shows the established Action/Limit Levels for noise.

3.2 Monitoring Locations

In accordance with the EM&A manual, the identified noise monitoring locations of Ash Lagoon and Ching Lam are shown in Figure 3.1.

3.3 Monitoring Equipment

The sound level meters used for noise monitoring complied with International Electrotechnical Commission Publications 651:1979 (Type 1) and 804:1985 (Type 1). The noise monitoring equipment used is shown in Table 3.1.

Table 3.1 Noise Monitoring Equipment

Equipment	Model
Sound level meter	Rion NA-27 / B&K 2250
Sound level calibrator	B&K 4231

3.4 Monitoring Parameters, Frequency and Duration

Continuous alarm monitoring was carried out at Ash Lagoon and Ching Lam. The measurement duration and parameter of noise monitoring were presented in Table 3.2 as follows:

Table 3.2 Noise Monitoring Duration and Parameter

Location	Time Period	Frequency	Parameter
	Daytime: 0700-1900 hrs on normal weekdays	Daytime: 30 minutes	30-min L _{Aeq}
Ash Lagoon			
	Evening-time & holidays:	Evening-time	<i>7</i>
	0700-2300 hrs on holidays;	& holidays:	5-min L _{Aeq}
China	and 1900-2300 hrs on all	5 minutes	
Ching Lam	other days		
	Night-time:	Night-time:	5-min L _{Aeq}
	2300-0700 hrs of next day	5 minutes	rieq

3.5 Monitoring Procedures and Calibration Details

Monitoring Procedures

Continuous Noise Monitoring for Lamma Extension Construction

The measured noise levels (MNL's) were collected at the noise alarm monitoring stations at Ash Lagoon and Ching Lam. The notional background noise levels (viz. baseline noise data at Ash Lagoon and Ching Lam) were applied to correct the corresponding MNL's in 30-min/5-min L_{Aeq} .

A wind speed sensor was installed at Station Building Rooftop. The wind speed signal was used to determine whether the data from Ash Lagoon and Ching Lam noise alarm monitoring stations were affected. The instantaneous data was discarded in case the instantaneous wind speed exceeded 10 m/s. The 30-min/5-min L_{Aeq} was considered valid only if the amount of valid data was equal to or above 70%.

Equipment Calibration

The sound level meters and calibrators have been verified by the manufacturer or accredited laboratory. Equipment for continuous noise monitoring was calibrated at least once per month.

3.6 Results and Observations

Continuous noise monitoring was conducted at the two monitoring stations at Ash Lagoon and Ching Lam.

All monitoring results and their graphical presentations are provided in Appendix E. No exceedance of noise Action/Limit Level was recorded in the month.

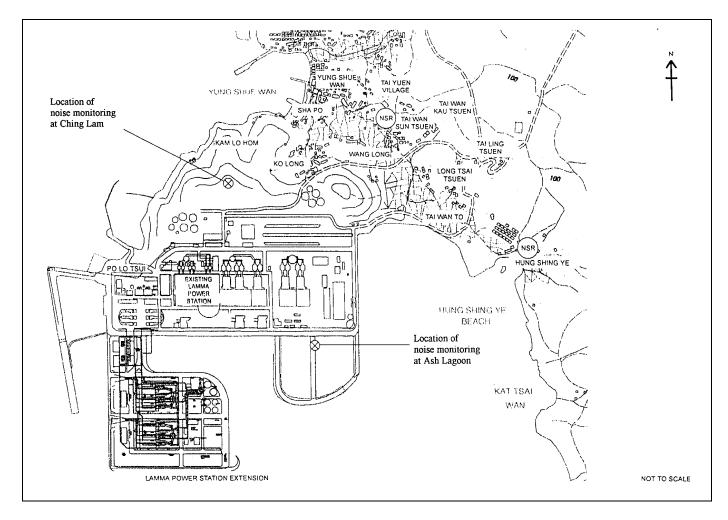


Figure 3.1 Location of Noise Monitoring Stations

4. ENVIRONMENTAL AUDIT

4.1 Review of Environmental Monitoring Procedures

The environmental monitoring procedures were regularly reviewed by the Environmental Team. No modification to the existing monitoring procedures was recommended.

4.2 Assessment of Environmental Monitoring Results

Monitoring results for Air Quality and Noise

The environmental monitoring results for Air Quality and Noise in the reporting month presented in sections 2, 3 and 4 respectively are summarized in Table 4.1.

Table 4.1 Summary of AL Level Exceedances on Monitoring Parameters

Item	Parameter Monitored	Monitoring Period		. of ances In	Event/Action Plan Implementation Status
			Action Level	Limit Level	and Results
Air					
1	Ambient TSP (24-hour)	01/04/16- 30/04/16	0	0	
2	Ambient TSP (1-hour)	01/04/16- 30/04/16	0	0	
Noise		l	<u> </u>		
1	Noise level at the critical NSR's predicted by the noise alarm monitoring system	01/04/16- 30/04/16	0	0	

4.3 Waste Management

Wastes generated from this Project include inert construction and demolition (C&D) materials and non-inert C&D materials. Inert C&D materials comprise excavated materials and broken concrete. Non-inert C&D materials comprise general refuse, metals and paper/ cardboard packaging, plastics, chemical waste, etc.

No inert C&D material nor non-inert C&D material were disposed of in April 2016 as shown in Table 4.2.

Table 4.2 Estimated Amounts of Waste in April 2016

	Non-inert C&D Materials			
Total Inert C&D Waste Materials	C&D Materials Recycled	C&D Waste Disposed of at Landfill	Chemical Waste	
3888.21 Tonnes	0 Tonnes	2.70 Tonnes	0 Tonnes	

The monthly waste flow table prepared by the contractor is attached in Appendix K.

4.4 Site Environmental Audit

Site audits were carried out by ET on a weekly basis to monitor environmental issues at the construction sites to ensure that all mitigation measures were implemented timely and properly. The site audit findings for the reporting month are summarized in Appendix H. The site conditions were generally satisfactory. All required mitigation measures were implemented.

4.5 Status of Environmental Licensing and Permitting

All permits/licenses obtained for the project are summarised in Table 4.3.

Table 4.3 Summary of Environmental Licensing and Permit Status

Description	Permit No. Valid Period H		Highlights	Status	
		From	To		
Varied Environmental Permit	EP-071/2000/C	18/05/05	-	The whole construction work site	Valid
Construction Noise Permit	GW-RS0104-16 (superseded by GW-RS0379-16)	05/02/16	31/07/16	Operation of PME during restricted hours (0000-2400 hrs. on general holidays (including Sundays), 0000-0700 hrs. and 1900-2400 hrs on any day not being a general holiday).	Superseded

Description	Permit No.	Valid Period		Highlights	Status
		From	To		
Construction Noise Permit	GW-RS0379-16	19/04/16	18/10/16	Operation of PME during restricted hours (0000-2400 hrs. on general holidays (including Sundays), 0000-0700 hrs. and 1900-2400 hrs on any day not being a general holiday).	Valid
WPCO Discharge Licence	WT00023765- 2016	07/03/16	31/03/21	Foundation works for Unit L10	Valid
Waste Disposal Billing Account	Account No.: 7024247	03/02/16	-	Foundation works for Unit L10	Valid

4.6 Implementation Status of Environmental Mitigation Measures

Mitigation measures detailed in the permits and the EM&A Manual (Construction Phase) are required to be implemented. An updated summary of the Environmental Mitigation Implementation Schedule (EMIS) is presented in Appendix I.

4.7 Implementation Status of Event/Action Plans

The Event/Action Plans extracted from the EM&A Manual (Construction Phase) are presented in Appendix G.

4.8 Implementation Status of Environmental Complaint Handling Procedures

In April 2016, no complaint against the construction activities was received.

Table 4.4 Environmental Complaints Received in April 2016

Case Reference / Date, Time Received / Date, Time Concerned	Descriptions /Actions Taken	Conclusion / Status
Nil	N/A	N/A

Table 4.5 Outstanding Environmental Complaints Carried Over

Case Reference / Date, Time Received / Date, Time Concerned	Descriptions /Actions Taken	Conclusion / Status
Nil	N/A	N/A

5. FUTURE KEY ISSUES

5.1 Key Issues for the Coming Month

Key issues to be considered in the coming month include:

Unit L10 Piling Works

Noise Impact

- To continue monitoring the noise level during construction and to ensure compliance with the CNP's already obtained.
- To continue executing the preventive measures for avoiding noise exceedance and keep monitoring/ reviewing the noise performance.

Air Impact

• To monitor and review the sufficiency of the dust suppression measures provided and increase the resources accordingly if necessary.

Water Impact

To recycle and reuse wastewater from bored pipe construction work and to ensure compliance in accordance with the WPCO discharge licence already obtained.

<u>Unit L10 Ground Treatment Works</u>

Noise Impact

- To continue monitoring the noise level during construction and to ensure compliance with the CNP's already obtained.
- To continue executing the preventive measures for avoiding noise exceedance and keep monitoring/ reviewing the noise performance.

Air Impact

• To monitor and review the sufficiency of the dust suppression measures provided and increase the resources accordingly if necessary.

5.2 Monitoring Schedules for the Next 3 Months

The tentative environmental monitoring schedules for the next 3 months are shown in Appendix C.

5.3 Construction Program for the Next 3 Months

The tentative construction programs for the next 3 months are shown in Appendix J.

6. CONCLUSION

All monitoring work at designated stations was performed as scheduled satisfactorily. The environmental monitoring works and site inspection were performed as scheduled in the reporting month. All monitoring results were checked and reviewed.

No Action/Limit level exceedance on 1-hour and 24-hour TSP level was recorded in the reporting month.

No Action/Limit level exceedance on noise was recorded in the reporting month.

Environmental mitigation measures recommended in the EM&A manual for the construction activities were implemented in the reporting month. No complaint against the construction activities was received in the reporting month. No prosecution was received for this Project in the reporting period.

The environmental performance of the Project was generally satisfactory.

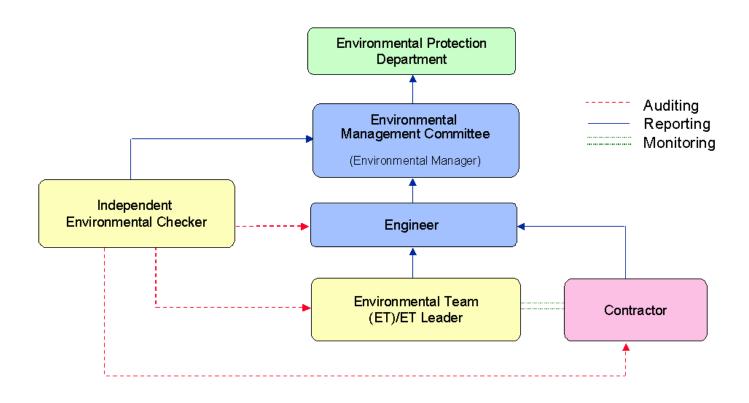


Figure A.1 Organisation of EM&A Programme at Construction Phase

Appendix B Action and Limit Levels for Air Quality and Noise Monitoring

B.1. Air

Table B.1 Action and Limit Levels for 1-hour and 24-hour TSP

	Action Level, μg/m ³	Limit Level, μg/m ³
1-hour TSP*	340	500
24-hour TSP	190	260

* No Action/Limit Level for 1-hour TSP is applied to AM4 where no real time dust monitor is installed.

B.2. Noise

Table B.2 AL Levels for Construction Noise (Other than Percussive Piling)

Parameters	Action	Limit
Noise Levels at the NSR's at Long Tsai Tsuen/Hung Shing Ye and school within the village of Tai Wan San Tsuen predicted by the noise alarm monitoring system Manual noise monitoring at the nearest Pak Kok Tsui residences to cable landing points N4 and N5	When one or more documented complaints are received	 a. 75 dB(A) in L_{Aeq,30 min} (07:00-19:00 hrs on normal weekdays) (Note 1) b. subject to statutory control under the Noise Control Ordinance (07:00-23:00 hrs or holidays and 19:00-23:00 hrs on all other days). Set to 60 dB(A) in L_{Aeq,5 min} c. subject to statutory control under the Noise Control Ordinance (23:00-07:00 hrs of next day). Set to 45 dB(A) in L_{Aeq,5 min}
		,

Note:

1. For educational institution, the limit level shall be 70 dB(A), reduced to 65 dB(A) during examination periods.

Appendix C Environmental Monitoring Schedule

Table C.1 Monitoring schedule for 24hr and 1hr TSP monitoring for Lamma Extension Construction (April 2016 to July 2016)

24hr TSP Monitoring	1hr TSP Monitoring
03/Apr/2016	03/Apr/2016 1500hr to 1800hr
09/Apr/2016	09/Apr/2016 1500hr to 1800hr
15/Apr/2016	15/Apr/2016 1500hr to 1800hr
21/Apr/2016	21/Apr/2016 1500hr to 1800hr
27/Apr/2016	27/Apr/2016 1500hr to 1800hr
03/May/2016	03/May/2016 1500hr to 1800hr
09/May/2016	09/May/2016 1500hr to 1800hr
15/May/2016	15/May/2016 1500hr to 1800hr
21/May/2016	21/May/2016 1500hr to 1800hr
27/May/2016	27/May/2016 1500hr to 1800hr
02/Jun/2016	02/Jun/2016 1500hr to 1800hr
08/Jun/2016	08/Jun/2016 1500hr to 1800hr
14/Jun/2016	14/Jun/2016 1500hr to 1800hr
20/Jun/2016	20/Jun/2016 1500hr to 1800hr
26/Jun/2016	26/Jun/2016 1500hr to 1800hr
02/Jul/2016	02/Jul/2016 1500hr to 1800hr
08/Jul/2016	08/Jul/2016 1500hr to 1800hr
14/Jul/2016	14/Jul/2016 1500hr to 1800hr
20/Jul/2016	20/Jul/2016 1500hr to 1800hr
26/Jul/2016	26/Jul/2016 1500hr to 1800hr

APPENDIX D AIR QUALITY MONITORING RESULTS

Site: Lamma Power Station Extension

Month: April 2016

24 hour TSP Measurement:-

	TSP concentration (μg/m³)			Weather Information (From Hong Kong Observatory)			
Date	Reservoir (AM1)	East Gate (AM2)	Ash Lagoon (AM3)	Tai Yuen Village (AM4)	Mean Wind Speed (km/hr)	Prevailing Wind Dir. (°)	Mean R.H.
03/04/2016	33	33	35	53	9.2	050	87
09/04/2016	25	25	21	32	17.3	200	86
15/04/2016	33	29	27	43	20.0	030	97
21/04/2016	71	44	34	21	7.3	030	87
27/04/2016	42	43	30	31	20.2	230	85

1 hour TSP Measurement:-

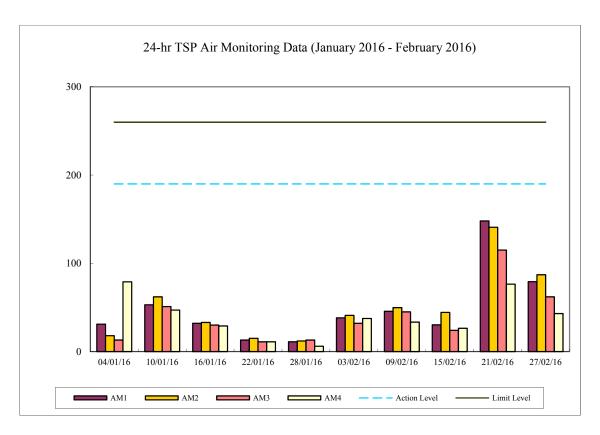
		TSP concentration (µg/m³)					
Date	Time	Reservoir (AM1)	East Gate (AM2)	Ash Lagoon (AM3)			
	15:00-15:59	28	30	25			
03/04/2016	16:00-16:59	34	38	32			
	17:00-17:59	42	38	34			
	15:00-15:59	37	39	30			
09/04/2016	16:00-16:59	43	36	32			
	17:00-17:59	28	21	12			
	15:00-15:59	31	34	20			
15/04/2016	16:00-16:59	36	26	16			
	17:00-17:59	15	29	23			
	15:00-15:59	137	25	22			
21/04/2016	16:00-16:59	37	23	23			
	17:00-17:59	29	26	28			
	15:00-15:59	50	30	22			
27/04/2016	16:00-16:59	27	33	29			
	17:00-17:59	28	41	41			

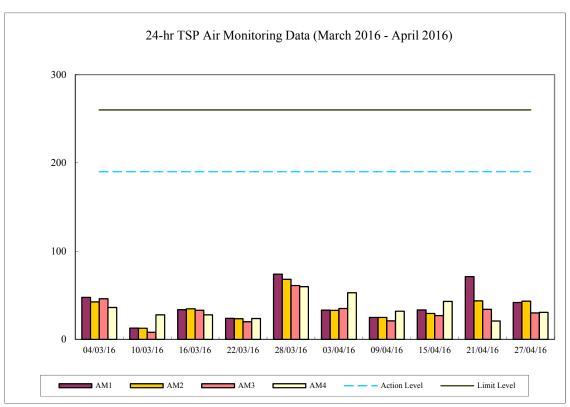
	1-hr TSP	24-hr TSP
	$(\mu g/m^3)$	$(\mu g/m^3)$
Action Level	340	190
Limit Level	500	260

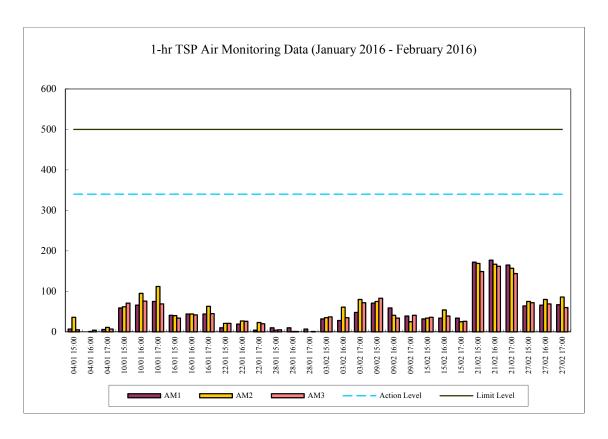
Calibration: Calibration details are shown in appendix F.

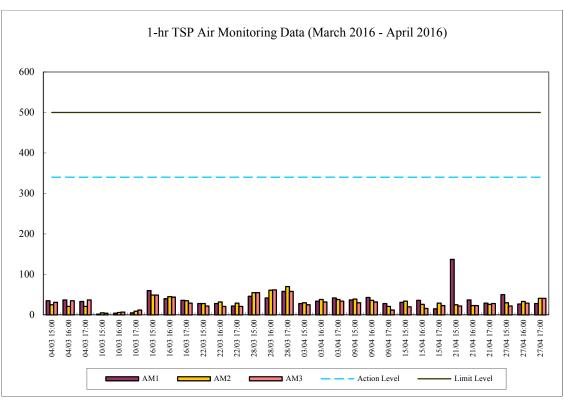
Equipment used:

Location	1-hr TSP	24-hr TSP
Reservoir and East Gate	TEOM	High Volume Air Sampler
Ash Lagoon	TEOM	TEOM
Tai Yuen Village	-	MINIVOL Portable Sampler









Appendix E Continuous Noise Monitoring Results for April 2016

Site: Lamma Power Station Extension Construction

Measurement Location: Ash Lagoon and Ching Lam

Measurement Parameter: 30-min Leq (07:00-19:00 hrs on normal weekdays)

5-min Leq (07:00-23:00 hrs on holidays and 19:00-23:00 hrs on all other days, and 23:00-

07:00 hrs of next day)

Noise Equipment Used: Rion NA-27 (Ash Lagoon) and B&K 2250 (Ching

Lam) sound level meters and B&K 4231 sound

level calibrator

Last Calibration Date: Rion NA-27 sound level meter - 12/11/2014

B&K 2250 sound level meter - 09/11/2015 B&K 4231 calibrator - 07/04/2016

Date	Time	Calculated Noise Level at NSR at Long Tsai Tsuen/Hung Shing Ye (dB(A))		Calculated Noise Level at Limit NSR at the Noise school Level within Tai (dB(A)) Wan San Tsuen (dB(A))		Limit Noise Level (dB(A))	
01/04/2016	07:00-19:00	Max 38	Avg 38	75	Max 34	Avg 34	70
01/01/2010	07.00 13.00	30	30	7.5	31	31	, 0
01/04/2016	19:00-23:00	32	28	60	27	23	60
01/04/2016	23:00-07:00	36	30	45	31	25	45
02/04/2016	07:00-19:00			75			70
02/04/2016	19:00-23:00	35	27	60	30	23	60
02/04/2016	23:00-07:00	37	29	45	32	26	45
03/04/2016	07:00-23:00	49	31	60	32	22	60
03/04/2016	23:00-07:00	35	27	45	30	22	45
04/04/2016	07:00-23:00	49	31	60	36	26	60
04/04/2016	23:00-07:00	43	35	45	38	30	45
05/04/2016	07:00-19:00			75			70
05/04/2016	19:00-23:00	32	26	60	27	21	60
05/04/2016	23:00-07:00	39	31	45	34	26	45

		Calcula	ated		Calcula Noise	ated	
		Noise			Level a	a t	
		Level a		Limit	NSR at		Limit
		NSR at	Long	Noise	school	CITE	Noise
Date	Time	Tsai				ma i	
		Tsuen/H	Hung	Level	within		Level
		Shing N	_	(dB(A))	Wan Sar	ı	(dB(A))
		(dB(A))			Tsuen		
		(GB(A))	/		(dB(A))	
		Max	Avg		Max	Avg	
06/04/2016	07:00-19:00	44	41	75	39	36	70
06/04/2016	19:00-23:00	31	22	60	27	18	60
06/04/2016	23:00-07:00	36	29	45	31	25	45
07/04/2016	07:00-19:00	46	41	75	41	36	75
07/04/2016	19:00-23:00	32	27	60	27	21	60
07/04/2016	23:00-07:00	45	31	45	40	27	45
08/04/2016	07:00-19:00	44	41	75	39	36	70
08/04/2016	19:00-23:00	35	32	60	30	28	60
08/04/2016	23:00-07:00	35	31	45	31	26	45
09/04/2016	07:00-19:00	31	31	75	27	27	70
09/04/2016	19:00-23:00			60			60
09/04/2016	23:00-07:00	26	23	45	22	19	45
10/04/2016	07:00-23:00	48	31	60	44	26	60
10/04/2016	23:00-07:00	45	31	45	40	26	45
11/04/2016	07:00-19:00			75			70
11/04/2016	19:00-23:00	44	37	60	39	32	60
11/04/2016	23:00-07:00	38	32	45	34	28	45
12/04/2016	07:00-19:00			75			70
12/04/2016	19:00-23:00	33	27	60	28	23	60
12/04/2016	23:00-07:00	34	26	45	29	21	45
13/04/2016	07:00-19:00	48	45	75	43	40	70
13/04/2016	19:00-23:00	25	23	60	20	18	60

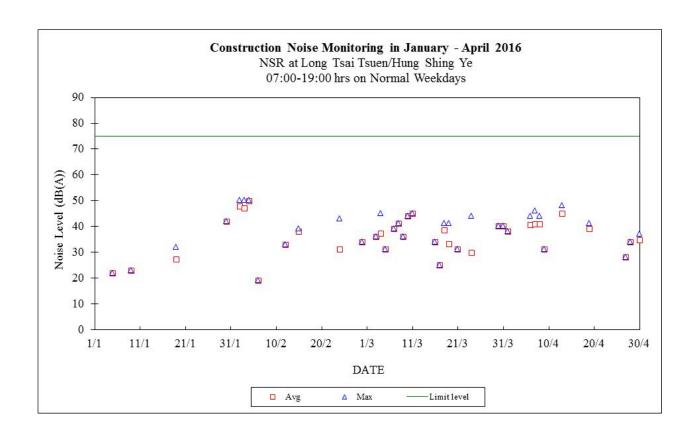
		Calcula	at ed		Calcula	ated	
		Noise	accu		Noise		
		Level a	- +		Level a	at	
				Limit	NSR at	the	Limit
		NSR at	Long	Noise	school		Noise
Date	Time	Tsai		Level	within	Tai	Level
		Tsuen/I	Hung		Wan Sar		
		Shing Y	Ye	(dB(A))		.1	(dB(A))
		(dB(A))		Tsuen		
			,		(dB(A))	
		Max	Avg		Max	Avg	
13/04/2016	23:00-07:00	33	26	45	28	21	45
14/04/2016	07:00-19:00			75			70
14/04/2016	19:00-23:00	33	30	60	28	25	60
14/04/2016	23:00-07:00	36	27	45	31	22	45
15/04/2016	07:00-19:00			75			70
15/04/2016	19:00-23:00	37	29	60	32	24	60
15/04/2016	23:00-07:00	36	31	45	31	27	45
16/04/2016	07:00-19:00			75			70
16/04/2016	19:00-23:00			60			60
16/04/2016	23:00-07:00	36	27	45	31	22	45
17/04/2016	07:00-23:00	33	31	60	29	27	60
17/04/2016	23:00-07:00	44	31	45	31	26	45
18/04/2016	07:00-19:00			75			70
18/04/2016	19:00-23:00	36	30	60	32	26	60
18/04/2016	23:00-07:00	40	36	45	36	31	45
19/04/2016	07:00-19:00	41	39	75	33	33	70
19/04/2016	19:00-23:00	42	39	60	37	34	60
19/04/2016	23:00-07:00	41	36	45	36	31	45
20/04/2016	07:00-19:00			75			70
20/04/2016	19:00-23:00	35	29	60	30	25	60
20/04/2016	23:00-07:00	39	31	45	34	27	45
21/04/2016	07:00-19:00	*	*	75	*	*	70

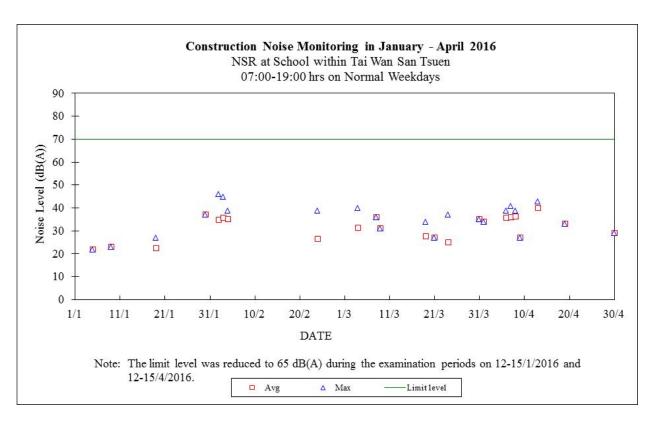
		Calcula	ated		Calcula Noise	ated	
		Noise			Level a	at	
		Level		Limit	NSR at	the	Limit
		NSR at	Long	Noise	school		Noise
Date	Time	Tsai	-	Level	within	Tai	Level
		Tsuen/H	_	(dB(A))	Wan Sar	ı	(dB(A))
		Shing Y			Tsuen		
		(dB(A)))		(dB(A))	
		Max	Avg		Max	Avg	1
21/04/2016	19:00-23:00	*	*	60	*	*	60
21/04/2016	23:00-07:00	*	*	45	*	*	45
22/04/2016	07:00-19:00	*	*	75	*	*	70
22/04/2016	19:00-23:00	*	*	60	*	*	60
22/04/2016	23:00-07:00	*	*	45	*	*	45
23/04/2016	07:00-19:00	*	*	75	*	*	70
23/04/2016	19:00-23:00	*	*	60	*	*	60
23/04/2016	23:00-07:00	*	*	45	*	*	45
24/04/2016	07:00-23:00	*	*	60	*	*	60
24/04/2016	23:00-07:00	*	*	45	*	*	45
25/04/2016	07:00-19:00	*	*	75	*	*	70
25/04/2016	19:00-23:00	*	*	60	*	*	60
25/04/2016	23:00-07:00	*	*	45	*	*	45
26/04/2016	07:00-19:00	*	*	75	*	*	70
26/04/2016	19:00-23:00	*	*	60	*	*	60
26/04/2016	23:00-07:00	44	36	45	37	27	45
27/04/2016	07:00-19:00	28	28	75			70
27/04/2016	19:00-23:00	31	25	60	24	19	60
27/04/2016	23:00-07:00	35	31	45	31	27	45
28/04/2016	07:00-19:00	34	34	75			70
28/04/2016	19:00-23:00	32	26	60	28	21	60
28/04/2016	23:00-07:00	36	28	45	31	23	45

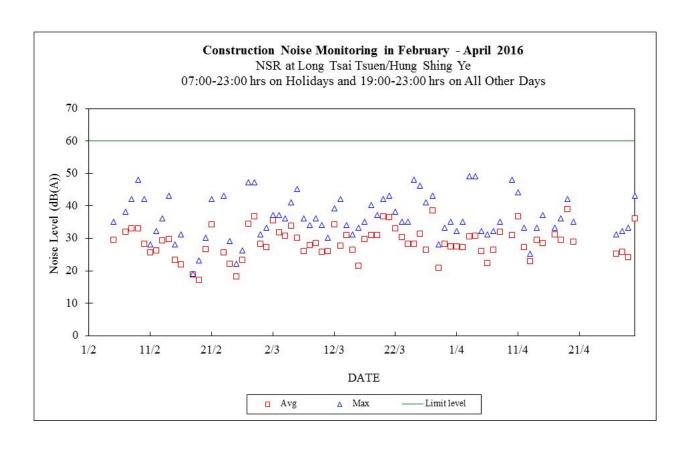
Date	Time	Calcula Noise Level a NSR at Tsai Tsuen/F Shing N (dB(A))	at Long Hung Ye	Limit Noise Level (dB(A))	Calcula Noise Level a NSR at school within Wan Sar Tsuen (dB(A))	at the Tai 1	Limit Noise Level (dB(A))
		Max	Avg		Max	Avg	
29/04/2016	07:00-19:00			75			70
29/04/2016	19:00-23:00	33	24	60	28	21	60
29/04/2016	23:00-07:00	37	29	45	32	24	45
30/04/2016	07:00-19:00	37	35	75	29	29	70
30/04/2016	19:00-23:00	43	36	60	38	32	60
30/04/2016	23:00-07:00	42	30	45	34	29	45

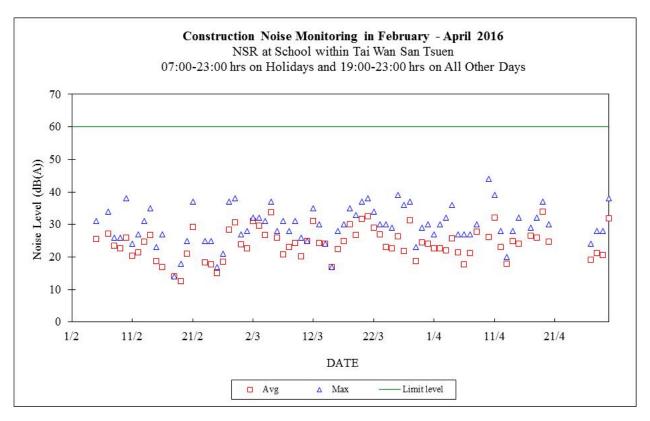
Note:

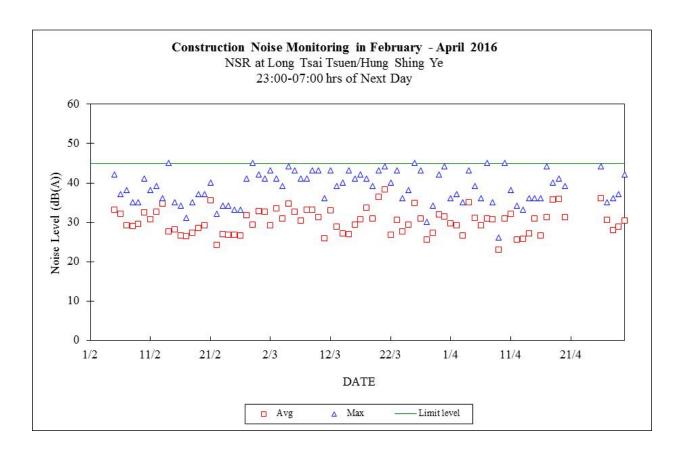
- a. "---" represents the measured noise monitoring data lower than the established notional background level/discarded under strong wind.
- b. "*" represents the noise data lost due to computer defect.
- c. Due to construction noise permit commencing from 05/02/2016 19:00, continuous noise monitoring was carried out at holidays & evening-time (07:00-23:00 hrs on holidays and 19:00-23:00 hrs on all other days) and night-time (23:00-07:00 hrs of next day).

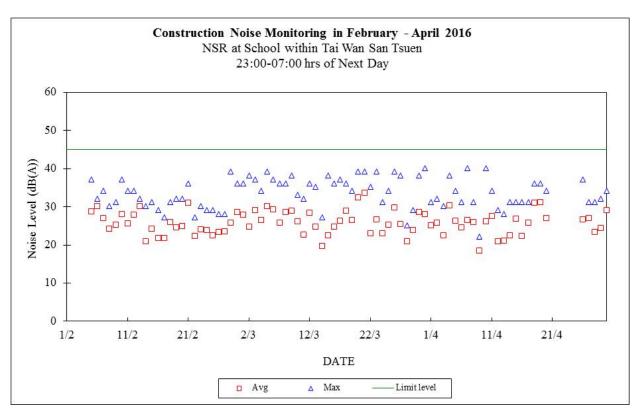












Appendix F

The QA/QC Procedures and Results

THE HONGKONG ELECTRIC CO., LTD. LAMMA POWER STATION EXTENSION TEOM CONTINUOUS DUST MONITOR DATA QUALITY ASSURANCE LOG SHEET

Month: April

Year: 2016

	Reservoir (AM1)									
Date	Frequency (Hz) (240 – 270)	Operation Mode (Mode 4)	Main Flow (l/min) (2.70 – 3.30)	Bypass Flow (l/min) (12.30 – 15.04)						
3/4/2016	259.844	4	3.02	13.77						
9/4/2016	260.656	4	3.01	13.70						
15/4/2016	260-362	4	3.05	13.89						
21/4/2016	259-948	4	3.00	13.68						
27/4/2016	259-558	4	2-99	13.64						

	East Gate (AM2)									
Date	Frequency (Hz) (240 – 270)	Operation Mode (Mode 4)	Main Flow (I/min) (2.70 – 3.30)	Bypass Flow (l/min) (12.30 – 15.04)						
3/4/2016	254-226	4	3.03	13.78						
9/4/2016	257-963	4	3.03	13.75						
15/4/2016	257-499	4	3-05	13.91						
21/4/2016	257-168	4	3.05	13-74						
27/4/2016	258-302	4	3.00	13.65						

	Ash Lagoon (AM3)										
Date Frequency (Hz) (240 – 270)		Operation Mode (Mode 4)	Main Flow (l/min) (0.90 – 1.10)	Bypass Flow (l/min) (14.10 – 17.20)							
3/4/2016	264.759	4	1-00	15-36							
9/4/2016	264-662	4	1,00	15.70							
15/4/2016	264.562	4	1.00	15.70							
21/4/2016	264.413	4	1.00	15.70							
27/4/2016	264-296	4	1.00	15.70							

	Maintenance Re	ecord	
	Reservoir	East Gate	Ash Lagoon
TEOM Filter Exchange	V	<u> </u>	V
Clean TSP Inlet	V	✓	V
Replace flow in-line filter			
Pump Repair			
Leak Check	\overline{V}		
Flow Audit	V		
Flow Controller Calibration			
A/C filter cleaning		V	V

Remarks:				
		_		
				····
Prepared by :	Der.			
Charled by	AR a-			

$\frac{\text{HIGH VOLUME AIR SAMPLER}}{\text{SITE VISIT LOG SHEET}}$

Staff r	of visit:	R, F M, H, MG Glass-fil	E. 1-2016 MAWH.F.L 74	Site No.: Hour of Visit: HVAS S/N: New filter pape	r no.:	AM 1 10:02 0131 MG76
I.	Ambient Conditions $Temperature, T_a =$		∕S_K Pr	essure, P	$\mathbf{p}_{\mathbf{a}} = \underline{\qquad \bigcirc}$)[2.3 mb
II.	Correction of mano	meter re	ading			
	Calibration orifice	No.			reading at sit ds to $Q_{STD} = 4$ (inch H_2O)	
	1535(10/201:	5)		$H_a = 17.9$	$P_3(T_a/P_a) =$	<u>5.2(</u>
	Manometer reading Adjustment of flow Manometer reading Note: Tolerance Limit o	controll after cal	er (Y/N): _ibration: _	5,2	ng limits for n	nanometer: " 0.2 inch $ m H_2O$
III.	General Conditions	of HVA	S			
IV.	Remarks					
Condu	cted by: WAT.MA	N/H.	F.Lo (Checked by:		Asas
File Nan	ne: HVASCAL_1535_201	5.Doc				,

HIGH VOLUME AIR SAMPLER SITE VISIT LOG SHEET

Site N	ame:	E.C	3\ /	Site No.:		AM2	
Date o	of visit:	19-4	-2016	Hour of Visit:	10:45	_	
Staff r	name:	NHN	AN/H.F.	"HVAS S/N:		0132	
Used	filter paper no.:	MUS	t5	New filter pap	er no.:	MG77	_
Туре	of filter:	Glass-fibre	2				
I.	Ambient Condition					li a	
	Temperature, $T_a =$	295/	<u>Z_</u> K Pi	essure,	$P_a = \int C$	<u> </u>	
II.	Correction of mano	meter reac	ling				
	Calibration orifice	: No.			reading at sit ids to Q _{STD} = 4 (inch H ₂ O)		
	1535(10/201	5)		$H_a = 17.5$	$93(T_a/P_a) =$	5.21	
	Manometer reading Adjustment of flow Manometer reading Note: Tolerance Limit o	controller after calib	Y/N): oration:	5,3	ing limits for m	nanometer: " 0.2 inch $ m H_2C$)
III.	General Conditions	of HVAS					 -
IV.	Remarks						-
Condu	acted by:W/H,MAN	1/1/	<u> </u>	Checked by:_		AGA	
File Nar	me: HVASCAL_1535_201	5.Doc					

MINI VOLUME AIR SAMPLER SITE VISIT LOG SHEET

Site N	lame:	TYV	Site No.:	ÅM4
Date of	of visit:	19-4-2016	Hour of Visit:	11,24
Staffı	name:	3343		
Used	filter paper no.:	M026		
	of filter: Calibration is perfo	Cellulose / Glass- (Delete as appropri		
1.	5 Sl/min set point is			
	4,9	Before	5.05Afte	r
II. Ge	eneral Service of M	ini Vol Air Sampler		
1.	. Clean Rotar	neter:		
2.	. Clean / repl	ace Pump Valves:		
3.	. Clean / repl	ace Pump Diaphragr	ns:	
4.	. Clean Impa	ction Inlet:	\checkmark	
5.	. Replace Tir	ner Battery Every 6	months: X	
6.		et Filter:	ACK	
III. R 	emarks			
Conduc	cted by: WAH, MAN	/ 1-15-lo	Checked by:	Asn

THE HONGKONG ELECTRIC CO., LTD. LAMMA POWER STATION AND LAMMA EXTENSION NOISE MONITORING STATIONS SITE VISIT LOG SHEET

Loca	ation _	Stat	ion_Bu	ilding R	ooftop	/Rese	rvoir	Area/	Chino	Lam/
	-	Ash	Lagoon,	/N⊖.2 Li	meston	- Sil	-oRoo	£/Hunc	<u>Shi</u> n	i d Ze *
Date	-	12	-4-20			Time		10	755	
Equi	Lpment		RION	NA-27		Seri	al No		ОЩ	46S
Stai	ff Att	ended	H	.K. TSAN	6/H.	Lo				
1.	<u>Calib</u> :	ration								
	Acoust	tic ca	librato	or			B&K7	ype 4	L31 S,	W52 <u>430</u> 41
	Noise	level	measu:	red in c	alibra	tion		4.0	(94 ±	:1.0 dBA)
2.	Weath	er Con	dition	<u>5</u>						
	a. S ı	unny/f	ine/clo	oudy/ sho	wery/h	avy-	rain*	ve.		
	b. St	trong	wind/b	reeze/ca	l m*					
3.	Remar	k/Obse	rvatio	<u>n</u>						
										•
										141111111111111111111111111111111111111
Note	: * -	- Please	e delete	where ina	appropri	ate.				
Cond	ducted	Ву:	k,	/H.F.h) Che	ecked	l By:_	Tei	enio (Chu

28/12/2007

THE HONGKONG ELECTRIC CO., LTD. LAMMA POWER STATION AND LAMMA EXTENSION NOISE MONITORING STATIONS SITE VISIT LOG SHEET

Loca	ation _	Station Build	ing Rooftop	/Reservoir	Area/Ching	Lam/
		Ash Lagoon/No	.2 Limestor	e Silo Roof	/Hung Shin	g Ye*
Date	=	14-4-2016		Time	15723	
Equ:	ipment	B&K	2250	Serial No.	300	8621
Sta	Ef Atte	ended	H.K. TSA	Wh. /H.F.lo)	
1.	Calib	cation				
		cic calibrator		B&K	Typet231	<u>5/N; 273</u> 041
	Noise	level measured	in calibra		ı	
2.	Weath	er Conditions				
	a. S t	unny/fine /cloud	y/ showery/ h	eavy rain*		
	b. St	rong win d/bree:	ze/ calm*			
3.	Remarl	k/Observation				
		·				
Note	: *	Please delete whe	re inappropr	iate.		
Cond	ducted	ву: / /	TT-Lo ch	ecked By:	Terace (lm_
		1				

28/12/2007

Appendix G Event/Action Plans

Table G.1 Event and Action Plans for Air Quality

Event	Monitoring		Action			
	ET Leader	IEC	Engineer	Contractor		
Action Level						
Exceedance of one sample	Identify source Inform Engineer and IEC verbally Repeat measurement to confirm finding	Check monitoring data submitted by ET and advise Engineer.	Notify Contractor Checking monitoring data and contractor's working methods	Rectify any unacceptable practice amend any working methods if appropriate		
Exceedance of two or more consecutive samples	Identify source Inform Engineer and IEC verbally Repeat measurement to confirm finding Increase monitoring frequency Discuss with Engineer and Contractor on remedial actions required If exceedance continues, arrange meeting with Engineer If exceedance stops, discontinue additional monitoring	Check monitoring data submitted by ET and advise Engineer. Provide feedback to the Engineer on the remedial actions proposed by the ET / Contractor Advise Engineer on the effectiveness of the proposed remedial measures Verify the implementation of the remedial measures	Confirm receipt of notification of failure in writing Notify contractor Checking monitoring data and contractor's working methods Discuss proposed remedial actions with the ET and Contractor Ensure remedial actions properly implemented	Submit proposals for remedial actions to Engineer within 3 working days of notifications Implement the agreed proposals Amend proposal if appropriate		
Limit level						
Exceedance of one sample	Repeat measurement to confirm finding. Identify the source(s) of the impact. If the exceedance is found to be valid and due to the Construction works, verbally advise the Contractor, Engineer and IEC, and inform the EPD of the exceedance, as soon as practicable. Increase monitoring frequency to daily Assess the effectiveness of the contractor's remedial actions and keep Engineer, IEC and EPD informed of the results	Check monitoring data submitted by ET and advise Engineer Provide feedback to the Engineer on the remedial actions proposed by the ET / Contractor Advise Engineer on the effectiveness of the proposed remedial measures Verify the implementation of the remedial measures	Confirm receipt of notification of failure in writing Notify Contractor Checking monitoring data and Contractor's working method Discuss with ET and Contractor on remedial actions to be provided Ensure remedial measures properly implemented	Take immediate action to avoid further exceedance Submit proposals for remedial actions to Engineer within 3 working days of notifications Implement the agreed proposals Amend proposal if appropriate		
Exceedance of two or more	Identify source	Provide feedback to the Engineer on the remedial actions proposed by the	Confirm receipt of notification of	Take immediate action to		

Event	Monitoring		Action	1
	ET Leader	IEC	Engineer	Contractor
consecutive	If the exceedance is found to be valid	ET / Contractor	failure in writing	avoid further exceedance
samples	and due to the construction works, verbally advise the Contractor, Engineer	Advise Engineer on the effectiveness of the proposed remedial measures	Checking monitoring data and Contractor's working methods	Submit proposals for remediactions to Engineer within 3
	and IEC, and inform the EPD of the exceedance as soon as practicable.	Verify the implementation of the	Notify Contractor	working days of notification
	Repeat measurement to confirm finding	remedial measures	Discuss proposed remedial actions with ET and Contractor	Implement the agreed proposals
	Increase monitoring frequency to daily Carry out analysis of Contractor's		Ensure remedial measures properly implemented	Resubmit proposals if problestill not under control
	working procedures to determine possible mitigation to be implemented		If exceedance continues, consider what portion of the work is	Stop the relevant portion of works as determined by the
	possible mitigation to be implemented Arrange meeting with Engineer and Contractor to discuss the remedial actions to be taken		responsible and instruct the Contractor to stop the portion of work until the exceedance is abated	Engineer until the exceedan is abated
	If exceedance stops, discontinue additional monitoring			

Table G.2 Event and Action Plans for Construction Noise

Exceedance	ET Leader	IEC	Engineer	Contractor
Action Level	Undertake noise measurement/check monitoring data to establish validity of complaint.	Review the analysed results submitted by the ET.	Notify Contractor of the complaint if proven.	Submit proposals for remedial actions to Engineer.
	If the complaint is valid, inform Engineer and IEC verbally.	Review the remedial measures proposed by the Contractor and advise the Engineer and ET accordingly.	Check Contractor's working methods and advise IEC and ET accordingly.	Amend proposals if required by the Engineer.
	Identify the source(s) of the noise.	Verify the implementation of the remedial measures.	Remind the Contractor of his contractual obligations and discuss remedial actions.	Implement the remedial actions immediately upon instruction from the Engineer.
	Discuss remedial actions required with Contractor and Engineer.		Keep the Contractor informed of the efficacy of remedial actions.	Liaise with the Engineer to optimise the effectiveness of the agreed mitigation.
	Increase manual monitoring frequency to assess efficacy of remedial measures.			
	If exceedance continues, review implementation of appropriate mitigation measures.			
Limit Level	Repeat manual measurement/check monitoring data to confirm findings.	Agree potential remedial actions with Engineer, ET and Contractor.	Notify Contractor of exceedance.	Take immediate action to avoid further exceedance.
	Identify the source(s) of the impact. If the exceedance is found to be valid and due to	to be valid and due to measures to ensure their effectiveness		Submit proposals for remedial actions to Engineer.
	the Construction works, verbally advise the Contractor, Engineer and IEC, and inform the EPD of the exceedance, as soon as practicable.	and advise the Engineer and ET accordingly.	Discuss with Contractor the remedial actions to be implemented.	Amend proposals if required by the Engineer.
		Verify the implementation of the remedial measures	Keep the Contractor informed of the efficacy of remedial actions.	Implement remedial actions immediately
	Discuss remedial actions required with Engineer.		If the exceedance continues, consider	upon instruction from the Engineer.
	Increase manual monitoring frequency to assess efficacy of remedial measures.		what portion of the work is responsible and instruct the Contractor to stop the portion of work until the exceedance is abated	If the exceedance continues, consider what portion of the work is responsible and, as instructed by the Engineer, stop the portion of work until the exceedance is abated

Table G.3 Event and Action Plans for Water Quality

Exceedance	ET Leader	IEC	Engineer	Contractor
Action level exceeded on one sampling day Action level exceeded on more than one consecutive sampling day	Verbally inform the Contractor, and IEC. Repeat in-situ measurement to confirm findings; Identify source(s) of impact; Check monitoring data, all plant, equipment and Contractor's working methods; Discuss mitigation measures with Engineer and Contractor; Repeat measurement on next day of exceedance. Repeat in-situ measurements to confirm findings; Identify source(s) of impact; Inform Contractor and IEC; Check monitoring data, all plant, equipment and Contractor's working methods; Discuss mitigation measure with Engineer and Contractor; Ensure mitigation measures are implemented; Prepare to increase the monitoring frequency to daily; Repeat measurement on next day	Provide feedback to the Engineer on the remedial actions proposed by the ET / Contractor Advise Engineer on the effectiveness of the proposed remedial measures Verify the implementation of the remedial measures Provide feedback to the Engineer on the remedial actions proposed by the ET / Contractor Advise Engineer on the effectiveness of the proposed remedial measures Verify the implementation of the remedial measures	Discuss with Contractor the proposed mitigation measures; Make agreement on the mitigation measures to be implemented; Assess the effectiveness of the implemented mitigation measures. Discuss with ET and Contractor on the proposed mitigation measures; Make agreement on the mitigation measures to be implemented; Assess the effectiveness of the implemented mitigation measures.	Inform the Engineer and confirm notification of the non-compliance in writing; Rectify unacceptable practice; Check all plant and equipment; Consider changes of working methods; Propose and discuss mitigation measures with Engineer; Implement the agreed mitigation measures. Inform the Engineer and confirm notification of the non-compliance in writing; Rectify unacceptable practice; Check all plant and equipment; Consider changes of working methods; Propose mitigation measures to Engineer within 3 working days and discuss with ET and Engineer; Implement the agreed mitigation measures.
Limit level exceeded on one sampling day	of exceedance. Verbally inform the Contractor, IEC and the EPD of the exceedance; Repeat in-situ measurement to confirm findings; Identify source(s) of impact; Check monitoring data, all plant,	Provide feedback to the Engineer on the remedial actions proposed by the ET / Contractor Advise Engineer on the effectiveness of the proposed remedial measures Verify the implementation of the remedial measures	Discuss with Contractor on the proposed mitigation measures; Request Contractor to critically review the working methods; Make agreement on the mitigation measures to be implemented; Assess the effectiveness of the	Inform the Engineer and confirm notification of the non-compliance in writing; Rectify unacceptable practice; Check all plant and equipment; Consider changes of working methods; Propose mitigation measures to Engineer

Exceedance	ET Leader	IEC	Engineer	Contractor	
	equipment and Contractor's working methods;		implemented mitigation measures.	within 3 working days and discuss with Engineer;	
	Discuss mitigation measure with Engineer and Contractor;			Implement the agreed mitigation measures.	
	Ensure mitigation measures are implemented;				
	Increase the monitoring frequency to daily until no exceedance of Limit level.				
Limit level exceeded by more than one	Repeat in-situ measurement to confirm findings; Identify source(s) of impact;	Provide feedback to the Engineer on the remedial actions proposed by the ET / Contractor	Discuss with Contractor on the proposed mitigation measures; Request Contractor to critically review the working methods;	Inform the Engineer and confirm notification of the non-compliance in writing;	
consecutive	Inform Contractor, IEC and EPD;	Advise Engineer on the effectiveness of the		Rectify unacceptable practice;	
sampling day	Check monitoring data, all plant, equipment and Contractor's	proposed remedial measures Verify the implementation of the remedial measures	Make agreement on the mitigation measures to be implemented;	Check all plant and equipment; Consider changes of working methods;	
	working methods;		Assess the effectiveness of the	Propose mitigation measures to Engineer within 3 working days and discuss with Engineer; Implement the agreed mitigation measures	
	Discuss mitigation measure with Engineer and Contractor;		implemented mitigation measures; Consider and instruct, if necessary,		
	Ensure mitigation measures are implemented;		the Contractor to slow down or to stop all or part of the marine works		
	Increase the monitoring frequency to daily until no exceedance of Limit level for two consecutive days.		until no exceedance of the Limit Level.	As directed by the Engineer, to slow down or to stop all or part of the marine work	

Appendix H Summary of Site Audit Findings

Try to the state of the state o
Dates of Inspection
01/04/2016, 08/04/2016, 15/04/2016 22/04/2016 and 29/04/2016.
Summary of Findings
General
- No environmental deficiency identified.

Air Quality

No environmental deficiency identified.

Noise

- No environmental deficiency identified.

Water Quality

- No environmental deficiency identified.

Waste Management

No environmental deficiency identified.

Summary of EMIS

Power Station – (Part B of EIA Report)

Construction Phase Mitigation Measures and their Implementation

EM&A Log Ref.	Mitigation Measures	Implementation Status
	AIR QUALITY	
A1	For general construction works, the dust control measures stipulated under the Air Pollution Control (Construction Dust) Regulation shall be complied with, such as:	
	the haul roads shall be sprayed with water to keep the entire road surface wet.	С
	the load carried by vehicle shall be covered by impervious sheeting to ensure no leakage of dusty materials from the vehicle.	С
	the heights from which fill materials are dropped shall be controlled to a practical level to minimise the fugitive dust arising from unloading.	С
A2	For the concrete batching plant, the following control measures are recommended:	
	• loading, unloading, handling, transfer or storage or any dusty materials shall be carried out in a totally enclosed system.	С
	The materials which may generate airborne dust emissions shall be wetted by water spray system.	С
	All receiving hoppers shall be enclosed on three sides up to 3m above unloading point.	С
	All conveyor transfer points shall be totally enclosed.	С
	WATER QUALITY	
B1	Silt curtains shall be installed on the eastern, southern and north western sides of the reclamation site during dredging for the reclamation construction. This is a required mitigation measure for the construction works and shall be implemented prior to the commencement of bulk dredging. **	N/A
В3	As a necessary operational constraint combined bulk dredging and sand filling for site formation shall not be permitted at any time. In addition, sand filling for site platform shall take place behind constructed sea walls which pierce the water surface. **	N/A
B4	HEC shall ensure design to divert all storm drains away from Hung Shing Ye Bay. **	N/A
B5	Sand fill for the rubble mound seawalls shall be placed by controlled pumping down the trailer arm. **	N/A
В6	EM&A shall confirm the acceptability of any impacts during construction and should any unacceptable impacts be found then one or more of the following mitigation measures shall be implemented: **	N/A
	 reducing the number of dredgers working at any one time; reducing the rate of working of the dredgers; temporary suspension of operations; phasing of the works so that dredging / filling is only undertaken at certain stages of the tidal cycle. 	

EM&A Log Ref.	Mitigation Measures	Implementation Status			
В7	In addition to the above specific measures the following general working procedures shall be adopted. **				
	fully-enclosed or watertight grabs shall be used to minimise loss of sediment during the raising of loaded grabs through the water column;	N/A			
	the descent speed of grabs shall be controlled to minimise the seabed impact speed and to reduce the volume of over dredging;	N/A			
	barges shall be loaded carefully to avoid splashing of material;	N/A			
	all barges used for the transport of dredged materials shall be fitted with tight bottom seals in order to prevent leakage of material during loading and transport;	N/A			
	 all barges shall be filled to a level which ensures that material does not spill over during loading and transport to the disposal site and that adequate freeboard is maintained to ensure that the decks are not washed by wave action; 	N/A			
	• the speed of trailer dredgers shall be controlled to prevent propeller wash from stirring up the sea bed sediments;	N/A			
	"rainbowing" sand fill from trailer dredgers shall not be permitted; and	N/A			
	the works shall cause no visible foam, oil, grease or litter or other objectionable matter to be present in the water within and adjacent to the dredging site and along the route to the disposal site.	N/A			
B8					
	NOISE				
C1	General noise mitigation measures shall be employed at all work sites throughout the construction phase.	С			
C2	Mitigate against general construction noise during Sunday's and public holidays, either at source with portable noise barriers, or by rescheduling of some PMEs to less sensitive time periods.	С			
C3	Mitigate against night time noise from dredging equipment, with silencers or mufflers. **	N/A			
	T				
	LANDSCAPE & VISUAL IMPACTS				
D1	The following mitigation measures shall be allowed for landscape and visual improvement:				
	 Use rubble mound seawall along south and west edges of the reclamation to provide a more natural look. 	N/A			
	Break the mass of main buildings by varying the height/division into smaller units.	N/A			
	Plant trees and vegetation for screening.	N/A			
	Train trees and regentation for sereeting.				

EM&A Log Ref.	Mitigation Measures	Implementation Status				
	WASTE MANAGEMENT					
E1						
	Dredging Waste					
E2	All vessels for marine transportation of dredged sediment shall be fitted with tight fitting seals to their bottom openings to prevent leakage of materials. In addition, loading of barges and hoppers shall be controlled to prevent splashing of dredged material into the surrounding water, and barges or hoppers should under no circumstances be filled to a level which shall cause the overflowing of materials or polluted water during loading or transportation**	N/A				
	Storage, Collection and Transport of Waste					
Е3	Minimise windblown litter and dust during transportation by either covering trucks or transporting wastes in enclosed containers.	С				
	Obtain the necessary waste disposal permits from the appropriate authorities, if they are required, in accordance with the Waste Disposal Ordinance (Cap.354), Waste Disposal (Chemical Waste) (General) Regulation (Cap.354), the Crown Land Ordinance (Cap 28), Dumping at Sea Ordinance (Cap 466) and Work Branch Technical Circular No. 22/92, Marine Disposal of Dredged Mud.	С				
	Disposal of waste at Licensed sites;	С				
	Develop procedures such as a ticketing system to facilitate tracking of marine mud and chemical waste, and to ensure that illegal disposal does not occur;	С				
	 Segregate and sort the waste materials into 3 categories: public fill (e.g. concrete and rubble) for re-use on-site or disposal at a public filling area; re-use and/or recycling waste (e.g. steel and other metals); 	С				
	 waste which cannot be re-used and/or recycled (e.g. wood, glass and plastic) for landfill disposal. 					
	 The sorting process shall be carefully monitored to avoid missing of the 3 categories. Different types of wastes shall be stockpiled and stored in different containers or skips to enhance re-use or recycling of materials and their proper disposal. 					
	Maintain records of the quantities of wastes generated and disposed off-site for each category of waste.	С				
E4	Chemical waste that is produced, as defined by Schedule 1 of the Waste Disposal (Chemical Waste) (General) Regulation, shall be handled in accordance with the Code of Practice on the Packaging, Handling and Storage of Chemical Wastes	С				
	LAND CONTAMINATION					
F1	No land Contamination mitigation measures are required during the construction phase.	N/A				
	MARINE ECOLOGY					

EM&A Log Ref.	Mitigation Measures	Implementation Status					
G1	All percussive piling works shall be conducted on reclaimed land to avoid noise impact to marine mammals**	N/A					
G2	All construction related vessels shall approach the extension site from the north and via the East Lamma Channel to avoid disturbance to the finless porpoise**	N/A					
G3	Rubble mound seawall to the south and west edges of the reclamation to enhance recolonisation of marine organisms**	N/A					
G4	,						
	FISHERIES						
H1	No Fisheries-specific mitigation measures are required during the construction phase.	N/A					
	RISK ASSESSMENT						
I1	No risk mitigation measures are required during the construction phase.	N/A					

Remarks:

No dredging and reclamation work would be involved for L10 construction Compliance with mitigation measure Non-compliance with mitigation measure Not Applicable **

C

NC

N/A

SUNLEY ENGINEERING & CONSTRUCTION CO., LTD. Contract No. 15/8009 - Lamma Power Station Extension Foundation Works for Unit L10 **Master Programme Revision 1** Item Task Name Duration Start 2016年 **M5** M6 MZ 5月 6月 7月 1 Key Date 486 days 1月1日星期五 4月30日星期日 1.1 Commencement date 0 days 1月1日星期五 1月1日星期五 **Duration of works** 1月1日星期五 4月30日星期日 486 days Possession date 1月1日星期五 1日1日早期五 0 days Completion of the Contract 0 days 4月30日星期日 4月30日星期日 486 days 2 Total Contract Period 1月1日星期五 5月1日星期一 37 days 2.1 **Preliminaries** 1月1日星期五 2月6日星期大 10 2.1.1 Coordination with utility companies 14 days 1月1日星期五 1月14日星期四 11 2.1.2 Condition survey 20 days 1月1日星期五 1月20日星期三 12 Notification of commencement of works to Labour Department 2.1.3 1月1日星期五 1月7日星期四 7 days 13 2.1.4 Notification of air pollution control for commencement of works to EPD 7 days 1月1日星期五 1月7日星期四 14 Application of water discharge licence from EPD 1月1日星期五 1月7日星期四 2.1.5 7 days 15 2.1.6 Application for billing account for disposal of construction waste from EPD 7 days 1月1日星期五 1月7日星期四 16 2.1.7 CCTV for existing underground drainage pipe around site boundary 1月1日星期五 1月21日星期四 21 days 17 2.1.8 Utility detection for existing underground cables 1月1日星期五 1月20日星期三 20 days Site clearance 18 2.1.9 21 days 1月1日星期五 1月21日星期四 19 2.1.10 Erection of contractor's site office 21 days 1月1日星期五 1月21日星期四 20 Installation of monitoring checkpoints 2.1.11 1月18日星期一 2月6日星期六 20 days 21 Submission of BA10 for ELS & foundation works 2.1.12 1月1日星期五 1月1日星期五 22 23 2.2 Section A 305 days 1月1日星期五 10月31日星期-24 2.2.1 Hoarding 1月1日星期五 3月30日星期三 90 days 25 2.2.1.1 Erection of Hoarding 90 days 1月1日星期五 3月30日星期三 26 2.2.2 Foundation Works at Unit L10 295 days 1月11日星期- 10月31日星期-27 1月22日星期五 3月17日星期四 2.2.2.1 **Bored Pile - Temporary Steel Casing** 56 days 28 2.2.2.1.1 Duration for delivery temporary steel casing 56 days 1月22日星期五 3月17日星期四 29 2.2.2.2 Bored Pile - Permanent Casing & Double Wall Liner 172 days 2月24日星期三 8月13日星期大 30 2.2.2.2.1 Testing for double wall liner 0 days 2月24日星期三 2月24日星期三 31 2.2.2.2.2 Duration for delivery permanent casing & double wall liner 3月7日星期一 8月13日星期六 160 days 32 2.2.2.3 **Bored Pile - Plant Mobilization** 1月15日星期五 3月11日星期五 56 days 33 2.2.2.3.1 **Crawler Crane** 53 days 1月15日里期五 3月8日里期二 34 2.2.2.3.1.1 1st & 2nd set 1月15日星期五 1月15日星期五 0 days 35 2.2.2.3.1.2 3rd set 0 days 2月4日星期四 2月4日星期四 36 2.2.2.3.1.3 4th & 5th set 2月19日星期五 2月19日星期五 0 days 37 2.2.2.3.1.4 6th set 3月8日星期二 3月8日星期二 0 days 38 2.2.2.3.2 Oscillator 35 days 1月29日星期五 3月4日星期五 39 2.2.2.3.2.1 1st & 2nd set 1月29日星期五 1月29日星期五 0 days 40 222322 3rd & 4th set 0 days 2月24日星期三 2月24日星期三 41 2.2.2.3.2.3 3月4日星期五 3月4日星期五 5th set 0 days 42 2.2.2.3.3 RCD 7 days 3月4日星期五 3月11日星期五 43 2.2.2.3.3.1 1st & 2nd set 0 days 3月4日星期五 3月4日星期五 44 2.2.2.3.3.2 3rd, 4th & 5th set 3月11日星期五 3月11日星期五 0 days 45 Predrilling 2.2.2.4 1月11日星期一 3月10日星期四 60 days 46 2.2.2.4.1 Predrilling works (38 nos.) 1月11日星期一 3月10日星期四 60 days 47 2月12日星期五 10月31日星期-2.2.2.5 **Bored Pile Construction** 263 days 48 2.2.2.5.1 Bored pile construction (38 piles) 2月12日星期五 9月13日星期二 215 days 49 2.2.2.5.2 Interface & sonic test 8月25日星期四 9月23日星期五 30 days 50 2.2.2.5.3 9月17日星期六 9月23日星期五 Prepare & submit as-built record plan 7 days 51 2.2.2.5.4 Submission of BA14 9月23日星期五 9月23日星期五 1 day 52 2.2.2.5.5 Allow 14 days for selection of pile for concrete full core test 14 days 9月24日星期六 10月7日星期五 53 54 2.2.2.5.6 10月8日星期六 10月21日星期五 Concrete full core test 14 days 2.2.2.5.7 10月22日星期六 10月28日星期五 Compression test for concrete core 7 days 55 Submission of log report & compression test report 2.2.2.5.8 10月28日星期五 10月31日星期一 4 days 56 2.2.2.6 **Sheet Pile** 92 days 7月22日星期五 10月21日星期五 2.2.2.6.1 Plant mobilization 7月31日星期日 7月31日星期日 0 days 58 2.2.2.6.2 Delivery sheet pile material 7月22日星期五 7月22日星期五 ♦ 22/7 0 days 59 50 days 2.2.2.6.3 Installation of sheet pile - Type A (approx. 212 piles) 8月1日星期一 9月19日星期一 2.2.2.6.4 Installation of sheet pile - Type B (approx. 100 piles) 9月20日星期二 10月13日星期四 24 days 61 2.2.2.6.5 Prepare & submit as-built record plan 10月14日星期五 10月20日星期四 7 days Critical Task |||||||||||||||| Milestone Master Programme Task Summary Revision 1

Page 1

SUNLEY ENGINEERING & CONSTRUCTION CO., LTD.

Contract No. 15/8009 - Lamma Power Station Extension Foundation Works for Unit L10

Master Programme Revision 1

	Item T	ask Name	Duration	Start	Finish				2016年
							M5	M6 6月	M7 7月
			4 40	1080188#1	10月21日星期五		5月	6月	78
	2.2.2.6.6	Submission of BA14	1 day 0 days		10月31日星期一				
	2.2.2.7	Completion of foundation works at Unit L10	198 days		7月16日星期大				
1	2.2.3	New Site Facilities	90 days		3月30日星期三				
5	2.2.3.1	Submission for design of site office A	28 days		4月27日星期三		1		
6	2.2.3.2	Approval for design of site office A Erection of site office A	50 days		6月16日星期四			16/6	
7	2.2.3.3	Erection of site office A Erection of wasing facilities with shelter & container shower facilities	20 days		6月16日星期四		28/5	16/6	
8	2.2.3.4 2.2.3.5	Installation of earthing	30 days		7月6日星期三			7/6	6/7
	2.2.3.5	Installation of portable water pipes	30 days		7月16日星期六			17/6	16
0	2.2.3.6	Installation of sewage drain pipes	30 days		7月16日星期六			17/6	16
	2.2.3.8	Completion of new site facilities	0 days		7月16日星期六				\$-1
3	2.2.3.6	Completion of section A	0 days		10月31日星期一				
4	2.2.5	Demobilization of plants	0 days		10月21日星期五				
5	2.3	Handover of site works area for Section A	0 days		11月1日星期二				
6	2.3	Halloover of site works area for coolien A							
	2.4	Section B	121 days	1月1日星期五	4月30日星期大				
7	2.4.1	Ground Treatment Works	121 days		4月30日星期大)		
9	2.4.1.1	Verification GI works (approx. 20 nos.)	14 days		3月4日星期五				
0	2.4.1.1	Plant mobilization	55 days						
1	2.4.1.2	Trial installation of band drain	5 days		2月29日星期一				
2	2.4.1.4	Installation of band drain (approx. 2477 nos.)	45 days	Charles the second seco					
3	2.4.1.5	Installation of steel plate & geotextile on existing U-channel	20 days		4月16日星期六				
4	2.4.1.6	Filling of surcharge (approx. 21000 m3)	20 days		4月26日星期二				
5	2.4.1.7	Installation of ground settlement markers	10 days		4月30日星期六		支持 分		
16	2.4.2	Completion of section B	0 days	4月30日星期六	4月30日星期六		of section .		
7	2.7.2	Completion of Coulon D							
8	2.5	Section C	229 days	9月14日星期三	4月30日星期日				
9	2.5.1	Hoarding	45 days	11月1日星期二	12月15日星期四				
0	2.5.1.1	Erection of Hoarding	45 days	11月1日星期二	12月15日星期四				
91	2.5.2	Foundation Works at 275kV Substation Building	229 days	9月14日星期三	4月30日星期日				
2	2.5.2.1	Early start milestone	0 days		10月6日星期四				
33	2.5.2.1	Bored Pile - Temporary Steel Casing	7 days		9月20日星期二				
94	2.5.2.2.1	Duration for delivery temporary steel casing	7 days		9月20日星期二				
95	2.5.2.3	Bored Pile - Permanent Casing & Double Wall Liner	120 days		1月23日星期一				
96	2.5.2.3.1	Duration for delivery permanent casing & double wall liner	120 days		1月23日星期一				
97	2.5.2.4	Bored Pile - Plant Mobilization	14 days		10月15日里期大				
8	2.5.2.4.1	Crawler Crane	0 days	10月1日星期大	10月1日星期大				
9	2.5.2.4.1.1	1st & 2nd set	0 days		10月1日星期六				
00	2.5.2.4.2	Oscillator	0 days		10月5日星期三				
)1	2.5.2.4.2.1	1st & 2nd set	0 days	10月5日星期三	10月5日星期三				
)2	2.5.2.4.3	RCD	0 days		10月15日星期大				
3	2.5.2.4.3.1	1st & 2nd set	0 days	The state of the s	10月15日星期六				
)4	2.5.2.5	Predrilling	21 days		11月21日星期一				
05	2.5.2.5.1	Predrilling works (10 nos.)	21 days		11月21日星期一				
06	2.5.2.6	Bored Pile	181 days		4月30日星期日				
07	2.5.2.6.1	Installation of monitoring checkpoints	7 days		11月7日星期一				
08	2.5.2.6.2	Bored pile construction (10 piles)	125 days		3月14日星期二				
09	2.5.2.6.3	Interface & sonic test	20 days		3月28日星期二		1		
10	2.5.2.6.4	Prepare & submit as-built record plan	7 days		3月28日星期二				
11	2.5.2.6.5	Submission of BA14	1 day	3月28日星期二	3月28日星期二				
12	2.5.2.6.6	Allow 14 days for selection of pile for concrete full core test	14 days	3月29日星期三	4月11日星期二				
13	2.5.2.6.7	Concrete full core test	10 days	4月12日星期三	4月21日星期五				
14	2.5.2.6.8	Compression test for concrete core	7 days		4月27日星期四				
15	2.5.2.6.9	Submission of log report & compression test report	4 days		4月30日星期日				
6	2.5.2.7	Completion of foundation works at 275kV substation building	0 days		4月30日星期日				
17	2.5.3	Trial Pile	212 days		4月30日星期日				
8	2.5.3.1	Early start milestone	0 days		10月1日星期六				
19	2.5.3.2	Submission of BA10 for trial pile	7 days		11月7日星期一				
20	2.5.3.3	Predrilling	28 days		12月5日星期一				
21	2.5.3.3.1	Predrilling works (3 nos.)	28 days		12月5日星期一				
	2.5.3.4	Ground Instrumentation	24 days	11日22日星期-	12月15日皇期四				

Page 2

SUNLEY ENGINEERING & CONSTRUCTION CO., LTD.

Contract No. 15/8009 - Lamma Power Station Extension Foundation Works for Unit L10

Master Programme Revision 1

D	Item	Task Name	Duration	Start	Finish				2016年
							M5	M6	1
							5月	6月	7
23	2.5.3.4.1	Installation of magnetic extensometer in predrilled hole (3 nos.)	16 days	11月22日星期二	12月7日星期三				
24	2.5.3.4.2	Installation of settlement plate	10 days	12月6日星期二	12月15日星期四				
25	2.5.3.5	Construction of Trial Pile	136 days	12月16日星期五	4月30日星期日				
126	2.5.3.5.1	Installation of trial pile (6 piles)	84 days	12月16日星期五	3月9日星期四				
27	2.5.3.5.2	Dynamic pile test	72 days	12月29日星期四	3月10日星期五				
28	2.5.3.5.3	Static load test	42 days	3月11日星期六	4月21日星期五				
129	2.5.3.5.4	Prepare & submit as-built record plan	7 days	4月17日星期一	4月23日星期日				
130	2.5.3.5.5	Submission of BA14	1 day	4月23日星期日	4月23日星期日				
31	2.5.3.5.6	Cut off the piles to level +3.0mPD	7 days	4月24日星期一	4月30日星期日				
132	2.5.3.6	Completion of trial pile	0 days	4月30日星期日	4月30日星期日				
133	2.5.4	Completion of section C	0 days	4月30日星期日	4月30日星期日				
134	2.5.5	Demobilization of plants	0 days	4月30日星期日	4月30日星期日				
135	2.6	Handover of site works area for Section C	0 days	5月1日星期一	5月1日星期一				
136									
137	2.7	Section D	383 days	1月15日星期五	1月31日星期二				
138	2.7.1	General Site Works	36 days	3月1日星期二	4月5日星期二				
139	2.7.1.1	Cable duct & draw pit	21 days	3月1日星期二	3月21日星期一				
140	2.7.1.2	Reloaction of lamp pole (5 poles)	20 days	3月17日星期四	4月5日星期二				
141	2.7.2	G.I. Works	99 days	3月4日星期五	6月10日星期五				
142	2.7.2.1	Submission of BA10 for G.I. works	7 days	3月4日星期五	3月10日星期四				
143	2.7.2.2	Carry out G.I. works (11 nos.)	85 days	3月11日星期五	6月3日星期五			3/6	
44	2.7.2.3	Prepare & submit as-built record plan	7 days	6月4日星期六	6月10日星期五			4/6	
45	2.7.2.4	Submission of BA14	1 day	6月10日星期五	6月10日星期五			10/6 10/6	
46	2.7.3	Ground Treatment Time	276 days	5月1日星期日	1月31日星期二				
147	2.7.3.1	9 months for monitoring settlement after completion of ground treatment	276 days	5月1日星期日	1月31日星期二				
148	2.7.4	External Works	227 days	1月15日星期五	8月28日星期日				
149	2.7.4.1	Repair & make good site office B & existing latrines	90 days		5月29日星期日			29/5	
150	2.7.4.2	Removal of the employer's materials stored in E6 area as instructed by the Engine	90 days	1月15日星期五	4月13日星期三			1	Jane
151	2.7.4.3	Installation of bund wall of sandbags	60 days	5月1日星期日	6月29日星期三				29/6
152	2.7.4.4	Construction of new type 3 road	60 days	6月30日星期四	8月28日星期日			30/6	
153	2.7.5	Completion of section D	0 days	1月31日星期二	1月31日星期二				
154									
155	2.8	Contract completion	0 days	4月30日星期日	4月30日星期日				

Monthly Waste Flow Table for April 2016

Project: Foundation Works for Lamma Power Station Extension Unit L10

Contractor: Sunley Engineering & Construction Co Ltd

Record by: Andy Fan Year of Record: 2016

MM.YYYY		Actual Quantities of Inert C&D Materials Generated Monthly								Actual Quantities of Non-inert C&D Materials Generated Monthly				
	Exc	avated Mate	erials	Non-excavated Materials										
	Disposed in Public Fill	Disposed in Sorting Facilities	Others (e.g Reused in the Contract / Other Projects)	Concrete or	the	Reused in other Projects	Disposed in Public Fill	Disposed in Sorting Facilities	Metals (steel bar / metal strip) (1)	Metals (aluminum can) ⁽¹⁾	Paper / cardboard packaging ⁽¹⁾	Plastics (1) & (4)	Chemical waste (wasted lubricant oil/oil container)	Other, e.g. general refuse
	(in '000kg)	(in '000kg)	(in '000kg)	(in '000kg)	(in '000kg)	(in '000kg)	(in '000kg)	(in '000kg)	(in '000kg)	(in '000kg)	(in '000kg)	(in '000kg)	(in '000kg)	(in '000kg)
Jan 2016	0.00	0.00	0.00	0.00	0.00	0.00	0.00	0.00	0.00	0.00	0.00	0.00	0.00	0.00
Feb 2016	0.00	0.00	0.00	0.00	0.00	0.00	0.00	0.00	0.00	0.00	0.00	0.00	0.00	2.86
Mar-2016	2382.07	0.00	0.00	0.00	0.00	0.00	0.00	0.00	0.00	0.00	0.00	0.00	0.00	2.50
Apr-16	3888.21	0.00	0.00	0.00	0.00	0.00	0.00	0.00	0.00	0.00	0.00	0.00	0.00	2.70
	-													
	-													
	-													
Total	6270.28	0.00	0.00	0.00	0.00	0.00	0.00	0.00	0.00	0.00	0.00	0.00	0.00	8.06

Total Inert C&D Waste Materials	Non-inert C&D Materials						
Generated	C&D Materials Recycled	C&D Waste Disposed of at Landfill	Chemical Waste				
6270.28 tonnes	0 tonnes	8.06 tonnes	0 tonnes				

Where	(A)	Inert C&D materials include bricks, concrete, building debris, rubble and excavated spoil. In total, 6270.28 tonnes of inert C&D material were generated from the Project, of which 0 tonnes were reused in this and other contracts, and the remaining 6270.28 tonnes were disposed as public fill to Fill Banks.
	(b)	Non-inert C&D materials (construction wastes) include metals, paper / cardboard packaging waste, plastics and other wastes such as general refuse. Metals generated from the Project were grouped into construction wastes as the materials were not disposed of with others at the public fill.
	(c)	0 kg of metals, 0 kg of papers/ cardboard packing and 0 kg of plastics were sent to recyclers for recycling during the reporting period.
	(d)	Construction wastes other than metals, paper/cardboard packaging, plastics and chemicals were disposed of at Landfill.
Notes:		(1) metal, paper & plastic were collected by recycler
		(2) The performance target of waste recycling are specified in the Contractt.
		(3) The waste flow table shall also include C&D materials that are specified in the Contract to be imported for use at the Site.
		(4) Plastics refer to plastic bottles/ containers, plastic/ foam from packaging material.

- (5) Broken concrete for recycling into aggregates.
- (6) Disposal of inert waste to public fill or sorting facilities will <u>NOT</u> be considered as recycled waste.