





Permanent Aviation Fuel Facility (EP-262/2007/B)

Forty-third Monthly Environmental Monitoring and Audit Report – May 2010

3 June 2010

Environmental Resources Management

21/F Lincoln House Taikoo Place, 979 King's Road Island East, Hong Kong Telephone 2271 3000 Facsimile 2723 5660

www.erm.com





Permanent Aviation Fuel Facility for Hong Kong International Airport

Environmental Certification Sheet EP-262/2007/B

Reference Document/Plan

Document/Plan-to be Certified/ Verified:

43rd Monthly EM&A Report - May 2010

Date of Report:

3 June 2010

Date prepared by ET:

3 June 2010

Date received by IEC:

3 June 2010

Reference EP Condition

Environmental Permit Condition:

Condition No.: 5.3

Content:

Environmental Monitoring and Audit (EM&A) for the Project

Four hard copies and one electronic copy of the monthly EM&A Report for the Project shall be submitted to the Director within 2 weeks after the end of the reporting month. The submissions shall be certified by the ET Leader and verified by the IEC before submission to the Director. Additional copies of the submission shall be provided upon request by the Director.

ET Certification

I hereby certify that the above referenced document/plan complies with the above referenced condition of EP-262/2007/B

Craig A Reid, Environmental

Team Leader:

Date:

3 June 2010

IEC Verification

I hereby verify that the above referenced document/ $\frac{1}{Plan}$ complies with the above referenced condition of EP-262/2007/B

Roger Leung, Independent Environmental Checker:

Date:

8 Jan 2010

Notes: EP-262/2007/B has replaced the former EP-262/2007/A, EP-262/2007 and EP-139-2002/A for the PAFF project after the resubmission of revised EM&A Manual and revised EIA Report respectively.

REPORT

Permanent Aviation Fuel Facility (EP-262/2007/B)

Forty-third Monthly Environmental Monitoring and Audit Report - May 2010

3 June 2010

Prepared by: Francesca Zino/ Karen Lui/ Craig A Reid

Document Code: 0018105 EMAR May 10 v0.doc

For and on behalf of

Environmental Resources Management

Approved by: Craig A Reid

Signed:

Position: Environmental Team Leader

Date: 3 June 2010

This report has been prepared by Environmental Resources Management the trading name of 'ERM Hong-Kong, Limited', with all reasonable skill, care and diligence within the terms of the Contract with the client, incorporating our General Terms and Conditions of Business and taking account of the resources devoted to it by agreement with the client.

We disclaim any responsibility to the client and others in respect of any matters outside the scope of the above.

This report is confidential to the client and we accept no responsibility of whatsoever nature to third parties to whom this report, or any part thereof, is made known. Any such party relies on the report at their own risk.



CONTENTS

	EXECUTIVE SUMMARY	1
1	INTRODUCTION	1
1.1	PURPOSE OF THE REPORT	2
2	ENVIRONMENTAL STATUS	3
2.1	PROJECT AREA	3
2.2	ENVIRONMENTAL SENSITIVE RECEIVERS	3
2.3	MAJOR CONSTRUCTION ACTIVITIES	3
2.4	MONITORING SCHEDULE OF THE REPORTING MONTH	4
2.5	STATUS OF ENVIRONMENTAL APPROVAL DOCUMENTS	4
2.6	COMMUNITY LIAISON GROUP MEETING	7
2.7	SUMMARY OF NON-COMPLIANCE WITH THE ENVIRONMENTAL QUALITY	
	PERFORMANCE LIMITS	7
2.8	SUMMARY OF ENVIRONMENTAL COMPLAINTS	8
2.9	SUMMARY OF ENVIRONMENTAL SUMMONS	8
3	ENVIRONMENTAL ISSUES AND ACTIONS	9
3.1	PREVIOUS ENVIRONMENTAL DEFICIENCIES AND FOLLOW-UP ACTIONS	9
3.2	IMPLEMENTATION STATUS ON ENVIRONMENTAL PROTECTION REQUIREM	ENTS 11
4	ENVIRONMENTAL MONITORING	12
4.1	AIR AND NOISE	12
4.2	Water Quality	12
4.3	POPs Monitoring	12
4.4	WASTE MANAGEMENT	12
4.5	CULTURAL HERITAGE	12
4.6	LANDSCAPE AND VISUAL	12
4.7	LAND CONTAMINATION, HAZARD TO LIFE AND FUEL SPILL RISK	13
4.8	ECOLOGY	14
4.9	EM&A MANUAL	14
4.10	BASELINE WATER QUALITY MONITORING	14
5	FUTURE KEY ISSUES	15
5.1	KEY ISSUES FOR THE NEXT MONTH	15
5.2	IMPACT PREDICTION FOR THE NEXT MONTH	15
5.3	Works and Monitoring Schediji e for the Next Month	15

LIST OF TABLES & FIGURES

Table 2.1	Summary of Works Undertaken During the Reporting Period
Table 2.2	Cumulative Quantity of Excavated Marine Sediments
Table 2.3	Summary of Environmental Licensing, Notification and Permit
	Status
Figure 2.1	Daily and cumulative volumes (m³) of excavated materials
	(both contaminated and uncontaminated mud) from 19
	December 2007 to 31 May 2010

LIST OF ANNEXES

Annex A	Project Location
Annex B	Water Quality and Ecological Sensitive Receivers
Annex C	Cumulative Complaints Statistics
Annex D	Implementation Programme of Mitigation Measures

EXECUTIVE SUMMARY

The construction works for the Permanent Aviation Fuel Facility resumed on 9 July 2007 and Phase 1a was completed on 20 March 2010. Construction works for Phase 1b is ongoing. This **forty-third** monthly Environmental Monitoring and Audit (EM&A) report presents the EM&A work carried out during the period from **1 May** to **31 May 2010** in accordance with the *EM&A Manual*.

Breaches of all Action and Limit Levels

Dredging work was completed in December 2009 and there have been no dredging operations subsequently. Therefore no water quality monitoring was conducted during the reporting period that required comparison against Action and Limit Levels.

Complaint Log

No environmental complaints were received during the reporting period.

Notifications of any Summons and Successful Prosecutions

No environmental summons or prosecutions were received in this reporting period.

Reporting Changes

There were no reporting changes in the reporting period.

Future Key Issues

- Dust release and suppression; and
- Water discharge.

1 INTRODUCTION

Leighton Contractors (Asia) Limited (LCAL) has appointed ERM-Hong Kong, Limited (ERM) as the Environmental Team (ET) to implement the Environmental Monitoring and Audit (EM&A) programme for the Permanent Aviation Fuel Facility (the Project) during construction works.

The construction works for PAFF commenced in November 2005 based upon the previous EIA (*EIAO Register Number AEIAR-062-2002*) conducted and the Environmental Permit *EP-139/2002* granted on the 28th August 2002. Due to minor changes to the detailed layout of the site and the site boundary, application for Variation to the Environmental Permit (VEP) (*VEP-133/2004*) was submitted to the Director of Environmental Protection (DEP) for approval. The variation to the EP (*EP-139/2002/A*) was granted by the EPD in February 2004.

The decision by the EPD to grant the above Environmental Permit was, however, subject to a Judicial Review. The Judicial Review sided in the favour of the DEP, as did the subsequent Judgement from the Court of Appeal from the High Court for Judicial Review in March 2005. However, the DEP's decision to grant the EP was quashed by the Judgement of the Court of Final Appeal of July 2006.

The construction works were stopped following the Judgement of the Court of Final Appeal of July 2006. As such, in order to continue with the construction of the project, the project went through the statutory procedures under the EIAO again with a new design in order to obtain an environmental permit. The revised EIA was submitted in 2007 and the environmental permit (*EP-262/2007*) was granted in May 2007. *EP-262/2007* has been amended to *EP-262/2007/A* and issued by the EPD on 30 November 2007. A further Variation to the Environmental Permit was approved to allow dredging works to continue until March 2008. As such, *EP-262/2007/A* has been amended to *EP-262/2007/B* and was issued by the EPD on 27 February 2008.

The construction works and EM&A requirements were resumed on 9 July 2007 following the latest requirements of the *EP-262/2007/B* and *EM&A Manual*. Construction of Phase 1a of PAFF was completed on 20 March 2010 and operations began on 30 March 2010. Details regarding the EM&A requirements and changes should refer to the updated *EM&A Manual*. For the marine works, all piling activities were completed before the previous suspension of construction works in 2006.

1.1 PURPOSE OF THE REPORT

This is the **forty-third** EM&A Report which summarizes the monitoring results and audit findings for the EM&A programme during the reporting period from **1 May** to **31 May 2010**.

2 ENVIRONMENTAL STATUS

2.1 PROJECT AREA

The project area is in Area 38 of Tuen Mun and the pipelines are located in Urmston Road between Tuen Mun Area 38 and Sha Chau. The site is illustrated in *Annex A*.

2.2 ENVIRONMENTAL SENSITIVE RECEIVERS

No air and noise sensitive receivers were identified close to the project area. However, water sensitive receivers and ecological sensitive receivers were identified in the EIA study, and are shown in *Annex B*.

2.3 MAJOR CONSTRUCTION ACTIVITIES

A summary of the major works undertaken in this reporting period is shown in *Table 2.1*. Initial marine dredging operations were completed on 23 January 2009 and resumed on 13 November 2009 for pipeline repair works that were completed on 11 December 2009. No dredging operations were carried out during the reporting period. *Table 2.2* presents the cumulative quantity of excavated materials from December 2007 up to 31 May 2010. Daily and cumulative dredging production rates from December 2007 to 31 May 2010 are illustrated in *Figure 2.1*.

Table 2.1 Summary of Works Undertaken During the Reporting Period

Area	Wo	Vorks undertaken					
Tuen Mun Area 38	•	Tank Farm (Phase 1b) and Bund Wall Construction					
	•	Emergency Vehicle Access (EVA) Road Construction for					
		Phase 1b					
	•	Permanent Drainage Construction					

Table 2.2 Cumulative Quantity of Excavated Marine Sediments

Type of Excavated Materials	Period Bulk	Cumulative Bulk Volume
	Volume (m³)	(m³) (from 17 December
		2007 to that date)
From 17 December 2007 to 31 March 2008		
Contaminated Mud	71,564	71,564
Uncontaminated Mud	123,953	123,953
From 1 September 2008 to 23 January 2009		·
Contaminated Mud	0	71,564
Uncontaminated Mud	149,147	273,100
From 13 November 2009 to 13 December 200	9	·
Contaminated Mud	7,399	78,963
Uncontaminated Mud	18,561	291,661
From 14 December 2009 to 31 May 2010		·
Contaminated Mud	0	78,963
Uncontaminated Mud	0	291,661

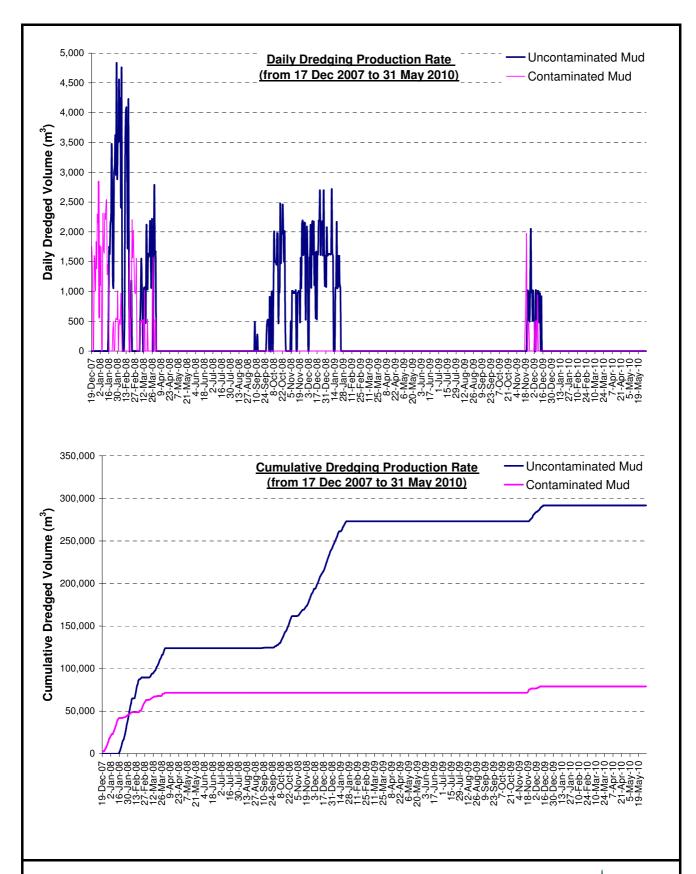


Figure 2.1 Daily and cumulative volumes (m³) of excavated materials (both contaminated and uncontaminated mud) from 19 December 2007 to 31 May 2010



2.4 MONITORING SCHEDULE OF THE REPORTING MONTH

No water quality monitoring or other monitoring was conducted during the reporting period; hence presentation of a monitoring schedule is not applicable.

2.5 STATUS OF ENVIRONMENTAL APPROVAL DOCUMENTS

A summary of the relevant permits, licences, and/or notifications on environmental protection for this Project since July 2007 is presented in *Table* **2.3**.

Table 2.3 Summary of Environmental Licensing, Notification and Permit Status

Permit/ Licenses/ Notification	Reference	Validity Period	Remarks
Environmental Permit	EP-262/2007/B	Throughout Project	Issued on 27 February 2008 (<i>EP</i> -262/2007/A on 30 November 2007, <i>EP</i> -262/2007 issued on 31 May 2007, <i>EP</i> -139/2002 originally granted on 28 August 2002 and <i>EP</i> -139/2002/A granted on 24 February 2004 were superseded)
Chemical Waste Producer Registration	WPN 5111-421- L2174-25	Throughout Project	Issued on 10 November 2005
Notification of Construction Works under Air Pollution Control (Construction Dust) Regulation	H2104/U1D/5542/ DG/DH/PL	Throughout Project	Notification on 6 July 2007
Construction Noise Permit	GW-RW0676-07	21 December 2007 to 19 June 2008	For land-based works including air compressors, breakers, excavators, wheeled loaders, mobile cranes, concrete lorry mixers, hand-held pokers, bar benders/cutters, wood saws, grinders, submarine water pump, lorries with crane, dump trucks, rollers, ventilation fans and generators
	GW-RW0677-07	21 December 2007 to 29 February 2008	For marine dredging operation including grab dredger, tug boat, split hopper barge and motor sampan

Permit/ Licenses/ Notification	Reference	Validity Period	Remarks
	GW-RW0678-07	21 December 2007 to 18 June 2008	For marine jetty works including concrete pump derrick barges, hand-held grinders, generators, air compressors, boring machines, water pumps, tug boat, grout mixers and grout pumps
	GW-RW0094-08	1 March to 31 March 2008	For marine dredging operation including grab dredger, tug boat, split hopper barge and motor sampan
	GW-RW0312-08	04 July 2008 to 22 December 2008	For marine jetty works including concrete pump derrick barges, hand-held grinders, generators, air compressors, boring machines, water pumps, tug boat, grout mixers and grout pumps
	GW-RW0313-08	04 July 2008 to 19 December 2008	For land-based works including air compressors, breakers, excavators, wheeled loaders, mobile cranes, concrete lorry mixers, hand-held pokers, bar benders/cutters, wood saws, grinders, submarine water pump, lorries with crane, dump trucks, rollers, ventilation fans and generators
	GW-RW0373-08	1 August 2008 to 20 January 2009	For land-based works including air compressors, breakers, excavators, wheeled loaders, mobile cranes, concrete lorry mixers, hand-held pokers, bar benders/cutters, wood saws, grinders, submarine water pump, lorries with crane, dump trucks, rollers, ventilation fans, generators, stirrer, jet chisel, water jet machine and dehumidifier
	GW-RW0368-08	1 September to 30 November 2008	For marine dredging operation including grab dredger, tug boat, split hopper barge and motor sampan
	GW-RW0054-09	16 February 2009 to 5 August 2009	For land-based and marine works including passenger launch, winch, welding machine, grinder, generator, power pack, tug boat, crane, air compressor, roller, hoist and derrick barge

Permit/ Licenses/ Notification	Reference	Validity Period	Remarks
	GW-RW0261-09	3 July 2009 to 3 November 2009	For land-based and marine works including derrick barge, grinder, crane, tug boat, drill, welding machine, hopper barge, motor sampan, air compressor
	GW-RW0299-09	21 July 2009 to 20 January 2010	For land-based works including air compressors, breakers, excavators, wheeled loaders, mobile cranes, concrete lorry mixers, hand-held pokers, bar benders/cutters, wood saws, grinders, submarine water pump, lorries with crane, dump trucks, rollers, ventilation fans, generators, stirrer, jet chisel, water jet machine and dehumidifier etc
	GW-RW0459-09	26 October 2009 to 28 February 2010	For marine dredging operation including air compressors, derrick barge, tug boat, mobile crane, hand-held grinder, generator, hand-held drill, winch, welding machine, motor sampan, grab dredger hopper barge etc
	GW-RW0008-10	21 January 2010 to 20 July 2010	For the use of powered mechanical equipment for the purpose of carrying out construction work other than percussive piling and/or the carrying out of prescribed construction work. For on-site powered mechanical equipment.
	GW-RW0092-10	1 March 2010 to 30 April 2010	For the use of powered mechanical equipment for the purpose of carrying out construction work other than percussive piling and/or the carrying out of prescribed construction work. Specifically for Grab dredger, Derrick barge, Tug boat, Motor sampan and Hopper barge.
Marine Dumping Permit	EP/MD/08-064	13 December 2007 to 29 February 2008	For Type 1 – Open Sea Disposal
	EP/MD/08-065	13 December 2007 to 12 January 2008	For Type 1d & Type 2 marine disposal
	EP/MD/08-071	13 January 2008 to 12 February 2008	For Type 1d & Type 2 marine disposal

Permit/ Licenses/ Notification	Reference	Validity Period	Remarks
	EP/MD/08-090	3 March to 31 March 2008	For Type 1d & Type 2 marine disposal
	EP/MD/08-091	3 March to 31 March 2008	For Type 1 – Open Sea Disposal
	EP/MD/09-018	1 September to 30 September 2008	For Type 1d & Type 2 marine disposal
	EP/MD/09-032	1 October to 31 October 2008	For Type 1d & Type 2 marine disposal
	EP/MD/09-017	1 September to 30 November 2008	For Type 1 – Open Sea Disposal
	EP/MD/09-039	1 December 2008 to 31 January 2009	For Type 1 – Open Sea Disposal
	EP/MD/10-041	11 November 2009 to 31 December 2009	For Type 1 - Open Sea Disposal
	EP/MD/10-042	11 November 2009 to 10 December 2009	For Type 1 – Open Sea Disposal (Dedicated Site) & Type 2 – Confined Marine Disposal
Wastewater Discharge License	EP760/421/011399 /l	15 March 2006 to 31 March 2011	Issued on 15 March 2006

2.6 COMMUNITY LIAISON GROUP MEETING

According to the EP requirements, a Community Liaison Group (CLG) was established within three months of commencement of construction of the Project. The major duty of the CLG is to advise on and monitor the proper design, construction and operation of the Project. The CLG comprises representatives from Airport Authority, members of Tuen Mun community and academics. During the reporting period, a meeting was organised by the CLG on 26 May 2010. The details of the CLG (including Membership and its Terms of Reference) and the minutes of previous meetings can be found on the Project website (http://www.paffhk.com).

2.7 SUMMARY OF NON-COMPLIANCE WITH THE ENVIRONMENTAL QUALITY PERFORMANCE LIMITS

No environmental non-compliance was found during the reporting period.

2.8 SUMMARY OF ENVIRONMENTAL COMPLAINTS

No environmental complaints were received during the reporting period. A summary of environmental complaints since project commencement is presented in *Annex C*.

2.9 SUMMARY OF ENVIRONMENTAL SUMMONS

No summons was received in this reporting period. A summary of legal proceeding since project commencement is presented in *Annex C*.

3

3.1 Previous Environmental Deficiencies and Follow-up Actions

As no environmental complaints were received over the last reporting period, no follow-up actions were required.

Site inspections were carried out by the ET on 6, 13, 19, 26 and 31 May 2010. Overall, the site was in good orderly manner. Environmental deficiencies and follow-up actions/mitigation measures were identified during the inspections, as follows:

Air Quality

 On 6 and 26 May 2010, the Contractor was reminded to water the unpaved areas and stockpiles of sand regularly to prevent dust generation.

Water Quality

- On 13 May 2010, water was found in the drip tray of an air compressor on the EVA road and on 26 May 2010 water was observed in the drip tray of a generator near the Workshop Area. The Contractor was advised to clear the water as soon as practicable.
- On 6 May 2010, it was again noted that the Phase 1b Tank Farm drainage system was temporary. Sediment tanks are connected (except for temporary disconnection while levelling EVA road during fine weather on 13 May 2010 and when moving location of the sediment tank on 19 and 26 May 2010) but open and some water was accumulating in various open manholes around the site. The Contractor was reminded to ensure the sediment tank(s) were disconnected for as short period as possible, and the drainage system was adequate for the wet season. On 6, 26 and 31 May the Contractor was also advised to cover the open water where mosquitoes might breed, either with plywood or other appropriate materials on the surface of the water.
- On 19 May 2010, a large oil slick with a dead fish and other debris floating amongst it was observed near the drainage outlet in the Jetty Area. The source of the oil was unknown but did not appear to be coming from the PAFF drainage outlet. No action was required for the Contractor.

Waste/Chemical Management

 On 6, 13 and 26 May 2010, general refuse was observed scattered around the Tank Farm area and the EVA road and some receptacles were full.
 The Contractor was advised to provide more waste receptacles around the Tank Farm area and clear receptacles when necessary.

- On 6 May 2010, a general refuse receptacle in the public area just outside
 the Phase 1a entrance to the Jetty Area was observed to be full. The
 refuse was evidently from site workers and the Contractor was reminded
 to ensure refuse generated by workers does not affect public areas, and to
 clear the receptacle.
- On 6 May 2010, two diesel drums near the site office were found with no drip tray and one had no label. On 6 May 2010 two drums near Tank 12 were also found with no drip trays and on 31 May 2010 a welding machine in the Workshop Area also had no drip tray. The Contractor was advised to place the drums and welding machine in drip trays and label the drums appropriately as soon as practicable.
- On 6 May 2010, empty paint containers were observed in the Tank Farm Area near Tank 12 and on 13 May 2010 paint cans on the EVA were observed to be leaking onto the tarpaulin they were located on. The Contractor was reminded to store or dispose of paint cans appropriately and ensure the painting Sub-contractor not to contaminate the surrounding soil during storage.
- On 26 and 31 May 2010, a plastic container containing oil was observed in one of the chemical waste storage facilities. The Contractor was reminded to dispose of it into the appropriate labelled oil drum within the facility.
- On 31 May 2010, empty paint cans were found in large white tarpaulin sacks on the EVA road. The Contractor was reminded to dispose of empty paint cans appropriately in the chemical waste storage facilities in labelled black plastic bags.

Landscape and Visual

- On 13, 19 and 26 May 2010, construction materials were observed stored near the roots of the retained trees T70 and T72 near the Phase 1a Tank Farm vehicular entrance. The Contractor was reminded to ensure the material was re-located to ensure no tree damage was incurred.
- On 19 May 2010, the re-location of concrete block just outside the main entrance was causing damage to a nearby tree. The Contractor was requested to remind workmen to avoid all further damage to trees in the vicinity.
- On 31 May 2010 the construction work undertaking near the main entrance appeared to cause some disturbance to the trees and tree roots in the vincity. The Contractor was asked to check whether any tree felling is required in this area due to the construction work and ensure all retained trees were clear of construction materials or other materials that may cause damage to them.

With the exception of the above observations, the site was in an orderly manner. The ET will keep track on the EM&A programme to ensure compliance of environmental requirements and the proper implementation of all necessary mitigation measures.

3.2 IMPLEMENTATION STATUS ON ENVIRONMENTAL PROTECTION REQUIREMENTS

The implementation status of environmental mitigation measures and requirements as stated in the *EIA Report*, *Environmental Permits* and *EM&A Manual* during the reporting period is summarized in *Annex D*.

4 ENVIRONMENTAL MONITORING

4.1 AIR AND NOISE

Air and Noise monitoring is not required for the project.

4.2 WATER QUALITY

No dredging activities were undertaken during the reporting period. Water quality monitoring was therefore not required for the reporting month.

4.3 POPS MONITORING

Persistent organic pollutants (POPs) monitoring was not required since there was no dredging operation during the reporting month.

4.4 WASTE MANAGEMENT

According to EP *Condition 3.3*, the Contractor's revised Waste Management Plan (Revision 5) (WMP), which has been certified by the ET and IEC, was submitted to the EPD on 5 November 2008.

4.5 CULTURAL HERITAGE

The *Watching Brief Report*, verified by the Independent Environmental Checker, was submitted to the EPD and AMO on 9 May 2008.

4.6 LANDSCAPE AND VISUAL

The project construction works began at the end of 2005 and the landscape works began in mid-2006. In accordance with the *Condition 3.8* of Environmental Permit (*EP 139/2002/A* granted in February 2004), the Contractor employed Toyo Greenland Co. Ltd (Toyo) to create a detailed landscape plan and this was submitted to the Director of EPD on 8 February 2006. This original landscape plan was certified by IEC and ET, and approved by the Leisure and Cultural Services Department on 6 April 2006 and the District Lands Office, Tuen Mun Land's Department on 28 April 2006.

Although construction work was suspended between July 2006 and July 2007, the berm/landscaping bund was originally populated by vegetation grown during this project suspension period.

To address *Condition 3.4* of the updated Environmental Permit (*EP 262/2007/B*) based on an updated EIA report (*Register No. AEIAR-107/2007*), the Contractor submitted the Landscape Plan, which was certified by ET and IEC, to the EPD

in December 2009. The EPD provided comments on 4 February 2010. Following revisions, the Contractor submitted an updated landscaping proposal for the PAFF project to the Lands Department (who are responsible for circulating it to other government departments including EPD) in April 2010.

Planting works were carried out by Toyo on the berm/landscaping bund with over 1,000 trees planted by February 2010.

According to the *EIA report* and *EM&A Manual*, mitigation measures and site inspections are required during the landscaping/planting works and the weekly site inspections include general audits on landscape and visual issues to ensure that the site is in an orderly and acceptable manner.

Operations of PAFF Phase 1a started on 30 March 2010 and in accordance with the *EM&A Manual*, Landscape and Visual (LV) audits of the site will be undertaken once every two months for one year following this date. According to the *EM&A Manual*, the LV audit should include checking of the implementation and maintenance of LV mitigation measures to ensure that they are undertaken in accordance with the recommendations of the approved *EIA Report*.

Bi-monthly Landscape and Visual Audits

The first monthly site audit was undertaken on 29 April 2010 and the findings and observations are included in *Annex E* of the 42nd *Monthly Environmental Monitoring and Audit (EM&A) Report.*

4.7 LAND CONTAMINATION, HAZARD TO LIFE AND FUEL SPILL RISK

According to the *EIA report* and *EM&A Manual*, mitigation measures and design phase audit are required to minimise the risk of fuel spill and hazards. In 2007, the Contractor submitted an updated design audit plan according to the EP requirements. These were certified and verified by the ET and IEC respectively and submitted to the EPD on 7 November 2007.

Pursuant to *Condition 3.5* of the EP, the Contractor submitted design drawings and supporting information according to the EP requirements. The ET and IEC certified the documents and submitted to the EPD on 7 December 2009. The documents were placed under the EIAO register on 14 December 2009.

Weekly site inspections covered the waste management aspects which included measures to prevent land contamination by chemical waste.

4.8 ECOLOGY

Marine Mammal Monitoring

In accordance to *EM&A Manual*, following the completion of PAFF Phase 1a construction activities on 20 March 2010, six days of post-construction marine mammal monitoring were undertaken. Details of the monitoring methodology and results are presented and detailed in the *Post-Construction Marine Mammal Monitoring Report*, which was certified by the IEC and submitted to the EPD on 15 April 2010.

4.9 EM&A MANUAL

The *EM&A Manual* for the Project has been updated by the ET to include the detailed arrangements of setting up a CLG, carrying out design audit, and monitoring of Persistent Organic Pollutants during the dredging phase of construction of the Project. The revised *EM&A Manual*, which was verified by the IEC, was submitted to the EPD on 1 April 2009.

4.10 BASELINE WATER QUALITY MONITORING

The *Final Baseline Monitoring Report* was submitted to the EPD on 20 February 2008 and placed under the EIAO register.

5 FUTURE KEY ISSUES

5.1 KEY ISSUES FOR THE NEXT MONTH

Key issues to be considered in the next month will be:

- Dust release and suppression; and
- Water discharge.

5.2 IMPACT PREDICTION FOR THE NEXT MONTH

Provided that environmental mitigation measures including good on-site practises are properly implemented, it is not expected that unacceptable adverse impacts will arise.

5.3 WORKS AND MONITORING SCHEDULE FOR THE NEXT MONTH

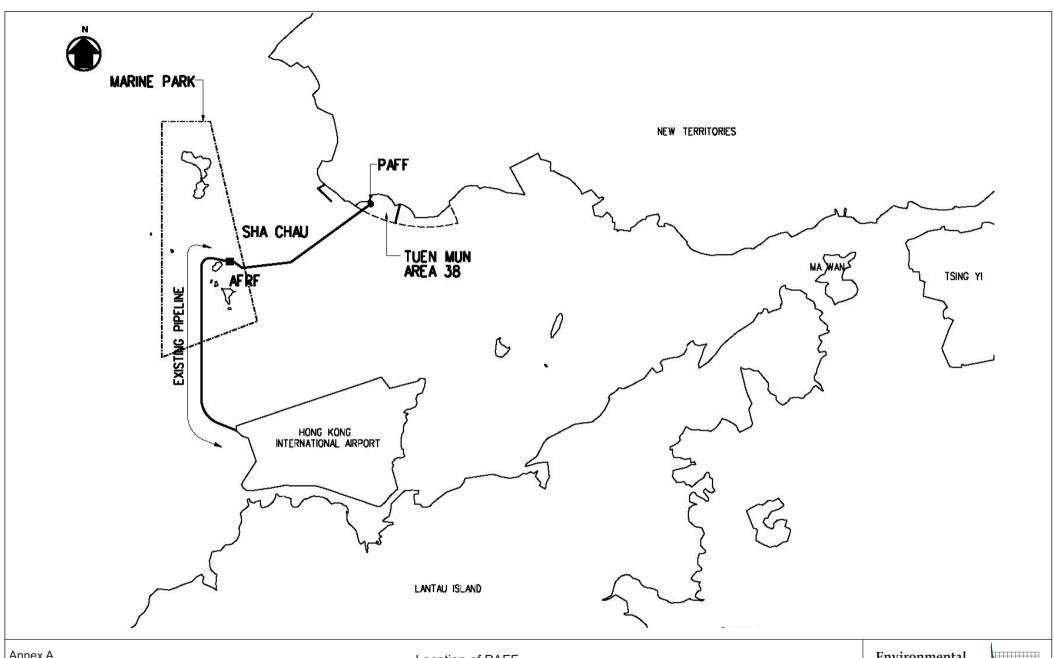
Work programme for the next month includes:

• Site works at Phase 1b (construction works for tank farm, drainages, bund wall, security wall, emergency vehicle access road etc).

Weekly site inspections of Phase 1b construction site will be undertaken in accordance with the *EM&A Manual*. The second bi-monthly Landscape and Visual Audit will be undertaken at the end of June/ early July, in accordance with the *EM&A Manual*.

Annex A

Project Location



Annex A

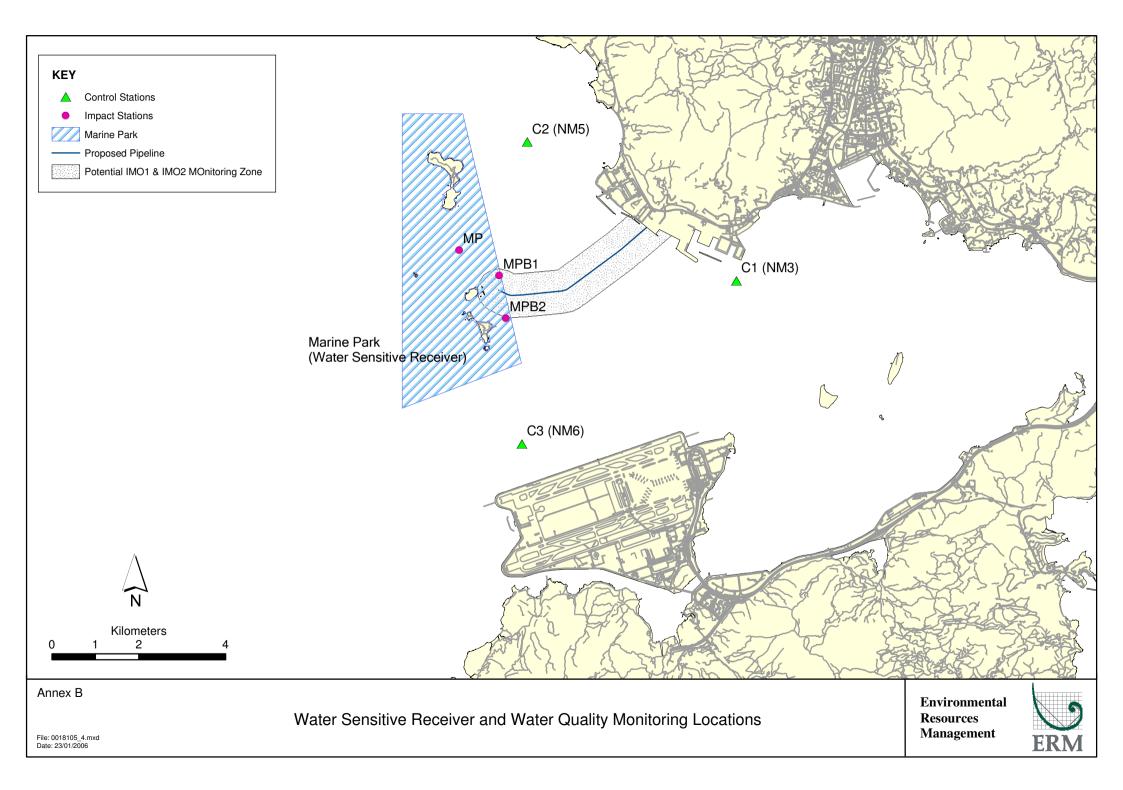
Location of PAFF

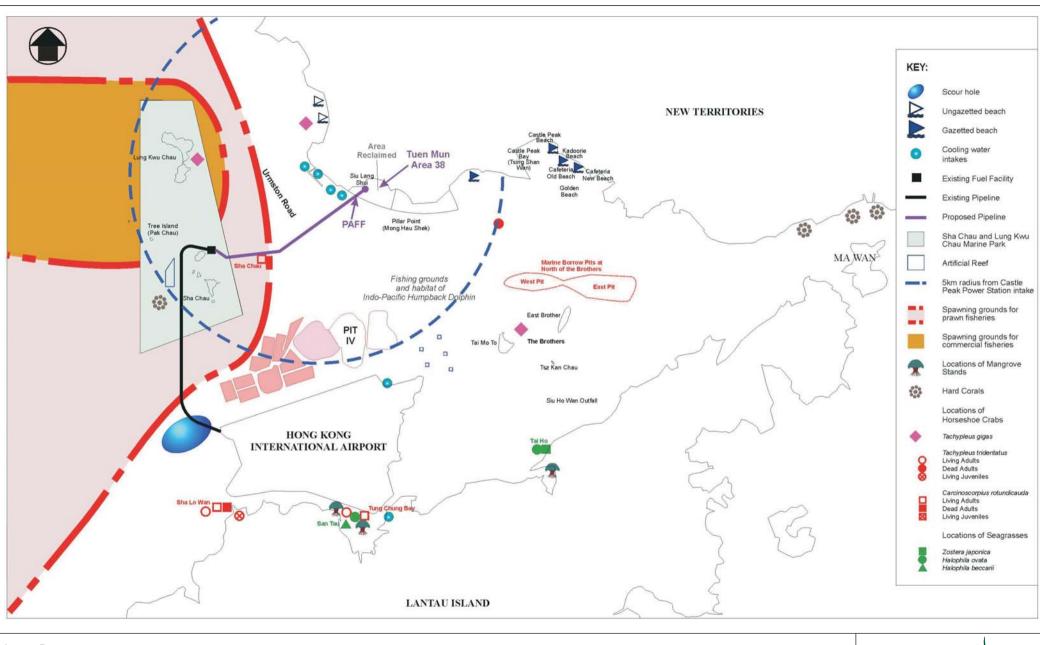
Environmental Resources Management



Annex B

Water Quality and Ecological Sensitive Receivers





Annex B

FILE: C2475aa

DATE: 12/11/2007

Water Quality and Ecological Sensitive Receivers

(Soure: PAFF for Hong Kong International Airport EIA, Mouchel 2002)

Environmental Resources Management



Annex C

Cumulative Complaints Statistics

C1 CUMULATIVE STATISTICS OF COMPLAINTS

Summary of Environmental Complaints

Reporting Period		Complaint Statistics	
_	Frequency	Cumulative	Complaint Nature
Before construction	1	1	Dust
works			
18/11/05 - 15/12/05	1	2	Dust
15/12/05 - 14/01/06	0	2	Nil
15/01/06 - 14/02/06	0	2	Nil
15/02/06 - 14/03/06	0	2	Nil
15/03/06 - 14/04/06	0	2	Nil
15/04/06 - 14/05/06	0	2	Nil
15/05/06 - 14/06/06	0	2	Nil
15/06/06 – 14/07/06	0	2	Nil
Re-commencement of con	struction works on 9	th July 2007	
09/07/07 – 31/07/07	0	2	Nil
01/08/07 - 31/08/07	0	2	Nil
01/09/07 - 30/09/07	0	2	Nil
01/10/07 - 31/10/07	0	2	Nil
01/11/07 - 30/11/07	0	2	Nil
01/12/07 - 31/12/07	0	2	Nil
01/01/08 - 31/01/08	0	2	Nil
01/02/08 - 29/02/08	0	2	Nil
01/03/08 - 31/03/08	0	2	Nil
01/04/08 - 30/04/08	0	2	Nil
01/05/08 - 31/05/08	0	2	Nil
01/06/08 - 30/06/08	0	2	Nil
01/07/08 - 31/07/08	0	2	Nil
01/08/08 - 31/08/08	0	2	Nil
01/09/08 - 30/09/08	0	2	Nil
01/10/08 - 31/10/08	0	2	Nil
01/11/08 - 30/11/08	0	2	Nil
01/12/08 - 31/12/08	0	2	Nil
01/01/09 – 31/01/09	0	2	Nil
01/02/09 - 28/02/09	0	2	Nil
01/03/09 - 31/03/09	0	2	Nil
01/04/09 - 30/04/09	0	2	Nil
01/05/09 - 31/05/09	0	2	Nil
01/06/09 - 30/06/09	0	2	Nil
01/07/09 - 31/07/09	0	2	Nil
01/08/09 - 31/08/09	0	2	Nil
01/09/09 - 30/09/09	0	2	Nil
01/10/09 - 31/10/09	0	2	Nil
01/11/09 – 30/11/09	0	2	Nil
01/11/09 = 30/11/09	0	2	Nil
01/01/10 - 31/01/10	0	2	Nil
01/01/10 - 31/01/10 01/02/10 - 28/02/10	0	2	Nil
01/02/10 - 28/02/10 01/03/10 - 31/03/10	0	2	Nil
01/03/10 = 31/03/10	0	2	Nil
		2	
01/05/10 - 31/05/10	0	∠	Nil

Summary of Environmental Summons

Reporting Period		Environmental Summo	ns
	Frequency	Cumulative	Summon Nature
18/11/05 - 15/12/05	0	0	Nil
16/12/05 - 14/01/06	0	0	Nil
15/01/06 - 14/02/06	0	0	Nil
15/02/06 - 14/03/06	0	0	Nil
15/03/06 - 14/04/06	0	0	Nil
15/04/06 - 14/05/06	0	0	Nil
15/05/06 - 14/06/06	0	0	Nil
15/06/06 – 14/07/06	0	0	Nil
Re-commencement of cor	nstruction works on 9t	h July 2007	
09/07/07 - 31/07/07	0	0	Nil
01/08/07 - 31/08/07	0	0	Nil
01/09/07 - 30/09/07	0	0	Nil
01/10/07 - 31/10/07	0	0	Nil
01/11/07 - 30/11/07	0	0	Nil
01/12/07 - 31/12/07	0	0	Nil
01/01/08 - 31/01/08	0	0	Nil
01/02/08 - 29/02/08	0	0	Nil
01/03/08 - 31/03/08	0	0	Nil
01/04/08 - 30/04/08	0	0	Nil
01/05/08 - 31/05/08	0	0	Nil
01/06/08 - 30/06/08	0	0	Nil
01/07/08 - 31/07/08	0	0	Nil
01/08/08 - 31/08/08	0	0	Nil
01/09/08 - 30/09/08	0	0	Nil
01/10/08 - 31/10/08	0	0	Nil
01/11/08 - 30/11/08	0	0	Nil
01/12/08 - 31/12/08	0	0	Nil
01/01/09 - 31/01/09	0	0	Nil
01/02/09 - 28/02/09	0	0	Nil
01/03/09 - 31/03/09	0	0	Nil
01/04/09 - 30/04/09	0	0	Nil
01/05/09 - 31/05/09	0	0	Nil
01/06/09 - 30/06/09	0	0	Nil
01/07/09 - 31/07/09	0	0	Nil
01/08/09 - 31/08/09	0	0	Nil
01/09/09 - 30/09/09	0	0	Nil
01/10/09 - 31/10/09	0	0	Nil
01/11/09 – 31/11/09	0	0	Nil
01/12/09 – 31/12/09	0	0	Nil
01/01/10 - 31/01/10	0	0	Nil
01/02/10 - 28/02/10	0	0	Nil
01/03/10 - 31/03/10	0	0	Nil
01/04/10 - 30/04/10	0	0	Nil
01/05/10 - 31/05/10	0	0	Nil

Annex D

Implementation Programme of Mitigation Measures

ANNEX D IMPLEMENTATION SCHEDULE

EIA Reference	EM&A Manual Reference	Environmental Protection Measures	Location / Timing	Implementation Agent	Relevant Standard or Requirement	In D	•	lementat Schedule C	Maintenance Agency	Implementation Status
Water Qual	lity				1					
6.7	6.8.1	There should be no access to the shore or working from land within the Marine Park. No marine anchors shall be used within the Marine Park.	Marine Park / Pipeline Dredging	Contractor	TMEIA			Y	N/A	Completed
6.7	6.8.1	No hydraulic dredging within Marine Park.	Marine Park / Pipeline Dredging	Contractor	TMEIA			Y	N/A	Completed
6.7	6.8.1	Dredging for pipeline trench should be timed to coincide with maintenance dredging for Sha Chau AFRF marine access channel if relevant.	Sha Chau ARFR Marine access channel	Airport Authority	TMEIA			Y	N/A	Completed
6.4		The work rate for dredging should not exceed 4,000 m ³ /hr for the TSHD and 7,000 m ³ /day for the grab dredger.	Marine Park / Pipeline Dredging	Contractor	TMEIA			Y	N/A	Completed
6.7	6.8.1	Standard good dredging practice measures shall be written in the dredging contract.	Marine Park / Pipeline Dredging	Franchisee	TMEIA			Y	N/A	Completed
6.7	6.8.1	Use of Lean Material Overboard (LMOB) systems shall be prohibited. No mud overflow is to be permitted for dredging using TSHD.	Dredged areas/ Pipeline Dredging	Contractor	TMEIA Marine Fill Committee Guidelines. DASO permit conditions			Y	N/A	Not applicable
6.7	6.8.1	Mechanical grabs shall be designed and maintained to avoid spillage and should seal tightly while being lifted.	Dredged areas/ Pipeline Dredging	Contractor	TMEIA Marine Fill Committee Guidelines. DASO permit conditions			Y	N/A	Completed
6.7	6.8.1	Barges and hopper dredgers shall have tight fittings seals to their bottom openings to prevent leakage of material.	Dredged areas/ Pipeline Dredging	Contractor	TMEIA Marine Fill Committee Guidelines. DASO permit conditions			Y	N/A	Completed

EIA Reference	EM&A Manual	al	Location / Timing	Implementation Agent	Relevant Standard or	In	mplementation Schedule			Maintenance Agency	Implementation Status
Reference	Reference		immg	Agent		D		C	O	Agency	Status
6.7	6.8.1	Any pipe leakages shall be repaired quickly. Plant should not be operated with leaking pipes	Dredged areas/ Pipeline Dredging	Contractor	TMEIA Marine Fill Committee Guidelines. DASO permit conditions			Y		N/A	Not applicable
6.7	6.8.1	Loading of barges and hoppers shall be controlled to prevent splashing of dredged material to the surrounding water. Barges or hoppers shall not be filled to a level which will cause overflow of materials or pollution of water during loading or transportation.	Dredged areas/ Pipeline Dredging	Contractor	TMEIA Marine Fill Committee Guidelines. DASO permit conditions			Y		N/A	Completed
6.7	6.8.1	Excess material shall be cleaned from the decks and exposed fittings of barges and hopper dredgers before the vessel is moved.	Dredged areas/ Pipeline Dredging	Contractor	TMEIA Marine Fill Committee Guidelines. DASO permit conditions			Y		N/A	Completed
6.7	6.8.1	Adequate freeboard shall be maintained on barges to reduce the likelihood of decks being washed by wave action.	Dredged areas/ Pipeline Dredging	Contractor	TMEIA Marine Fill Committee Guidelines. DASO permit conditions			Y		N/A	Completed
6.7	6.8.1	All vessels shall be sized such that adequate clearance is maintained between vessels and the sea bed at all states of the tide to ensure that undue turbidity is not generated by turbulence from vessel movement or propeller wash.	Dredged areas/ Pipeline Dredging	Contractor	TMEIA Marine Fill Committee Guidelines. DASO permit conditions			Y		N/A	Completed
6.7	6.8.1	The works shall not cause foam, oil, grease, letter or other objectionable matter to be present in the water within and adjacent to the works site.	Dredged areas/ Pipeline Dredging	Contractor	TMEIA Marine Fill Committee Guidelines. DASO permit conditions			Y		N/A	Completed

EIA	EM&A	Environmental Protection Measures	Location /	Implementation	Relevant	Implementation					Implementation
Reference	Manual Reference		8	Standard or Requirement	D		edule	o	Agency	Status	
6.7	6.8.1	Placement of pipeline trench backfill should be undertaken in a controlled manner to minimise impacts. Backfilling with rock should be undertaken either down pipe or by a reverse grab operation or other controlled technique to ensure that this material does not mound on the seabed	Pipeline trench/ Pipeline Dredging	Contractor	TMEIA Minimise disturbance			Y		N/A	Completed
6.7	6.8.1	Wastewater from temporary site facilities should be controlled to prevent direct discharge to surface or marine waters.	Land site/ Throughout construction period	Contractor	TMEIA ProPECC Note 1/94. WPCO TM on Effluent Standards		`	Y		N/A	Ongoing
6.7	6.8.1	Sewage effluent and discharges from onsite kitchen facilities shall be directed to Government sewer in accordance with the requirements of the WPCO or collected for disposal offsite. The use of soakaways shall be avoided.	Land site/ Throughout construction period	Contractor	TMEIA ProPECC Note 1/94. WPCO TM on Effluent Standards		3	Y		N/A	Ongoing
6.7	6.8.1	Storm drainage should be directed to storm drains via adequately designed sand/silt removal facilities such as sand traps, silt traps and sediment basins. Channels, earth bunds or sandbag barriers should be provided on site to properly direct stormwater to such silt removal facilities. Catchpits and perimeter channels should be constructed in advance of site formation works and earthworks.	Land site/ Throughout construction period	Contractor	TMEIA ProPECC Note 1/94. WPCO TM on Effluent Standards			Y		N/A	Ongoing
6.7	6.8.1	Silt removal facilities, channels and manholes shall be maintained and any deposited silt and grit shall be removed regularly, including specifically at the onset of and after each rainstorm.	Land site/ Throughout construction period	Contractor	TMEIA ProPECC Note 1/94. WPCO TM on Effluent Standards			Y		N/A	Ongoing

EIA	EM&A	Environmental Protection Measures	Location /	Implementation	Relevant	In	-	menta			Implementation
Reference	Manual		Timing	Agent	Standard or			hedule		Agency	Status
	Reference				Requirement	D		C	O		
6.7	6.8.1	Temporary access roads should be	Land site/	Contractor	TMEIA			Y		N/A	Ongoing
		surfaced with crushed stone or gravel.	Throughout		ProPECC Note						
			construction		1/94. WPCO						
			period		TM on Effluent						
					Standards						
6.7	6.8.1	Rainwater pumped out from trenches or	Land site/	Contractor	TMEIA			Y		N/A	Ongoing
		foundation excavations should be	Throughout		ProPECC Note						
		discharged into storm drains via silt	construction		1/94. WPCO						
		removal facilities.	period		TM on Effluent						
					Standards						
6.7	6.8.1	Measures should be taken to prevent the	Land site/	Contractor	TMEIA			Y		N/A	Ongoing
		washout of construction materials, soil, silt or debris into any drainage system.	Throughout construction		ProPECC Note						
					1/94. WPCO						
			period		TM on Effluent						
					Standards						
6.7	6.8.1	Open stockpiles of construction materials	Land site/	Contractor	TMEIA			Y		N/A	Ongoing
		(e.g. aggregates and sand) onsite should	Throughout		ProPECC Note						
		be covered with tarpaulin or similar	construction		1/94. WPCO						
		fabric during rainstorms.	period		TM on Effluent						
					Standards						
6.7	6.8.1	Manholes (including any newly	Land site/	Contractor	TMEIA			Y		N/A	Ongoing
		constructed ones) should always be	Throughout		ProPECC Note						
		adequately covered and temporarily construction sealed so as to prevent silt, construction period	construction		1/94. WPCO						
			period	period	TM on Effluent						
		materials or debris from getting into the			Standards						
		drainage system, and to prevent storm									
		run-off from getting into foul sewers.									
6.7	6.8.1	Discharges of surface run-off into foul	Land site/	Contractor	TMEIA			Y		N/A	Ongoing
		sewers must always be prevented in	Throughout		ProPECC Note						
		order not to unduly overload the foul	construction		1/94. WPCO						
		sewerage system.	period		TM on Effluent						
					Standards						

EIA	EM&A	Environmental Protection Measures	Location / Implementation Relevant				-	menta		Maintenance	*
Reference	Manual Reference		Timing	Agent	Standard or Requirement	D	So	hedule C	0	Agency	Status
6.7	6.8.1	All vehicles and plant should be cleaned	Land site/	Contractor	TMEIA	ט		Y	0	N/A	Ongoing
		before they leave the construction site to	Throughout		ProPECC Note						
		ensure that no earth, mud or debris is	construction		1/94. WPCO						
		deposited by them on roads. A wheel	period		TM on Effluent						
		washing bay should be provided at every site exit.			Standards						
6.7	6.8.1	Wheel wash overflow shall be directed to	Land site/	Contractor	TMEIA			Y		N/A	Ongoing
		silt removal facilities before being	Throughout		ProPECC Note						
		discharged to the storm drain.	construction		1/94. WPCO						
			period		TM on Effluent						
					Standards						
6.7	6.8.1	The section of construction road between	Land site/	Contractor	TMEIA			Y		N/A	Ongoing
		the wheel washing bay and the public road should be surfaced with crushed	Throughout construction		ProPECC Note						
					1/94. WPCO						
		stone or coarse gravel.	period		TM on Effluent						
					Standards						
6.7	6.8.1	Wastewater generated from concreting,	Land site/	Contractor	TMEIA			Y		N/A	Ongoing
		plastering, internal decoration, cleaning	Throughout		ProPECC Note						
		work and other similar activities, shall be	construction		1/94. WPCO						
		screened to remove large objects.	period		TM on Effluent						
					Standards						
6.7	6.8.1	Vehicle and plant servicing areas, vehicle	Land site/	Contractor	TMEIA			Y		N/A	Ongoing
	wash bays and lubrication facilities shall be located under roofed areas. The	Throughout		ProPECC Note							
		be located under roofed areas. The c	construction		1/94. WPCO						
			period		TM on Effluent						
		connected to foul sewers via a petrol			Standards						
		interceptor in accordance with the									
		requirements of the WPCO or collected									
		for off site disposal.									
6.7	6.8.1	The contractors shall prepare	Land site/	Contractor	TMEIA			Y		N/A	Ongoing
		oil/chemical cleanup plan and ensure	Throughout		ProPECC Note						
		that leakages or spillages are contained	construction		1/94. WPCO						
		and cleaned up immediately.	period		TM on Effluent						
		-			Standards						

EIA	EM&A	Environmental Protection Measures	Location /	Implementation	Relevant	In	-	entatio		•
Reference	Manual Reference		Timing	Agent	Standard or Requirement	D	Sch	edule O	Agency	Status
6.7	6.8.1	Waste oil should be collected and stored	Land site/	Contractor	TMEIA)	(N/A	Ongoing
		for recycling or disposal, in accordance	Throughout		ProPECC Note					
		with the Waste Disposal Ordinance.	construction		1/94. WPCO					
			period		TM on Effluent					
					Standards					
6.7	6.8.1	All fuel tanks and chemical storage areas	Land site/	Contractor	TMEIA)	(N/A	Ongoing
		should be provided with locks and be	Throughout		ProPECC Note					
		sited on sealed areas. The storage areas	construction		1/94. WPCO					
		should be surrounded by bunds with a	period		TM on Effluent					
		capacity equal to 110% of the storage capacity of the largest tank.			Standards					
6.7	6.8.1	Surface run-off from bunded areas	Land site/	Contractor	TMEIA		}	(N/A	Ongoing
		should pass through oil/grease traps	Throughout		ProPECC Note					
		prior to discharge to the stormwater	construction		1/94. WPCO					
		system.	period		TM on Effluent					
		•	_		Standards					
6.7	6.8.1	Wastewater from pipe commissioning	Tank	Franchisee	TMEIA		}	(N/A	Ongoing
		dewatering exercises shall be stored on	Farm/Tank		WPCO TM on					
		site and for chemical analysis and safe	farm		Effluent					
		disposal in accordance with the WPCO.	commissioning		Standards					
6.7	Section 6	All construction works shall be subject to	Land site/	Contractor	EM&A Manual		}	(N/A	Ongoing
		routine audit to ensure implementation	Throughout							
		of all EIA recommendations and good	construction							
		working practice.	period							
6.7	Section 6	Submarine section of aviation fuel	Submarine	Franchisee	TMEIA	Y	}	(Franchisee	Completed
		pipeline shall be covered with rock	pipeline		Rock armour to					•
		armour protection which shall not			minimum					
		protrude above the level of the adjacent			thickness of 1m					
		natural seabed.								
6.7	Section 6	Detailed emergency response procedures	All facilities	Franchisee	TMEIA			Y	Franchisee	Completed
		shall be drawn up. These will include			Industry					•
		requirements to maintain floating oil			Standards e.g.					
		booms, absorbent materials and			Oil Companies					
		skimmers on site at all times.			International					
					Marine Forum					

EIA Reference	EM&A Manual	Environmental Protection Measures	Location / Timing	Implementation Agent	Relevant Standard or	In	ement chedu		Maintenance Agency	Implementation Status
	Reference		J	· ·	Requirement	D	C	O	5	
6.7	Section 6	Coupling points on the jetty will be protected with slop collection utilities.	Jetty	Franchisee	TMEIA Rock armour to minimum thickness of 1m		Y		Franchisee	Completed
6.7	Section 6	Auxiliary tanks shall be permanently maintained at the tank farm for recovered fuel and slops.	Tank farm	Franchisee	TMEIA			Y	Franchisee	Completed
6.7	Section 6	Oily drainage systems and slop collection systems will connect to an oil/water separator.	Tank farm	Franchisee	TMEIA Industry Standards e.g. Oil Companies International Marine Forum		Y		Franchisee	Ongoing
6.7	Section 6	All tanks shall be bunded to a capacity of at least 150% of the largest individual tank in each compound by 2040. Tank pits shall be protected by an impermeable bed (e.g. geotextile sheeting) to prevent seepage of aviation fuel to ground. A leak detection system shall be installed beneath the containment membrane.	Tank farm	Franchisee	TMEIA Hong Kong Code of Practice for Oil Installations, 1992		Y		Franchisee	Completed for Phase 1a ⁽¹⁾ Ongoing for Phase 1b
6.7	Section 6	There shall be no direct outlet from the bund. A collection pump shall be included in the base. Removal of accumulated rainwater shall be activated manually and discharged to storm drain via an oil/water separator.	Tank farm	Franchisee	TMEIA		Y		Franchisee	Phase 1a - No direct outlet from bund: Complete. No collection pump included in base.
										Phase 1b - Ongoing

(1) Contractor has installed leak detecting telltale pipes underneath the tanks rather than a "system" and not installed underneath the impermeable bed around the tanks.

EIA	EM&A	Environmental Protection Measures	Location /	Implementation	Relevant	In	plement	ation	Maintenance	Implementation
Reference	Manual		Timing	Agent	Standard or		Schedu	le	Agency	Status
	Reference				Requirement	D	C	О		
6.7	Section 6	Contingency procedures shall be drawn	Tank farm	Franchisee	TMEIA			Y	Franchisee	Ongoing (1)
		up to ensure containment and safe			Hong Kong					
		disposal of any fuel lost from tanks or			Code of Practice					
		pipework. Suitable absorbent materials			for Oil					
		(e.g. sand or earth) shall be kept on site to deal with spillages.			Installations, 1992					
6.7	Section 6	Valves shall be installed within the storm drainage system to facilitate the retention of spillages.	Tank farm	Franchisee	TMEIA		Y		Franchisee	Complete for Phase 1a. Ongoing for Phase 1b
6.10	Section 6	Water quality monitoring shall be undertaken for suspended solids, turbidity, and dissolved oxygen.	Design monitoring stations as defined in EM&A Manual, section 6. Construction period when dredging takes place within 1000m of Marine Park and along entire length of the pipeline	Contractor	EM&A Manual		Y		N/A	Completed

(1) Non-sand/non-earth absorbent materials are kept on site as per paragraph 11 of the Code of Practice for Oil Storage Installations.

EIA Reference	EM&A Manual	Environmental Protection Measures	Location / Timing	Implementation Agent	Relevant Standard or	Im	plementa Schedul		Maintenance Agency	Implementation Status
Reference	Reference		Timing	Agent	Requirement	D	C	0	Agency	Status
6.10	Section 6	Routine water quality monitoring in the vicinity of the PAFF site to check the effectiveness of the proposed precautionary measures implemented for on-site spill control. The details of the monitoring to be undertaken will be prepared by the Franchisee as part of the PAFF Operations Manual and the details will be agreed with the relevant authorities prior to the commencement of operation of the PAFF. Monitoring should include but not be limited to the parameters of TPH and PAH and reference should be made to the existing monitoring programme undertaken for the fuel tank farm on the HKIA platform.		Franchisee	EM&A Manual			Y	N/A	Operating Manuals completed (1)
Ecology		r								
7.8	5.3	Undertake post construction dolphin abundance monitoring.	Construction	Contractor	TMEIA		Y		N/A	Completed
7.8	5.3	A 500m dolphin exclusion zone shall be implemented and dredging shall not begin until the observer has confirmed that the area has been clear for 30 minutes.	250m around dredger/throug hout dredging in Marine Park and along the length of pipeline	Contractor	TMEIA		Y		N/A	Completed
7.8	5.3	Avoidance of dolphin main calving season between March and August.	Throughout dredging in Marine Park and along the length of the pipeline	Contractor	TMEIA		Y		N/A	Completed

⁽¹⁾ Operating Manuals includes routines for monitoring the oil/water interceptors only as per Waste Water Licence. There are no bore hole test points on/off site to monitor the effectiveness of the measures, referring to the practise at the HKIA tank farm.

EIA Reference	EM&A Manual	Environmental Protection Measures	Location / Timing	Implementation Agent	Relevant Standard or	-	olementa Schedul		Maintenance Agency	Implementation Status
	Reference		O	0	Requirement	D	C	Ο	0 1	
Landscape										
8.10	7.2.1	The construction programme for the PAFF should be reduced to the shortest possible period.	PAFF site / throughout construction period	Contractor	TMEIA	Y	Y		N/A	Ongoing
8.10	7.2.1	The extent and periphery of the works areas should be managed so that they are as small as possible and do not appear cluttered, untidy and unattractive, particularly to road traffic along Lung Mun Road.	PAFF site / throughout construction period	Contractor	TMEIA		Y	Y	N/A	Ongoing
8.10	7.2.1	Temporary hoarding barriers should be of a recessive visual appearance in both colour and form.	PAFF site / throughout construction period	Contractor	TMEIA	Y	Y		N/A	Ongoing
8.10	7.2.1	Materials should be stored in areas with the least obstruction to residents, pedestrians and traffic.	PAFF site / throughout construction period	Contractor	TMEIA		Y	Y	N/A	Ongoing
8.10	7.2.1	All material stockpiles should be covered with an impermeable material and sandbagging diversions should be placed around exposed soil.	PAFF site / throughout construction period	Contractor	TMEIA		Y	Y	N/A	Ongoing
8.10	7.2.1	Conservation of existing and imported soil resources.	PAFF site / throughout construction period of fuel tank expansion	Contractor	TMEIA			Y	N/A	Ongoing
8.10	7.2.1	A landscape perimeter bund comprising containment bund-wall, access road and planting buffer shall be built and maintained around the tank farm.	PAFF site / throughout construction period	Project Proponent	TMEIA	Y	Y	Y	Franchisee	Ongoing
8.10	7.2.1	The design of the PAFF should incorporate materials, details and textures which are visually recessive.	PAFF site / design	Project Proponent	TMEIA	Y	Y		N/A	Ongoing

EIA Reference	EM&A Manual	Environmental Protection Measures	Location / Timing	Implementation Agent	Relevant Standard or		lement Schedul		Maintenance Agency	Implementation Status
	Reference				Requirement	D	C	Ο		
8.10	7.2.1	Colours should be of low chromatic intensity to reduce the potential contrast between the structure and their background.	PAFF site tanks / design	Project Proponent	TMEIA	Y	Y		N/A	Ongoing
8.10	7.2.1	Visually recessive security fencing should be used around the perimeter.	Site perimeter	Project Proponent	TMEIA	Y	Y	Y	N/A	Ongoing
8.10	7.2.1	Minimum amount of lighting for the tanks shall be used, only applied for safety at the key access points and staircases.	Tanks / Operational phase	Project Proponent	TMEIA	Y	Y	Y	N/A	Ongoing
8.10	7.2.1	Limited lighting intensity on the site.	PAFF site / Operational phase	Project Proponent	TMEIA	Y	Y	Y	N/A	Ongoing
8.10	7.2.1	Directional down lighting is suggested to minimise light spill to the surrounding area.	*	Project Proponent	TMEIA	Y	Y	Y	N/A	Ongoing

EIA Reference	EM&A Manual Reference	Environmental Protection Measures	Location / Timing	Implementation Agent	Relevant Standard or Requirement	In D	nplementation Schedule C O	Maintenance Agency	Implementation Status
Cultural H	eritage				-				
9.8.1	9.2.1	Undertake a watching brief during dredging of the pipeline within 25m either side of anomalies SS1 and SS2. This should comprise:	Within vicinity of SS1 and SS2	Franchisee	TMEIA		Y	N/A	Completed
		• Dredge operators to be made aware of the potential presence of cultural heritage material. The operators would be required to report to the AMO any unusual resistance and/or recovery of timbers, anchors or other wreck related material. Any obstacles encountered during the dredging that are of timber should be reported to the marine archaeologist. The obstacle should be avoided and not removed until it has been assessed by the marine archaeologist as to whether the obstacle is of cultural heritage importance;							
		 A marine archaeologist shall be on board the dredging barge during dredging within 25m either side of SS1 and SS2 in the event of any unusual resistance occurring or blockages which requires the dredge head to be bought on deck for cleaning and examination; and, Dredging to cease in the nominated area SS1 after 3 meters of sediment removal and after 1 metre for SS2. A dive survey will then be undertaken to examine the trench for possible cultural remains. 							

EIA Reference	EM&A Manual Reference	Environmental Protection Measures	Location / Timing	Implementation Agent	Relevant Standard or Requirement	In D	nplementation Schedule C O	Agency	Implementation Status
9.8.2	9.2.1	During the course of the watching brief, if the targets are identified as being potentially archaeologically important, then an immediate marine archaeological impact assessment in accordance with EIAO TM Annex 19 will be required to be undertaken by a qualified marine archaeologist.	With vicinity of SS1 and SS2	Franchisee	TMEIA		Y	N/A	Not applicable
9.8.4	9.2.1	Any changes, additions or alterations to the dredging method and alignment should be further assessed by marine archaeologist to determine if any further assessment is required.	Pipeline alignment	Franchisee	TMEIA		Y	N/A	Not applicable
Fuel Spill I 11.4.1	Risk 10.2	Tank farms will be constructed in a bunded area surrounding the tanks which will have collection capacity of 150% of the maximum content of the	Tank farm / Design Phase	Franchisee	TMEIA	Y		N/A	Completed Phase 1a. Ongoing Phase 1b.
11.4.1	10.2	largest tank. Emergency shut down valves shall be installed within the wider site storm drainage system.	Tank farm / Design Phase	Franchisee	TMEIA	Y		N/A	Completed
11.4.1	10.2	An impermeable membrane shall be installed in the tank foundation beneath the tank bottom.	Tank farm / Design Phase	Franchisee	TMEIA	Y		N/A	Completed
11.4.1	10.2	Pipeline to be covered with a protective rock armour layer.	Pipelines/ Design Phase	Franchisee	TMEIA	Y		Franchisee	Completed
11.4.1	10.2	An integrated leak detection system shall be installed to all pipelines to provide early detection of any leak.	0	Franchisee	TMEIA	Y		N/A	Completed Phase 1a. Ongoing Phase 1b.
11.4.1	10.2	An automatic shut-off system shall be implemented for pipelines.	Pipelines/ Design Phase	Franchisee	TMEIA	Y		N/A	Completed Phase 1a. Ongoing Phase 1b.
11.4.1	10.2	A workboat shall be on standby at the jetty during tanker berthing.	Jetty/ During Tanker Berth	Franchisee	TMEIA	Y	Y	N/A	Ongoing

EIA Reference	EM&A Manual	Environmental Protection Measures	Location / Timing	Implementation Agent	Relevant Standard or	Im	plement Schedu		Maintenance Agency	Implementation Status
	Reference		Ü	o .	Requirement	D	C	O	0	
11.4.1	10.2	Skimmers shall be available for quick deployment in case of a spill.	Jetty/ During Tanker Berth	Franchisee	TMEIA	Y		Y	N/A	Completed
11.4.1	10.2	An emergency response plan shall be prepared prior to the operation of the PAFF.	Jetty/ During Tanker Berth	Franchisee	TMEIA	Y		Y	N/A	Completed
11.4.1	10.2	Operator-training programme shall be implemented.	Jetty/ During Tanker Berth	Franchisee	TMEIA	Y		Y	N/A	Completed
11.6	10.4	During the planning of the later phase of the tank farm development, in order to ensure that the required mitigation measures are undertaken at that time, review the EIA report only if the latest technology, industrial standards and statutory requirements have changed by that time.	During planning stage for future tank construction	Franchisee	TMEIA			Y	N/A	Pending
11.6	10.4	 Regular inspections and audits will be undertaken by the Franchisee during the operational phase of the facility: Two inspections every year of the tank farm, jetty and pipelines including one undertaken pursuant to the Joint Inspection Group (JIG) explained above; Inspection of the whole sub sea pipelines every 5 to 10 years; Health, Safety and Environmental audit of the facility once every 3 years; and, Inspection of the structural integrity of the tanks once per year. 	Operation	Franchisee	TMEIA			Y	N/A	Ongoing (Pre opening JIG and Shell inspections completed. Regular 3 rd party audits started: -JIG audit carried out on 4 May 2010 by AFSC -JIG audit performed by Shell, planned for June 2010)

EIA Reference	EM&A Manual	Environmental Protection Measures	Location /	Implementation	Relevant Standard or	Im	plemen Schedu		Maintenance	Implementation Status
Keierence	Reference		Timing	Agent	Requirement	D	C	O	Agency	Status
11.6	10.4	Prepare an Environmental Management Plan to ensure the on-going adequacy of the fuel spill contingency plan and that it is being implemented as required and that the above mitigation measures have been incorporated and are effective.	audits every 12	Franchisee	TMEIA			Y	N/A	Environmental Management System/Plan submitted to EPD.
Land Conta	amination	•								
13.5.1	10.2	Bunding shall be provided by all fuel storage areas to at least 150% of largest individual tank in each compound.	Tank farm / Design	Franchisee	TMEIA	Y			N/A	Completed
13.5.1	10.2	Relevant design standards for storage tanks, pipework, containment and drainage shall be adhered to.	Tank farm / Design	Franchisee	TMEIA	Y			N/A	Completed
13.5.1	10.2	Plant inspections and maintenance shall be undertaken once per month.	Tank farm / Design	Franchisee	TMEIA	Y	Y	Y	N/A	Ongoing
13.5.1	10.2	Impermeable lining shall be provided for all tank pits.	Tank farm / Design	Franchisee	TMEIA	Y			N/A	Completed
13.5.1	10.2	Leak detection systems shall be provided to all valves.	Tank farm / Design	Franchisee	TMEIA	Y			N/A	Completed
13.5.1	10.2	Surface drainage shall be contained and treated prior to discharge.	Tank farm / Design	Franchisee	TMEIA	Y	Y	Y	N/A	Completed
13.5.1	10.2	Emergency spill response plans shall be prepared.	Tank farm / Design	Franchisee	TMEIA	Y		Y	N/A	Completed
13.5.1	10.2	Spill control materials and equipment shall be provided on site.	Tank farm / Design	Franchisee	TMEIA	Y		Y	N/A	Completed
13.5.1	10.2	Runoff from the rood of site buildings and landscaped areas shall be conveyed in closed drains to the nearest storm water drain to prevent the generation of excessive quantities of surface water which may be polluted.	Tank farm / Design	Franchisee	TMEIA	Y		Y	N/A	Completed
13.5.5	10.2	Suitable absorbent materials (e.g. sand or earth) shall be kept on site to deal with spills. Chemical dispersants shall not be employed.	Tank farm / Design	Franchisee	TMEIA	Y			N/A	Ongoing

EIA Reference	EM&A Manual	Environmental Protection Measures	Location / Timing	Implementation Agent	Relevant Standard or	-	lement Schedu		Maintenance Agency	Implementation Status
	Reference		-	•	Requirement	D	C	O		
13.5.5	10.2	The facility shall be designed, constructed, operated and maintained in full accordance with the Code of Practice for Oil Installations, 1992.	Tank farm / Design	Franchisee	TMEIA	Y	Y	Y	N/A	Ongoing
13.5.5	10.2	Tank pressure testing shall be carried out routinely to check for possible tank leaks. Product inventory monitoring shall be integrated into site management procedures to check for any abnormal or unexpected product loss.		Franchisee	TMEIA	Y	Y	Y	N/A	Ongoing ¹
13.5.5	10.2	Tank overfill monitoring systems shall be installed and regularly tested. Inlet valves shall be designed to automatically shutdown on exceedance of "high-high level" to prevent over-filling.	Tank farm / Design	Franchisee	TMEIA	Y	Y	Y	N/A	Completed for Phase 1a. Ongoing for Phase 1b.
13.5.5	10.2	Pipe leakages shall be routinely checked	Tank farm / Design	Franchisee	TMEIA	Y	Y	Y	N/A	Ongoing
13.5.5	10.2	Drainage from areas of hardstanding shall be treated by means of oil/water separators prior to discharge to storm drain. All surface drainage shall be fitted with closure valves to provide additional containment and facilitate clean up of any leaks.	Tank farm / Design	Franchisee	TMEIA	Y	Y	Y	N/A	Complete for Phase 1a. Ongoing for Phase 1b
13.5.5	10.2	The delivery pipeline from the jetty and the supply line to the airport shall be fitted with pressure sensitive leak detectors.	Tank farm / Design	Franchisee	TMEIA	Y	Y		N/A	Ongoing - Completion expected end of April 2010

¹ Product inventory monitoring is ongoing but tank pressure testing needs to be defined for further process.

EIA Reference	EM&A Manual Reference	Environmental Protection Measures	Location / Timing	Implementation Agent	Relevant Standard or Requirement	In D	-	nentation edule	Maintenance Agency	Implementation Status
Waste Man	nagement				•					
14.7.2	8.3.1	The Contractor shall identify a coordinator for the management of waste.	Contract mobilisation	Contractor	TMEIA)	Y	N/A	Ongoing (Coordinator is Mr. David Holden)
14.7.2	8.3.1	The waste coordinator shall prepare and implement a Waste Management Plan which specifies procedures such as ticketing system, to facilitate tracking of loads and to ensure that illegal disposal of waste does not occur, and protocols for the maintenance of records of the quantities of wastes generated, recycled and disposal.	Contract mobilisation	Contractor	TMEIA, Works Branch Technical Circular No. 5/99 for the Trip-ticket System for Disposal of Construction and Demolition Material		,	Y	N/A	Ongoing
14.7.2	8.3.1	The Contractor shall apply for and obtain the appropriate licenses for the disposal of public fill, chemical waste and effluent discharges.	Contract mobilisation	Contractor	TMEIA, Land (Miscellaneous Provisions) Ordinance (Cap 28); Waste Disposal Ordinance (Cap 354); Dumping at Sea Ordinance (Cap 466); Water Pollution Control Ordinance.		,	Y	N/A	Ongoing
14.7.2	8.3.1	No waste shall be burnt on site.	PAFF Site throughout construction period	Contractor	TMEIA		Ŋ	Y	N/A	Ongoing

EIA Reference	EM&A Manual	Environmental Protection Measures	Location / Timing	Implementation Agent	Relevant Standard or	Im	-	ementation hedule	Maintenance Agency	Implementation Status
	Reference		Ö	8	Requirement	D		C O		
14.7.2	8.3.1	Excavated material shall be used on site for purposes of landscaping or formation of bund walls as far as possible.	All site / throughout construction period	Contractor	TMEIA			Y	N/A	Ongoing
14.7.2	8.3.1	All material shall be reused on site as far as practicable, including formwork plywood, topsoil and excavated material.	throughout	Contractor	TMEIA			Y	N/A	Ongoing
14.7.2	8.3.1	Suitable provisions shall be included in the construction contract to ensure that the Contractor sorts and recycles waste.	Contract preparation stage	HyD	TMEIA	Y			N/A	Ongoing
14.7.2	8.3.1	Re-use and recycling of waste must always be considered first. Waste disposal shall only be undertaken in the last resort. Any surplus material generated shall be sorted on site into construction and demolition (C&D) waste and the public fill fraction. A sorting facility shall be set up on the site.	All areas / throughout construction period	Contractor	TMEIA			Y	N/A	Ongoing
14.7.2	8.3.1	The site and surroundings shall be kept tidy and litter free.	All areas / throughout construction period	Contractor	TMEIA			Y	N/A	Ongoing
14.7.2	8.3.1	The C&D waste shall be disposed of at a licensed landfill or deposited at an authorised waste transfer facility and the material suitable for public fill delivered to a public filling area, public filling barging point or public fill stockpile area after obtaining the appropriate licence.	CEDD pubic fill stockpile in Mui Wo, North Lantau or Mui Wo refuse	Contractor	TMEIA			Y	N/A	Ongoing
14.7.2	8.3.1	Stockpile material shall avoid vegetated areas.	All areas / throughout construction period	Contractor	TMEIA			Y	N/A	Ongoing

EIA	EM&A	Environmental Protection Measures	Location /	Implementation	Relevant	In	Implementatio Schedule				Implementation
Reference	Manual Reference		Timing	Agent	Standard or Requirement	D	5	cneaı C	iie O	Agency	Status
14.7.2	8.3.1	Stockpiles shall be covered by tarpaulin and/or watered as required.	All areas / throughout construction period, particularly during dry season	Contractor	TMEIA, Public Health and Municipal Services Ordinance (Cap 132) and the Public Cleansing and Prevention of Nuisances (Regional Council) By-			Y		N/A	Ongoing
14.7.2	8.3.1	Storage of material on site should be kept to a minimum.	All areas / throughout construction period	Contractor	laws TMEIA, Public Cleansing and Prevention of Nuisances (Regional Council) By- laws			Y		N/A	Ongoing

EIA Reference	EM&A Manual	Environmental Protection Measures	Location /	Implementation Agent	Relevant Standard or	Im	Implementation Schedule				Implementation Status
	Reference		Timing		Requirement	D		C	O	Agency	Jiaius
14.7.2	8.3.1	Excavated material in trucks shall be covered by tarpaulins.	All areas, particularly at site exits / throughout construction period	Contractor	TMEIA, Reduce the potential for spillage and dust. Public Health and Municipal Services Ordinance (Cap 132) and the Public Cleansing and Prevention of Nuisances (Regional Council) Bylaws			Y		N/A	Ongoing
14.7.2	8.3.1	Wheel washing facilities shall be used by all trucks leaving the site to prevent the transfer of mud onto public roads.	Site entrances and exits/ throughout construction period	Contractor	TMEIA, Public Cleansing and Prevention of Nuisances (Regional Council) By- laws			Y		N/A	Ongoing
14.7.2	8.3.1	Suitable chemical waste storage areas should be formed at the works site for temporary storage pending collection.	Works site/ throughout construction period	Contractor	TMEIA, Code of Practice on the Packaging, Labelling and Storage of Chemical Wastes. A Guide to the Chemical Waste Control Scheme			Y		N/A	Ongoing

EIA	EM&A	Environmental Protection Measures	Location /	Implementation	Relevant	In			ation		Implementation
Reference	Manual		Timing	Agent	Standard or	D		hedul	le O	Agency	Status
14.7.2	Reference 8.3.1	A licensed contractor shall be employed	Chemical waste	Contractor	Requirement TMEIA, Code of			C Y	0	N/A	Ongoing
		to collect chemical waste for delivery to a			Practice on the						
		licensed treatment facility.	facility at Tsing		Packaging,						
			Yi / throughout construction		Labelling and Storage of						
			period		Chemical						
			periou		Wastes. A						
					Guide to the						
					Chemical Waste						
					Control Scheme						
14.7.2	8.3.1	Temporary storage areas for general	All areas/	Contractor	TMEIA, Public			Y		N/A	Ongoing
		refuse should be enclosed to avoid environmental impacts.	throughout construction		Health and				o o		
					Municipal						
			period		Services						
					Ordinance						
14.7.2	8.3.1	for storage of waste.	All areas/	Contractor	TMEIA, Public		Y		N/A	Ongoing	
			throughout construction period		Cleansing and						
					Prevention of						
					Nuisances Ordinance						
					(Regional						
					Council) By-						
					laws, Public						
					Health and						
					Municipal						
					Services						
					Ordinance						
14.7.2	8.3.1	General refuse should be cleared daily	All areas,	Contractor	TMEIA,			Y		N/A	Ongoing
		and should be disposed of to the nearest	WENT landfill		Sanitation and						
		licensed facility.	or NWNT		Conservancy						
			refuse transfer		(Regional						
			stations/		Council) By-						
			throughout		laws						
			construction								
			period								

EIA Reference	EM&A Manual Reference	Environmental Protection Measures	Location / Timing	Implementation Agent	Relevant Standard or Requirement	In D	nplementation Schedule C O	Maintenance Agency	Implementation Status
14.7.2	8.3.1	Waste oils, chemicals or solvents shall not be disposed of to drain.	PAFF site/ throughout construction period	Contractor	TMEIA		Y	N/A	Ongoing
14.7.2	8.3.1	Good site practice shall be implemented to avoid waste generation and promote waste minimisation.	PAFF site/ throughout construction period	Contractor	TMEIA		Y		Ongoing
14.7.2	8.3.1	Waste materials such as paper, metal, timber and waste oil shall be recycled as far as practicable.	PAFF site/ throughout construction period	Contractor	TMEIA		Y	N/A	Ongoing
14.7.2	8.3.1	Temporary structures used during construction shall be provided in the form of proprietary Protakabin type units sited on areas of permanent hard paving units as far as practicable.	PAFF site/ throughout construction period	Contractor	TMEIA		Y	N/A	Ongoing
14.7.2	8.3.1	Dredged marine mud shall be disposed of in a gazetted marine disposal ground under the requirements of the Dumping at Sea Ordinance.	PAFF site/ throughout construction period				Y	N/A	Completed
14.7.2	8.3.1	All waste containers shall be in good condition and fitted with lids or covers to prevent waste from escaping or the ingress of water.	PAFF site/ throughout construction period	Contractor	TMEIA		Y	N/A	Ongoing
14.7.2	8.3.1	All waste containers shall be in a secure area on hardstanding.	PAFF site/ throughout construction period	Contractor	TMEIA		Y	N/A	Ongoing
14.7.2	8.3.1	Emergency equipment to deal with any spillage or fire shall be kept on site.	PAFF site/ throughout construction period		TMEIA		Y	N/A	Ongoing
14.7.2	8.3.1	All containers used for storage of chemical waste shall be maintained in good condition and clearly labelled in both English and Chinese.	PAFF site/ throughout construction period	Contractor	TMEIA		Y	N/A	Ongoing

EIA	EM&A	Environmental Protection Measures	Location /	Implementation	Relevant	Implementation			Maintenance	Implementation
Reference	Manual		Timing	Agent	Standard or		Schedu		Agency	Status
	Reference				Requirement	D	С	O		
14.7.2	8.3.1	All storage areas for chemical waste shall		Contractor	TMEIA		Y		N/A	Ongoing
		be:	throughout							
		 Clearly labelled; 	construction							
		 Enclosed on at least 3 sides; 	period							
		 Have impermeable floor and 								
		bunding sufficient to fully retain any								
		spillage or leakages;								
		 Ventilated; and, 								
		 Covered to prevent rainfall from 								
		entering.								
14.7.2	8.3.1	All types of asbestos including sources	PAFF site/	Contractor	TMEIA		Y		N/A	Ongoing
		(such as clutch linings) shall be treated as	~							
		chemical waste. Asbestos containing	construction							
		wastes shall be kept separate from other	period							
1470	0.0.1	wastes.	DAEE : /	G	Th Alexa		3/		NT / A	
14.7.2	8.3.1	All leaking containers shall be contained	PAFF site/	Contractor	TMEIA		Y		N/A	Ongoing
		and removed from site an soon as is	throughout							
		reasonably practicable.	construction							
14.7.2	8.3.1	Training shall be provided to workers	period PAFF site/	Contractor	TMEIA		V		N/A	Ongoing
14.7.2	0.3.1	about the concepts of site cleanliness and	throughout	Contractor	INIEIA		Y		IN/A	Ongoing
		appropriate waste management	construction							
		procedures, including waste reduction,	period							
		reuse and recycling.	period							
14.7.2	8.3.1	EM&A of waste handling, storage,	All areas/	Contractor	TMEIA		Y		N/A	Ongoing
Section 5	0.0.1	transportation, disposal procedures and	throughout	Contractor	11/11/1/1			1	1N/ /\frac{1}{2}	Oligonig
220110110		documentation through the site audit	construction							
		programme shall be undertaken.								
		programme shall be undertaken.	period							

ERM has 100 offices across the following countries worldwide

Argentina Malaysia Australia Mexico Azerbaijan New Zealand Belgium Panama Brazil Peru Canada Poland Chile Portugal China Puerto Rico Colombia Romania Ecuador Russia France Singapore Germany South Africa Hong Kong Spain Hungary Taiwan India Thailand Indonesia UAE Ireland UK Italy US Vietnam Japan Kazakhstan Venezuela

Korea

ERM's Hong Kong Office

21/F Lincoln House Taikoo Place, 979 King's Road Island East, Hong Kong

T: 2271 3000 F: 2723 5660

www.erm.com

