



Black Point Gas Supply Project

Twenty-third Monthly Environmental Monitoring & Audit (EM&A) Report – First Phase Project

14 February 2013

Environmental Resources Management

16/F, DCH Commercial Centre 25 Westlands Road Quarry Bay, Hong Kong Telephone 2271 3000 Facsimile 2723 5660

www.erm.com







Black Point Gas Supply Project

Twenty-third Monthly Environmental Monitoring & Audit (EM&A) Report – First Phase Project

ERM Document Code: 0124291_First Phase 23rd Monthly EM&A_Rev 0.doc CAPCO Document Code : BPGSP-ERML-PR-4-ENV-09-052

Environmental Resources Management

16/F, DCH Commercial Centre 25 Westlands Road Quarry Bay Hong Kong Telephone: (852) 2271 3000 Facsimile: (852) 2723 5660 E-mail: post.hk@erm.com http://www.erm.com

| Client: | | Project N | lo: | | |
|------------------------------|--|----------------------|----------------|-----------------|---------------------------------|
| CAPCO | | 0124291 | | | |
| Summary | | Date: 14 | February 2 | 013 | |
| Monitorin | ument presents the Twenty-third Monthly Environmental Ig and Audit (EM&A) Report for the First Phase Black Point ply Project. | Approve Robe | d by: There | uezh | |
| Gas Sup | biy Project. | Dr Robii Director | n Kennish | | |
| | | | | | |
| | | | | | |
| | | | | | |
| | | | | | |
| 0 | 23 rd Monthly EM&A Report – First Phase | Var | JNG | RK | 14/02/13 |
| Revision | Description | Ву | Checked | Approved | Date |
| of 'ERM Hor of the Contra | has been prepared by Environmental Resources Management the trading name ng-Kong, Limited', with all reasonable skill, care and diligence within the terms act with the client, incorporating our General Terms and Conditions of Business account of the resources devoted to it by agreement with the client. | Distributi | on rernment | OHS | AS 18001:2007 |
| We disclaim scope of the | any responsibility to the client and others in respect of any matters outside the above. | 🛛 Pub | lic | Certificat | e No. OHS 515956 |
| to third parti | s confidential to the client and we accept no responsibility of whatsoever nature es to whom this report, or any part thereof, is made known. Any such party report at their own risk. | 🗌 Cor | fidential | ISC Certific | 9001 : 2008 ate No. FS 32515 |





E%onMobil

Black Point Gas Supply Project (First Phase) Environmental Certification Sheet EP-391/2010/A

Reference Document/Plan

| Document/Plan to be Certified/ Verified: | Twenty-third Monthly Environmental Monitoring & Audit (EM&A) Report – January 2013 |
|--|---|
| Date of Report: | 14 February 2013 |
| Date prepared by ET: | 14 February 2013 |
| Date received by IEC: | 14 February 2013 |

Reference EM&A Manual/ EP Requirement

EP Condition:

Condition No. 5.3

Two hard copies and one electronic copy of monthly EM&A Reports shall be submitted to the Director within 2 weeks after the end of the reporting month. Additional copies of the submission shall be provided to the Director upon request from the Director.

ET Certification

| I hereby certify that the | e above referenced do | ocument/ plan complies v | with the above refere | enced condition of |
|---------------------------|-----------------------|-------------------------------------|-----------------------|--------------------|
| EP-391/2010/A. | | | | |

Dr Helen Chiu, Environmental Team Leader:

Date: 14 Feb 2013

IEC Verification

I hereby verify that the above referenced document/plan complies with the above referenced condition of EP-391/2010/A.

Dr Anne Kerr, Independent Environmental Checker:

fetter

Date: 14 Feb 2013

CONTENTS

| | EXECUTIVE | SUMMARY | Ι |
|-----|--------------------|---|----|
| 1 | INTRODUC | ΓΙΟΝ | 1 |
| 1.1 | PURPOSE OF | THE REPORT | 1 |
| 1.2 | STRUCTURE O | OF THE REPORT | 1 |
| 2 | PROJECT IN | FORMATION | 3 |
| 2.1 | PROJECT BAC | KGROUND | 3 |
| 2.2 | PROJECT SCO | pe (First Phase) | 3 |
| 2.3 | WORKS PROC | GRAMME & WORKS LOCATIONS | 5 |
| 2.4 | CONSTRUCTIO | ON ACTIVITIES UNDERTAKEN DURING THE REPORTING PERIOD | 6 |
| 2.5 | STATUS OF EN | IVIRONMENTAL APPROVAL DOCUMENTS | 6 |
| 3 | IMPLEMENT | TATION STATUS ON ENVIRONMENTAL MITIGATION | |
| | MEASURES | | 11 |
| 4 | EM&A RESU | ILTS | 12 |
| 4.1 | SITE INSPECT | ions & Audits | 12 |
| 4.2 | WATER QUAL | ITY MONITORING | 12 |
| 4.3 | WASTE MANA | | 12 |
| 4.4 | MARINE ECO | LOGY MONITORING | 13 |
| 5 | ENVIRONM | ENTAL NON-CONFORMANCE | 14 |
| 5.1 | SUMMARY OF | ENVIRONMENTAL NON-COMPLIANCE | 14 |
| 5.2 | SUMMARY OF | Environmental Complaint | 14 |
| 5.3 | SUMMARY OF | ENVIRONMENTAL SUMMON AND SUCCESSFUL PROSECUTION | 14 |
| 6 | UPCOMING | WORKS FOR THE NEXT REPORTING PERIOD | 15 |
| 6.1 | Constructio | ON ACTIVITIES FOR THE COMING MONTH | 15 |
| 6.2 | Monitoring | SCHEDULE FOR THE COMING MONTHS | 15 |
| 7 | CONCLUSIC | DNS | 16 |
| | ANNEXES | | |
| | ANNEX A | IMPLEMENTATION SCHEDULE OF MITIGATION & Precautionary Measures | |

ANNEX B WASTE FLOW TABLE

EXECUTIVE SUMMARY

The Castle Peak Power Company Limited (CAPCO), a joint venture between CLP Power Hong Kong Limited (CLP) and ExxonMobil Energy Limited (EMEL) with CLP as operator, and its Contractor for Gas Receiving Station (GRS) construction, Leighton Contractors (Asia) Limited (Leighton), commenced the construction of the First Phase of the Black Point Gas Supply Project (BPGSP) at the Co-located GRS area on 15 March 2011. This is the twenty-third monthly Environmental Monitoring and Audit (EM&A) report presenting the EM&A works carried out during the period from 1 to 31 January 2013 in accordance with the Updated EM&A Manual for the First Phase Project submitted under EP-391/2010/A, FEP-01/391/2010/A and FEP-02/391/2010/A.

Environmental Site Inspection & Audit

A monthly joint environmental site inspection/audit was carried out by the representatives of the Contractor, the Environmental Team (ET), CLP and the Independent Environmental Checker (IEC). Environmental performance complied with the environmental requirements and all necessary mitigation measures were properly implemented.

Water Quality

Per plan, no marine water quality monitoring was conducted in the reporting period. Thus, no exceedances of Action and Limit Levels for water quality were recorded during the reporting period.

Waste Management

CAPCO and the Contractors have followed the Waste Management Plan (WMP) for handling of inert construction and demolition (C&D) materials (public fill), non-inert C&D materials (construction wastes) and sewage. Wastes generated during this reporting period were summarised.



14 FEBRUARY 2013

Marine Ecology

Given that no dredging/jetting activities were undertaken in this reporting month, in accordance with the requirements of the Updated EM&A Manual, no daily marine mammal exclusion zone monitoring and construction phase dolphin monitoring survey was conducted in this reporting month.

Environmental Complaints, Non-compliance & Summons

No non-compliance with EIA recommendations, EP conditions and other requirements associated with the construction of the First Phase Project was recorded in this reporting period.

No environmental complaint was received in this reporting period.

No environmental summons was received in this reporting period.

Upcoming Works for the Next Reporting Period

Works to be undertaken in the coming monitoring period include continuing backfilling for Gas Header, and preparation works for the commissioning of the co-located GRS.

Potential environmental impacts arising from the construction activities in the coming month are expected to be mainly associated with dust, noise, site runoff and waste management.



1 INTRODUCTION

ERM-Hong Kong, Limited (ERM) and Mott MacDonald Hong Kong Limited was appointed by the Castle Peak Power Company Limited (CAPCO) as the Environmental Team (ET) and the Independent Environmental Checker (IEC), respectively, to undertake Environmental Monitoring and Audit (EM&A) activities for the First Phase of the Black Point Gas Supply Project (BPGSP) (*the First Phase Project*).

1.1 PURPOSE OF THE REPORT

This is the twenty-third monthly EM&A report which summarises the impact monitoring results and inspection/ audit findings for the EM&A programme during the reporting period from 1 to 31 January 2013.

1.2 STRUCTURE OF THE REPORT

The structure of the report is as follows:

Section 1: Introduction

details the scope and structure of the report.

Section 2: Project Information

summarises the background and scope of the First Phase Project, works locations, construction programme, the construction works undertaken and the status of Environmental Permits (EP)/licences over the construction phase of the First Phase Project.

Section 3 : **Implementation Status on Environmental Mitigation Measures** summarises the implementation of environmental mitigation measures as recommended in the approved EIA report, EM&A Manual, EP and relevant environmental requirements stated in the Contract Specification.

Section 4 : EM&A Results

summarises the monitoring results, if any, obtained in the reporting period and the findings of the monthly site inspection undertaken within the reporting period.

Section 5: Environmental Non-conformance

summarises any non-compliance of environmental performance standard, and environmental complaints and environmental summons received within the reporting period.

1





Section 6 : **Upcoming Works for the next Reporting Period** summarises the impact forecast and monitoring schedule for the next reporting month.

Section 7: Conclusions





2 **PROJECT INFORMATION**

2.1 **PROJECT BACKGROUND**

The Black Point Gas Supply Project (BPGSP) at the Black Point Power Station (BPPS), proposed by the Castle Peak Power Company Limited (CAPCO), a joint venture between CLP Power Hong Kong Limited (CLP) and ExxonMobil Energy Limited (EMEL) with CLP as operator, will provide facilities to import replacement gas from Mainland China.

The First Phase of the BPGSP (hereafter referred to as the First Phase Project) will involve the construction and operation by PetroChina Company Limited (as the operator of the new CAPCO/PetroChina pipeline joint venture) of one submarine natural gas pipeline connecting BPPS with a gas export facility in Mainland China, while CAPCO is constructing and operating one gas receiving station (GRS) at BPPS.

An EIA of the BPGSP, including the First Phase Project, was prepared in accordance with the EIA Study Brief (No. ESB-208/2009) and the Technical Memorandum of the Environmental Impact Assessment Process (EIAO-TM) and submitted under the EIAO in February 2010. Subsequent to the approval of the EIA (EIAO Register Number AEIAR-150/2010) on 27 April 2010, an Environmental Permit (EP-391/2010) (EP) for the First Phase Project was granted by the Director of Environmental Protection (DEP) on 25 May 2010. A Further Environmental Permit (FEP) FEP-01/391/2010 was granted to the Contractor, Leighton Contractors (Asia) Limited, of the First Phase Project on 24 February 2011. Another FEP, FEP-02/391/2010/A, was issued to the Contractor, Wai Kee (Zens) Construction & Transportation Co., Ltd, on 23 March 2012. Applications for variation of the EP and FEP-01/391/2010 of the First Phase Project were submitted to the DEP and two EP variations, EP-391/2010/A and FEP-01/391/2010/A, were granted to CAPCO and Leighton Contractors (Asia) Limited respectively on 24 November 2011.

2.2 **PROJECT SCOPE (FIRST PHASE)**

The proposed pipeline will traverse from the BPPS to a natural gas export facility in southern Guangdong Province, across the Urmston Road shipping channel and the Tonggu Waterway. It will be installed to the north of the existing Yacheng 13-1 Pipeline by approximately 100 m. Indicative routing of the proposed pipeline is depicted in *Figure 2.1*.

3



BPGSP-ERML-PR-4-ENV-09-052



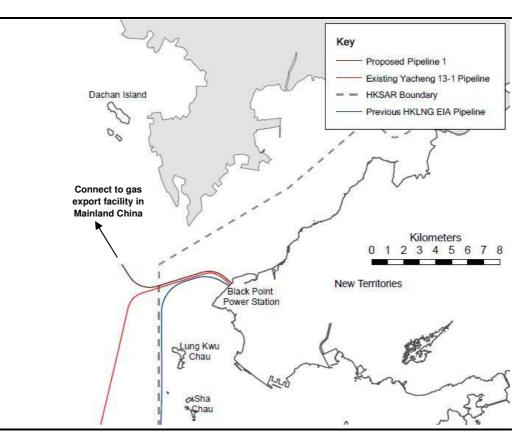


Figure 2.1Indicative Alignment of the Cross-Boundary Submarine Gas Pipeline
Connecting the BPPS and the New Gas Export Facility in Mainland China

The GRS is proposed to be located at the BPPS and will be constructed and operated within the site boundary of the BPPS, co-located with the existing GRS operated by the China National Offshore Oil Corporation (CNOOC) (hence referred to as the *Co-located GRS*). The proposed location of the Co-located GRS is presented on *Figure 2.2*.





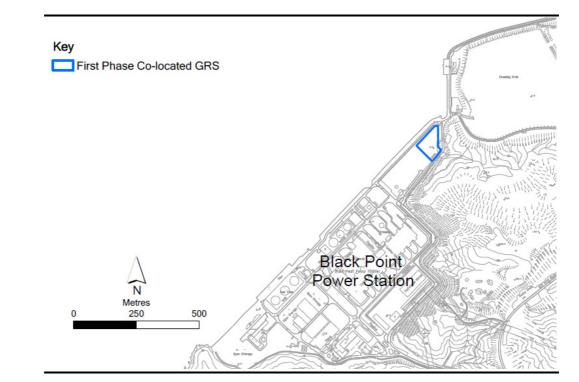


Figure 2.2 Location of the First Phase Gas Receiving Station (GRS)

2.3 WORKS PROGRAMME & WORKS LOCATIONS


The construction works at the Co-located GRS area commenced on 15 March 2011. The preliminary construction programme is given in *Figure 2.3*. The locations of works are shown in *Figure 2.4*. The Sensitive Receivers in the vicinity of the proposed pipeline route are shown in *Figure 2.5*.

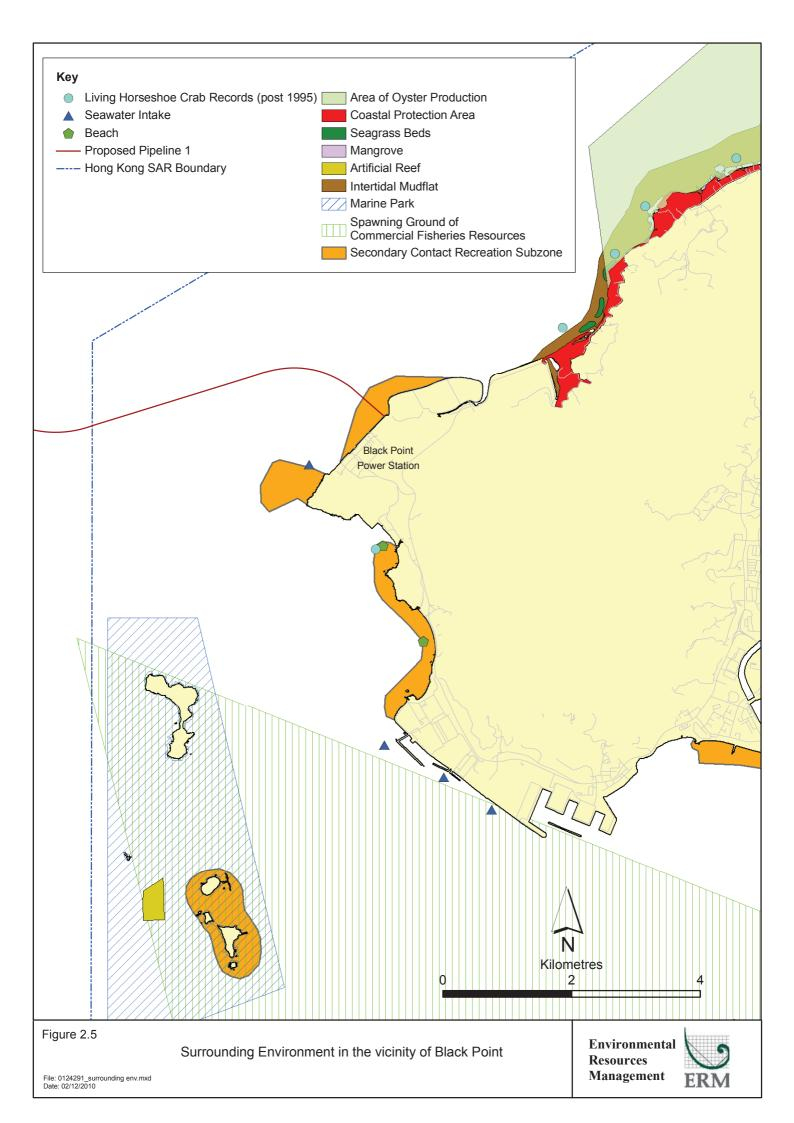
Figure 2.3 Construction Programme for the First Phase of the Black Point Gas Supply Project

| First Phase Construction | | | | | | | | | | | | Мо | nth | | | | | | | | | | | |
|------------------------------------|---|---|---|---|---|---|---|---|---|----|----|----|-----|----|----|----|----|----|----|----|----|----|----|----|
| Co-located GRS & Pipeline 1 | 1 | 2 | 3 | 4 | 5 | 6 | 7 | 8 | 9 | 10 | 11 | 12 | 13 | 14 | 15 | 16 | 17 | 18 | 19 | 20 | 21 | 22 | 23 | 24 |
| Construction of GRS | | | | | | | | | | | | | | | | | | | | | | | | |
| - Installation of GRS Facilities | | | | | | | | | | | | | | | | | | | | | | | | |
| Construction of Submarine Pipeline | | | | | | | | | | | | | | | | | | | | | | | | |
| - Dredging | | | | | | | | | | | | | | | | | | | | | | | | |
| - Installation | | | | | | | | | | | | | | | | | | | | | | | | |
| - Jetting | | | | | | | | | | | | | | | | | | | | | | | | |
| - Rock Dumping | | | | | | | | | | | | | | | | | | | | | | | | |
| - Testing | | | | | | | | | | | | | | | | | | | | | | | | |









2.4 CONSTRUCTION ACTIVITIES UNDERTAKEN DURING THE REPORTING PERIOD

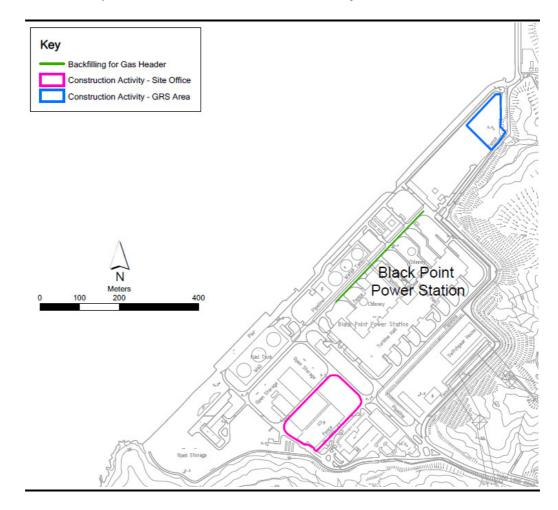
A summary of the major construction activities undertaken in this reporting period is shown in *Table 2.1*. The locations of the construction activities are shown in *Figure 2.6*.

Table 2.1 Summary of Construction Activities Undertaken during the Reporting Period

Construction Activities Undertaken

- Construction of access roads and walkways in the co-located GRS area
- Installation of covers for the concrete trough
- Backfilling for Gas Header

Figure 2.6 Locations of the Construction Activities – January 2013



2.5 STATUS OF ENVIRONMENTAL APPROVAL DOCUMENTS

A summary of the relevant permits, licences, and/or notifications on environmental protection for this Project is presented in *Table 2.2*.





Table 2.2Summary of Environmental Licensing, Notification and Permit Status

| Permit/ Licenses/ Notification | Reference | Validity Period | Status | Remarks |
|--|--------------------------|---------------------------------|---|---|
| CAPCO | | | | |
| Environmental Permit | EP-391/2010 | Throughout the Contract | Superseded by Environmental Permit No. EP-391/2010/A | Permit granted on 25 May 2010 |
| Environmental Permit | EP-391/2010/A | Throughout the Contract | Valid | Permit granted on 24 Nov 2011 |
| Allocation of Sediment Disposal Sites | (OHS3C-01) in FM4/IC/70A | up to 31 December 2012 | Expired Sediment disposal activities completed | Allocation granted on 4 Oct 2010, extension applied on 23 Dec 2011 and 22 June 2012 and subsequently approved. |
| Leighton Contractors (Asia) Limited | | | | |
| Further Environmental Permit | FEP-01/391/2010 | Throughout the Contract | Superseded by Environmental Permit No. FEP-01/391/2010/A | Permit granted on 24 February 2011 |
| Further Environmental Permit | FEP-01/391/2010/A | Throughout the Contract | Valid | Permit granted on 24 Nov 2011 |
| Notification of Construction Works under Air Pollution Control (Construction Dust) Regulation | | | Revised | Reference Number for Notification Pursuant to APC (Construction Dust) Regulation: 325647 |
| Construction Noise Permit | GW-RW00286-11 | 1 May 2011 to 30 Oct 2011 | Expired; new permit granted | Permit granted on 21 April 2011 |
| Construction Noise Permit | GW-RW0423-11 | 3 July 2011 to 21August 2011 | Expired; new permit granted | Permit granted on 28 June 2011 |
| Construction Noise Permit | GW-RW0461-11 | 31 July 2011 to 29 January 2012 | Expired; new permit granted | Permit granted on 12 July 2011 |
| Construction Noise Permit | GW-RW0491-11 | 21 August 2011 to 21 Feb 2012 | Expired; new permit granted | Permit granted on 22 July 2011 |

BPGSP-ERML-PR-4-ENV-09-052



| Permit/ Licenses/ Notification | Reference | Validity Period | Status | Remarks |
|--|-----------------------|---------------------------------------|-----------------------------|---|
| Construction Noise Permit | GW-RW0526-11 | 11 September 2011 to 4 March 2012 | Expired; new permit granted | Permit granted on 5 August 2011 |
| Construction Noise Permit | GW-RW0033-12 | 30 January 2012 to 30 July 2012 | Expired; new permit granted | Permit granted on 17 January 2012 |
| Construction Noise Permit | GW-RW0121-12 | 11 March 2012 to 09 September 2012 | Expired; new permit granted | Permit granted on 21 February 2012 |
| Construction Noise Permit | GW-RW0483-12 | 30 July 2012 to 28 January 2013 | Expired | Permit granted on 15 June 2012 |
| Construction Noise Permit | GW-RW0809-12 | 16 November 2012 to 15 May 2013 | Valid | Permit granted on 29 October 2012 |
| Registration of Waste Producer under Waste Disposal (Chemical Waste)(General) Regulation | WPN 5213-432-L1048-05 | Throughout the Contract | Valid | Granted on 19 April 2011 Renewed on 14 March 2012 |
| Marine Dumping Permit | EP/MD/ 12-128 | 1 April 2012 to 31 July 2012 | Expired | Permit granted on 23 March 2012; for dredged sediment requiring Type 1 – Open Sea Disposal. Dumping completed on 31 July 2012. |
| Wai Kee (Zens) Construction & Tran | nsportation Co., Ltd | | | |
| Further Environmental Permit | FEP-02/391/2010/A | Throughout the Contract | Valid | Permit granted on 23 March 2012 |
| Construction Noise Permit | GW-RW0215-12 | 15 April 2012 to 14 October 2012 | Expired; new permit granted | Permit granted on 26 March 2012 |
| Construction Noise Permit | GW-RW0790-12 | 30 October 2012 to 29 April 2013 | Valid | Permit granted on 18 October 2012 |
| Marine Dumping Permit | EP/MD/12-142 | 20 April 2012 to 30 July 2012 | Expired; new permit granted | Permit granted on 20 April 2012; for dredged sediment requiring Type 1 – Open Sea Disposal |



| Permit/ Licenses/ Notification | Reference | Validity Period | Status | Remarks |
|--------------------------------|--------------|------------------------------------|-----------------------------|---|
| Marine Dumping Permit | EP/MD/12-141 | 26 April 2012 to 25 May 2012 | Expired; new permit granted | Permit granted on 26 April 2012; for dredged sediment requiring Type 1 – Open Sea Disposal (Dedicated Site) or Type 2 – Confined Marine Disposal |
| Marine Dumping Permit | EP/MD/13-014 | 26 May 2012 to 25 June 2012 | Expired; new permit granted | Permit granted on 22 May 2012; for dredged sediment requiring Type 1 – Open Sea Disposal (Dedicated Site) or Type 2 – Confined Marine Disposal |
| Marine Dumping Permit | EP/MD/13-026 | 10 June 2012 to 31 July 2012 | Expired; new permit granted | Permit granted on 7 June 2012; for dredged sediment requiring Type 1 – Open Sea Disposal |
| Marine Dumping Permit | EP/MD/13-032 | 26 June 2012 to 25 July 2012 | Expired; new permit granted | Permit granted on 21 June 2012; for dredged sediment requiring Type 1 Open Sea Disposal (Dedicated Site) and Type 2 Confined Marine Disposal |
| Marine Dumping Permit | EP/MD/13-044 | 31 July 2012 to 31 December 2012 | Expired | Permit granted on 20 July 2012; for dredged sediment requiring Type 1 Open Sea Disposal |
| Marine Dumping Permit | EP/MD/13-045 | 1 August 2012 to 30 September 2012 | Expired | Permit granted on 20 July 2012; for dredged sediment requiring Type 1 Open Sea Disposal |
| Marine Dumping Permit | EP/MD/13-043 | 26 July 2012 to 25 August 2012 | Expired | Permit granted on 24 July 2012; for dredged sediment requiring Type 1 Open Sea Disposal (Dedicated Site) and Type 2 Confined Marine Disposal |



| Permit/ Licenses/ Notification | Reference | Validity Period | Status | Remarks |
|---|-------------------|--|---------|---|
| Marine Dumping Permit | EP/MD/13-057 | 26 August 2012 to 25 September 2012 | Expired | Permit granted on 15 August 2012; for dredged sediment requiring Type 1 Open Sea Disposal (Dedicated Site) and Type 2 Confined Marine Disposal |
| Chemical Waste Producer Registration | 5213-432-W3140-02 | Throughout the Contract | Valid | Registration granted on 15 June 2012 |





IMPLEMENTATION STATUS ON ENVIRONMENTAL MITIGATION MEASURES

The Contractor has implemented environmental mitigation measures and requirements as stated in the EIA Report, EM&A Manual, EP and FEP. The implementation status of the measures during the reporting period is summarised in the Implementation Schedule of Mitigation Measures (*Annex A*).

Status of required submissions under the EP during the reporting period is presented in *Table 3.1*.

| EP Condition | Submission | Date of Submission to EPD |
|----------------|---|---------------------------|
| Condition 1.11 | Notification on commencement of | 14 January 2011 |
| | construction of the Project | |
| Condition 2.3 | Submission of Updated EM&A Manual | 1 March 2011 |
| Condition 2.4 | Submission of Updated EM&A Programme | 1 March 2011 |
| Condition 3.1 | Notification on Management Organization of the Main Construction Company | 22 February 2011 |
| Condition 3.4 | Submission of Waste Disposal Plan (WDP) | 1 March 2011 |
| Condition 3.5 | Submission of Waste Management Plan (WMP) | 11 April 2011 |
| Condition 3.6 | Submission of Silt Curtain Deployment Plan for Jetting Operation | 9 August 2012 |
| Condition 3.6 | Submission of intensive water quality monitoring results | 19 October 2012 |
| Condition 5.1 | Submission of Baseline Marine Water Quality Monitoring Report (Final) | 18 April 2011 |
| | Submission of Updated Baseline Marine Water Quality Monitoring Report | 26 July 2012 |
| Condition 5.3 | Submission of Quarterly EM&A Summary Report – September to November 2012 | 2 January 2013 |
| Condition 5.3 | Submission of Monthly EM&A Report – December 2012 | 14 January 2013 |

Table 3.1Status of Required Submission

3





4 EM&A RESULTS

4.1 SITE INSPECTIONS & AUDITS

A monthly joint site inspection was conducted by representatives of the Contractor, the ET, CAPCO and the IEC on 30 January 2013. Locations inspected included the Co-located GRS area, the project site office compound, the temporary stockpiling area and the project store. There was no non-compliance recorded during the site inspection.

Environmental performance complied with environmental requirements and all necessary mitigation measures were properly implemented. No specific observation was identified from the site inspection.

The ET will keep track of the construction activities to confirm compliance of environmental requirements and the proper implementation of all necessary mitigation measures.

4.2 WATER QUALITY MONITORING

Since there was no dredging/jetting activities during this reporting period, no water quality monitoring was conducted during this reporting period.

4.3 WASTE MANAGEMENT

Wastes generated during this reporting period include mainly construction and demolition (C&D) materials (inert public fill and non-inert construction wastes) and sewage. Reference has been made to the Monthly Summary Waste Flow Table prepared by Leighton Contractors (Asia) Limited (*Annex B*). The quantities of different types of wastes are summarized in *Table 4.1* with reference to relevant handling records for this Project.



14 FEBRIJARY 2013

| | | | | Quant | tity | | | |
|--------------|------------------------|------------|-----------|---------------|-------------|-----------------------|------------------|------------------------|
| | C&D | C&D | Chemical | Recyclable | C&D | Sewage ^(f) | Marine S | ediment ^(g) |
| | Materials | Materials | Waste (c) | Materials (d) | Materials | - | | |
| | (inert) ^(a) | (non- | | | (Inert) Re- | | | |
| Month / Year | | inert) (b) | | | used (e) | | Type I (h) | Type II (i) |
| January 2013 | 0 tonnes | 13 tonnes | 0 kg | 2,020 kg | 0 tonnes | 200 m ³ | 0 m ³ | 0 m ³ |

Table 4.1Quantities of Different Wastes Generated during the Reporting Period

Notes:

(a) Inert C&D materials include concrete, rubble, earth, boulder, sand, tile, masonry and used bentonite and were disposed of at the Tuen Mun Area 38 Public Fill.

(b) Non-inert C&D materials after segregation were sent to WENT Landfill.

(c) A licensed waste collector has been engaged for the collection of chemical wastes for disposal or recycling at licensed facilities.

(d) Recyclable materials include metals, paper, cardboard, plastics, timber and others.

(e) Inert C&D materials recycled include broken concrete, materials reused in the First Phase Project and materials reused in other Projects.

(f) Sewage generated by toilets with holding tanks was collected and disposed of off-site at Pillar Point Sewage Treatment Works.

(g) Marine sediment generated from dredging activities by the Contractor (Wai Kee and Leighton).

(h) Type I sediments are disposed of at the South Cheung Chau Sea and East Ninepin Sea Sediment Disposal Area

(i) Type II sediments are disposed of at the Mud Pit V of East of Sha Chau Confined Marine Sediment Disposal facility

4.4 MARINE ECOLOGY MONITORING

Additional monitoring of the distribution and abundance of dolphins during the construction phase of the First Phase Project was completed in October 2012. The results of construction phase monitoring were reported in the *Fifteenth* to *Twentieth Monthly EM&A Report*.

Since there was no dredging/ jetting activities during this reporting month, no construction phase marine ecology monitoring was conducted during the reporting period.





5 ENVIRONMENTAL NON-CONFORMANCE

5.1 SUMMARY OF ENVIRONMENTAL NON-COMPLIANCE

No non-compliance of EIA/ EM&A/ EP/ legislative requirements was recorded during the reporting period.

5.2 SUMMARY OF ENVIRONMENTAL COMPLAINT

No complaint was received during the reporting period.

5.3 SUMMARY OF ENVIRONMENTAL SUMMON AND SUCCESSFUL PROSECUTION

No summons/ prosecution was received during the reporting period.



14



6 UPCOMING WORKS FOR THE NEXT REPORTING PERIOD

6.1 CONSTRUCTION ACTIVITIES FOR THE COMING MONTH

Works to be undertaken for the coming reporting period are summarized in *Table 6.1.*

Table 6.1Construction Works to Be Undertaken in the Coming Month

| Wo | ork to be taken |
|----|---|
| • | Preparation works for the commissioning of the co-located GRS |
| • | Continue backfilling for Gas Header |

Potential environmental impacts arising from the above construction activities are mainly associated with dust, noise, site runoff and waste management.

6.2 MONITORING SCHEDULE FOR THE COMING MONTHS

Since dredging and jetting activities in both PRC and Hong Kong waters were completed, no construction phase water quality or marine mammal monitoring is scheduled for the next reporting period. The monitoring programme has been reviewed and was considered as adequate to cater for the nature of works in progress.



CONCLUSIONS

7

This Twenty-third Monthly EM&A Report presents the findings of the EM&A activities undertaken during the period from 1 to 31 January 2013, in accordance with EM&A Manual and the requirements of EP-391/2010/A, FEP-01/391/2010/A and FEP-02/391/2010/A.

Since there was no dredging/ jetting activities during this reporting period, no construction phase water quality and marine mammal monitoring was deemed necessary and hence none was conducted during the reporting period. No exceedance of Action and Limit Levels of water quality was reported during the reporting period.

A monthly joint environmental site inspection was conducted in the reporting period. It confirmed that the environmental mitigation measures recommended in the EIA Report were properly implemented by the Contractor.

No non-compliance event was recorded during the reporting period.

No complaint and summons/prosecution was received during the reporting period.

The ET will keep track on the construction works to confirm compliance of environmental requirements and the proper implementation of all necessary mitigation measures.





Annex A

Implementation Schedule of Mitigation & Precautionary Measures

Annex A-1 Implementation Schedule for Environmental Protection Measures for the Black Point Gas Supply Project (First Phase)

| EIA Ref. | Environmental Protection Measures | Location/Duration of Measures/Timing of Completion of Measures | Implementation Agent | Relevant Legislation & Guidelines | Status |
|-------------|---|--|--|--|---|
| 1. Air Qual | ity Measures | · | • | | • |
| S4.8 | Dust control measures stipulated in the <i>Air Pollution Control</i> (<i>Construction Dust</i>) <i>Regulation</i> will be implemented during the construction of the GRS to control the potential fugitive dust emissions. | Land Site / During Construction | Contractor(s) | Air Pollution Control (Construction Dust) Regulation | ✓ |
| S4.8 | Site practices such as regular maintenance and checking of the diesel powered mechanical equipment will be adopted to avoid any black smoke emissions and to minimize gaseous emissions. | Land Site / During Construction | Contractor(s) | - | ✓ |
| S4.10 | EM&A in the form of site inspection and audit of dust generating activities. | Land Site / During Construction | Environmental Team (ET) & Independent Environmental Checker (IEC) | Environmental Impact Assessment Ordinance | ✓ |
| S4.10 | A commissioning test for heaters will be conducted to ensure the stack design, heater operation and the emission information adopted in the assessment is maintained. | Land Site / During Construction/ commissioning | CAPCO | - | N/A. Test to be conducted prior to commissioning. |
| S4.6, EP4.1 | The GRS shall be designed and operated in accordance with the following parameters: The maximum number of gas heaters shall not be more than seven, and no more than six gas heaters shall be operated simultaneously. The total amount of NOx and CO emissions emitted from the heaters in operation shall not be more than 8.22kg and 5.14kg per hour respectively; The stack height shall not be less than 15m above ground; The exhaust gas velocity of the gas heaters shall not be less than 10ms⁻¹ under full load operation; and The exhaust gas temperature of the gas heaters shall not be less than 280 °C under full load operation. | Land Site / During Design and Operation | CAPCO | - | N/A. To be checked during detailed engineering stage. |



| EIA Ref. | Environmental Protection Measures | Location/Duration of Measures/Timing of Completion of Measures | Implementation Agent | Relevant Legislation & Guidelines | Status |
|----------------|--|--|--|--|--|
| 2. Noise | · | - | | | |
| S5.7 | EM&A in the form of site inspection and audit of construction activities. | Land Site / During Construction | Environmental Team (ET) & Independent Environmental Checker (IEC) | Environmental Impact Assessment Ordinance | ✓ |
| 3. Water Q | | 1 | - | 1 | |
| S6 Annex 6A | Dredging/ jetting plants will be required to comply with the rates modelled in the EIA (<i>S6 Annex 6A</i> and <i>Annex 14A-2</i>) for the various activities assessed. | Marine works areas / During Construction | Contractor(s) and ET | - | N/A. No dredging/jetting during the reporting period. |
| S6.9 | Dredged marine mud will be disposed of in a gazetted marine disposal area in accordance with the <i>Dumping at Sea Ordinance</i> (<i>DASO</i>) permit conditions. | Dredged areas/ During Construction | Contractor(s) | Dumping at Sea Ordinance | N/A. No dredged marine mud during the reporting period. |
| S6.9 | Disposal vessels will be fitted with tight bottom seals in order to prevent leakage of material during transport. | Dredged areas/ During Construction | Contractor(s) | Dumping at Sea Ordinance | N/A. No dredging during the reporting period. |
| S6.9 | Barges will be filled to a level, which ensures that material does not spill over during transport to the disposal site and that adequate freeboard is maintained to ensure that the decks are not washed by wave action. | Dredged areas/ During Construction | Contractor(s) | - | N/A. No dredging during the reporting period. |
| S6.9 | After dredging, any excess materials will be cleaned from decks and exposed fittings before the vessel is moved from the dredging area. | Dredged areas/ During Construction | Contractor(s) | Dumping at Sea Ordinance | N/A. No dredging during the reporting period. |
| S6.9 | The contractor(s) will confirm that the works cause no visible foam, oil, grease, litter or other objectionable matter to be present in the water within and adjacent to the dredging site. | Dredged areas/ During Construction | Contractor(s) | - | ✓ |
| S6.9 | Monitoring and automation systems will be used to improve the crew's information regarding the various dredging parameters to improve dredging accuracy and efficiency. | Dredged areas/ During Construction | Contractor(s) | - | * |





| EIA Ref. | Environmental Protection Measures | Location/Duration of Measures/Timing of Completion of Measures | Implementation Agent | Relevant Legislation & Guidelines | Status |
|----------|--|--|-------------------------|--|---|
| S6.9 | Control and monitoring systems will be used to alert the crew to leaks or any other potential risks such as chemicals and oils. | Dredged areas/ During Construction | Contractor(s) | - | ✓ |
| S6.9 | When the dredged material has been unloaded at the disposal areas, any material that has accumulated on the deck or other exposed parts of the vessel will be removed and placed in the hold or a hopper. Under no circumstances will decks be washed clean in a way that permits material to be released overboard. | Dredged areas/ During Construction | Contractor(s) | Dumping at Sea Ordinance | N/A. No dredged material being disposed during the reporting period. |
| S6.9 | Dredgers will maintain adequate clearance between vessels and the seabed at all states of the tide and reduce operations speed to ensure that excessive turbidity is not generated by turbulence from vessel movement or propeller wash. | Dredged areas/ During Construction | Contractor(s) | - | N/A. No dredging during the reporting period. |
| S6.9 | Mitigation measures to be implemented during submarine pipeline installation activities are presented in <i>Annex 14A-2</i> . | Marine works areas / During Construction | Contractor(s) | - | N/A. No marine works during the reporting period |
| S6.9 | Channels, earth bunds or sand bag barriers will be provided on site to direct stormwater to silt removal facilities. The design of silt removal facilities (e.g. silt traps or sedimentation facilities) will make reference to the guidelines in <i>Appendix A1</i> of <i>ProPECC PN 1/94</i> . All drainage facilities and erosion and sediment control structures will be inspected on a regular basis and maintained to confirm proper and efficient operation at all times and particularly during rainstorms. Deposited silt and grit will be removed regularly. | Land Site / During Construction | Contractor(s) | ProPECC PN 1/94 TM standard under the WPCO | • |
| S6.9 | Earthworks to form the final surfaces will be followed up with surface protection and drainage works to prevent erosion caused by rainstorms. | Land Site / During Construction | Contractor(s) | - | N/A |
| S6.9 | Appropriate surface drainage will be designed and provided where necessary. | Land Site / During Construction | Contractor(s) | - | ✓ |
| S6.9 | The precautions to be taken at any time of year when rainstorms are likely together with the actions to be taken when a rainstorm is imminent or forecasted and actions to be taken during or after rainstorms are summarised in <i>Appendix A2</i> of <i>ProPECC PN 1/94</i> . | Land Site / During Construction | Contractor(s) | ProPECC PN 1/94 | N/A |





| EIA Ref. | Environmental Protection Measures | Location/Duration of Measures/Timing of Completion of Measures | Implementation Agent | Relevant Legislation & Guidelines | Status |
|----------|---|---|-------------------------|--|---|
| S6.9 | Oil interceptors will be provided in the drainage system where necessary and regularly emptied to prevent the release of oil and grease into the storm water drainage system after accidental spillages. | Land Site / During Construction | Contractor(s) | - | N/A |
| S6.9 | Temporary and permanent drainage pipes and culverts provided to facilitate runoff discharge will be adequately designed for the controlled release of storm flows. | Land Site / During Construction | Contractor(s) | - | Image: A start of the start of |
| S6.9 | The temporary diverted drainage will be reinstated to the original condition when the construction work has finished or when the temporary diversion is no longer required. | Land Site / During Construction | Contractor(s) | - | N/A |
| S6.9 | During the early stages of work, portable chemical toilets will be used and the effluent will either be shipped offsite or be disposed of at sewage treatment work (STW) at BPPS. | All facilities / During Construction | Contractor(s) | - | ✓. Toilets with holding tanks have been provided. Portable chemical toilets will be provided. |
| S6.9 | Debris and refuse generated on-site will be collected, handled and disposed of properly to avoid entering the nearby WSRs. Stockpiles of cement and other construction materials will be kept covered when not being used. | All facilities / During Construction | Contractor(s) | - | ✓ |
| S6.9 | Oil leakage or spillage will be contained and clean up immediately. Waste oil will be collected and stored for recycling or disposal, in accordance with the <i>Waste Disposal Ordinance</i> . | All facilities / During Construction | Contractor(s) | Waste Disposal Ordinance | ✓ |
| S6.10 | Water quality monitoring shall be undertaken for suspended solids, salinity, turbidity, and dissolved oxygen. If exceedances occur due to dredging/ jetting activities, event and action plan shall be adopted. | Designated monitoring stations as defined in EM&A Manual/Construction period for dredging/ jetting works | ET | Environmental Impact Assessment Ordinance | N/A. No dredging/jetting during the reporting period. |
| S6.9 | The surface runoff from the GRS should be connected to a storm water channel via a grit and oil interceptor. These grit and oil interceptors will be regularly cleaned and maintained in good working condition. Trapped oil and grease should be disposed of periodically by waste collection contractor using a suitable liquid waste collection vehicle | GRS/ During Operation | САРСО | - | ✓ |





| EIA Ref. | Environmental Protection Measures | Location/Duration of Measures/Timing of Completion of Measures | Implementation Agent | Relevant Legislation & Guidelines | Status |
|------------|---|--|-------------------------|--|--------|
| S6.9 | Any oil leakage or spillage will be contained and cleaned up immediately. | GRS/ During Operation | САРСО | - | ✓ |
| S6.9 | Waste oil will be collected and stored for recycling or disposal in accordance with the <i>Waste Disposal Ordinance</i> . | GRS/ During Operation | САРСО | Waste Disposal Ordinance | ✓ |
| 4. Waste M | 0 | | | | |
| S7.5 | The Contractor shall identify a coordinator/ approved personnel for implementing standard site practices and managing wastes. The waste coordinator shall implement the Waste Management Plan which specifies procedures such as a recording system to facilitate tracking of loads and protocols for the maintenance of records of the quantities of wastes generated, recycled and disposed. Responsibilities also include arrangements for collection and effective disposal of wastes to appropriate facilities. | Contract mobilisation / During construction | Contractor(s) | - | * |
| S7.5 | The Contractor shall apply for and obtain the appropriate licenses for the disposal of public fill, chemical waste and effluent discharges. A trip ticket system (TTS) for the removal of C&D materials from the site to the designated disposal facility will be implemented. | Contract mobilisation / During construction | Contractor(s) | Waste Disposal (Chemical Waste) (General) RegulationCode of Practice on the Packaging, Labelling and Storage of Chemical WastesDEVB TC(W) No. 6/2010, Trip-ticket System for Disposal of Construction and Demolition MaterialWater Pollution Control Ordinance | ✓ |



| EIA Ref. | Environmental Protection Measures | Location/Duration of Measures/Timing of Completion of Measures | Implementation Agent | Relevant Legislation & Guidelines | Status |
|----------|---|--|-------------------------|--|--------|
| S7.5 | A 'chit' ticket system (TTS) for the disposal of C&D materials will be implemented. | Contract mobilisation / During construction | Contractor(s) | Waste Disposal (Charges for Disposal of Construction Waste) Regulation | ✓ |
| S7.5 | No waste shall be burnt on site. Wastes shall be collected by licensed waste haulier and be disposed of at licence sites. | Land site/ During construction | Contractor(s) | Air Pollution Control Ordinance | * |
| S7.5 | Rock and soil may be excavated from site formation works and that will be reused as fill material for the Project as far as practicable. | Land site / During construction | Contractor(s) | WBTC No. 2/93, Public Dumps | * |
| S7.5 | Material shall be reused on site as far as practicable, including formwork plywood, topsoil and excavated material. | Land site / During construction | Contractor(s) | WBTC 32/92, The Use of Tropical Hard Wood on Construction Site | * |
| S7.5 | C&D materials will be sorted on site into inert waste (public fill) and non-inert waste (construction waste). Public fill will be disposed of at public fill reception facilities (e.g. Tuen Mun Area 38 or other locations as agreed with CEDD). Construction waste, such as timber, paper, plastics and general refuse, cannot be reused and need to be disposed of at the West New Territories (WENT) Landfill. | Land site / During construction | Contractor(s) | - | * |
| S7.5 | The site and surroundings shall be kept tidy and litter free. Waste storage area shall be properly cleaned and shall not cause windblown litter and dust nuisance. | All areas / During construction | Contractor(s) | WBTC Nos. 6/2002 and 6/2002A, Enhanced Specification for Site Cleanliness and Tidiness. Works Bureau, Hong Kong SAR Government | * |
| S7.5 | Stockpiled material shall avoid vegetated areas. | Land site / During construction | Contractor(s) | | ✓ |





| EIA Ref. | Environmental Protection Measures | Location/Duration of Measures/Timing of Completion of Measures | Implementation Agent | Relevant Legislation & Guidelines | Status |
|----------|--|--|-------------------------|---|--------|
| S7.5 | Stockpiles shall be covered by tarpaulins and/or watered as needed. | Land site / During construction, particularly dry season | Contractor(s) | Air Pollution Control (Construction Dust) Regulation | * |
| S7.5 | Storage of material on site shall be kept to a minimum. Construction materials shall be planned and stocked carefully to reduce amount of waste generated and avoid unnecessary generation of waste. | All areas / During construction | Contractor(s) | - | * |
| S7.5 | Use of reusable non-timber formwork to reduce the amount of C&D materials | All areas / During construction | Contractor(s) | Works Branch Technical Circular (WBTC) No. 32/92, The Use of Tropical Hard Wood on Construction Site | ✓ |
| S7.5 | Prior to disposal of construction waste, wood, steel and other metals will be separated to the extent practical, for re-use and/or recycling to reduce the quantity of waste to be disposed of to landfill | All areas / During construction | Contractor(s) | - | * |
| S7.5 | Wheel washing facilities shall be used by all trucks leaving the site to prevent the transfer of mud onto public roads. | Site entrances and exits / During construction | Contractor(s) | Air Pollution Control (Construction Dust) Regulation | • |
| S7.5 | Any unused chemicals and those with remaining functional capacity shall be recycled to the extent practical. | Land site / During construction | Contractor(s) | - | ✓ |
| S7.5 | Temporary storage areas for general refuse shall be enclosed or contained to avoid environmental impacts. | All areas / During construction | Contractor(s) | WBTC Nos. 6/2002 and 6/2002A, Enhanced Specification for Site Cleanliness and Tidiness. | • |





| EIA Ref. | Environmental Protection Measures | Location/Duration of Measures/Timing of Completion of Measures | Implementation Agent | Relevant Legislation & Guidelines | Status |
|----------|---|--|-------------------------|---|--|
| S7.5 | Sufficient dustbins shall be provided for storage of waste. Wastes shall be timely cleared and shall be disposed of to the nearest licensed facility. | All areas / During construction | Contractor(s) | WBTC Nos. 6/2002 and 6/2002A, Enhanced Specification for Site Cleanliness and Tidiness. | ✓ |
| S7.5 | Waste oils, chemicals or solvents shall not be disposed of to drain. Drainage systems, sumps and oil interceptors shall be cleaned and maintained regularly. | All facilities / During construction | Contractor(s) | - | * |
| S7.5 | Standard site practice shall be implemented to avoid waste generation and promote waste minimisation. | All facilities / During construction | Contractor(s) | - | ✓ |
| S7.5 | Waste materials such as paper, metal, timber and waste oil shall be recycled as far as practicable. Different types of waste shall be segregated and stored of in different containers, skips or stockpiles to enhance reuse or recycling of material and their proper disposal. Recycling bins will be provided at strategic locations to facilitate recovery of aluminium can and waste paper from the site. | Land Site / During construction | Contractor(s) | ETWBTC No. 33/2002, Management of Construction and Demolition Material Including Rock | * |
| S7.5 | C&D materials will be wetted as quickly as possible to the extent practice after filling to reduce the potential dust and water quality impacts of site formation works | All facilities / During construction | Contractor(s) | - | ✓ |
| S7.5 | Dredged marine mud shall be disposed of in marine disposal sites designated by the Marine Fill Committee (MFC) and under the requirements of the <i>Dumping at Seas Ordinance</i> . | Dredging / During construction | Contractor(s) | Dumping at Sea Ordinance | N/A. No disposal of dredged marine mud during the reporting period. |
| S7.5 | Waste containers shall be in good condition and fitted with lids or covers to prevent waste from escaping or the ingress of water. Waste containers shall be in a secure area on hardstanding. | All facilities / During construction | Contractor(s) | WBTC Nos. 6/2002 and 6/2002A, Enhanced Specification for Site Cleanliness and Tidiness. | * |





| EIA Ref. | Environmental Protection Measures | Location/Duration of Measures/Timing of Completion of Measures | Implementation Agent | Relevant Legislation & Guidelines | Status |
|----------|--|---|-------------------------|--|--------|
| S7.5 | Proper storage and site practices shall be adopted to reduce the potential for damage or contamination of construction materials. | All facilities / During construction | Contractor(s) | - | ✓ |
| S7.5 | Plan and stock construction materials carefully to reduce amount of waste generated and avoid unnecessary generation of waste | All facilities / During construction | Contractor(s) | - | ✓ |
| S7.5 | Emergency equipment to deal with any spillage or fire shall be kept on site. | All facilities / During construction | Contractor(s) | Waste Disposal (Chemical Waste) (General) Regulation Code of Practice on the Packaging, Labelling and Storage of Chemical Wastes | * |
| S7.5 | Suitable chemical waste storage areas shall be formed at the works site for temporary storage pending collection. Chemical wastes shall be separated for special handling and shall be disposed of via a licensed waste collector at appropriate licensed treatment facility, e.g. the Chemical Waste Treatment Centre at Tsing Yi. | Land site/ Chemical Waste Treatment Centre at Tsing Yi/ During construction | Contractor(s) | Waste Disposal (Chemical Waste) (General) Regulation Code of Practice on the Packaging, Labelling and Storage of Chemical Wastes | • |
| S7.5 | Containers used for storage of chemical waste shall be: Maintained in good condition and clearly labelled in both English and Chinese; Suitable for the substance they are holding, resistant to corrosion, and securely closed; and Capacity of less than 450 L unless the specifications have been approved by the EPD. | All facilities / During construction | Contractor(s) | Waste Disposal (Chemical Waste) (General) Regulation Code of Practice on the Packaging, Labelling and Storage of Chemical Wastes | ✓ |





| EIA Ref. | Environmental Protection Measures | Location/Duration of Measures/Timing of Completion of Measures | Implementation Agent | Relevant Legislation & Guidelines | Status |
|----------|---|--|-------------------------|--|--------|
| S7.5 | Storage areas for chemical waste shall: Be clearly labelled and used solely for the storage of chemical waste; Be enclosed on at least 3 sides; Have adequate ventilation; Be arranged so that incompatible materials are appropriately separated Have an impermeable floor and bunding, of capacity to accommodate 110% of the volume of the largest container or 20% by volume of the chemical waste stored in that area, whichever is the greatest; and Be covered to prevent rainfall from entering | All facilities / During construction | Contractor(s) | Waste Disposal (Chemical Waste) (General) Regulation Code of Practice on the Packaging, Labelling and Storage of Chemical Wastes | • |
| S7.5 | Leaking containers shall be contained and removed from site as soon as is reasonably practicable. | All facilities / During construction | Contractor(s) | Waste Disposal (Chemical Waste) (General) Regulation Code of Practice on the Packaging, Labelling and Storage of Chemical Wastes | * |
| S7.5 | Training shall be provided to site personnel in proper waste management and chemical handling procedures, the concepts of site cleanliness and appropriate waste management procedures, including waste reduction, reuse and recycling. | All facilities / During construction | Contractor(s) | - | * |
| S7.5 | EM&A of waste handling, storage, transportation, disposal procedures and documentation through the site inspection and audit programme shall be undertaken. Waste flow tables (WFT) will be used as a recording system to document the amount of waste generated, recycled and disposed of (including the disposal sites). | All facilities / During construction | ET and IEC | - | * |





| EIA Ref. | Environmental Protection Measures | Location/Duration of Measures/Timing of Completion of Measures | Implementation Agent | Relevant Legislation & Guidelines | Status |
|-------------|--|--|-------------------------|--------------------------------------|--|
| S7.5 | Appropriate measures to reduce windblown litter and dust transportation of waste by either covering trucks or by transporting wastes in enclosed containers. | All facilities / During construction | Contractor(s) | - | • |
| 5. Marine l | Ecology (Marine Mammals) | · | | | |
| S8.8 | The vessel operators will be required to control and manage all effluent from vessels | Marine works area / During construction | Contractor(s) and ET | - | ~ |
| S8.8 | A policy of no dumping of rubbish, food, oil, or chemicals will be strictly enforced. This will also be covered in the contractor briefings | Marine works area / During construction | Contractor(s) and ET | - | √ |
| S8.8 | All vessel operators working on the Project construction phase will be given a briefing, alerting them to the possible presence of dolphins in the area, and the guidelines for safe vessel operation in the presence of cetaceans. If high speed vessels are used by the contractors, they will be required to slow to 10 knots when passing through a high density dolphin area (Sha Chau and Lung Kwu Chau) | Marine works area / During construction | Contractor(s) and ET | - | ✓ |
| S8.8 | The vessel operators engaged during the construction phase will be required to use predefined and regular routes, as these will become known to dolphins using these waters | Marine works area / During construction | Contractor(s) and ET | - | ✓ |
| S8.8 | A marine mammal exclusion zone within a radius of 250 m from dredgers/ jetting machine will be implemented during the construction phase. Qualified observer(s) will scan the 250 m- exclusion zone for at least 30 minutes prior to the start of dredging. If cetaceans are observed in the exclusion zone, dredging/ jetting will be delayed until they have left the area. As per previous practice in Hong Kong, should cetaceans move into the works area during dredging/ jetting, it is considered that cetaceans will have acclimatised themselves to the works therefore cessation of dredging is not required | Works areas along the pipeline route / During Dredging/ Jetting for the Gas Pipeline Installation | Contractor(s) and ET | - | N/A. No dredging/jetting during the reporting period. |





| EIA Ref. | Environmental Protection Measures | Location/Duration of Measures/Timing of Completion of Measures | Implementation Agent | Relevant Legislation & Guidelines | Status |
|--------------|--|--|---------------------------|--------------------------------------|---|
| 58.8 | Except for the pipeline section along Urmston Road, dredging/ jetting works shall be restricted to a daily maximum of 12 hours with daylight operations. Because of marine traffic constraints, dredgers/ jetting machine may need to operate 24 hours on the pipeline section which crosses the Urmston Road channel off Black Point enabling completion in the shortest possible time | Works areas along the pipeline route / During Dredging/ Jetting for the Gas Pipeline Installation | Contractor(s) and ET | - | N/A. No dredging/jetting during the reporting period. |
| 58.8 | Monitoring will be conducted for the distribution and abundance of dolphins during the construction and post-construction phase of the project. Three months of pre-construction dolphin monitoring will also be conducted. The protocols for this will be agreed with AFCD in advance. | Marine works areas / Pre- construction, during construction and post- construction | CAPCO | - | N/A. No dredging/jetting during the reporting period. Construction phase monitoring completed. |
| 6. Fisheries | 5 | | | | |
| S9.10 | Geophysical survey will be conducted during the pre-construction and post-construction of pipeline works to confirm the seabed would be reinstated to its original level. | Pre-construction and Post- construction after pipeline works | ET | - | ✓. Pre-construction phase geophysical survey completed. |
| 7. Landsca | pe & Visual | • | | | |
| S10.5.11 | Site hoardings to be compatible with surrounding landscape. | Land site / During Construction | Contractor(s) | - | ✓ |
| S10.5.11 | The tree requiring removal is to be compensated in accordance with relevant government guidelines | Land site / During Construction | Contractor(s) | - | N/A. To be implemented. |
| S10.6.13 | The colours of the proposed GRS should be selected to complement the existing industrial surroundings. | Land site / Pre-Construction (Detail Design) | Contractor(s) | - | N/A. To be checked. |
| 8. Cultural | Heritage | | | | |
| | ion measures were specified in the EIA report as no sites of terrestrial or r | narine archaeological potential a | are located in the Projec | t Area. | |
| 0 | * * | · · · | , | | |
| 9. Hazard t | o Life | | | | |





| EIA Ref. | Environmental Protection Measures | Location/Duration of Measures/Timing of Completion of Measures | Implementation Agent | Relevant Legislation & Guidelines | Status |
|----------|---|--|-------------------------|--------------------------------------|--|
| EP3.12 | The first major piece of equipment in the GRS for connecting the offshore pipeline shall be an Emergency Shutdown (ESD) valve, which can be closed in order to isolate the GRS from the source of gas in the event of an emergency | Land site / Pre-Construction (Detail Design) | САРСО | | N/A. To be checked during detailed engineering design. |

Remark:

- ✓ Compliance of Mitigation Measures
- <> Compliance of Mitigation but need improvement
- x Non-compliance of Mitigation Measures
- ▲ Non-compliance of Mitigation Measures but rectified by Leighton Contractors (Asia) Limited
- Δ Deficiency of Mitigation Measures but rectified by Leighton Contractors (Asia) Limited
- N/A Not Applicable in Reporting Period



| Annex A-2 | Summary of Mitigation Measures a | during the Dredging/ Jetting Activities for this Project |
|-----------|----------------------------------|--|
|-----------|----------------------------------|--|

| Marine Work Location (Zone) | Marine Work & Plant Type | No. of Plant | Specific Mitigation Measures | Status |
|---|---------------------------------------|--------------|--|---|
| Gas Pipeline – Shore Approach (KP 4.89 – KP 4.78) | Dredging by Closed Grab Dredger | 1 | Grab dredging speed shall be no more than 57 m per day or 4.75 m per hour, whichever is less. Silt curtain(s) will be installed during grab dredging operations along this pipeline section *. | N/A. No dredging during the reporting period. |
| Gas Pipeline – Black Point to Urmston Road (KP 4.78 – KP 2.52) | Trenching by Jetting Machine | 1 | Jetting speed shall be no more than 360 m per day or 30 m per hour, whichever is less. Silt curtain(s) will be installed along the marine works areas during jetting operations for the installation of this pipeline section *. The extent of silt curtain(s) installation will be determined based on site condition (e.g. bathymetry of the works area) and navigation safety considerations. Details of the design and implementation of the silt curtain(s) will be developed before construction and verified by the Independent Environmental Checker (IEC) and agreed with EPD. Should non-compliance occur at the respective impact station during water quality monitoring, the use of additional mitigation measures will be examined by the ET and the IEC, discussed with the Contractor, EPD and CAPCO. | N/A. No jetting during the reporting period. |
| Gas Pipeline – across Urmston Road (KP 2.52 – KP 0.73) | Dredging by Closed Grab Dredger | 1 | Grab dredging speed shall be no more than 57 m per day or 2.5 m per hour, whichever is less. Should non-compliance occur at the respective impact station during water quality monitoring, the use of additional mitigation measures, such as cage-type silt curtain, will be examined by the ET and the IEC, discussed with the Contractor, EPD and CAPCO *. | N/A. No dredging during the reporting period |
| Gas Pipeline – from Urmston Road to HKSAR boundary (KP 0.73 – KP 0) | Trenching by Jetting Machine | 1 | Jetting speed shall be no more than 360 m per day or 30 m per hour, whichever is less. Should non-compliance occur at the respective impact station during water quality monitoring, the use of additional mitigation measures will be examined by the ET and the IEC, discussed with the Contractor, EPD and CAPCO *. | N/A. No jetting during the reporting period. |

* Details of silt curtain installation shall be submitted to the IEC for verification prior to the commencement of dredging/jetting works.

Remark:

- ✓ Compliance of Mitigation Measures
- <> Compliance of Mitigation but need improvement
- x Non-compliance of Mitigation Measures
- ▲ Non-compliance of Mitigation Measures but rectified by Contractor
- Δ Deficiency of Mitigation Measures but rectified by Contractor
- N/A Not Applicable in Reporting Period





Annex B

Waste Flow Table

Leighton Contractors (Asia) Ltd

CONTRACT NO. PO4500641608 BLACK POINT GAS SUPPLY PROJECT - M2554

Waste Flow Table Year: 2013

| | Actual Quantities of Inert Construction Waste Reused/Recycled | | | | Actual Qua | ntities of Con | struction Was | te Recycled | | | Actual Q | uantities of Disp | of Disposed Material | | | |
|----------------|--|-----------------------|--|--------------------|-------------------|------------------------------------|----------------------------------|-------------|---------------------|---|----------|--|---|--------------------------------------|--|--|
| Month | Broken Concrete ¹ Recycled | Re-used in Project | Re-used in Other Projects ² | Metals Recycled | Paper Recycled | Cardboard Packaging Recycled | Plastic ³ Recycled | Timber | Others ⁴ | Chemical Waste ⁵ to Licensed Facilities | | Inert Construction Waste ⁶ to | Type 1 Sea Mud to Open Sea Disposal | Construction Waste to Landfill | | |
| | | | | | | | | | | Liquid | Solid | Public Fill | Site | | | |
| | (tonnes) | (tonnes) | (tonnes) | (kg) | (kg) | (kg) | (kg) | (kg) | (nos.) | (litres) | (kg) | (tonnes) | (cub. m) | (tonnes) | | |
| Jan | 0 | 0 | 0 | 0 | 523 | 1190 | 307 | 0 | 0 | 0 | 0 | 0.00 | 0 | 12.6 | | |
| Feb | | | | | | | | | | | | | | | | |
| Mar | | | | | | | | | | | | | | | | |
| Q1 total | 0 | 0 | 0 | 0 | 523 | 1190 | 307 | 0 | 0 | 0 | 0 | 0 | 0 | 12.6 | | |
| Apr | | | | | | | | | | | | | | | | |
| Мау | | | | | | | | | | | | | | | | |
| Jun | | | | | | | | | | | | | | | | |
| Q2 total | 0 | 0 | 0 | 0 | 0 | 0 | 0 | 0 | 0 | 0 | 0 | 0 | 0 | 0 | | |
| Jul | | | | | | | | | | | | | | | | |
| Aug | | | | | | | | | | | | | | | | |
| Sep | | | | | | | | | | | | | | | | |
| Q3 total | 0 | 0 | 0 | 0 | 0 | 0 | 0 | 0 | 0 | 0 | 0 | 0 | 0 | 0 | | |
| Oct | | | | | | | | | | | | | | | | |
| Nov | | | | | | | | | | | | | | | | |
| Dec | | | | | | | | | | | | | | | | |
| Q4 total | 0 | 0 | 0 | 0 | 0 | 0 | 0 | 0 | 0 | 0 | 0 | 0 | 0 | 0 | | |
| Grand total | 0 | 0 | 0 | 0 | 523 | 1190 | 307 | 0 | 0 | 0 | 0 | 0.00 | 0.00 | 12.6 | | |

Note / Definition:

1. Broken concrete for recycling into aggregates (eg Tuen Mun Area 38).

2. Other projects include third-parties (eg quarries).

3. Plastic refers to plastic bottles/containers, plastic sheets/foam from packaging material.

4. Examples of other waste recycled may include tyres and computer equipment

5. Chemical waste is split into 2 components: liquid waste (eg spent lubricating oil) and solid waste (eg spent batteries).

6. Inert construction waste is also known as public fill. It includes, for example, concrete, rubble, earth, boulder, sand, tile, masonry and used bentonite.

