

**AUES JOB NO.: TCS00715/14** 

TUEN MUN - CHEK LAP KOK LINK **CONTRACT NO. HY/2013/12 –** NORTHERN CONNECTION TOLL PLAZA AND ASSOCIATED WORKS

42<sup>ND</sup> MONTHLY ENVIRONMENTAL MONITORING AND AUDIT (EM&A) REPORT - APRIL 2018

PREPARED FOR CRBC AND KADEN JOINT VENTURE

**Prepared By Certified By Date** Reference No.

9 May 2018 TCS00715/14/600/R0425v2

> Ben Tam (Environmental Consultant) (Environmental Team Leader)

Z:\Jobs\2014\TCS00715(HY-2013\_12)\600\Monthly EM&A Report\2018\April 2018\R0425v2.docx



Ref.: HYDHZMBEEM00\_0\_6491L.18

14 May 2018

AECOM

By Fax (2293 6300) and By Post

Supervising Officer Representative's Office No. 8 Mong Fat Street, Tuen Mun, New Territories, Hong Kong

Attention: Mr. Albert Yu

Dear Mr. Yu,

Re: Agreement No. CE 48/2011 (EP)
Environmental Project Office for the
HZMB Hong Kong Link Road, HZMB Hong Kong Boundary Crossing

Facilities, and Tuen Mun-Chek Lap Kok Link – Investigation

Contract No. HY/2013/12 TM-CLKL Northern Connection Toll Plaza and Associated Works
42<sup>nd</sup> Monthly EM&A Report for April 2018 (EP-354/2009/D)

Reference is made to the Monthly Environmental Monitoring and Audit (EM&A) Report (April 2018) (AUES reference: TCS00715/14/600/R0425v2 dated 9 May 2018) certified by the ET Leader and provided to us via e-mail on 11 May 2018.

Please be informed that we have no adverse comments on the captioned Report. We write to verify the captioned submission in accordance with Condition 4.4 of EP-354/2009/D.

Thank you for your attention. Please do not hesitate to contact the undersigned or the ENPO Leader Mr. Y. H. Hui should you have any queries.

Yours sincerely,

Farffen Beorf

F. C. Tsang

Independent Environmental Checker

Tuen Mun - Chek Lap Kok Link

C.C.

HyD - Mr. Stephen Chan (By Fax: 3188 6614) HyD - Mr. Vico Cheung (By Fax: 3188 6614) AECOM - Mr. Conrad Ng (By Fax: 3922 9797) AUES - Mr. T. W. Tam (By Fax: 2959 6079)

CRBC - Kaden JV - Mr. John Wong (By Fax: 2253 8399)

Internal: DY, YH, TMC, ENPO Site

Q:\Projects\HYDHZMBEEM00\02\_Proj\_Mgt\02\_Corr\2018\HYDHZMBEEM00\_0\_6491L.18.docx



#### **EXECUTIVE SUMMARY**

ES01 This is the 42<sup>nd</sup> Monthly EM&A Report presenting the monitoring results and inspection findings for the period from 1 to 30 April 2018 (hereinafter 'the Reporting Period').

#### SUMMARY OF EM&A ACTIVITIES FOR THE REPORTING PERIOD

ES02 The EM&A activities conducted in the Reporting Period are summary in below:-

- 24-hours TSP of Air Quality Monitoring –**50 events**
- 1-hour TSP of Air Quality Monitoring 150 events
- Cultural Heritage Inspection 4 events
- Landfill Gas Monitoring 23 days
- Landscape & Visual Monitoring 4 events
- Environmental Site Inspection 4 events

#### BREACH OF ACTION AND LIMIT (A/L) LEVELS

ES03 In the Reporting Period, 1 Action Level exceedance of 1-hour TSP was recorded at ASR5 on 13 April 2018 according to the measurement results by the ET of Contract HY/2012/08. Investigation report (IR) for the exceedance was prepared by the ET and endorsed by IEC and the IRs revealed that the exceedance was not project related. The endorsed investigation report is included in this monthly EM&A Report. The summary of breach of air quality performance is shown below.

Empironmental	Manitanina	Manitarina Astian Limit		Event & Action		
Environmental Aspect	Monitoring Parameters	Action Level	Limit Level	NOE Issued	Investigation	Corrective Actions
A in Oughier	1-hour TSP	1	0	1	1	NA
Air Quality	24-hour TSP	0	0	0	0	NA

- ES04 No noise complaints were received in the Reporting Period.
- ES05 Landfill gas monitoring was conducted at the TD1 and Lung Mun Road works area in this reporting month by the Safety Officer. The monitoring results shown no exceedances were triggered.
- ES06 Site inspection for landscape and visual was conducted on weekly basis by the Landscape Architect to ensure the compliance with the intended aims of the mitigation measures. Most of the landscape works such as planting was not yet commenced.

#### SITE INSPECTION

- ES07 In the Reporting Period, joint site inspection by the RE, ET and the Contractor was carried out on 3<sup>rd</sup>, 10<sup>th</sup>, 17<sup>th</sup> and 24<sup>th</sup> April 2018 and the IEC has attended the joint site inspection on 3<sup>rd</sup> and 24<sup>th</sup> April 2018. No non-compliance was recorded during the site inspection but 4 observations and 4 reminders were recorded.
- ES08 Inspection for Pitcher Plants of ecology and grave of culture heritage were also carried out during the weekly site inspection. It was observed that the transplanted pitcher plants were properly protected. Establishment period for the pitcher plants was completed at the end of September 2016 and the final pitcher plants report was submitted to AFCD on early December 2016. Since then only the integrity of the protection fence was checked to fulfil the EIA requirement.

#### **ENVIRONMENTAL COMPLAINT**

ES09 In the Reporting Period, no environmental complaint was received.

#### Contract No. HY/2013/12

Tuen Mun - Chek Lap Kok Link - Northern Connection Toll Plaza and Associated Works  $42^{nd}$  Monthly Environmental Monitoring and Audit (EM&A) Report – April 2018



ES10 The statistical summary of environmental complaints is summarized in the following table.

Departing Devied	<b>Environmental Complaint Statistics</b>		
Reporting Period	Frequency	Cumulative	
Since the Contract commencement	10	10	
April 2018	0	10	

#### NOTIFICATION OF SUMMONS AND SUCCESSFUL PROSECUTIONS

ES11 No environmental summons or successful prosecutions were recorded in the Reporting Period.

#### REPORTING CHANGE

ES12 No reporting changes were made in the Reporting Period.

#### **FUTURE KEY ISSUES**

- ES13 During the wet season, muddy water or other water pollutants from site surface runoff into the public areas will be key environment issue. Special attention should be paid on the water quality mitigation measures to prevent surface runoff flow to public area.
- ES14 Although in wet season, air quality mitigation measures such as watering of site area for 12 times per day and covering of exposed slopes should be fully implemented to reduce construction dust impact as recommended in the EMIS.
- ES15 It was reminded that good housekeeping practice should be maintained. Mosquito control measures should be properly implemented to prevent mosquito breeding on site especially after rain.



#### TABLE OF CONTENTS

1	INTROD	UCTION				1
	1.1	CONTRACT BACKGROUND				1
	1.2	REPORT STRUCTURE				1
2	CONTRA ENVIRO 2.1 2.2 2.3	CT ORGANIZATION NMENTAL SUBMISSIONS CONTRACT ORGANIZATION CONSTRUCTION PROGRESS SUMMARY OF ENVIRONMENTA	AND  AL SUBM	CONSTRUCTION	PROGRESS	2 2 2 2 2
3	3.1 3.2 3.3 3.4 3.5 3.6 3.7 3.8	RY OF IMPACT MONITORI GENERAL AIR QUALITY MONITORING MONITORING LOCATION MONITORING FREQUENCY MONITORING EQUIPMENT DERIVATION OF ACTION/LIMIT OTHER ENVIRONMENTAL ASPL MONITORING SCHEDULE	Γ ( <b>A</b> /L) L		THE CONTRA	CT 3 3 3 3 4 5 6
4	<b>AIR QUA</b> 4.1 4.2 4.3 4.4	LITY MONITORING GENERAL AIR QUALITY MONITORING RI ACTION AND LIMIT (A/L) LEV AIR QUALITY EXCEEDANCE IN	ELS EXC	EEDANCE		<b>7</b> 7 7 7
5	<b>ECOLOG</b> 5.1 5.2	GY MONITORING GENERAL PITCHER PLANTS INSPECTION				<b>8</b> 8 8
6	<b>CULTUR</b> 6.1 6.2	<b>AL HERITAGE</b> GENERAL GRAVE INSPECTION				<b>9</b> 9 9
7	<b>LANDSC</b> 7.1 7.2	<b>APE AND VISUAL</b> GENERAL LANDSCAPE AND VISUAL INSP	PECTION			10 10 10
8	<b>LANDFII</b> 8.1 8.2	LL GAS HAZARD MONITO GENERAL LANDFILL GAS MONITORING I				<b>11</b> 11 12
9	<b>WASTE N</b> 9.1 9.2	MANAGEMENT GENERAL WASTE MANAGEME RECORDS OF WASTE QUANTIT				13 13 13
10	<b>INSPECT</b> 10.1	TION AND AUDIT SITE INSPECTION				<b>14</b> 14
11	<b>ENVIRO</b> 11.1	NMENTAL COMPLAINT AN ENVIRONMENTAL COMPLAINT				<b>16</b> 16
12	<b>IMPLEM</b> 12.1 12.2 12.3	ENTATION STATUS OF MI' GENERAL REQUIREMENTS TENTATIVE CONSTRUCTION A KEY ENVIRONMENTAL ISSUES	CTIVITIE	S IN THE COMING MONTH		17 17 17 18
13	CONCLU 13.1 13.2	SIONS AND RECOMMEND CONCLUSIONS RECOMMENDATIONS	OATION:	S		<b>19</b> 19 19



#### LIST OF TABLES

TABLE 2-1	STATUS OF ENVIRONMENTAL LICENSES AND PERMITS OF THE CONTRACT
TABLE 3-1	AIR QUALITY MONITORING STATIONS UNDER THE CONTRACT
TABLE 3-2	ENHANCED TSP MONITORING PLAN – CONSTRUCTION PHASE
TABLE 3-3	ACTION AND LIMIT LEVELS FOR IMPACT AIR QUALITY MONITORING
TABLE 4-1	SUMMARY OF AIR QUALITY MONITORING EXCEEDANCE
Table 8-1	LANDFILL GAS MONITORING ZONE
TABLE 8-2	SUMMARY OF LANDFILL GAS MEASUREMENT RESULTS
Table 9-1	SUMMARY OF QUANTITIES OF INERT C&D MATERIALS
TABLE 9-2	SUMMARY OF QUANTITIES OF C&D WASTES
Table 10-1	SITE OBSERVATIONS FOR THE CONTRACT
TABLE 10-2	OUTSTANDING ITEMS IN SITE INSPECTION OF PREVIOUS REPORTING PERIOD
Table 11-1	STATISTICAL SUMMARY OF ENVIRONMENTAL EXCEEDANCE
TABLE 11-2	STATISTICAL SUMMARY OF ENVIRONMENTAL COMPLAINTS
TABLE 11-3	STATISTICAL SUMMARY OF ENVIRONMENTAL SUMMONS
Table 11-4	STATISTICAL SUMMARY OF ENVIRONMENTAL PROSECUTION
TABLE 12-1	ENVIRONMENTAL MITIGATION MEASURES

#### **LIST OF APPENDICES**

APPENDIX A	PROJECT LAYOUT PLAN
APPENDIX B	LAYOUT PLAN OF THE CONTRACT
APPENDIX C	ORGANIZATION OF THE CONTRACT
APPENDIX D	THREE MONTHS ROLLING PROGRAMME
APPENDIX E	MONITORING LOCATIONS FOR THE CONTRACT
APPENDIX F	EVENT AND ACTION PLAN
APPENDIX G	MONITORING SCHEDULE
APPENDIX H	CALIBRATION CERTIFICATES OF MONITORING EQUIPMENT
APPENDIX I	LANDFILL GAS MONITORING RESULTS AND GRAPHICAL PLOTS
APPENDIX J	INVESTIGATION REPORT FOR EXCEEDANCE
APPENDIX K	CHECKLIST FOR LANDSCAPE AND VISUAL MONITORING
APPENDIX L	MONTHLY SUMMARY WASTE FLOW TABLE
APPENDIX M	ENVIRONMENTAL MITIGATION AND ENHANCEMENT MEASURES IMPLEMENTATION SCHEDULE (EMIS)
APPENDIX N	CUMULATIVE STATISTICS ON EXCEEDANCE AND COMPLAINT
APPENDIX O	INVESTIGATION REPORT FOR THE COMPLAINT
APPENDIX P	INSPECTION CHECKLIST FOR VULNERABLE TO CONTAMINATED WATER DISCHARGE



#### 1 INTRODUCTION

#### 1.1 CONTRACT BACKGROUND

- 1.1.1 CRBC-Kaden Joint Venture (hereafter "CRBC-Kaden JV") is commissioned by the Highways Department (HyD) as the Main Contractor of the Contract No. HY/2013/12 Northern Connection Toll Plaza and Tunnel Section ((hereafter "the Contract") and this Contract is part of the Tuen Mun Chek Lap Kok Link (TM-CLK Link Project). TM-CLK Link Project is a Designated Project under Environmental Permit number EP-354/2009/D issued on 13 March 2015. The layout Plan of the Project and the Contract are showed in *Appendix A* and *B* respectively.
- 1.1.2 The construction works of the Contract mainly include:
  - a. construction of an approximately 5.4 hectares toll plaza and an associated footbridge;
  - b. construction of associated carriageways including approximately 0.74 kilometre land viaducts, and an approximately 230 metres vehicular underpass to connect the toll plaza and the roundabout at Lung Mun Road/Lung Fu Road;
  - c. site formation for the construction of the toll plaza, including associated slope works and natural terrain hazard mitigation measures;
  - d. modification and realignment of the existing Lung Mun Road and Lung Fu Road; and
  - e. associated waterworks, drainage, sewerage and landscaping works, etc..
- 1.1.3 This is 42<sup>nd</sup> monthly EM&A report presenting the monitoring results and inspection findings for period from 1 to 30 April 2018.

#### 1.2 REPORT STRUCTURE

- 1.2.1 The Monthly Environmental Monitoring and Audit (EM&A) Report is structured into the following sections:-
  - Section 1 Introduction
  - Section 2 Contract Organization and Construction Progress and Environmental Submissions
  - Section 3 Summary of Impact Monitoring Requirements under the Contract
  - **Section 4** Air Quality Monitoring
  - **Section 5** Ecology Monitoring
  - Section 6 Cultural Heritage
  - Section 7 Landscape and Visual
  - **Section 8** Landfill gas hazard Monitoring
  - **Section 9** Waste Management
  - Section 10 Inspections and Audit
  - Section 11 Environmental Complaints and Non-Compliance
  - **Section 12** Implementation Status of Mitigation Measures
  - Section 13 Conclusions and Recommendations



## 2 CONTRACT ORGANIZATION AND CONSTRUCTION PROGRESS AND ENVIRONMENTAL SUBMISSIONS

#### 2.1 CONTRACT ORGANIZATION

2.1.1 The Contract organization and contact details of key personnel are shown in *Appendix C*.

#### 2.2 CONSTRUCTION PROGRESS

- 2.2.1 In the Reporting Period, the major construction activity conducted under the Contract is summarized in below. The three-months rolling programme of the Contract is enclosed in *Appendix D*.
  - Instrumentation and Monitoring;
  - Site Formation Earthwork at 5SE-D/C170; surface drainage on Slope C, D & E and Portion H.
  - Parapet construction for Retaining Structure RW\_A and Bridge G2;
  - Temporary Traffic Arrangement at Lung Mun Road and Lung Fu Road;
  - Toll Booth Canopy Construction;
  - Road pavement works at +19mPD platform;
  - Bridge G1b at Portion F;
  - Vehicular Underpass Cable Trough construction and partition wall construction;
  - Retaining Structure TP\_G at Portion H;
  - Excavation and lateral Support of Construction of Retaining Wall TP\_G;
  - Backfilling Work of Existing Sewer Culvert between MH1 to MH8; and
  - Construction of Storage Area at Retaining Wall B.

#### 2.3 SUMMARY OF ENVIRONMENTAL SUBMISSIONS

- 2.3.1 The environmental submissions under the EP requirement had been submitted to the EPD and they are listed in below:
  - Monitoring Plan on Construction Dust (submission refer to Contract HY/2012/08)
  - Landscape and Visual Plan (not yet endorsed by EPD)
  - Waste Management Plan (endorsed by EPD on 16 March 2015)
  - Baseline Monitoring Report (not yet endorsed by EPD)
- 2.3.2 Summary of environmental permits, licenses and notifications for the Contract is presented in *Table 2-1*.

Table 2-1 Status of Environmental Licenses and Permits of the Contract

No.	Type of Permit/ License	Reference/ License No.	Date of Issue	Date of Expiry
1	Air pollution Control (Construction Dust) Regulation	377719	06-08-2014	N/A
2	Chemical Waste Producer Registration - Waste Producers Number	5117422C389301	03-09-2014	N/A
3	Water Pollution Control Ordinance -Variation of Effluent Discharge License	WT00023973-2016	25-10-2017	30-09-2019
4	Waste Disposal Regulation - Billing Account for Disposal of Construction Waste	7020460	01-08-2014	N/A
5	Extended CNP for Falsework Erection	GW-RW0066-18	26-02-18	19-05-18
6	Extended CNP for Multiple Task	GW-RW0605-17	25-11-2017	24-05-2018
7	Extended CNP for Tunnel Works	GW-RW0567-17	26-10-2017	22-05-2018
8	CNP for Portion H	GW-RW0568-17	26-10-2017	22-05-2018
9	CNP for Road Paving Works	GW-RW0044-18	01-02-2018	28-04-2018



#### 3 SUMMARY OF IMPACT MONITORING REQUIREMENTS UNDER THE CONTRACT

#### 3.1 GENERAL

- 3.1.1 The major construction activities under the Contract are land-based and no marine work will be involved. In accordance with the Project EM&A Manual requirements, the environmental aspects under the Contract shall be included air quality, ecological, cultural heritage, landscape and visual, landfill gas and site inspection during construction period. In addition, audit of the contractor's implementation of the construction noise and land-based water quality pollution control measures are also required for the Contract.
- 3.1.2 A summary of construction phase EM&A requirements are presented in the sub-sections below.

#### 3.2 AIR QUALITY MONITORING

- 3.2.1 The construction phase air quality monitoring shall cover the following parameters:
  - 1-hour TSP; and
  - 24-hour TSP

#### 3.3 MONITORING LOCATION

3.3.1 The air quality monitoring stations for impact monitoring are listed in *Table 3-1* and illustrated in *Appendix E*.

Table 3-1 Air Quality Monitoring Stations under the Contract

ID	Location	Air monitoring station Description	
ASR1	Tuen Mun Fireboat Station	EM&A Manual	
ASR5	Pillar Point Fire Station	EM&A Manual	
AQMS1	Previous River Trade Golf	Enhanced TSP Level under EP condition 2.4	
ASR6	Butterfly Beach Laundry	Enhanced TSP Level under EP condition 2.4	
ASR10	Butterfly Beach Park	Enhanced TSP Level under EP condition 2.4	

#### 3.4 MONITORING FREQUENCY

- 3.4.1 As per Condition 2.4 of the EP of TM-CLKL, an enhanced monitoring plan on TSP level at Tuen Mun ("the Enhanced TSP Monitoring Plan") is required to be submitted to the DEP for approval at least 1 month before the commencement of construction of the Project. Details of the Enhanced TSP Monitoring Plan under Contract No. HY/2012/08 could be found from the project website. The air quality monitoring work under this Contract will follow the monitoring requirement of enhanced TSP monitoring under the project.
- 3.4.2 The air quality monitoring requirements for the Contract is summarized in *Table 3-2*.

**Table 3-2 Enhanced TSP Monitoring Plan – Construction Phase** 

Condition	Monitoring Parameter	Monitoring Location	Frequency	Monitoring Requirement
General	1-hour TSP  24-hour TSP	ASR1, ASR5, AQMS1, ASR6, ASR10 ASR1, ASR5, AQMS1, ASR6, ASR10	3 times per day every six days Daily every six days	Throughout the Northern Connection, toll plaza and tunnel buildings construction works
Special	1-hour TSP  24-hour TSP	ASR1, ASR5, AQMS1, ASR6, ASR10 ASR1, ASR5, AQMS1, ASR6, ASR10	3 times per day every three days Daily every three days	Northern Connection During excavation works for launching shaft, excavation work for Cut and Cover Tunnel and Cut and Cover Tunnel Construction Toll Plaza



Condition	Monitoring Parameter	Monitoring Location	Frequency	Monitoring Requirement
				During excavation, slope works, construction of road and superstructures and wind erosion from open sites and stockpiling areas  Tunnel Buildings  During excavation, foundation works, construction of superstructures and wind erosion from open sites and stockpiling areas

#### 3.5 MONITORING EQUIPMENT

- 3.5.1 The 24-hour and 1-hour TSP levels shall be measured by following the standard high volume sampling method as set out in the *Title 40 of the Code of Federal Regulations, Chapter 1 (Part 50), Appendix B.*
- 3.5.2 A high volume sampler in compliance with the following specifications shall be used for carrying out the 1-hr and 24-hr TSP monitoring:
  - (i) 0.6-1.7 m3/min (20-60 SCFM) adjustable flow range;
  - (ii) equipped with a timing/control device with +/- 5 minutes accuracy for 24 hours operation;
  - (iii) installed with elapsed-time meter with +/- 2 minutes accuracy for 24 hours operation;
  - (iv) capable of providing a minimum exposed area of 406 cm2 (63 in<sup>2</sup>);
  - (v) flow control accuracy: +/- 2.5% deviation over 24-hr sampling period;
  - (vi) equipped with a shelter to protect the filter and sampler;
  - (vii) incorporated with an electronic mass flow rate controller or other equivalent devices;
  - (viii) equipped with a flow recorder for continuous monitoring;
  - (ix) provided with a peaked roof inlet;
  - (x) equipped with a manometer;
  - (xi) able to hold and seal the filter paper to the sampler housing in a horizontal position;
  - (xii) easy to change the filter; and
  - (xiii) capable of operating continuously for 24-hr period.
- 3.5.3 Calibration of dust monitoring equipment shall be conducted by the ET upon installation and in bi-monthly intervals during construction phase. The transfer standard shall be traceable to the internationally recognized primary standard and be calibrated annually. The calibration data shall be properly documented for future reference by concerned parties, such as the IEC. All the data shall be converted into standard temperature and pressure condition.
- 3.5.4 The filter paper of 1-hour and 24-hour TSP measurement shall be determined by HOKLAS accredited laboratory.
- 3.5.5 If the ET Leader proposes to use a direct reading dust meter to measure 1-hr TSP levels on an ad hoc basis, he shall submit sufficient information to the IEC to prove that the instrument is capable of achieving a comparable result as that the High Volume Sampler (HVS) and may be used for the 1-hr sampling. The instrument should also be calibrated regularly and the 1-hr sampling shall be checked periodically by the HVS to check the validity and accuracy of the results measured by the direct reading method.
- 3.5.6 According to the Project EM&A Manual, wind data monitoring equipment shall also be provided and set up for logging wind speed and wind direction near the dust monitoring locations. The equipment installation location shall be proposed by the ET Leader and



agreed with the IEC. For installation and operation of wind data monitoring equipment, the following points shall be observed:

- (i) the wind sensors should be installed on masts at an elevated level 10 m above ground so that they are clear of obstructions or turbulence caused by the buildings;
- (ii) the wind data should be captured by a data logger to be down-loaded for processing at least once a month;
- (iii) the wind data monitoring equipment should be re-calibrated at least once every six months; and
- (iv) wind direction should be divided into 16 sectors of 22.5 degrees each.

#### 3.6 DERIVATION OF ACTION/LIMIT (A/L) LEVELS

3.6.1 The baseline monitoring results formed the basis for determining the air quality criteria for the impact monitoring. The ET shall compare the impact monitoring results with air quality criteria set up for 24-hour TSP and 1-hour TSP. Based on results of the approved Baseline Monitoring Report of HyD Contract HY/2012/08, the Action and Limit Levels for impact dust monitoring are shown in *Tables 3-3*.

Table 3-3 Action and Limit Levels for Impact Air Quality Monitoring

Air Quality			1-hour TS	SP (μg/m³)
Monitoring Stations	Action Level	Limit Level	Action Level	Limit Level
ASR1	213	260	331	500
ASR5	238	260	340	500
AQMS1	213	260	335	500
ASR6	238	260	338	500
ASR10	214	260	337	500

3.6.2 Should non-compliance of the environmental quality criteria occurs, remedial actions will be triggered according to the Event and Action Plan which presented in *Appendix F*.

#### 3.7 OTHER ENVIRONMENTAL ASPECTS

#### Noise

- 3.7.1 The TM-CLKL EIA study stated that no existing noise sensitive receiver (NSR) was identified within the Study Area at Tuen Mun. Therefore, no noise monitoring is required for the construction phase of the Contract.
- 3.7.2 Regular site inspections and audits will be carried out during the construction phase in order to confirm the construction works under the Contract comply with the regulatory noise requirements.

#### Water Quality

3.7.3 No marine works will be undertaken under the Contract. Therefore, no water quality monitoring is required for the construction phase of the Contract.

#### **Ecology**

- 3.7.4 No marine works will be undertaken under the Contract and generated marine ecological impact, no dolphin monitoring is required for the construction phase of the Contract.
- 3.7.5 During construction phase, the ET will perform Pitcher Plants inspection at least once every week to report the growth condition (only undertaken at Establishment period) and protection measures.

#### Landscape and Visual

3.7.6 Measures to mitigate landscape and visual impact during construction should be checked and monitored by a Registered Landscape Architect to ensure compliance with the intended aims



of the mitigation measures in accordance with the EM&A Manual.

#### Cultural Heritage

3.7.7 Grave G1 as a heritage resource is situated near the proposed toll plaza in Tuen Mun. Site inspections should be undertaken at least once per week throughout the construction period to ensure compliance with the intended aims of recommended mitigation measures.

#### Landfill Gas

3.7.8 During EIA study, landfill gas hazards are likely to be generated from the Pillar Point Valley (PPV) Landfill. Landfill gas monitoring is recommended during construction of the Contract to ensure the works area is free of landfill gas before the worker entered the concerned area.

#### 3.8 MONITORING SCHEDULE

3.8.1 The monitoring schedule for landscape &visual and landfill gas for the present and next reporting period are presented in *Appendix G*.



#### 4 AIR QUALITY MONITORING

#### 4.1 GENERAL

4.1.1 The air quality impact monitoring and enhanced Total Suspended Particulates (TSP) level monitoring at five proposed locations are currently carried out by the ET of Contract HY/2012/08. Sharing of impact air quality monitoring data between HY/2012/08 and HY/2013/12 is agreed by all relevant parties. The Contract is not required to conduct its own dust monitoring exercise until the Contract HY/2012/08 ends.

#### 4.2 AIR QUALITY MONITORING RESULTS IN REPORTING PERIOD

4.2.1 In the Reporting Period, 1-hour and 24-hour TSP monitoring at the five proposed locations are continued to perform by the ET of Contract HY/2012/08. Therefore, no air quality monitoring was conducted by the ET of Contract HY/2013/12. Details information of air quality monitoring results could be referred to the Monthly EM&A Reports of the Contract HY/2012/08 (April 2018).

#### 4.3 ACTION AND LIMIT (A/L) LEVELS EXCEEDANCE

4.3.1 According to the air quality monitoring result provided by Contract HY/2012/08, 1 Action Level exceedance was recorded at ASR5 on 13 April 2018. The summary of air quality exceedance in the Reporting Period is shown in *Table 4-1*.

**Table 4-1** Summary of Air Quality Monitoring Exceedance

Date of Exceedance	Monitoring Station	Air Quality Parameter	Result	Exceed
13 April 2018	ASR5	1Hr TSP	$389 \mu g/m^3$	Action Level

#### 4.4 AIR QUALITY EXCEEDANCE INVESTIGATION

4.4.1 Investigation report (IR) for the exceedance on 13 April 2018 prepared by the ET was endorsed by IEC and the IR revealed that the exceedance was not project related. The completed investigation report is included in *Appendix J*.



#### 5 ECOLOGY MONITORING

#### 5.1 GENERAL

- 5.1.1 According to the EM&A Manual requirements, regularly inspection for Pitcher Plants shall be conducted at least once every week to report the protection measure of the Pitcher Plants during construction period.
- A total of 181 pitcher plants were transplanted to final receptor site and the rest of the Pitcher Plant individuals (certified dead by the specialist) were not transplanted and were treated as general refuse. All the transplantation of pitcher plant from the nursery site to final receptor site was completed on 10<sup>th</sup> September 2015.

#### 5.2 PITCHER PLANTS INSPECTION

- 5.2.1 Inspection for the mitigation measures implementation status of the Pitcher Plant at the final receptor area were performed on 3<sup>rd</sup>, 10<sup>th</sup>, 17<sup>th</sup> and 24<sup>th</sup> April 2018 by the ET in the Reporting Period.
- 5.2.2 Establishment period for the pitcher plants was completed at the end of September 2016, the join site completion of Establishment period visit with AFCD was undertaken on 23 September 2016 and the final pitcher plants report was submitted to AFCD on early December 2016. Therefore after 23 September 2016, only the integrity of the protection fence was checked to fulfil the EIA requirement. During each inspection, the protection mitigation measures were checking at the final receptor area to make sure no site activities was undertaken inside the protection zone. Besides, no construction activities were observed to be carried out at the surrounding of the final receptor area. The condition of chain link fence is good and no repair or maintenance is required.
- 5.2.3 No matters the completion of Establishment period, the Contractor should properly maintain the fencing along the receptor area to avoid disturbance to the pitcher plants under the EIA requirement.



#### 6 CULTURAL HERITAGE

#### 6.1 GENERAL

- 6.1.1 According to the EM&A Manual requirements, regular inspection for heritage resource, Grave G1, shall be audited by the ET at least once every week to ensure recommended mitigation measures implemented during construction period. The aim of the survey is to prevent any possible damage to the grave and to ensure the proposed mitigation measures are implemented. The broad scope of the audit will involve supervision of the following:
  - Non-contact effects of the engineering works, such as vibration from pneumatic drills
    which could cause damage, such as foundation or wall cracks and loosening of tiles or
    fixtures; and
  - Contact between the historic structures and equipment and materials associated with the engineering works.
- 6.1.2 Specifically, the monitoring programme will entail the following tasks:
  - The extent of the agreed works areas should be regularly checked during the construction phase to ensure the buffer is being maintained; and
  - Ensure no stockpiling or equipment storage is affecting the structure.
- 6.1.3 In the event of non-compliance the responsibilities of the relevant parties is detailed in the Event/ Action Plan in *Appendix F*.

#### **6.2** GRAVE INSPECTION

- 6.2.1 In the Reporting Period, Grave G1 of inspection was undertaken on 3<sup>rd</sup>, 10<sup>th</sup>, 17<sup>th</sup>and 24<sup>th</sup> April 2018. During these inspections, buffer zone was maintained between the working area and the Grave. The nearby areas were clean, and no construction materials or mechanical equipment were stored within or close to the buffer zone.
- 6.2.2 Since construction works very close to buffer zone of the Grave G1, cultural heritage mitigation measures and protection measures as provided by the Contractor, therefore has fully implemented in accordance with EM&A Manual requirements.



#### 7 LANDSCAPE AND VISUAL

#### 7.1 GENERAL

7.1.1 According to EM&A Manual requirements, monitoring of Contractor's operations during construction period to report on Contractor's compliance should be carried out on weekly basis. Measure to mitigate landscape and visual impact during construction should be checked and monitored by a Registered Landscape Architect to ensure compliance with the intended aims of the mitigation measures. Moreover, the progress of the engineering works shall be regularly reviewed on site to identify the earliest practical opportunities for the landscape works to be undertaken.

#### 7.2 LANDSCAPE AND VISUAL INSPECTION

- 7.2.1 In the Reporting Period, site inspection for landscape and visual mitigation measures was undertaken on6<sup>th</sup>, 13<sup>th</sup>, 20<sup>th</sup> and 27<sup>th</sup> April 2018 by the Registered Landscape Architect.
- 7.2.2 Most of the landscape works such as planting was not yet commenced, but some transplanting works was commenced on 22 May 2017. The detailed inspection checklists were provided in *Appendix K*.



#### 8 LANDFILL GAS HAZARD MONITORING

#### 8.1 GENERAL

- 8.1.1 During EIA study, landfill gas hazards are likely to be generated from the Pillar Point Valley (PPV) Landfill. Hence, regular landfill gas monitoring is recommended during construction of the proposed toll plaza.
- 8.1.2 During construction, a Safety Officer should be appointed to carry out the monitoring works. The monitoring frequency and areas to be monitored should be set down prior to commencement of ground-works either by the Safety Officer or an approved and appropriated qualified person. The routine monitoring should be carried out in all excavations, manholes, chambers, relocation of monitoring wells and any other confined spaces that may have been created. All measurements in excavations should be made with the extended monitoring tube located not more than 10 mm from the exposed ground surface. Monitoring should be performed properly to make sure that the area is free of landfill gas before any man enters in the area.
- 8.1.3 For excavations deeper than 1m, measurements should be carried out:
  - at the ground surface before excavation commences;
  - immediately before any worker enters the excavation;
  - at the beginning of each working day for the entire period the excavation remains open;
  - periodically through the working day whilst workers are in the excavation.
- 8.1.4 For excavations between 300mm and 1m deep, measurements should be carried out:
  - directly after the excavation has been completed; and
  - periodically whilst the excavation remains open
- 8.1.5 For excavations less than 300mm deep, monitoring may be omitted, at the discretion of the Safety Officer (SO) or other appropriately qualified person.
- 8.1.6 To ensure the accuracy of the monitoring data, zeroing of the gas analyser shall be undertaken at the start of each day's monitoring. As advised by the SO, the gas analyser would be optimally calibrated by the self-test function to provide the most accurate result. The gas analyser is calibrated and certified by a laboratory accredited under HOKLAS or any other international accreditation scheme at yearly basis.
- 8.1.7 The landfill consultation zone was divided into 6 monitoring zones. The landfill gas monitoring zones are summarized in *Table 8-1* and the layout plan for the monitoring zone is illustrated in *Appendix E*.

**Table 8-1** Landfill Gas Monitoring Zone

ID	Location	Excavation >300mm deep undertaken in this reporting period
TD1	TD1, Retaining Wall A, Grave G1 and	Yes
	Subway	
RW-B	Retaining Wall B	No
RW-F	Retaining Wall F	No
S&U	Slope and Underpass	No
BW	Bridge Works (G2, H1)	No
LMR	Lung Mun Road	Yes



#### 8.2 LANDFILL GAS MONITORING RESULT

- 8.2.1 Excavation works was resumed at Lung Mun Road from 3 April 2018. Therefore, in the Reporting Period, landfill gas monitoring was conducted at the zone TD1 and Lung Mun Road which have excavation works was undertaking. A BIOGAS 5000 gas analyser was used for the landfill gas monitoring and the valid calibration certificate is presented in *Appendix H*.
- 8.2.2 There were a total of **23** days monitoring were carried by the Safety Officer or an approved and qualified persons. The results of landfill gas measurement are summarized in *Table 8-2*. Moreover, database of monitoring result and graphical plot are attached in *Appendix I*.

**Table 8-2** Summary of Landfill Gas Measurement Results

Landfill Gas	Action	Limit	Detectable at TD1		Detectable at LMR	
Parameter	Level	Level	Min	Max	Min	Max
Methane	>10% LEL (>0.5% v/v)	>20% LEL (>1% v/v)	0.1%	0.1%	0.1%	0.1%
Oxygen	<19%	<18%	20.8%	21.0%	20.8%	21.0%
Carbon Dioxide	>0.5%	>1.5%	0.1%	0.2%	0.1%	0.2%

8.2.3 The measurement results shown that slightly methane concentration was detected and oxygen concentration measured was over 19.0 % and Carbon Dioxide was between 0.1% and 0.2 %. No exceedance was triggered and therefore no corrective action was required accordingly.



#### 9 WASTE MANAGEMENT

#### 9.1 GENERAL WASTE MANAGEMENT

- 9.1.1 Waste management was carried out by an on-site Environmental Officer or an Environmental Supervisor from time to time. The effective management of waste arising during the construction phase will be monitored through the site audit programme. The aims of the waste audit are:
  - to ensure the waste arising from the works are handled, stored, collected, transferred and disposed of in an environmentally acceptable manner; and
  - to encourage the reuse and recycling of material.
- 9.1.2 In addition to the site inspections, the ET shall review the documentation procedures prepared by the Waste Coordinator once a week to ensure proper records are being maintained and procedures undertaken in accordance with the Waste Management Plan.

#### 9.2 RECORDS OF WASTE QUANTITIES

- 9.2.1 All types of waste arising from the construction work are classified into the following:
  - Construction & Demolition (C&D) Material;
  - · Chemical Waste;
  - General Refuse; and
  - · Excavated Soil.
- 9.2.2 The quantities of wastes generated under the Contract in this Reporting Period are summarized in *Tables 9-1* and *9-2* and the Monthly Summary Waste Flow Table is shown in *Appendix L*. Whenever possible, materials were reused on-site as far as practicable.

Table 9-1 Summary of Quantities of Inert C&D Materials

Type of Waste	Quantity	Disposal Location
Reused in this Contract (Inert) (`000m³)	0.173	-
		1. Lam Tei Quarry
		2. Eco Park K.Wah Recycle
		Facilities
_		3. Lung Kwu Tan Tailor Recycled
Reused in other Projects (Inert) (`000m³)	0.372	Aggregates
		4. Liantang BCP Project
		5. TM-CLKL Contract 2 -
		Northern Connection Sub-sea
		Tunnel Section Project
Disposal as Public Fill (Inert) (`000m³)	3.936	Tuen Mum Area 38

Table 9-2 Summary of Quantities of C&D Wastes

Type of Waste	Quantity	Disposal Location
Recycled Metal (`000kg)	0	-
Recycled Paper / Cardboard Packaging (`000kg)	0	-
Recycled Plastic (`000kg)	0	-
Chemical Wastes (`000kg)	0	ı
General Refuses (`000m³)	0.188	WENT



#### 10 INSPECTION AND AUDIT

#### 10.1 SITE INSPECTION

10.1.1 According to the approved EM&A Manual, the environmental site inspection shall be formulated by ET Leader on weekly basis to confirm the environmental performance of the construction site.

#### Findings / Deficiencies During Reporting Period

- In the Reporting Period, joint site inspections to evaluate site environmental performance were carried out by the RE, ET and the Contractor on 3<sup>rd</sup>, 10<sup>th</sup>, 17<sup>th</sup> and 24<sup>th</sup> April 2018. No non-compliance was noted but 4 observations and 4 reminders were recorded during site inspection. Moreover, ENPO/IEC has attended joint site inspection on 3<sup>rd</sup> and 24<sup>th</sup> April 2018.
- 10.1.3 The findings / deficiencies observed during the weekly site inspection in the Reporting Period are listed in *Table 10-1*.

**Table 10-1** Site Observations for the Contract

Date	Findings / Deficiencies	Follow-Up Status
3 April 2018	Water spraying should be provided for excavation and haul road to reduce dust impact. (General)	<ul> <li>Water spraying was provided for excavation and haul road to reduce dust impact.</li> </ul>
	Broken sand bags should be replaced to prevent site runoff overflow into the public drainage. (Stream B)	Broken sand bags were replaced.
	• Gully inside the site area should be blocked with sand bags to prevent site run-off overflow into the public drainage.	Not required for reminder.
10 April 2018	Drip tray should be provided for chemical container storgage on-site. (Portion F)	Chemical container storage on-site without drip tray was removed.
	Housekeeping should be improved.     General refuse scattered on-site should be cleaned. (Portion F)	General refuse scattered on-site was cleared.
	Stagnant water cumulated inside the drip tray should be removed. (Portion H)	Not required for reminder.
17 April 2018	C&D waste cumulated on-site should be cleaned more frequency. (General)	Not required for reminder.
24 April 2018	Dust mitigation measures should be provided for exposed area and idle stockpile to reduce dust impact. (General)	Not required for reminder.

10.1.4 No outstanding deficiency remained to be rectified in previous Reporting Period which presented in *Table 10-2*.

Table 10-2 Outstanding Items in Site Inspection of previous Reporting Period

Date	Findings / Deficiencies	Follow-Up Status
	• NA	• NA



- 10.1.5 Air quality mitigation measures such as watering of site area for 12 times per day and covering of exposed slopes should be implemented during the construction period to reduce construction dust impact as recommended in the EMIS.
- 10.1.6 Good site practice for daily housekeeping is reminded. In addition, clean-up of the waste skips and wastewater treatment system should be increased to ensure these facilities functional and effective.
- 10.1.7 In addition, muddy water or other water pollutants from site surface runoff shall not be discharged into public areas. Water quality mitigation measures to prevent surface runoff into the public areas should be paid on special attention.
- 10.1.8 Stagnant water should be removed as soon as possible after rain to prevent mosquito breeding on site.

#### Inspection Checklist for Vulnerable to Contaminated Water Discharge

- 10.1.9 Following to the complaint about discharge of milky water to Bufferfuly Beach on 2 September 2015. The Contractor proposed to carry out daily inspection of wastewater treatment facilities, concerned discharge points, drainage inlets and outlets during typhoon or wet season.
- 10.1.10 In addition, specific inspections would also be conducted before and after adverse weather to ensure necessary remedial works would be carried out timely. Should incidental contaminated water discharge be found at the inlet of the associated drainage system, a specific inspection of the relevant drainage pipes would be conducted for traces of deposit, and follow up actions would be taken when necessary.
- During the wet season, the frequency of inspection for vulnerable to contaminated water discharge was resumed to daily by the Contractor from **April 2018**. As requested by the EPD, the associated inspection checklist should be presented in the Monthly EM&A Report and it is shown in **Appendix P**.



#### 11 ENVIRONMENTAL COMPLAINT AND NON-COMPLIANCE

#### 11.1 ENVIRONMENTAL COMPLAINT, SUMMONS AND PROSECUTION

- 11.1.1 In the Reporting Period, no environmental complaint, summons and prosecution under the EM&A Programme was lodged. However, one exceedance of the environmental performance limit (1 Action Level) was recorded for monitoring programme. Follow up actions have been undertaking by the Contractor to resolve the deficiencies.
- 11.1.2 The statistical summary table of environmental exceedance, complaint, summons and prosecution are presented in *Tables 11-1*, *11-2*, *11-3* and *11-4*.

 Table 11-1
 Statistical Summary of Environmental Exceedance

Donouting	Reporting Period		Event Exceedance			
			Reporting Month	Previous Months	Cumulative	
April 2018	Air Quality -	Action Level	1	39	40	
	1-hr TSP	Limit Level	0	2	2	
	Air Quality -	Action Level	0	3	3	
	24-hr TSP	Limit Level	0	2	2	

**Table 11-2** Statistical Summary of Environmental Complaints

	Environmental Complaint Statistics					
Reporting Period	Engagonar	Cumulative	Complaint Nature			
	Frequency		Air	Noise	Water	Others
April 2018	0	10	3	1	6	2

**Table 11-3** Statistical Summary of Environmental Summons

	Environmental Summons Statistics				
Reporting Period	Everyoner	Cumulative	Complaint Nature		
	<b>F</b> requency		Air	Noise	Water
April 2018	0	0	NA	NA	NA

Table 11-4 Statistical Summary of Environmental Prosecution

	Environmental Prosecution Statistics					
Reporting Period	Emaguanay	Cumulative	Complaint Nature			
	r requency		Air	Noise	Water	
April 2018	0	0	NA	NA	NA	

11.1.3 In the Reporting Period, no warning letter related to environmental issue was received from the EPD or HyD.



#### 12 IMPLEMENTATION STATUS OF MITIGATION MEASURES

#### 12.1 GENERAL REQUIREMENTS

- 12.1.1 The environmental mitigation measures that recommended in the Environmental Mitigation and Enhancement Measures Implementation Schedule (EMIS) for in the Project EM&A Manual covered the issues of air quality, cultural heritage, ecology, landfill gas hazard, landscape & visual, noise, water and waste. The updated EMIS for the Contract is shown in *Appendix M*.
- 12.1.2 The Contractor shall implement the required environmental mitigation measures according to the EM&A Manual as subject to the site condition. The environmental mitigation measures implemented by the Contract in this Reporting Period are summarized in *Table 12-1* and *Appendix M*.

**Table 12-1** Environmental Mitigation Measures

Issues	Environmental Mitigation Measures
Air Quality	<ul> <li>Maintain damp / wet surface on access road</li> <li>Keep slow speed in the sites</li> <li>All vehicles must use wheel washing facility before off site</li> <li>Sprayed water during rock breaking works</li> <li>During transportation by truck, materials loaded lower than the side and tail boards, and covered before transport</li> <li>Compacted all soil stockpiles</li> <li>Part of the exposed slopes covered geotextile net</li> </ul>
Cultural	Set a buffer zone between the working area and the Grave
Heritage	<ul> <li>All construction materials and equipment store far from the Grave</li> <li>Inspection the Grave to ensure provision mitigation measures effective</li> </ul>
Ecology	<ul> <li>Wire fencing provided for temporary protect Pitcher Plants</li> <li>Undertake weekly inspection of Pitcher Plants</li> </ul>
Landfill Gas Hazard	Landfill Gas measurement undertake during trench excavation
Water Quality	<ul> <li>Temporary drainage system provide for surface runoff prevent discharge to public area</li> <li>Wastewater to be treated by sedimentation tank before discharge.</li> </ul>
Noise	<ul> <li>No operation of powered mechanical equipment is allowed during restricted hours from 19:00 to 07:00 on the following day and whole day during Sunday and public holiday without construction noise permit (CNP)</li> <li>Keep good maintenance of plants</li> <li>The noisy plants or works provide mobile noise barriers</li> <li>Shut down the plants when not in use</li> </ul>
Waste and	On-site sorting prior to disposal
Chemical	<ul> <li>Follow requirements and procedures of the "Trip-ticket System"</li> </ul>
Management	<ul> <li>Predict required quantity of concrete accurately</li> <li>Collect the unused fresh concrete at designated locations in the sites for subsequent disposal</li> </ul>
General	The site was generally kept tidy and clean.

#### 12.2 TENTATIVE CONSTRUCTION ACTIVITIES IN THE COMING MONTH

- 12.2.1 Construction activities as undertaken in the coming month for the Contract lists below:
  - Site Formation –; surface drainage on Slope C, D & E and Portion H;
  - Parapet construction for Retaining Structure RW\_A, Bridge H and Bridge G;
  - Road pavement works at +19mPD platform;
  - Bridge G1C and H1C by Formtraveller at Portion F;
  - Retaining Structure TP\_G at Portion H;
  - Installation of Glazed Lift Shaft for Lift A and B and footbridge;
  - Construction of Storage Area at Retaining Wall B;
  - Pile cap construction for RW\_E and HAS at Portion F;



- Laying Watermain at Portion G;
- Construction of Manhole(SMH1022022) and sewer culvert at Portion H and G;
- Drainage works at Vechicle Underpass;
- Dismantling bamboo scaffold at Footbridge; and
- Road and drainage works at LMR central median.

#### 12.3 KEY ENVIRONMENTAL ISSUES FOR THE COMING MONTH

- 12.3.1 Key environmental issues to be considered in the coming month include:
  - Implementation of dust suppression measures at all times;
  - Potential wastewater quality impact due to surface runoff;
  - Potential fugitive dust impact due to the dry/loose/exposure soil surface/dusty material;
  - Ensure dust suppression measures are implemented properly;
  - Sediment catch-pits and silt removal facilities should be regularly maintained;
  - Management of chemical wastes;
  - Site effluent discharge to the nearby nullah is prohibited;
  - Follow-up of improvement on general waste management issues; and
  - Implementation of construction noise preventative control measures



#### 13 CONCLUSIONS AND RECOMMENDATIONS

#### 13.1 CONCLUSIONS

- 13.1.1 This is 42<sup>nd</sup> monthly EM&A report presenting the monitoring results and inspection findings for the period of 1 to 30 April 2018.
- There was one exceedance of 1-hour TSP measurements trigger in Action Level at ASR5 on 13 April 2018. NOE was issued to notify all relevant parties. Investigation report (IR) for the exceedance prepared by the ET was endorsed by IEC and the IR revealed that the exceedance was not project related.
- 13.1.3 Site inspection for landscape and visual was conducted on weekly basis by the Landscape Architect to ensure the compliance of the intended aims of the mitigation measures. Most of the landscape works such as planting was not yet commenced.
- 13.1.4 In the Reporting Period, no noise complaint was received by RE, the Contractor, ENPO or HyD. No Action Level exceedances were therefore triggered and no NOE or the associated corrective actions were required.
- 13.1.5 Establishment period for the pitcher plants was completed at the end of September 2016, the join site completion of Establishment period visit with AFCD was undertaken on 23 September 2016 and the final pitcher plants report was submitted to AFCD on early December 2016. Therefore after 23 September 2016, only the integrity of the protection fence was checked to fulfil the EIA requirement. During each inspection, the protection mitigation measures were checking at the final receptor area to make sure no site activities was undertaken inside the protection zone. Besides, no construction activities were observed to be carried out at the surrounding of the final receptor area. The condition of chain link fence is good and no repair or maintenance is required.
- 13.1.6 Landfill gas monitoring was conducted at the TD1 and LMR works area. The monitoring results shown no exceedances were triggered.
- 13.1.7 In the Reporting Period, no environmental complaint was received.
- 13.1.8 No notifications of summons, or successful prosecution were received by the Contractor during the Reporting Period.
- In the Reporting Period, joint site inspection by the RE, ET and the Contractor was carried out on 3<sup>rd</sup>, 10<sup>th</sup>, 17<sup>th</sup> and 24<sup>th</sup> April 2018 and the IEC has attended the joint site inspection on 3<sup>rd</sup> and 24<sup>th</sup> April 2018. No non-compliance was recorded during the site inspection but 4 observations and 4 reminders were recorded.
- 13.1.10 In the Reporting Period, Grave G1 of inspection was undertaken on 3<sup>rd</sup>, 10<sup>th</sup>, 17<sup>th</sup>and 24<sup>th</sup> April 2018. Based on the inspection findings, the cultural heritage mitigation measures as implemented by the Contractor are fully complied with the EM&A Manual requirements.

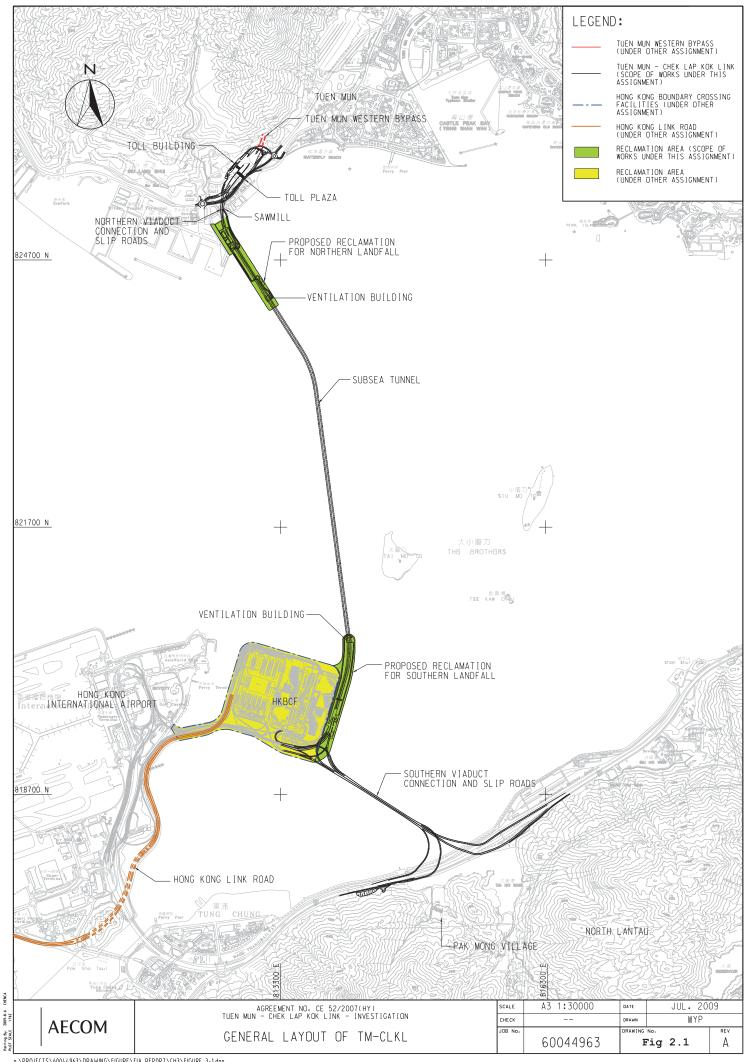
#### 13.2 RECOMMENDATIONS

- During the wet season, muddy water or other water pollutants from site surface runoff into the public areas will be key environment issue. Special attention should be paid on the water quality mitigation measures to prevent surface runoff flow to public area.
- 13.2.2 Although in wet season, air quality mitigation measures such as watering of site area for 12 times per day and covering of exposed slopes should be fully implemented to reduce construction dust impact as recommended in the EMIS.
- 13.2.3 Stagnant water should be removed as soon as possible after rain to prevent mosquito breeding on site.



## Appendix A

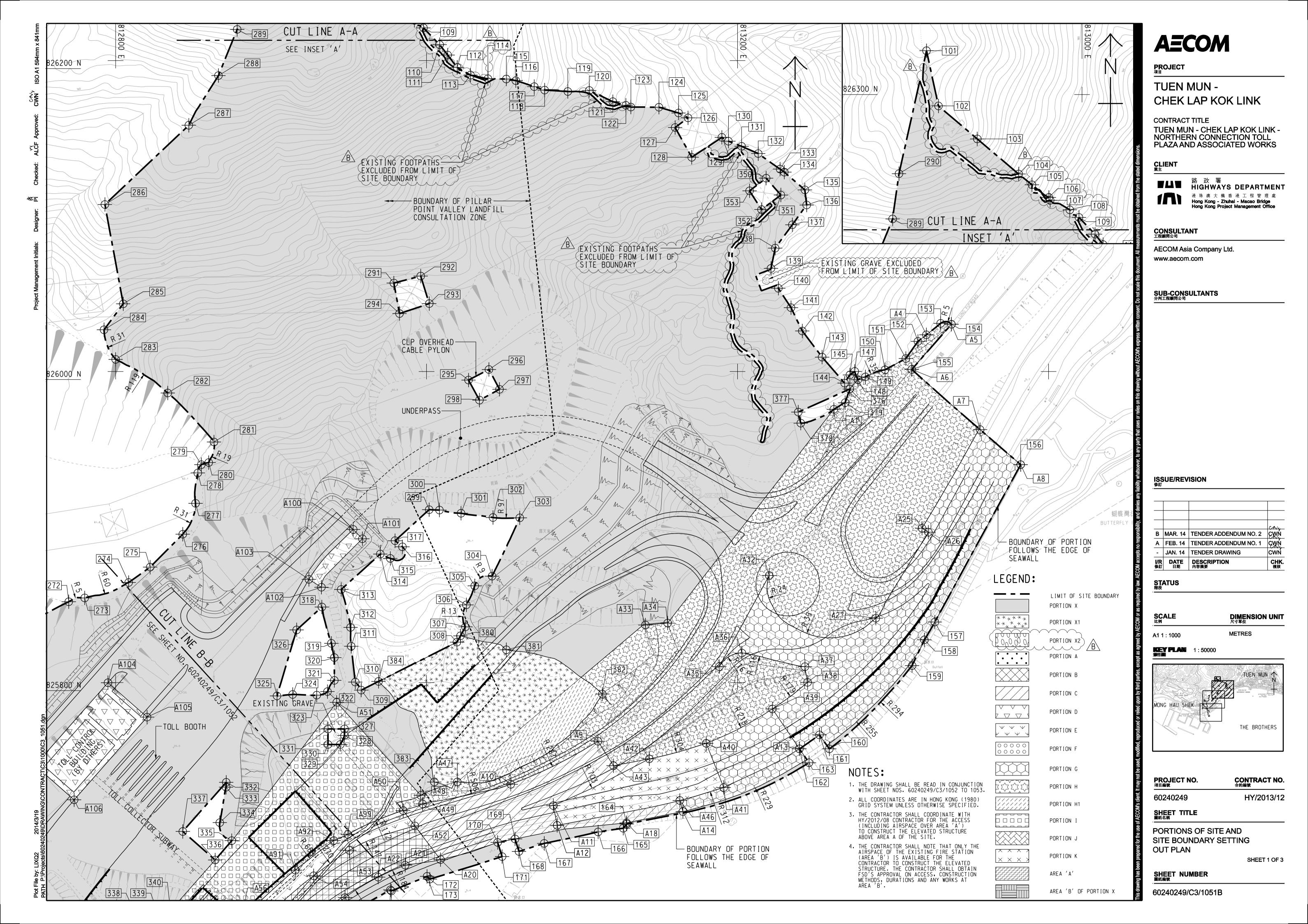
**Project Layout Plan** 





## Appendix B

**Layout Plan of the Contract** 



# **AECOM**

PROJECT 項目

TUEN MUN -CHEK LAP KOK LINK

CONTRACT TITLE

TUEN MUN - CHEK LAP KOK LINK -NORTHERN CONNECTION TOLL PLAZA AND ASSOCIATED WORKS

CLIENT <sub>業主</sub>

■▲■ 路 政 署
HIGHWAYS DEPARTMENT 港珠澳大橋香港工程管理處 Hong Kong - Zhuhai - Macao Bridge Hong Kong Project Management Office

CONSULTANT 工程顧問公司

AECOM Asia Company Ltd. www.aecom.com

SUB-CONSULTANTS 分判工程順問公司

ISSUE/REVISION 條訂

B MAR. 14 TENDER ADDENDUM NO. 2 FEB. 14 TENDER ADDENDUM NO. 1 JAN. 14 | TENDER DRAWING

STATUS 階段

DIMENSION UNIT 尺寸單位

**METRES** 

1:50000

THE BROTHERS

PROJECT NO. 項目編號

**OUT PLAN** 

CONTRACT NO. 合約編號 HY/2013/12

60240249

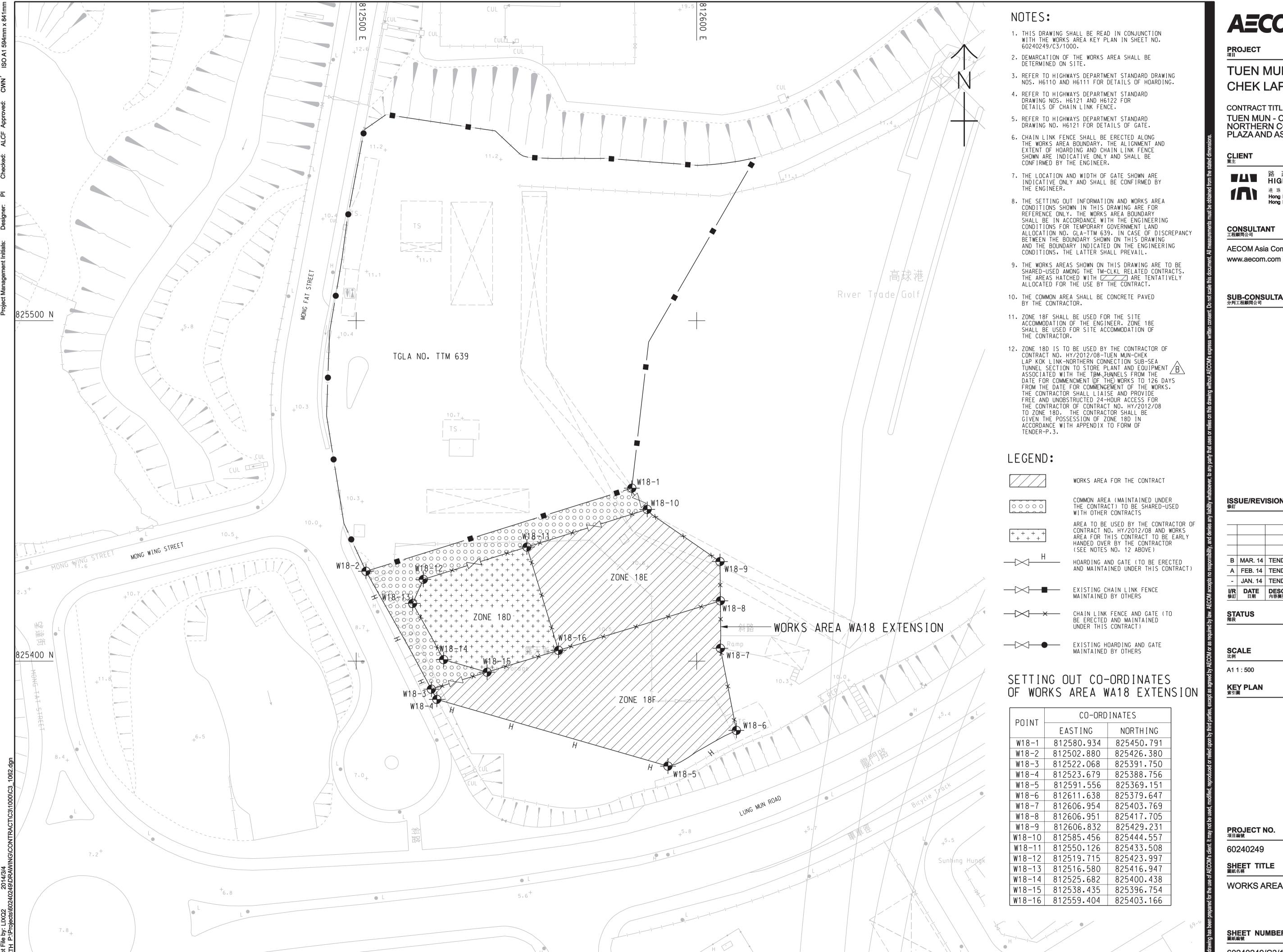
SHEET TITLE 圖紙名稱

PORTIONS OF SITE AND

SITE BOUNDARY SETTING SHEET 2 OF 3

SHEET NUMBER 圖紙編號

60240249/C3/1052B



## **AECOM**

TUEN MUN -CHEK LAP KOK LINK

CONTRACT TITLE

TUEN MUN - CHEK LAP KOK LINK -NORTHERN CONNECTION TOLL PLAZA AND ASSOCIATED WORKS

HIGHWAYS DEPARTMENT 港珠澳大橋香港工程管理處 Hong Kong - Zhuhai - Macao Bridge Hong Kong Project Management Office

AECOM Asia Company Ltd.

SUB-CONSULTANTS 分判工程顧問公司

**ISSUE/REVISION** 

B MAR. 14 TENDER ADDENDUM NO. 2 A FEB. 14 TENDER ADDENDUM NO. 1 JAN. 14 TENDER DRAWING CHK. 複核

DIMENSION UNIT 尺寸單位

**METRES** 

CONTRACT NO. 合約編號

HY/2013/12

SHEET TITLE 圖紙名稱

WORKS AREA AND HOARDING PLAN

SHEET 2 OF 2

SHEET NUMBER 圖紙編號

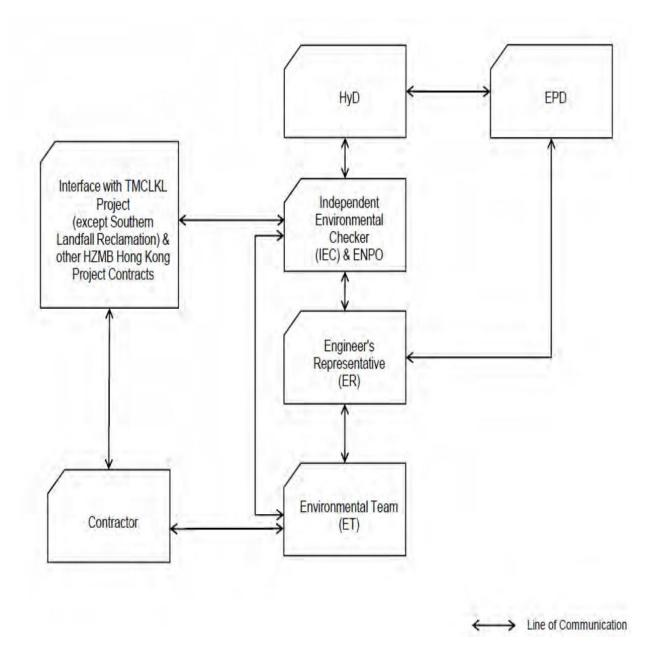
60240249/C3/1062B



## **Appendix C**

**Organization of the Contract** 





**Project Organization chart** 



#### Contact Details of Key Personnel for the Contract HY/2013/12

Organization	Project Role	Name of Key Staff	Tel No	Fax No.
HyD	Employer	Mr. Stephen W.C. Chan	2762 3669	3188 6614
AECOM	Principal Resident Engineer	Mr. S.W. Fok	2218 7209	2218 7399
AECOM	Chief Resident Engineer	Mr. Albert Yu	2218 7288	2218 7399
AECOM	Resident Engineer (S&E)	Mr. Kelvin Yeung	22187289	2218 7399
Ramboll	Environmental Project Office (ENPO)	Mr. YH Hui	3465 2850	3465 2899
Ramboll	Independent Environmental Checker (IEC)	Dr. FC Tsang	3465 2851	3465 2899
CKJV	Deputy Project Manager	Mr. Raymond Suen	2253 8309	2253 8399
CKJV	Site Agent	Mr. Wilson Lau	2253 8300	2253 8399
CKJV	Safety and Environmental Manager	Mr. Winson Chung	2273 3185	2375 3655
CKJV	Environmental Officer	Mr. Thomas Tang	2253 8300	2253 8399
CKJV	Environmental Supervisor	Mr. Tommy Law	2253 8300	2253 8399
CKJV	Environmental Supervisor	Mr. Alex Li	2253 8300	2253 8399
AUES	Environmental Team Leader	Mr. T. W. Tam	2959 6059	2959 6079
AUES	Environmental Consultant	Miss Nicola Hon	2959 6059	2959 6079
AUES	Environmental Consultant	Mr. Ben Tam	2959 6059	2959 6079
HKL	Registered Landscape Architect	Kenneth Ng	2866 3903	

#### Legend:

HyD (Employer) –Highways Department

AECOM (Engineer) – AECOM Asia Co. Ltd.

CKJV (Main Contractor) – CRBC-Kaden Joint Venture

Ramboll (ENPO and IEC) – Ramboll Hong Kong Limited

AUES (ET) – Action-United Environmental Services & Consulting

HKL(RLA) – Hong Kong Landscape

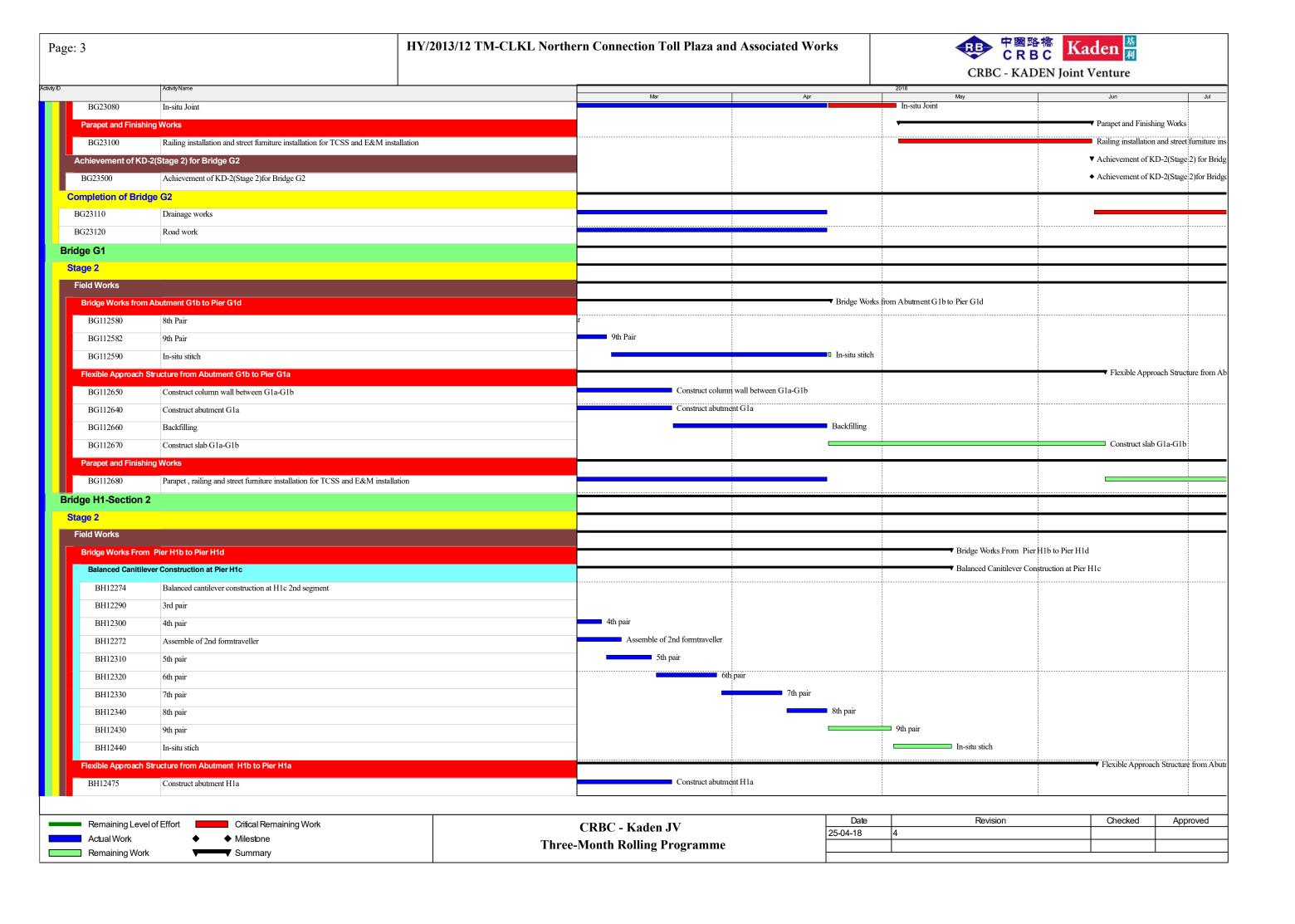


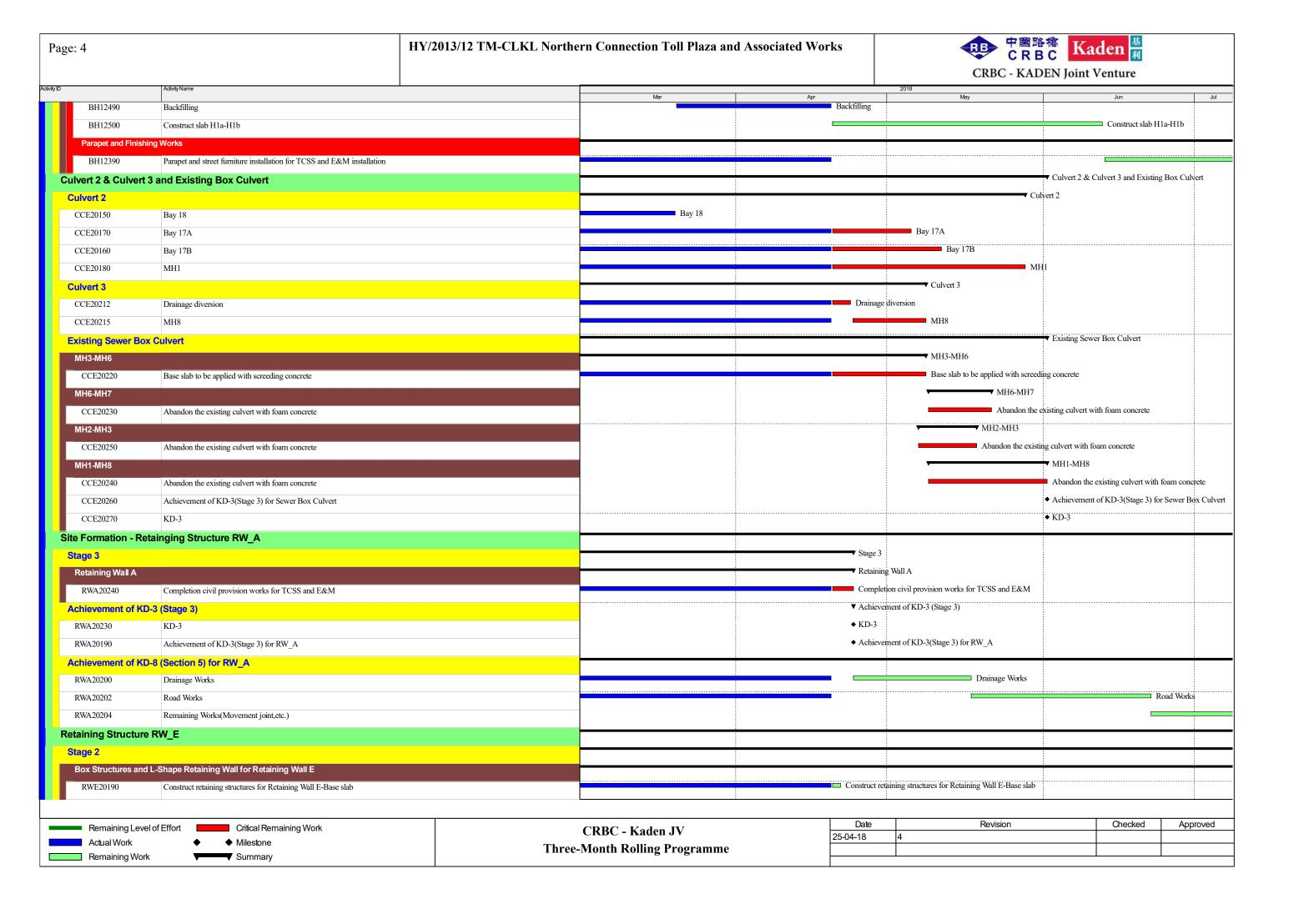
## Appendix D

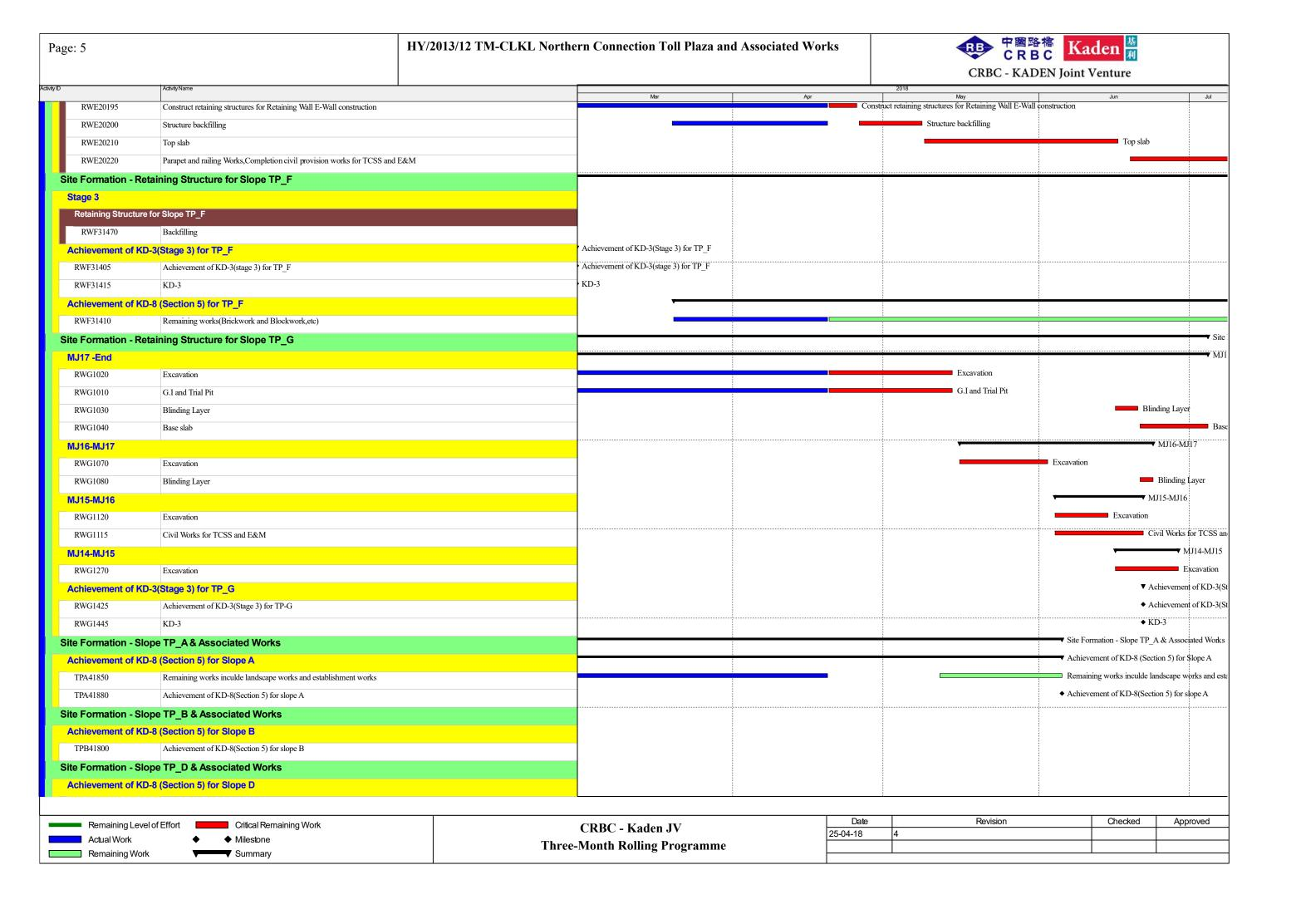
**Three-Months Rolling Programme** 

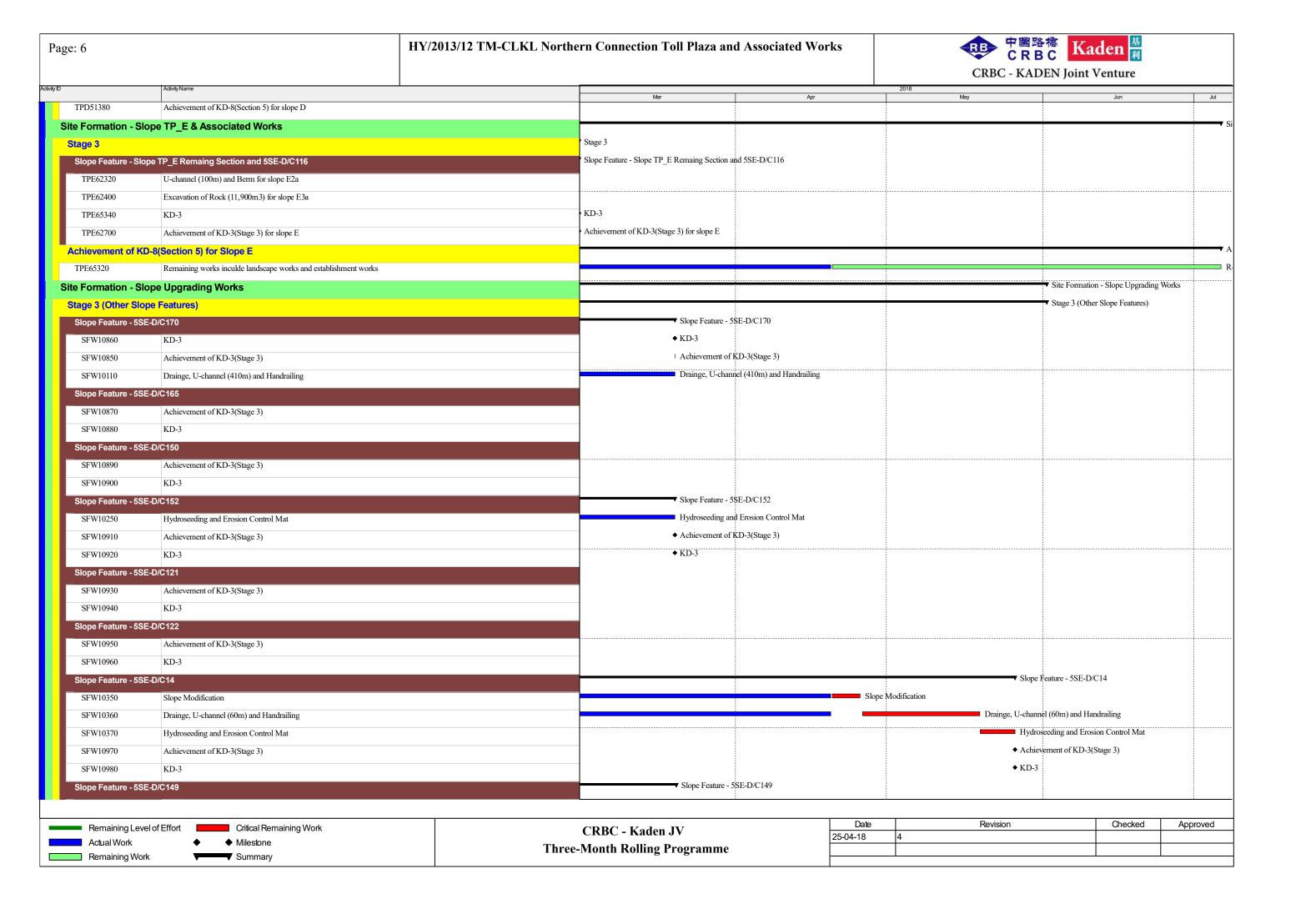
Page: 1	HY/2013/12 TM-CLKL North		ern Connection Toll Plaza and Associated Works		中國路稿 CRBC KADEN Joint Venture		
Activity ID	Activity Name				2018	EN Joint Venture	
	   Northern Connection Toll Plaza and Associated-Works	Programme Pay 44 Monthly Undate	Mar	Apr	May	Jun	Jul
	ges/ Completion of Sections	regramme-revi-valuement operate	' Achievement of Stages/ Completion of Sections				
KD10120	KD3 - Stage 3 Completion Civil provisions for E&M/TCSS (Not included	in St1 & 2)	KD3 - Stage 3 Completion Civil provisions for				
	2012/04 Project Office at WA6			· · · · · · · · · · · · · · · · · · ·			
DM10010	Appointment of specialist subcontractor for demolition				Appointment of spec	alist subcontractor for demolition	
DM10020	Prepare and submit method statement					Prepare and submit met	thod statement
DM10030	Approval of method statement					1	
DM10040	Advance necessary precantionary and protective measure						
Toll Plaza Decking	TD1-Section 1						
Stage 1	- 4 F TD4						
Completion of Stage							
TD120020	KD-1(Stage 1)						
TD120010	Achievement of KD-1( stage 1) for TD1						
Completion of TD1							
Drainage Works and	d Water Works						Drainage Works and W
TD121000	Water works				Water works		
TD121010	Drainage work						Drainage work
Road pavement and	d road furniture						
TD121020	Road pavement and remain furniture						
Toll Plaza Decking	TD2-Section 1						
Field Works							
Miscellaneous Work	ks						
TD220700	Achievement of KD-1(Stage 1)for TD2						
TD220730	KD-1(Stage 1)						
Completion of TD2							
TD220010	Drainage works			Drainage	works		
TD220020	Road works				Road works		
TD220240	Miscellaneous civil works						:
Toll Plaza Footbridg	ge-Section 1						
Stage 1							
Field Works					-		
Staircase and Lift C	Construction						
TFB1350	West staircase construction						
Completion of Stag	e 1 for Footbridge						
TFB1420	Achievement of KD-1(Stage 1) for footbridge						
TFB1410	Miscellaneous civil works						
Miscellaneous Wor	ks						
TFB1430	Drainage works				Drainage works		
TFB1440	Finishing works						
	1.45% A			Date	Revision	Checked	Approved
Remaining Level  Actual Work	l of Effort Critical Remaining Work  ♦ Milestone		CRBC - Kaden JV	25-04-18	4	Olecked	, φρισνου
Remaining Work		Three-	-Month Rolling Programme				
	•						

Page: 2		HY/2013/12 TM-CLKL Northe	ern Connection Toll Plaza and Associated Wo	orks		Kaden Name Name Name Name Name Name Name Name	
vity ID	Activity Name		Mar Apr		2018 May	Jun	Jul
Retaining Structure	e RW_B-Section 1						
Site Formation - R	tetaining Structure RW_B						
Achievement of KI							
RWB10610	Achievement of KD-1(Stage 1) for RW_B						
RWB10620	KD-1(Stage 1)						
Achievement of KI	D-4 (Section 1) for RW_B						
RWB10630	Finishing works including feature wall						
RWB10640	Drainage works			_			
RWB10650	Road works			_			
Toll Collector Subv	way & Associated Works-Section 1						
Toll Collector Brid	ge (Portion I)-Section 1						Toll Collecte
Stage 1							
Field Works							
TCS1322	KD-1-(Stage 1)						
TCS1320	Achievement of KD-1(Stage 1) for toll collector bridge		or bridge				
Completion of Toll	Collector Bridge in Section 1						Completion
TCS1310	Finishing work,louver works			<u> </u>			Finishing wo
Toll Collector Sub	way & Associate Works (Portion I)-Section 1						
Stage 1							
Field Works - Com	npletion of Toll Collector Subway & Associate Works within Portion I		oway & Associate Works within Portion I				
TCS1530	Completion of Toll Collector Subway & Associate Works within Portion I		iate Works within Portion I				
Completion of Sta	ge 1 for Toll collector subway(Portion I)		y(Portion I)				
TCS1540	Achievement of KD-1( Stage 1) for toll collector subway(portion I)		tor subway(portion I)				
TCS1650	KD-1-(Stage 1)						
Completion of Sec	tion 1 for Toll collector subway(Portion I)						
TCS1510	Drainage works				Drainage works		
TCS1550	Internal finishing works						<u> </u>
Toll Collector Sub	way (Portion X)-Section 5						
Stage 3			Stage 3				
TCS1680	KD-3		KD-3				
TCS1180	Toll Canopy, Completion civil provision works for TCSS and E&M		Toll Canopy,Completion civil provision works for TCSS and E&M				
TCS1190	Achievement of KD-3(Stage 3) for toll collector subway(Portion X)		Achievement of KD-3(Stage 3) for toll collector subway(Portion X)				
Section 5							
TCS1200	Drainage works and street furniture installation for TCSS and E&M installa	tion					Drainage works a
TCS1210	Finishing works			_			
Bridge G2							
Stage 2						▼ Stage 2	
Field Works						▼ Field Works	
Deck					<b>→</b> Deck		
			·	:	i_		i
Remaining Lev	rel of Effort Critical Remaining Work		CRBC - Kaden JV	Date	Revision	Checked	Approved
Actual Work	◆ Milestone	Thuas	-Month Rolling Programme	25-04-18	4		
Remaining Wor	rk ▼ Summary	1 iiree-					

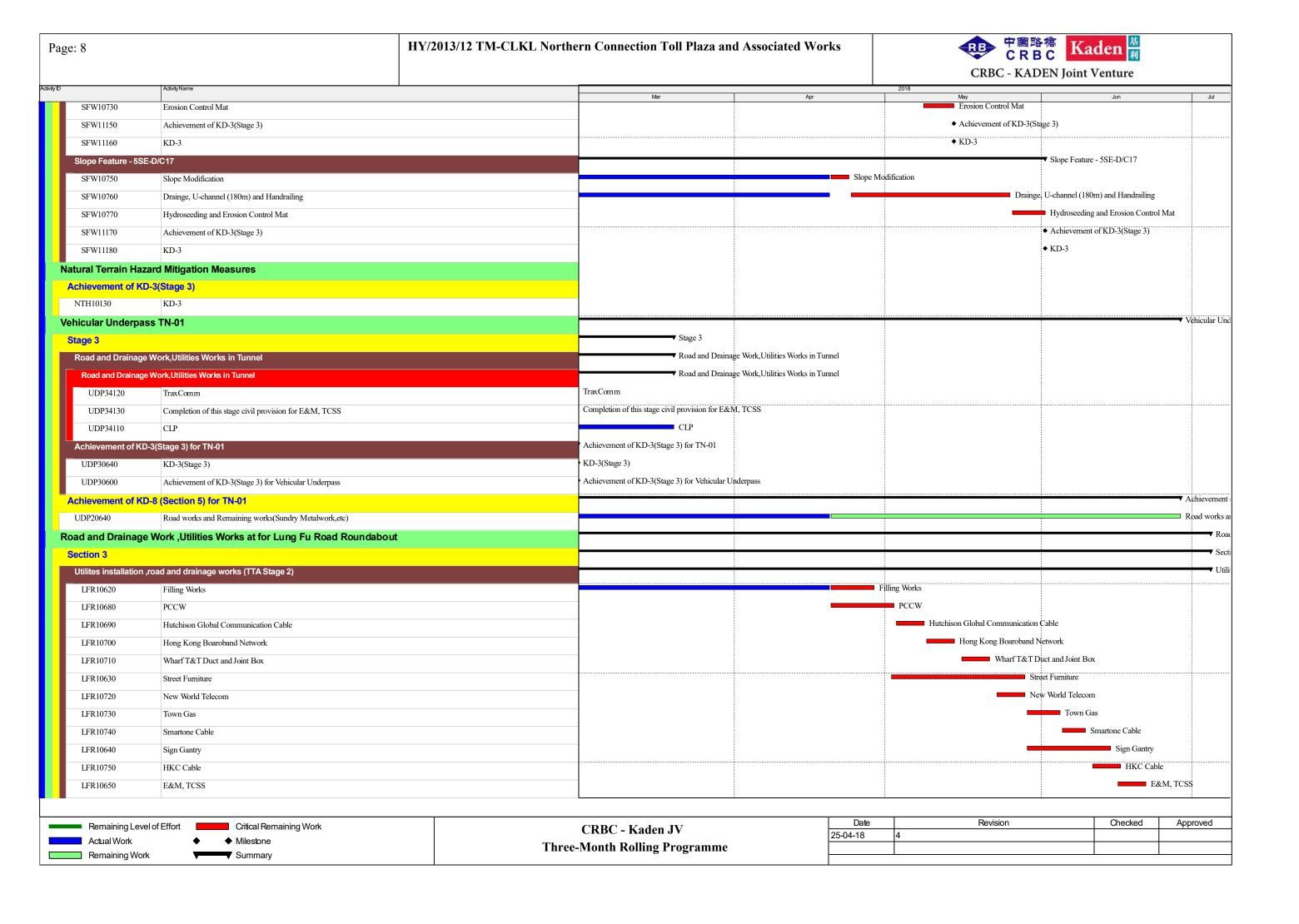


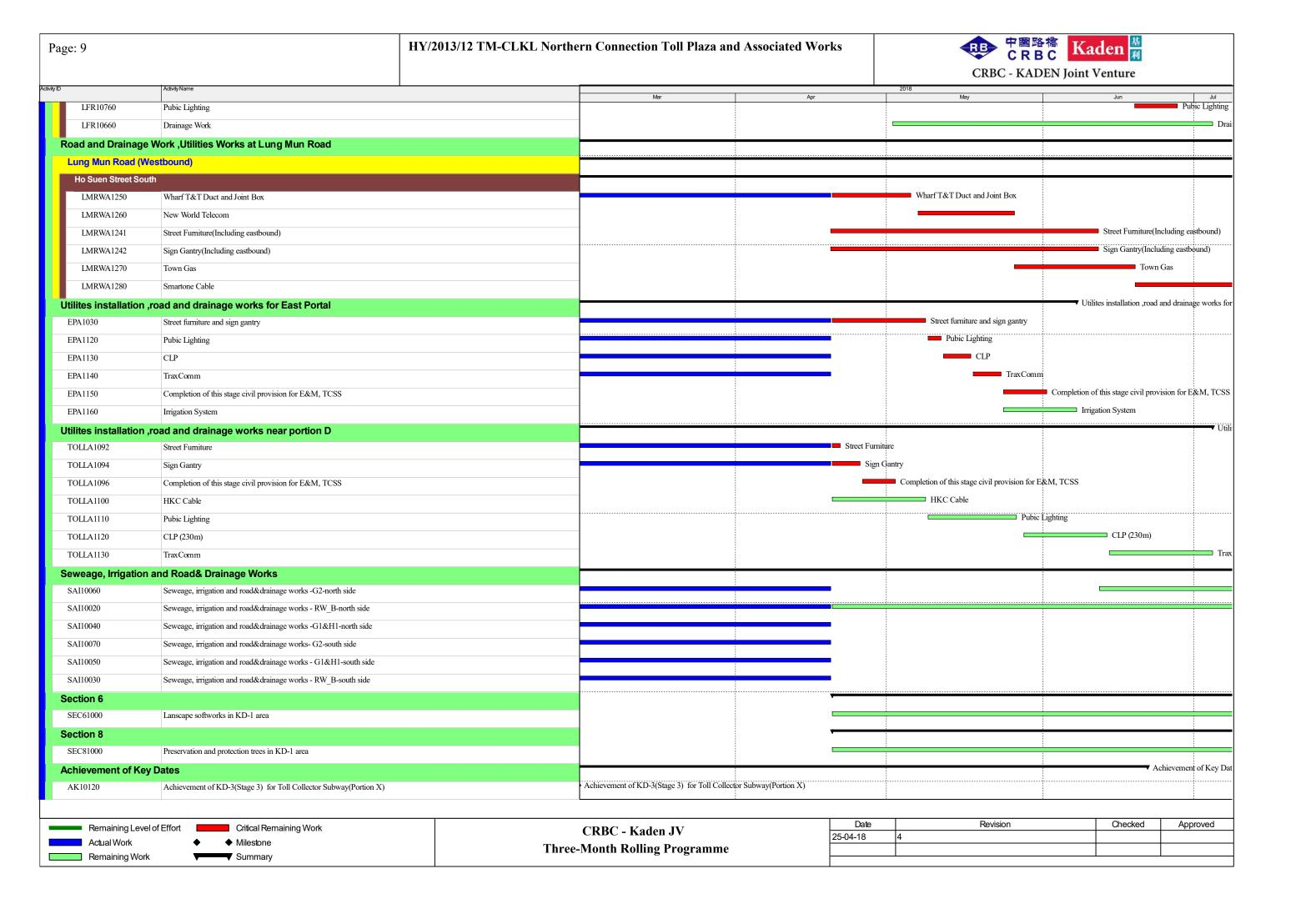






ge: 7		HY/2013/12 TM-CLKL Northern	Connection Toll Plaza and Associa	ted Works	では では では では では では では では では では	Kaden <sup>基</sup> pint Venture	
	Activity Name		Mar	Apr	2018 May	Jun	
SFW10990	Achievement of KD-3(Stage 3)		ivei	Λþi	iviay	Juli	
SFW11000	KD-3						
SFW10380	Complete slope 5SE-D/C152		◆ Complete slope 5SE-D/C152				
Slope Feature - 5SE-D	/C115						
SFW11010	Achievement of KD-3(Stage 3)						
SFW11020	KD-3						
Slope Feature - 5SE-D	/C18		▼ Slope Feature - 5\$E-D/C18				
SFW10480	Drainge, U-channel (60m) and Handrailing		Drainge, U-channel (60m) and H	andrailing			
SFW11030	Achievement of KD-3(Stage 3)		◆ Achievement of KD-3(Stage 3)				
SFW11040	KD-3		◆ KD-3				
Slope Feature - 5SE-Da	/C117				▼ Slope Feature - 5SE-D/C117		
SFW10500	Complete of Tunnel						
SFW11050	Achievement of KD-3(Stage 3)			◆ Achiev	rement of KD-3(Stage 3)		
SFW11060	KD-3			◆ KD-3	/		
SFW10510	Slope Modification				Modification		
SFW10530	Hydroseeding and Erosion Control Mat			_	seeding and Erosion Control Mat		
	Drainge, U-channel (70m) and Handrailing			11, 410	Drainge, U-channel (70m) and Handrailing		
Slope Feature - 5SE-D				Slone F	Feature - 5SE-D/C21		
_					ng and Stabilization		
SFW110560	Rock Mapping and Stabilization				ement of KD-3(Stage 3)		
	Achievement of KD-3(Stage 3)			◆ KD-3	ement of KD-3(Stage 3)		
SFW11080	KD-3						
SFW10570	Hydroseeding and Erosion Control Mat				eeding and Erosion Control Mat Feature - 5SE-D/C171		
Slope Feature - 5SE-D				▼ Slope F	eature - SSE-D/C1/1		
	Achievement of KD-3(Stage 3)						
SFW11100	KD-3				1 500 D (00)		
SFW10580	Complete slope 5SE-D/C21			◆ Comple	ete slope 5SE-D/C21		
Slope Feature - 5SE-D					Slope Feature - 5SE-D/C16		
SFW10650	Drainge, U-channel (70m) and Handrailing		<u></u>		Drainge, U-channel (70m) and Handrailing		
SFW10660	Hydroseeding and Erosion Control Mat				Hydroseeding and Erosion Control Mat		
	Achievement of KD-3(Stage 3)				◆ Achievement of KD-3(Stage 3)		
SFW11120	KD-3				◆ KD-3		
Slope Feature - 5SE-D					▼ Slope Feature - 5SE-D/F60		
SFW10680	Slope Modification			Slope Mod			
SFW10690	Drainge, U-channel (360m) and Handrailing				Drainge, U-channel (360m) and Handrailin		
SFW11130	Achievement of KD-3(Stage 3)				◆ Achievement of KD-3 (Stage 3)		
SFW11140	KD-3				◆ KD-3		
SFW10700	Hydroseeding and Erosion Control Mat				Hydroseeding and Erosion Con	rol Mat	
Slope Feature - 5SE-D	/C158				▼ Slope Feature - 5SE-D/C l 58		
SFW10720	Slope Modification				Slope Modification		
			,		•		
Remaining Level of	f Effort Critical Remaining Work	CI	RBC - Kaden JV	Date	Revision	Checked	Approve
Actual Work	◆ Milestone		onth Rolling Programme	25-04-18	4		-
Remaining Work	Summary	I III CC-IVIC	Homie i roër amilie		I		





## HY/2013/12 TM-CLKL Northern Connection Toll Plaza and Associated Works



					221 your venture	
ctivity ID	Activity Name	Ma		2018	1	1 64
ATZ10240	A 1'	Achievement of KD-3(Stage 3) for slope D	Apr	May	Jun	Jul
AK10340	Achievement of KD-3(Stage 3) for slope D	Achievement of KD-5(Stage 5) for slope D				
AK10300	Achievement of KD-3(Stage 3) for slope B	Achievement of KD-3(Stage 3) for slope B				
	, C , I	4.1: SWD 2/G				
AK10280	Achievement of KD-3(Stage 3) for slope A	Achievement of KD-3(Stage 3) for slope A				
AK10320	Achievement of KD-3(Stage 3) for slope C	Achievement of KD-3(Stage 3) for slope C				
		A Liver of CVD 2/4 · · · 2) G. TD E				
AK10250	Achievement of KD-3(stage 3) for TP_F	Achievement of KD-3(stage 3) for TP_F				
AK10330	Achievement of KD-8(Section 5) for slope C		◆ Achieveme	nt of KD-8(Section 5) for slope C		
	<u> </u>		A 11:	CVD 2/Ct 2) C VII d II II I		
AK10380	Achievement of KD-3(Stage 3) for Vehicular Underpass		◆ Achieveme	nt of KD-3(Stage 3) for Vehicular Underpass		
AK10210	Achievement of KD-3(Stage 3) for RW A		◆ Achi	evennent of KD-3(Stage 3) for RW_A		
				6 A 1 6 KD 2/G/ 2) 6 1 F		
AK10360	Achievement of KD-3(Stage 3) for slope E			◆ Achievement of KD-3(Stage 3) for slope E		
AK10350	Achievement of KD-8(Section 5) for slope D			◆ Achievement of KD-8(Section 5) for slo	pe D	
	A A A A A A A A A A A A A A A A A A A			A A 1:	D.	
AK10310	Achievement of KD-8(Section 5) for slope B			◆ Achievement of KD-8(Section 5) for slo	pe B	
AK10200	Achievement of KD-3(Stage 3) for Sewer Box Culvert				◆ Achievement of KD-3(Stage 3) for Sewer I	Box Culver
					CVD 2/G; 2) C D 1	
AK10470	Achievement of KD-3(Stage 3) for Road and drainage works near east portal				◆ Achievement of KD-3(Stage 3) for Road a	ind drainage
AK10290	Achievement of KD-8(Section 5) for slope A				◆ Achievement of KD-8(Section 5) for	slope A
AK10480	Achievement of KD-8(Section 5) for Road and drainage works near east portal				◆ Achievement of KD-8(Section 5)	for Road ar
AK10140	Achievement of KD-2(Stage 2) for Bridge G2				◆ Achievement of KD-2(Stag	ge 2)for Brid
					A A A I	2) C D
AK10455	Achievement of KD-3(Stage 3) for Road and draiange Works under TD1				◆ Achievement of KD-3(Sta	ge 3) for Ro
AK10430	Achievement of KD-3(Stage 3) for RW G				◆ Achieveme	ent of KD-3
	, o / _					
AK10400	Achievement of KD-3(Stage 3) for Roundabout works				◆ Achieveme	ent of KD-3
				1	1	1

Remaining Level of Effort

Actual Work

Remaining Work

Milestone

Summary

Page: 10

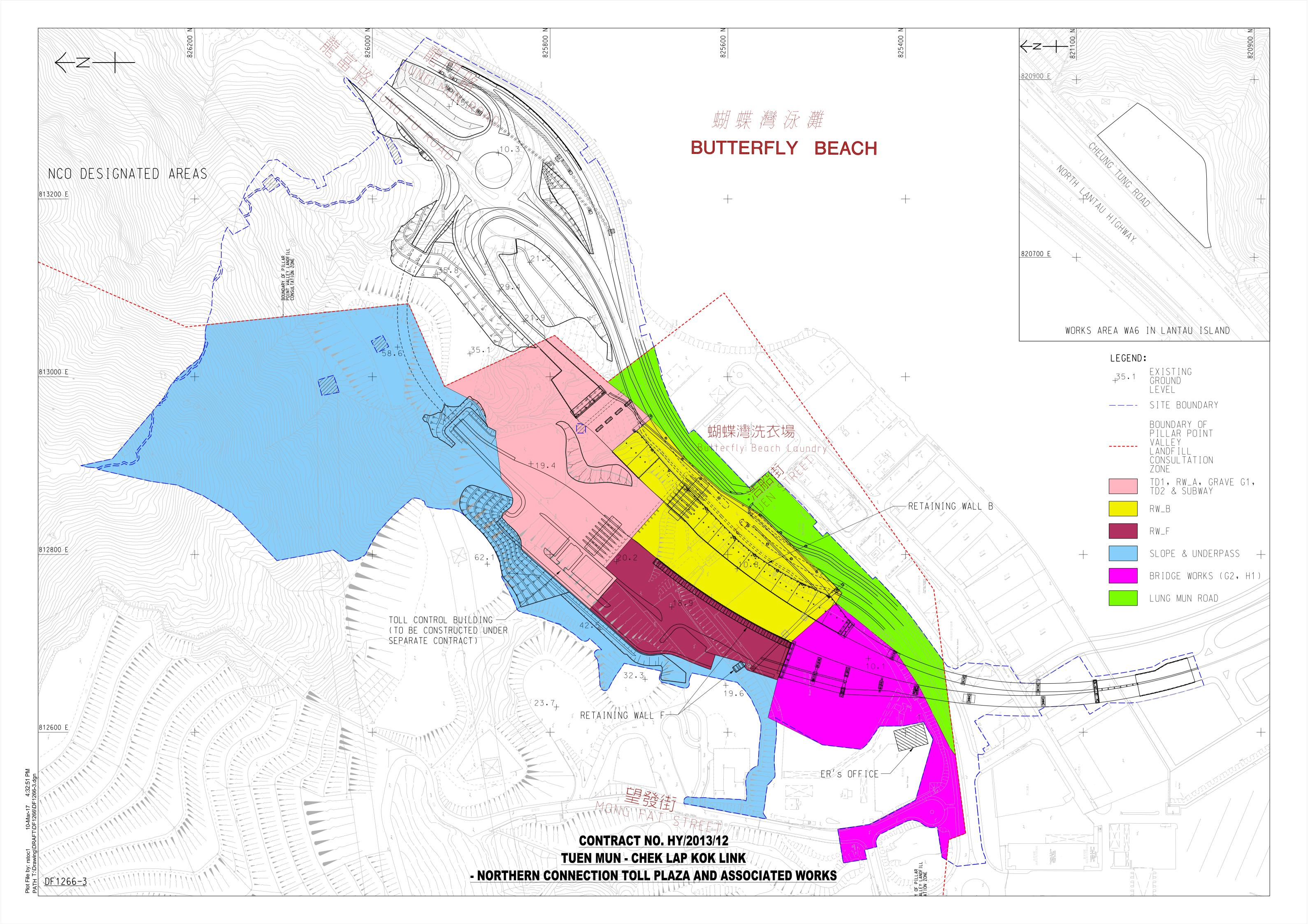
CRBC - Kaden JV Three-Month Rolling Programme

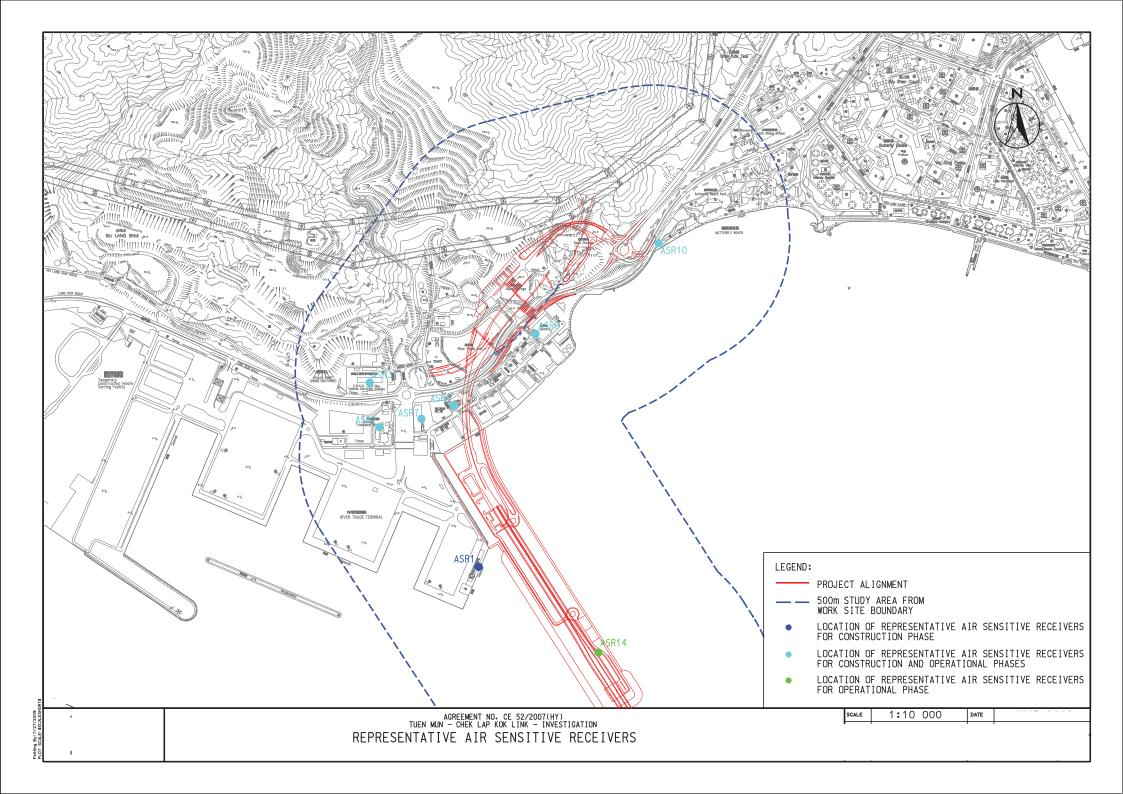
Date	Revision	Checked	Approved
25-04-18	4		



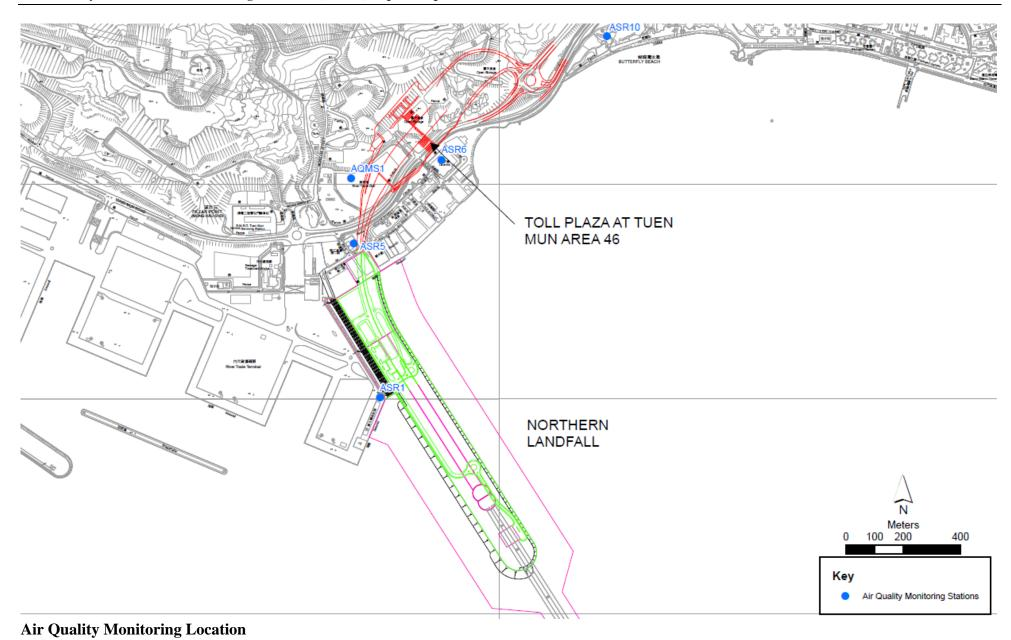
# **Appendix E**

**Monitoring Locations / Sensitive Receivers for the Contract** 

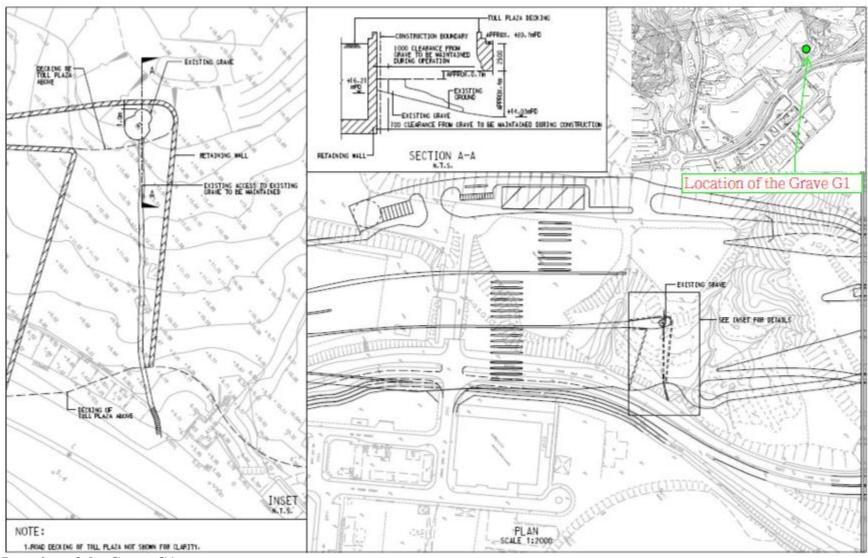




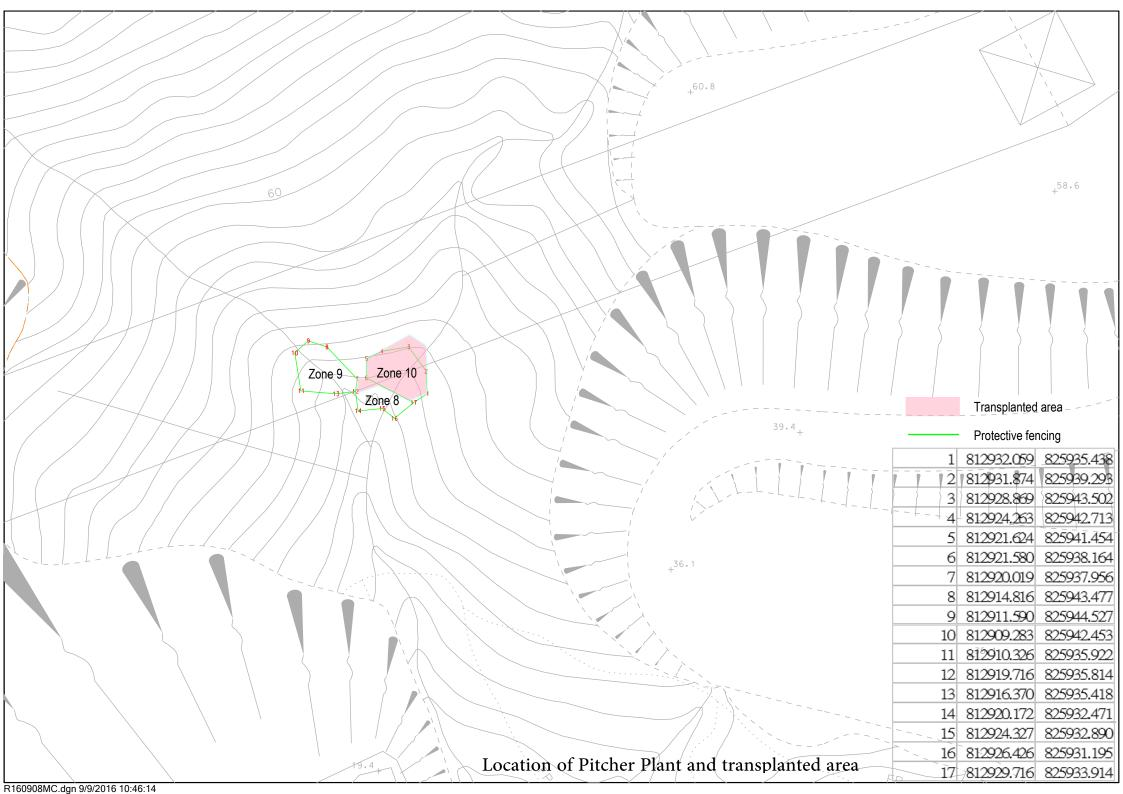








**Location of the Grave G1** 





# Appendix F

**Event and Action Plan** 



#### **Event and Action Plan for Air Quality**

EVENT		ACTION		
EVENI	ET <sup>(1)</sup>	IEC <sup>(1)</sup>	SOR <sup>(1)</sup>	Contractor(s)
Action Level			1	
Exceedance recorded	1 Identify the source. 2 Repeat measurements to confirm findings. If two consecutive measurements exceed Action Level, the exceedance is then confirmed. 3 Inform the IEC and the SOR 4 Investigate the cause of exceedance and check Contractor's working procedures to determine possible mitigation to be implemented. 5 If the exceedance is confirmed to be Project related after investigation, increase monitoring frequency to daily. 6 Discuss with the IEC and the Contractor on remedial actions required. 7 If exceedance continues, arrange meeting with the IEC and the SOR. 8 If exceedance stops, cease additional monitoring.	<ol> <li>Check monitoring data submitted by the ET.</li> <li>Check the Contractor's working method.</li> <li>If the exceedance is confirmed to be Project related after investigation, discuss with the ET and the Contractor on possible remedial measures.</li> <li>Advise the SOR on the effectiveness of the proposed remedial measures.</li> <li>Supervisor implementation of remedial measures.</li> </ol>	1 Confirm receipt of notification of failure in writing. 2 Notify the Contractor. 3 Ensure remedial measures properly implemented.	1 Rectify any unacceptable practice. 2 Amend working methods if appropriate 3 If the exceedance is confirmed to be Project related, submit proposals for remedial actions to IEC within 3 working days of notification 4 Implement the agreed proposals 5 Amend proposal if appropriate.
Limit Level				
Exceedance recorded	<ol> <li>Identify the source.</li> <li>Repeat measurement to confirm finding. If two consecutive measurements exceed Limit Level, the exceedance is then confirmed.</li> <li>Inform the IEC, the SOR, the DEP and the Contractor.</li> <li>Investigate the cause of exceedance and check Contractor's working procedures to determine possible mitigation to be implemented.</li> <li>If the exceedance is confirmed to be Project related after investigation, increase monitoring frequency to daily.</li> <li>Carry out analysis of the Contractor's working procedures to determine possible mitigation to be implemented.</li> <li>Arrange meeting with the IEC and the SOR to discuss the remedial actions to be taken.</li> <li>Assess effectiveness of the Contractor's remedial actions and keep the IEC, the DEP and the SOR informed of the results.</li> <li>If exceedance stops, cease additional monitoring.</li> </ol>	<ol> <li>Check monitoring data submitted by the ET.</li> <li>Check Contractor's working method.</li> <li>If the exceedance is confirmed to be Project related after investigation, discuss with the ET and the Contractor on possible remedial measures.</li> <li>Advise the SOR on the effectiveness of the proposed remedial measures.</li> <li>Supervisor implementation of remedial measures.</li> </ol>	1. Confirm receipt of notification of failure in writing.  2. Notify the Contractor.  3. If the exceedance is confirmed to be Project related after investigation, in consultation with the IEC, agree with the Contractor on the remedial measures to be implemented.  4. Ensure remedial measures are properly implemented.  5. If exceedance continues, consider what activity of the work is responsible and instruct the Contractor to stop that activity of work until the exceedance is abated.	action to avoid further exceedance.  2 If the exceedance is confirmed to be Project related after investigation, submit proposals for remedial actions to IEC within 3 working days of notification.  3 Implement the agreed proposals.  4 Amend proposal if appropriate.  5 Stop the relevant activity of works as determined by the SOR until the exceedance is abated.



## **Event and Action Plan for Landscape and Visual Impact**

EVENT		ACTI	ON	
ACTION LEVEL	ET	IEC	ER	Contractor
Design Check	Check final design conforms to the requirements of EP and prepare report.	Check report.     Recommend     remedial design if     necessary	Undertake remedial design if necessary	
Non- conformity on one occasion	Identify Source     Inform IEC and ER     Discuss remedial actions with IEC, ER and Contractor     Monitor remedial actions until rectification has been completed	<ul> <li>Check report</li> <li>Check Contractor's working method</li> <li>Discuss with ET and Contractor on possible remedial measures</li> <li>Advise ER on effectiveness of proposed remedial measures.</li> <li>Check implementation of remedial measures</li> </ul>	Notify Contractor     Ensure remedial measures are properly implemented	Amend working methods     Rectify damage and undertake any necessary replacement
Repeated Non-conformity	Identify Source Inform IEC and ER Increase monitoring frequency Discuss remedial actions with IEC, ER and Contractor Monitor remedial actions until rectification has been completed If nonconformity stops, cease additional monitoring	<ul> <li>Check monitoring report</li> <li>Check Contractor's working method</li> <li>Discuss with ET and Contractor on possible remedial measures</li> <li>Advise ER on effectiveness of proposed remedial measures</li> <li>Supervise implementation of remedial measures</li> </ul>	Notify Contractor     Ensure remedial measures are properly implemented	Amend working methods     Rectify damage and undertake any necessary replacement

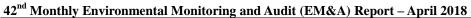


#### **Event / Action Plan for Cultural Heritage**

Action Level	ET	IC (E)	ER	Contractor
Non- conformity on one occasion	1. Identify Source 2. Inform the IEC and the ER 3. Discuss remedial actions with the IEC, the ER and the Contractor 4. Monitor remedial actions until rectification has been completed	1. Check report 2. Check the Contractor's working method 3. Discuss with the ET and the Contractor on possible remedial measures 4. Advise the ER on effectiveness of proposed remedial measures. 5. Check implementation of remedial measures.	Notify     Contractor     Ensure     remedial     measures are     properly     implemented	Amend working methods     Rectify damage and undertake any necessary replacement
Repeated Non-conformity	1. Identify Source 2. Inform the IC(E) and the ER 3. Increase monitoring frequency 4. Discuss remedial actions with the IC(E), the ER and the Contractor 5. Monitor remedial actions until 6. rectification has been completed 7. If exceedance stops, cease additional monitoring	1. Check monitoring report 2. Check the Contractor's working method 3. Discuss with the ES and the Contractor on possible remedial measures 4. Advise the ER on effectiveness of proposed remedial measures 5. Supervise implementation of remedial measures.	Notify the Contractor     Ensure remedial measures are properly implemented	Amend working methods     Rectify damage and undertake any necessary replacement

Note:

ET – Environmental Specialist, IEC – Independent Environmental Checker, ER – Engineer's Representative





#### **Event / Action Plan for General Ecology**

Action Level	ET	IEC	ER	Contractor
Non-conformity on one occasion	Identify Source     Inform the IEC and the ER     Discuss remedial actions with the IEC, the ER and the Contractor     Monitor remedial actions until rectification has been completed	<ul> <li>Check report</li> <li>Check the         Contractor's working method     </li> <li>Discuss with the ET and the Contractor on possible remedial measures</li> <li>Advise the ER on effectiveness of proposed remedial measures.</li> <li>Check implementation of remedial measures.</li> </ul>	Notify Contractor     Ensure remedial measures are properly implemented     Consider and instruct, if necessary, the Contractor to slow down or to stop all or part of the works in the case of a serious nonconformity until situation rectified.	<ul> <li>Amend working methods</li> <li>Rectify damage and undertake any necessary replacement</li> </ul>
Repeated Non conformity	Identify Source Inform the IC(E) and the ER Increase monitoring frequency Discuss remedial actions with the IC(E), the ER and the Contractor Monitor remedial actions until rectification has been completed If exceedance stops, cease additional monitoring	<ul> <li>Check monitoring report</li> <li>Check the Contractor's working method</li> <li>Discuss with the ES and the Contractor on possible remedial measures</li> <li>Advise the ER on effectiveness of proposed remedial measures</li> <li>Supervise implementation of remedial measures</li> </ul>	Notify the Contractor     Ensure remedial measures are properly implemented     Consider and instruct, if necessary, the Contractor to slow down or to stop all or part of the works in the case of a serious nonconformity until situation rectified.	Amend working methods     Rectify damage and undertake any necessary replacement

Note:

ET – Environmental Specialist, IC(E) – Independent Checker (Environmental), ER – Engineer's Representative



## Actions in the Event of Landfill Gas being Detected in Excavation / Confined Area

Parameter	Measurement	Action
Oxygen	< 19%	- Ventilate to restore oxygen to > 19%
	< 18%	<ul> <li>Stop work</li> <li>Evacuate personnel / prohibit entry</li> <li>Increase ventilation to restore to &gt; 19%</li> </ul>
Methane	> 10% LEL (> 0.5% v/v)	- Prohibit hot work - Ventilate to restore methane to < 10% LEL
	> 20% LEL (>1% v/v)	<ul> <li>Stop work</li> <li>Evacuate personnel / prohibit entry</li> <li>Increase ventilation to restore to &lt; 10%</li> </ul>
Carbon Dioxide	> 0.5%	- Ventilate to restore oxygen to < 0.5%
	> 1.5%	<ul> <li>Stop work</li> <li>Evacuate personnel / prohibit entry</li> <li>Increase ventilation to restore to &lt; 0.5%</li> </ul>



# Appendix G

**Monitoring Schedule** 



## **Impact Monitoring Schedule for April 2018**

	Date	Landfill Gas Monitoring	Landscape and Visual Monitoring
Sun	1-April-18		
Mon	2-April-18		
Tue	3-April-18	✓	
Wed	4-April-18	✓	
Thu	5-April-18		
Fri	6-April-18	✓	✓
Sat	7-April-18	✓	
Sun	8-April-18		
Mon	9-April-18	✓	
Tue	10-April-18	✓	
Wed	11-April-18	✓	
Thu	12-April-18	✓	
Fri	13-April-18	✓	✓
Sat	14-April-18	✓	
Sun	15-April-18		
Mon	16-April-18	✓	
Tue	17-April-18	✓	
Wed	18-April-18	✓	
Thu	19-April-18	✓	
Fri	20-April-18	✓	✓
Sat	21-April-18	✓	
Sun	22-April-18		
Mon	23-April-18	✓	
Tue	24-April-18	✓	
Wed	25-April-18	✓	
Thu	26-April-18	✓	
Fri	27-April-18	✓	✓
Sat	28-April-18	✓	
Sun	29-April-18		
Mon	30-April-18	✓	

✓	Monitoring Day
	Sunday or Public Holiday



## **Impact Monitoring Schedule for May 2018**

	Date	Landfill Gas Monitoring	Landscape and Visual Monitoring
Tue	1-May-18		
Wed	2-May-18	<b>√</b>	
Thu	3-May-18	✓	
Fri	4-May-18	✓	✓
Sat	5-May-18	✓	
Sun	6-May-18		
Mon	7-May-18	<b>√</b>	
Tue	8-May-18	✓	
Wed	9-May-18	✓	
Thu	10-May-18	✓	
Fri	11-May-18	✓	✓
Sat	12-May-18	<b>√</b>	
Sun	13-May-18		
Mon	14-May-18	✓	
Tue	15-May-18	✓	
Wed	16-May-18	✓	
Thu	17-May-18	✓	
Fri	18-May-18	✓	✓
Sat	19-May-18	✓	
Sun	20-May-18		
Mon	21-May-18	✓	
Tue	22-May-18		
Wed	23-May-18	✓	
Thu	24-May-18	✓	
Fri	25-May-18	✓	✓
Sat	26-May-18	✓	
Sun	27-May-18		
Mon	28-May-18	✓	
Tue	29-May-18	✓	
Wed	30-May-18	✓	
Thu	31-May-18	✓	

✓	Monitoring Day
	Sunday or Public Holiday



# Appendix H

**Calibration Certificates of Monitoring Equipment** 

# **CERTIFICATION** OF CALIBRATION





Date Of Calibration: 20-Jun-2017 Certificate Number: G503226\_2/18640

### ISSUED BY: GEOTECHNICAL INSTRUMENTS (UK) LTD

**Fugro Geotechnical Services Ltd** Customer:

Units 6, 8-11 10/F Worldwide Industrial Centre 43-47 Shan Mei Street

Fo Tan Sha Tin, N.T. HONG KONG

Description:

Gas Analyser

Model:

BIOGAS 5000

Serial Number: G503226

#### **UKAS Accredited results:**

Results after adjustment:

	Methane (CH₄)					
Certified Gas (%)	Instrument Reading (%)	Uncertainty (%)				
5.1	4.9	0.41				
15.0	14.8	0.64				
50.0	49.4	0.94				

	Carbon Dioxide (CO <sub>2</sub> )				
Certified Gas (%)	Instrument Reading (%)	Uncertainty (%)			
5.1	5.0	0.43			
15.0	14.9	0.70			
50.0	50.0	1.1			

	Oxygen (O₂)	
Certified Gas (%)	Instrument Reading (%)	Uncertainty (%)
20.9	20.9	0.31

The inwards assessment was carried out 14-Jun-2017.

The maximum adjustment is larger than the inwards assessment uncertainty.

Inwards assessment data is available if requested.

All concentrations are molar.

CH<sub>4</sub>, CO<sub>2</sub> readings recorded at:

37.2 °C ± 1.5 °C

O2 reading recorded at:

26.8 °C ± 1.5 °C

Barometric Pressure:

1012 mbar ± 3 mbar

Method of Test: The analyser is calibrated in a temperature controlled chamber using a series of reference gases, in compliance with procedure LP004.

This certificate is issued in accordance with the laboratory accreditation requirements of the United Kingdom Accreditation Service. It provides traceability of measurement to the SI system of units and/or to units of measurement realised at the National Physical Laboratory or other recognised national metrology institutes. This certificate may not be reproduced other than in full, except with the prior written approval of the issuing laboratory.

Page 1 of 2 | LP015GIUKAS-2.2

# CERTIFICATION OF CALIBRATION



Date Of Calibration: 20-Jun-2017 Certificate Number: G503226\_2/18640

## ISSUED BY: GEOTECHNICAL INSTRUMENTS (UK) LTD

The reported expanded uncertainty is based on a standard uncertainty multiplied by a coverage factor of k=2, providing a level of confidence of approximately 95%. The uncertainty evaluation has been carried out in accordance with UKAS requirements.

Calibrations marked 'Non-UKAS Accredited results' on this certificate have been included for completeness.

#### Non-UKAS Accredited results:

Baromet	er (mbar)
Reference	Instrument Reading
1012	1014

Approved by Signatory

Dawn Hemings

Laboratory Inspection

This certificate is issued in accordance with the laboratory accreditation requirements of the United Kingdom Accreditation Service. It provides traceability of measurement to the SI system of units and/or to units of measurement realised at the National Physical Laboratory or other recognised national metrology institutes. This certificate may not be reproduced other than in full, except with the prior written approval of the issuing laboratory.

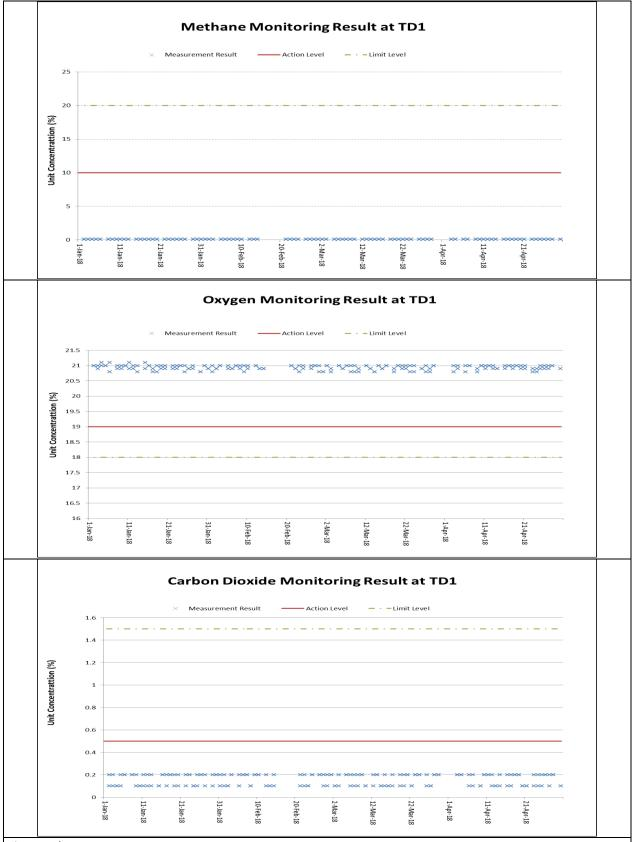
Page 2 of 2 | LP015GIUKAS-2.2



# **Appendix I**

**Landfill Gas Monitoring Results and Graphical Plots** 

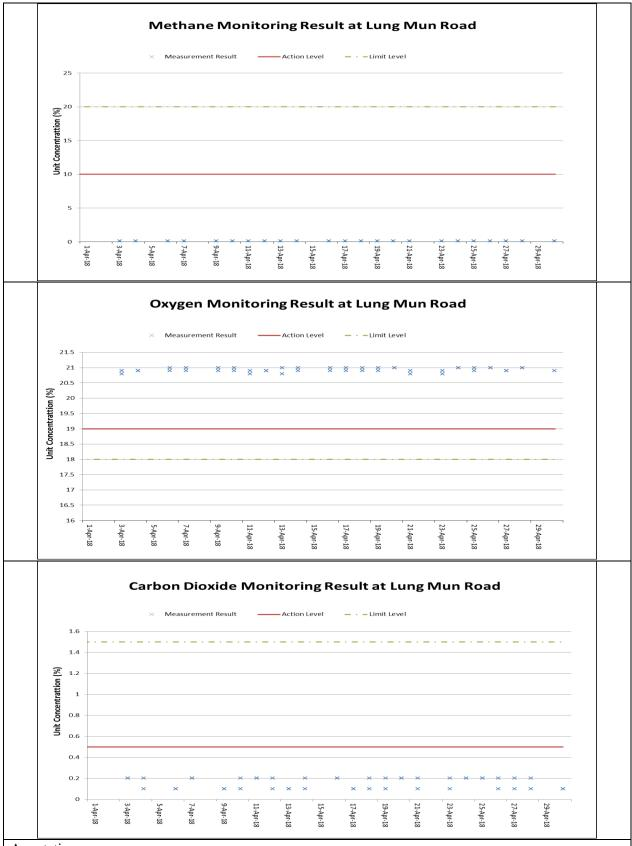




#### Annotation:

During 1 to 30 April 2018, major construction activity at TD1 and the specified works included excavation, stitching, blinding, formworking, steel-fixing and concreting. The weather condition varied from sunny to rainy. The monitoring data was provided by the Contractor followed to their QA/QC control.





#### Annotation:

During 3 to 30 April 2018, major construction activity at Lung Mun Road and the specified works included excavation, blinding, formworking, steel-fixing and concreting. The weather condition varied from sunny to rainy. The monitoring data was provided by the Contractor followed to their QA/QC control.

#### Landfill Gas Monitoring Results (TD1)

Monitoring					Me	thane (%)		0	xygen (%)		Carbo	on Dioxide (%	a)
Location	Date	Time	Weather	Temperature (°C)	Measurement Result	Action Level	Limit Level	Measurement Result	Action Level	Limit Level	Measurement Result	Action Level	Limit Level
	3/4/2018	8:00	Hazy	22	0.1	10	20	21	19	18	0.2	0.5	1.5
	3/4/2018	14:00	Hazy	27	0.1	10	20	21	19	18	0.2	0.5	1.5
	4/4/2018	8:00	Hazy	23	0.1	10	20	20.8	19	18	0.2	0.5	1.5
	4/4/2018	14:00	Hazy	28	0.1	10	20	20.9	19	18	0.2	0.5	1.5
	6/4/2018	8:00	Cloudy	17	0.1	10	20	21	19	18	0.2	0.5	1.5
	6/4/2018	14:00	Cloudy	26	0.1	10	20	20.8	19	18	0.1	0.5	1.5
	7/4/2018	8:00	Cloudy	16	0.1	10	20	21	19	18	0.2	0.5	1.5
	7/4/2018	14:00	Cloudy	20	0.1	10	20	21	19	18	0.1	0.5	1.5
	9/4/2018	8:00	Fine	19	0.1	10	20	21	19	18	0.2	0.5	1.5
	9/4/2018	14:00		27	0.1	10	20	20.9	19	18	0.1	0.5	1.5
	10/4/2018	8:00	Fine	21	0.1	10	20	20.8	19	18	0.1	0.5	1.5
	10/4/2018	14:00		28	0.1	10	20	21	19	18	0.2	0.5	1.5
	11/4/2018	8:00	Sunny	22	0.1	10	20	21	19	18	0.2	0.5	1.5
	11/4/2018	14:00		28	0.1	10	20	20.9	19	18	0.2	0.5	1.5
	12/4/2018	8:00	Sunny	24 28	0.1	10	20	21	19	18	0.2	0.5	1.5
	12/4/2018	14:00			0.1	10	20	21	19	18	0.2	0.5	1.5
	13/4/2018	8:00	Fine	25 31	0.1	10	20	21	19	18	0.1	0.5	1.5
	13/4/2018 14/4/2018	14:00		25	0.1 0.1	10 10	20	20.9	19 19	18 18	0.1	0.5 0.5	1.5
	14/4/2018	8:00 14:00	Cloudy	30	0.1	10	20	20.9	19	18	0.1	0.5	1.5
	16/4/2018	8:00		17	0.1	10	20	20.9	19	18	0.2	0.5	1.5
	16/4/2018	14:00	Cloudy	20		10	20		19	18		0.5	
	17/4/2018	8:00		17	0.1	10	20	21 20.9	19	18	0.1	0.5	1.5
TD1	17/4/2018	14:00	Hazy	23	0.1	10	20	20.9	19	18	0.2	0.5	1.5
	18/4/2018	8:00		21	0.1	10	20	21	19	18	0.1	0.5	1.5
	18/4/2018	14:00	Cloudy	26	0.1	10	20	21	19	18	0.1	0.5	1.5
	19/4/2018	8:00		21	0.1	10	20	20.9	19	18	0.2	0.5	1.5
	19/4/2018	14:00	Hazy	26	0.1	10	20	21	19	18	0.2	0.5	1.5
	20/4/2018	8:00	an 1	22	0.1	10	20	21	19	18	0.2	0.5	1.5
	20/4/2018	14:00	Cloudy	26	0.1	10	20	20.9	19	18	0.1	0.5	1.5
	21/4/2018	8:00	11	23	0.1	10	20	21	19	18	0.1	0.5	1.5
	21/4/2018	14:00	Hazy	27	0.1	10	20	20.9	19	18	0.1	0.5	1.5
	23/4/2018	8:00	Hazy	24	0.1	10	20	21	19	18	0.1	0.5	1.5
	23/4/2018	14:00	пагу	30	0.1	10	20	20.8	19	18	0.1	0.5	1.5
	24/4/2018	8:00	Cloudy	24	0.1	10	20	20.9	19	18	0.2	0.5	1.5
	24/4/2018	14:00	Cioudy	26	0.1	10	20	20.9	19	18	0.1	0.5	1.5
	25/4/2018	8:00	Hazy	23	0.1	10	20	20.8	19	18	0.2	0.5	1.5
	25/4/2018	14:00	11azy	25	0.1	10	20	21	19	18	0.1	0.5	1.5
	26/4/2018	8:00	) Hami	22	0.1	10	20	20.9	19	18	0.2	0.5	1.5
	26/4/2018	14:00	Hazy	24	0.1	10	20	21	19	18	0.2	0.5	1.5
	27/4/2018	8:00	) (1 )	23	0.1	10	20	20.9	19	18	0.2	0.5	1.5
	27/4/2018	14:00	Cloudy	28	0.1	10	20	21	19	18	0.1	0.5	1.5
	28/4/2018	8:00	Claud	23	0.1	10	20	20.9	19	18	0.2	0.5	1.5
	28/4/2018	14:00	Cloudy	26	0.1	10	20	21	19	18	0.2	0.5	1.5
	30/4/2018	8:00	Цот	24	0.1	10	20	21	19	18	0.2	0.5	1.5
	30/4/2018	14:00	Hazy	29	0.1	10	20	20.9	19	18	0.1	0.5	1.5

Remark:

Parameter	Criteria	Measurement
Owwan	Action Level	< 19%
Oxygen	Limit Level	< 18%
Methane	Action Level	> 10% LEL (> 0.5% v/v)
Methane	Limit Level	> 20% LEL (>1% v/v)
Carbon	Action Level	> 0.5%
Dioxide	Limit Level	> 1.5%

Landfill Gas Monitoring Results (Lung Mun Road)

						thane (%)	icsuits (Li	ing Mun Road)	xvgen (%)		Carbo	n Dioxide (%	9)
Monitoring Location	Date	Time	Weather	Temperature (°C)	Measurement	Action	Limit	Measurement	Action	Limit	Measurement	Action	Limit
	3/4/2018	9.00		22	Result	Level	Level	Result	Level	Level	Result	Level	Level
	3/4/2018	8:00 14:00	Hazy	22 27	0.1	10 10	20	21	19 19	18 18	0.2	0.5 0.5	1.5
	3/4/2018 4/4/2018	8:00		23	0.1 0.1	10	20	20.9 20.8	19	18	0.2	0.5	1.5
	4/4/2018	14:00	Hazy	28	0.1	10	20	20.8	19	18	0.2	0.5	1.5
	6/4/2018	8:00	Cloudy	17	0.1	10	20	20.9	19	18	0.1	0.5	1.5
	6/4/2018	14:00		26	0.1	10	20	20.9	19	18	0.1	0.5	1.5
	7/4/2018	8:00		16	0.1	10	20	20.9	19	18	0.1	0.5	1.5
	7/4/2018	14:00	Cloudy	20	0.1	10	20	20.9	19	18	0.2	0.5	1.5
	9/4/2018	8:00		19	0.1	10	20	21	19	18	0.1	0.5	1.5
	9/4/2018	14:00	Fine	27	0.1	10	20	20.9	19	18	0.1	0.5	1.5
	10/4/2018	8:00	***	21	0.1	10	20	21	19	18	0.1	0.5	1.5
	10/4/2018	14:00	Fine	28	0.1	10	20	20.9	19	18	0.2	0.5	1.5
	11/4/2018	8:00		22	0.1	10	20	21	19	18	0.2	0.5	1.5
	11/4/2018	14:00	Sunny	28	0.1	10	20	20.8	19	18	0.2	0.5	1.5
	12/4/2018	8:00	Cummu	24	0.1	10	20	20.9	19	18	0.1	0.5	1.5
	12/4/2018	14:00	Sunny	28	0.1	10	20	20.9	19	18	0.2	0.5	1.5
	13/4/2018	8:00	)	25	0.1	10	20	20.9	19	18	0.1	0.5	1.5
	13/4/2018	14:00	Cloudy Cloudy Cloudy	31	0.1	10	20	20.8	19	18	0.1	0.5	1.5
	14/4/2018	8:00		25	0.1	10	20	21	19	18	0.2	0.5	1.5
	14/4/2018	14:00		30	0.1	10	20	20.9	19	18	0.1	0.5	1.5
	16/4/2018	8:00		17	0.1	10	20	21	19	18	0.2	0.5	1.5
	16/4/2018	14:00		20	0.1	10	20	21	19	18	0.2	0.5	1.5
Lung Mun	17/4/2018	8:00		17	0.1	10	20	20.9	19	18	0.1	0.5	1.5
Road	17/4/2018	14:00	Timey	23	0.1	10	20	21	19	18	0.1	0.5	1.5
	18/4/2018	8:00	Cloudy	21	0.1	10	20	20.9	19	18	0.2	0.5	1.5
	18/4/2018	14:00		26	0.1	10	20	21	19	18	0.1	0.5	1.5
	19/4/2018	8:00	Hazy	21	0.1	10	20	20.9	19	18	0.2	0.5	1.5
	19/4/2018	14:00	,	26	0.1	10	20	21	19	18	0.1	0.5	1.5
	20/4/2018	8:00	Cloudy	22	0.1	10	20	20.9	19	18	0.2	0.5	1.5
	20/4/2018	14:00		26	0.1	10	20	21	19	18	0.2	0.5	1.5
	21/4/2018	8:00	Hazy	23	0.1	10	20	21	19	18	0.2	0.5	1.5
	21/4/2018	14:00	-	27	0.1	10	20	20.8	19	18	0.1	0.5	1.5
	23/4/2018	8:00	Hazy	24	0.1	10	20	20.9	19	18	0.1	0.5	1.5
	23/4/2018	14:00	-	30	0.1	10	20	20.8	19	18	0.2	0.5	1.5
	24/4/2018 24/4/2018	8:00 14:00	Cloudy	24 26	0.1	10	20	20.9	19	18	0.2	0.5	1.5
				23	0.1	10		21	19	18	0.2	0.5	1.5
	25/4/2018 25/4/2018	8:00 14:00	Hazy	25	0.1	10	20	21 20.9	19	18	0.2	0.5	1.5
	26/4/2018	8:00		23	0.1 0.1	10 10	20	20.9	19 19	18 18	0.2	0.5 0.5	1.5
	26/4/2018	14:00	Hazy	24	0.1	10	20	21	19	18	0.2	0.5	1.5
	27/4/2018	8:00		23	0.1	10	20	21	19	18	0.1	0.5	1.5
	27/4/2018	14:00	Cloudy	28	0.1	10	20	20.9	19	18	0.2	0.5	1.5
	28/4/2018	8:00		23	0.1	10	20	20.9	19	18	0.1	0.5	1.5
	28/4/2018	14:00	Cloudy	26	0.1	10	20	20.9	19	18	0.2	0.5	1.5
	30/4/2018	8:00		24	0.1	10	20	21	19	18	0.1	0.5	1.5
	30/4/2018	14:00	Hazy	29	0.1	10	20	20.9	19	18	0.1	0.5	1.5

Remark:

Parameter	Criteria	Measurement
Oxygen	Action Level	< 19%
Oxygen	Limit Level	< 18%
Methane	Action Level	> 10% LEL (> 0.5% v/v)
Methane	Limit Level	> 20% LEL (>1% v/v)
Carbon	Action Level	> 0.5%
Dioxide	Limit Level	> 1.5%



# Appendix J

**Investigation Report for Exceedance** 

## Contract No. HY/2013/12 Tuen Mun - Chek Lap Kok Link - Northern Connection Toll Plaza and Associated Works

## **Investigation Report on Action or Limit Level Non-compliance**

Date	13 April 2018			
<b>Environmental Aspect</b>	Air Quality			
Parameter	1-hour TSP			
Monitoring Location	ASR5 (Pillar Point Fire Station)			
Measurement Period	14:38-15:38			
Action Level (ug/m3)	340			
Limit Level (ug/m3)	500			
Measured Level (ug/m3)	389			
Exceedance	Action Level			
Possible reason for Action or Limit Level Non-compliance	<ol> <li>According to site information provided by CRBC-Kaden JV, temporary traffic arrangement at Lung Mun Road and Lung Fu Road, retaining structure at TP-G, drainage works at Portion H, +19 Platform and Underpass, construction of pile cap at Portion F and construction of storage area at Retaining Wall B were conducted on 13 April 2018.</li> <li>To reduce dust impact arising from the construction, mitigation measures for construction dust control were implemented. They include the followings:-         <ul> <li>water trucks were arranged on haul road to keep road surface wet (refer to photo 1, 12 and water spraying record)</li> <li>for un-accessible area, water spraying by workers was provided (refer to photo 2, 3, 8, 9, 11 and water spraying record)</li> <li>Hydro seeding or covered part of the exposed slopes and stockpile by tarpaulin sheet (refer to Photo 4, 5 and 10)</li> <li>to set speed control at 8 km/hr for all vehicles using the haul road (refer to photo 6 and 7)</li> </ul> </li> <li>According to the weather station setting up at ASR5 under Contract No. HY/2012/08, south-easterly wind at 3.6 to 4.0 m/s was blowing between 14:00 to 16:00.</li> <li>Although monitoring station ASR5 was located at the downstream of Portion F according to the wind data at ASR5, most of the site area at Portion F was hard paved and only consecution of pile cap was undertaken on 13 April 2018. It is unlikely to create heavy construction dust impact. Furthermore, to reduce dust impact arising from the construction area Portion F more effective, the Contractor increase the water spraying frequency to once per 15 mins during working hours.</li> <li>Review the monitoring result at other monitoring stations which was located more closely to the major works area +19 platform, Portion H and Lung Mun Road no exceedence was recorded at similar time. (Ref. to Figure 1 &amp; 2, Photo 8 to 12)</li> <li>During the join site inspection with ER, Contractor and</li></ol>			

	mitigation measures were implemented properly at those works area during the time of monitoring according to the water spraying record. ET was observed that the contractor was properly implemented the dust mitigation measure under EMIS requirement and no environmental issue related to dust aspect was observed. (Ref. to Photo 8 to 11 and water spraying record)
	7. Therefore the exceedance of Air Quality Monitoring at ASR5 was due to other pollutant source rather than the construction site.
	8. Based on above investigation, the exceedance is unlikely related to the Contract work and no corrective action was required accordingly.
Action to be taken	ET will continue regular audit and inspection for the implemented dust mitigation measures during the construction period.

### **Photo Record**




Photo 1 Watering of haul road by water truck to keep road surface wet



Photo 2 Water spraying by worker for unaccessible area.



**Photo 3** Water spraying by worker for at Portion F.



Photo 4 Hydro seeding for the exposed slope at Retaining Wall B



**Photo 5** Covered part of the exposed slopes and stockpile by tarpaulin sheet.



**Photo 6** Set speed control at ~8km/hr for all vehicles using the haul road



**Photo 7** Set speed control at ~8km/hr for all vehicles using the haul road at Portion F



**Photo 8** Site area keeping wet was observed at Portion H during the join site inspection on 10 April 2018



**Photo 9** Site area keeping wet was observed at Portion F during the join site inspection on 10 April 2018



**Photo 10** Dust mitigation measure was observed at Portion H during the join site inspection on 17 April 2018



**Photo 11** Dust mitigation measure was observed at Lung Mun Road during the join site inspection on 17 April 2018



**Photo 12** Watering of haul road and stockpile by water truck at Portion F



**Photo 13** Drainage works at Platform 19



**Photo 14** Construction of storage area at Retaining Wall B.



Photo 15 Drainage works at Portion H



Photo 16 Construction of pile cap at Portion F

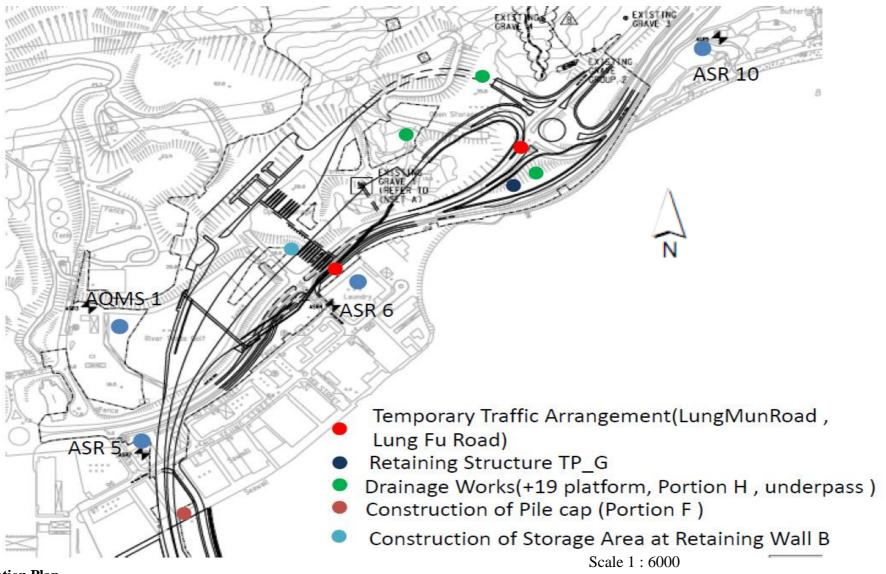


Figure 1. Location Plan

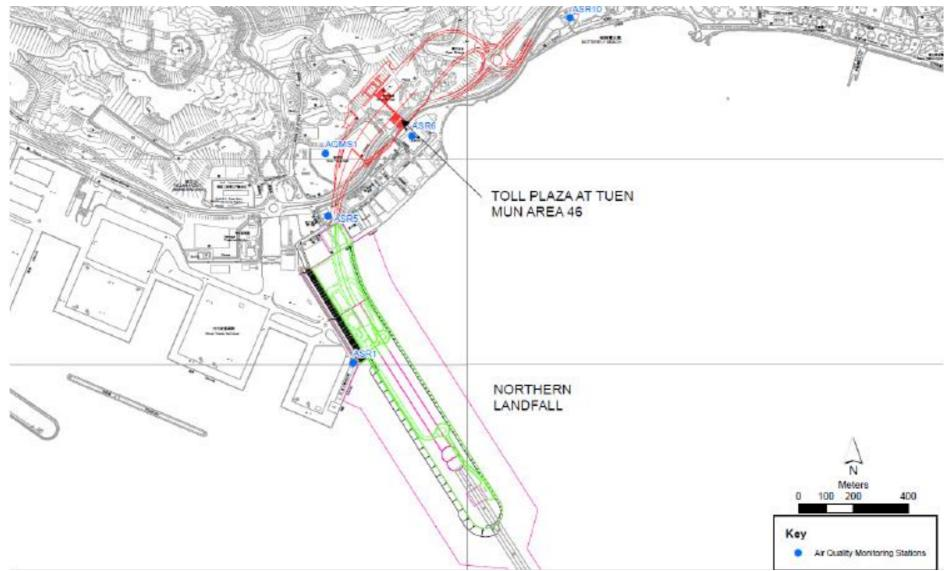


Figure 2. Air Monitoring Loaction

Table 1. 1-Hr TSP Monitoring Result of 13 April 2018

TMCLKL	HY/2012/08	13/4/2018	AQMS1	Sunny	13:59	1-hour TSP	121	ug/m3
TMCLKL	HY/2012/08	13/4/2018	AQMS1	Sunny	15:01	1-hour TSP	91	ug/m3
TMCLKL	HY/2012/08	13/4/2018	AQMS1	Sunny	16:03	1-hour TSP	80	ug/m3
TMCLKL	HY/2012/08	13/4/2018	ASR1	Sunny	13:48	1-hour TSP	138	ug/m3
TMCLKL	HY/2012/08	13/4/2018	ASR1	Sunny	14:50	1-hour TSP	72	ug/m3
TMCLKL	HY/2012/08	13/4/2018	ASR1	Sunny	15:52	1-hour TSP	75	ug/m3
TMCLKL	HY/2012/08	13/4/2018	ASR10	Sunny	13:14	1-hour TSP	79	ug/m3
TMCLKL	HY/2012/08	13/4/2018	ASR10	Sunny	14:16	1-hour TSP	47	ug/m3
TMCLKL	HY/2012/08	13/4/2018	ASR10	Sunny	15:18	1-hour TSP	41	ug/m3
TMCLKL	HY/2012/08	13/4/2018	ASR5	Sunny	13:36	1-hour TSP	134	ug/m3
TMCLKL	HY/2012/08	13/4/2018	ASR5	Sunny	14:38	1-hour TSP	389	ug/m3
TMCLKL	HY/2012/08	13/4/2018	ASR5	Sunny	15:40	1-hour TSP	111	ug/m3
TMCLKL	HY/2012/08	13/4/2018	ASR6	Sunny	13:25	1-hour TSP	67	ug/m3
TMCLKL	HY/2012/08	13/4/2018	ASR6	Sunny	14:27	1-hour TSP	72	ug/m3
TMCLKL	HY/2012/08	13/4/2018	ASR6	Sunny	15:29	1-hour TSP	70	ug/m3
TMCLKL	HY/2012/08	13/4/2018	AQMS1	Sunny	17:05	24-hour TSP	46	ug/m3
TMCLKL	HY/2012/08	13/4/2018	ASR1	Sunny	16:54	24-hour TSP	62	ug/m3
TMCLKL	HY/2012/08	13/4/2018	ASR10	Sunny	15:18	24-hour TSP	29	ug/m3
TMCLKL	HY/2012/08	13/4/2018	ASR5	Sunny	16:42	24-hour TSP	68	ug/m3
TMCLKL	HY/2012/08	13/4/2018	ASR6	Sunny	16:31	24-hour TSP	43	ug/m3

Table 2. Wind Direction and Speed data during Air Quality Monitoring

		<b>C</b>	
Date	Time	Average of Wing Speed (m/s)	Average of Wind Direction (degree)
13/4/2018	14:00	3.6	135
13/4/2018	15:00	3.6	135
13/4/2018	16:00	4.0	140

Remarks:

Wind speed and direction data was extracted from the weather station located at ASR5 set up by ET of Contract HY/2012/08

			F應水司			E #0.7	T == ++n
地點: Portion F	星期日	星期一	星期二	星期三	星期四	星期五	星期六
0.00	4月08日	4月09日	4月10日	4月11日	4月12日	4月13日	4月14日
8:00 - 8:15		V				_	
8:15 - 8:30							~
8:30 - 8:45						_	
8:45 - 9:00					~	_	0
9:00 - 9:15		~				~	
9:15 - 9:30							
9:30 - 9:45						~	
9:45 - 10:00							/
10:00 - 10:15						~	
10:15 - 10:30							~
10:30 - 10:45				/	/		/
10:45 - 11:00				_			~
11:00 - 11:15			/		/	/	
11:15 - 11:30							
11:30 - 11:45		/	/				/
11:45 - 12:00			~	/	/	/	~
12:00 - 12:15			./	./			-
12:15 - 12:30				1	/		
12:30 - 12:45		/			1		_
12:45 - 13:00						. /	- /
13:00 - 13:15		-	/	. /	1/	1/	
13:15 - 13:30					/	1	
13:30 - 13:45		~	1	/	1	1/	
13:45 - 14:00		/	/		1	-	1
14:00 - 14:15		_			1		/
14:15 - 14:30				1	/	~	~
14:30 - 14:45	ALCOHOLD THE RESIDENCE OF THE PARTY OF THE P	1			- /	/	~
14:45 - 15:00							10
15:00 - 15:15						1/	
15:15 - 15:30				./	/	1	
15:30 - 15:45		-		/		1	
15:45 - 16:00		7		. /		/	
16:00 - 16:15		1		1	-	-	~
16:15 - 16:30				-			
16:30 - 16:45			-				
16:45 - 17:00				-		1	
17:00 - 17:15			1			V ,	1
		~			- /		1
17:15 - 17:30		/	-			/	1
17:30 - 17:45		-	1	-		1	-
17:45 - 18:00		1	1	1	MA	1	1
Verified by Tommy Law (ES)	12	The state of the s	( )	TO THE	Jan	Tol.	Sel
Date	11.14/2	_ ~	Q	-	•	-	

			The contract of the second	220, 20/2			
物學が	星期日	星期一	星期二	星期三	星期四	星期五	星期六
地點: アイル ワー	4月08日	4月09日	4月10日	4月11日	4月12日	4月13日	4月14日
8:00 - 8:30		/					
8:30 - 9:00			~			_	
9:00 - 9:30			~				
9:30 - 10:00							
10:00 - 10:30					~		
10:30 - 11:00							
11:00 - 11:30							
11:30 - 12:00							~/
12:00 - 12:30							
12:30 - 13:00							
13:00 - 13:30							
13:30 - 14:00							
14:00 - 14:30							
14:30 - 15:00							
15:00 - 15:30							
15:30 - 16:00			_				
16:00 - 16:30							
16:30 - 17:00		~					
17:00 - 17:30			<b>/</b>				
17:30 - 18:00							
			7/20		Cope	1	

Verified by Tommy Law (ES)

Date

			1/FC /J / PI			V	
地點: 6/ 06	星期日	星期一	星期二	星期三	星期四	星期五	星期六
Soft	4月08日	4月09日	4月10日	4月11日	4月12日	4月13日	4月14日
8:00 - 8:30		V		~		V	~
8:30 - 9:00				/	<b>→</b>		~
9:00 - 9:30							~
9:30 - 10:00			1		· · ·	✓	/
10:00 - 10:30			~				1
10:30 - 11:00			レ				1
11:00 - 11:30							<b>∠</b>
11:30 - 12:00			V	/			
12:00 - 12:30			V				
12:30 - 13:00		/				/	
13:00 - 13:30			V				
13:30 - 14:00			/			/	1/
14:00 - 14:30							
14:30 - 15:00							1
15:00 - 15:30			/				
15:30 - 16:00			/				
16:00 - 16:30					<u></u>		
16:30 - 17:00		V	✓		~	/	~
17:00 - 17:30						/	
17:30 - 18:00			V		V	/	V
Worified by Tommy Cour (FS)	15	Tar	Car	ton	tre	To	Er

Verified by Tommy Law (ES)

Date

	+n _	+n	_ = +n =	_ +n _	_ = +n m	_ +n	++n
地點: Centus	星期日	星期一	星期二	星期三	星期四	星期五	星期六
Dinler	4月08日	4月09日	4月10日	4月11日	4月12日	4月13日	4月14日
8:00 - 8:30							~
8:30 - 9:00							
9:00 - 9:30							
9:30 - 10:00			_	2			
10:00 - 10:30		/				_	
10:30 - 11:00		/			· /	V	
11:00 - 11:30					i_		
11:30 - 12:00							
12:00 - 12:30							
12:30 - 13:00							
13:00 - 13:30			<u></u>				
13:30 - 14:00							
14:00 - 14:30				/			
14:30 - 15:00							
15:00 - 15:30							
15:30 - 16:00							
16:00 - 16:30							
16:30 - 17:00						<u></u>	
17:00 - 17:30		/					
17:30 - 18:00							
		1	N	~	~	~	2

Verified by Tommy Law (ES)

Date

N 17276

## 地盆水車灑水記錄表(2018)

4月08日 4月09日 4月10日 4月11日 4月12日 4月13日 4月14日   8:00 - 8:30   9:00   9:00 - 9:30   9:30 - 10:00   10:30   11:00   11:30   11:30   12:30   12:30   13:30   13:30   14:30   14:30   14:30   15:30 - 15:30   15:30 - 16:30   16:30 - 17:30   17:30 - 17:30   17:30 - 18:00   17:30 - 17:30   17:30 - 18:00   17:3		星期日	星期一	星期二	星期三	星期四	星期五	星期六
8:30 - 9:00       9:00 - 9:30         9:30 - 10:00       9:30 - 10:00         10:00 - 10:30       10:30 - 11:00         11:00 - 11:30       11:30 - 12:00         12:00 - 12:30       12:30 - 13:00         13:00 - 13:30       13:30 - 14:00         13:30 - 14:00       14:30 - 15:00         15:00 - 15:30       15:30 - 16:00         15:30 - 16:00       15:30 - 16:00         17:30 - 17:30       17:30 - 18:00		4月08日	4月09日	4月10日	4月11日	4月12日	4月13日	4月14日
9:00 - 9:30 9:30 - 10:00 10:00 - 10:30 10:30 - 11:00 11:00 - 11:30 11:30 - 12:00 12:00 - 12:30 12:30 - 13:00 13:00 - 13:30 13:30 - 14:00 14:00 - 14:30 15:00 - 15:30 15:00 - 15:30 16:30 - 17:00 17:30 - 18:00	8:00 - 8:30			✓			~	
9:30 - 10:00 10:00 - 10:30 10:30 - 11:00 11:00 - 11:30 11:00 - 11:30 11:30 - 12:00 12:00 - 12:30 12:30 - 13:00 13:30 - 13:30 13:30 - 14:00 14:00 - 14:30 15:00 - 15:30 15:30 - 16:00 16:00 - 16:30 17:30 - 17:30 17:30 - 18:00	8:30 - 9:00				1		/	
10:00 - 10:30       10:30 - 11:00       10:30 - 11:00       10:30 - 11:30       11:00 - 11:30       11:30 - 12:00       11:30 - 12:00       11:30 - 12:30<				$\sim$			/	
10:30 - 11:00       /       <						/		
11:00 - 11:30       ////////////////////////////////////	10:00 - 10:30			/			~	
11:30 - 12:00       ////////////////////////////////////		TANANDA MANAGAMATAN AND AND AND AND AND AND AND AND AND A	/	/				
12:00 - 12:30         12:30 - 13:00         13:00 - 13:30         13:30 - 14:00         14:00 - 14:30         14:30 - 15:00         15:00 - 15:30         15:30 - 16:00         16:00 - 16:30         17:00 - 17:30         17:30 - 18:00					/		/	
12:30 - 13:00       J       J       J         13:00 - 13:30       J       J       J         13:30 - 14:00       J       J       J         14:00 - 14:30       J       J       J         14:30 - 15:00       J       J       J         15:00 - 15:30       J       J       J         15:30 - 16:00       J       J       J         16:00 - 16:30       J       J       J         17:00 - 17:30       J       J       J         17:30 - 18:00       J       J       J						/	V	
13:00 - 13:30       /       <	12:00 - 12:30							
13:30 - 14:00       /       <	12:30 - 13:00							
14:00 - 14:30       /       <	13:00 - 13:30			/				V
14:30 - 15:00       /       <	13:30 - 14:00						<b>✓</b>	
15:00 - 15:30       /       <	14:00 - 14:30							
15:30 - 16:00       /       <	14:30 - 15:00			/				
16:00 - 16:30       16:30 - 17:00       17:00 - 17:30       17:30 - 18:00	15:00 - 15:30							
16:30 - 17:00     /       17:00 - 17:30     /       17:30 - 18:00     /	15:30 - 16:00							
17:00 - 17:30       17:30 - 18:00			/					
17:30 - 18:00	16:30 - 17:00							
	17:00 - 17:30			/				
Lis lander les for he la law to las lander last outer last on the law for the	17:30 - 18:00		Lai len Zun					

Verified by Tommy Law (ES)

Date



## 地盆水車灑水記錄表(2018)

			7/ LO - D - E	7 2311-76 / 5			
	星期日	星期一	星期二	星期三	星期四	星期五	星期六
	4月08日	4月09日	4月10日	4月11日	4月12日	4月13日	4月14日
8:00 - 8:30		V	V	~		~	
8:30 - 9:00			~		_		
9:00 - 9:30			✓	~	~		
9:30 - 10:00			V		~		~
10:00 - 10:30			V		~		
10:30 - 11:00			V		~	_	~
11:00 - 11:30					~	~	~/
11:30 - 12:00			/			~	/
12:00 - 12:30			/	V	_		V
12:30 - 13:00							
13:00 - 13:30			/				
13:30 - 14:00			~				~
14:00 - 14:30					~		
14:30 - 15:00			~				
15:00 - 15:30							1
15:30 - 16:00			~		/		<b>→</b>
16:00 - 16:30							~
16:30 - 17:00			$\sim$	/	~		
17:00 - 17:30			V	/	V		
17:30 - 18:00					V		
Worified by Tommy ( and (ES)	3	DAS	*	京	更	7	R

Verified by Tommy Law (ES)

Date





### Appendix K

**Checklist for Landscape and Visual Monitoring** 

#### Contract No. HY/2013/12

### Tuen Mun – Chek Lap Kok Link – Northern Connection Toll Plaza and Associated Works

### Landscape and Visual Checklist





Monitoring Date: <u>06<sup>th</sup> Apr 2018</u>

Item	Environmental Protection Measures	Location/ Timing	Implementation		St	atus		Remarks
			Agent	A	UA	IR	NA	
1	Existing trees on boundary of the Project Area shall be carefully protected during construction. Detailed Tree Protection Specification shall be provided in the Contract Specification. Under this specification, the Contractor shall be required to submit, for approval, a detailed working method statement for the protection of trees prior to undertaking any works adjacent to all retained trees, including trees in contractor's works areas. (Tree protection measures will be detailed at Tree Removal Application stage)	All areas / During construction	Design Consultant/ Contractor	1				
2	Trees unavoidably affected by the works shall be transplanted where practical. Trees will be transplanted straight to their final receptor site and not held in a temporary nursery. A detailed Tree Transplanting Specification shall be provided in the Contract Specification. Sufficient time for necessary tree root and crown preparation periods shall be allowed in the project programme	All areas / During construction	Design Consultant/ Contractor	1				Tree Transplanting works conducted on 22-May-17.
3	Hillside and roadside screen planting to proposed roads, associated structures and slope works	All areas / During construction	Design Consultant/ Contractor				1	Construction of roads planting not commenced yet
4	Hydroseeding or sheeting of soil stockpiles with visually unobtrusive material (in earth tone)	All areas / During construction	Design Consultant/ Contractor				√	No stockpile in the reporting period
5	Screening of construction works by hoardings around works area in visually unobtrusive colours, to screen works	All areas / During construction	Design Consultant/ Contractor				1	For some area, erection of hoarding was not feasible due to the limitation of

						traffic sight line; water barrier with panel was used to screen works.
6	Control night-time lighting and glare by hooding all lights	All areas / During construction	Design Consultant/ Contractor	1		Only temporary traffic management lighting was applied.
7	Ensure no run-off into water body adjacent to the Project Area	All areas / During construction	Design Consultant/ Contractor	1		
8	Avoidance of excessive height and bulk of buildings and structures	All areas / During construction	Design Consultant/ Contractor		1	No high-rise building would be constructed.
9	Recycle/Reuse all felled trees and vegetation, e.g. mulching	All areas / During construction	Design Consultant/ Contractor		1	
10	Compensatory tree planting shall be provided to the satisfaction of relevant Government departments. Required numbers and locations of compensatory trees shall be determined and agreed separately with Government during the Tree Felling Application process under ETWBTC 3/2006		Design Consultant/ Contractor		1	Compensatory planting will be carry out in later stage of the project.

Legend: A=Acceptable, UA= Unacceptable, IR=Improvement Required, N/A=Not Applicable

Note: All item reference to Technical Memorandum on Environmental Impact Assessment, TM-CLKL EIA Section 10.9 & Project EM&A Manual Section 7.6

Checked and Monitored by: Chung Koon Wah Albert (RLA) No. R-150 (Date) 30/4/2018


Checked by: Tw Tom(ET) 7 May 2018 (Date)

(IEC) 7 May 2018 (Date)


(F. C. TSANG)



Item 1. Existing trees on boundary of the Project Area should be protected carefully during construction.



Item 2. Tree Transplanting works conducted on 22-May-17.



Item 5. Hoarding with panel around works area & Item 6. Temporary traffic management lighting.



Item 7. Ensure no run-off into water body.

#### Contract No. HY/2013/12

### Tuen Mun – Chek Lap Kok Link – Northern Connection Toll Plaza and Associated Works

### Landscape and Visual Checklist



Monitoring Date: 13th Apr 2018

Item	Environmental Protection Measures	Location/ Timing	Implementation		St	atus		Remarks
			Agent	A	UA	IR	NA	
1	Existing trees on boundary of the Project Area shall be carefully protected during construction. Detailed Tree Protection Specification shall be provided in the Contract Specification. Under this specification, the Contractor shall be required to submit, for approval, a detailed working method statement for the protection of trees prior to undertaking any works adjacent to all retained trees, including trees in contractor's works areas. (Tree protection measures will be detailed at Tree Removal Application stage)	All areas / During construction	Design Consultant/ Contractor	1				
2	Trees unavoidably affected by the works shall be transplanted where practical. Trees will be transplanted straight to their final receptor site and not held in a temporary nursery. A detailed Tree Transplanting Specification shall be provided in the Contract Specification. Sufficient time for necessary tree root and crown preparation periods shall be allowed in the project programme	All areas / During construction	Design Consultant/ Contractor	1				Tree Transplanting works conducted on 22-May-17.
3	Hillside and roadside screen planting to proposed roads, associated structures and slope works	All areas / During construction	Design Consultant/ Contractor				1	Construction of roads planting not commenced yet
4	Hydroseeding or sheeting of soil stockpiles with visually unobtrusive material (in earth tone)	During construction	Design Consultant/ Contractor				√	No stockpile in the reporting period
5	Screening of construction works by hoardings around works area in visually unobtrusive colours, to screen works	All areas / During construction	Design Consultant/ Contractor				1	For some area, erection of hoarding was not feasible due to the limitation of

						traffic sight line; water barrier with panel was used to screen works.
6	Control night-time lighting and glare by hooding all lights	All areas / During construction	Design Consultant/ Contractor	1		Only temporary traffic management lighting was applied.
7	Ensure no run-off into water body adjacent to the Project Area	All areas / During construction	Design Consultant/ Contractor	1		
8	Avoidance of excessive height and bulk of buildings and structures	All areas / During construction	Design Consultant/ Contractor		1	No high-rise building would be constructed.
9	Recycle/Reuse all felled trees and vegetation, e.g. mulching	All areas / During construction	Design Consultant/ Contractor		1	
10	Compensatory tree planting shall be provided to the satisfaction of relevant Government departments. Required numbers and locations of compensatory trees shall be determined and agreed separately with Government during the Tree Felling Application process under ETWBTC 3/2006	During construction	Design Consultant/ Contractor		1	Compensatory planting will be carry out in later stage of the project.

Legend: A=Acceptable, UA= Unacceptable, IR=Improvement Required, N/A=Not Applicable

Note: All item reference to Technical Memorandum on Environmental Impact Assessment, TM-CLKL EIA Section 10.9 & Project EM&A Manual Section 7.6

Checked and Monitored by: Chung Koon Wah Albert (RLA) No. R-150 (Date) 30/4/2018

Checked by: (Date) Checked by:




Item 1. Existing trees on boundary of the Project Area should be protected carefully during construction.



Item 2. Tree Transplanting works conducted on 22-May-17.



Item 5. Hoarding with panel around works area & Item 6. Temporary traffic management lighting.



Item 7. Ensure no run-off into water body.

### Contract No. HY/2013/12

### Tuen Mun - Chek Lap Kok Link - Northern Connection Toll Plaza and Associated Works

### Landscape and Visual Checklist



Monitoring Date: 20th Apr 2018

Item	Environmental Protection Measures	Location/ Timing	Implementation		St	atus		Remarks
			Agent	A	UA	IR	NA	
1	Existing trees on boundary of the Project Area shall be carefully protected during construction. Detailed Tree Protection Specification shall be provided in the Contract Specification. Under this specification, the Contractor shall be required to submit, for approval, a detailed working method statement for the protection of trees prior to undertaking any works adjacent to all retained trees, including trees in contractor's works areas. (Tree protection measures will be detailed at Tree Removal Application stage)	All areas / During construction	Design Consultant/ Contractor	1				
2	Trees unavoidably affected by the works shall be transplanted where practical. Trees will be transplanted straight to their final receptor ssite and not held in a temporary nursery. A detailed Tree Transplanting Specification shall be provided in the Contract Specification. Sufficient time for necessary tree root and crown preparation periods shall be allowed in the project programme	All areas / During construction	Design Consultant/ Contractor	1				Tree Transplanting works conducted on 22-May-17.
3	Hillside and roadside screen planting to proposed roads, associated structures and slope works	All areas / During construction	Design Consultant/ Contractor				1	Construction of roads planting not commenced yet
4	Hydroseeding or sheeting of soil stockpiles with visually unobtrusive material (in earth tone)	All areas / During construction	Design Consultant/ Contractor				<b>V</b>	No stockpile in the reporting period
5	Screening of construction works by hoardings around works area in visually unobtrusive colours, to screen works	All areas / During construction	Design Consultant/ Contractor				1	For some area, erection of hoarding was not feasible due to the limitation of

						traffic sight line; water barrier with panel was used to screen works.
6	Control night-time lighting and glare by hooding all lights	All areas / During construction	Design Consultant/ Contractor	1		Only temporary traffic management lighting was applied.
7	Ensure no run-off into water body adjacent to the Project Area	All areas / During construction	Design Consultant/ Contractor	1		
8	Avoidance of excessive height and bulk of buildings and structures	All areas / During construction	Design Consultant/ Contractor		1	No high-rise building would be constructed.
9	Recycle/Reuse all felled trees and vegetation, e.g. mulching	All areas / During construction	Design Consultant/ Contractor		1	
10	Compensatory tree planting shall be provided to the satisfaction of relevant Government departments. Required numbers and locations of compensatory trees shall be determined and agreed separately with Government during the Tree Felling Application process under ETWBTC 3/2006		Design Consultant/ Contractor		1	Compensatory planting will be carry out in later stage of the project.

Legend: A=Acceptable, UA= Unacceptable, IR=Improvement Required, N/A=Not Applicable

Note: All item reference to Technical Memorandum on Environmental Impact Assessment, TM-CLKL EIA Section 10.9 & Project EM&A Manual Section 7.6

Checked and Monitored by: Chung Koon Wah Albert (RLA) No. R-150 (Date) 30/4/2018

Checked by:


Checked by:

Checked by:

(IEC) 7 May (Date)



Item 1. Existing trees on boundary of the Project Area should be protected carefully during construction.



Item 2. Tree Transplanting works conducted on 22-May-17.

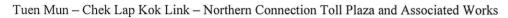


Item 5. Hoarding with panel around works area & Item 6. Temporary traffic management lighting.



Item 7. Ensure no run-off into water body.

#### Contract No. HY/2013/12



### Landscape and Visual Checklist

Monitoring Date: 27th Apr 2018



Item	Environmental Protection Measures	Location/ Timing	Implementation		St	atus		Remarks
			Agent	A	UA	IR	NA	
1	Existing trees on boundary of the Project Area shall be carefully protected during construction. Detailed Tree Protection Specification shall be provided in the Contract Specification. Under this specification, the Contractor shall be required to submit, for approval, a detailed working method statement for the protection of trees prior to undertaking any works adjacent to all retained trees, including trees in contractor's works areas. (Tree protection measures will be detailed at Tree Removal Application stage)	All areas / During construction	Design Consultant/ Contractor	1				
2	Trees unavoidably affected by the works shall be transplanted where practical. Trees will be transplanted straight to their final receptor site and not held in a temporary nursery. A detailed Tree Transplanting Specification shall be provided in the Contract Specification. Sufficient time for necessary tree root and crown preparation periods shall be allowed in the project programme	All areas / During construction	Design Consultant/ Contractor	<b>V</b>				Tree Transplanting works conducted on 22-May-17.
3	Hillside and roadside screen planting to proposed roads, associated structures and slope works	All areas / During construction	Design Consultant/ Contractor				√	Construction of roads planting not commenced yet
4	Hydroseeding or sheeting of soil stockpiles with visually unobtrusive material (in earth tone)	All areas / During construction	Design Consultant/ Contractor				1	No stockpile in the reporting period
5	Screening of construction works by hoardings around works area in visually unobtrusive colours, to screen works	All areas / During construction	Design Consultant/ Contractor				√	For some area, erection of hoarding was not feasible due to the limitation of

						traffic sight line; water barrier with panel was used to screen works.
6	Control night-time lighting and glare by hooding all lights	All areas / During construction	Design Consultant/ Contractor	<b>V</b>		Only temporary traffic management lighting was applied.
7	Ensure no run-off into water body adjacent to the Project Area	All areas / During construction	Design Consultant/ Contractor	1		
8	Avoidance of excessive height and bulk of buildings and structures	All areas / During construction	Design Consultant/ Contractor		1	No high-rise building would be constructed.
9	Recycle/Reuse all felled trees and vegetation, e.g. mulching	All areas / During construction	Design Consultant/ Contractor		1	
10	Compensatory tree planting shall be provided to the satisfaction of relevant Government departments. Required numbers and locations of compensatory trees shall be determined and agreed separately with Government during the Tree Felling Application process under ETWBTC 3/2006	During construction	Design Consultant/ Contractor		1	Compensatory planting will be carry out in later stage of the project.

Legend: A=Acceptable, UA= Unacceptable, IR=Improvement Required, N/A=Not Applicable

Note: All item reference to Technical Memorandum on Environmental Impact Assessment, TM-CLKL EIA Section 10.9 & Project EM&A Manual Section 7.6

Checked and Monitored by: Chung Koon Wah Albert (RLA) No. R-150 (Date) 30/4/2018

Checked by: Two Tom(ET) 7 May 2018
Checked by: The Checked by:




Item 1. Existing trees on boundary of the Project Area should be protected carefully during construction.



Item 2. Tree Transplanting works was conducted on 22-May-17.



Item 5. Hoarding with panel around works area & Item 6. Temporary traffic management lighting.



Item 7. Ensure no run-off into water body.



### Appendix L

**Monthly Summary Waste Flow Table** 

### Appendix A – Monthly Waste Flow Table

#### Monthly Summary Waste Flow Table for 2018 (year)

		Annual Quanti	ties of Inert C&	kD Materials Ge	nerated Month	ıly	Ann	ual Quantities o	of C&D Wastes	Generated Mor	<u>nthly</u>
Month	Total Quantity Generated	Broken Concrete	Reused in the Contract	Reused in other Projects	Disposed as Public Fill	Imported Fill	Metals (see note 4)	Paper / cardboard packaging (see note 4)	Plastics & Rubber (see note 2)	Chemical Waste	Others (general refuse)
	(in '000m <sup>3</sup> )	(in '000m <sup>3</sup> )	(in '000m <sup>3</sup> )	(in '000m <sup>3</sup> )	(in '000m <sup>3</sup> )	(in '000m <sup>3</sup> )	(in '000kg)	(in '000kg)	(in '000kg)	(in '000kg)	(in '000m <sup>3</sup> )
Jan	3.292	0.000	0.180	0.802	2.000	0.000	0.000	0.000	0.000	0.000	0.310
Feb	1.782	0.000	0.110	0.482	1.036	0.000	0.000	0.000	0.000	0.000	0.154
Mar	7.041	0.000	0.130	0.418	6.167	0.000	0.000	0.000	0.000	0.040	0.286
Apr	4.669	0.000	0.173	0.372	3.936	0.000	0.000	0.000	0.000	0.000	0.188
May	0.000										
June	0.000										
Sub-total	16.784										
July	0.000										
Aug	0.000										
Sept	0.000										
Oct	0.000										
Nov	0.000										
Dec	0.000										
Total	16.784	0.000	0.593	2.074	13.139	0.000	0.000	0.000	0.000	0.040	0.938

#### Notes:

- 1 The waste flow table shall also include C&D materials that are specified in the contract to be imported for use at the Site.
- 2 Plastics refer to plastic bottles/containers, plastic sheets/foam from packaging materials.
- 3 Broken concrete for recycling into aggregates.



### Appendix M

**Environmental Mitigation and Enhancement Measures Implementation Schedule (EMIS)** 

Air Quali	ity					-		. 1	
EIA	EM&A Manual	al Environmental Protection Measures	Location/ Timing	Implementation	Relevant Standard or	Implementation Stages			Status *
reference	reference			Agent	Requirement	D	C	0	
4.8.1	3.8	An effective watering programme of twice daily watering with complete coverage, is estimated to reduce by 50%. This is recommended for all areas in order to reduce dust levels to a minimum;	All areas / throughout construction period	Contractor	TMEIA Avoid smoke impacts and disturbance		Y		<b>√</b>
4.8.1	3.8	Watering of the construction sites in Lantau for 8 times/day and in Tuen Mun for 12 times/day to reduce dust emissions by 87.5% and 91.7% respectively and shall be undertaken.	All areas / throughout construction period	Contractor	TMEIA Avoid dust generation		Y		<b>√</b>
4.8.1	3.8	The Contractor shall, to the satisfaction of the Engineer, install effective dust suppression measures and take such other measures as may be necessary to ensure that at the Site boundary and any nearby sensitive receiver, dust levels are kept to acceptable levels.	All areas / throughout construction period	Contractor	TMEIA Avoid dust generation		Y		√
4.8.1	3.8	The Contractor shall not burn debris or other materials on the works areas.	All areas / throughout construction period	Contractor	TMEIA Avoid dust generation		Y		<b>√</b>
4.8.1	3.8	In hot, dry or windy weather, the watering programme shall maintain all exposed road surfaces and dust sources wet.	All unpaved haul roads / throughout construction period in hot, dry or windy weather	Contractor	TMEIA Avoid smoke impacts and disturbance		Y		<>
4.8.1	3.8	Where breaking of oversize rock/concrete is required, watering shall be implemented to control dust. Water spray shall be used during the handling of fill material at the site and at active cuts, excavation and fill sites where dust is likely to be created.	All areas / throughout construction period	Contractor	TMEIA Avoid dust generation		Y		<>
4.8.1	3.8	Open dropping heights for excavated materials shall be controlled to a maximum height of 2m to minimise the fugitive dust arising from unloading.	All areas / throughout construction period	Contractor	TMEIA Avoid dust generation		Y		<b>√</b>

EIA reference	EM&A Manual reference	Environmental Protection Measures	Location/ Timing	Implementation Agent	Relevant Standard or Requirement		lement Stages		Status
Ecology					I	Im	lamar 4	ation	
		measures	construction period	Department			1		
11.8	Section 9	EM&A in the form of audit of the mitigation	All areas / throughout	Highways	EIAO-TM	ע	Y	U	<b>√</b>
EIA reference	EM&A Manual reference	Environmental Protection Measures	Location/ Timing	Implementation Agent	Relevant Standard or Requirement		lement Stages C		Status
Cultural l	Heritage								
		dust monitoring and sice addit	/ throughout construction period		Manual				
4.11	Section 3	in dry or windy condition.  EM&A in the form of 1 hour and 24 hour dust monitoring and site audit	All representative existing	Contractor	generation EM&A		Y		<b>√</b>
4.8.1	3.8	All stockpiles of aggregate or spoil shall be enclosed or covered and water applied	All areas / throughout construction period	Contractor	TMEIA Avoid dust		Y		<b>√</b>
4.8.1	3.8	Areas of exposed soil shall be minimized to areas in which works have been completed shall be restored as soon as is practicable.	All exposed surfaces / throughout construction period	Contractor	TMEIA Avoid dust generation		Y		<b>√</b>
4.8.1	3.8	No earth, mud, debris, dust and the like shall be deposited on public roads. Wheel washing facility shall be usable prior to any earthworks excavation activity on the site.	construction period	Contractor	TMEIA Avoid dust generation		Y		<b>√</b>
4.8.1	3.8	Materials having the potential to create dust shall not be loaded to a level higher than the side and tail boards, and shall be covered by a clean tarpaulin. The tarpaulin shall be properly secured and shall extend at least 300mm over the edges of the side and tail boards.	All areas / throughout construction period	Contractor	TMEIA Avoid dust generation		Y		<b>√</b>
4.8.1	3.8	During transportation by truck, materials shall not be loaded to a level higher than the side and tail boards, and shall be dampened or covered before transport.	All areas / throughout construction period	Contractor	TMEIA Avoid dust generation		Y		<b>√</b>

14.12.2	14.2	Appointment of Safety Officer Appoint a properly trained safety officer and provide with appropriate equipment to measure and monitor	Construction Stage	Contractor	EPD/TR8/97 - Landfill Gas Hazard	<i>D</i>	Y		<b>√</b>
EIA reference	EM&A Manual reference	Environmental Protection Measures	Location/ Timing	Implementation Agent	Relevant Standard or Requirement	Imp	lement Stages C	ation	Status
Landfill (	Gas Hazaro	l Assessment	Construction						
7.13	6.5	Construction activities should be restricted to the proposed works boundary	All areas / Throughout construction	Contractor	TMEIA		Y		<b>√</b>
7.13	6.5	Disturbed areas to be reinstated immediately after completion of the works.	period All areas / Throughout construction period	Contractor	TMEIA		Y		<b>√</b>
7.13	6.5	Placement of equipment in designated areas within the existing disturbed land	construction period All areas / Throughout construction	Contractor	TMEIA		Y		<b>√</b>
7.13	6.5	Avoid damage and disturbance to the remaining and	construction period All areas / Throughout	Contractor	TMEIA		Y		<b>√</b>
7.13	6.5	The loss of habitat shall be supplemented by enhancement planting in accordance with the landscape mitigation schedule.  Spoil heaps shall be covered at all times.	All areas / As soon as accessible  All areas / Throughout	Contractor	TMEIA TMEIA		Y		√
7.13	6.5	Audit Pitcher Plant protection measures	Tuen Mun Area 46	Contractor	TMEIA		Y		<b>√</b>
7.13#	6.3, 6.5#	Fencing or other physical barriers for protection of Pitcher Plant around Zones 8, 9 and 10 and the temporary nursery site	Tuen Mun Area 46 shrubland/ Detailed/ Prior to construction	Design Consultant/ Contractor	TMEIA	Y	Y		<b>√</b>

14.12.2	-	Staff should receive appropriate training on working in areas susceptible to landfill gas, fire and explosion hazards. Excavation procedures and code of practice should be implemented.  Safety Measures – Welding, Flame- Cutting and Hot works  Hot works should be confined to open areas away from any trench or excavation. Should hot works	Construction Stage	Contractor	Landfill Gas Hazard Assessment Guidance Note EPD/TR8/97 - Landfill Gas Hazard Assessment	Y	✓
14.12.2	-	must be carried out in trenches or confined space, "permit to work" procedures should be followed.  Safety Measures – Enclosed Spaces  Site offices or buildings located within PPV Landfill Consultation Zone which have the capacity to	Site office, building, tunnel, subway,	Contractor	Guidance Note EPD/TR8/97 - Landfill Gas Hazard	Y	<b>✓</b>
		accumulate landfill gas, then they should either be located in an area which has been proven to be free of landfill gas; or be raised clear of the ground by a minimum of 500mm.	confined area / Construction Stage		Assessment Guidance Note	**	,
14.12.2	-	Safety Measures – Electrical Equipment Any electrical equipment, such as motors and extension cords, should be intrinsically safe.	Construction Stage	Contractor	EPD/TR8/97 - Landfill Gas Hazard Assessment Guidance Note	Y	<b>V</b>
14.12.2	-	<u>Safety Measures – Piping</u> During piping assembly or conduiting construction, all valves/seals should be closed immediately after installation. As construction progresses, all valves/seals should be closed as installed to prevent the migration of gases through the pipeline/conduit. All piping/conduiting should be capped at the end of each working day.	Services & utilities / Construction Stage	Contractor	EPD/TR8/97 - Landfill Gas Hazard Assessment Guidance Note	Y	✓
14.12.2	-	Safety Measures – Fire Safety Adequate fire safety equipments should be provided on site. Workers and visitors should be notified of the potential fire hazards. Safety notices should be	Construction Stage	Contractor	EPD/TR8/97 - Landfill Gas Hazard Assessment	Y	√

		posted around the site warning the anger and			Guidance			
		potential hazards.			Note			
14.12.1	-	Safety Measures – Confined Spaces  Precautionary measures should include ensuring that staff members are aware of the potential hazards of working in confined spaces, and that appropriate monitoring procedures are in place to prevent hazards in confined spaces.	Confined space / Construction Stage	Contractor	EPD/TR8/97 - Landfill Gas Hazard Assessment Guidance Note		Y	<b>V</b>
14.12.1	-	Monitoring Periodically during ground-works within the Consultation Zone, the works area should be monitored for methane, carbon dioxide and oxygen using appropriately calibrated portable gas detection equipment. Depending on the results of the measurements, actions required will vary. As a minimum these should encompass those actions specified in Table 14.8 of the EIA Report or Table 14.1 of the EM&A Manual.	Construction Stage	Contractor	EPD/TR8/97 - Landfill Gas Hazard Assessment Guidance Note		Y	<b>\</b>
Landssan	o and View	al						
^	e and Visu	al		Implementation	Relevant		lement	
EIA reference	<u> </u>	Environmental Protection Measures	Location/ Timing	Implementation Agent	Relevant Standard or Requirement		ementa Stages	Status
EIA	EM&A Manual	Existing trees on boundary of the Project Area shall be carefully protected during construction. Detailed Tree Protection Specification shall be provided in the Contract Specification. Under this specification, the Contractor shall be required to submit, for approval, a detailed working method statement for the protection of trees prior to undertaking any works adjacent to all retained trees, including trees in contractor's works areas. (Tree protection measures will be detailed at Tree Removal	Location/ Timing  All areas/detailed design/ during construction		Standard or		Stages	Status
EIA reference	EM&A Manual reference	Existing trees on boundary of the Project Area shall be carefully protected during construction. Detailed Tree Protection Specification shall be provided in the Contract Specification. Under this specification, the Contractor shall be required to submit, for approval, a detailed working method statement for the protection of trees prior to undertaking any works adjacent to all retained trees, including trees in contractor's works areas. (Tree	All areas/detailed design/during construction	Agent  Design Consultant/	Standard or Requirement	D	Stages C	

10.9	7.6	transplanted straight to their final receptor site and not held in a temporary nursery. A detailed Tree Transplanting Specification shall be provided in the Contract Specification. Sufficient time for necessary tree root and crown preparation periods shall be allowed in the project programme (CM2)  Hillside and roadside screen planting to	construction  All areas/detailed design/	Contractor	TMEIA	Y	Y		NA
10.9	7.0	proposed roads, associated structures and slope works (CM3)	during Construction/ post construction	Consultant/ Contractor	TWEIA		1		1171
10.9	7.6	Hydroseeding or sheeting of soil stockpiles with visually unobtrusive material (in earth tone) (CM4)	All areas/detailed design/during Construction/ post construction	Design Consultant/ Contractor	TMEIA	Y	Y		<b>√</b>
10.9	7.6	Screening of construction works by hoardings around works area in visually unobtrusive colours, to screen works (CM5)	All areas/detailed design/during Construction	Design Consultant/ Contractor	TMEIA	Y	Y		<>
10.9	7.6	Control night-time lighting and glare by hooding all lights (CM6)	All areas/detailed design/during Construction	Design Consultant/ Contractor	TMEIA	Y	Y		<b>√</b>
10.9	7.6	Ensure no run-off into water body adjacent to the Project Area (CM7)	All areas/detailed design/ during Construction	Design Consultant/ Contractor	TMEIA	Y	Y		<b>√</b>
10.9	7.6	Avoidance of excessive height and bulk of buildings and structures (CM8)	All areas/detailed design/during Construction	Design Consultant/ Contractor	TMEIA	Y	Y		<b>√</b>
10.9	7.6	Recycle/Reuse all felled trees and vegetation, e.g. mulching (CM9)	All areas/detailed design/during Construction	Design Consultant/ Contractor	TMEIA	Y	Y		<b>√</b>
10.9	7.6	Compensatory tree planting shall be provided to the satisfaction of relevant Government departments. Required numbers and locations of compensatory trees shall be determined and agreed separately with Government during the Tree Felling Application process under ETWBTC 3/2006 (CM10)	All areas/detailed design/during Construction	Design Consultant/ Contractor	TMEIA	Y	Y		NA
10.9	7.6	Re-vegetation of affected woodland/shrubland with	All areas/detailed design/	Design	TMEIA	Y	Y	Y	N/A

		native species (OM1)	during Construction/ post construction	Consultant/ Contractor					
10.9	7.6	Tall buffer screen tree / shrub / climber planting where appropriate should be incorporated to soften hard engineering structures and facilities (OM2)	All areas/detailed design/during Construction/ post construction	Design Consultant/ Contractor	TMEIA	Y	Y	Y	N/A
10.9	7.6	Streetscape elements (e.g. paving, signage, street furniture, lighting etc.) shall be sensitively designed in a manner that responds to the local context, and minimises potential negative landscape and visual impacts. Lighting units should be directional and minimize unnecessary light spill (OM3)	All areas/detailed design/during Construction/ post construction	Design Consultant/ Contractor	TMEIA	Y	Y	Y	N/A
10.9	7.6	Structure, ornamental tree / shrub / climber planting should be provided along roadside amenity strips, central dividers and newly formed slopes to enhance the townscape quality and further greenery enhancement (OM4)	All areas/detailed design/during Construction/ post construction	Design Consultant/ Contractor	TMEIA	Y	Y	Y	N/A
10.9	7.6	Aesthetically pleasing design (visually unobtrusive and non-reflective) as regard to the form, material and finishes shall be incorporated to all buildings, engineering structures and associated infrastructure facilities (OM5)	All areas/detailed design/during Construction/ post construction	Design Consultant/ Contractor	TMEIA	Y	Y	Y	N/A
10.9	7.6	Avoidance of excessive height and bulk of buildings and structures (OM6)	All areas/detailed design/during Construction/ post construction	Design Consultant/ Contractor	TMEIA	Y	Y	Y	<b>√</b>
Waste									
EIA	EM&A Manual	Environmental Protection Measures	Location/ Timing	Implementation	Relevant Standard or	Implementation Stages		Status	
reference	reference		3	Agent	Requirement	D	C	О	
12.6		The Contractor shall identify a coordinator for the management of waste.	Contract mobilisation	Contractor	TMEIA		Y		√ 
12.6		The Contractor shall prepare and implement a Waste Management Plan which specifies procedures such	Contract mobilisation	Contractor	TMEIA, Works Branch		Y		<b>√</b>

		as a ticketing system, to facilitate tracking of loads and to ensure that illegal disposal of wastes does not occur, and protocols for the maintenance of records of the quantities of wastes generated, recycled and disposed. A recording system for the amount of waste generated, recycled and disposed (locations) should be established.			Technical Circular No. 5/99 for the Trip-ticket System for Disposal of Construction and Demolition Material		
12.6		The Contractor shall apply for and obtain the appropriate licenses for the disposal of public fill, chemical waste and effluent discharges.	Contract mobilisation	Contractor	TMEIA, Land (Miscellaneou s Provisions) Ordinance (Cap 28); Waste Disposal Ordinance (Cap 354); Dumping at Sea Ordinance (Cap 466); Water Pollution Control Ordinance.	Y	
12.6	8.1	Training shall be provided to workers about the concepts of site cleanliness and appropriate waste management procedures including waste reduction, reuse and recycling	Contract mobilisation	Contractor	TMEIA	Y	<b>✓</b>
12.6	8.1	The extent of cutting operation should be optimised where possible. Earth retaining structures and bored pile walls should be proposed to minimize the extent of cutting.	All areas / throughout construction period	Contractor	TMEIA	Y	

12.6	8.1	Inert C&D materials from the toll plaza cut slopes shall be reused for construction of the raised platform for the toll plaza where possible.	Tol Plaza / toll plaza construction period	Contractor	TMEIA	Y	<b>√</b>
12.6	8.1	The site and surroundings shall be kept tidy and litter free.	All areas / throughout construction period	Contractor	TMEIA	Y	<b>√</b>
12.6	8.1	No waste shall be burnt on site.	All areas / throughout construction period	Contractor	TMEIA	Y	<b>√</b>
12.6	8.1	The Contractor shall be prohibited from disposing of C&D materials at any sensitive locations. The Contractor should propose the final disposal sites in the EMP and WMP for approval before implementation.	All areas / throughout construction period	Contractor	TMEIA	Y	√
12.6	8.1	Stockpiled material shall be covered by tarpaulin and /or watered as appropriate to prevent windblown dust/ surface run off.	All areas / throughout construction period	Contractor	TMEIA	Y	
12.6	8.1	Excavated material in trucks shall be covered by tarpaulins to reduce the potential for spillage and dust generation.	All areas / throughout construction period	Contractor	TMEIA	Y	<b>√</b>
12.6	8.1	Wheel washing facilities shall be used by all trucks leaving the site to prevent transfer of mud onto public roads.	All areas / throughout construction period	Contractor	TMEIA	Y	<b>√</b>
12.6	8.1	Standard formwork or pre-fabrication should be used as far as practicable so as to minimise the C&D materials arising. The use of more durable formwork/plastic facing for construction works should be considered. The use of wooden hoardings should be avoided and metal hoarding should be used to facilitate recycling. Purchasing of construction materials should avoid over-ordering and wastage.	All areas / throughout construction period	Contractor	TMEIA	Y	✓
12.6	8.1	The Contractor should recycle as many C&D materials (this is a waste section) as possible on-site. The public fill and C&D waste should be segregated and stored in separate containers or skips to facilitate the reuse or recycling of materials and proper	All areas / throughout construction period	Contractor	TMEIA	Y	<b>√</b>

12.6   S.1   Chemical waste producers should register with the EPD. Chemical waste should be handled in accordance with the Code of Practice on the Packaging, Handling and Storage of Chemical Wastes as follows:   • suitable for the substance to be held, resistant to corrosion, maintained in good conditions and securely closed;   • Having a capacity of <450L unless the specifications have been approved by the EPD; and   • Displaying a label in English and Chinese according to the instructions prescribed in Schedule 2 of the Regulations.   • Clearly labelled and used solely for the storage of chemical wastes;   • Enclosed with at least 3 sides;   • Impermeable floor and bund with capacity to accommodate 110% of the volume of the largest container or 20% by volume of the chemical waste stored in the area, whichever is greatest;   • Adequate ventilation;   • Sufficiently covered to prevent rainfall entering (water collected within the bund must be tested and disposed of as chemical waste, if necessary); and   • Incompatible materials are adequately separated.	12.6	8.1	disposal. Where practicable, the concrete and masonry should be crushed and used as fill materials. Steel reinforcement bar should be collected for use by scrap steel mills. Different areas of the sites should be considered for segregation and storage activities.  All falsework will be steel instead of wood.	All areas / throughout construction period	Contractor	TMEIA	Y	$\Diamond$
	12.6	8.1	<ul> <li>EPD. Chemical waste should be handled in accordance with the Code of Practice on the Packaging, Handling and Storage of Chemical Wastes as follows:</li> <li>suitable for the substance to be held, resistant to corrosion, maintained in good conditions and securely closed;</li> <li>Having a capacity of &lt;450L unless the specifications have been approved by the EPD; and</li> <li>Displaying a label in English and Chinese according to the instructions prescribed in Schedule 2 of the Regulations.</li> <li>Clearly labelled and used solely for the storage of chemical wastes;</li> <li>Enclosed with at least 3 sides;</li> <li>Impermeable floor and bund with capacity to accommodate 110% of the volume of the largest container or 20% by volume of the chemical waste stored in the area, whichever is greatest;</li> <li>Adequate ventilation;</li> <li>Sufficiently covered to prevent rainfall entering (water collected within the bund must be tested and disposed of as chemical waste, if necessary); and</li> </ul>	All areas / throughout	Contractor	TMEIA	Y	
	12.6	8.1	· · · · · · · · · · · · · · · · · · ·	All areas / throughout	Contractor	TMFIA	Y	<b>√</b>

Land Wo	orks						
6.10	-	Wastewater from temporary site facilities should be controlled to prevent direct discharge to surface or marine waters.	All areas/ throughout construction period	Contractor	TM-EIAO	Y	
6.10	-	Sewage effluent and discharges from onsite kitchen facilities shall be directed to Government sewer in accordance with the Requirements of the WPCO or collected for disposal offsite. The use of soakaways shall be avoided.	All areas/ throughout construction period	Contractor	TM-EIAO	Y	\ 
6.10	-	Storm drainage shall be directed to storm drains via adequately designed sand/silt removal facilities such as sand traps, silt traps and sediment basins. Channels, earth bunds or sand bag barriers should be provided on site to properly direct stormwater to such silt removal facilities. Catchpits and perimeter channels should be constructed in advance of site formation works and earthworks.	All areas/ throughout construction period	Contractor	TM-EIAO	Y	<b>√</b>
6.10	-	Silt removal facilities, channels and manholes shall be maintained and any deposited silt and grit shall be removed regularly, including specifically at the onset of and after each rainstorm.	All areas/ throughout construction period	Contractor	TM-EIAO	Y	<b>✓</b>
6.10	-	Temporary access roads should be surfaced with crushed stone or gravel.	All areas/ throughout construction period	Contractor	TM-EIAO	Y	$\Diamond$
6.10	-	Rainwater pumped out from trenches or foundation excavations should be discharged into storm drains via silt removal facilities.	All areas/ throughout construction period	Contractor	TM-EIAO	Y	$\Diamond$
6.10	-	Measures should be taken to prevent the washout of construction materials, soil, silt or debris into any drainage system.	All areas/ throughout construction period	Contractor	TM-EIAO	Y	<b>√</b>
6.10	-	Open stockpiles of construction materials (e.g. aggregates and sand) on site should be covered with tarpaulin or similar fabric during rainstorms.	All areas/ throughout construction period	Contractor	TM-EIAO	Y	$\Diamond$
6.10	5.8	Manholes (including any newly constructed ones) should always be adequately covered and temporarily sealed so as to prevent silt, construction	All areas/ throughout construction period	Contractor	TM-EIAO	Y	$\Diamond$

6.10	-	materials or debris from getting into the drainage system, and to prevent storm run-off from getting into foul sewers.  Discharges of surface run-off into foul sewers must always be prevented in order not to unduly overload the foul sewerage system.	All areas/ throughout construction period	Contractor	TM-EIAO	Y	<b>V</b>
6.10	-	All vehicles and plant should be cleaned before they leave the construction site to ensure that no earth, mud or debris is deposited by them on roads. A wheel washing bay should be provided at every site exit.	All areas/ throughout construction period	Contractor	TM-EIAO	Y	V
6.10	-	Section of construction road between the wheel washing bay and the public road should be surfaced with crushed stone or coarse gravel.	All areas/ throughout construction period	Contractor	TM-EIAO	Y	<b>√</b>
6.10	-	Wastewater generated from concreting, plastering, internal decoration, cleaning work and other similar activities, shall be screened to remove large objects.	All areas/ throughout construction period	Contractor	TM-EIAO	Y	<b>√</b>
6.10	-	Vehicle and plant servicing areas, vehicle wash bays and lubrication facilities shall be located under roofed areas. The drainage in these covered areas shall be connected to foul sewers via a petrol interceptor in accordance with the requirements of the WPCO or collected for off site disposal.	All areas/ throughout construction period	Contractor	TM-EIAO	Y	<b>V</b>
6.10	-	The Contractor shall prepare an oil / chemical cleanup plan and ensure that leakages or spillages are contained and cleaned up immediately.	All areas/ throughout construction period	Contractor	TM-EIAO	Y	<b>√</b>
6.10	-	Waste oil should be collected and stored for recycling or disposal, in accordance with the Waste Disposal Ordinance.	All areas/ throughout construction period	Contractor	TM-EIAO Waste Disposal Ordinance	Y	<b>√</b>
6.10	-	All fuel tanks and chemical storage areas should be provided with locks and be sited on sealed areas. The storage areas should be surrounded by bunds with a capacity equal to 110% of the storage capacity of the largest tank.	All areas/ throughout construction period	Contractor	TM-EIAO	Y	

6.10	0 Se	ection 5	All construction works shall be subject to	All areas/ throughout	Contractor	EM&A	Y	<b>√</b>
			routine audit to ensure implementation of all EIA	agreemation pariod		Manual		
			recommendations and good working practice.	construction period				

#### Remarks:

✓ Compliance of Mitigation Measures

<> Compliance of Mitigation Measures but need improvement.

× Non-compliance of Mitigation Measures

▲ Non-compliance of Mitigation Measures but rectified by Contractor

△ Deficiency of Mitigation Measures but rectified by Contractor

N/A Not Applicable in Reporting Period

# Amended against condition 3.13 of EP-354/2009/C

Legend: D=Design, C=Construction, O=Operation

Note: Funding Agent for all mitigation measures will be the Highways Department of the Hong Kong SAR Government



## Appendix N

**Cumulative Statistics on Exceedance and Complaint** 



**Table N-1** Statistical Summary of Environmental Exceedance

Donouting	Environmental	Envisanmental	Event Exceedance			
Reporting Period	Aspect / Parameter	Environmental Performance	Reporting Period	Cumulative since project commencement		
	Air Quality –	Action Level	1	40		
A maril 2019	1-hour TSP	Limit Level	0	2		
April 2018	Air Quality –	Action Level	0	3		
	24-hour TSP	Limit Level	0	2		

**Table N-2** Statistical Summary of Environmental Complaints

	Environmental Complaint Statistics								
Reporting Period	E	Compalation	Complaint Nature						
	Frequency	Cumulative	Air	Noise	Water	Others			
April 2018	0	10	3	1	6	2			
Cumulative since project	10	10	3	1	6	2			
commencement									

**Table N-3** Statistical Summary of Environmental Summons

	<b>Environmental Summons Statistics</b>							
Reporting Period	Emagramar	C1-4:	Complaint Nature					
	r requency	Cumulative	Air	Noise	Water			
April 2018	0	0	NA	NA	NA			
Cumulative since project commencement	0	0	NA	NA	NA			

**Table N-4** Statistical Summary of Environmental Prosecution

	Environmental Prosecution Statistics						
Reporting Period	Emagazanar	Compalations	ture				
	Frequency	Cumulative	Air	Noise	Water		
April 2018	0	0	NA	NA	NA		
Cumulative since project commencement	0	0	NA	NA	NA		



## **Appendix O**

**Investigation Report for the Complaint** 



(Not Use)



### Appendix P

# Inspection Checklist for Vulnerable to Contaminated Water Discharge



Tuen Mun - Chek Lap Kok Link Northern Connection Toll Plaza and Associated Works

#### Inspection Checklist for vulnerable to contaminated water discharge

Inspection Date:	2018-04-03	Location:	Stream B, Outfall 1
Name of Inspector:	Tommy Law	Position of Inspector:	ЕО

Please put a tick  $\sqrt{}$  on the appropriate box.

			Thease put a tick von the appropriate box.			
	Item Description	Y	P	N	Remarks	
1	Exposed slope protected?	V				
2	Adequacy of wastewater treatment facilities provided?	V				
3	Sandbags provided at each step and top of side walls?	V				
4	Is silt screen maintained in good condition?	V				
5	Remove debris, grit and silt inside the drainage system?	V				
6	Contaminated water discharge at discharge point / drainage inlet avoided?	V				
7	General housekeeping / site tidiness in good condition?	V				

Legends: Y = Yes, P = Partial, N = No



Stream B Outfall: No water is discharging.



Outfall 1: No water is discharging.



Tuen Mun - Chek Lap Kok Link Northern Connection Toll Plaza and Associated Works

### Inspection Checklist for vulnerable to contaminated water discharge

Inspection Date:	2018-04-04	Location:	Stream B, Outfall 1
Name of Inspector:	Tommy Law	Position of Inspector:	ЕО

	Item Description	Y	P	N	Remarks
1	Exposed slope protected?	√			
2	Adequacy of wastewater treatment facilities provided?	V			
3	Sandbags provided at each step and top of side walls?	√			
4	Is silt screen maintained in good condition?	V			
5	Remove debris, grit and silt inside the drainage system?	V			
6	Contaminated water discharge at discharge point / drainage inlet avoided?	V			
7	General housekeeping / site tidiness in good condition?	V			



Stream B Outfall: No water is discharging.



Outfall 1: No water is discharging.



Tuen Mun - Chek Lap Kok Link Northern Connection Toll Plaza and Associated Works

### Inspection Checklist for vulnerable to contaminated water discharge

Inspection Date:	2018-04-06	Location:	Stream B, Outfall 1
Name of Inspector:	Tommy Law	Position of Inspector:	ЕО

	Item Description	Y	P	N	Remarks
1	Exposed slope protected?	√			
2	Adequacy of wastewater treatment facilities provided?	V			
3	Sandbags provided at each step and top of side walls?	√			
4	Is silt screen maintained in good condition?	V			
5	Remove debris, grit and silt inside the drainage system?	V			
6	Contaminated water discharge at discharge point / drainage inlet avoided?	V			
7	General housekeeping / site tidiness in good condition?	V			



Stream B Outfall: No water is discharging.



Outfall 1: No water is discharging.



Tuen Mun - Chek Lap Kok Link Northern Connection Toll Plaza and Associated Works

### Inspection Checklist for vulnerable to contaminated water discharge

Inspection Date:	2018-04-07	Location:	Stream B, Outfall 1
Name of Inspector:	Tommy Law Position of Inspecto		EO

	Item Description	Y	P	N	Remarks
1	Exposed slope protected?	√			
2	Adequacy of wastewater treatment facilities provided?	V			
3	Sandbags provided at each step and top of side walls?	√			
4	Is silt screen maintained in good condition?	V			
5	Remove debris, grit and silt inside the drainage system?	V			
6	Contaminated water discharge at discharge point / drainage inlet avoided?	V			
7	General housekeeping / site tidiness in good condition?	V			



Stream B Outfall: No water is discharging.



Outfall 1: No water is discharging.



#### Contract No. HY/2013/12 Tuen Mun - Chek Lap Kok Link Northern Connection Toll Plaza and Associated Works

#### Inspection Checklist for vulnerable to contaminated water discharge

Inspection Date:	2018-04-09 Location:		Stream B, Outfall 1	
Name of Inspector:	Tommy Law	Position of Inspector:	EO	
<del></del>				

	Item Description	Y	P	N	Remarks
1	Exposed slope protected?	√			
2	Adequacy of wastewater treatment facilities provided?	1			
3	Sandbags provided at each step and top of side walls?	1			
4	Is silt screen maintained in good condition?	1			
5	Remove debris, grit and silt inside the drainage system?	1		6	
6	Contaminated water discharge at discharge point / drainage inlet avoided?	1			
7	General housekeeping / site tidiness in good condition?	<b>V</b>			



Stream B Outfall: No water is discharging.



Outfall 1: No water is discharging.



Inspection Date:

#### Contract No. HY/2013/12

2018-04-10


Tuen Mun - Chek Lap Kok Link Northern Connection Toll Plaza and Associated Works

Stream B, Outfall 1

### Inspection Checklist for vulnerable to contaminated water discharge

Location:

Name	of Inspector: Tommy Law	Positioi	1 of Ins	pector:	EU
		Pleas	e put	a tick \	on the appropriate box.
	Item Description	Y	P	N	Remarks
1	Exposed slope protected?	1			
2	Adequacy of wastewater treatment facilities provided?	٧			
3	Sandbags provided at each step and top of side walls?	1			
4	Is silt screen maintained in good condition?	1			
5	Remove debris, grit and silt inside the drainage system?	<b>V</b>			*
6	Contaminated water discharge at discharge point / drainage inlet avoided?	1			
7	General housekeeping / site tidiness in good condition?	1			



Stream B Outfall: No water is discharging.



Outfall 1: No water is discharging.



#### Contract No. HY/2013/12 Tuen Mun - Chek Lap Kok Link Northern Connection Toll Plaza and Associated Works

### Inspection Checklist for vulnerable to contaminated water discharge

Inspection Date:	2018-04-11	Location:	Stream B, Outfall 1
Name of Inspector:	Tommy Law	Position of Inspector:	ЕО

			) Par	I TOIL	v on the appropriate box.
	Item Description	Y	P	N	Remarks
1	Exposed slope protected?	1			
2	Adequacy of wastewater treatment facilities provided?	1			
3	Sandbags provided at each step and top of side walls?	1			
4	Is silt screen maintained in good condition?	1			
5	Remove debris, grit and silt inside the drainage system?	1			
6	Contaminated water discharge at discharge point / drainage inlet avoided?	1			
7	General housekeeping / site tidiness in good condition?	1			



Stream B Outfall: No water is discharging.



Outfall 1: No water is discharging.



Tuen Mun - Chek Lap Kok Link Northern Connection Toll Plaza and Associated Works

#### Inspection Checklist for vulnerable to contaminated water discharge

Inspection Date:	2018-04-12	Location:	Stream B, Outfall 1
Name of Inspector:	Tommy Law	Position of Inspector:	ЕО

				4000	
Item Description		Y	P	N	Remarks
1	Exposed slope protected?	1			
2	Adequacy of wastewater treatment facilities provided?	1			
3	Sandbags provided at each step and top of side walls?	√			
4	Is silt screen maintained in good condition?	1			
5	Remove debris, grit and silt inside the drainage system?	√			
6	Contaminated water discharge at discharge point / drainage inlet avoided?	1			
7	General housekeeping / site tidiness in good condition?	1			



Stream B Outfall: No water is discharging.



Outfall 1: No water is discharging.



Tuen Mun - Chek Lap Kok Link Northern Connection Toll Plaza and Associated Works

### Inspection Checklist for vulnerable to contaminated water discharge

Inspection Date:	2018-04-13	Location:	Stream B, Outfall 1	
Name of Inspector:	Tommy Law	Position of Inspector:	ЕО	

	Item Description	Y	P	N	Remarks
1	Exposed slope protected?	1			
2	Adequacy of wastewater treatment facilities provided?	<b>V</b>			
3	Sandbags provided at each step and top of side walls?	1			
4	Is silt screen maintained in good condition?	1			
5	Remove debris, grit and silt inside the drainage system?	√			
6	Contaminated water discharge at discharge point / drainage inlet avoided?	√			
7	General housekeeping / site tidiness in good condition?	√			



Stream B Outfall: No water is discharging.



Outfall 1: No water is discharging.



Tuen Mun - Chek Lap Kok Link Northern Connection Toll Plaza and Associated Works

### Inspection Checklist for vulnerable to contaminated water discharge

Inspection Date:	2018-04-14	Location:	Stream B, Outfall 1
Name of Inspector:	Tommy Law	Position of Inspector:	ЕО

T			Par		v on the appropriate box.
	Item Description	Y	P	N	Remarks
1	Exposed slope protected?	√			
2	Adequacy of wastewater treatment facilities provided?	∜			
3	Sandbags provided at each step and top of side walls?	1			
4	Is silt screen maintained in good condition?	1			
5	Remove debris, grit and silt inside the drainage system?	1			
6	Contaminated water discharge at discharge point / drainage inlet avoided?	1			
7	General housekeeping / site tidiness in good condition?	√			



Stream B Outfall: No water is discharging.



Outfall 1: No water is discharging.



Inspection Date:

2018-04-16

#### Contract No. HY/2013/12

Tuen Mun - Chek Lap Kok Link Northern Connection Toll Plaza and Associated Works

Stream B, Outfall 1

#### Inspection Checklist for vulnerable to contaminated water discharge

Location:

Name	of Inspector: Tommy Law	Position	n of Ins	pector:	ЕО
		Pleas	se put	a tick v	on the appropriate box.
	Item Description	Y	P	N	Remarks
1	Exposed slope protected?	V			
2	Adequacy of wastewater treatment facilities provided?	<b>V</b>			
3	Sandbags provided at each step and top of side walls?	<b>√</b> :			
4	Is silt screen maintained in good condition?	1			
5	Remove debris, grit and silt inside the drainage system?	1	04 045 N 7367		
6	Contaminated water discharge at discharge point / drainage inlet avoided?	1	3		
	General housekeening / site tidiness				

in good condition?



Stream B Outfall: No water is discharging...



Outfall 1: No water is discharging.



Contract No. HY/2013/12 Tuen Mun - Chek Lap Kok Link Northern Connection Toll Plaza and Associated Works


### Inspection Checklist for vulnerable to contaminated water discharge

Inspection Date:	2018-04-17	Location:	Stream B, Outfall 1
Name of Inspector:	Tommy Law	Position of Inspector:	ЕО

	Itana Dagawintian		P	N	Remarks
	Item Description	Y	r	14	Kemarks
1	Exposed slope protected?	٧			
2	Adequacy of wastewater treatment facilities provided?	√			
3	Sandbags provided at each step and top of side walls?	1			
4	Is silt screen maintained in good condition?	1			
5	Remove debris, grit and silt inside the drainage system?	√			
6	Contaminated water discharge at discharge point / drainage inlet avoided?	<b>V</b>			
7	General housekeeping / site tidiness in good condition?	1			



Stream B Outfall: No water is discharging.



Outfall 1: No water is discharging.



Tuen Mun - Chek Lap Kok Link Northern Connection Toll Plaza and Associated Works

# Inspection Checklist for vulnerable to contaminated water discharge

Inspection Date:	2018-04-18	Location:	Stream B, Outfall 1
Name of Inspector:	Tommy Law	Position of Inspector:	ЕО

		1 Icas	be put	a tick	v on the appropriate box.
	Item Description	Y	P	N	Remarks
1	Exposed slope protected?	1			
2	Adequacy of wastewater treatment facilities provided?	1			
3	Sandbags provided at each step and top of side walls?	1			
4	Is silt screen maintained in good condition?	√			
5	Remove debris, grit and silt inside the drainage system?	√			
6	Contaminated water discharge at discharge point / drainage inlet avoided?	<b>V</b>			
7	General housekeeping / site tidiness in good condition?	1			



Stream B Outfall: No water is discharging.



Outfall 1: No water is discharging.



#### Contract No. HY/2013/12 Tuen Mun - Chek Lap Kok Link Northern Connection Toll Plaza and Associated Works

# Inspection Checklist for vulnerable to contaminated water discharge

Inspection Date:	2018-04-19	Location:	Stream B, Outfall 1
Name of Inspector:	Tommy Law	Position of Inspector:	ЕО

	Item Description	Y	P	N	Remarks
1	Exposed slope protected?	1			
2	Adequacy of wastewater treatment facilities provided?	1			
3	Sandbags provided at each step and top of side walls?	√			9
4	Is silt screen maintained in good condition?	<b>V</b>			
5	Remove debris, grit and silt inside the drainage system?	√			
6	Contaminated water discharge at discharge point / drainage inlet avoided?	<b>√</b>			
7	General housekeeping / site tidiness in good condition?	√			



Stream B Outfall: No water is discharging.



Outfall 1: No water is discharging.



Tuen Mun - Chek Lap Kok Link Northern Connection Toll Plaza and Associated Works


### Inspection Checklist for vulnerable to contaminated water discharge

Inspection Date:	2018-04-20	Location:	Stream B, Outfall 1
Name of Inspector:	Tommy Law	Position of Inspector:	ЕО

	Item Description	Y	P	N	Remarks
1	Exposed slope protected?	1		- 1	
2	Adequacy of wastewater treatment facilities provided?	V			
3	Sandbags provided at each step and top of side walls?	1			
4	Is silt screen maintained in good condition?	1			e e
5	Remove debris, grit and silt inside the drainage system?	1			
6	Contaminated water discharge at discharge point / drainage inlet avoided?	1			
7	General housekeeping / site tidiness in good condition?	1			



Stream B Outfall: No water is discharging.



Outfall 1: No water is discharging.



Tuen Mun - Chek Lap Kok Link Northern Connection Toll Plaza and Associated Works

### Inspection Checklist for vulnerable to contaminated water discharge

Inspection Date:	2018-04-21	Location:	Stream B, Outfall 1
Name of Inspector:	Tommy Law	Position of Inspector:	ЕО

					v on the appropriate box.
	<b>Item Description</b>	Y	P	N	Remarks
1	Exposed slope protected?	1			
2	Adequacy of wastewater treatment facilities provided?	<b>V</b>			
3	Sandbags provided at each step and top of side walls?	√			
4	Is silt screen maintained in good condition?	√			
5	Remove debris, grit and silt inside the drainage system?	√			
6	Contaminated water discharge at discharge point / drainage inlet avoided?	√			
7	General housekeeping / site tidiness in good condition?	V			



Stream B Outfall: No water is discharging.



Outfall 1: No water is discharging.




#### Contract No. HY/2013/12 Tuen Mun - Chek Lap Kok Link Northern Connection Toll Plaza and Associated Works

### Inspection Checklist for vulnerable to contaminated water discharge

Inspection Date:	2018-04-23	Location:	Stream B, Outfall 1	
Name of Inspector:	Tommy Law	Position of Inspector:	ЕО	

		1 Tour	par !	tion.	v on the appropriate box.
	Item Description	Y	P	N	Remarks
1	Exposed slope protected?	1	= = =	= -	= - = = -
2	Adequacy of wastewater treatment facilities provided?	1			
3	Sandbags provided at each step and top of side walls?	V			
4	Is silt screen maintained in good condition?	1			
5	Remove debris, grit and silt inside the drainage system?	1			
6	Contaminated water discharge at discharge point / drainage inlet avoided?	1			
7	General housekeeping / site tidiness in good condition?	<b>V</b>			



Stream B Outfall: No water is discharging.



Outfall 1: No water is discharging.




Tuen Mun - Chek Lap Kok Link Northern Connection Toll Plaza and Associated Works

#### Inspection Checklist for vulnerable to contaminated water discharge

Inspection Date:	2018-04-24	Location:	Stream B, Outfall 1
Name of Inspector:	Tommy Law	Position of Inspector:	ЕО

		1 TOUR	par		v on the appropriate box.
	Item Description	Y	P	N	Remarks
1	Exposed slope protected?	<b>√</b>			
2	Adequacy of wastewater treatment facilities provided?	<b>V</b>			
3	Sandbags provided at each step and top of side walls?	<b>√</b>			
4	Is silt screen maintained in good condition?	<b>√</b>			
5	Remove debris, grit and silt inside the drainage system?	√			
6	Contaminated water discharge at discharge point / drainage inlet avoided?	<b>√</b>			
7	General housekeeping / site tidiness in good condition?	1			



Stream B Outfall: No water is discharging.



Outfall 1: No water is discharging.



Tuen Mun - Chek Lap Kok Link Northern Connection Toll Plaza and Associated Works

### Inspection Checklist for vulnerable to contaminated water discharge

Inspection Date:	2018-04-25	Location:	Stream B, Outfall 1
Name of Inspector:	Tommy Law	Position of Inspector:	EO

Trease put a tick v on the appropriate box.					on the appropriate box.
	Item Description	Y	P	N	Remarks
1	Exposed slope protected?	1			
2	Adequacy of wastewater treatment facilities provided?	1			
3	Sandbags provided at each step and top of side walls?	1			
4	Is silt screen maintained in good condition?	1			,
5	Remove debris, grit and silt inside the drainage system?	1			
6	Contaminated water discharge at discharge point / drainage inlet avoided?	1			
7	General housekeeping / site tidiness in good condition?	1			



Stream B Outfall: No water is discharging.



Outfall 1: No water is discharging.



Tuen Mun - Chek Lap Kok Link Northern Connection Toll Plaza and Associated Works

### Inspection Checklist for vulnerable to contaminated water discharge

Inspection Date:	2018-04-26	Location:	Stream B, Outfall 1
Name of Inspector:	Tommy Law	Position of Inspector:	ЕО

			per per	t tron	v on the appropriate tox.
2	Item Description	Y	P	N	Remarks
1	Exposed slope protected?	1			
2	Adequacy of wastewater treatment facilities provided?	√			
3	Sandbags provided at each step and top of side walls?	√			
4	Is silt screen maintained in good condition?	√			Str.
5	Remove debris, grit and silt inside the drainage system?	√			
6	Contaminated water discharge at discharge point / drainage inlet avoided?	1			
7	General housekeeping / site tidiness in good condition?	1			



Stream B Outfall: No water is discharging.



Outfall 1: No water is discharging.



Tuen Mun - Chek Lap Kok Link Northern Connection Toll Plaza and Associated Works


#### Inspection Checklist for vulnerable to contaminated water discharge

Inspection Date:	2018-04-27	Location:	Stream B, Outfall 1	
Name of Inspector:	Tommy Law	Position of Inspector:	ЕО	

	Item Description	Y	P	N	Remarks
	Atom Description		_	1.4	TAMINI NO
1	Exposed slope protected?	√			
2	Adequacy of wastewater treatment facilities provided?	1			
3	Sandbags provided at each step and top of side walls?	√			
4	Is silt screen maintained in good condition?	<b>√</b>			
5	Remove debris, grit and silt inside the drainage system?	1			
6	Contaminated water discharge at discharge point / drainage inlet avoided?	1			
7	General housekeeping / site tidiness in good condition?	1			



Stream B Outfall: No water is discharging.



Outfall 1: No water is discharging.



Tuen Mun - Chek Lap Kok Link Northern Connection Toll Plaza and Associated Works

### Inspection Checklist for vulnerable to contaminated water discharge

Inspection Date:	2018-04-28	Location:	Stream B, Outfall 1	_
Name of Inspector:	Tommy Law	Position of Inspector:	ЕО	_

			1		on the appropriate con-
	Item Description	Y	P	N	Remarks
1	Exposed slope protected?	1			
2	Adequacy of wastewater treatment facilities provided?	1			
3	Sandbags provided at each step and top of side walls?	1			
4	Is silt screen maintained in good condition?	1			
5	Remove debris, grit and silt inside the drainage system?	1			
6	Contaminated water discharge at discharge point / drainage inlet avoided?	√			
7	General housekeeping / site tidiness in good condition?	1			



Stream B Outfall: No water is discharging.



Outfall 1: No water is discharging.



2018-04-30

Inspection Date:

# Contract No. HY/2013/12 Tuen Mun - Chek Lap Kok Link Northern Connection Toll Plaza and Associated Works

Stream B, Outfall 1

### Inspection Checklist for vulnerable to contaminated water discharge

Location:

Name of Inspector: Tommy Law		Position of Inspector: EO				
		Pleas	se put	a tick	on the appropriate box.	
	Item Description	Y	P	N	Remarks	
1	Exposed slope protected?	1				
2	Adequacy of wastewater treatment facilities provided?	V				
3	Sandbags provided at each step and top of side walls?	1				
4	Is silt screen maintained in good condition?	<b>V</b>				
5	Remove debris, grit and silt inside the drainage system?	<b>V</b>				
	Contaminated water discharge at					

in good condition?

avoided?

6


7

discharge point / drainage inlet

General housekeeping / site tidiness



Stream B Outfall: No water is discharging.



Outfall 1: No water is discharging.