

**JOB NO.: TCS00694/13** 

AGREEMENT NO. CE 45/2008 (CE) LIANTANG/HEUNG YUEN WAI BOUNDARY CONTROL POINT AND ASSOCIATED WORKS

15<sup>th</sup> QUARTERLY ENVIRONMENTAL MONITORING & AUDIT SUMMARY REPORT – (February to April 2017)

**PREPARED FOR** 

CIVIL ENGINEERING AND DEVELOPMENT DEPARTMENT (CEDD)

Quality Index			
Date	<b>Reference No.</b>	Prepared By	Certified By
21 July 2017	TCS00694/13/600/R1060v2	Anh	Promo
		Nicola Hon (Environmental Consultant)	T.W. Tam (Environmental Team Leader)

Version	Date	Description
1	18 July 2017	First Submission
2	21 July 2017	Amended against the IEC's comments on 20 July 2017

This report has been prepared by Action-United Environmental Services & Consulting with all reasonable skill, care and diligence within the terms of the Agreement with the client, incorporating our General Terms and Conditions of Business and taking account of the resources devoted to it by agreement with the client. We disclaim any responsibility to the client and others in respect of any matters outside the scope of the above. This report is confidential to the client and we accept no responsibility of whatsoever nature to third parties to whom this report, or any part thereof, is made known. Any such party relies upon the report at their own risk.



Unit A-C, 27/F Ford Glory Plaza 37- 39 Wing Hong Street Cheung Sha Wan, Kowloon, Hong Kong T +852 3995 8100 F +852 3995 8101 E hongkong@smec.com www.smec.com

25 July 2017

Our ref: 7076192/L22059/AB/AW/MC/rw

AECOM 8/F, Grand Central Plaza, Tower 2 138 Shatin Rural Committee Road Shatin, N.T.

By Email & Post

Attention: Mr Simon LEUNG

**Dear Sirs** 

Agreement No. CE 45/2008 (CE) Liantang/Heung Yuen Wai Boundary Control Point and Associated Works Independent Environmental Checker – Investigation Quarterly EM&A Summary Report (No. 15) – February to April 2017

With reference to the Quarterly EM&A Report No. 15 for February to April 2017 (Version 2) certified by the ET Leader and received by us on 21 July 2017, please be noted that we have no adverse comments on the captioned submission. We herewith verify the captioned submission in accordance with Section 13.4 of the EM&A Manual.

Thank you for your attention and please do not hesitate to contact the undersigned on tel. 3995-8120 or by email to antony.wong@smec.com; or our Mr Man Kit CHEUNG on tel. 3995 8132 or by email to man.cheung@smec.com.

Yours faithfully for and on behalf of SMEC Asia Limited

Antony WONG

Independent Environmental Checker

СС	CEDD/BCP		Mr LU Pei Yu / Mr William CHEUNG	by fax: 3547 1659
	ArchSD		Mr William WL CHENG	by fax: 2804 6805
	AECOM		Mr Pat LAM / Mr Perry YAM	by email
	Ronald Lu	-	Mr Peter YAM / Mr Justin CHEUNG	by email
	AUES	15	Mr TW TAM	by email



## EXECUTIVE SUMMARY

ES.01. This is the **15<sup>th</sup>** Quarterly EM&A Summary Report for the "*Liantang/Heung Yuen Wai Boundary Control Point and Associated Works*" under Environmental Permit No. EP-404/2011/D (hereinafter "the EP"), covering the period from **1 February to 30 April 2017** (hereinafter "Reporting Period").

### **ENVIRONMENTAL MONITORING AND AUDIT ACTIVITIES**

ES.02. In the Reporting Period, the construction works under Liantang/Heung Yuen Wai Boundary Control Point and Associated Works of the Project included Contract 2, Contract 3, Contract 6, Contract 7 and Contract SS C505. Environmental monitoring activities under the EM&A programme in the Reporting Period are summarized in the following table.

Environmental	Monitoring Parameters /	Reportin	g Period
Aspect	Inspection	Monitoring Locations / Contracts	Total Occasions
Air Quality	1-hour TSP	9	432
All Quality	24-hour TSP	9	144
Construction Noise	L <sub>eq(30min)</sub> Daytime	10	130
		WM1 & WM1-C,	38 scheduled and 4 extra of sampling day
		WM2A & WM2A-Cx	38 scheduled and 5 extra of sampling day
Water Quality	Water in-situ measurement and/or sampling	WM2B & WM2B-C	38 scheduled and 0 extra of sampling day
		WM3 &WM3-C	38 scheduled and 4 extra of sampling day
		WM4, WM4-CA &WM4-CB	38 scheduled and 1 extra of sampling day
Ecology	<ul><li>Woodland compensation</li><li>i) General Health condition of planted species</li><li>ii) Survival of planted species</li></ul>	9 Quadrats	2 (Jan-Feb 2017) & (Mar-Apr 2017)
		Contract 2	13
Joint Site	IEC, ET, the Contractor and	Contract 3	13
Inspection /	RE joint site Environmental	Contract 6	13
Audit	Inspection and Auditing	Contract 7	13
		Contract SS C505 (#)	13

Note: Extra monitoring day was due to measurement results exceedance (#) IEC only joined 1 event of site inspection for Contract SS C505 in April 2017.

#### **BREACHES OF ACTION/LIMIT LEVELS**

ES.03. In the Reporting Period, no noise complaint which triggered Action Level and Limit Level exceedance was registered for construction noise. For air quality, there were 3 Action Level exceedances recorded. For water quality monitoring, a total of 43 of Limit Level exceedance were recorded. The summary of exceedance for the Reporting Period is shown below.

Ensinenne en tel	Manifanina	A ation	T ::4	Event & Action		on
Environmental Aspect	Monitoring Parameters	Action Level		NOE Issued	Investigation	Corrective Actions
Air Quality	1-hour TSP	0	0	0		
Air Quality	24-hour TSP	3	0	3	Not project related	NA
Construction Noise	L <sub>eq(30min)</sub> Daytime	0	0	0		



Environmental	Monitoning	Action	Limit		Event & Acti	on
Aspect	Monitoring Parameters	Action Level	Linnt Level	NOE Issued	Investigation	Corrective Actions
	DO	0	0	0		
Water Quality	Turbidity	0	16	16		quality mitigation
	SS	0	27	27	exceedances were not related to the works under the project.	

### **ENVIRONMENTAL COMPLAINT**

ES.04. In this Reporting Period, five (5) documented environmental complaints were received under the EM&A Programme with respect to noise and wastewater issues. Investigation results revealed that all the received complaints were not related to works under Project.

#### NOTIFICATION OF SUMMONS AND SUCCESSFUL PROSECUTIONS

ES.05. No environmental summons or successful prosecutions were recorded in the Reporting Period.

### **REPORTING CHANGES**

- ES.06. In the Reporting Period, EPD has approved the revised EM&A Programme (Rev.7) which included the proposal for not necessary to perform noise measurement during restricted hours periods. Therefore, noise measurement during restricted hours periods will be ceased on 7 April 2017 in accordance with the updated EM&A Programme (Rev. 07) (Section 3.1.5) (EPD ref.: () in EP2/N7/A/52 Ax(1) Pt.20 dated 7 April 2017)
- ES.07. Moreover, EPD has approved the revised EM&A Programme (Rev.7) which proposed that (1) if the measured water depth of the monitoring station is lower than 150 mm, alternative location based on the criteria were selected to perform water monitoring; and (2) If no suitable alternative location could be found within 15m far from the original location, the sampling at that location will be cancelled since sampling at too far from the designated location could not make a representative sample in accordance with the updated EM&A Programme (Rev. 07) (Section 4.1.4) (EPD ref.: ( ) in EP2/N7/A/52 Ax(1) Pt.20 dated 7 April 2017)

#### **FUTURE KEY ISSUES**

- ES.08. During wet season, preventive measures for muddy water or other water pollutants from site surface flow to local stream such as Kong Yiu Channel, Ma Wat Channel, Ping Yuen River, Kwan Tei River or public area should be properly maintained. The Contractors should paid special attention on water quality mitigation measures and fully implement according ISEMM of the EM&A Manual, in particular for working areas near Ma Wat Channel and Ping Yuen River.
- ES.09. In addition, all effluent discharge shall be ensure to fulfill Technical Memorandum of Effluent Discharged into Drainage and Sewerage Systems, inland and Coastal Waters criteria or discharge permits stipulation.
- ES.10. Construction noise would be a key environmental issue during construction work of the Project. Noise mitigation measures such as using quiet plants should be implemented in accordance with the EM&A requirement.
- ES.11. Since most of construction sites under the Project are located adjacent to villages, the Contractors should fully implement air quality mitigation measures to reduce construction dust emission.



# TABLE OF CONTENTS

1	INTRO	DUCTION	1
	1.1	PROJECT BACKGROUND	1
	1.2	REPORT STRUCTURE	1
2	PROJE	CT ORGANIZATION AND CONSTRUCTION PROGRESS	2
	2.1	CONSTRUCTION CONTRACT PACKAGING	2
	2.2	PROJECT ORGANIZATION	4
	2.3	CONCURRENT PROJECTS	6
	2.4	CONSTRUCTION PROGRESS	6
	2.5	SUMMARY OF ENVIRONMENTAL SUBMISSIONS	8
3	PROJE	CT ORGANIZATION AND CONSTRUCTION PROGRESS	14
-	3.1	GENERAL	14
	3.2	MONITORING PARAMETERS	14
	3.3	MONITORING LOCATIONS	14
	3.4	MONITORING FREQUENCY AND PERIOD	16
	3.5	MONITORING EQUIPMENT	17
	3.6	MONITORING METHODOLOGY	19
	3.7	EQUIPMENT CALIBRATION	21
	3.8	DERIVATION OF ACTION/LIMIT (A/L) LEVELS	21
	3.9	DATA MANAGEMENT AND DATA QA/QC CONTROL	22
4	AIR QU	ALITY MONITORING	1
	4.1	General	1
	4.2	SUMMARY OF MONITORING RESULTS	1
5	CONST	RUCTION NOISE MONITORING	3
	5.1	General	3
	5.2	SUMMARY OF MONITORING RESULTS	3
	5.3	NOISE MONITORING RESULTS (RESTRICTED HOURS)	4
6	WATER	QUALITY MONITORING	6
	6.1	GENERAL	6
	6.2	SUMMARY OF MONITORING RESULTS	6
7	ECOLO	GY MONITORING	11
	7.1	GENERAL	11
8	WASTE	MANAGEMENT	12
0	8.1	GENERAL WASTE MANAGEMENT	12
	8.2	RECORDS OF WASTE QUANTITIES	12
0			
9		SPECTIONS	14
	9.1	REQUIREMENTS	14
10		OMPLIANCE, COMPLAINTS, NOTIFICATIONS OF SUMMONS AND	
		CUTIONS	16
	10.1	STATUS OF NON-COMPLIANCE ENVIRONMENTAL COMPLAINT, SUMMONS	AND
	PROSEC	UTION	16
11		MENTATION STATUS OF MITIGATION MEASURES	20
	11.1	GENERAL REQUIREMENTS	20
12	CONCL	USIONS AND RECOMMENDATIONS	21
	12.1	CONCLUSIONS	21
	12.2	RECOMMENDATIONS	21



## LIST OF TABLES

- TABLE 2-1
   STATUS OF ENVIRONMENTAL LICENSES AND PERMITS OF THE CONTRACTS
- TABLE 3-1SUMMARY OF EM&A REQUIREMENTS
- TABLE 3-2
   IMPACT MONITORING STATIONS AIR QUALITY
- TABLE 3-3
   IMPACT MONITORING STATIONS CONSTRUCTION NOISE
- TABLE 3-4
   IMPACT MONITORING STATIONS WATER QUALITY
- TABLE 3-5
   AIR QUALITY MONITORING EQUIPMENT
- TABLE 3-6
   CONSTRUCTION NOISE MONITORING EQUIPMENT
- TABLE 3-7
   WATER QUALITY MONITORING EQUIPMENT
- TABLE 3-8
   ACTION AND LIMIT LEVELS FOR AIR QUALITY MONITORING
- TABLE 3-9
   ACTION AND LIMIT LEVELS FOR CONSTRUCTION NOISE
- TABLE 3-10ACTION AND LIMIT LEVELS FOR WATER QUALITY
- TABLE 4-1
   SUMMARY OF AIR QUALITY MONITORING RESULTS
- TABLE 4-2
   SUMMARIES OF BREACHES OF AIR QUALITY A/L LEVELS
- TABLE 5-1
   SUMMARY OF CONSTRUCTION NOISE MONITORING RESULTS
- TABLE 5-2
   SUMMARIES OF BREACHES OF CONSTRUCTION NOISE A/L LEVELS
- TABLE 5-3
   SUMMARY OF CONSTRUCTION NOISE MONITORING RESULTS FOR RESTRICTED HOURS
- TABLE 6-1SUMMARY OF THE WATER QUALITY MONITORING RESULTS CONTRACTS SS C505 & 6
- TABLE 6-2
   SUMMARY OF THE WATER QUALITY MONITORING RESULTS CONTRACTS 2 & 3
- TABLE 6-3SUMMARY OF THE WATER QUALITY MONITORING RESULTS CONTRACT 6
- TABLE 6-4SUMMARY OF THE WATER QUALITY MONITORING RESULTS CONTRACTS 2 & 6
- TABLE 6-5
   SUMMARIES OF BREACHES OF THE EXISTING WATER QUALITY A/L LEVELS
- TABLE 6-6
   SUMMARY OF WATER QUALITY EXCEEDANCE IN THE REPORTING PERIOD
- TABLE 8-1SUMMARY OF QUANTITIES OF INERT C&D MATERIALS
- TABLE 8-2SUMMARY OF QUANTITIES OF C&D WASTES
- TABLE 9-1
   SUMMARY OF REMINDERS/OBSERVATIONS OF SITE INSPECTION CONTRACT 2
- TABLE 9-2
   SUMMARY OF REMINDERS/OBSERVATIONS OF SITE INSPECTION CONTRACT 3
- TABLE 9-3
   Summary of Reminders/Observations of Site Inspection Contract 6
- TABLE 9-4
   Summary of Reminders/Observations of Site Inspection Contract SS C505
- TABLE 9-5
   Summary of Reminders/Observations of Site Inspection Contract 7
- TABLE 10-1
   STATISTICAL SUMMARY OF ENVIRONMENTAL COMPLAINTS
- TABLE 10-2
   STATISTICAL SUMMARY OF ENVIRONMENTAL SUMMONS
- TABLE 10-3
   STATISTICAL SUMMARY OF ENVIRONMENTAL PROSECUTION
- TABLE 11-1
   ENVIRONMENTAL MITIGATION MEASURES

# LIST OF ANNEXES

- APPENDIX A LAYOUT PLAN OF THE PROJECT
- APPENDIX B ENVIRONMENTAL MANAGEMENT ORGANIZATION CHART
- APPENDIX C DESIGNATED MONITORING LOCATIONS AS RECOMMENDED IN THE APPROVED EM&A MANUAL
- APPENDIX D MONITORING LOCATIONS FOR IMPACT MONITORING
- APPENDIX E EVENT AND ACTION PLAN
- $\label{eq:appendix} Appendix \ F \quad \ Graphical \ Plots \ for \ Monitoring \ Result$
- APPENDIX G WEATHER INFORMATION
- APPENDIX H WASTE FLOW TABLE
- APPENDIX I IMPLEMENTATION SCHEDULE FOR ENVIRONMENTAL MITIGATION MEASURES

### **1 INTRODUCTION**

### **1.1 PROJECT BACKGROUND**

- 1.1.1. Civil Engineering and Development Department is the Project Proponent and the Permit Holder of *Agreement No. CE 45/2008 (CE) Liantang / Heung Yuen Wai Boundary Control Point and Associated Works*, which is a Designated Project to be implemented under Environmental Permit number EP-404/2011/C granted on 12 March 2015 and the latest Environmental Permit number EP-404/2011/D granted on 20 January 2017.
- 1.1.2. The Project consists of two main components: Construction of a Boundary Control Point (hereinafter referred as "BCP"); and Construction of a connecting road alignment. Layout plan of the Project is shown in *Appendix A*.
- 1.1.3. The proposed BCP is located at the boundary with Shenzhen near the existing Chuk Yuen Village, comprising a main passenger building with passenger and cargo processing facilities and the associated customs, transport and ancillary facilities. The connecting road alignment consists of six main sections:
  - 1) Lin Ma Hang to Frontier Closed Area (FCA) Boundary this section comprises at-grade and viaducts and includes the improvement works at Lin Ma Hang Road;
  - 2) Ping Yeung to Wo Keng Shan this section stretches from the Frontier Closed Area Boundary to the tunnel portal at Cheung Shan and comprises at-grade and viaducts including an interchange at Ping Yeung;
  - 3) North Tunnel this section comprises the tunnel segment at Cheung Shan and includes a ventilation building at the portals on either end of the tunnel;
  - 4) Sha Tau Kok Road this section stretches from the tunnel portal at Wo Keng Shan to the tunnel portal south of Loi Tung and comprises at-grade and viaducts including an interchange at Sha Tau Kok and an administration building;
  - 5) South Tunnel this section comprises a tunnel segment that stretches from Loi Tung to Fanling and includes a ventilation building at the portals on either end of the tunnel as well as a ventilation building in the middle of the tunnel near Lau Shui Heung;
  - 6) Fanling this section comprises the at-grade, viaducts and interchange connection to the existing Fanling Highway.
- 1.1.4. Action-United Environmental Services & Consulting has been commissioned as an Independent ET to implement the relevant EM&A program in accordance with the approved EM&A Manual, as well as the associated duties.
- 1.1.5. This is the **15<sup>th</sup>** Quarterly EM&A Summary Report presenting the monitoring results and inspection findings for the Reporting Period from **1 February to 30 April 2017**.

### **1.2 REPORT STRUCTURE**

- 1.2.1 The Quarterly Environmental Monitoring and Audit (EM&A) Summary Report is structured into the following sections:-
  - *Section 1* Introduction
  - Section 2 Project Organization and Construction progress
  - *Section 3* Summary of Impact monitoring Requirements
  - *Section 4* Air Quality Monitoring
  - Section 5 Construction Noise Monitoring
  - *Section 6* Water Quality Monitoring
  - *Section* 7 Ecology Monitoring
  - Section 8 Waste Management
  - Section 9 Site Inspection
  - Section 10 Non-compliance, Complaints, Notifications of Summons and Prosecutions
  - Section 11 Implementation Status of Mitigation Measures
  - Section 12 Conclusions and Recommendations



### 2 PROJECT ORGANIZATION AND CONSTRUCTION PROGRESS

### 2.1 CONSTRUCTION CONTRACT PACKAGING

- 2.1.1 To facilitate the project management and implementation, the Project would be divided by the following contracts:
  - Contract 2 (CV/2012/08)
  - Contract 3 (CV/2012/09)
  - Contract 4 (NE/2014/02)
  - Contract 5 (CV/2013/03)
  - Contract 6 (CV/2013/08)
  - Contract 7 (NE/2014/03)
  - ArchSD Contract No. SS C505
- 2.1.2 The details of each contracts is summarized below and the delineation of each contracts is shown in *Appendix A*.

### Contract 2 (CV/2012/08)

- 2.1.3 Contract 2 has awarded in December 2013 and construction work was commenced on 19 May 2014. Major Scope of Work of the Contract 2 is listed below:
  - construction of an approximately 5.2km long dual two-lane connecting road (with about 0.4km of at-grade road and 4.8km of tunnel) connecting the Fanling Interchange with the proposed Sha Tau Kok Interchange;
  - construction of a ventilation adit tunnel and the mid-ventilation building;
  - construction of the north and south portal buildings of the Lung Shan Tunnel and their associated slope works;
  - provision and installation of ventilation system, E&M works and building services works for Lung Shan tunnel and Cheung Shan tunnel and their portal buildings;
  - construction of Tunnel Administration Building adjacent to Wo Keng Shan Road and the associated E&M and building services works; and
  - construction of associated footpath, slopes, retaining structures, drainage, sewerage, waterworks, landscaping works and other ancillary works.

#### Contract 3 (CV/2012/09)

- 2.1.4 Contract 3 was awarded in July 2013 and construction work was commenced on 5 November 2013. Major Scope of Work of the Contract 3 is listed below:
  - construction of four link roads connecting the existing Fanling Highway and the south portal of the Lung Shan Tunnel;
  - realignment of the existing Tai Wo Service Road West and Tai Wo Service Road East;
  - widening of the existing Fanling Highway (HyD's entrustment works);
  - demolishing existing Kiu Tau vehicular bridge and Kiu Tau footbridge and reconstruction of the existing Kiu Tau Footbridge (HyD's entrustment works); and
  - construction of associated footpath, slopes, retaining structures, drainage, sewerage, waterworks, landscaping works and other ancillary works.

### Contract 4 (NE/2014/02)

- 2.1.5 Contract 4 was awarded in mid-April 2016 and construction work will be commenced on 2 May 2017. The scope of work of the Contract 4 includes:
  - design, supply, delivery, installation, testing and commissioning of a traffic control and surveillance system for the connecting road linking up the Liantang / Heung Yuen Wai Boundary Control Point and the existing Fanling Highway.

Contract 5 (CV/2013/03)

- 2.1.6 Contract 5 has awarded in April 2013 and construction work was commenced in August 2013. Major Scope of Work of the Contract 5 is listed below:
  - site formation of about 23 hectares of land for the development of the BCP;
  - construction of an approximately 1.6 km long perimeter road at the BCP including a 175m long depressed road;
  - associated diversion/modification works at existing local roads and junctions including Lin Ma Hang Road;
  - construction of pedestrian subway linking the BCP to Lin Ma Hang Road;
  - provision of resite area with supporting infrastructure for reprovisioning of the affected village houses; and
  - construction of associated footpath, slopes, retaining structures, drainage, sewerage, waterworks, landscaping works and other ancillary works.

## Contract 6 (CV/2013/08)

- 2.1.7 Contract 6 was awarded in June 2015 and construction work was commenced on 23 October 2015. Major Scope of Work of the Contract 6 would be included below:
  - construction of an approximately 4.6km long dual two-lane connecting road (with about 0.6km of at-grade road, 3.3km of viaduct and 0.7km of tunnel) connecting the BCP with the proposed Sha Tau Kok Road Interchange and the associated ventilation buildings;
  - associated diversion/modification works at access roads to the resite of Chuk Yuen Village;
  - provision of sewage collection, treatment and disposal facilities for the BCP and the resite of Chuk Yuen Village;
  - construction of a pedestrian subway linking the BCP to Lin Ma Hang Road;
  - provisioning of the affected facilities including Wo Keng Shan Road garden; and
  - construction of associated footpath, slopes, retaining structures, drainage, sewerage, waterworks, landscaping works and other ancillary works.

### Contract 7 (NE/2014/03)

- 2.1.8 Contract 7 was awarded in December 2015 and the construction work was commenced 15 February 2016. Major Scope of Work of the Contract 7 would be included below:
  - construction of the Hong Kong Special Administrative Region (HKSAR) portion of four vehicular bridge
  - construction of one pedestrian bridge crossing Shenzhen (SZ) River (cross boundary bridges)

### ArchSD Contract No. SS C505

- 2.1.9 SS C505 has been awarded in July 2015 and construction work was commenced on 1 September 2015. Major Scope of Work of the SS C505 would be included below:
  - passenger-related facilities including processing kiosks and examination facilities for private cars and coaches, passenger clearance building and halls, the interior fitting works for the pedestrian bridge crossing Shenzhen River, etc.;
  - cargo processing facilities including kiosks for clearance of goods vehicles, customs inspection platforms, X-ray building, etc.;
  - accommodation for the facilities inside of the Government departments providing services in connection with the BCP;
  - transport-related facilities inside the BCP including road networks, public transport interchange, transport drop-off and pick-up areas, vehicle holding areas and associated road furniture etc;
  - a public carpark; and
  - other ancillary facilities such as sewerage and drainage, building services provisions and electronic systems, associated environmental mitigation measure and landscape works.



### 2.2 PROJECT ORGANIZATION

2.2.1 The project organization is shown in *Appendix B*. The responsibilities of respective parties are:

#### Civil Engineering and Development Department (CEDD)

2.2.2 CEDD is the Project Proponent and the Permit Holder of the EP of the development of the Project and will assume overall responsibility for the project. An Independent Environmental Checker (IEC) shall be employed by CEDD to audit the results of the EM&A works carried out by the ET.

#### Architectural Services Department (ArchSD)

2.2.3 ArchSD acts as the works agent for Development Bureau (DEVB), for Contract SS C505 Liantang/ Heung Yuen Wai Boundary Control Point (BCP) – BCP Buildings and Associated Facilities.

#### Environmental Protection Department (EPD)

2.2.4 EPD is the statutory enforcement body for environmental protection matters in Hong Kong.

### Ronald Lu & Partners (Hong Kong) Ltd (The Architect)

- 2.2.5 Ronald Lu & Partners (Hong Kong) Ltd is appointed by ArchSD as an Architect for Contract SS C505 Liantang/ Heung Yuen Wai Boundary Control Point (BCP) BCP Buildings and Associated Facilities. It responsible for overseeing the construction works of Contract SS C505 and for ensuring that the works are undertaken by the Contractor in accordance with the specification and contract requirements. The duties and responsibilities of the Architect with respect to EM&A are:
  - Monitor the Contractors' compliance with contract specifications, including the implementation and operation of the environmental mitigation measures and their effectiveness
  - Monitor Contractors' and ET's compliance with the requirements in the Environmental Permit (EP) and EM&A Manual
  - Facilitate ET's implementation of the EM&A programme
  - Participate in joint site inspection by the ET and IEC
  - Oversee the implementation of the agreed Event / Action Plan in the event of any exceedance
  - Adhere to the procedures for carrying out complaint investigation
  - Liaison with DSD, Engineer/Engineer's Representative, ET, IEC and the Contractor of the "Construction of the DSD's Regulation of Shenzhen River Stage 4 (RSR 4)" Project discussing regarding the cumulative impact issues.

#### Engineer or Engineers Representative (ER)

- 2.2.6 The ER is responsible for overseeing the construction works and for ensuring that the works are undertaken by the Contractor in accordance with the specification and contract requirements. The duties and responsibilities of the ER with respect to EM&A are:
  - Monitor the Contractors' compliance with contract specifications, including the implementation and operation of the environmental mitigation measures and their effectiveness
  - Monitor Contractors's, ET's and IEC's compliance with the requirements in the Environmental Permit (EP) and EM&A Manual
  - Facilitate ET's implementation of the EM&A programme
  - Participate in joint site inspection by the ET and IEC
  - Oversee the implementation of the agreed Event / Action Plan in the event of any exceedance
  - Adhere to the procedures for carrying out complaint investigation
  - Liaison with DSD, Engineer/Engineer's Representative, ET, IEC and the Contractor of the "Construction of the DSD's Regulaiton of Shenzhen River Stage 4 (RSR 4)" Project discussing regarding the cumulative impact issues.



### The Contractor(s)

- 2.2.7 There will be one contractor for each individual works contract. The Contractor(s) should report to the ER. The duties and responsibilities of the Contractor are:
  - Comply with the relevant contract conditions and specifications on environmental protection
  - Employ an Environmental Team (ET) to undertake monitoring, laboratory analysis and reporting of EM &A Facilitate ET's monitoring and site inspection activities
  - Participate in the site inspections by the ET and IEC, and undertake any corrective actions
  - Provide information / advice to the ET regarding works programme and activities which may contribute to the generation of adverse environmental impacts
  - Submit proposals on mitigation measures in case of exceedances of Action and Limit levels in accordance with the Event / Action Plans
  - Implement measures to reduce impact where Action and Limit levels are exceeded
  - Adhere to the procedures for carrying out complaint investigation

### Environmental Team (ET)

- 2.2.8 One ET will be employed for this Project. The ET shall not be in any way an associated body of the Contractor(s), and shall be employed by the Project Proponent/Contractor to conduct the EM&A programme. The ET should be managed by the ET Leader. The ET Leader shall be a person who has at least 7 years' experience in EM&A and has relevant professional qualifications. Suitably qualified staff should be included in the ET, and resources for the implementation of the EM&A programme should be allocated in time under the Contract(s), to enable fulfillment of the Project's EM&A requirements as specified in the EM&A Manual during construction of the Project. The ET shall report to the Project Proponent and the duties shall include:
  - Monitor and audit various environmental parameters as required in this EM&A Manual
  - Analyse the environmental monitoring and audit data, review the success of EM&A programme and the adequacy of mitigation measures implemented, confirm the validity of the EIA predictions and identify any adverse environmental impacts arising
  - Carry out regular site inspection to investigate and audit the Contractors' site practice, equipment/plant and work methodologies with respect to pollution control and environmental mitigation, and effect proactive action to pre-empt problems
  - Monitor compliance with conditions in the EP, environmental protection, pollution prevention and control regulations and contract specifications
  - Audit environmental conditions on site
  - Report on the environmental monitoring and audit results to EPD, the ER, the IEC and Contractor(s) or their delegated representatives
  - Recommend suitable mitigation measures to the Contractor in the case of exceedance of Action and Limit levels in accordance with the Event and Action Plans
  - Liaise with the IEC on all environmental performance matters and timely submit all relevant EM&A proforma for approval by IEC
  - Advise the Contractor(s) on environmental improvement, awareness, enhancement measures etc., on site
  - Adhere to the procedures for carrying out complaint investigation
  - Liaison with the client departments, Engineer/Engineer's Representative, ET, IEC and the Contractor(s) of the concurrent projects as listed under Section 2.3 below regarding the cumulative impact issues.

### Independent Environmental Checker (IEC)

2.2.9 One IEC will be employed for this Project. The Independent Environmental Checker (IEC) should not be in any way an associated body of the Contractor(s) or the ET for the Project. The IEC should be employed by the Permit Holder (i.e., CEDD) prior to the commencement of the construction of the Project. The IEC should have at least 10 years' experience in EM&A and have relevant professional qualifications. The duty of IEC should be:



- Provide proactive advice to the ER and the Project Proponent on EM&A matters related to the project, independent from the management of construction works, but empowered to audit the environmental performance of construction
- Review and audit all aspects of the EM&A programme implemented by the ET
- Review and verify the monitoring data and all submissions in connection with the EP and EM&A Manual submitted by the ET
- Arrange and conduct regular, at least monthly site inspections of the works during construction phase, and ad hoc inspections if significant environmental problems are identified
- Check compliance with the agreed Event / Action Plan in the event of any exceedance
- Check compliance with the procedures for carrying out complaint investigation
- Check the effectiveness of corrective measures
- Feedback audit results to ET by signing off relevant EM&A proforma
- Check that the mitigation measures are effectively implemented
- Report the works conducted, the findings, recommendation and improvement of the site inspections, after reviewing ET's and Contractor's works, and advices to the ER and Project Proponent on a monthly basis
- Liaison with the client departments, Engineer/Engineer's Representative, ET, IEC and the Contractor(s) of the concurrent projects as listed under Section 2.3 below regarding the cumulative impact issues.

### **2.3 CONCURRENT PROJECTS**

- 2.3.1 The concurrent construction works that may be carried out include, but not limited to, the following:
  - (a) Regulation of Shenzhen River Stage IV;
  - (b) Widening of Fanling Highway Tai Hang to Wo Hop Shek Interchange Contract No. HY/2012/06;
  - (c) Construction of BCP facilities in Shenzhen.

#### 2.4 CONSTRUCTION PROGRESS

2.4.1 In the Reporting Period, the major construction activity conducted under the Project is located in Contracts 2, 3, 6, 7 and SS C505 and they are summarized in below.

#### Contract 2 (CV/2012/08)

2.4.2 Construction work of Contract 2 was commenced on 19 May 2014, the following activities were conducted in the Reporting Period.

conducted in the Re	
Mid-Vent Portal	• Tunnel Boring Machine (TBM) south driver breakthrough and U-Turn
	Adit invert slab, waterproofing and lining
	Stud tunnel post-excavation activities
	Mid-Vent building structure and backfilling
	Tube tunnel construction activities
	• Structure connecting the adit tunnel and ventilation building
	superstructure
North Portal	Slope stabilization and retaining wall
	Southbound TBM excavation and tunnel enlargement
	• Construction of OHVD, cross passage and internal structure
	• North Bound Tunnel bench excavation, water proofing and lining
	North ventilation building superstructure
South Portal	Southbound and northbound Drill & Blast Excavation
	• South ventilation and building superstructure
	• Tunnel invert, waterproofing, lining, OHVD and cross passage
	• Mucking out from tunnels
Admin Building	Building superstructure, fence wall, drainage and E&M installation



### Contract 3 (CV/2012/09)

- 2.4.3 Contract commenced in November 2013, the following activities were conducted in the Reporting Period.
  - Boundary Wall for DSD Pumping Station
  - Cable detection and trial trenches
  - Construction of remaining base Slab of Box Culvert ID4
  - Existing Kiu Tau Vehicular Bridge demolition
  - Extended podium construction near Bored Pile Wall
  - Gabion wall construction
  - Installation Steel Column and Panel of Noise Barrier
  - Footbridge construction
  - Installation Works of Mini-pile
  - Noise barrier construction
  - Pier table construction
  - Pipe Jacking works for DN2200 Water Mains
  - Portal beam construction
  - Profile Barrier Construction on Viaduct
  - Road works
  - Roundabout modification works
  - Utilities Duct Laying
  - Viaduct segment erection
  - Water Main Laying
  - Abutment Construction
  - Pre-drilling for noise barrier
  - Pit construction for heading works.
  - Parapet installation
  - Planter Wall construction
  - Drainage Work
  - Mini-pile Installation
  - Construction of Profile Barrier on Viaduct deck
  - Stressing of External Tendon

### Contract 4 (NE/2014/02)

2.4.4 The Contract was awarded in mid-April 2016 and the major construction work will be commenced on 2 May 2017.

### Contract 5 (CV/2013/03)

2.4.5 As advised by the ER, the construction works under Contract 5 was substantially completed on 31 August 2016.

### Contract 6 (CV/2013/08)

- 2.4.6 Contract 6 has awarded in June 2015 and construction work was commenced on 23 October 2015. In this Reporting Period, construction activities conducted are listed below:
  - Bored Piling
  - Pile Cap Construction
  - Bridge Pier Construction
  - Bridge Segment Erection
  - Tunnel Excavation
  - Sewage Treatment Plant Construction

# Contract 7 (NE/2014/03)



- 2.4.7 Contract 7 has awarded in December 2015 and construction work was commenced on 15 February 2015. In this Reporting Period, construction activities conducted are listed below:
  - U-trough construction at Bridges A and E
  - Pile Caps Construction at Bridges A and E
  - Column construction at Bridges B and D
  - 2<sup>nd</sup> and 3<sup>rd</sup> floor slab construction at Bridge C

### Contract SS C505

- 2.4.8 Contract SS C505 has awarded in July 2015 and construction work was commenced on 1 September 2015. In this Reporting Period, construction activities conducted are listed below:
  - Building no. 1, 2, 3, 4, 5, 6, 7, 8, 9, 10, 11, 12, 13, 18, 26, 30, 36 and 41 construction
  - Excavation for drainage works for Building no. 4, 5, 6 & 7
  - ABWF Works and Contractors Testing for Building no.36
  - On Grade Slab construction for Building no.36
  - Tower crane operation
  - Bridge construction works including construction of bridge column, retaining wall, pile cap, pier, abutment, road and finishes works
  - Underground drainage works, Road Works and Landscaping
  - Formwork and falsework for PTB's slab construction
  - Construction PTB M/F & 1/F flat slab
  - Steel beam works for maintenance platform for PTB
  - PTB backfilling works
  - Pile cap construction for PTB, including excavation and backfilling works
  - Bridge deck construction for Bridges 1 5

### 2.5 SUMMARY OF ENVIRONMENTAL SUBMISSIONS

- 2.5.1 In according to the EP, the required documents have submitted to EPD which listed in below:
  - Project Layout Plans of Contracts 2, 3, 4, 5, 6, 7 and SS C505
  - Landscape Plan
  - Topsoil Management Plan
  - Environmental Monitoring and Audit Programme
  - Baseline Monitoring Report (TCS00690/13/600/R0030v3) for the Project
  - Waste Management Plan of the Contracts 2, 3, 5, 6, 7 and SS C505
  - Contamination Assessment Plan (CAP) and Contamination Assessment Report (CAR) for Po Kat Tsai, Loi Tung and the workshops in Fanling
  - Vegetation Survey Report
  - Woodland Compensation Plan
  - Habitat Creation Management Plan
  - Wetland Compensation Plan
- 2.5.2 Summary of the relevant permits, licenses, and/or notifications on environmental protection for the Project of each contracts are presented in *Table 2-1*.

#### Table 2-1 Status of Environmental Licenses and Permits of the Contracts

Itana	Deconintion	License/Permit Status			
Item	Description	Ref. no.	Effective Date	Expiry Date	
		Contract 2			
1	Air pollution Control (Construction Dust) Regulation	Ref No.: 368864	31 Dec 2013	Till Contract ends	
2	Chemical Waste Producer Registration	<i>North Portal</i> Waste Producers Number: No.5213-652-D2523-01	25 Mar 2014	Till Contract ends	



		License/	Permit Status	
Item	Description	Ref. no.	Effective Date	Expiry Date
		<i>Mid-Vent Portal</i> Waste Producers Number: No.5213-634-D2524-01	25 Mar 2014	Till Contract ends
		<i>South Portal</i> Waste Producers Number: No.5213-634-D2526-01	9 Apr 2014	Till Contract ends
3	Water Pollution	No.WT00018374-2014	8 Oct 2014	30 Sep 2019
	Control Ordinance - Discharge License	No.: W5/1I389	28 Mar 2014	31 Mar 2019
	Discharge License	No. WT00023063-2015	18 Dec 2015	31 Mar 2019
		No.: W5/1I392	28 Mar 2014	31 Mar 2019
4	Waste Disposal Regulation - Billing Account for Disposal of Construction Waste	Account No. 7019105	8 Jan 2014	Till Contract ends
5	Construction Noise	GW-RN0695-16	18 Sep 2016	17 Mar 2017
	Permit	GW-RN0700-16	20 Sep 2016	19 Feb 2017
		GW-RN0759-16	12 Oct 2016	11 Apr 2017
		GW-RN0800-16	01 Nov 2016	29 Apr 2017
		GW-RN0822-16	09 Nov 2016	08 May 2017
		GW-RN0823-16	09 Nov 2016	08 May 2017
		GW-RN0839-16	20 Nov 2016	07 May 2017
		GW-RN0852-16	23 Nov 2016	2 May 2017
		GW-RN0895-16	20 Dec 2016	11 Jun 2017
		GW-RN0926-16	27 Dec 2016	26 Jun 2017
		GW-RN0928-16	27 Dec 2016	26 Jun 2017
		GW-RN0072-17	1 Feb 2017	31 Jul 2017
		GW-RN0073-17	1 Feb 2017	31 Jul 2017
		GW-RN0214-17	30 Mar 2017	14 Sep 2017
		GW-RN0201-17	28 Mar 2017	14 Sep 2017
		GW-RN0177-17	23 Mar 2017	14 Sep 2017
		GW-RN0228-17	1 Apr 2017	16 Sep 2017
		GW-RN0291-17	26-Apr-2017	20-Sep-2017
		GW-RN0318-17	09-May-2017	27-Oct-2017
		GW-RN0288-17	26-Apr-2017	20-Sep-2017
6	Specified Process License (Mortar Plant Operation)	L-3-251(1)	12-Apr-2016	11-Apr-2021
		Contract 3		
1	Air pollution Control (Construction Dust) Regulation	Ref. No: 362101	17 Jul 2013	Till Contract ends
2	Chemical Waste Producer Registration	Waste Producers Number: No.:5113-634-C3817-01	7 Oct 2013	Till Contract ends
3	Water Pollution Control Ordinance -	No.:WT00016832 – 2013	28 Aug 13	31 Aug 2018



Item	Description	Licens	se/Permit Status	
Item	Description	Ref. no.	Effective Date	Expiry Date
	Discharge License			
4	Waste Disposal Regulation - Billing Account for Disposal of Construction Waste	Account No. 7017914	2 Aug 13	Till Contract ends
5	Construction Noise	GW-RN0561-16	16 Aug 2016	11 Feb 2017
	Permit	GW-RN0580-16	25 Aug 2016	24 Feb 2017
		GW-RN0581-16	25 Aug 2016	24 Feb 2017
		GW-RN0596-16	17 Aug 2016	15 Feb 2017
		GW-RN0619-16	22 Aug 2016	14 Feb 2017
		GW-RN0646-16	10 Sep 2016	9 Mar 2017
		GW-RN0653-16	11 Sep 2016	10 Mar 2017
		GW-RN0654-16	15 Sep 2016	14 Mar 2017
		GW-RN0720-16	4 Oct 2016	31 Mar 2017
		GW-RN0729-16	5 Oct 2016	31 Mar 2017
		GW-RN0756-16	18 Oct 2016	13 Apr 2017
		GW-RN0759-16	5 Nov 2016	29 Apr 2017
		GW-RN0816-16	13 Nov2016	27 Mar 2017
		GW-RN0833-16	13 Nov2016	10 May 2017
		GW-RN0836-16	15 Nov2016	31 Mar 2017
		GW-RN0843-16	18 Nov2016	17 May 2017
		GW-RN0870-16	30 Nov2016	13 May 2017
		GW-RN0871-16	29 Nov2016	20 May 2017
		GW-RN0872-16	29 Nov2016	20 May 2017
		GW-RN0901-16	11 Dec 2016	4 Jun 2017
		GW-RN0939-16	22 Dec 2016	21 Jun 2017
		GW-RN0965-16	28 Dec 2016	13 Jun 2017
		GW-RN0002-17	8 Jan 2017	4 Jun 2017
		GW-RN0004-17	11 Jan 2017	18 Feb 2017
		GW-RN0021-17	19 Jan 2017	8 Jul 2017
		GW-RN0029-17	21 Jan 2017	8 Jul 2017
		GW-RN0032-17	25 Feb 2017	10 Jul 2017
		GW-RN0040-17	25 Jan 2017	24 Aug 2017
		GW-RN0048-17	3 Feb 2017	16 Jun 2017
		GW-RN0066-17	15 Feb 2017	15 Jul 2017
		GW-RN0069-17	15 Feb 2017	14 Aug 2017
		GW-RN0070-17	3 Feb 2017	15 Jul 2017
		GW-RN0071-17	16 Feb 2017	15 Aug 2017
		GW-RN0078-17	21 Feb 2017	21 Jun 2017
		GW-RN0084-17	8 Feb 2017	15 Jul 2017
		GW-RN0092-17	19 Feb 2017	20 Jul 2017
		GW-RN0092-17 GW-RN0096-17	19 Feb 2017	10 Jul 2017

Z:\Jobs\2013\TCS00694\600\EM&A Report\Quarterly EM&A Report\15th Quarter\R1060v2.docx Action-United Environmental Services and Consulting



<b>.</b>	<b>D</b>	License/	Permit Status	
Item	Description	Ref. no.	Effective Date	Expiry Date
		GW-RN0099-17	17 Feb 2017	12 Aug 2017
		GW-RN0103-17	24 Feb 2017	31 Mar 2017
		GW-RN0111-17	26 Feb 2017	30 Jul 2017
		GW-RN0115-17	2 Mar 2017	26 Aug 2017
		GW-RN0119-17	25 Feb 2017	31 Mar 2017
		GW-RN0130-17	10 Mar 2017	9 Jun 2017
		GW-RN0161-17	1 Apr 2017	30 Sep 2017
		GW-RN0168-17	2 Apr 2017	25 Sep 2017
		GW-RN0185-17	1 Apr 2017	30 Sep 2017
		GW-RN0302-17	30 Apr 2017	29 Oct 2017
		GW-RN0203-17	11 May 2017	10 Oct 2017
		GW-RN0204-17	30 Mar 2017	29 Sep 2017
		GW-RN0205-17	30 Apr 2017	30 Jul 2017
		GW-RN0213-17	6 Apr 2017	9 Sep 2017
		GW-RN0219-17	31 Mar 201	30 Sep 2017
		GW-RN0235-17	11 Apr 2017	7 Oct 2017
		GW-RN0236-17	10 Apr 2017	16 Sep 2017
		Contract 5	12.14 2012	
1	Air pollution Control (Construction Dust) Regulation	Ref. No: 359338	13 May 2013	Till the end of Contract
2	Chemical Waste Producer Registration	Waste Producers Number No.: 5213-642-S3735-01	8 Jun 2013	Till the end of Contract
3	Water Pollution Control Ordinance - Discharge License	No.: W5/1G44/1	8 Jun 13	30 Jun 2018
4	Waste Disposal Regulation - Billing Account for Disposal of Construction Waste	Account No. 7017351	29 Apr 13	Till the end of Contract
		Contract 6		
1	Air pollution Control (Construction Dust) Regulation	Ref. No: 390614	29 Jun 2015	Till the end of Contract
2	Chemical Waste Producer Registration	Waste Producers Number No.: 5213-652-C3969-01	31 Aug 2015	Till the end of Contract
3	Waste Disposal Regulation - Billing Account for Disposal of Construction Waste	Account No. 7022707	9 Jul 2015	Till the end of Contract
4	Water Pollution	No.:WT00024574-2016	31 May 2016	31 May 2021
	Control Ordinance - Discharge License	No.:WT00024576-2016	31 May 2016	31 May 2021
		No.:WT00024742-2016	14 June 2016	30 June 2021
		No.:WT00024746-2016	14 June 2016	30 June 2021



		License/	Permit Status	
Item	Description	Ref. no.	Effective Date	Expiry Date
5	Construction Noise	GW-RN0937-16	3 Jan 2017	31 Mar 2017
	Permit	GW-RW0003-17	16 Jan 20217	15 Jul 2017
		GW-RW0005-17	1 Apr 2017	30 Jun 2017
		GW-RW0062-17	27 Jan 2017	26 Apr 2017
		GW-RW0090-17	15 Feb 2017	14 Aug 2017
		GW-RW0126-17	3 Mar 2017	27 Aug 2017
		GW-RW0230-17	7 Apr 2017	27 May 2017
		GW-RN0251-17	17 Apr 2017	12 Oct 2017
		Contract SS C505	<b>_</b>	
1	Air pollution Control (Construction Dust) Regulation	Ref. No: 390974	13 Jul 2015	Till the end of Contract
2	Chemical Waste Producer Registration	Waste Producer No.: 5213-642-L1048-07	16 Sep 2015	Till the end of Contract
3	Water Pollution Control Ordinance - Discharge License	No.: WT00024865-2016	8 Jul 2016	30 Nov 2020
4	Waste Disposal Regulation - Billing Account for Disposal of Construction Waste	Account No. 7022831	23 Jul 2015	Till the end of Contract
5	Construction Noise	GW-RN0803-16	5 Nov 2016	4 May 2017
	Permit	GW-RN0065-17	7 Feb 2017	6 Aug 2017
		GW-RN0290-17	5 May 2017	4 Nov 20017
		Contract 7		
1	Air pollution Control (Construction Dust) Regulation	Ref. No: 397015	21 Dec 2015	Till the end of Contract
2	Chemical Waste Producer Registration	Waste Producer No.: 5214-641-K3202-01	24 Mar 2016	Till the end of Contract
3	Water Pollution Control Ordinance - Discharge License	No.: WT00024422-2016	10 May 2016	31 May 2021
4	Waste Disposal Regulation - Billing Account for Disposal of Construction Waste	Account No. 7024129	21 Jan 2016	Till the end of Contract
5	Construction Noise Permit	GW-RN0799-16	5 Nov 2016	4 May 2017
		Contract 4		
1	Air pollution Control (Construction Dust) Regulation	Ref. No. 405353	22 July 2016	Till the end of Contract
2	Waste Disposal Regulation - Billing Account for Disposal	Account No. 7024973	13 May 2016	Till the end of Contract



Itom	Description	License/	Permit Status	
Item	Description	Ref. no.	Effective Date	Expiry Date
	of Construction Waste			



## **3 PROJECT ORGANIZATION AND CONSTRUCTION PROGRESS**

#### **3.1 GENERAL**

- 3.1.1 The Environmental Monitoring and Audit requirements are set out in the Approved EM&A manual. Environmental issues such as air quality, construction noise and water quality were identified as the key issues during the construction phase of the Project.
- 3.1.2 A summary of construction phase EM&A requirements are presented in the sub-sections below.

#### **3.2 MONITORING PARAMETERS**

- 3.2.1 The EM&A program of construction phase monitoring shall cover the following environmental issues:
  - Air quality;
  - Construction noise; and
  - Water quality
- 3.2.2 A summary of the monitoring parameters is presented in *Table 3-1*.

Table 3-1	Summary of EM&A Requirements
-----------	------------------------------

Environmental Issue	Parameters
Air Quality	1-hour TSP by Real-Time Portable Dust Meter; and
Air Quality	• 24-hour TSP by High Volume Air Sampler.
	• L <sub>eq(30min)</sub> in normal working days (Monday to Saturday)
	07:00-19:00 except public holiday; and
Noise	• 3 sets of consecutive L <sub>eq(5min)</sub> on restricted hours i.e. 19:00 to 07:00 next day, and whole day of public holiday or Sunday
	• Supplementary information for data auditing, statistical results such
	as $L_{10}$ and $L_{90}$ shall also be obtained for reference.
	In-situ Measurements
	<ul> <li>Dissolved Oxygen Concentration (mg/L);</li> </ul>
	<ul> <li>Dissolved Oxygen Saturation (%);</li> </ul>
	• Turbidity (NTU);
Water Quality	• pH unit;
	• Water depth (m); and
	• Temperature (°C).
	Laboratory Analysis
	Suspended Solids (mg/L)

#### **3.3 MONITORING LOCATIONS**

3.3.1 The designated monitoring locations as recommended in the *EM&A Manual* are shown in *Appendix C*. As the access to some of the designated monitoring locations was questionable due to safety reason or denied by the landlords, alternative locations therefore have had proposed. The proposed alternative monitoring locations has updated in the revised EM&A Programme which verified by IEC and certified by ET Leader prior submitted to EPD on 10 July 2013. *Table 3-2*, *Table 3-3* and *Table 3-4* are respectively listed the air quality, construction noise and water quality monitoring locations for the Project and a map showing these monitoring stations is presented in *Appendix D*.

 Table 3-2
 Impact Monitoring Stations - Air Quality

Station ID	Description	Works Area	Related to the Work Contract
AM1b^	Open area at Tsung Yuen Ha Village	BCP	SS C505 Contract 7
AM2	Village House near Lin Ma Hang Road	LMH to Frontier Closed Area	Contract 6



Station ID	Description	Works Area	Related to the Work Contract
AM3	Ta Kwu Ling Fire Service Station of Ta	LMH to Frontier	Contract 6
	Kwu Ling Village.	Closed Area	
AM4b^	House no. 10B1 Nga Yiu Ha Village	LMH to Frontier	Contract 6
		Closed Area	
AM5a^	Ping Yeung Village House	Ping Yeung to	Contract 6
		Wo Keng Shan	
AM6	Wo Keng Shan Village House	Ping Yeung to	Contract 6
		Wo Keng Shan	
AM7b <sup>@</sup>	Loi Tung Village House	Sha Tau Kok	Contract 2
		Road	Contract 6
AM8	Po Kat Tsai Village No. 4	Po Kat Tsai	Contract 2
AM9b#	Nam Wa Po Village House No. 80	Fanling	Contract 3

# Proposal for the change of air quality monitoring location from AM9a to AM9b was submitted to EPD on 4 Nov 2013 after verified by the IEC and it was approved by EPD (EPD's ref.: (15) in EP 2/N7/A/52 Pt.10 dated 8 Nov 2013).

\* Proposal for the change of air quality monitoring location from AM1to AM1a was submitted to EPD on 24 March 2014 after verified by the IEC. It was approved by EPD (EPD's ref.: (6) in EP 2/N7/A/52 Pt.12 dated 9 Jun 2014).

@ Proposal for the change of air quality monitoring location from AM7a to AM7b was submitted to EPD on 4 June 2014 after verified by the IEC. It was approved by EPD (EPD's ref.: (7) in EP 2/N7/A/52 Pt.12 dated 9 Jun 2014).

<sup>^</sup> Proposal for change of air quality monitoring locations was enclosed in the updated EM&A Programme which approval by EPD on 29 Mar 2016.

Table 3-3	<b>Impact Monitoring Stations - Construction Noise</b>
-----------	--

Station ID	Description	Works Area	Related to the Work Contract
NM1	Tsung Yuen Ha Village House No. 63	BCP	SS C505 Contract 7
NM2a#	Village House near Lin Ma Hang Road	Lin Ma Hang to Frontier Closed Area	Contract 6
NM3	Ping Yeung Village House (facade facing northeast)	Ping Yeung to Wo Keng Shan	Contract 6
NM4	Wo Keng Shan Village House	Ping Yeung to Wo Keng Shan	Contract 6
NM5	Village House, Loi Tung	Sha Tau Kok Road	Contract 2, Contract 6
NM6	Tai Tong Wu Village House 2	Sha Tau Kok Road	Contract 2, Contract 6
NM7	Po Kat Tsai Village	Po Kat Tsai	Contract 2
NM8	Village House, Tong Hang	Fanling	Contract 2 Contract 3
NM9	Village House, Kiu Tau Village	Fanling	Contract 3
NM10	Nam Wa Po Village House No. 80	Fanling	Contract 3

# Proposal for the change of construction noise monitoring location from NM2 to NM2a was verified by the IEC on 6 May 2016 and was effective on 9 May 2016.

Table 3-4	Impact Monitoring Stations - Water Qualit	t <b>y</b>
-----------	---	------------

s	Station ID	Description	Coordinates of Designated / Alternative Location		Nature of the location	Related to the Work Contract
	WM1	Downstream of Kong Yiu	833 679	845 421	Alternative location located at upstream 51m of the	SS C505 Contract 6



Station ID	Description	Coordinates of Designated / Alternative Location		Nature of the location	Related to the Work Contract
	Channel			designated location	
WM1- Control	Upstream of Kong Yiu Channel	834 185	845 917	NA	SS C505 Contract 6
WM2A	Downstream of River Ganges	834 204	844 471	Alternative location located at downstream 81m of the designated location	Contract 6
WM2A(a)*	Downstream of River Ganges	834 191	844 474	Alternative location located at upstream 70m of the designated location	Contract 6
WM2A- Controlx#	Upstream of River Ganges	835 377	844 188	Alternative location located at upstream 160m of the designated location	Contract 6
WM2B	Downstream of River Ganges	835 433	843 397	NA	Contract 6
WM2B- Control	Upstream of River Ganges	835 835	843 351	Alternative location located at downstream 31m of the designated location	Contract 6
WM3x#	Downstream of River Indus	836 206	842 270	Alternative location located at downstream 180m of the designated location	Contract 2 Contract 6
WM3- Control	Upstream of River Indus	836 763	842 400	Alternative location located at downstream 26m of the designated location	Contract 2# Contract 6
WM4	Downstream of Ma Wat Channel	833 850	838 338	Alternative location located at upstream 11m of the designated location	Contract 2 Contract 3
WM4– Control A	Kau Lung Hang Stream	834 028	837 695	Alternative location located at downstream 28m of the designated location	Contract 2 Contract 3
WM4– Control B	Upstream of Ma Wat Channel	833760	837395	Alternative location located at upstream 15m of the designated location	Contract 2 Contract 3

Note: EPD has approved the revised EM&A Programme (Rev.7) which proposed that (1) if the measured water depth of the monitoring station is lower than 150 mm, alternative location based on the criteria were selected to perform water monitoring; and (2) If no suitable alternative location could be found within 15m far from the original location, the sampling at that location will be cancelled since sampling at too far from the designated location could not make a representative sample in accordance with the updated EM&A Programme (Rev. 07) (Section 4.1.4) (EPD ref.: () in EP2/N7/A/52 Ax(1) Pt.20 dated 7 April 2017)

- (\*) Proposal for the change of water monitoring location from WM2A to WM2A(a) was verified by the IEC and it was approved by EPD. (EPD's ref. (10) in EP 2/N7/A/52 Pt.19)
- (#) Proposal for the change of water quality monitoring location (EM3x and WM2A-Cx was included in the EM&A Programme Rev .05 which approved by EPD on 29 March 2016 (EPD ref.: (3) in EP2/N7/A/52 Ax(1) Pt.19)

### 3.4 MONITORING FREQUENCY AND PERIOD

3.4.1 The requirements of impact monitoring are stipulated in *Sections 2.1.6, 3.1.5* and *4.1.6* of the approved *EM&A Manual* and presented as follows.

#### Air Quality Monitoring

3.4.2 Frequency of impact air quality monitoring is as follows:



- 1-hour TSP 3 times every six days during course of works
- 24-hour TSP Once every 6 days during course of works.

### Noise Monitoring

3.4.3 One set of  $L_{eq(30min)}$  as 6 consecutive  $L_{eq(5min)}$  between 0700-1900 hours on normal weekdays and once every week during course of works. If construction work necessary to carry out at other time periods, i.e. restricted time period (19:00 to 07:00 the next morning and whole day on public holidays) (hereinafter referred as "the restricted hours"), 3 consecutive  $L_{eq(5min)}$  measurement will depended CNP requirements to undertake. Supplementary information for data auditing, statistical results such as  $L_{10}$  and  $L_{90}$  shall also be obtained for reference.

### Water Quality Monitoring

3.4.4 The water quality monitoring frequency shall be 3 days per week during course of works. The interval between two sets of monitoring shall not be less than 36 hours.

### **3.5 MONITORING EQUIPMENT**

### Air Quality Monitoring

- 3.5.1 The 24-hour and 1-hour TSP levels shall be measured by following the standard high volume sampling method as set out in the Title 40 of the Code of Federal Regulations, Chapter 1 (*Part 50*), *Appendix B*. If the ET proposes to use a direct reading dust meter to measure 1-hour TSP levels, it shall submit sufficient information to the IEC to approve.
- 3.5.2 The filter paper of 24-hour TSP measurement shall be determined by HOKLAS accredited laboratory.
- 3.5.3 All equipment to be used for air quality monitoring is listed in *Table 3-5*.

Equipment	Model			
24-Hour TSP				
High Volume Air Sampler	TISCH High Volume Air Sampler, HVS Model TE-5170			
Calibration Kit	TISCH Model TE-5025A			
	1-Hour TSP			
Portable Dust Meter	Sibata LD-3B Laser Dust monitor Particle Mass Profiler & Counter			

### Table 3-5Air Quality Monitoring Equipment

### Wind Data Monitoring Equipment

- 3.5.4 According to the approved EM&A Manual, wind data monitoring equipment shall also be provided and set up for logging wind speed and wind direction near the dust monitoring locations. The equipment installation location shall be proposed by the ET and agreed with the IEC. For installation and operation of wind data monitoring equipment, the following points shall be observed:
  - 1) The wind sensors should be installed 10 m above ground so that they are clear of obstructions or turbulence caused by buildings.
  - 2) The wind data should be captured by a data logger. The data shall be downloaded for analysis at least once a month.
  - 3) The wind data monitoring equipment should be re-calibrated at least once every six months.
  - 4) Wind direction should be divided into 16 sectors of 22.5 degrees each.
- 3.5.5 ET has liaised with the landlords of the successful granted HVS installation premises. However, the owners rejected to provide premises for wind data monitoring equipment installation.
- 3.5.6 Under this situation, the ET proposed alternative methods to obtain representative wind data. Meteorological information as extracted from "the Hong Kong Observatory Ta Kwu Ling Station"

is alternative method to obtain representative wind data. For Ta Kwu Ling Station, it is located nearby the Project site. Moreover, this station is located at 15m above mean sea level while its anemometer is located at 13m above the existing ground which in compliance with the general setting up requirement. Furthermore, this station also can be to provide the humidity, rainfall, and air pressure and temperature etc. meteorological information. In Hong Kong of a lot development projects, weather information extracted from Hong Kong Observatory is common alternative method if weather station installation not allowed.

### <u>Noise Monitoring</u>

- 3.5.7 Sound level meter in compliance with the International Electrotechnical Commission Publications 651: 1979 (Type 1) and 804: 1985 (Type 1) specifications shall be used for carrying out the noise monitoring. The sound level meter shall be checked using an acoustic calibrator. The wind speed shall be checked with a portable wind speed meter capable of measuring the wind speed in m s<sup>-1</sup>.
- 3.5.8 Noise monitoring equipment to be used for monitoring is listed in *Table 3-6*.

#### Table 3-6Construction Noise Monitoring Equipment

Equipment	Model
Integrating Sound Level Meter	B&K Type 2238 or Rion NL-52
Calibrator	B&K Type 4231 or Rion NC-74
Portable Wind Speed Indicator	Testo Anemometer

3.5.9 Sound level meters listed above comply with the *International Electrotechnical Commission Publications 651: 1979 (Type 1)* and *804: 1985 (Type 1)* specifications, as recommended in TM issued under the NCO. The acoustic calibrator and sound level meter to be used in the impact monitoring will be calibrated yearly.

#### Water Quality Monitoring

- 3.5.10 DO and water temperature should be measured in-situ by a DO/temperature meter. The instrument should be portable and weatherproof using a DC power source. It should have a membrane electrode with automatic temperature compensation complete with a cable. The equipment should be capable of measuring:
  - DO level in the range of 0-20 mg/l and 0-200% saturation; and
  - temperature of between 0 and 45 degree Celsius.
- 3.5.11 A portable pH meter capable of measuring a range between 0.0 and 14.0 should be provided to measure pH under the specified conditions accordingly to the APHA Standard Methods.
- 3.5.12 The instrument should be portable and weatherproof using a DC power source. It should have a photoelectric sensor capable of measuring turbidity between 0-1000 NTU.
- 3.5.13 A portable, battery-operated echo sounder or tape measure will be used for the determination of water depth at each designated monitoring station as appropriate.
- 3.5.14 A water sampler e.g. Kahlsico Water Sampler, which is a transparent PVC cylinder with capacity not less than 2 litres, will be used for water sampling if water depth over than 0.5m. For sampling from very shallow water depths e.g. <0.5 m, water sample collection will be directly from water surface below 100mm use sampling plastic bottle to avoid inclusion of bottom sediment or humus. Moreover, Teflon/stainless steel bailer or self-made sampling buckets maybe used for water sampling. The equipment used for sampling will be depended the sampling location and depth situations.
- 3.5.15 Water samples for laboratory measurement of SS will be collected in high density polythene bottles, packed in ice (cooled to 4 °C without being frozen), and delivered to the laboratory in the same day as the samples were collected.
- 3.5.16 Analysis of suspended solids should be carried out in a HOKLAS or other accredited laboratory.



Water samples of about 1L should be collected at the monitoring stations for carrying out the laboratory suspended solids determination. The SS determination work should start within 24 hours after collection of the water samples. The SS analyses should follow the *APHA Standard Methods 2540D* with Limit of Reporting of 2 mg/L.

3.5.17 Water quality monitoring equipment used in the impact monitoring is listed in *Table 3-7*. Suspended solids (SS) analysis is carried out by a local HOKLAS-accredited laboratory, namely *ALS Technichem (HK) Pty Ltd*.

Equipment	Model
Equipment	WIUUEI
Water Depth Detector	Eagle Sonar or tape measures
Water Sampler	A 2-litre transparent PVC cylinder with latex cups at both ends or
water Sampler	teflon/stainless steel bailer or self-made sampling bucket
Thermometer & DO	YSI PRO20 Handheld Dissolved Oxygen Instrument / YSI 550A
meter	Multifunctional Meter
pH meter	AZ8685 pH pen-style meter
Turbidimeter	Hach 2100Q
Sample Container	High density polythene bottles (provided by laboratory)
Storage Container	'Willow' 33-liter plastic cool box with Ice pad

## Table 3-7Water Quality Monitoring Equipment

### **3.6 MONITORING METHODOLOGY**

### **1-hour TSP Monitoring**

- 3.6.1 The 1-hour TSP monitor was a brand named "Sibata LD-3B Laser Dust monitor Particle Mass Profiler & Counter" which is a portable, battery-operated laser photometer. The 1-hour TSP meter provides a real time 1-hour TSP measurement based on 90° light scattering. The 1-hour TSP monitor consists of the following:
  - (a.) A pump to draw sample aerosol through the optic chamber where TSP is measured;
  - (b.) A sheath air system to isolate the aerosol in the chamber to keep the optics clean for maximum reliability; and
  - (c.) A built-in data logger compatible with Windows based program to facilitate data collection, analysis and reporting.
- 3.6.2 The 1-hour TSP meter is used within the valid period as follow manufacturer's Operation and Service Manual.

### 24-hour TSP Monitoring

- 3.6.3 The equipment used for 24-hour TSP measurement is Tisch Environmental, Inc. Model TE-5170 TSP high volume air sampling system, which complied with *EPA Code of Federal Regulation*, *Appendix B to Part 50*. The High Volume Air Sampler (HVS) consists of the following:
  - (a.) An anodized aluminum shelter;
  - (b.) A 8"x10" stainless steel filter holder;
  - (c.) A blower motor assembly;
  - (d.) A continuous flow/pressure recorder;
  - (e.) A motor speed-voltage control/elapsed time indicator;
  - (f.) A 7-day mechanical timer, and
  - (g.) A power supply of 220v/50 Hz
- 3.6.4 The HVS is operated and calibrated on a regular basis in accordance with the manufacturer's instruction using Tisch Calibration Kit Model TE-5025A. Calibration would carry out in two month interval.

3.6.5 24-hour TSP is collected by the ET on filters of HVS and quantified by a local HOKLAS

accredited laboratory, ALS Technichem (HK) Pty Ltd (ALS), upon receipt of the samples. The ET keep all the sampled 24-hour TSP filters in normal air conditioned room conditions, i.e. 70% RH (Relative Humidity) and 25°C, for six months prior to disposal.

### Noise Monitoring

- 3.6.6 Noise measurements were taken in terms of the A-weighted equivalent sound pressure level ( $L_{eq}$ ) measured in decibels dB(A). Supplementary statistical results ( $L_{10}$  and  $L_{90}$ ) were also obtained for reference.
- 3.6.7 During the monitoring, all noise measurements were performed with the meter set to FAST response and on the A-weighted equivalent continuous sound pressure level ( $L_{eq}$ ). Leq<sub>(30min)</sub> in six consecutive Leq<sub>(5min)</sub> measurements were used as the monitoring parameter for the time period between 0700-1900 hours on weekdays; and also Leq<sub>(15min)</sub> in three consecutive Leq<sub>(5min)</sub> measurements is used as monitoring parameter for other time periods (e.g. during restricted hours), if necessary.
- 3.6.8 Prior of noise measurement, the accuracy of the sound level meter is checked using an acoustic calibrator generating a known sound pressure level at a known frequency. The checking was performed before and after the noise measurement.

### Water Quality

3.6.9 Water quality monitoring is conducted at the designated locations. The sampling produce with the in-situ monitoring are presented as below:

### Sampling Procedure

- 3.6.10 A Digital Global Positioning System (GPS) is used to identify the designated monitoring stations prior to water sampling. A portable, battery-operated echo sounder is used for the determination of water depth at each station. At each station, water sample would be collected from 0.1m below water surface or the water surface to prevent the river bed sediment for stirring.
- 3.6.11 The sample container will be rinsed with a portion of the water sample. The water sample then will be transferred to the high-density polythene bottles as provided by the laboratory, labeled with a unique sample number and sealed with a screw cap.
- 3.6.12 Before sampling, general information such as the date and time of sampling, weather condition as well as the personnel responsible for the monitoring would be recorded on the field data sheet.
- 3.6.13 A 'Willow' 33-liter plastic cool box packed with ice will be used to preserve the water samples prior to arrival at the laboratory for chemical determination. The water temperature of the cool box is maintained at a temperature as close to 4<sup>o</sup>C as possible without being frozen. Samples collected are delivered to the laboratory upon collection.

#### <u>In-situ Measurement</u>

- 3.6.14 Instrument including YSI PRO20 Handheld Dissolved Oxygen Instrument or YSI 550A Multifunctional Meter is used for water in-situ measures, which automates the measurements and data logging of temperature, dissolved oxygen and dissolved oxygen saturation. Before each round of monitoring, the dissolved oxygen probe would be calibrated by the wet bulb method.
- 3.6.15 A portable AZ8685 pH pen-style meter is used for in-situ pH measurement. The pH meter is capable of measuring pH in the range of 0 14 and readable to 0.1.
- 3.6.16 A portable Hach 2100Q Turbidimeter is used for in-situ turbidity measurement. The turbidity meter is capable of measuring turbidity in the range of 0 1000 NTU. StablCal<sup>®</sup> Standards of known NTU are used for calibration of the instrument before and after measurement.



3.6.17 All in-situ measurement equipment are calibrated by HOKLAS accredited laboratory of three month interval.

#### Laboratory Analysis

3.6.18 All water samples are analyzed with Suspended Solids (SS) as specified in the *EM&A Manual* by a local HOKLAS-accredited testing laboratory (ALS Technichem (HK) Pty Ltd HOKLAS registration no. 66). SS analysis is determined by the laboratory upon receipt of the water samples using *APHA Standard Methods 2540D* (namely ALS Method EA-025 as accredited HOKLAS Scheme) started within 48 hours of water sample receipt.

#### **3.7 EQUIPMENT CALIBRATION**

- 3.7.1 Calibration of the HVS is performed upon installation and thereafter at bimonthly intervals in accordance with the manufacturer's instruction using the certified standard calibrator (TISCH Model TE-5025A). Moreover, the Calibration Kit would be calibrated annually. The calibration data are properly documented and the records are maintained by ET for future reference.
- 3.7.2 The 1-hour TSP meter was calibrated by the supplier prior to purchase. Zero response of the equipment would be checked before and after each monitoring event. Annually calibration with the High Volume Sampler (HVS) in same condition would be undertaken by the Laboratory.
- 3.7.3 The sound level meter and calibrator are calibrated and certified by a laboratory accredited under HOKLAS or any other international accreditation scheme at yearly basis.
- 3.7.4 All water quality monitoring equipment is calibrated by HOKLAS accredited laboratory of three month intervals.
- 3.7.5 The calibration certificates of all monitoring equipment used for the impact monitoring program in the Reporting Period and the HOKLAS accredited certificate of laboratory are presented in the relevant monthly EM&A reports.

#### 3.8 DERIVATION OF ACTION/LIMIT (A/L) LEVELS

3.8.1 The baseline results form the basis for determining the environmental acceptance criteria for the impact monitoring. According to the approved Environmental Monitoring and Audit Manual, the air quality, construction noise and water quality criteria were set up, namely Action and Limit levels are listed in *Tables 3-8, 3-9* and *3-10*.

 Table 3-8
 Action and Limit Levels for Air Quality Monitoring

Monitoring Station	Action Level (µg /m <sup>3</sup> )		Limit Level (µg/m <sup>3</sup> )	
Monitoring Station	1-hour TSP	24-hour TSP	1-hour TSP	24-hour TSP
AM1b	265	143		
AM2	268	149		
AM3	269	145		
AM4b	267	148		
AM5a	268	143	500	260
AM6	269	148		
AM7b	275	156	]	
AM8	269	144	]	
AM9b	271	151		

Table 3-9

Action and Limit Levels for Construction Noise

Monitoring Location	Action Level	Limit Level in dB(A)
Monitoring Location	Time Period: 0700-1900 h	ours on normal weekdays



	, NM2a, NM3, NM4, , NM6, NM7, NM8, NM9, NM10	When one or more documented complaints are received	75 dB(A) <sup>Note 1 &amp; Note 2</sup>			
Note 1:	Note 1: Acceptable Noise Levels for school should be reduced to 70 dB(A) and 65 dB(A) during examination period					
Note 2:	If works are to be carried	d out during restricted hours, the con e NCA have to be followed.	nditions stipulated in the construction			

 Table 3-10
 Action and Limit Levels for Water Quality

Danamatan	Performance		Monitoring Location			
Parameter	criteria	WM1	WM2A(a)	WM2B	WM3x	WM4
	Action Level	<sup>(*)</sup> 4.23	<sup>(**)</sup> 4.00	<sup>(*)</sup> 4.74	<sup>(**)</sup> 4.00	<sup>(*)</sup> 4.14
DO (mg/L)	Limit Level	<sup>(#)</sup> 4.19	<sup>(**)</sup> 4.00	<sup>(#)</sup> 4.60	<sup>(**)</sup> 4.00	<sup>(#)</sup> 4.08
	Action Level	51.3	24.9	11.4	13.4	35.2
Turbidity	Action Level	<b>AND</b> 120% of upstream control station of the same day				
(NTU)	Limit Level	67.6	33.8	12.3	14.0	38.4
		AND	<b>)</b> 130% of upstream control station of the same day			
	Action Level	54.5	14.6	11.8	12.6	39.4
	Action Level	AND	120% of upstream control station of the same day			
SS (mg/L)	T :	64.9	17.3	12.4	12.9	45.5
	Limit Level	AND	130% of upst	tream control s	station of the s	ame day

Remarks:

(\*) The Proposed <u>Action Level</u> of Dissolved Oxygen is adopted to be used 5%-ile of baseline data

(\*\*) The Proposed Action & Limit Level of Dissolved Oxygen is used 4mg/L

(#) The Proposed <u>Limit Level</u> of Dissolved Oxygen is adopted to be used 1%-ile of baseline data

3.8.2 Should non-compliance of the environmental quality criteria occurs, remedial actions will be triggered according to the Event and Action Plan which presented in *Appendix E*.

#### 3.9 DATA MANAGEMENT AND DATA QA/QC CONTROL

- 3.9.1 All monitoring data will be handled by the ET's in-house data recording and management system. The monitoring data recorded in the equipment will be downloaded directly from the equipment at the end of each monitoring day. The downloaded monitoring data will input into a computerized database properly maintained by the ET. The laboratory results will be input directly into the computerized database and checked by personnel other than those who input the data.
- 3.9.2 For monitoring parameters that require laboratory analysis, the local laboratory shall follow the QA/QC requirements as set out under the HOKLAS scheme for the relevant laboratory tests.

## 4 AIR QUALITY MONITORING

### 4.1 GENERAL

4.1.1 In the Reporting Period, construction works under the project have been commenced in Contracts 2, 3, 6, 7 and Contract SS C505 and air quality monitoring was performed at all designated locations.

### 4.2 SUMMARY OF MONITORING RESULTS

4.2.1 Summary of air quality monitoring results during the Reporting Period are tabulated in *Table 4-1*. The relevant graphical plots throughout the Reporting Period are presented in *Appendix F*.

Table 4-1 Summary of Air Quanty Monitoring Results						
Monitoring	1-h	our TSP (µg/	'm <sup>3</sup> )	24-h	our TSP (µg/	<sup>(m<sup>3</sup>)</sup>
Location	Max	Min	Mean	Max	Min	Mean
AM1b	147	39	81	131	47	85
Record Date	6-Apr-17	1-Feb-17	48 events	30-Mar-17	1-Feb-17	16 events
AM2	160	49	85	199	51	120
Record Date	6-Apr-17	1-Feb-17	48 events	1-Mar-17	1-Feb-17	16 events
AM3	147	57	89	185	22	105
Record Date	18-Apr-17	31-Mar-17	48 events	1-Mar-17	18-Mar-17	16 events
AM4b	167	47	98	106	40	64
Record Date	27-Mar-17	15-Mar-17	48 events	2-Mar-17	24-Feb-17	16 events
AM5a	166	52	99	124	35	73
Record Date	27-Mar-17	15-Mar-17	48 events	2-Mar-17	31-Mar-17	16 events
AM6	163	51	100	226	33	125
Record Date	27-Mar-17	14-Feb-17	48 events	2-Mar-17	18-Feb-17	16 events
AM7b	151	62	98	135	30	82
Record Date	27-Mar-17	15-Mar-17	48 events	18-Feb-17	2-Mar-17	16 events
AM8	153	60	93	107	39	63
Record Date	27-Mar-17	15-Mar-17	48 events	12-Apr-17	31-Mar-17	16 events
AM9b	144	43	82	109	33	56
Record Date	8-Mar-17	2-Mar-17	48 events	1-Mar-17	1-Feb-17	16 events

 Table 4-1
 Summary of Air Quality Monitoring Results

4.2.2 Breaches of air quality A/L levels and statistical analysis of compliance for the air quality monitoring results are summarized in *Table 4-2*.

Table 4-2Summaries of Breaches of Air Quality A/L Levels

Location	Exceedance	1-hour TSP	24- hour TSP	Total
AM1	Action Level	0	0	0
AMI	Limit Level	0	0	0
4 1 4 2	Action Level	0	1	1
AM2	Limit Level	0	0	0
AM3	Action Level	0	1	1
ANIS	Limit Level	0	0	0
	Action Level	0	0	0
AM4a	Limit Level	0	0	0
AM5a —	Action Level	0	0	0
Alvisa	Limit Level	0	0	0
AM6	Action Level	0	1	1
ANIO	Limit Level	0	0	0
AM7b	Action Level	0	0	0
AIVI / U	Limit Level	0	0	0
AM8	Action Level	0	0	0
Alvio	Limit Level	0	0	0



Location	Exceedance	1-hour TSP	24- hour TSP	Total
AM9b	Action Level	0	3	3
AWI90	Limit Level	0	0	0

- 4.2.3 In the Reporting Period, all the 1-hour TSP monitoring results were below the Action/Limit Levels. For 24-hour TSP, there were three (3) Action Level exceedances which recorded at AM2, AM3 and AM6 in March 2017. Notifications of Exceedances (NOE) were issued to all relevant parties upon confirmation of the monitoring result. Investigation report for cause of exceedance was conducted by ET and investigation results revealed that all the exceedances were not project related.
- 4.2.4 The summary of weather conditions during the Reporting Period is presented in *Appendix G*.

### **5** CONSTRUCTION NOISE MONITORING

#### 5.1 GENERAL

5.1.1 In the Reporting Period, construction works under the project have been commenced in Contracts 2, 3, 6, 7 and Contract SS C505 and noise monitoring was performed at all designated locations.

#### 5.2 SUMMARY OF MONITORING RESULTS

- 5.2.1 The sound level meter was set in 1m from the exterior of the building façade including noise monitoring locations NM1, NM2, NM3, NM4, NM5, NM6, NM7, NM8 and NM9. No façade correction (+3 dB(A) is added according to acoustical principles and EPD guidelines. However, free-field status is performed at NM2a and NM10 and façade correction (+3 dB(A) has added according to the requirement.
- 5.2.2 Summary of noise monitoring results during the Reporting Period are tabulated in *Table 5-1*. The relevant graphical plots throughout the Reporting Period are presented in *Appendix F*.

 Table 5-1
 Summary of Construction Noise Monitoring Results

Monitoring	Leq, 30	min (dB((A))	
Location	Max	Min	
NM1	62	53	
Record Date	13-Feb-17	1-Feb-17	
NM2a <sup>(*)</sup>	75	65	
Record Date	6-Apr-17	24-Feb-17	
NM3	64	56	
Record Date	25-Apr-17	2-Feb-17	
NM4	65	60	
Record Date	25-Apr-17	27-Mar-17	
NM5	64	53	
Record Date 21-Mar-17		14 & 20 Feb-17 3 & 9 Mar-17 13, 19 & 25-Apr 17	
NM6	62	58	
Record Date	21-Mar-17	2 & 8 Feb-17 9 & 15 Mar-17 7-Apr-17	
NM7	65	55	
Record Date 8-Feb-17 25-Apr-17		14 & 20 Feb-17 9-Mar-17 19-Apr 17	
NM8	61	56	
Record Date	13-Feb-17 24-Apr-17	10-Apr-17	
NM9	67	62	
Record Date	24-Feb-17	6 & 18 Apr-17	
NM10 <sup>(*)</sup>	68	62	
Record Date	7-Feb-17	6-Apr-17	

(\*) façade correction (+3 dB(A) is added according to acoustical principles and EPD guidelines

5.2.3 Breaches of construction noise A/L levels and statistical analysis of compliance for construction noise monitoring results are summarized in *Table 5-2*.



Table 5-2	Summaries of Breaches of Construction Noise A/L Levels
-----------	--

Station	Limit Level	Action Level	<b>Received Date</b>
NM1	0		
NM2a	0		
NM3	0		
NM4	0		
NM5	0		NI/A
NM6	0	- 0	N/A
NM7	0		
NM8	0		
NM9	0		
NM10	0		

5.2.4 In this Reporting Period, the noise level measured at all designated monitoring locations were below 75dB(A). No Action level and Limit Level exceedance was triggered and no corrective action was required.

#### 5.3 NOISE MONITORING RESULTS (RESTRICTED HOURS)

- 5.3.1 In the Reporting Period, CNPs were granted by Contracts 2, 3, 6, 7 and SS C505 for use of Powered Mechanical Equipment (PME) during restricted hour. As confirmed by both Contractors with their works schedules, construction works would be conducted at Contracts 2, 3, 6 and 7 during restricted hours with the granted CNP. Noise monitoring was therefore conducted at the relevant noise monitoring locations during respective restricted hour periods.
- 5.3.2 Based on the works schedule by the Contractor of Contracts 2, 3, 6, 7 and SS C505 the involved noise monitoring locations included NM1, NM4, NM5, NM7, NM8, NM9 and NM10. Summary of noise monitoring results during the Reporting Period are tabulated in *Table 5-3*. The relevant graphical plots throughout the Reporting Period are presented in *Appendix F*.

Monitoring	Evening (Le	q5min), dB(A)	Night time Leq (Leq5min), dB(A)			
Location	Max	Min	Max	Min		
NM5	59	45	54	44		
Record Date	10-Mar-17	17-Mar-17	10-Mar-17	17-Mar-17 7-Apr-17		
NM7	66	44	59	42		
Record Date	31-Mar-17	3-Feb-17	31-Mar-17	3-Mar-17		
NM8	62	55	60	56		
Record Date	24-Mar-17	3-Mar-17	17-Feb-17 7-Apr-17	10-Feb-17 3-Mar-17		
NM9	71	71	67	59		
Record Date	10-Mar-17	10-Mar-17	31-Mar-17	3-Feb-17 3 & 10 Mar-17		
NM10 <sup>(*)</sup>	57	57	61	56		
Record Date	10-Mar-17	10-Mar-17	17-Mar-17	4 & 11 Feb-17		
NM1	58	40	NA	NA		
Record Date	10-Mar-17	24-Mar-17	NA	NA		
NM4	59	42	NA	NA		
Record Date	17-Feb-17	23-Feb-17	NA	NA		

 Table 5-3
 Summary of Construction Noise Monitoring Results for Restricted Hours

*Remarks:* If works are to be carried out during restricted hours, the conditions stipulated in the construction noise permit issued by the NCA have to be followed.



- (\*) façade correction (+3 dB(A)) is added according to acoustical principles and EPD guidelines
- 5.3.3 According to the site records by the monitoring team, no construction noise from the construction was noted during the course of monitoring at all locations. On the other hand, traffic noise was dominated at NM8 and NM9 since the monitoring locations were closed to the train tracks and very serious dogs barking were recorded at NM10. Therefore, it is considered that the measurement results were likely to be the background noise.
- 5.3.4 In the Reporting Period, EPD has approved the revised EM&A Programme (Rev.7) which included the proposal for not necessary to perform noise measurement during restricted hours periods. Therefore, noise measurement during restricted hours periods will be ceased on 7 April 2017 in accordance with the updated EM&A Programme (Rev. 07) (Section 3.1.5) (EPD ref.: () in EP2/N7/A/52 Ax(1) Pt.20 dated 7 April 2017)

## 6 WATER QUALITY MONITORING

#### 6.1 GENERAL

6.1.1 In the Reporting Period, construction works under the project has been commenced in Contracts 2, 3, 6, 7 and Contract SS C505 and water quality monitoring was performed at all designated locations.

#### 6.2 SUMMARY OF MONITORING RESULTS

- 6.2.1 Summary of monitoring results during the Reporting Period are tabulated in *Tables 6-1 and 6-4*. The relevant graphical plots throughout the Reporting Period are presented in *Appendix F*.
- 6.2.2 In accordance with "*Event and Action Plan*", the water quality monitoring frequency shall be increased to daily when exceedance recorded at the exceeded monitoring location. In the Reporting Period, 38 days of scheduled water monitoring were conducted. Moreover, 4, 5, 4 and 1days of extra water sampling were conducted for WM1, WM2A(a) WM3 and WM4 and all its control station.

	DO (I	mg/L)	Turbidit	y (NTU)	SS (mg/L)		
Statistics	<b>WM1</b>	WM1- Control	WM1	WM1- Control	WM1	WM1- Control	
Min	4.9	3.7	6.3	3.6	3.0	2.5	
Max	15.0	9.5	792.5	911.5	569.0	421.5	
Average	7.5	6.6	127.7	107.5	84.8	85.1	

 Table 6-1
 Summary of the Water Quality Monitoring Results – Contracts SS C505 and 6

Table 6-2         Summary of the Water Quality Monitoring Results – Contracts 2 &	Table 6-2	Summary of the Water Quality Monitoring Results – Contracts 2 & 3
---	-----------	---

	DO (mg/L)		Tur	bidity (N	TU)	SS (mg/L)			
Statistics	WM4	WM4 - CA	WM4 - CB	WM4	WM4 - CA	WM4 - CB	WM4	WM4 - CA	WM4 - CB
Min	5.8	6.5	3.7	7.8	2.2	5.1	5.5	<2	6.0
Max	9.9	47.3	9.1	279.0	37.2	104.0	209.0	29.5	95.0
Average	7.3	9.3	6.1	29.8	10.1	19.7	24.5	7.7	18.7

Table 6-3         Summary of the Water Quality Monitoring Results – Contract (
--

<i></i>	DO (mg/L)			Turbidity (NTU)				SS (mg/L)				
Statistics	WM2A(a)	WM2A-C	WM2B	WM2B-C	WM2A (a)	WM2A-C	WM2B	WM2B-C	WM2A (a)	WM2A-C	WM2B	WM2B-C
Min	6.0	5.3	7.2	6.2	8.5	7.9	3.4	1.7	<2	<2	3.0	<2
Max	10.5	10.7	11.3	10.8	169.0	811.0	409.0	962.5	219.5	452.5	232.0	425.0
Average	7.6	7.4	8.3	8.6	29.8	36.4	22.5	36.6	25.9	21.9	15.6	31.3

*Remark: Since 10 Apr 2017, water sampling was unable to carry out at WM2B and WM2B-C due to shallow water (water depth under 150mm)* 

Table 6-4	Summary of the Water Quality Monitoring Results – Contracts 2 & 6
	Summary of the Water Quanty Monitoring Results – Contracts 2 & 0

	DO (1	ng/L)	Turbidit	y (NTU)	SS (mg/L)		
Statistics	WM3	WM3- Control	WM3	WM3- Control	WM3	WM3- Control	
Min	6.3	5.0	3.6	2.3	3.0	<2	
Max	10.6	38.9	68.8	116.0	850.5	1590.0	
Average	7.9	8.3	15.7	12.7	35.2	65.0	



6.2.3 Breaches of water quality A/L levels and statistical analysis of compliance for the water quality monitoring results are summarized in *Tables 6-5*.

 Table 6-5
 Summaries of Breaches of the Existing Water Quality A/L Levels

Reporting	No. of sampling	Location	DO (r	ng/L)	Turb (N)	oidity רU)	SS (mg/L)	
Period	day		Action	Limit	Action	Limit	Action	Limit
	13	WM1	0	0	0	1	0	1
	14	WM2A(a)	0	0	0	2	0	7
Feb-17	12	WM2B	0	0	0	0	0	0
	13	WM3x	0	0	0	1	0	1
	12	WM4	0	0	0	0	0	0
	14	WM1	0	0	0	1	0	1
Mar-17	14	WM2A(a)	0	0	0	0	0	4
	14	WM2B	0	0	0	0	0	0
	14	WM3x	0	0	0	1	0	1
	14	WM4	0	0	0	0	0	0
	15	WM1	0	0	0	3	0	3
	15	WM2A(a)	0	0	0	3	0	5
Apr-17	12	WM2B	0	0	0	0	0	0
	15	WM3x	0	0	0	3	0	3
	13	WM4	0	0	0	1	0	1
	42	WM1	0	0	0	5	0	5
ĺ	43	WM2A(a)	0	0	0	5	0	16
Total	38	WM2B	0	0	0	0	0	0
ĺ	42	WM3x	0	0	0	5	0	5
	38	WM4	0	0	0	1	0	1
	Sum		0	0	0	16	0	27

- 6.2.4 In the Reporting Period, a total of 43 Limit Level (LL) exceedances namely 16 LL exceedances of turbidity and 27 LL exceedances of SS were recorded. NOEs were issued to relevant parties upon confirmation of the results.
- 6.2.5 Investigation reports for the exceedance were conducted by the ET and the investigation results revealed that all exceedances were not related to the works under the project. The detailed investigation reports are summarized in *Table 6-6* and presented in the relevant monthly EM&A reports.

 Table 6-6
 Summary of Water Quality Exceedance in the Reporting Period

Date of Exceedance	Location	Exceeded Parameter	Cause of Water Quality Exceedance In Brief
2 & 7 Feb 2017	WM2A(a)	SS	Investigation report revealed that the implementation of water mitigation measures on site was in order and no adverse water quality impact was observed. Moreover, there were no rain recorded on the exceedance days and muddy runoff from the site was unlikely to occur. It is considered that the exceedances on 2 and 7 February 2017 were due to the stirred up loose sediment of the river bed during sampling and not caused by the works under the Contract 6.

Date of Exceedance	Location	Exceeded Parameter	Cause of Water Quality Exceedance In Brief
17 & 18 Feb 2017	WM2A(a)	NTU & SS	Investigation report revealed that the implementation of water mitigation measures on site was in order and no adverse water quality impact was observed. Moreover, there were no rain recorded on the exceedance days and muddy runoff from the site was unlikely to occur. It is considered that the exceedances on 2 and 7 February 2017 were due to the stirred up loose sediment of the river bed during sampling and not caused by the works under the Contract 6.
13 Feb 2017	WM3x	NTU & SS	Investigation report revealed that the water quality at WM3x was occasionally affected by the turbid water from the outfall from adjacent village as well as the runoff water from road washing at Sha Tak Kok Road. During site inspection in February 2017, it was observed that wastewater treatment facilities were maintained properly at both works area and no adverse water quality impact and muddy discharge was observed. It is concluded that the exceedances were unlikely caused by the works under Contracts 2 and 6.
24, 25 & 27 Feb 2017	WM2A(a)	NTU & SS	Investigation report revealed that muddy water was observed at upper steam near WM2A-C on 22 February 2017 which deteriorating the water quality throughout the river course. The source of muddy water was outside the site boundary and not related to works of Contact 6. It is considered the water quality at WM2A(a) on 24 February 2017 was affected by muddy water from upper upstream observed at previous days. For exceedances on 25 and 27 February 2017, it is considered that the exceedances on were due to the
			stirred up loose sediment of the river bed during sampling and not caused by the works under the Contract 6.
24 February 2017	WM1	NTU & SS	Investigation report revealed that the exceedances were likely related to the residual impact of the rain in previous day and not due to the works under the Contract 6 and Contract SS C505.
11 March 2017	WM2A(a)	SS	Investigation report revealed that the implementation of water mitigation measures on site was in order and no adverse water quality impact was observed. Moreover, there were no rain recorded on the exceedance days and muddy runoff from the site was unlikely to occur. It is considered that the exceedance on 11 March 2017 was due to the stirred up loose sediment of the river bed during sampling and not caused by the works under the Contract 6.
21, 23 and 25 March 2017	WM2A(a)	SS	Investigation report revealed that the implementation of water mitigation measures on site was in order and no adverse water quality impact was observed. Moreover, there were no rain recorded on the exceedance days and muddy runoff from the site was unlikely to occur. It is considered that the exceedances were due to the stirred up loose sediment of the river bed during sampling and


Location

Exceeded

Parameter

Date of

Exceedance



			not caused by the works under the Contract 6.
11 March 2017	WM2A(a)	SS	Investigation report revealed that the implementation of water mitigation measures on site was in order and no adverse water quality impact was observed. Moreover, there were no rain recorded on the exceedance days and muddy runoff from the site was unlikely to occur. It is considered that the exceedance on 11 March 2017 was due to the stirred up loose sediment of the river bed during sampling and not caused by the works under the Contract 6.
31 March 2017	WM1	NTU & SS	Investigation report revealed that exceedances were likely related to the impact of rain and not due to works under both Contract 6 and Contract SS C505,
31 March 2017	WM3	NTU & SS	Investigation report revealed that exceedances were likely related to the impact of rain and storm water from road surface of Sha Tau Kok Road and not likely caused by works under Contract 2 and Contract 6.
8, 10 and 14 April 2017	WM2A(a)	NTU & SS	Investigation report revealed that the implementation of water mitigation measures on site was in order and no adverse water quality impact was observed. Moreover, there were no rain recorded on the exceedance days and muddy runoff from the site was unlikely to occur. It is considered that the exceedances on 8, 10 and 14 April 2017 were due to natural variation and not caused by the works under the Contract.
12, 13 and 14 April 2017	WM3x	NTU & SS	Investigation report revealed that exceedances were likely related to the impact of rain and storm water from road surface of Sha Tau Kok Road and not likely caused by works under Contract 2 and Contract 6.
22, 25 and 26 April 2017	WM1	NTU & SS	It was observed that large amount of rubbish was cumulated near at the water gate near WM1 and the muddy water generated under rain was stagnant and could not flow to downstream. Investigation report revealed that exceedances were related to the impact of rain and not due to works under both Contract 6 and Contract SS C505.
22 April 2017	WM4	NTU & SS	It rained on 22 April 2017 and the water quality throughout the river channel was deteriorated due to the stirred up sediment under rain. Moreover, turbid water was flowing from upstream of the project site was observed. In our investigation, the implementation of water mitigation measures on site was in order and no adverse water quality impact was observed. It is considered that exceedances were unlikely related to the works under the Contract 2 and Contract 3.
22 and 26 April 2017	WM2A(a)	NTU & SS	There were successive rainy days on 20 to 27 April 2017. The water quality in the river course was therefore deteriorated due to rain and stir up sediment at the river bed. Moreover, soil erosion from the existing vegetation slope and surrounding environmental may be occurred



Date of Exceedance	Location	Exceeded Parameter	Cause of Water Quality Exceedance In Brief
			which influencing the water quality of river course. In our investigation, the implementation of water mitigation measures on site was in order and no adverse water quality impact was observed. It is considered that the exceedances on 22 and 26 April 2017 were due to residual impact of rain and not caused by the works under the Contract.



### 7 ECOLOGY MONITORING

### 7.1 GENERAL

- 7.1.1 Ecology monitoring for woodland compensation was shall be conducted at bi-monthly interval and the Monitoring Report for Woodland Compensation was prepared and submitted as a stand-alone report as supplementary for the EM&A Report.
- 7.1.2 The last ecological monitoring report (Jan-Feb 2017) was submitted to EPD in March 2017.
- 7.1.3 In the Reporting Report, the ecological monitoring for the period of March to April 2017 was carried out by the ET and the stand-alone ecological monitoring report has been submitted to EPD in May 2017.



#### 8 WASTE MANAGEMENT

#### 8.1 GENERAL WASTE MANAGEMENT

8.1.1 Waste management was carried out by an on-site Environmental Officer or an Environmental Supervisor from time to time.

#### 8.2 RECORDS OF WASTE QUANTITIES

- 8.2.1 All types of waste arising from the construction work are classified into the following:
  - Construction & Demolition (C&D) Material;
  - Chemical Waste;
  - General Refuse
- 8.2.2 Whenever possible, materials were reused on-site as far as practicable. The quantities of waste for disposal in the Reporting Period are summarized in *Tables 8-1* and *8-2* and the Waste Flow Table is presented in *Appendix H*.

Turne of Weste	Contract		Qua	ntity		Disposal
Type of Waste	No	Feb 2017	Mar 2017	Apr 2017	Total	Location
	2	85.6304	36.8034	40.2517		-
C&D Materials (In art)	3	1.16	2.287	1.004		
C&D Materials (Inert) (in '000m <sup>3</sup> )	6	48.065	49.23	9.792	281.5765	-
	7	0	0.822	1.473		
	SS C505	1.374	0.548	3.136		-
	2	1.4795	0.5425	2.1348		-
Poused in this Project (Inart)	3	0.192	0.06	0.036		-
Reused in this Project (Inert) (in '000m <sup>3</sup> )	6	16.328	5.661	0	26.87599	-
	7	0	0	0		
	SS C505	0.249	0.054	0.13919		-
	2	29.9165	33.0669	30.9507	116.0861	C6/ NENT# & other projects approved by the ER
Reused in other Projects (Inert)	3	0	0	0		
(in '000m <sup>3</sup> )	6	7.123	15.029	0		C5 & other projects approved by the ER
	7	0	0	0		
	SS C505	0	0	0		
	2	54.2343	3.194	7.1663		
Dismonal on Dublin Fill (In ent)	3	0.926	1.055	0.463		
Disposal as Public Fill (Inert) (in '000m <sup>3</sup> )	6	24.614	28.54	9.792	136.8815	Tuen Mun 38 TKO 137
	7	0	0.822	1.473		
	SS C505	1.1245	0.494	2.9834		

 Table 8-1
 Summary of Quantities of Inert C&D Materials

Remark:

(#)The C&D materials were delivered to NENT for reuse by laying cover of the landfilling area.



Turner of Weight	Contract		Qua	ntity		Disposal
Type of Waste	No	Feb 2017	Mar 2017	Apr 2017	Total	Location
	2	76.9	389.2	203.4		
	3	0	0	0		By
Recycled Metal ('000kg) #	6	0	0	0	1097.96	licensed
	7	0.5	2.2	3.1		collector
	SS C505	177.18	97.37	148.11		
	2	0.3	0.3	0.3		
Described Demon / Condheand	3	0	0	0		By
Recycled Paper / Cardboard Packing ('000kg) #	6	0.294	0.494	0	5.858	licensed
Facking (000kg) #	7	0.04	0.04	0.04		collector
	SS C505	0.37	3.38	0.3		
	2	2.1663	2.2109	2.0983		
	3	0.001	0	0.004		
Recycled Plastic ('000kg) #	6	0	0	0	9.3105+	By licensed
	7	0.001	0.001	0.001	0.005#	collector
	SS C505	0.036	1.573	1.223		
	2	4.348	4.072	11.264		
	3	0	0	0		D-1:1
Chemical Wastes ('000kg) #	6	0	0	0	19.684	By licensed
	7	0	0	0		collector
	SS C505	0	0	0		
	2	0.3365	0.4167	0.3862		
	3	0.14	0.115	0.075		
General Refuses ('000m <sup>3</sup> )	6	0.107	0.217	0.162	3.0704	NENT
	7	0.01	0.025	0.02		
	SS C505	0.28	0.4225	0.3575		

Table 8-2Summary of Quantities of C&D Wastes

Remark:

(#) Unit of recycled metal, recycled paper/ cardboard packing, recycled plastic and chemical waste for Contractor 3 was in ( $(000m^3)$ ).

8.2.3 To control the site performance on waste management, the Contractor shall ensure that all solid and liquid waste management works are fully in compliance with the relevant license/permit requirements, such as the effluent discharge license and the chemical waste producer registration. The Contractor is also reminded to implement the recommended environmental mitigation measures according to the Environmental Monitoring and Audit Manual.

### 9 SITE INSPECTIONS

### 9.1 REQUIREMENTS

9.1.1 According to the approved EM&A Manual, the environmental site inspection shall be formulation by ET Leader. Weekly environmental site inspections should carry out to confirm the environmental performance.

### Contract 2

9.1.2 During the Reporting Period, 13 events of the joint site inspections were undertaken at Contract 2 to evaluate the site environmental performance. The summaries of the findings during site inspection are presented in *Table 9-1* and the details of site inspection can be found in relevant EM&A monthly report.

Reporting Period	Date of site inspection	Nos. of findings / reminders	Follow-Up Status
February 2017	3, 10, 17 and 24 February 2017	6	Completed
March 2017	3, 10, 17, 24 and 28 March 2017	7	Completed
April 2017	7, 12, 21 and 28 April 2017	3	Completed

 Table 9-1
 Summary of Reminders/Observations of Site Inspection – Contract 2

9.1.3 In the Reporting Period, no non-compliance was recorded; however, *16* observations/ reminders were recorded during the site inspections. Minor deficiencies found in the weekly site inspection were in general rectified within the specified deadlines. The environmental performance of the Project was therefore considered satisfactory.

### Contract 3

9.1.4 During the Reporting Period, 13 events of the joint site inspections were undertaken at Contract 3 to evaluate the site environmental performance. The summaries of the findings during site inspection are presented in *Table 9-2* and the details of site inspection can be found in relevant EM&A monthly report.

Table 9-2         Summary of Reminders/Observations of Site Inspection – Contract 3
---

Reporting Period	Date of site inspection	Nos. of findings / reminders	Follow-Up Status
February 2017	2, 6, 15, 20 and 27 February 2017	3	Completed
March 2017	6, 15, 20 and 27 March 2017	2	Completed
April 2017	3, 10, 19 and 24 April 2017	1	Completed

9.1.5 In the Reporting Period, no non-compliance was recorded; however, **6** observations/ reminders were recorded during the site inspections. Minor deficiencies found in the weekly site inspection were in general rectified within the specified deadlines. The environmental performance of the Project was therefore considered satisfactory.

### Contract 6

9.1.6 During the Reporting Period, 13 events of the joint site inspections were undertaken at Contract 6 to evaluate the site environmental performance. The summaries of the findings during site inspection are presented in *Table 9-3* and the details of site inspection can be found in relevant EM&A monthly report.

 Table 9-3
 Summary of Reminders/Observations of Site Inspection – Contract 6

Reporting	Date of site inspection	Nos. of findings /	Follow-Up
Period		reminders	Status



February 2017	2, 9, 16 and 23 February 2017	2	Completed
March 2017	2, 9, 16, 23 and 30 March 2017	3	Completed
April 2017	6, 13, 20 and 27 April 2017	1	Completed

9.1.7 In the Reporting Period, no non-compliance was recorded; however, **6** observations/ reminders were recorded during the site inspections. Minor deficiencies found in the weekly site inspection were in general rectified within the specified deadlines. The environmental performance of the Project was therefore considered satisfactory.

### Contract SS C505

9.1.8 During the Reporting Period, *13* events of the joint site inspections were undertaken at Contract SS C505 to evaluate the site environmental performance. The summaries of the findings during site inspection are presented in *Table 9-4* and the details of site inspection can be found in relevant EM&A monthly report.

Reporting Period	Date of site inspection	Nos. of findings / reminders	Follow-Up Status
February 2017	1, 8, 15 and 22 February 2017	7	Completed
March 2017	1, 8, 14, 22 and 29 March 2017	12	Completed
April 2017	5, 12, and 19 and 26 April 2017	7	Completed

 Table 9-4
 Summary of Reminders/Observations of Site Inspection – Contract SS C505

9.1.9 In the Reporting Period, no non-compliance was recorded; however, **26** observations/ reminders were recorded during the site inspections. Minor deficiencies found in the weekly site inspection were in general rectified within the specified deadlines. The environmental performance of the Project was therefore considered satisfactory.

### Contract 7

9.1.10 During the Reporting Period, 13 events of the joint site inspections were undertaken at Contract SS C505 to evaluate the site environmental performance. The summaries of the findings during site inspection are presented in *Table 9-5* and the details of site inspection can be found in relevant EM&A monthly report.

	-	-	
Reporting	Date of site inspection	Nos. of findings /	Follow-Up
Period		reminders	Status

5

4

1

Completed

Completed

Completed

 Table 9-5
 Summary of Reminders/Observations of Site Inspection – Contract 7

1, 7, 14, 21 and 28 February 2017

7, 14, 21 and 28 March 2017

3, 11, 18 and 25 April 2017

9.1.11 In the Reporting Period, no non-compliance was recorded; however, *10* observations/ reminder were recorded during the site inspections. Minor deficiencies found in the weekly site inspection were in general rectified within the specified deadlines. The environmental performance of the Project was therefore considered satisfactory.

### **Other Contracts**

February 2017

March 2017

April 2017

9.1.12 Since the construction work of Contract 5 has substantially completed and Contract 4 has not commenced, no site inspection was performed.

# 10 NON-COMPLIANCE, COMPLAINTS, NOTIFICATIONS OF SUMMONS AND PROSECUTIONS

### **10.1** STATUS OF NON-COMPLIANCE ENVIRONMENTAL COMPLAINT, SUMMONS AND PROSECUTION

- 10.1.1 In the Reporting Period, no non-compliance, no summons and prosecution under the EM&A Programme was recorded and lodged for the Project. However, five (5) documented environmental complaints were received and the summary of complaint received in the Reporting Period is listed below.
  - Late January 2017 (Contract 6) EPD received a complaint from the public regarding construction noise from operation of a tower crane at CCKJV's construction site near Wo Keng Shan Road was heard at about 3:00am in January 2017. According to the EPD's record, the concerned construction site has 3 valid CNPs and operation of tower crane was not covered by all CNPs. There are two tower cranes in which one located at North Portal works area and the other located at South Portal works area and they did not operate after 19:00 on normal days and also during restricted hours in daytime on general holiday/Sunday in January 2017. Moreover, there were no construction activities involve using of PME between 23:00 and 07:00 in January 2017. As advised by CCKJV, for safety and security purpose, lights device (i.e. flood light) are used for North Portal (NP) and South Portal (SP) illumination. In our investigation, there should not be any operation of tower crane and construction activities involve using of PME between 23:00 and 07:00 in January 2017 at the subject time. It is considered that the complaint is due to misunderstanding of tower crane in operation and it should be invalid to Contract 6. Nevertheless, CCKJV was reminded not to violate CNP conditions.
  - 6 & 7 March 2017 AECOM received a complaint from the public regarding construction noise from operation of a tower crane near Loi Tung Village at night time which affecting the resting time of the villagers. According to the details from the complainant, it was suspected the complaint location should be North Portal of Contract 2 (DHK). According to EPD's record. DHK has granted two construction noise permits for works within North Portal in which CNP GW-RN0759-16 is applicable for the use of Powered Mechanical Equipment from 19:00 - 23:00 and it included the operation of tower crane. According to the site diaries on 6 and 7 March 2017 provided by DHK, the tower cranes were in operation between 07:30 and 18:30 only on both 6 and 7 March 2017 and there were no PME in use outside the tunnel during 2300-0700. As advised by DHK, the grouping of PME in used inside the tunnel were strictly followed the CNP's conditions (GW-RN0895-16) and the grouping of PME would not be operated simultaneously in the light of the tunnel construction sequence. As advised by DHK, for safety and security purpose, the lighting of the tower cranes powered by CLP would be turned on throughout the night time for illumination. Since the lighting doesn't involve any PME, there should not be any non-compliance to the Noise control Ordinance. In our investigation, there should not be any operation of tower crane between 19:00 and 07:00 at the subject period. It is considered that the complaint is due to misunderstanding of tower crane in operation and it should be invalid to Contract 2. Nevertheless, DHK was reminded not to violate CNP conditions.
  - 24 March 2017 A complaint was received from 1823 regarding water flowing from the construction site to the nearby drainage channel for a month ago. The concerned channel has been blocked by concrete and stagnant water was cumulated on the road which induced mosquito breeding problem. As advised by the Contractor (Chun Wo), the complaint location is right outside the site exit of works area AC7 in which water mitigation measures have been provided at related site exit to prevent wastewater flow out of the site. However, since last month, it was observed that a concrete lorry, which was not belonged to C3 or any other contracts of Project Liantang/Heung Yuen Wai, was occasionally parked at lay-by near the concerned site exit and unloading concrete to be conveyed into the village by construction wheel barrows. The concrete left-over was then washed and cumulated in the nearby drainage channel. In our investigation, the condition of the concerned site exit was generally in order

and no stagnant water was observed. Since the blocked drainage channel was not caused by the Contract work, it is considered that the complaint was not related to the works under Contract 3. Lastly, Chun Wo was reminded to pay attention on the cleanliness of the site exit and wheel washing facilities and ensure all runoff from the site area was fully diverted.

- 1 April 2017 The complainant called the hotline of Contract 2 to enquire about the approved works hour in Mid-Vent Portal as operation of tower crane was observed after 11pm which AECOM organized a meeting with the participation of DHK generated significant noise. and the complainant on 8 April 2017 and the complainant further mentioned that noise nuisance was noted between 29 and 31 March 2017. According to EPD's record, DHK has granted two construction noise permits for works within Mid-Vent Portal in which CNP GW-RN0214-17 is applicable for the use of Powered Mechanical Equipment from 19:00 -23:00 and also 07:00 - 23:00 on general holidays including Sunday which including the operation of tower crane. As advised by DHK, operation of tower crane is managed by the Mid-Vent building team. Since there is no night shift for building works, no building activity and tower crane operation were recorded after 19:00 during 29 to 31 March 2017. During restricted hour, the grouping of PME in used inside the tunnel were strictly followed the CNP's conditions and the grouping of PME would not be operated simultaneously in the light of the tunnel construction sequence. DHK advised that the lighting of tower crane is powered by CLP and it turns on throughout the night time for illumination as well as safety and security purpose. Since lighting does not involve any PME, there should not be any non-compliance to the Noise Control Ordinance. In our investigation, there should not be any operation of tower crane between 19:00 and 07:00 at the subject period and the construction activities carried out during restricted hour were followed the CNP requirement, therefore, it is considered that the complaint is not valid to Contract 2. Nevertheless, DHK was reminded not to violate CNP conditions.
- 10 April 2017 A public complaint was received from 1823 on 10 April 2017 regarding muddy water found on Sha Tau Kok (STK) Road - Lung Yeuk Tau Section. The complainant complained that due to frequent entry and exit of dump truck from the construction site, excessive muddy water was generated during wheel washing and cumulated on road surface, causing slippery road and pose dangerous to the driver. He requested the related department to follow up. According to the description from the complainant, the complaint location was Sha Tau Kok Road - Lung Yeuk Tau Section. Nevertheless, the active construction sites under the Project are all located near the junction of Sha Tau Kok Road and Wo Keng Shan (WKS) Road. Joint site inspection was carried out by RE, IEC, Contractors and ET on 20 and 21 April 2017 at the suspected four (4) site exits along the Sha Tau Kok Road and Wo Keng Shan Road for the complaint investigation. The aim of the inspection was to examine the condition of the existing site exit and the implementation the wheel washing facilities and to assess the possibility of muddy water discharge out of the construction site to the public road. In our investigation, no cumulated muddy water and mud trails were observed and the site exits near the complaint location were satisfactory. It is considered that the complaint was unlikely due to the project. To address the complainant's concern, the ET will keep closely inspection on the cleanliness situation on both roads during weekly site inspection.
- 10.1.2 Upon receipt of the complaint, follow up action has been undertaken by both Contractor promptly to resolve the complaints and deficiencies. Investigation for the complaint was carried out by ET independently and the associated investigation reports were submitted to relevant parties. In the Reporting Period, two (2) out of seven (7) complaints was considered as project related and remedial action have been undertaken by the relevant Contractor.
- 10.1.3 The statistical summary table of environmental complaint, summons and prosecution are presented in **Tables 10-1, 10-2** and **10-3**.



		Environmental Complaint Statistics				
Contract No	Reporting Period	Frequency (Project related complaint)	Cumulative since commencement of project	Complaint Nature	Project related complaint	
2	Feb 2017 Mar 2017 Apr 2017	0 1 2	29	<ul> <li>(17)Water Quality</li> <li>(7) Dust</li> <li>(4) Noise</li> </ul>	<ul><li>(5) water</li><li>(2) dust</li><li>(1) noise</li></ul>	
3	Feb 2017 Mar 2017 Apr 2017	0 1 0	5	<ul> <li>(1) dust &amp; noise</li> <li>(1) Dust</li> <li>(3) Water quality</li> <li>(1) Noise</li> </ul>	0	
5	Feb 2017 Mar 2017 Apr 2017	0 0 0	4	<ul> <li>(1) Noise</li> <li>(3) Dust</li> <li>(1) Noise</li> </ul>	0	
6	Feb 2017 Mar 2017 Apr 2017	1 0 1	32	<ul> <li>(23) Water Quality</li> <li>(6) Dust</li> <li>(2) Noise</li> <li>(1) Nuise</li> </ul>	<ul><li>(6) water</li><li>(2) dust</li><li>(1) Nuisance</li></ul>	
7	Feb 2017 Mar 2017 Apr 2017	0 0 0	1	<ul><li>(1) Nuisance</li><li>(1) Noise</li></ul>	0	
SS C505	Feb 2017 Mar 2017 Apr 2017	0 0 0	2	<ul> <li>(1) Dust</li> <li>(1) Noise</li> </ul>	0	

 Table 10-1
 Statistical Summary of Environmental Complaints

### **Table 10-2**

Statistical Summary of Environmental Summons

		Environmental Summons Statistics				
Contract No	Reporting Period	Cumulative since		<b>Complaint Nature</b>		
		Frequency	commencement of project	Water	Air	Noise
	Feb 2017	0		0	0	0
2	Mar 2017	0	0	0	0	0
	Apr 2017	0		0	0	0
	Feb 2017	0		0	0	0
3	Mar 2017	0	0	0	0	0
	Apr 2017	0		0	0	0
	Feb 2017	0		0	0	0
5	Mar 2017	0	0	0	0	0
	Apr 2017	0		0	0	0
	Feb 2017	0		0	0	0
6	Mar 2017	0	0	0	0	0
	Apr 2017	0		0	0	0
	Feb 2017	0		0	0	0
7	Mar 2017	0	0	0	0	0
	Apr 2017	0		0	0	0
	Feb 2017	0		0	0	0
SS C505	Mar 2017	0	0	0	0	0
	Apr 2017	0		0	0	0



		Environmental Prosecution Statistics					
Contract No	Reporting Period	Cumulative since		Complaint Nature			
		Frequency	commencement of project	Water	Air	Noise	
	Feb 2017	0		0	0	0	
2	Mar 2017	0	0	0	0	0	
	Apr 2017	0		0	0	0	
	Feb 2017	0		0	0	0	
3	Mar 2017	0	0	0	0	0	
	Apr 2017	0		0	0	0	
	Feb 2017	0		0	0	0	
5	Mar 2017	0	0	0	0	0	
	Apr 2017	0		0	0	0	
	Feb 2017	0		0	0	0	
6	Mar 2017	0	0	0	0	0	
	Apr 2017	0		0	0	0	
	Feb 2017	0	0	0	0	0	
7	Mar 2017	0		0	0	0	
	Apr 2017	0		0	0	0	
	Feb 2017	0	0	0	0	0	
SS C505	Mar 2017	0		0	0	0	
	Apr 2017	0		0	0	0	

 Table 10-3
 Statistical Summary of Environmental Prosecution

10.1.4 Since the construction works at the Contract 5 was substantially completed and Contract 4 has not yet commenced, no environmental complaint, summons and prosecution under the EM&A Programme are registered in the Reporting Period.

### 11 IMPLEMENTATION STATUS OF MITIGATION MEASURES

### **11.1 GENERAL REQUIREMENTS**

- 11.1.1 The environmental mitigation measures that recommended in the Implementation Schedule for Environmental Mitigation Measures (ISEMM) in the approved EM&A Manual covered the issues of dust, noise, water and waste and they are summarized presented in *Appendix I*.
- 11.1.2 All contracts under the Project shall be implementing the required environmental mitigation measures according to the approved EM&A Manual as subject to the site condition. Environmental mitigation measures generally implemented by Contracts 2, 3, 5, 6 and SS C505 in this Reporting Period are summarized in *Table 11-1*.

Table 11-1         Environmental Willgation Measures			
Issues	Environmental Mitigation Measures		
Water Quality	<ul> <li>Wastewater to be treated by the filtration systems i.e. sedimentation tank or AquaSed before to discharge.</li> </ul>		
Air Quality	<ul> <li>Maintain damp / wet surface on access road</li> <li>Keep slow speed in the sites</li> <li>All vehicles must use wheel washing facility before off site</li> <li>Sprayed water during breaking works</li> <li>A cleaning truck was regularly performed on the public road to prevent fugitive dust emission</li> </ul>		
Noise	<ul> <li>Restrain operation time of plants from 07:00 to 19:00 on any working day except for Public Holiday and Sunday.</li> <li>Keep good maintenance of plants</li> <li>Place noisy plants away from residence or school</li> <li>Provide noise barriers or hoarding to enclose the noisy plants or works</li> <li>Shut down the plants when not in used.</li> </ul>		
Waste and Chemical Management	<ul> <li>On-site sorting prior to disposal</li> <li>Follow requirements and procedures of the "Trip-ticket System"</li> <li>Predict required quantity of concrete accurately</li> <li>Collect the unused fresh concrete at designated locations in the sites for subsequent disposal</li> </ul>		
General	The site was generally kept tidy and clean.		

 Table 11-1
 Environmental Mitigation Measures

### 12 CONCLUSIONS AND RECOMMENDATIONS

### 12.1 CONCLUSIONS

- 12.1.1 This is the **15<sup>th</sup>** Quarterly EM&A Summary Report presenting the monitoring results and inspection findings for the Reporting Period from **1 February to 30 April 2017**.
- 12.1.2 For air quality monitoring, no exceedance was recorded in 1-hour TSP monitoring. However, there were three (3) Action Level exceedances of 24-hour TSP which recorded at AM2, AM3 and AM6 in March 2017. Investigation report for cause of exceedance was conducted by ET and investigation results revealed that all the exceedances were not project related.
- 12.1.3 In the Reporting Period, no construction noise exceedances were recorded and no complaints (which triggered the Action Level exceedances) were received which triggered the Action Level exceedances.
- 12.1.4 For water quality monitoring, a total of 43 Limit Level (LL) exceedances namely 17 LL exceedances of turbidity and 26 LL exceedances of SS were recorded. The investigation reports for cause of exceedances were conducted by ET and submitted to relevant parties. In the Reporting Period, all exceedances were considered as non-project related.
- 12.1.5 Ecology monitoring for woodland compensation for the period of March to April 2016 was submitted to EPD in May 2017. The Monitoring Report for Woodland Compensation was prepared and submitted as a stand-alone report as supplementary for the EM&A Report.
- 12.1.6 During the Reporting Period, weekly joint site inspections for Contract 2, Contract 3, Contract 6, Contract 7 and Contract SS C505 were undertaken to evaluate the site environmental performance. No non-compliances were observed during the weekly site inspection and environmental audit of the Reporting Period, indicating the implemented mitigation measures for air quality, construction noise and water quality were effective. Minor deficiencies found in the weekly site inspection were in general rectified within the specified deadlines. The environmental performance of the Project was therefore considered satisfactory.
- 12.1.7 In this Reporting Period, five (5) documented environmental complaints were received under the EM&A Programme with respect to noise and wastewater issues. Investigation results revealed that all the received complaints were not related to works under Project.
- 12.1.8 No environmental summons or successful prosecutions were recorded in the Reporting Period.

### **12.2 RECOMMENDATIONS**

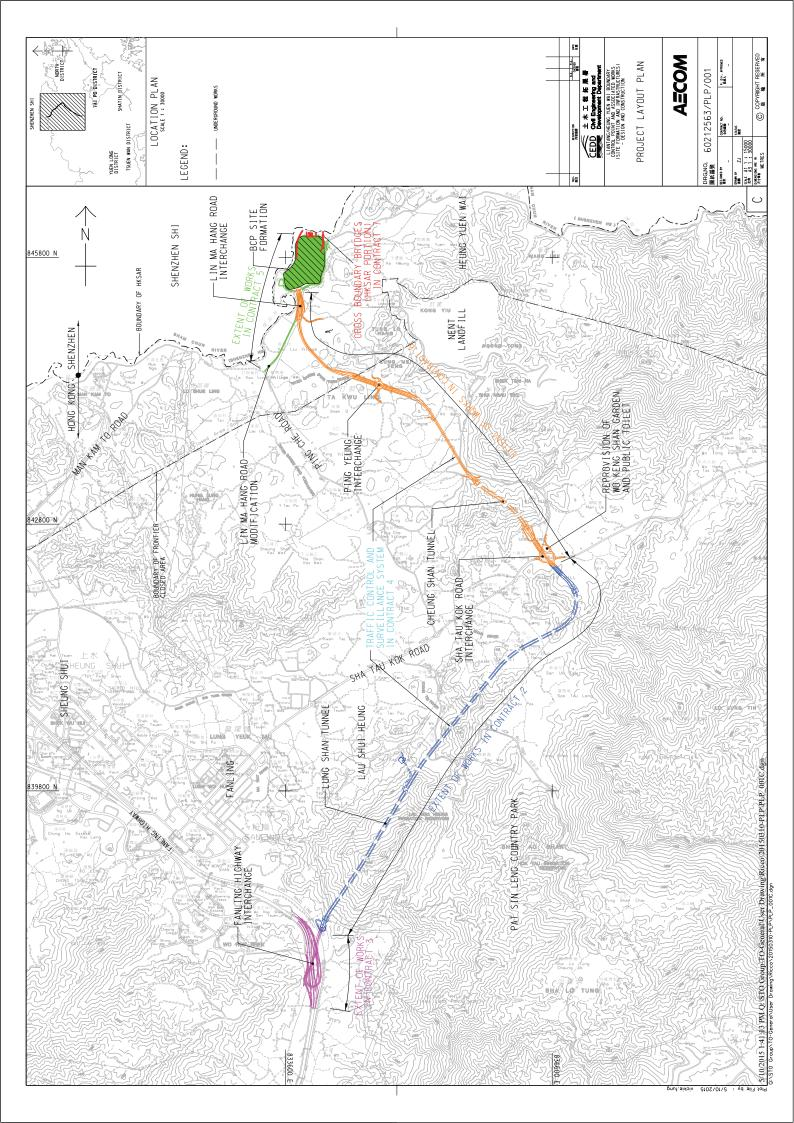
- 12.2.1 During wet season, preventive measures for muddy water or other water pollutants from site surface flow to local stream such as Kong Yiu Channel, Ma Wat Channel, Ping Yuen River, Kwan Tei River or public area should be properly maintained. The Contractors should paid special attention on water quality mitigation measures and fully implement according ISEMM of the EM&A Manual, in particular for working areas near Ma Wat Channel and Ping Yuen River.
- 12.2.2 In addition, all effluent discharge shall be ensure to fulfill Technical Memorandum of Effluent Discharged into Drainage and Sewerage Systems, inland and Coastal Waters criteria or discharge permits stipulation.
- 12.2.3 Construction noise would be a key environmental issue during construction work of the Project. Noise mitigation measures such as using quiet plants should be implemented in accordance with the EM&A requirement.
- 12.2.4 Since most of construction sites under the Project are located adjacent to villages, the Contractors should fully implement air quality mitigation measures to reduce construction dust emission.



12.2.5 Furthermore, daily cleaning and weekly tidiness shall be properly performed and maintained. In addition, mosquito control should be kept to prevent mosquito breeding on site.

# Appendix A

### Layout plan of the Project

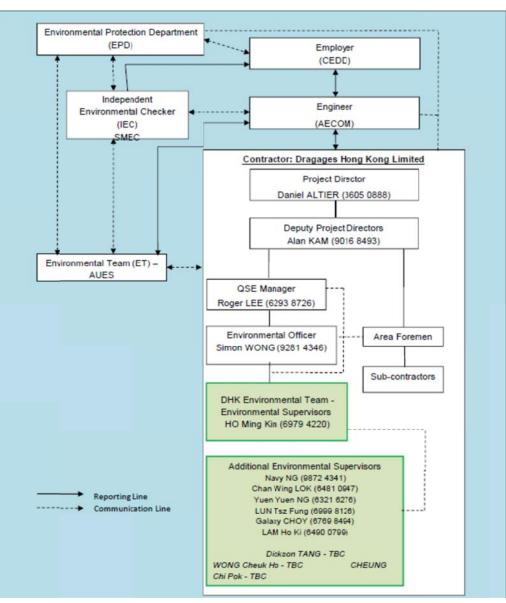




# **Appendix B**

# **Environmental Management Organization Chart**





#### Environmental Management Organization for Contract 2 - (CV/2012/08)

Environmental Management Organization for Contract 2 - (CV/2012/08)



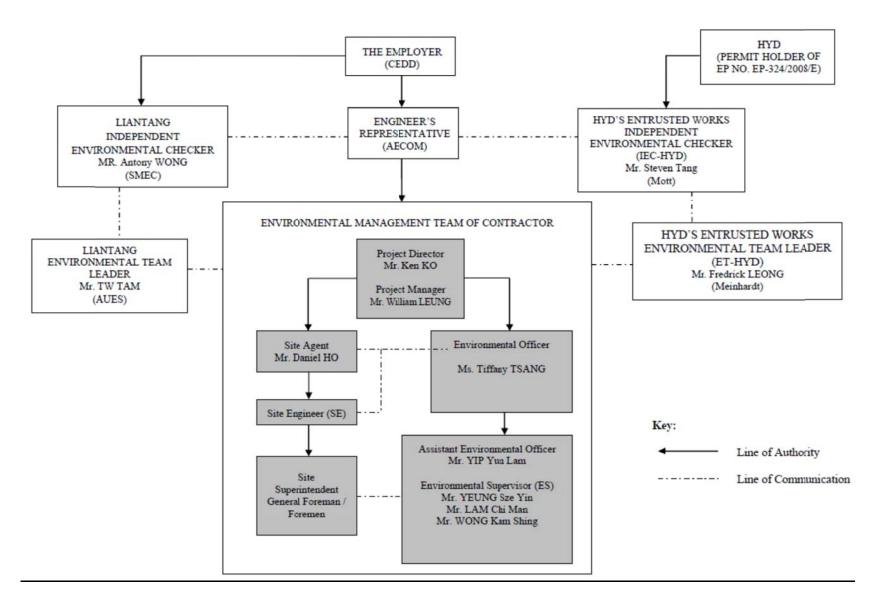
### Contact Details of Key Personnel for Contract 2 - CV/2012/08

AUES

Legend:

CEDD (Employer) – Civil Engineering and Development Department AECOM (Engineer) – AECOM Asia Co. Ltd. DHK (Main Contractor) –Dragages Hong Kong Ltd. SMEC (IEC) – SMEC Asia Limited AUES (ET) – Action-United Environmental Services & Consulting

### Environmental Management Organization for Contract 3 - (CV/2012/09)





Organization	Project Role	Name of Key Staff	Tel No	Fax No.
AECOM	Engineer's Representative	Bobby Hung	2171 3300	2171 3498
SMEC	Independent Environmental Checker	Antony Wong	3995 8120	3995 8101
Chun Wo	Project Director	Ken Ko	3758 8735	2638 7077
Chun Wo	Project Manager	William Leung	2638 6136	2638 7077
Chun Wo	Site Agent	Daniel Ho	2638 6144	2638 7077
Chun Wo	Environmental Officer	Tiffany Tsang	2638 6115	2638 7077
Chun Wo	Assistant Environmental Officer	Yip Yun Lam	2638 6125	2638 7077
AUES	Environmental Team Leader	T. W. Tam	2959 6059	2959 6079
AUES	Environmental Consultant	Nicola Hon	2959 6059	2959 6079
AUES	Environmental Consultant	Ben Tam	2959 6059	2959 6079

### Contact Details of Key Personnel for Contract 3 - CV/2012/09

Legend:

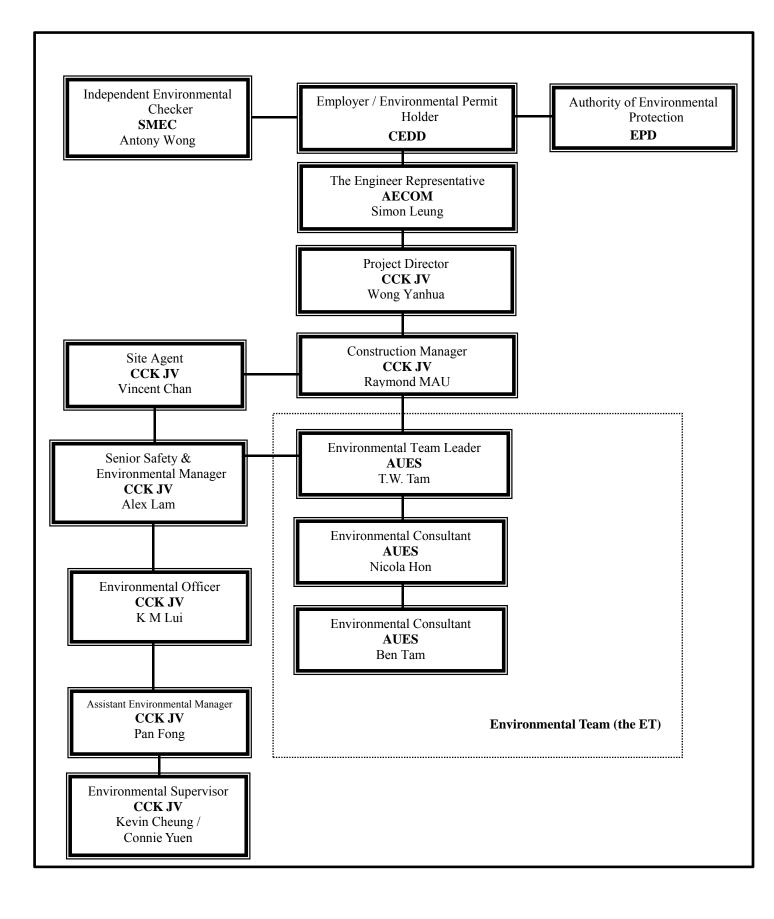
CEDD (Employer) – Civil Engineering and Development Department

AECOM (Engineer) – AECOM Asia Co. Ltd.

Chun Wo (Main Contractor) – Chun Wo Construction Ltd.

SMEC (IEC) – SMEC Asia Limited

AUES (ET) – Action-United Environmental Services & Consulting



AUES

### Environmental Management Organization – CV/2013/08

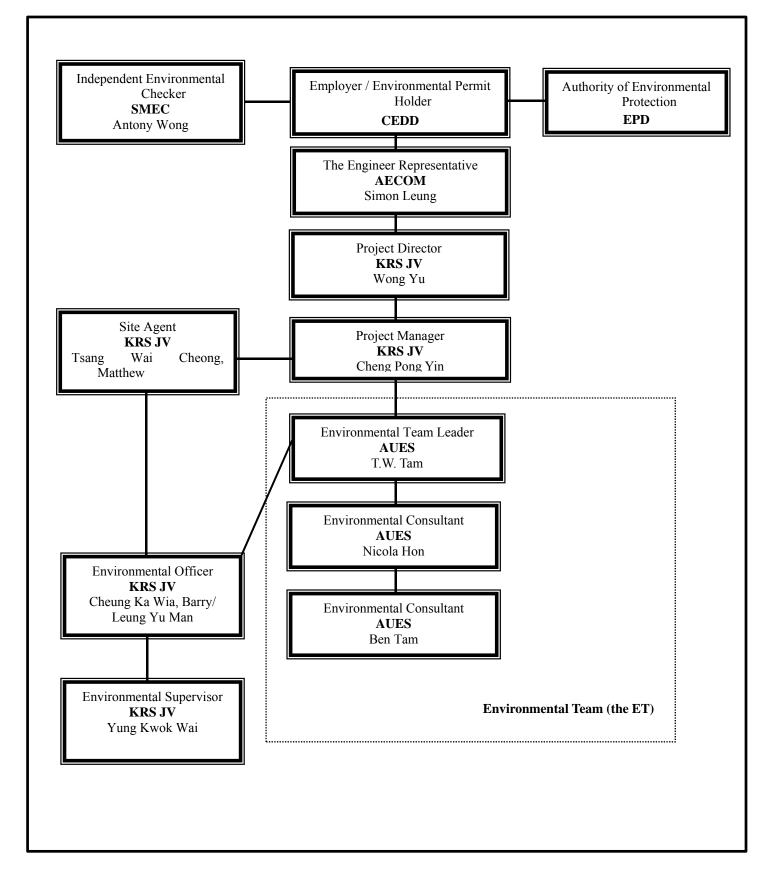


Organization	Project Role	Name of Key Staff	Tel No.	Fax No.
AECOM	Engineer's Representative	Simon Leung	2674 2273	2674 7732
SMEC	Independent Environmental Checker	Antony Wong	3995 8120	3995 8101
CCK JV	Project Director	Wang Yanhua	6190 4212	2108 9595
CCK JV	Construction Manager	Raymond Mau Sai-Wai	9011 5340	2108 9595
CCK JV	Site Agent	Vincent Chan	9655 9404	2108 9595
CCK JV	Senior Safety & Environmental Manager	Alex Lam	5547 0181	2108 9595
CCK JV	Environmental Officer	K M Lui	5113 8223	2108 9595
CCK JV	Assistant Environmental Officer	Pan Fong	9436 9432	2108 9595
CCK JV	Environmental Supervisor	Kevin Cheung/ Connie Yuen	6316 6931 6117 1344	2108 9595
AUES	Environmental Team Leader	TW Tam	2959 6059	2959 6079
AUES	Environmental Consultant	Ben Tam	2959 6059	2959 6079
AUES	Environmental Consultant	Nicola Hon	2959 6059	2959 6079

### Contact Details of Key Personnel for Contract 6 - CV/2013/08

Legend:

CEDD (Employer) – Civil Engineering and Development Department AECOM (Engineer) – AECOM Asia Co. Ltd. CCK JV (Main Contractor) – CRBE-CEC-Kaden Joint Venture SMEC (IEC) – SMEC Asia Limited AUES (ET) – Action-United Environmental Services & Consulting



AUES

### Environmental Management Organization -NE/2014/03



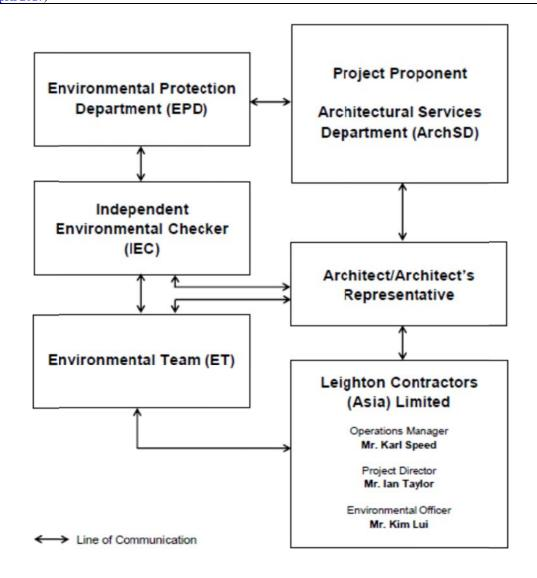
Organization	Project Role	Name of Key Staff	Tel No.	Fax No.
AECOM	Engineer's Representative	Simon Leung	2674 2273	2674 7732
SMEC	Independent Environmental Checker	Antony Wong	3995 8120	3995 8101
KRSJV	Project Director	Wong Yu	2682 6691	2682 2783
KRSJV	Project Manager	Cheng Pong Yin	9023 4821	2682 2783
KRSJV	Site Agent	Tsang Wai Cheong, Matthew	9705 7536	2682 2783
KRSJV	Environmental Officer	Cheung Ka Wia, Barry	6117 2339	2682 2783
KRSJV	Environmental Officer	Leung Yu Man	6592 3084	2682 2783
KRSJV	Environmental Supervisor	Yung Kwok Wai	6592 3084	2682 2783
AUES	Environmental Team Leader	TW Tam	2959 6059	2959 6079
AUES	Environmental Consultant	Ben Tam	2959 6059	2959 6079
AUES	Environmental Consultant	Nicola Hon	2959 6059	2959 6079

### Contact Details of Key Personnel for Contract 7 – NE/2014/03

Legend:

CEDD (Employer) – Civil Engineering and Development Department AECOM (Engineer) – AECOM Asia Co. Ltd. KRS JV (Main Contractor) –Kwan On-Richwell-SCG Joint Venture SMEC (IEC) – SMEC Asia Limited AUES (ET) – Action-United Environmental Services & Consulting





### Environmental Management Organigram

**Environmental Management Organization for Contract SS C505** 



Organization	Project Role	Name of Key Staff	Tel No.	Fax No.
ArchSD	Works agent for the Development Bureau (DEVB)	Mr. William Cheng	2867 3904	2804 6805
Ronald Lu & Partners	Architect/ Architect's Representative	Mr. Justin Cheng	3189 9272	2834 5442
SMEC	Independent Environmental Checker	Mr. Antony Wong	3995 8120	3995 8101
Leighton	Operation Manager	Mr. Karl Speed	2823 1433	25298784
Leighton	Project Director	Mr. Ian Taylor	2858 1519	2858 1899
Leighton	Environmental Officer	Mr. Kim Lui	3973 1069	-
Leighton	Assistant Environmental Officer	Ms. Penny Yiu	3973 0818	-
AUES	Environmental Team Leader	Mr. T. W. Tam	2959 6059	2959 6079
AUES	Environmental Consultant	Ms. Nicola Hon	2959 6059	2959 6079
AUES	Environmental Consultant	Mr. Ben Tam	2959 6059	2959 6079

### Contact Details of Key Personnel for Contract SS C505

Legend:

ArchSD(Project Proponent) – Architectural Services Department

Ronald Lu & Partners (Architect/Architect's Representative) –Ronald Lu & Partners (Hong Kong) Ltd

Leighton (Main Contractor) – Leighton Contractors (Asia) Limited

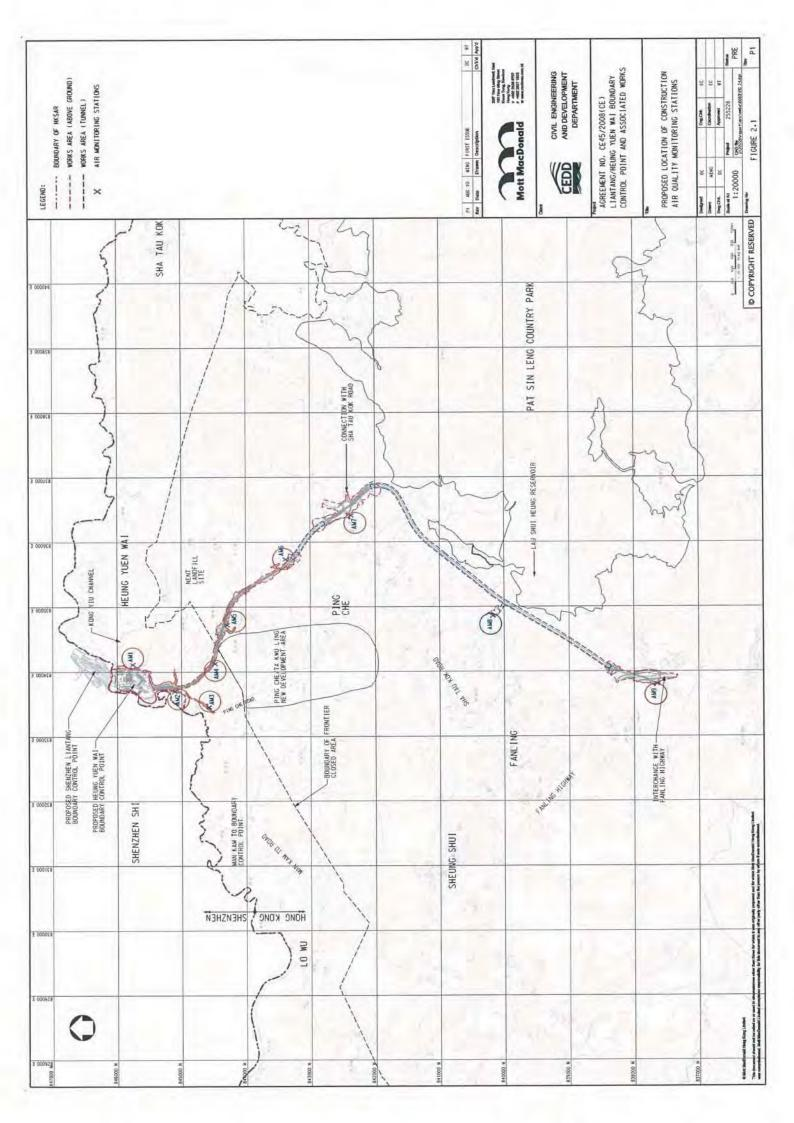
SMEC (IEC) – SMEC Asia Limited

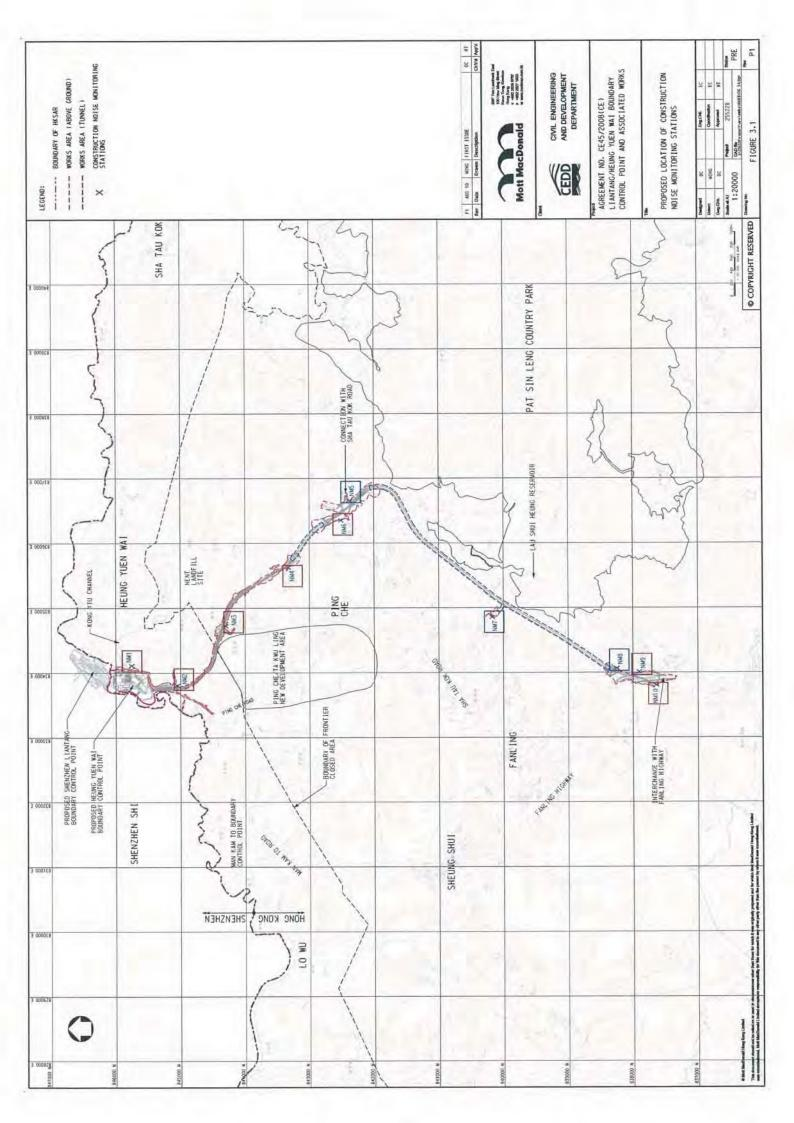
AUES (ET) – Action-United Environmental Services & Consulting

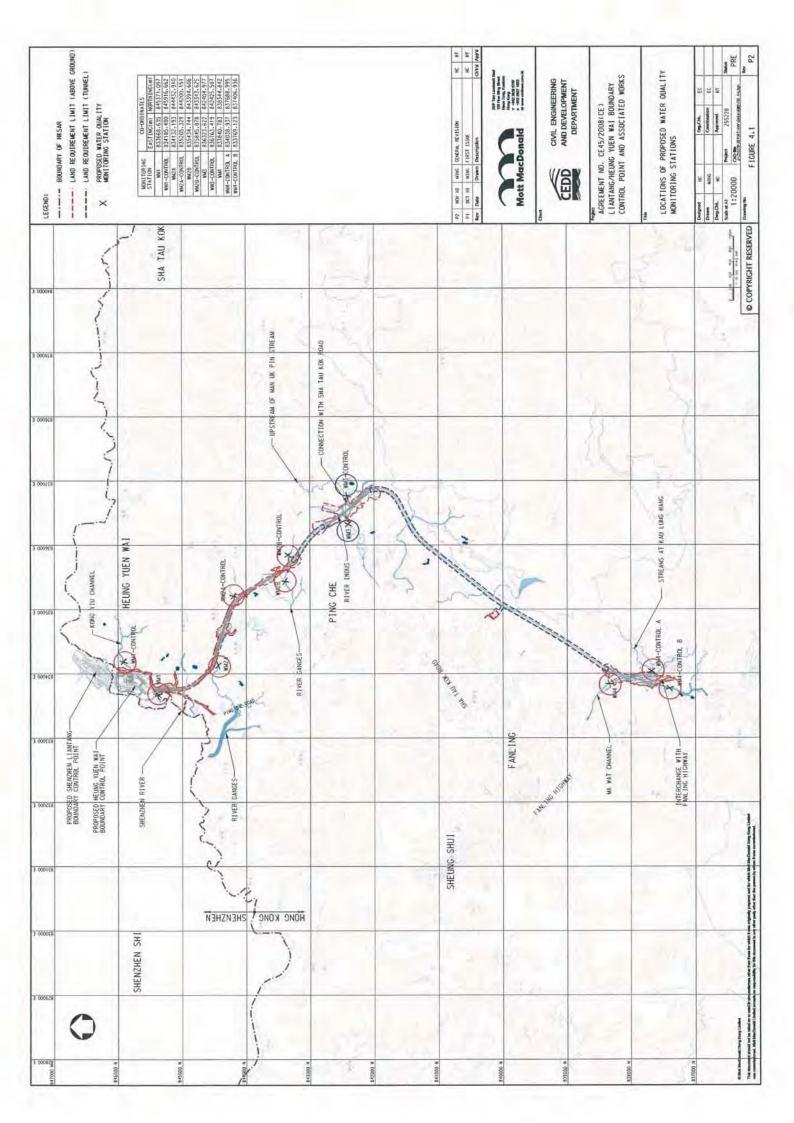


# Appendix C

## Designated Monitoring Locations as Recommended in the Approved EM&A Manual



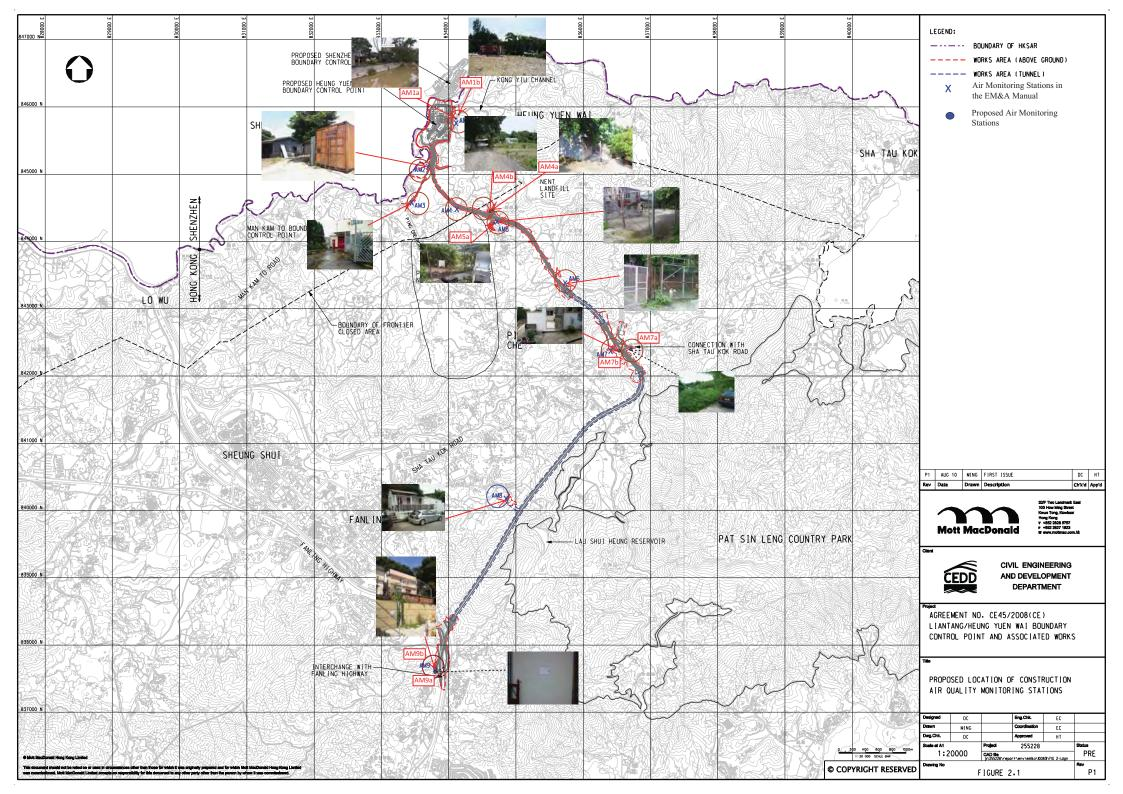


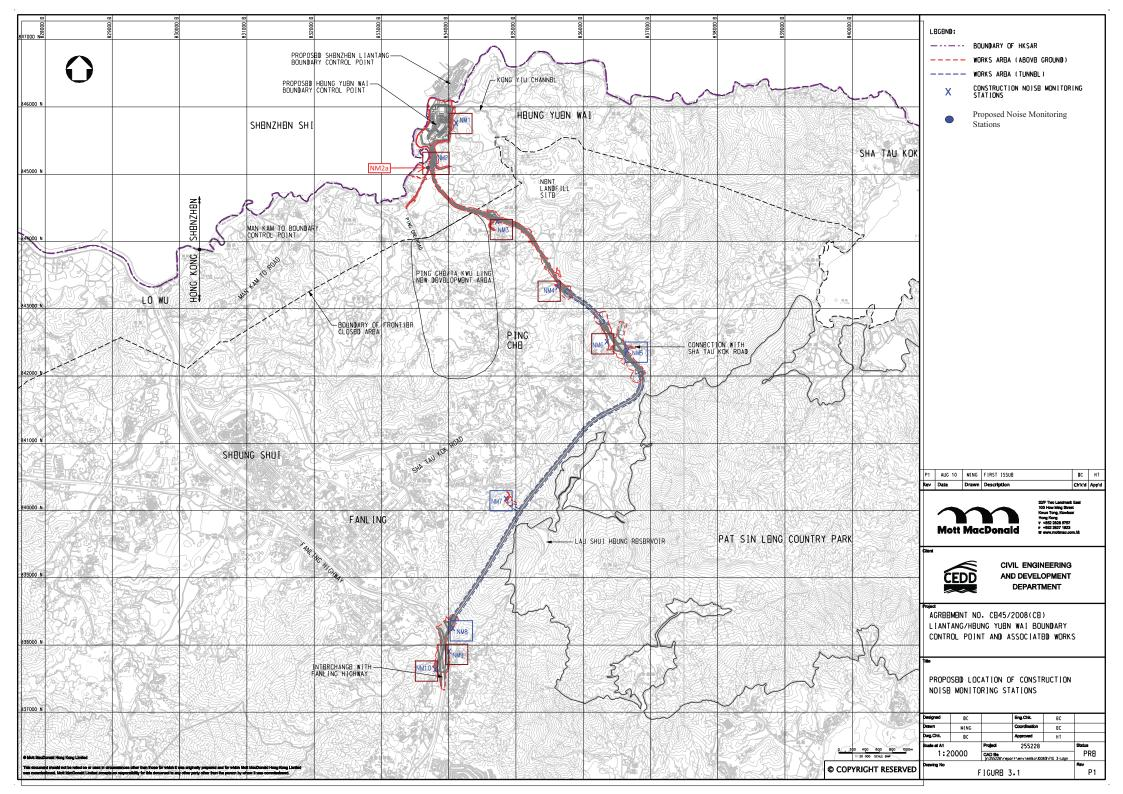


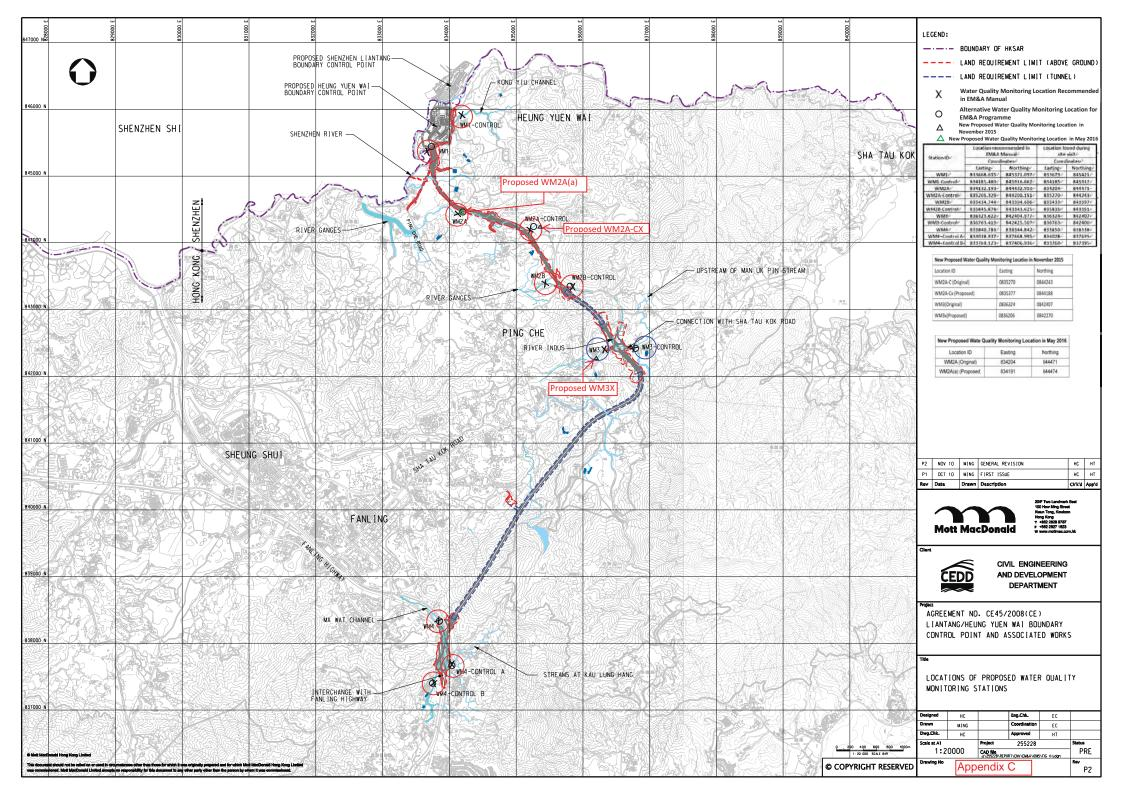


# **Appendix D**

# **Monitoring Locations for Impact Monitoring**









Appendix E

## **Event and Action Plan**



### **Event and Action Plan for Air Quality**

Event	ET	IE	C E	Action R Contracto
Action Level				
<ol> <li>Exceedance for one sample</li> </ol>	Identify source, investigate the causes of exceedance and propose remedial measures; Inform IEC and ER; Repeat measurement to confirm finding; Increase monitoring frequency to daily.	<ol> <li>Check monitoring data submitted by ET;</li> <li>Check Contractor's working method.</li> </ol>	1. Notify Contractor	<ul> <li>r. 1. Rectify any unacceptable practice;</li> <li>2. Amend working methods if appropriate.</li> </ul>
2. Exceedance for two or more consecutive samples	I. Identify source;     Inform IEC and ER;     Advise the ER on the     effectiveness of the     proposed remedial     measures;     A Repeat measurements to     confirm findings;     Increase monitoring     frequency to daily;     Ouscuss with IEC and     Contractor on remedial     actions required;     If exceedance continues,     arrange meeting with     IEC and ER;     If exceedance stops,     cease additional monitoring.	<ol> <li>Check monitoring data submitted by ET;</li> <li>Check Contractor's working method;</li> <li>Discuss with ET and Contractor on possible remedial measures;</li> <li>Advise the ET on the effectiveness of the proposed remedial measures;</li> <li>Monitor the implementation of remed measures.</li> </ol>	notification of failur in writing; 2. Notify Contractor 3. Ensure remedial measures properly implemented.	e for remedial to ER within 3 working r; days of notification; 2. Implement the
Limit Level	cease additional monitoring.			
1. Exceedance	1. Identify source,	1. Check monitoring data	a 1. Confirm receipt	of 1. Take immediate
for one sample	investigate the causes of exceedance and propose remedial measures; 2. Inform ER, Contractor and EPD; 3. Repeat measurement to confirm finding; 4. Increase monitoring frequency to daily; 5. Assess effectiveness of Contractor's remedial actions and keep IEC, EPD and ER informed of the results.	submitted by ET; 2. Check Contractor's working method; 3. Discuss with ET and Contractor on possible remedial measures; 4. Advise the ER on the effectiveness of the proposed remedial measures; 5. Monitor theimplementation of remedial measures.	notification of failur in writing; 2. Notify Contracto 3. Ensure remedial measures properly implemented.	further exceedance; 2. Submit proposals
<ol> <li>Exceedance for two or more consecutive samples</li> </ol>	Notify IEC, ER, Contractor and EPD;     Identify source;     Repeat measurement to confirm findings;     Increase monitoring frequency to daily;     Carry out analysis of Contractor's working procedures to determine possible mitigation to be implemented;     Arrange meeting with IEC	<ol> <li>Check monitoring data submitted by ET;</li> <li>Check Contractor's working method;</li> <li>Discuss amongst ER, ET, and Contractor on the potential remedial actions;</li> <li>Review Contractor's remedial actions whenever necessary to assure their effectiveness and advise</li> </ol>	notification of failur in writing; 2. Notify Contracto 3. In consolidation with the IEC, agree with the Contractor on the remedial measures to be implemented; 4. Ensure remedial measures properly	<ul> <li>action to avoid further exceedance;</li> <li>z. Submit proposals for remedial actions</li> <li>to IEC within 3</li> <li>working days of notification;</li> <li>3. Implement the agreed proposals;</li> <li>4. Resubmit</li> </ul>
rem 7. A Cor acti and the 8. II	hedial actions to be taken; 5. 1 Assess effectiveness of imp	ER accordingly; Monitor the olementation of remedial asures.	5. If exceedance continues, consider what portion of the work is responsible and instruct the Contractor to stop that portion of work until the exceedance is abated.	under control; 5. Stop the relevant portion of works as determined by the ER until the exceedance is abated.



#### **Event and Action Plan for Construction Noise**

Event	ET	IEC	E	Action R Contractor
Action Level	<ol> <li>Notify ER, IEC and Contractor;</li> <li>Carry out investigation;</li> <li>Report the results of investigation to the IEC, ER and Contractor;</li> <li>Discuss with the IEC and Contractor on remedial measures required;</li> <li>Increase monitoring frequency to check mitigation effectiveness.</li> </ol>	1. Review the investigation results submitted by the ET; 2. Review the proposed remedial measures by the Contractor and advise the ER accordingly; 3. Advise the ER on the effectiveness of the proposed remedial measures.	<ol> <li>Confirm receipt of notification of failure in writing;</li> <li>Notify Contractor;</li> <li>In consolidation with the IEC, agree with the Contractor on the remedial measures to be implemented;</li> <li>Supervise the implementation of remedial measures.</li> </ol>	<ol> <li>Submit noise mitigation proposals to IEC and ER;</li> <li>Implement noise mitigation proposals.</li> </ol>
Limit Level	1. Inform IEC, ER, Contractor and EPD;     2. Repeat measurements to confirm findings;     3. Increase monitoring frequency;     4. Identify source and investigate the cause of exceedance;     5. Carry out analysis of Contractor's working procedures;     6. Discuss with the IEC, Contractor and ER on remedial measures required;     7. Assess effectiveness of Contractor's remedial actions and keep IEC, EPD and ER informed of the results;     8. If exceedance stops, cease additional monitoring.	1. Discuss amongst ER, ET, and Contractor on the potential remedial actions; 2. Review Contractor's remedial actions whenever necessary to assure their effectiveness and advise the ER accordingly.	Confirm recaipt of notification of lailure in writino:     Notify Contractor;     In consolidation with the IEC, agree with the Contractor on the remedial measures to be implemented;     Supervise the implementation of remedial measures;     If exceedance continues, consider stopping the Contractor to continue working on that portion of work which causes the exceedance is abated.	<ol> <li>Take immediate action to avoid further <u>exceedance</u>:</li> <li>Submit proposals for remedial actions to IEC and ER within 3 working days of notification;</li> <li>Implement the agreed proposals;</li> <li>Submit further proposal if problem still not under control;</li> <li>Stop the relevant portion of works as instructed by the ER until the exceedance is abated.</li> </ol>



#### **Event and Action Plan for Water Quality**

EVENT	ET	IEC	ER	ACTION
Action level being exceeded by one sampling day	<ol> <li>Repeat in-situ measurement to confirm findings;</li> <li>Identify reasons for non-compliance and sources of impact;</li> <li>Inform IEC and Contractor;</li> <li>Check monitoring data, all plant, equipment and Contractor; sworking methods;</li> <li>Discuss mitigation measures with IEC and Contractor;</li> <li>Repeat measurement on next day of exceedance.</li> </ol>	<ol> <li>Discuss with ET and Contractor on the mitigation measures;</li> <li>Review proposals on mitigation measures submitted by Contractor and advise the ER accordingly;</li> <li>Assess the effectiveness of the implemented mitigation measures</li> </ol>	<ol> <li>Discuss with IEC on the proposed mitigation measures;</li> <li>Make agreement on the mitigation measures to be implemented;</li> <li>Assess the effectiveness of the implemented mitigation measures</li> </ol>	<ol> <li>Inform the ER and confirm notification of the non- compliance in writing;</li> <li>Rectify unacceptable practice;</li> <li>Check all plant and equipment;</li> <li>Consider changes of working methods;</li> <li>Discuss with ET and IEC and propose mitigation measures to IEC and ER;</li> <li>Implement the agreed mitigation measures.</li> </ol>
Action Level being exceeded by more than two consecutive sampling days	Repeat in-situ measurement to confirm findings;     Identify reasons for non-compliance and sources of impact;     Inform IEC and Contractor;     A. Check monitoring data, all plant, equipment and Contractor's working mathods:     Discuss mitigation measures with IEC and Contractor;     Ensure mitigation measures are implemented;     Prepare to increase the monitoring frequency to dally;     Repeat measurement on next day of	<ol> <li>Discuss with ET and Contractor on the mitigation measures;</li> <li>Review proposals on mitigation measures submitted by Contractor and advise the ER accordingly;</li> <li>Assess the effectiveness of the implemented mitigation measures</li> </ol>	<ol> <li>Discuss with IEC on the proposed mitigation measures;</li> <li>Make agreement on the mitigation measures to be implemented;</li> <li>Assess the effectiveness of the implemented mitigation measures</li> </ol>	<ol> <li>Inform the ER and confirm notification of the non- compliance in writing;</li> <li>Rectify unacceptable practice;</li> <li>Check all plant and equipment;</li> <li>Consider changes of working methods;</li> <li>Discuss with ET and IEC and propose mitigation measures to IEC and ER within 3 working neasures;</li> <li>Implement the agreed mitigation measures.</li> </ol>
Limit Level being exceeded by one sampling day	exceedance. 1. Repeat in-situ measurement to confirm findings; 2. Identify reasons for non-compliance and sources of impact; 3. Inform IEC, Contractor and EPD; 4. Check monitoring data, all plant, equipment and Contractor's working methods; 5. Discuss mitigation measures with IEC, ER and Contractor; 6. Ensure mitigation measures are implemented; 7. Increase the monitoring frequency to daily until no exceedance of Limit	<ol> <li>Discuss with ET and Contractor on the mitigation measures;</li> <li>Review proposals on mitigation measures submitted by Contractor and advise the ER accordingly;</li> <li>Assess the effectiveness of the implemented mitigation measures</li> </ol>	<ol> <li>Discuss with IEC, ET and Contractor on the proposed mitigation measures;</li> <li>Request Contractor to critically review the working methods;</li> <li>Make agreement on the mitigation measures to be implemented;</li> <li>Assess the effectiveness of the implemented mitigation measures</li> </ol>	<ol> <li>Inform the ER and confirm notification of the non- compliance in writing;</li> <li>Rectify unacceptable practice;</li> <li>Check all plant and equipment;</li> <li>Consider changes of working methods;</li> <li>Discuss with ET, IEC and ER and propose mitigation measures to IEC and ER within 3 working days;</li> <li>Implement the agreed mitigation measures.</li> </ol>
Limit level being exceeded by more than one consecutive sampling days	Level.  1. Repeat in-situ measurement to confirm findings; 2. Identify reasons for non-compliance and sources of impact; 3. Inform IEC, Contractor and EPD; 4. Check monitoring data, all plant, equipment and Contractor's working methods; 5. Discuss mitigation measures with IEC, ER and Contractor; 6. Ensure mitigation measures are implemented; 7. Increase the monitoring frequency to daily until no exceedance of Limit Level for two consecutive days.	<ol> <li>Discuss with ET and Contractor on the mitigation measures;</li> <li>Review proposals on mitigation measures submitted by Contractor and advise the ER accordingly;</li> <li>Assess the effectiveness of the implemented mitigation measures.</li> </ol>	<ol> <li>Discuss with IEC, ET and Contractor on the proposed mitigation measures;</li> <li>Request Contractor to critically review the working methods;</li> <li>Make agreement on the mitigation measures to be implemented;</li> <li>Assess the effectiveness of the implemented mitigaton measures;</li> <li>Consider and instruct, if necessary, the Contractor to slow down or to stop all or part of the construction activities until no exceedance of Limit Level.</li> </ol>	<ol> <li>Inform the ER and confirm notification of the non- compliance in writing;</li> <li>Rectify unacceptable practice;</li> <li>Check all plant and equipment;</li> <li>Consider changes of working methods;</li> <li>Discuss with ET, IEC and ER and propose mitigation measures to IEC and ER within 3 working days;</li> <li>Implement the agreed mitigation measures;</li> <li>As directed by the ER, to slow down or to stop all or part of the construction activities.</li> </ol>

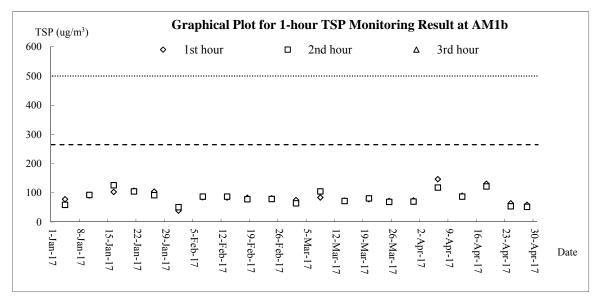


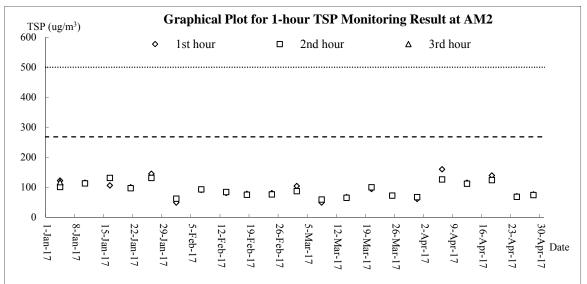
Appendix F

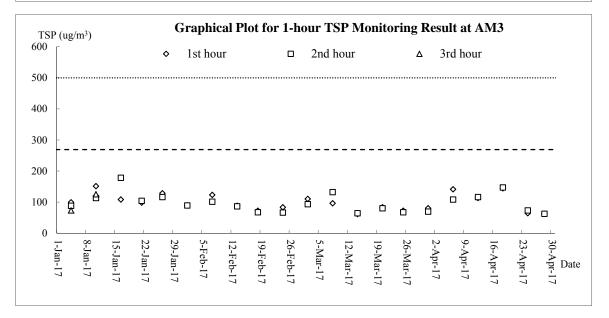
### **Graphical Plots for Monitoring Result**



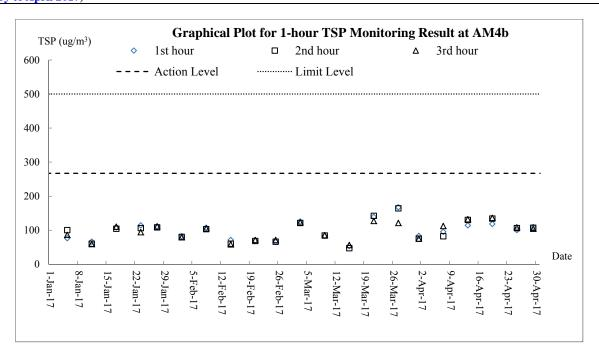
#### <u>Air Quality – 1-hour TSP</u>

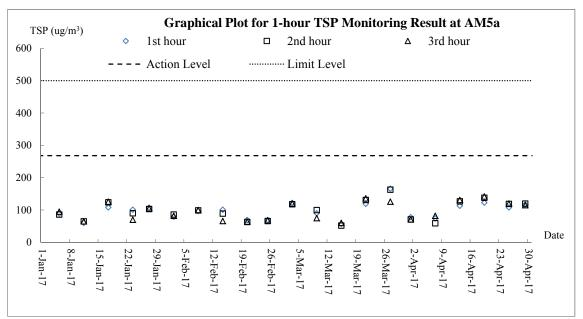




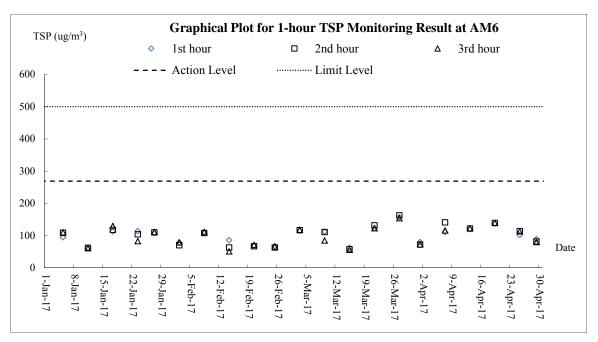


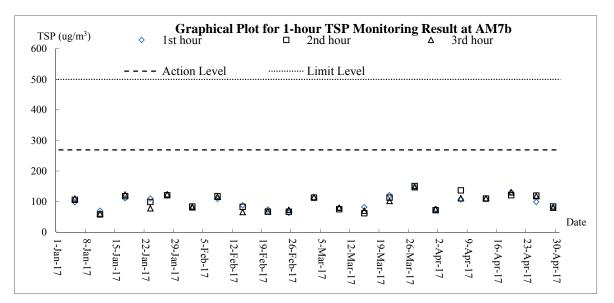


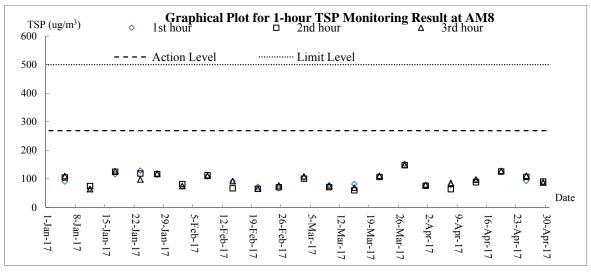




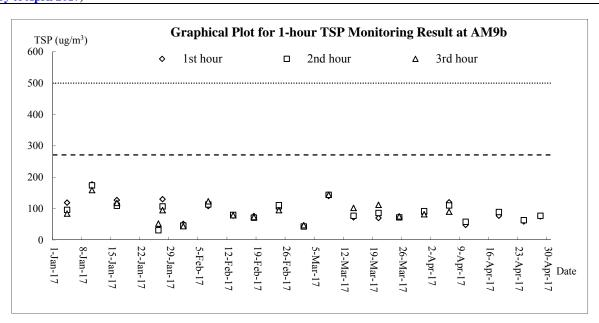






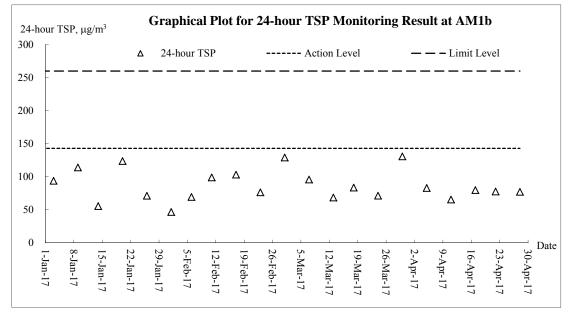


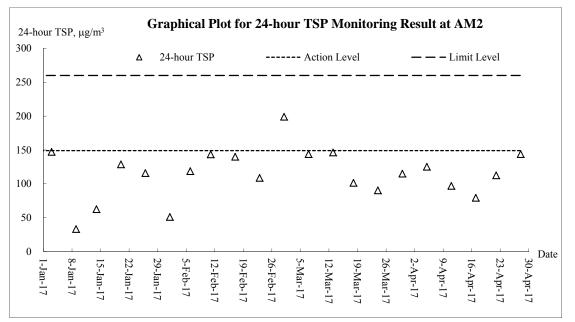


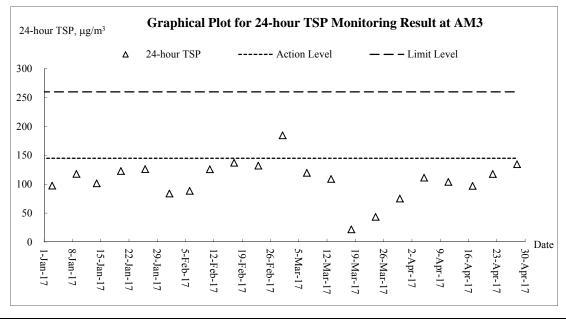




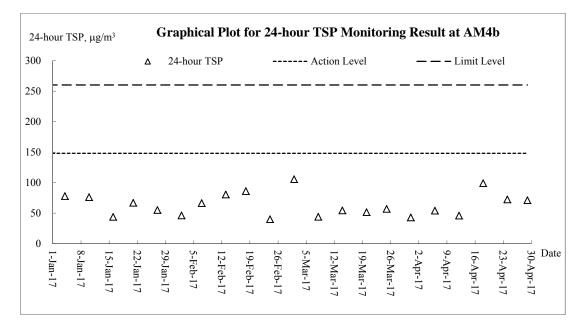
#### <u>Air Quality – 24-hour TSP</u>

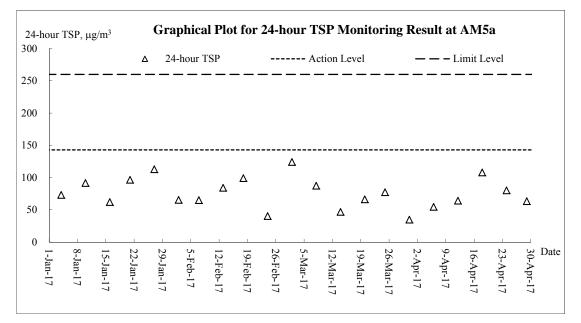


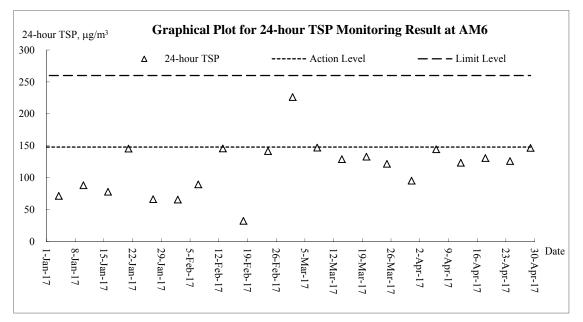


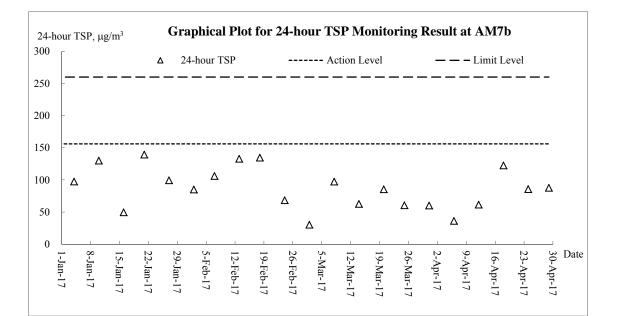




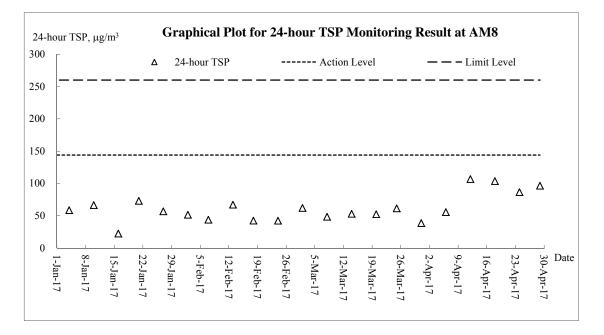






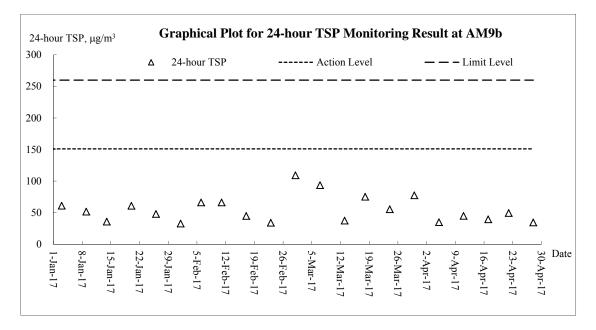


AUES



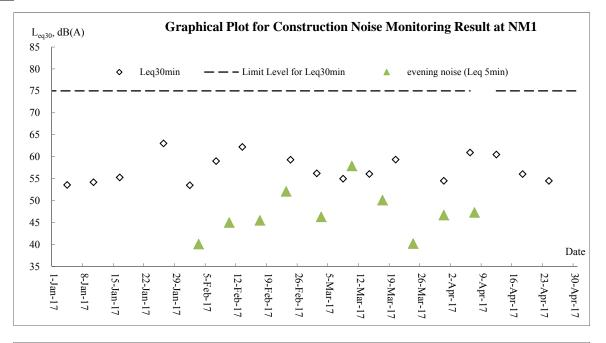
Z:\Jobs\2013\TCS00694\600\EM&A Report\Quarterly EM&A Report\15th Quarter\R1060v2.docx

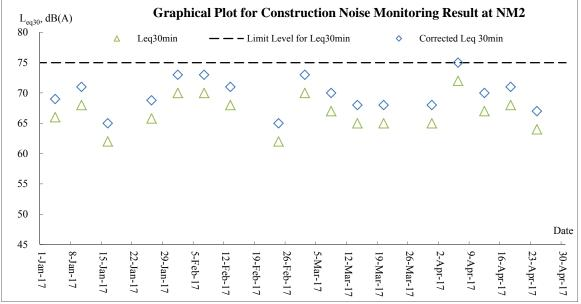


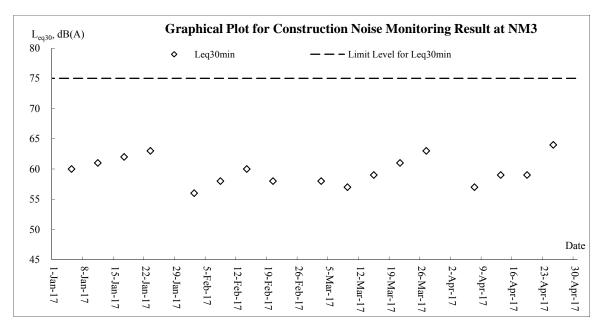




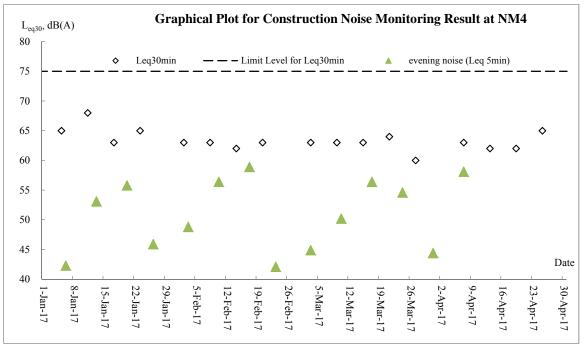
#### **Noise**

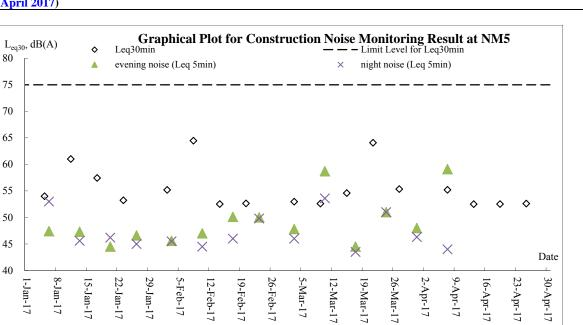




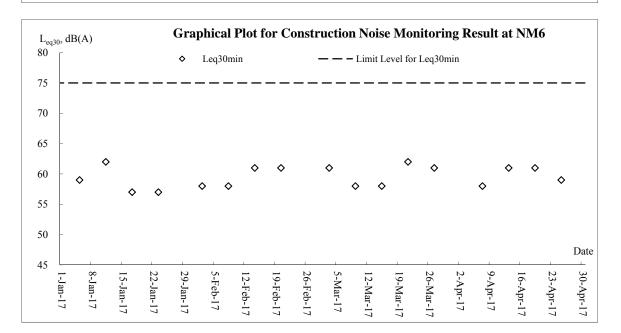


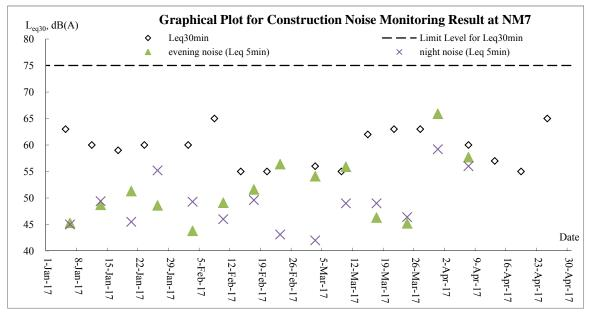
AUES





AUES





٥


 $L_{eq30}$ , dB(A)

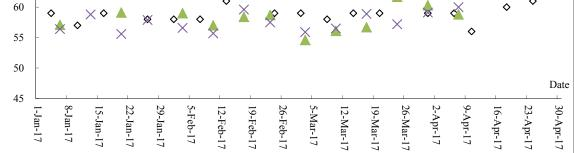
80

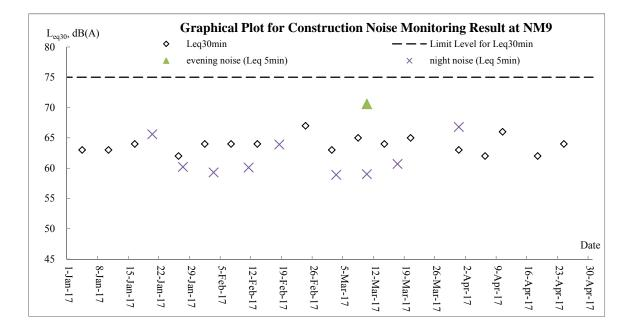
75

70

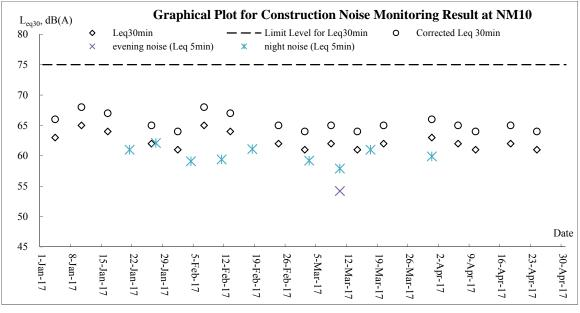
65





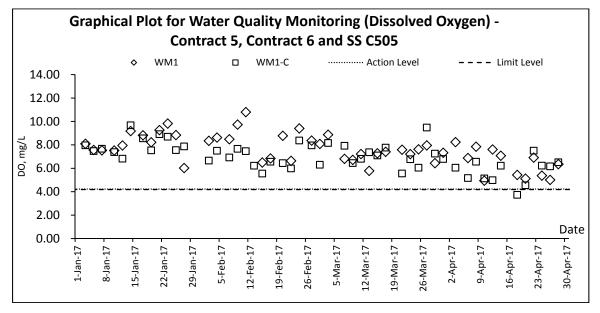


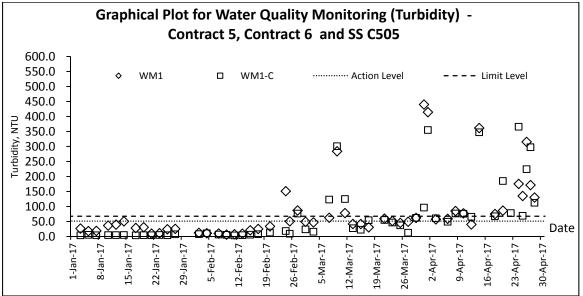


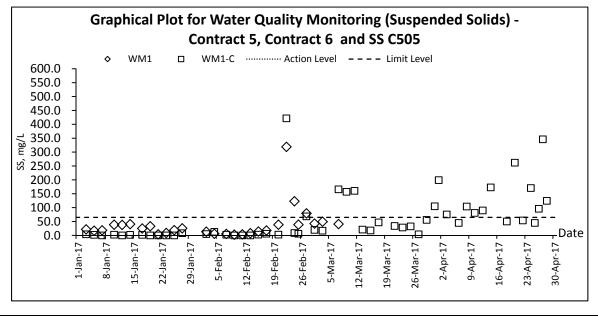




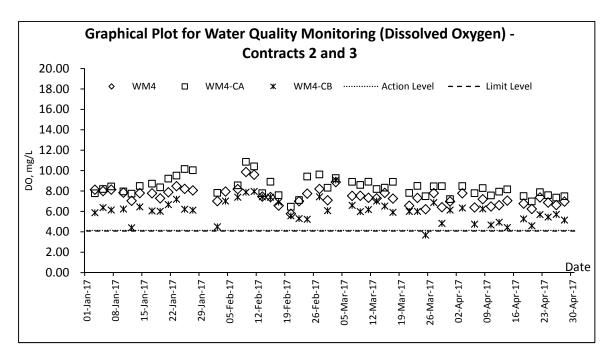
#### Water Quality

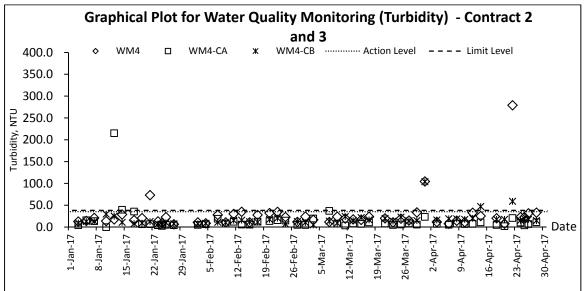


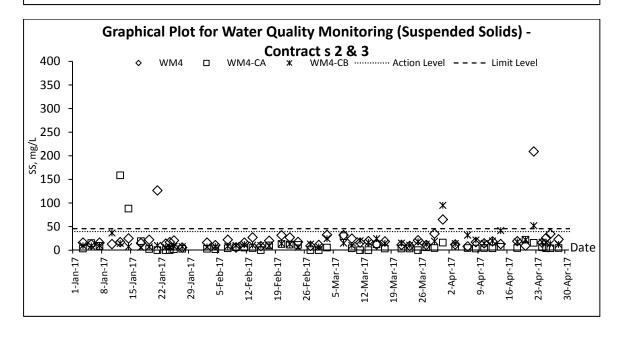


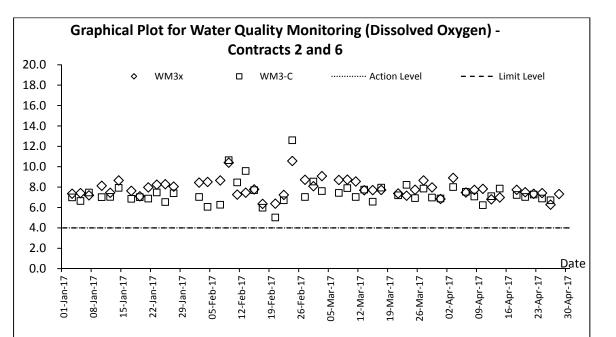




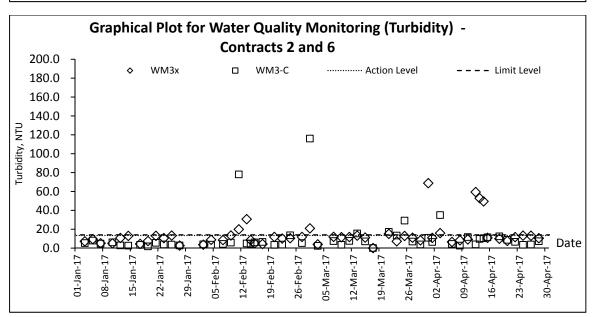


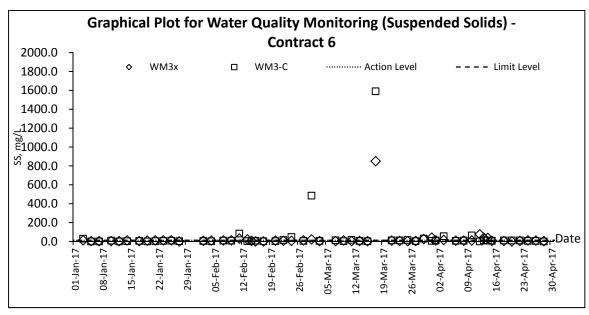




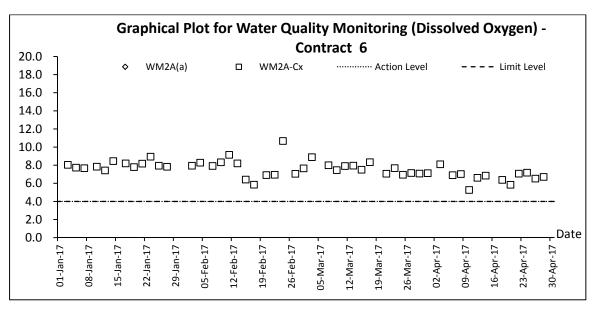


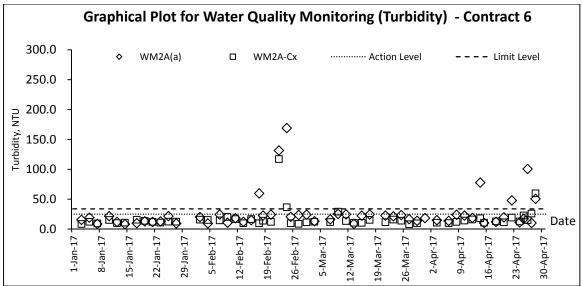
AUES

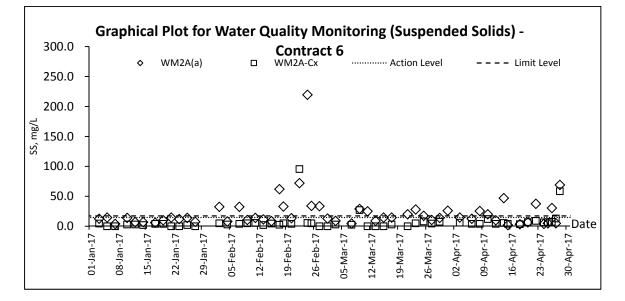




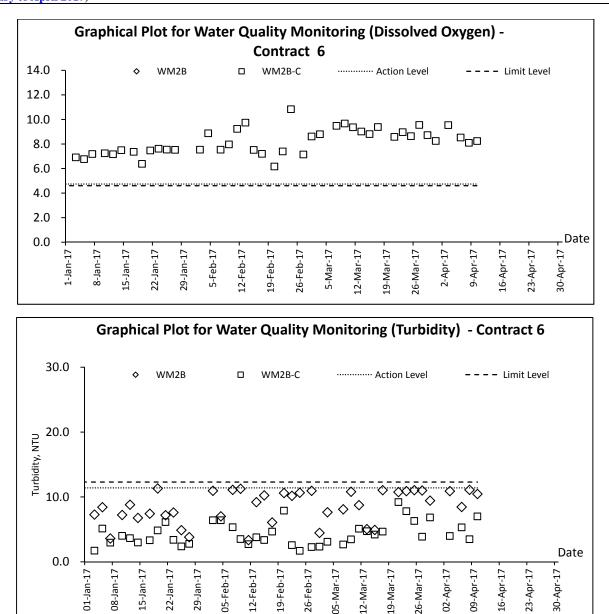


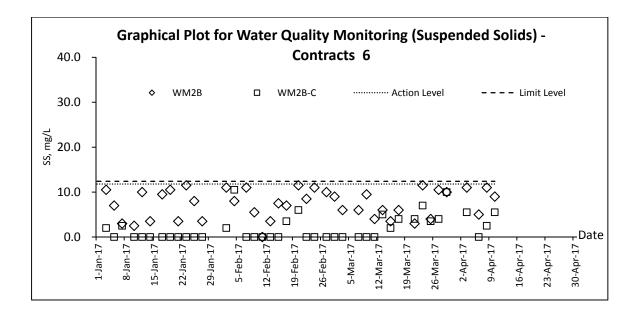














Appendix G

### Weather information

#### Weather Condition Extracted from HKO

#### **The weather of February 2017**

February 2017 was brighter than usual, with the duration of sunshine in the month more than 40 percent above normal. The month was also relatively mild with a mean temperature of 17.0 degrees, 0.2 degree above the normal of 16.8 degrees. The monthly total rainfall was 19.9 millimetres, less than half of the normal of 54.4 millimetres. The accumulated rainfall of 27.7 millimetres in the first two months of the year was about 65 percent below the normal of 78.9 millimetres for the same period.

#### The weather of March 2017

Going into a season of transition between the northeast monsoon and the mild and humid maritime airstream over the south China coast, local weather in March 2017 was marked by fluctuating temperatures. While the monthly mean temperature of 19.3 degrees was only 0.2 degree above the normal of 19.1 degrees, total rainfall in the month, 48.0 millimetres, was about 42 percent below the March normal of 82.2 millimetres. The accumulated rainfall of 75.7 millimetres in the first three months of the year was about 53 percent below the normal of 161.3 millimetres for the same period.

#### The weather of April 2017

April 2017 was warmer than usual with a mean temperature of 23.3 degrees, 0.7 degree above the normal of 22.6 degrees. The month was also drier than usual in terms of rainfall with 58.8 millimetres recorded in the month, only about one-third of the normal of 174.7 millimetres. The accumulated rainfall recorded in the first four months of the year was 134.5 millimetres, a deficit of 60 percent compared to the normal of 336.1 millimetres for the same period.

Remark: The meteorological data during the Reporting Period is presented in the relevant monthly EM&A report.



Appendix H

Waste Flow Table



 Name of Department :
 CEDD
 Contract No./ Work Order No. :
 CV/2012/08

### Appendix I - Monthly Summary Waste Flow Table for 2017

(All quantities shall be rounded off to 3 decimal places)

Month	D Materials Ger	nerated / Importe	ed (in '000 m3)		Actual	Quantities of Otl	ner C&D Mater	ials / Wastes Ge	nerated		
	Total Quantities Generated	Broken Concrete (including rock for recycling into aggregates)	Reused in the Contract	Reused in Other Projects	Disposed as Public Fill	Imported C&D Material	Metal	Paper/ Cardboard Packaging	Plastic (Recycled)	Chemical Waste	Others (e.g. General Refuse etc.) (in '000 m3)
	[a+b+c+d)	(a)	(b)	(c)	(d)		(in '000kg)	(in '000kg)	(in '000kg)	(in '000kg)	(in '000m3)
January	72.9008	0.0000	2.0045	31.5900	39.3063	1.7050	144.0000	0.3600	1.9179	1.7600	0.3210
February	85.6304	0.0000	1.4795	29.9165	54.2343	1.6040	76.9000	0.3000	2.1663	4.3480	0.3365
March	36.8034	0.0000	0.5425	33.0669	3.1940	1.5500	389.2000	0.3000	2.2109	4.0720	0.4167
April	40.2517	0.0000	2.1348	30.9507	7.1663	1.6190	203.4000	0.3000	2.0983	11.2640	0.3862
May	0.0000										
June	0.0000										
Half-year total	235.5863	0.0000	6.1614	125.5241	103.9009	6.4780	813.5000	1.2600	8.3934	21.4440	1.4604
July	0.0000										
August	0.0000										
September	0.0000										
October	0.0000										
November	0.0000										
December	0.0000										
Yearly Total	235.5863	0.0000	6.1614	125.5241	103.9009	6.4780	813.5000	1.2600	8.3934	21.4440	1.4604

#### (All quantities shall be rounded off to 3 decimal places)

Year	D Materials Ge	nerated / Importe	ed (in '000 m3)		Actual	Quantities of Ot	enerated				
	Total Quantities Generated	Broken Concrete (including rock for recycling into aggregates)	Reused in the Contract	Reused in Other Projects	Disposed as Public Fill	Imported C&D Material	Metal	Paper/ Cardboard Packaging	Plastic (Recycled)	Chemical Waste	Others (e.g. General Refuse etc.) (in '000 m3)
	[a+b+c+d)	(a)	(b)	(c)	(d)		(in '000kg)	(in '000kg)	(in '000kg)	(in '000kg)	(in '000m3)
2013	0.0000	0.0000	0.0000	0.0000	0.0000	0.0000	0.0000	0.0000	0.0000	0.0000	0.0000
2014	425.4406	0.0000	2.7362	376.3945	46.3099	5.6245	3.2100	0.4390	0.0070	10.8800	2.2609
2015	570.9459	0.0000	20.8159	543.2162	6.9138	4.5492	14.1300	3.9220	11.9700	16.1920	1.1696
2016	905.0989	0.0000	7.4372	427.7834	469.8783	24.8350	259.2290	3.8500	18.7262	34.2936	1.9720
2017	235.5863	0.0000	6.1614	125.5241	103.9009	6.4780	813.5000	1.2600	8.3934	21.4440	1.4604
2018											
Total	2137.0717	0.0000	37.1506	1472.9183	627.0028	41.4867	1090.0690	9.4710	39.0966	82.8096	6.8630

3) Density of Spent Oil to be

0.88 metric ton/m3

#### Remark:

- 1) Density of C&D material to t \_\_\_\_\_ metric ton/m3
- 2) Density of General Refuse t 1.6 metric ton/m3

### Monthly Summary Waste Flow Table for 2017 (year)

	Actua	l Quantities	of Inert C&D	Materials G	enerated Mo	onthly	Actual	Quantities o	f C&D Wastes	Generated	Monthly
		Hard Rock									
	Total	and Large	Reused in	<b>Reused in</b>	Disposed			Paper/			Others, e.g.
Month	Quantity	Broken	the	other	as Public	Imported		cardboard		Chemical	general
	Generated	Concrete	Contract	Projects	Fill	Fill	Metals	packaging	Plastics	Waste	refuse
	(in '000m <sup>3</sup> )	(in m³)	(in '000m <sup>3</sup> )								
Jan	1.150	0.204	0.150	0.000	0.796	1.150	0.000	0.000	0.001	0.000	0.170
Feb	1.160	0.308	0.192	0.000	0.660	0.926	0.000	0.000	0.001	0.000	0.140
Mar	2.287	0.565	0.060	0.000	1.662	1.055	0.000	0.000	0.000	0.000	0.115
Apr	1.004	0.064	0.036	0.000	0.903	0.463	0.000	0.000	0.004	0.000	0.075
May											
Jun											
Sub-total	5.601	1.141	0.438	0.000	4.022	3.593	0.000	0.000	0.006	0.000	0.500
Jul											
Aug											
Sep											
Oct											
Nov											
Dec											
Total	5.601	1.141	0.438	0.000	4.022	3.593	0.000	0.000	0.006	0.000	0.500

**Note:** 1. Assume the density of soil fill is  $2 \text{ ton/m}^3$ .

2. Assume the density of rock and broken concrete is  $2.5 \text{ ton/m}^3$ .

3. Assume each truck of C&D wastes is 5m<sup>3</sup>.

4. The inert C&D materials except slurry and bentonite are disposed at Tuen Mun 38.

5. The slurry and bentonite are disposed at Tseung Kwun O 137.

6. The non-inert C&D wastes are disposed at NENT.

7. Assume the density of metal is  $7,850 \text{ kg/m}^3$ .

8. Assume the density of plastic is  $941 \text{ kg/m}^3$ .

Total Quantity Generated	Hard Rock and Large Broken Concrete		Reused in other	ties of C&D Diposal as Public Fill	Materials to Imported Fill	be Generate Metals	ed from the C Paper/card board packaging		Chemical Waste	Others, e.g. general refuse
(in '000m <sup>3</sup> )	(in '000m <sup>3</sup> )	(in '000m <sup>3</sup> )	(in '000m <sup>3</sup> )	(in '000m <sup>3</sup> )	(in '000m <sup>3</sup> )	(in '000m <sup>3</sup> )	(in '000m <sup>3</sup> )	(in '000m <sup>3</sup> )	(in '000m <sup>3</sup> )	
52.5	5.2	12.3	0.0	35.0	41.8	5.0	1.0	1.0	0.5	44.8

Notes: (1) The performance targets are given in PS Clause 6(14).

(2) The waste flow table shall also include C&D materials that are specified in the Contract to be imported for use at the Site.

(3) Plastics refer to plastic bottles/containers, plastic sheets/foam from packaging material.

(4) The Contractor shall also submit the latest forecast of the total amount of C&D materials expected to be generated from the Works, together with a breakdown of the nature where the total amount of C&D materials expected to be generated from the Works if equal to or exceed 50,000 m<sup>3</sup>.

#### SUMMARY TABLE FOR WORK PROCESSES OR ACTIVITIES REQUIRING TIMBER FOR TEMPORARY WORKS

#### Contract No.: <u>CV/2012/09</u>

Contract Title: Liantang /Heung Yuen Wai Boundary Control Point Site Formation and Infrastructure Works - Contract 3

ltem No.	Description of Works Process or Activity [see note (a) below]	Justifications for Using Timber in Temporary Construction Works		Actual Quantities Used (m <sup>3</sup> )	Remarks
	Formwork for concreting the Stem wall bay13 of noise barrier NB68A	Easy handling by manpower	4.87	1.95	
	Formwork for concreting the Stem wall bay2 & 4 of noise barrier NB68	Easy handling by manpower	6.33	2.93	
3	Formwork for concreting the pire AB4	Easy handling by manpower	3.81	3.84	
		Total Estimated Quantity of Timber Used	15.01		

- Notes: (a) The Contractor shall list out all the work items requiring timber for use in temporary construction works. Several minor work items may be grouped into one for ease of updating.
  - (b) The summary table shall be submitted to the Engineer's Representative monthly together with the Waste Flow Table for review and monitoring in accordance with the PS Clause 25.24(11)..

### Monthly Summary Waste Flow Table for <u>2017</u> (year)

Name of Person completing the record: <u>K.M. Lui (EO)</u>

Project : L	iangtang / Heu	ing Yuen Wai	Boundary Co	ntrol Point Sit	e Formation an	d Infrastructur	e Works – Co	ontract 6		Contract No.: CV	//2013/08
	Ac	ctual Quantitie	s of Inert C&I	D Materials G	enerated Month	nly	Actua	al Quantities o	of C&D Waste	es Generated M	lonthly
Month	Total Quantity Generated	Hard Rock and Large Broken Concrete	Reused in the Contract	Reused in other Projects	Disposed as Public Fill	Imported Fill	Metals	Paper/ cardboard packaging	Plastics (see Note 3)	Chemical Waste	Others, e.g. general refuse
	(in '000m <sup>3</sup> )	(in '000m <sup>3</sup> )	(in '000m <sup>3</sup> )	(in '000m <sup>3</sup> )	(in '000m <sup>3</sup> )	(in '000m <sup>3</sup> )	(in '000 kg)	(in '000kg)	(in '000kg)	(in '000kg)	(in '000 m <sup>3</sup> )
Jan	40.128	0	19.297	6.067	14.764	0	0	0.171	0	0	0.065
Feb	48.065	0	16.328	7.123	24.614	0	0	0.294	0	0	0.107
Mar	49.230	0	5.661	15.029	28.540	0	0	0.494	0	0	0.217
Apr	9.792	0	0	0	9.792	0	0	0	0	0	0.162
May											
Jun											
Sub-total	147.215	0	41.286	28.219	77.71	0	0	0.959	0	0	0.551
Jul											
Aug											
Sep											
Oct											
Nov											
Dec											
Total	890.377	0	124.977	226.511	538.889	53.939	0	3.732	0.007	33.755	5.403

Notes: (1) The waste flow table shall also include C&D materials that are specified in the Contract to be imported for use at the Site.

(2) Plastics refer to plastic bottles/containers, plastic sheets/ foam from packaging materials.

(3) Broken concrete for recycling into aggregates.

#### Appendix I

#### MONTHLY SUMMARY WASTE FLOW TABLE

Name of Department: CEDD

Contract Title:Liantang/ Heung Yuen Wai Boundary Control Point<br/>Site Formation and Infrastructure Works – Contract 7Contract No.:

NE/2014/03

#### Monthly Summary Waste Flow Table for <u>2017</u> (year)

		Actual Quar	ntities of Inert C&I	Materials Generation	ted Monthly		A	ctual Quantities of	Inert C&D Waste	s Generated Month	ly
Month	Total Quantity Generated	Hard Rock and Large Broken Concrete	Reused in the Contract	Reused in other Projects	Disposed as Public Fill	Imported Fill	Metals	Paper/cardboard packaging	Plastic (see Note 3)	Chemical Waste	Others, e.g. general refuse
	(in '000m <sup>3</sup> )	(in '000m3)	(in '000m3)	(in '000m3)	(in '000m3)	(in '000m3)	(in '000kg)	(in '000kg)	(in '000kg)	(in '000kg)	(in '000m3)
Jan	0	0	0	0	0	0	0.1	0.05	0.001	0	0.01
Feb	0	0	0	0	0	0	0.5	0.04	0.001	0	0.015
Mar	0.822	0	0	0	0.822	0	2.2	0.04	0.001	0	0.025
Apr	1.473	0	0	0	1.473	0	3.1	0.04	0.001	0	0.02
May											
June											
Sub-total	2.295	0	0	0	2.295	0	5.9	0.17	0.004	0	0.07
July											
Aug											
Sept											
Oct											
Nov											
Dec											
Total	2.295	0	0	0	2.295	0	5.9	0.17	0.004	0	0.07

Notes: (1) The waste flow table shall also include C&D materials that are specified in the Contract to be imported for use at the Site.

(2) Plastics refer to plastic bottles/containers, plastic sheets/foam from packaging material.

#### **Architectural Services Department**

Form No. D/OI.03/09.002

Contract No. / Works Order No.: - SSC505

### Monthly Summary Waste Flow Table for <u>2017</u> [year] [to be submitted not later than the 15<sup>th</sup> day of each month following reporting month]

(All quantities shall be rounded off to 3 decimal places.)

		Actual Quantities of Inc	ert Construction Waste Ge	nerated Monthly	
Month	(a)=(b)+(c)+(d)+(e) Total Quantity Generated	(b) Broken Concrete (see Note 4)	(c) Reused in the Contract	(d) Reused in other Projects	(e) Disposed of as Public Fill
	(in '000m <sup>3</sup> )	(in '000m <sup>3</sup> )	(in '000m <sup>3</sup> )	(in '000m <sup>3</sup> )	(in '000m <sup>3</sup> )
Jan	3.160	0	2.003	0	1.157
Feb	1.374	0	0.249	0	1.1245
Mar	0.548	0	0.054	0	0.494
Apr	3.136	0.013	0.13919	0	2.9835
May	-	-	-	-	-
Jun	-	-	-	-	-
Sub-total	8.217	0.013	2.44519	0	5.759
Jul	-	-	-	-	-
Aug	-	-	-	-	-
Sep	-	-	-	-	-
Oct	-	-	-	-	-
Nov	-	-	-	-	-
Dec	-	-	-	-	-
Total	8.21719	0.013	2.44519	0	5.759

### Architectural Services Department

Form No. D/OI.03/09.002

					Actual Qua	ntities of Nor	n-inert Constr	uction Waste	Generated M	onthly			
Month	Tim	ber	Ме	Metals		Paper/ cardboard packaging		Plastics (see Note 3)		Chemical Waste		ecyclable erials age 3)	General Refuse disposed of at Landfill
	(in '0	00kg)	(in '0	00kg)	(in '0	00kg)	(in '0	00kg)	(in '0	00kg)	(in '0	00kg)	(in '000m <sup>3</sup> )
	generated	recycled	generated	recycled	generated	recycled	generated	recycled	generated	recycled	generated	recycled	generated
Jan	0	0	458.15	458.15	0.560	0.560	0.058	0.058	0.000	0.000	0.024	0.024	0.481
Feb	0	0	177.18	177.18	0.370	0.370	0.036	0.036	0.000	0.000	0.008	0.008	0.280
Mar	0	0	97.37	97.37	3.380	3.380	1.573	1.573	0.000	0.000	0.0355	0.0355	0.4225
Apr	0	0	148.11	148.11	0.3	0.3	1.223	1.223	0.000	0.000	29.795	29.795	0.3575
May	-	-	-	-	-	-	-	-	-	-	-	-	-
Jun	-	-	-	-	-	-	-	-	-	-	-	-	-
Sub-total	0	0	880.81	880.81	4.610	4.610	2.890	2.890	0.000	0.000	29.863	29.863	1.541
Jul	-	-	-	-	-	-	-	-	-	-	-	-	-
Aug	-	-	-	-	-	-	-	-	-	-	-	-	-
Sep	-	-	-	-	-	-	-	-	-	-	-	-	-
Oct	-	-	-	-	-	-	-	-	-	-	-	-	-
Nov	-	-	-	-	-	-	-	-	-	-	-	-	-
Dec	-	-	-	-	-	-	-	-	-	-	-	-	-
Total	0	0	880.81	880.81	4.610	4.610	2.890	2.890	0.000	0.000	29.863	29.863	1.541

#### **Architectural Services Department**

Description of mod	Description of mode and details of recycling if any for the month e.g. XX kg of used timber was sent to YY site for transformation into fertilizers											
25kg of cans and 0.3tons of paper were sent to Kong Han and Wai San for recycling	1.223tons of plastics (bottles and water-filled barrier) were sent to Action Health and Forest Hill for recycling.	148.11 tons of scrap metals were sent for recycling.	29.77 tons of broken concrete were sent to K. Wah for recycling.									

Notes: (1) The performance targets are given in the Particular Specification on Environmental Management Plan.

(2) The waste flow table shall also include construction waste that are specified in the Contract to be imported for use at the site.

(3) Plastics refer to plastic bottles/containers, plastic sheets/foam from packaging material.

(4) Broken concrete for recycling into aggregates.

(5) If necessary, use the conversion factor: 1 full load of dumping truck being equivalent to  $6.5 \text{ m}^3$  by volume.



## Appendix I

Implementation Schedule for Environmental Mitigation Measures



EIA Ref.	EM&A Ref.	Recommended Mitigation Measures	Objectives of the Recommended Measure & Main Concerns to address	Who to implement the measure?	Location of the measure	When to implement the measure?	What requirements or standards for the measure to achieve?
Air Quali	ty Impact (	Construction)					
3.6.1.1	2.1	<ul> <li>General Dust Control Measures</li> <li>The following dust suppression measures should be implemented:</li> <li>Frequent water spraying for active construction areas (4 times per day for active areas in Po Kak Tsai and 8 times per day for all other active areas), including areas with heavy construction and slope cutting activities</li> <li>80% of stockpile areas should be covered by impervious sheets</li> <li>Speed of trucks within the site should be controlled to about 10 km/hr</li> <li>All haul roads within the site should be paved to avoid dust</li> </ul>	To minimize adverse dust emission generated from various construction activities of the works sites	Contractor	Construction Works Sites	During Construction	EIA Recommendation and Air Pollution Control (Construction Dust) Regulation
		emission due to vehicular movement					
3.6.1.2	2.1	Best Practice for Dust Control The relevant best practices for dust control as stipulated in the Air Pollution Control (Construction Dust) Regulation should be adopted to further reduce the construction dust impacts of the Project. These best practices include:	emission generated from various construction activities of the works sites	Contractor	Construction Works Sites	During Construction	EIA Recommendation and Air Pollution Control (Construction Dust) Regulation
		<ul> <li>Good site management</li> <li>The Contractor should maintain high standard of housekeeping to prevent emission of fugitive dust.</li> </ul>					
		<ul> <li>Loading, unloading, handling and storage of raw materials, wastes or by-products should be carried out in a manner so as to minimize the release of visible dust emission.</li> </ul>					
		<ul> <li>Any piles of materials accumulated on or around the work areas should be cleaned up regularly.</li> </ul>					
		<ul> <li>Cleaning, repair and maintenance of all plant facilities within the work areas should be carried out in a manner minimizing generation of fugitive dust emissions.</li> </ul>					
		<ul> <li>The material should be handled properly to prevent fugitive dust emission before cleaning.</li> <li>Disturbed Parts of the Roads</li> </ul>					
		<ul> <li>Each and every main temporary access should be paved with</li> </ul>					



EIA Ref.	EM&A	Recommended Mitigation Measures	Objectives of the Recommended Measure	Who to implement	Location of the	When to implement the	What requirements or standards for the
	Ref.		& Main Concerns to address	the measure?	measure	measure?	measure to achieve?
		concrete, bituminous hardcore materials or metal plates and kept clear of dusty materials; or					
		<ul> <li>Unpaved parts of the road should be sprayed with water or a dust suppression chemical so as to keep the entire road surface wet.</li> </ul>					
		Exposed Earth					
		Exposed earth should be properly treated by compaction, hydroseeding, vegetation planting or seating with latex, vinyl, bitumen within six months after the last construction activity on the site or part of the site where the exposed earth lies.					
		Loading, Unloading or Transfer of Dusty Materials					
		<ul> <li>All dusty materials should be sprayed with water immediately prior to any loading or transfer operation so as to keep the dusty material wet.</li> </ul>					
		Debris Handling					
		<ul> <li>Any debris should be covered entirely by impervious sheeting or stored in a debris collection area sheltered on the top and the three sides.</li> </ul>					
		<ul> <li>Before debris is dumped into a chute, water should be sprayed so that it remains wet when it is dumped.</li> </ul>					
		Transport of Dusty Materials					
		<ul> <li>Vehicle used for transporting dusty materials/spoils should be covered with tarpaulin or similar material. The cover should extend over the edges of the sides and tailboards.</li> </ul>					
		Wheel washing					
		Vehicle wheel washing facilities should be provided at each construction site exit. Immediately before leaving the construction site, every vehicle should be washed to remove any dusty materials from its body and wheels.					
		Use of vehicles					
		Immediately before leaving the construction site, every vehicle should be washed to remove any dusty materials from its body and wheels.					
		Where a vehicle leaving the construction site is carrying a load of dusty materials, the load should be covered entirely by clean impervious sheeting to ensure that the dusty materials do not leak from the vehicle.					



		intorning and Addit Mandal					
EIA Ref.	EM&A Ref.	Recommended Mitigation Measures	Objectives of the Recommended Measure & Main Concerns to address	Who to implement the measure?	Location of the measure	When to implement the measure?	What requirements or standards for the measure to achieve?
		Site hoarding					
		Where a site boundary adjoins a road, street, service lane or other area accessible to the public, hoarding of not less than 2.4m high from ground level should be provided along the entire length of that portion of the site boundary except for a site entrance or exit.					
		Blasting					
		The areas within 30m from the blasting area should be wetted with water prior to blasting.					
Air Quali	ty Impact (	Operation)					
3.5.2.2	2.2	<ul> <li>The following odour containment and control measures will be provided for the proposed sewage treatment work at the BCP site:</li> <li>The treatment work will be totally enclosed. Negative pressure ventilation will be provided within the enclosure to avoid any fugitive odorous emission from the treatment work.</li> <li>Further odour containment will be achieved by covering or confining the sewage channels, sewage tanks, and equipment with potential odour emission.</li> <li>Proper mixing will be provided at the equalization and sludge holding tanks to prevent sewage septicity.</li> <li>Chemical or biological deodorisation facilities with a minimum odour removal efficiency of 90% will be provided to treat potential odorous emissions from the treatment plant including sewage channels / tanks, filter press and screening facilities so as to minimize any potential odour impact to the nearby ASRs.</li> </ul>	To minimize potential odour impact from operation of the proposed sewage treatment work at BCP	DSD	BCP	Operation Phase	EIA recommendation
Noise Im	pact (Cons	truction)					
4.4.1.4	3.1	Adoption of Quieter PME	To minimize the	Contractors	Construction	During	EIA recommendation,
		Use of the recommended quieter PME such as those given in the BS5228: Part 1:2009 and presented in <b>Table 4.14</b> , which can be found in Hong Kong.	construction air- borne noise impact		Work Sites	Construction	EIAO and Noise Control Ordinance (NCO)



EIA Ref.	EM&A Ref.	Recommended Mitigation Measures	Objectives of the Recommended Measure & Main Concerns to address	Who to implement the measure?	Location of the measure	When to implement the measure?	What requirements or standards for the measure to achieve?
4.4.1.4	3.1	Use of Movable Noise Barrier The use of movable barrier for certain PME can further alleviate the construction noise impacts. In general, a 5 dB(A) reduction for movable PME and 10 dB(A) for stationary PME can be achieved depending on the actual design of the movable noise barrier. The Contractor shall be responsible for design of the movable noise barrier with due consideration given to the size of the PME and the requirement for intercepting the line of sight between the NSRs and PME. Barrier material with surface mass in excess of 7 kg/m <sup>2</sup> is recommended to achieve the predicted screening effect.	To minimize the construction air- borne noise impact	Contractors	Construction Work Sites	During Construction	EIA recommendation, EIAO and NCO
4.4.1.4	3.1	Use of Noise Enclosure/ Acoustic Shed The use of noise enclosure or acoustic shed is to cover stationary PME such as air compressor and concrete pump. With the adoption of the noise enclosure, the PME could be completely screened, and noise reduction of 15 dB(A) can be achieved according to the GW-TM.	To minimize the construction air- borne noise impact	Contractors	Construction Work Sites	During Construction	EIA recommendation, EIAO and NCO
4.4.1.4 3.1	3.1	<b>Use of Noise Insulating Fabric</b> Noise insulating fabric can be adopted for certain PME (e.g. drill rig, pilling auger etc). The insulating fabric should be lapped such that there are no openings or gaps on the joints. Technical data from manufacturers state that by using the Fabric, a noise reduction of over 10 dB(A) can be achieved on noise level.	To minimize the construction air- borne noise impact	Contractors	Construction Work Sites	During Construction	EIA recommendation, EIAO and NCO



		Objectives of the	Who to			What requirements	
EIA Ref.	EM&A Ref.	Recommended Mitigation Measures	Recommended Measure	implement the	Location of the measure	When to implement the	or standards for the measure to
	nei.		& Main Concerns to address	measure?	measure	measure?	achieve?
4.4.1.4	3.1	Good Site Practice	To minimize the	Contractors	Construction	During	EIA recommendation, EIAO and NCO
		The good site practices listed below should be followed during each phase of construction:	construction air- borne noise impact		Work Sites	Construction	
		• Only well-maintained plant should be operated on-site and plant should be serviced regularly during the construction programme;					
		<ul> <li>Silencers or mufflers on construction equipment should be utilized and should be properly maintained during the construction programme;</li> </ul>					
		• Mobile plant, if any, should be sited as far from NSRs as possible;					
		<ul> <li>Machines and plant (such as trucks) that may be in intermittent use should be shut down between work periods or should be throttled down to a minimum;</li> </ul>					
		• Plant known to emit noise strongly in one direction should, wherever possible, be orientated so that the noise is directed away from the nearby NSRs; and					
		• Material stockpiles and other structures should be effectively utilized, wherever practicable, in screening noise from on-site construction activities.					
Noise Im	pact (Oper	ation)					
		Road Traffic Noise					
Table 4.42 and Figure 4.20.1 to 4.20.4	3.2	Erection of noise barrier/ enclosure along the viaduct section.	To minimize the road traffic noise along the connecting road of BCP	Contractor	Loi Tung and Fanling Highway Interchange	Before Operation	EIAO and NCO
		Fixed Plant Noise					
Table 4.46	3.2	Specification of the maximum allowable sound power levels of the proposed fixed plants during daytime and night-time.	To minimize the fixed plant noise impact	Managing Authority of the buildings / Contractor	BCP, Administration Building and all ventilation buildings	Before Operation	EIA recommendation, EIAO and NCO



	ientai wor	nitoring and Audit Manual	Objectives of the				
EIA Ref.	EM&A Ref.	Recommended Mitigation Measures	Objectives of the Recommended Measure & Main Concerns to address	Who to implement the measure?	Location of the measure	When to implement the measure?	What requirement or standards for th measure to achieve?
4.5.2.4	3.2	<ul> <li>The following noise reduction measures shall be considered as far as practicable during operation:</li> <li>Choose quieter plant such as those which have been effectively silenced;</li> <li>Include noise levels specification when ordering new plant (including chillier and E/M equipment);</li> <li>Locate fixed plant/louver away from any NSRs as far as practicable;</li> <li>Locate fixed plant in walled plant rooms or in specially designed enclosures;</li> <li>Locate noisy machines in a basement or a completely separate building;</li> <li>Install direct noise mitigation measures including silencers, acoustic louvers and acoustic enclosure where necessary; and</li> <li>Develop and implement a regularly scheduled plant maintenance programme so that equipment is properly operated and serviced in order to maintain a controlled level of noise.</li> </ul>	To minimize the fixed plant noise impact	Managing Authority of the buildings / Contractor	BCP, Administration Building and all ventilation buildings	Before Operation	EIAO and NCO
Vater Qu	uality Impa	ct (Construction)					
5.6.1.1	4.1	<ul> <li>Construction site runoff and drainage</li> <li>The site practices outlined in ProPECC Note PN 1/94 should be followed as far as practicable in order to minimise surface runoff and the chance of erosion. The following measures are recommended to protect water quality and when properly implemented should be sufficient to adequately control site discharges so as to avoid water quality impacts:</li> <li>At the start of site establishment, perimeter cut-off drains to direct off-site water around the site should be constructed with internal drainage works and erosion and sedimentation control facilities implemented. Channels (both temporary and permanent drainage pipes and culverts), earth bunds or sand bag barriers should be provided on site to direct stormwater to silt removal facilities. The design of the temporary on-site drainage system should be undertaken by the Contractor prior to the commencement of</li> </ul>	To control site runoff and drainage; prevent high sediment loading from reaching the nearby watercourses	Contractor	Construction Works Sites	Construction Phase	Practice Note for Professional Persons on Construction Site Drainage (ProPECC Note PN 1/94)

The dikes or embankments for flood protection should be implemented around the boundaries of earthwork areas.

construction.



EIA Ref.	EM&A Ref.	Recommended Mitigation Measures	Objectives of the Recommended Measure	Who to implement	Location of the	Implement the	What requirements or standards for the measure to
			& Main Concerns to address	the measure?	measure	measure?	achieve?
		Temporary ditches should be provided to facilitate the runoff discharge into stormwater drainage system through a sediment/silt trap. The sediment/silt traps should be incorporated in the permanent drainage channels to enhance deposition rates, if practical.					
	-	Sand/silt removal facilities such as sand/silt traps and sediment basins should be provided to remove sand/silt particles from runoff to meet the requirements of the TM standards under the WPCO. The design of efficient silt removal facilities should be based on the guidelines in Appendix A1 of ProPECC Note PN 1/94. Sizes may vary depending upon the flow rate. The detailed design of the sand/silt traps should be undertaken by the Contractor prior to the commencement of construction.					
	•	All drainage facilities and erosion and sediment control structures should be regularly inspected and maintained to ensure proper and efficient operation at all times and particularly during rainstorms. Deposited silt and grit should be regularly removed, at the onset of and after each rainstorm to ensure that these facilities are functioning properly at all times.					
	•	Measures should be taken to minimize the ingress of site drainage into excavations. If excavation of trenches in wet periods is necessary, they should be dug and backfilled in short sections wherever practicable. Water pumped out from foundation excavations should be discharged into storm drains via silt removal facilities.					
	•	If surface excavation works cannot be avoided during the wet season (April to September), temporarily exposed slope/soil surfaces should be covered by tarpaulin or other means, as far as practicable, and temporary access roads should be protected by crushed stone or gravel, as excavation proceeds. Interception channels should be provided (e.g. along the crest/edge of the excavation) to prevent storm runoff from washing across exposed soil surfaces. Arrangements should always be in place to ensure that adequate surface protection measures can be safely carried out well before the arrival of a rainstorm. Other measures that need to be implemented before, during and after rainstorms are summarized in ProPECC Note PN 1/94.					



EIA Ref.	EM&A Ref.	Recommended Mitigation Measures	Objectives of the Recommended Measure & Main Concerns to address	Who to implement the measure?	Location of the measure	When to implement the measure?	What requirements or standards for the measure to achieve?
		the erosive potential of surface water flows.					

All vehicles and plant should be cleaned before leaving a construction site to ensure no earth, mud, debris and the like is deposited by them on roads. An adequately designed and sited wheel washing facility should be provided at construction site exit where practicable. Wash-water should have sand and silt settled out and removed regularly to ensure the continued efficiency of the process. The section of access road leading to, and exiting from, the wheel-wash bay to the public road should be paved with sufficient backfall toward the wheel-wash bay to prevent vehicle tracking of soil and silty water to public roads and drains.

- Open stockpiles of construction materials or construction wastes on-site should be covered with tarpaulin or similar fabric during rainstorms. Measures should be taken to prevent the washing away of construction materials, soil, silt or debris into any drainage system.
- Manholes (including newly constructed ones) should be adequately covered and temporarily sealed so as to prevent silt, construction materials or debris being washed into the drainage system and stormwater runoff being directed into foul sewers.
- Precautions should be taken at any time of the year when rainstorms are likely. Actions should be taken when a rainstorm is imminent or forecasted and actions to be taken during or after rainstorms are summarized in Appendix A2 of ProPECC Note PN 1/94. Particular attention should be paid to the control of silty surface runoff during storm events, especially for areas located near steep slopes.
- Bentonite slurries used in piling or slurry walling should be reconditioned and reused wherever practicable. Temporary enclosed storage locations should be provided on-site for any unused bentonite that needs to be transported away after all the related construction activities are completed. The requirements in ProPECC Note PN 1/94 should be adhered to in the handling and disposal of bentonite slurries.

5.6.1.1	4.1	Good site practices for works within water gathering grounds	To minimize water	Contractor	Construction	Construction	ProPECC Note PN
		The following conditions should be complied, if there is any works to be	quality impacts to		Works Sites	Phase	1/94
		carried out within the water gathering grounds:	the water gathering		within the water		
		ganten ganten ganten ganten ganten	grounds		gathering		

255228/ENL/ENL/61/C December 2010



nvironmenta	al Monitc	pring and Audit Manual					
EIA Ref.	EM&A Ref.	Recommended Mitigation Measures	Objectives of the Recommended Measure & Main Concerns to address	Who to implement the measure?	Location of the measure	When to implement the measure?	What requirements or standards for th measure to achieve?
	•	Adequate measures should be implemented to ensure no pollution or siltation occurs to the catchwaters and catchments.			grounds		
	•	No earth, building materials, oil or fuel, soil, toxic materials or any materials that may possibly cause contamination to water gathering grounds are allowed to be stockpiled on site.					
	•	All surplus spoil should be removed from water gathering grounds as soon as possible.					
	•	Temporary drains with silt traps should be constructed at the site boundary before the commencement of any earthworks.					
	•	Regular cleaning of silt traps should be carried out to ensure proper operation at all time.					
	•	All excavated or filled surfaces which have the risk of erosion should always be protected form erosion.					
	•	Facilities for washing the wheels of vehicles before leaving the site should be provided.					
	•	Any construction plant which causes pollution to catchwaters or catchments due to the leakage of oil or fuel should be removed off site immediately.					
	-	No maintenance activities which may generate chemical wastes should be undertaken in the water gathering grounds. Vehicle maintenance should be confined to designated paved areas only and any spillages should be cleared up immediately using absorbents and waste oils should be collected in designated tanks prior to disposal off site. All storm water run-off from these areas should be discharged via oil/petrol separators and sand/silt removal traps.					
	•	Any soil contaminated with fuel leaked from plant should be removed off site and the voids arising from removal of contaminated soil should be replaced by suitable material approved by the Director of Water Supplies.					
	•	Provision of temporary toilet facilities and use of chemicals or insecticide of any kind are subject to the approval of the Director of Water Supplies.					

Drainage plans should be submitted for approval by the Director of



EIA Ref.	EM&A Ref.	Recommended Mitigation Measures	Objectives of the Recommended Measure	Who to implement the	Location of the measure	When to implement the	What requirements or standards for the measure to
	non		& Main Concerns to address	measure?	mououro	measure?	achieve?
		Water Supplies.					
		<ul> <li>An unimpeded access through the waterworks access road should always be maintained.</li> </ul>					
		<ul> <li>Earthworks near catchwaters or streamcourses should only be carried out in dry season between October and March,</li> </ul>					
		<ul> <li>Advance notice must be given before the commencement of works on site quoting WSD's approval letter reference.</li> </ul>					
5.6.1.2	4.1	Good site practices of general construction activities	To minimize water	Contractor	All construction	Construction	EIA Recommendation
	be collected, handled and disposed of pro nearby stormwater drain. Stockpiles of cen	Construction solid waste, debris and refuse generated on-site should be collected, handled and disposed of properly to avoid entering any nearby stormwater drain. Stockpiles of cement and other construction materials should be kept covered when not being used.	/ 		works sites	phase	
		Oils and fuels should only be stored in designated areas which have pollution prevention facilities. To prevent spillage of fuels and solvents to any nearby stormwater drain, all fuel tanks and storage areas should be provided with locks and be sited on sealed areas, within bunds of a capacity equal to 110% of the storage capacity of the largest tank. The bund should be drained of rainwater after a rain event.					
5.6.1.3	4.1	Sewage effluent from construction workforce	To minimize water	Contractor	All construction	Construction	EIA Recommendation
		Temporary sanitary facilities, such as portable chemical toilets, should be employed on-site where necessary to handle sewage from the workforce. A licensed contractor should be employed to provide appropriate and adequate portable toilets and be responsible for appropriate disposal and maintenance.	quality impacts		works sites with on-site sanitary facilities	phase	and Water Pollution Control Ordinance (WPCO)
5.6.1.4	4.1	Hydrogeological Impact	To minimize water	Contractor	Construction	Construction	EIA Recommendation
		Grout injection works would be conducted before blasting, for sealing a limited area around the tunnel with a grout of a suitable strength for controlling the potential groundwater inflows. The pre-injection grouting method would be supplemented by post-injection grouting where necessary to further enhance the groundwater inflow control. On-site treatment for the groundwater ingress pumped out would be required to remove any contamination by grouting materials before discharge off-site.			works sites of the drill and blast tunnel	phase	and WPCO
Water Qu	ality Impa	ct (Operation)					
		No mitigation measure is required.					



EIA Ref.	EM&A Ref.	Recommended Mitigation Measures	Objectives of the Recommended Measure & Main Concerns	Who to implement the	Location of the measure	When to implement the measure?	What requirements or standards for the measure to
			to address	measure?			achieve?
Sewage a	and Sewera	age Treatment Impact (Construction)					
6.7	5	The sewage generated by the on-site workforce should be collected in chemical toilets and disposed of off-site by a licensed waste collector.	To minimize water quality impacts	Contractor	All construction works sites with on-site sanitary facilities	Construction phase	EIA recommendation and WPCO
Sewage a	and Sewera	age Treatment Impact (Operation)					
6.6.3	5	Sewage generated by the BCP and Chuk Yuen Village Resite will be collected and treated by the proposed on-site sewage treatment facility using Membrane Bioreactor treatment with a portion of the treated wastewater reused for irrigation and flushing within the BCP.	To minimize water quality impacts	DSD	BCP	Operation phase	EIA recommendation and WPCO
6.5.3	5	Sewage generated from the Administration Building will be discharged to the existing local sewerage system.	To minimize water quality impacts	DSD	Administration Building	Operation phase	EIA recommendation and WPCO
Waste Ma	anagement	t Implication (Construction)					
7.6.1.1	6	Good Site Practices	To minimize	Contractor	Construction	Construction	EIA recommendation
		Adverse impacts related to waste management such as potential hazard, air, odour, noise, wastewater discharge and public transport as mentioned in section 3.4.7.2 (ii)(c) of the Study Brief are not expected to arise, provided that good site practices are strictly followed. Recommendations for good site practices during the construction activities include:	adverse environmental impact		works sites (general)	Phase	Waste Disposal Ordinance; Waste Disposal (Chemical Wastes) (General) Regulation; and ETWB TC(W) No. 19/2005,
		Nomination of an approved person, such as a site manager, to be responsible for good site practices, arrangements for collection and effective disposal to an appropriate facility, of all wastes generated at the site					Environmental Management on Construction Site
		<ul> <li>Training of site personnel in proper waste management and chemical handling procedures</li> </ul>					
		<ul> <li>Provision of sufficient waste disposal points and regular collection of waste</li> </ul>					
		<ul> <li>Dust suppression measures as required under the Air Pollution Control (Construction Dust) Regulation should be followed as far as practicable. Appropriate measures to minimise windblown litter and dust/odour during transportation of waste by covering trucks or in enclosed containers</li> </ul>					
		<ul> <li>General refuse shall be removed away immediately for disposal. As</li> </ul>					



EIA Ref.	EM&A Ref.	Recommended Mitigation Measures	Objectives of the Recommended Measure & Main Concerns to address	Who to implement the measure?	Location of the measure	When to implement the measure?	What requirements or standards for the measure to achieve?
	1	such odour is not anticipated to be an issue to distant sensitive receivers					
		<ul> <li>Provision of wheel washing facilities before the trucks leaving the works area so as to minimise dust introduction from public road</li> </ul>					
		<ul> <li>Covers and water spraying system should be provided for the stockpiled C&amp;D material to prevent dust impact or being washed away</li> </ul>					
		<ul> <li>Designate different locations for storage of C&amp;D material to enhance reuse</li> </ul>					
		<ul> <li>Well planned programme for transportation of C&amp;D material to lessen the off-site traffic impact. Well planned delivery programme for offsite disposal and imported filling material such that adverse noise impact from transporting of C&amp;D material is not anticipated</li> </ul>					
		<ul> <li>Site practices outlined in ProPECC PN 1/94 "Construction Site Drainage" should be adopted as far as practicable, such as cleaning and maintenance of drainage systems regularly</li> </ul>					
		<ul> <li>Provision of cover for the stockpile material, sand bag or earth bund as barrier to prevent material from washing away and entering the drains</li> </ul>					
.6.1.2		Waste Reduction Measures		Contractor	Construction works sites (General)	Construction Phase	EIA recommendation and Waste Disposal Ordinance
		Good management and control can prevent the generation of a significant amount of waste. Waste reduction is best achieved at the planning and design stage, as well as by ensuring the implementation of good site practices. Recommendations to achieve waste reduction include:					
		<ul> <li>Segregation and storage of different types of waste in different containers, skips or stockpiles to enhance reuse or recycling of materials and their proper disposal</li> </ul>					
		<ul> <li>Encourage collection of aluminium cans by providing separate labelled bins to enable this waste to be segregated from other general refuse generated by the work force</li> </ul>					
		<ul> <li>Proper storage and site practices to minimise the potential for damage or contamination of construction materials</li> </ul>					
		Plan and stock construction materials carefully to minimise amount					



EIA Ref.	EM&A Ref.	Recommended Mitigation Measures	Objectives of the Recommended Measure & Main Concerns to address	Who to implement the measure?	Location of the measure	When to implement the measure?	What requirements or standards for the measure to achieve?
		of waste generated and avoid unnecessary generation of waste					
		In addition to the above measures, specific mitigation measures are recommended below for the identified waste arising to minimise environmental impacts during handling, transportation and disposal of these wastes.					
7.6.1.3	6	<b>C&amp;D Materials</b> In order to minimise impacts resulting from collection and transportation of C&D material for off-site disposal, the excavated materials should be reused on-site as backfilling material as far as practicable. The surplus rock and other inert C&D material would be disposed of at the Government's Public Fill Reception Facilities (PFRFs) at Tuen Mun Area 38 for beneficial use by other projects in the HKSAR as the last resort. C&D waste generated from general site clearance and tree felling works would require disposal to the designated landfill site. Other mitigation requirements are listed below:	To minimize impacts resulting from C&D material	Contractor	Construction Works Sites (General)	Construction Phase	EIA recommendation; Waste Disposal Ordinance; and ETWB TCW No. 31/2004
		<ul> <li>A Waste Management Plan should be prepared and implemented in accordance with ETWB TC(W) No. 19/2005 Environmental Management on Construction Site; and</li> <li>In order to monitor the disposal of C&amp;D material and solid wastes at public filling facilities and landfills, and to control fly-tipping, a trip-ticket system (e.g. ETWB TCW No. 31/2004) should be included.</li> </ul>					
7.6.1.4	6	<b>General refuse</b> General refuse should be stored in enclosed bins or compaction units separated from other C&D material. A reputable waste collector is to be employed by the Contractor to remove general refuse from the site separately. Preferably an enclosed and covered area should be provided to reduce the occurrence of 'wind blown' litter.	To minimize impacts resulting from collection and transportation of general refuse for off-site disposal	Contractor	Construction works sites (General)	Construction phase	Waste Disposal Ordinance and Public Health and Municipal Services Ordinance - Public Cleansing and Prevention of Nuisances Regulation
7.6.1.5	6	<b>Chemical waste</b> If chemical wastes are produced at the construction site, the Contractor will be required to register with the EPD as a chemical waste producer and to follow the guidelines stated in the <i>Code of Practice on the</i> <i>Packaging, Labelling and Storage of Chemical Wastes.</i> Good quality containers compatible with the chemical wastes should be used, and incompatible chemicals should be stored separately. Appropriate labels should be securely attached on each chemical waste container indicating the corresponding chemical characteristics of the chemical	To minimize impacts resulting from collection and transportation of chemical waste for off-site disposal	Contractor	Construction works sites (General)	Construction phase	Waste Disposal (Chemical Waste) (General) Regulation and Code of Practice on the Packaging, Labelling and Storage of Chemical Wastes