

JOB NO.: TCS00310/06

REVISION No.: 2

DRAINAGE SERVICES DEPARTMENT (DSD)

CONTRACT NO.: DC/2005/02

CONSTRUCTION OF SEWERS, RISING MAINS & SEWAGE PUMPING STATION AT KAM TIN, NAM SANG WAI AND AU TAU IN YUEN LONG

MONTHLY ENVIRONMENTAL MONITORING & AUDIT (EM&A) REPORT FOR MARCH 2009 (NO. 36) (DESIGNATED ELEMENTS)

PREPARED FOR

LEADER CIVIL ENGINEERING CORPORATION LIMITED

Quality Index				
Date		Reference No.		
15 April 2009		TCS00310/06/600/R0813r1		
Prepared By	Reviewed By Ken Wong	Certified By David Yeung	Approved By TW Tam	Verified By Dr. Anne F Kerr
		92	Jam	detken
-	Deputy Environmental Team Leader	Environmental Team Leader	General Manager	Independent Environmental Checker

Rev. No.	Date	Remarks			
1	06 Apr 09	First Submission			
2	15 Apr 09	Response to IEC's comment received on 14 April 2009 via e-mail.			

This report has been prepared by Action-United Environmental Services & Consulting with all reasonable skill, care and diligence within the terms of the Agreement with the client, incorporating our General Terms and Conditions of Business and taking account of the resources devoted to it by agreement with the client. We disclaim any responsibility to the client and others in respect of any matters outside the scope of the above. This report is confidential to the client and we accept no responsibility of whatsoever nature to third parties to whom this report, or any part thereof, is made known. Any such party relies upon the report at their own risk.



EXECUTIVE SUMMARY

- ES01. Leader Civil Engineering Corporation Limited (the Contractor) has been awarded the DSD Contract DC/2005/02 Construction of Sewers, Rising Mains and Sewage Pumping Station at Kam Tin, Nam Sang Wai and Au Tau in Yuen Long (the Project). The Project requires an Environmental Monitoring and Audit (EM&A) program to be implemented by an Environmental Team (ET) throughout the contract period in compliance with the requirements as stated in the project Environmental Permit (EP-220/2005) and the Project's Updated EM&A (Designated Elements) Manual.
- ES02. This Monthly Environmental Monitoring and Audit (EM&A) Report for March 2009 (No. 36) present the environmental impact monitoring and audit (EM&A) program conducted from 01 to 31 March 2009 for the Designated Elements. The EM&A program in March 2009 were covered air quality, construction noise and waste management.

BREACH OF ACTION AND LIMIT (AL) LEVELS

ES03. Two Action Level exceedances for 24-Hour TSP monitoring were recorded at AM1 on 09 March 2009 and AM5 on 03 March 2009. Two Limit Level exceedances for 24-Hour TSP monitoring were recorded at AM7 on 02 March 2009 and AM5 on 14 March 2009. ET had liaison with the Contractor to conduct the investigation, only erect formwork, rebar fixing and extract sheet pile were undertaken. Dust suppression measures with water spraying were applied on-site and no dust complaint was received at the vicinity area. No further air quality exceedance was recorded in this reporting month.

COMPLAINT LOG

ES04. No environmental complaint was received in this reporting month.

NOTIFICATION OF ANY SUMMONS AND SUCCESSFUL PROSECUTION

ES05. There was no environmental summons or prosecution in this reporting month.

REPORTING CHANGES

ES06. There are no changes to be reported in this reporting month.

FUTURE KEY ISSUES

ES07. Construction activities to be undertaken in April 2009 include sheet piling, excavation, backfilling, concreting, pipe jacking and extract sheet pile at Kam Tin Pumping Station (P1); sheet piling, excavation, backfilling, concreting and extract sheet pile at Sha Po Pumping Station (P2); backfilling, concreting and extract sheet pile at Nam Sang Wai P/S(P3) and Pok Wai South Road (S5 & S6); sheet piling, excavation, pipe laying, backfilling, concreting and extract sheet pile at Nam Sang Wai Road (S4). Potential environmental impacts arising from the works include air quality, noise and water quality (particularly site runoff). Environmental mitigation measures will be properly implemented and maintained as per the Mitigation Implementation Schedule to ensure site environmental performance is acceptable.



TABLE OF CONTENTS

1.0	BASI	IC PROJECT INFORMATION1
2.0	ENV	IRONMENTAL STATUS3
3.0	SUM	MARY OF EM&A REQUIREMENTS4
4.0		LEMENTATION STATUS5
5.0		NITORING RESULTS6
6.0		ORT ON NON-COMPLIANCE (NC), COMPLAINTS, NOTIFICATIONS
0.0		
	OF S	UMMONS (NOS) AND SUCCESSFUL PROSECUTIONS11
7.0	OTH	ERS
LIST	OF T	<u>CABLES</u>
TABL	.е 2-1	WORK UNDERTAKEN IN THE REPORTING MONTH WITH ILLUSTRATIONS OF
		MITIGATION MEASURES
		DESCRIPTION OF THE MONITORING STATIONS
		SUMMARY OF EM&A REQUIREMENTS
		ACTION AND LIMIT LEVELS FOR AIR QUALITY
		ACTION AND LIMIT LEVELS FOR CONSTRUCTION NOISE
		STATUS OF ENVIRONMENTAL LICENSES AND PERMITS
		MONITORING EQUIPMENT USED IN IMPACT EM&A PROGRAM
TABL	LE 5-2	LOCATION OF AIR QUALITY AND CONSTRUCTION NOISE MONITORING
Tipr	n = 2	STATIONS/LOCATIONS SWANDARD ON A PROPERTY MONTEONING PROPERTY
		SUMMARY OF AIR QUALITY MONITORING RESULTS SUMMARY OF NOVEMBER MONITORING RESULTS
		SUMMARY OF NOISE MONITORING RESULTS AT NM3 SUMMARY OF NOISE MONITORING RESULTS AT NM4
		SUMMARY OF NOISE MONITORING RESULTS AT NM4 SUMMARY OF NOISE MONITORING RESULTS AT NM6
		SUMMARY OF NOISE MONITORING RESULTS AT NM7
		MONITORING SCHEDULE FOR THE NEXT REPORTING MONTH
		SUMMARY OF WASTE QUANTITIES FOR DISPOSAL
		SUMMARY OF WASTE QUANTITIES FOR REUSE/RECYCLING
TADL	<i>1</i> 2	SOMMAN OF Whole COMMITTED FOR RECOEMS
<u>LIST</u>	OF A	ANNEXES
ANNI	EX A	PROJECT SITE LAYOUT
ANNI	EX B	PROJECT ORGANIZATION AND MANAGEMENT STRUCTURE
ANNI	EX C	CONSTRUCTION PROGRAM
ANNI	$\mathbf{E}\mathbf{X}\mathbf{D}$	PHOTOGRAPHICAL RECORDS – NOISE BARRIER ON-SITES
ANNI	EX E	LOCATIONS OF MONITORING STATIONS
ANNI	EX F	EVENT AND ACTION PLAN
ANNI	EX G	MITIGATION IMPLEMENTATION SCHEDULE
ANNI		EQUIPMENT CALIBRATION CERTIFICATES
ANNI	EX I	METEOROLOGICAL DATA IN THE REPORTING MONTH
ANNI	EX J	GRAPHICAL PLOTS OF AIR QUALITY AND CONSTRUCTION NOISE MONITORING
		RESULTS
ANNI	$\mathbf{E}\mathbf{X}\mathbf{K}$	PROFORMA OF SITE INSPECTION AND IEC AUDIT IN THE REPORTING MONTH



1.0 BASIC PROJECT INFORMATION

- 1.01 Leader Civil Engineering Corporation Ltd (the Contractor) has been awarded the DSD Contract DC/2005/02 Construction of Sewers, Rising Mains and Sewage Pumping Station at Kam Tin, Nam Sang Wai and Au Tau in Yuen Long (the Project). The Project is part of the Yuen Long and Kam Tin Sewerage and Sewage Disposal (YLKTSSD) Scheme. A site layout map showing the site boundary and the work areas is shown in Annex A.
- 1.02 This **36th Monthly EM&A Report for March 2009 (No. 36)** (Designated Elements Construction Phase) summarizes the impact monitoring results and audit findings in the reporting month from **01 to 31 March 2009**.

PROJECT ORGANIZATION

1.03 The organization chart and lines of communication with respect to the on-site environmental management and monitoring program are shown in **Annex B**.

CONSTRUCTION PROGRAM OF THE REPORTING MONTH

1.04 A construction program showing the construction work undertaken in this reporting month was shown in **Annex C**. Environmental mitigation measures implemented are shown in **Table 2-1.**

MANAGEMENT STRUCTURE

1.05 The management structure of the Project is shown in **Annex B**.

CONSTRUCTION ACTIVITIES UNDERTAKEN IN THE REPORTING MONTH

1.06 The major construction activities undertaken during the reporting month under the Environmental Permit (EP-220/2005) were shown as follows:-

Kam Tin Pumping Station (P1)

- Excavation
- Concreting
- Pipe Jacking

Sha Po Pumping Station (P2)

- Sheet piling
- Excavation
- Backfilling
- Concreting

Nam Sang Wai Pumping Station (P3)

- Backfilling
- Concreting
- Extract sheet pile



Nam Sang Wai Road (S4)

- Sheet piling
- Excavation
- Pipe laying
- Backfilling
- Concreting
- Extract sheet pile

Pok Wai South Road (S5 and S6)

- Backfilling
- Concreting



2.0 ENVIRONMENTAL STATUS

WORK UNDERTAKEN IN THE REPORTING MONTH WITH ILLUSTRATIONS

2.01 A summary of the work undertaken in this reporting month with illustrations and environmental mitigation measures implemented is shown in **Table 2-1**.

Table 2-1 Work Undertaken in the Reporting Month with Illustrations of Mitigation Measures

Locations	Description of Construction Activities	Environmental Mitigation Measures	EM&A Ref.
P1 (Kam Tin Pumping Station)	Back fillingExtract sheet pileConcreting	P Erect 2.4m high noise barrier hoarding around the works area at P1, P2 and P3 P Remove dust and spray water at the construction access P Cover the stockpiles of dusty material properly P Spray water to all dusty materials immediately before loading and unloading	
P2 (Sha Po Pumping Station) and P3 (Nam Sang Wai Pumping Station	Back fillingConcreting	 Wash the wheels of vehicles before leaving the site Install and use power-operated cover at the dump trucks Spray water at the pavement breaking locations Spray the working area of excavation frequently Maximize the use of quiet PME on site Apply and obtain appropriate waste disposal licenses 	A5 A6 A7 A8 B1, B2 & F5 D1
S4 (Nam Sang Wai Road) and S5 & S6 (Pok Wai South Road)	 Sheet piling Excavation Pipe laying Backfilling Concreting Pipe jacking Extract sheet pile 	 Handle, store and dispose of chemical wastes as per relevant regulations Implement trip-ticket system for waste disposal Restrict open fires and provide fire fighting equipment in the works area Perform weekly inspection with ET and monthly audit with IEC 	D2, D3 & D4

2.02 Photographic records showing the implemented 2.4m high noise barrier at the pumping station (S3) are shown in **Annex D**.

PROJECT DRAWINGS

- 2.03 Drawings showing the work areas under EP-220/2005 and the locations of the designated monitoring stations are presented in **Annex E**.
- 2.04 There are four designated air quality (AM1, AM5, AM6 & AM7) and four noise monitoring stations (NM3, NM4, NM6 & NM7) under the project EP. Locations of the monitoring stations and description are summary in the Table 2-2.

Table 2-2 Description of the Monitoring Stations

Station ID	Nature of Premise	Site Work Description	Station Coordinates
AM1	Site Boundary in NSW		835829 N 822910 E
AM5	Site Boundary in FKH	Excavation;	835121 N 823515 E
AM6	Site Boundary in KT	Sheet piling;	833308 N 823987 E
AM7	Site Boundary in NSW	Backfilling;	836171 N 822586 E
NM3	Village House in NSW	Pipe laying;	835808 N 822817 E
NM4	Village House in NSW	Concreting; and	835282 N 822811 E
NM6	Village House in KT	Extract sheet pile	833288 N 823999 E
NM7	Village House in FKH		835121 N 823495 E

2.05 In this reporting month, the impact monitoring was carried out at four designated air stations and four noise monitoring locations in according to the monitoring schedule.



3.0 SUMMARY OF EM&A REQUIREMENTS

MONITORING PARAMETERS

- 3.01 Environmental monitoring and audit requirements are set out in the Updated EM&A Manual. Air quality and construction noise have been identified to be the key monitoring parameters during the impact phase for the construction of the project.
- 3.02 A summary of the impact EM&A requirements for air quality and construction noise as per the project Updated EM&A Manual are shown in **Table 3-1**.

Table 3-1 Summary of EM&A Requirements

Environmental Aspect	Monitoring Parameters
Air Quality	24-Hour TSP
Construction Noise	Leq 30min day time 07:00 to 19:00 (Supplementary L10 and L90 for reference.)

ENVIRONMENTAL QUALITY PERFORMANCE LIMITS

3.03 A summary of the Action/Limit (A/L) Levels for air quality and construction noise is shown in **Tables 3-2** and **3-3**.

Table 3-2 Action and Limit Levels for Air Quality

Monitoring Locations	Action Level (µg/m³)		Limit Level (µg/m³)	
Womtoring Locations	1-Hour TSP	24-Hour TSP	1-Hour TSP	24-Hour TSP
AM1	> 391	> 184	> 500	> 260
AM5	> 353	> 237	>500	> 260
AM6	> 329	> 183	> 500	> 260
AM7	> 383	> 204	> 500	> 260

Table 3-3 Action and Limit Levels for Construction Noise

Monitoring Period			d	Action Level	Limit Level
0700-1900	hours	on	normal	When one or more documented	> 75 dB(A)
weekdays				complaints are received	> /3 dB(A)

EVENT AND ACTION PLANS

3.04 An Event Action Plan for air quality and construction noise has been implemented for this project. Details of the Event Action Plan are presented in **Annex F**.

ENVIRONMENTAL MITIGATION MEASURES

3.05 The project EIA report has recommended environmental mitigation measures to minimize potential environmental impacts arising from the construction of the project. A full list of the mitigation measures is detailed in **Annex G**.

ENVIRONMENTAL REQUIREMENTS IN CONTRACT DOCUMENTS

3.06 The environmental requirements in the contract documents generally refer to the compliance of the requirements as stipulated in the project EP (EP-220/2005) and the updated EM&A Manual.



4.0 IMPLEMENTATION STATUS

- 4.01 The implementation status of environmental protection and pollution control/mitigation measures as recommended in the project EIA report are summarized in **Table 2-1** and the implementation schedule as shown in **Annex G**.
- 4.02 The status of permits, licenses, and/or notifications related to environmental protection under this Project during the reporting month is presented in **Table 4-1**.

Table 4-1 Status of Environmental Licenses and Permits

Items	Item Description	License/Permit Status
1	Environmental Permit No.: EP-220/2005	Issued in June 2005
2	Air Pollution Control (Construction Dust)	Notified EPD on 24 Dec 2005
3	Chemical Waste Producer Registration (No. 5213-528-L2544-08)	Registration on 27 Jan 2006
4	Water Pollution Control (Discharge License No. 1U434/1)	Issued on 08 May 2006
5	Account for Disposal of Construction Waste No. 5004959	Registration on 27 Dec 2005



5.0 MONITORING RESULTS

MONITORING METHODOLOGY OF AIR QUALITY MONITORING

- 5.01 The 24-Hour TSP monitoring was carried out by a High Volume Air Sampler (HVAS) in compliance with the updated EM&A Manual. The HVAS employed complied with the PS specifications including.
 - Power supply of 220v/50 Hz for 24-Hour continuous operation;
 - 0.6-1.7m³/min (20-60 SCFM) adjustable flow rate;
 - A 7-day mechanical timer for 24-Hour operation;
 - An elapsed time indicator with ± 2 minutes accuracy for 24-Hour operation;
 - Minimum exposed area of 63in²;
 - Flow control accuracy of $\pm 2.5\%$ deviation over 24-Hour operation;
 - An anodized aluminum shelter to protect the filter and sampler;
 - A motor speed-voltage control to control mass flow rate with accuracy of ±2.5% deviation over 24-Hour sampling period;
 - Provision of a flow recorder for continuous monitoring;
 - Provision of a peaked roof inlet;
 - Incorporation with a manometer; and
 - An 8"x10" stainless steel filter holder to hold, seal and easy to change the filter paper.
- 5.02 The filter papers used in 24-Hour TSP monitoring were of size 8"x10" and provided by a local HOKLAS-accredited laboratory, ALS Techichem Pty (HK) Limited (HOKLAS No. 66). The filters papers after measurements were returned to the laboratory for the required treatment and analysis. The validation of all monitoring practices and data were following the in-house QA/QC procedures. Blank filters samples were collected and delivered to the HOKLAS-accredited laboratory for QA/QC check.
- 5.03 The meteorological information in this reporting month was obtained from Lau Fau Shan Station of the Hong Kong Observatory (HKO).

METHODOLOGY FOR CONSTRUCTION NOISE MONITORING

- 5.04 Noise measurements were taken in terms of the A-weighted equivalent sound pressure level (Leq) measured in decibels (dB). Supplementary statistical results (L_{10} and L_{90}) were also obtained for reference.
- 5.05 Hand-held sound level meters and associated acoustical calibrators in compliance with the International Electrotechnical Commission (IEC) Publication 651:1979 (Type 1) and 804:1985 (Type 1) specifications were used for taking the baseline noise measurements.
- 5.06 Windshield was fitted in all measurements. All noise measurements were made with the meter set to FAST response and on the A-weighted equivalent continuous sound pressure level (Leq).
- 5.07 No noise measurement was made in the presence of fog, rain, wind with a steady speed exceeding 5m/s or wind with gusts exceeding 10m/s.



LABORATORY AND MONITORING EQUIPMENT USED

- 5.08 A local HOKLAS-accredited laboratory, ALS Technichem (HK) Pty Ltd (HOKLAS No. 66), is responsible for the analytical testing of the 24-Hour TSP filter papers.
- 5.09 Monitoring equipment used in the impact EM&A program is presented in Table 5-1.

Table 5-1 Monitoring Equipment Used in Impact EM&A Program

Env. Aspect	Parameters	Monitoring Equipment		
Air Quality	24-Hour TSP	Greasby Anderson GMWS2310 High Volume Air Sampler		
Noise		B&K Sound Level Meter (Type 2238) and Acoustics Calibrator (Type 4231)		

EQUIPMENT CALIBRATION

- 5.10 Initial calibration of the HVAS was performed upon installation and thereafter at a six month intervals in accordance with the manufacturer's instruction using the NIST-certified standard calibrator (Tisch Calibration Kit Model TE-5025A). The calibration data are properly documented and the records are maintained by ET for future reference. HVAS of AM1 and AM7 was required calibration in this reporting month, no monitoring equipment required to calibrate in next reporting month. Updated calibration certificate and schedule is shown in **Annex H**.
- 5.11 The sound level meters were calibrated using an acoustical calibrator prior to and after measurements. The meters are regularly calibrated in accordance with the manufacturer's instructions. Prior to and following each noise measurement, the accuracy of the sound level meter was checked using an acoustical calibrator generating a known sound pressure level at a known frequency. Measurements were considered valid only if the calibration levels before and after the noise measurement agree to within 1.0 dB.
- 5.12 Calibration certificates of the sound level meters will provide depend on the annual calibration had undertaken.

PARAMETERS MONITORED

5.13 The environmental parameters monitoring in this reporting month were compliance with the monitoring requirements as in **Table 3-1**.

MONITORING LOCATIONS

5.14 There are four designated air quality and four noise monitoring stations under the project EP. For this reporting month, monitoring was carried out at four designated air (AM1, AM5, AM6 & AM7) and four noise (NM3, NM4, NM6 & NM7) monitoring stations. The locations of the designated monitoring stations are shown in Table 5-2 and geographically in Annex E.

Table 5-2 Location of Air Quality and Construction Noise Monitoring Stations/Locations

Air Quality (4 Stations)	
AM1	Worksite boundary facing scattered house in Nam Sang Wai
AM5	Worksite boundary facing Fung Kat Heung
AM6	Worksite boundary facing scattered near Route 3
AM7	Worksite boundary facing scattered house in Nam Sang Wai
Construction Noise (4 Lo	ocations)
NM3	Village House in Nam Sang Wai
NM4	Village House in Nam Sang Wai
NM6	Scattered House near Route 3
NM7	Fung Kat Heung



MONITORING FREQUENCY AND PERIOD

- 5.15 The impact 24-Hour TSP monitoring was conducted at the designated stations once every 6 days in compliance with the updated EM&A Manual. In this reporting month, 20 monitoring events of 24-Hour TSP monitoring were conducted.
- 5.16 The impact noise monitoring was conducted at the designated stations once every 6 normal working days in compliance with the updated EM&A Manual. Total of 20 monitoring events were carried out in this reporting month.

MONITORING RESULTS AND SCHEDULE

- 5.17 Monitoring results in this reporting month for air quality and construction noise were summarized at **Tables 5-3 to 5-7**.
- 5.18 Two Action Level exceedances for 24-Hour TSP monitoring were recorded at AM1 on 09 March 2009 and AM5 on 03 March 2009. Two Limit Level exceedances for 24-Hour TSP monitoring were recorded at AM7 on 02 March 2009 and AM5 on 14 March 2009. ET had liaison with the Contractor to conduct the investigation, only erect formwork, rebar fixing and extract sheet pile were undertaken. Dust suppression measures with water spraying were applied on-site and no dust complaint was received at the vicinity area. No further air quality exceedance was recorded in this reporting month.
- 5.19 Power failures were recorded at AM1 on 03 March 2009 and AM6 on 03, 09 and 26 March 2009. Makeup monitoring had been arranged to undertaken upon the power supply reinstate.

Table 5-3 Summary of Air Quality Monitoring Results

Date		24-Hour TSP (μg/m³)				
Date	AM1	AM5	AM6	AM7		
3-Mar-09	4 (04-Mar-09)	251	24 (4-Mar-09)	284 (02-Mar-09)		
9-Mar-09	196	159	61 (10-Mar-09)	61		
14-Mar-09	103	<u>347</u>	130	97		
20-Mar-09	88	110	65	79		
26-Mar-09	45	135	65 (27-Mar-09)	64		
Average (Range)	87 (4-196)	200 (110-347)	69 (24-130)	117 (61-284)		
Action / Limit	> 184 / >260	> 237 / >260	> 183 / >260	> 204 / >260		

Note: All 24-Hour TSP monitoring were preset to start at 00:00 on each monitoring date. Bold and italic is exceed the Action Level.

Bold and underline is exceed the Limit Level.

5.20 No construction noise complaint (Action Level) was received and no construction noise monitoring above the Limit Level was recorded in this reporting month.

Table 5-4 Summary of Noise Monitoring Results at NM3

Date	Start Time	1st Leq5	2nd Leq5	3rd Leq5	4th Leq5	5th Leq5	6th Leq5	Leq30	Corrected* Leq30
04-Mar-09	10:26	54.9	60.4	63.2 59.3		61.2	58.7	60.3	63.3
10-Mar-09	09:55	47.5	50.9	55.4	57.9	53.2	50.3	53.9	56.9
16-Mar-09	09:42	48.9	50.1 49.2		49.3	51.7	50.9	50.1	53.1
21-Mar-09	09:40	49.3	48.2	50.7	51.9	48.4	50.9	50.1	53.1
27-Mar-09	10:15	50.9	54.8	56.7	50.3	49.7	51.4	53.1	56.1
Limit Le	evel								75

Note: * A façade correction of +3 dB(A) has been added according to acoustical principles and EPD guidelines.



Table 5-5 Summary of Noise Monitoring Results at NM4

Date	Start Time	1st Leq5	2nd Leq5	3rd Leq5	4th Leq5	5th Leq5	6th Leq5	Leq30	Corrected* Leq30
4-Mar-09	11:15	59.9	62.3	63.4 64.9		60.1	59.8	62.2	65.2
10-Mar-09	10:42	61.2	60.9	57.3	56.2	59.1	61.3	59.7	62.7
16-Mar-09	10:31	58.2	61.7	63.4	57.4	56.9	58.7	60.1	63.1
21-Mar-09	-Mar-09 10:13		62.5	61.7	60.4	58.9	58.7	60.6	63.6
27-Mar-09	11:00	59.7	61.2	63.3	58.2 58.9		60.8	60.7	63.7
Limit Level									75

Note: * A façade correction of +3 dB(A) has been added according to acoustical principles and EPD guidelines.

Table 5-6 Summary of Noise Monitoring Results at NM6

Date	Start Time	1st Leq5	2nd Leq5	3rd Leq5	4th Leq5	5th Leq5	6th Leq5	Leq30	Corrected* Leq30
04-Mar-09	11:30	61.2	59.1	58.2	59.3	60.6	58.3	59.6	
10-Mar-09	11:28	56.3	58.3	64.7	63.6	64.5	59.4	62.2	No
16-Mar-09	11:28	57.8	56.9	55.8	55.5	56.2	56.9	56.6	Correction
21-Mar-09	11:30	56.6	55.3	55.9	55.1	55.5	55.6	55.7	Required
27-Mar-09	11:29	56.3	55.6	57.2	56.7	56.2	56.3	56.4	
Limit Level									75

Note: * Noise monitoring was undertaken at the façade, correction was not necessary.

Table 5-7 Summary of Noise Monitoring Results at NM7

Date	Start Time	1st Leq5	2nd Leq5	3rd Leq5	4th Leq5	5th Leq5	6th Leq5	Leq30	Corrected* Leq30
4-Mar-09	09:34	63.4	60.9	62.3	59.7	61.3	58.9	61.3	
10-Mar-09	09:08	56.2	55.1	55.8	56.7	58.2	55.9	56.4	No
16-Mar-09	09:00	56.4	56.9	55.5	58.7	60.2	61.3	58.7	Correction
21-Mar-09	09:00	56.2	58.3	60.9	62.7	63.5	60.9	61.1	Required
27-Mar-09	09:22	54.2	55.7	55.1	53.1	54.5	56.7	55.0	
Limit Le	evel								75

Note: * Noise monitoring was undertaken at the façade, correction was not necessary.



5.21 The tentative monitoring schedule for the coming month (**April 2009**) is shown in **Table 5-8**.

Table 5-8 Tentative Schedule of Monitoring for Next Reporting Month

Da	ate	Air Quality	Construction Noise
1-Apr-09	Wed	✓	
2-Apr-09	Thu		✓
3-Apr-09	Fri		
4-Apr-09	Sat		
5-Apr-09	Sun		
6-Apr-09	Mon		
7-Apr-09	Tue		
8-Apr-09	Wed	✓	
9-Apr-09	Thu		✓
10-Apr-09	Fri		
11-Apr-09	Sat		
12-Apr-09	Sun		
13-Apr-09	Mon		
14-Apr-09	Tue		
15-Apr-09	Wed		
16-Apr-09	Thu		
17-Apr-09	Fri	✓	
18-Apr-09	Sat		✓
19-Apr-09	Sun		
20-Apr-09	Mon		
21-Apr-09	Tue		
22-Apr-09	Wed		
23-Apr-09	Thu	✓	
24-Apr-09	Fri		✓
25-Apr-09	Sat		
26-Apr-09	Sun		
27-Apr-09	Mon		
28-Apr-09	Tue		
29-Apr-09	Wed	✓	
30-Apr-09	Thu		✓

✓	Monitoring Day
	Sunday or Public Holiday

WEATHER CONDITIONS DURING THE MONITORING MONTH

5.22 The meteorological data during the monitoring date are summarized in **Annex I**.

GRAPHICAL PLOTS OF TRENDS OF MONITORED PARAMETERS

5.23 The graphical plots of air quality and construction noise monitoring data are presented in **Annex J**.

WEATHER CONDITIONS THAT AFFECT THE MONITORING RESULTS

5.24 The weather conditions during monitoring were considered acceptable for monitoring activities and did not have significant impact on the monitoring results obtained.

OTHER FACTORS INFLUENCING THE MONITORING RESULTS

5.25 There were no other noticeable external factors generally affecting the monitoring results in this reporting month.

QA/QC RESULTS AND DETECTION LIMITS

5.26 Not applicable.



6.0 REPORT ON NON-COMPLIANCE (NC), COMPLAINTS, NOTIFICATIONS OF SUMMONS (NoS) AND SUCCESSFUL PROSECUTIONS

RECORD OF NON-COMPLIANCE OF ACTION AND LIMIT LEVELS

- 6.01 Two Action Level exceedances for 24-Hour TSP monitoring were recorded at AM1 on 09 March 2009 and AM5 on 03 March 2009. Two Limit Level exceedances for 24-Hour TSP monitoring were recorded at AM7 on 03 March 2009 and AM5 on 14 March 2009. ET had liaison with the Contractor to conduct the investigation, only erect formwork, rebar fixing and extract sheet pile were undertaken. Dust suppression measures with water spraying were applied on-site and no dust complaint was received at the vicinity area. No further air quality exceedance was recorded in this reporting month.
- 6.02 No construction noise complaint (Action Level) or monitoring noise level exceed the Limit Level [75dB(A)] was recorded in this reporting month.

RECORD OF ENVIRONMENTAL COMPLAINTS RECEIVED

6.03 There was no environmental complaint received in this reporting month.

RECORD OF NOTIFICATIONS OF SUMMONS AND SUCCESSFUL PROSECUTION

6.04 There was no notification of summons or prosecution received in this reporting month.

REVIEW OF REASONS FOR AND IMPLICATIONS OF NC, COMPLAINTS AND NOS

6.05 No complaints or NoS was received in this reporting month.

DESCRIPTION OF FOLLOW-UP ACTIONS TAKEN

6.06 As mention in Section 6.05, no NC, complaints or NoS was received in this reporting month. Therefore, no follow-up action was needed to undertake. The Contractor was reminded to implement the environmental mitigation measures as present in **Table 2-1** as necessary.



7.0 OTHERS

FUTURE KEY ISSUES

7.01 Construction activities to be undertaken in **April 2009** include sheet piling, excavation, backfilling, concreting, pipe jacking and extract sheet pile at Kam Tin Pumping Station (P1); sheet piling, excavation, backfilling, concreting and extract sheet pile at Sha Po Pumping Station (P2); backfilling, concreting and extract sheet pile at Nam Sang Wai P/S(P3) and Pok Wai South Road (S5 & S6); sheet piling, excavation, pipe laying, backfilling, concreting and extract sheet pile at Nam Sang Wai Road (S4). Potential environmental impacts arising from the works include air quality, noise and water quality (particularly site runoff). Environmental mitigation measures will be properly implemented and maintained as per the Mitigation Implementation Schedule to ensure site environmental performance is acceptable.

SOLID AND LIQUID WASTE MANAGEMENT STATUS

7.02 The quantities of waste for disposal or reuse in this reporting month are summarized in **Tables 7-1** and **7-2**.

	- 1, ms to & mining	
Type of Waste	Quantity	Disposal Location
C&D Materials (Inert) (tons) – Disposed	1.078	Tuen Mun 38 Fill Bank
C&D Materials (Inert) (tons) – Reused	0	DSD Contract DC/2005/02
C&D Materials (Non-Inert) (tons)	0	NA
Chemical Waste (Litres)	1.2	NA
General Refuse (tons)	0.081	Refuse Collector

Table 7-1 Summary of Waste Quantities for Disposal

Table 7-2	Summary of	of Waste (Ouantities	for	Reuse/Recycling	g
Table /-∠	Summary (or waste t	Juanuues	IOI .	Reuse/1	Xecyciii i

Type of Waste	Quantity	Disposal Location
Metals for Recycling (kg)	12.7	NA
Paper for Recycling (kg)	0	NA
Plastics for Recycling (kg)	0	NA

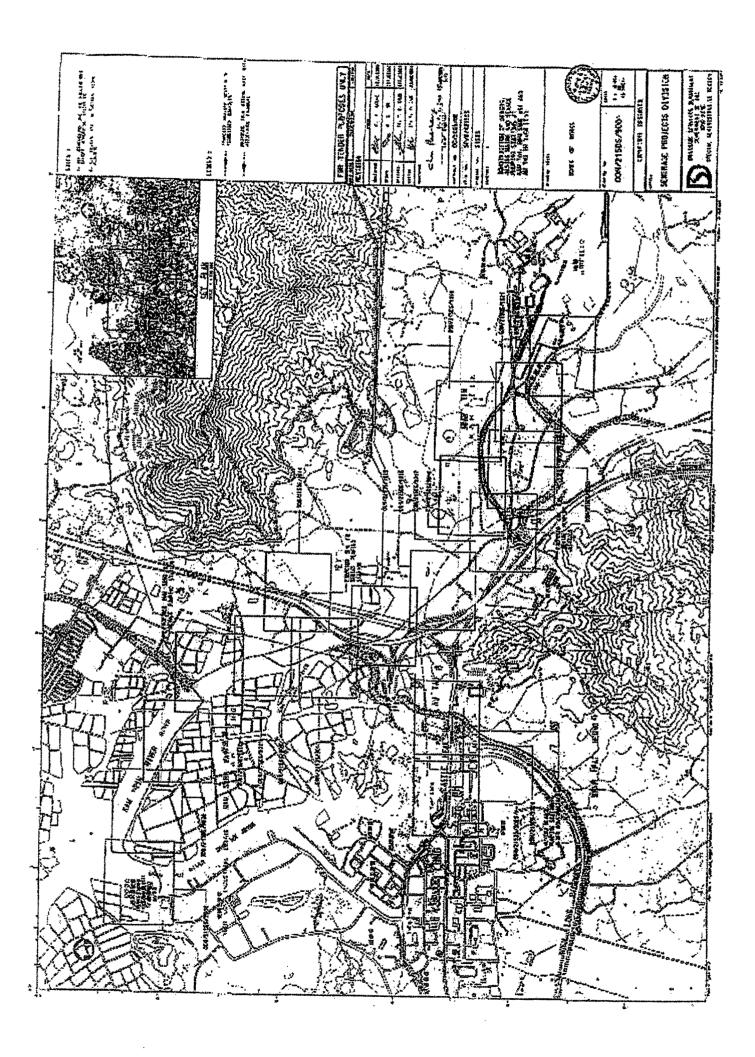
7.03 There was no site effluent discharged but an estimated volume of less than 50m³ of surface runoff was discharged in the reporting month. The sampling of effluent had been carried out by the Contractor in compliance with the Discharge License (No.1U434/1) requirement in the reporting month.

SUBMISSION OF PROFORMA

- 7.04 Representatives of the Engineer, the Contractor and ET carried out regular weekly site inspection on 03, 10, 17 and 24 March 2009 to evaluate the site environmental performance. No non-compliance was found in this reporting month. Five observations were recorded from the ET weekly site inspections. The monthly IEC site audit for March 2009 was undertaken on 24 March 2009. No non-compliance and three observations were indicated by IEC.
- 7.05 Proforma of the weekly ET site inspection activities and monthly joint IEC site audit are presented in **Annex K**.



ANNEX A PROJECT SITE LAYOUT

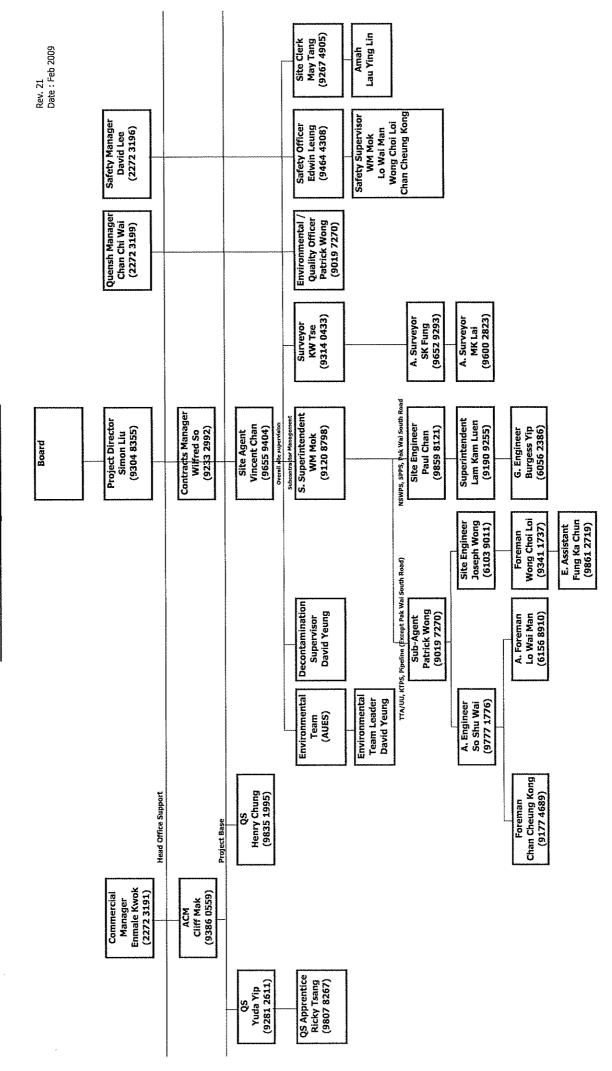




ANNEX B


PROJECT ORGANIZATION AND MANAGEMENT STRUCTURE


Construction of Sewers, Rising Mains and Sewage Pumping Station at Kam Tin Nam Sang Wai and Au Tau in Yuen Long Contractor's Site Organization Chart DSD Contract No. DC/2005/02

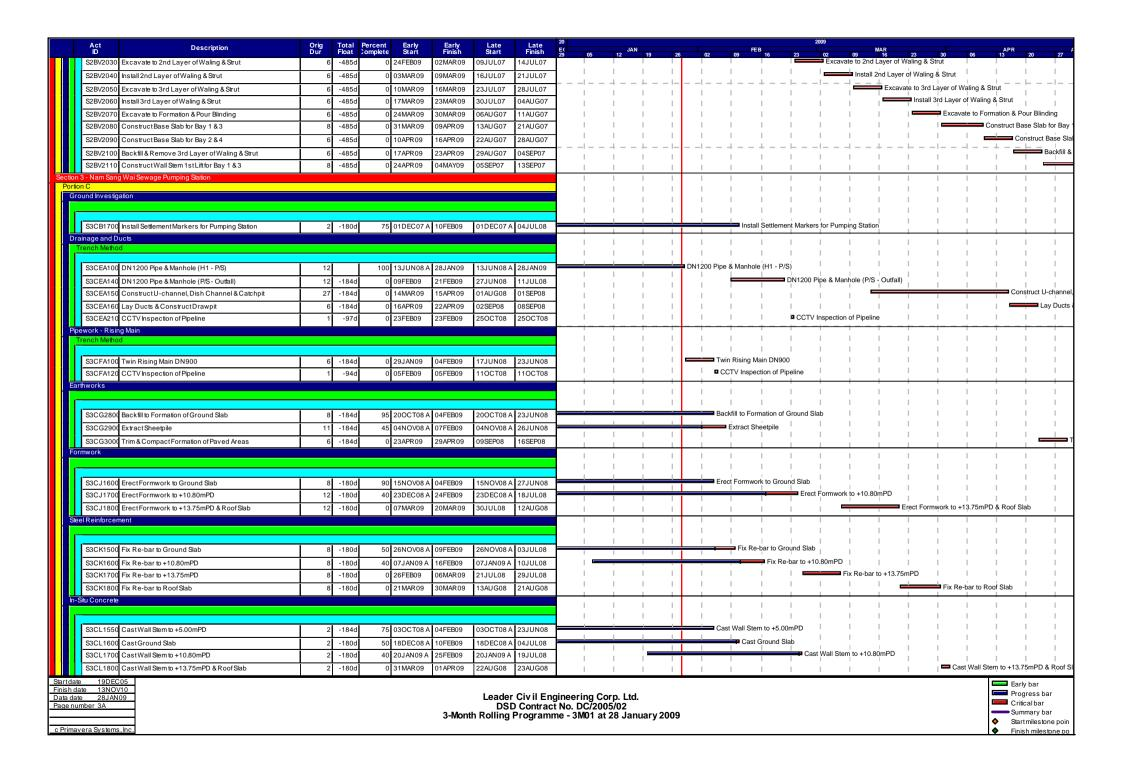





ANNEX C CONSTRUCTION PROGRAM









Act ID	Description	Orig Dur	Total P	ercent Ear	rly Ear art Fini	rly ish	Late La Start Fir	ate ish	105	JAN 10	20	- 02		₹B	22	2009	100	MAR 16	23	30	06 40	PR 20	
	ply Anticorrosion Concrete Coating System	24		0 04MA			JUL08 27AU	20	03	19	26	02	09	10	23	UZ	09	10	20	Apply A	Anticorrosion	Concrete Co	oat
S3CL2100 Co	nstructBoundary Wall	17	-184d	0 23FEE	309 13MA	R09 12J	JUL08 31JU	L08				!		T	_	-	c	onstruct Bo	oundary \	Vall	T		
technical works				_	<u> </u>						- 1		-		1	 	1			1			_
									i i	İ	Ī	i	Ī	İ	I	I	Ī	1 1		1		i	
	nitoring of Instruments	787	-94d	98 06APF	R06 A 19FE	309 06 <i>F</i>	APR 06 A 2500	T08		_		_		M	onitoring o	f Instrume	ents						
shings									iii	i	i	i	i	i	i	i	i					- 1	
									1 1	- 1	- 1	I	I	I	1	1	I	1 1		1	1	1	
	ply Internal Finishes	45		0 10APF			SEP08 25O0		1 1				1	-	1	1	1			·		A I . D f	-
	ply Roof Finishes	10	-139d	0 02APF	R09 14APF	R09 150	OCT08 2500	T08			- 1				-	-	-					Apply Roof	-
ting									1 1	1	- 1	1	I	1	1	1	1	1 1		1 1	I I	1	
0000400d B	To Control To Prince Main Philosophia	1 40		مامود	200 14055	Land	DOTOS LOSOS	Too	1 1	1	1		<u> </u>	l —— Dr	occuro To	eting to Ti	∣ win Rising N	Main DNO0	0			- 1	
	essure Testing to Twin Rising Main DN900	12		0 06FEE			OCT08 2500		- 1	i	i	i				Sung to 1	will Kisilig i						
	atertightness of Structure - Grid D-E	40		0 18MA 0 18MA			AUG08 30SE AUG08 30SE		1 1	1	- 1	1	1	1	1	1	1						_
cellaneous	aerighness of 3il detare - Ghd F-G	40	-176d	U TOWA	R09 05MA	1109 147	AUG08 30SE	FU0					-	+				-					=
											-		ı	i	i	i	i				. I		
\$3CT1000 loos	tall Doors, Louvres & Folding doors	30	-180d	0 17APF	R09 22MA	yna Inec	SEP08 15O0	T08	1 1	1	1	ı	1	1	1	1	1	1 1		1			_
S3CT1000 Ins		12		0 17APF			APR09 11MA		1 1	1	- !	!	1	1	1	1	1			1 1	I I		=
S3CT1300 Plui		24		0 17APF			APR09 25MA		1 1	1	-		1	1	I	1	1			1 1	 	_	=
	ctrical and Mechanical Installations	24		0 17APF			APR09 25MA		iii	i	i	i	i	i	i	i	í			i			-
	tall FRP Water Storage Tanks	12		0 17APF			APR09 11MA		1 1	1	- 1	I	I	1	1	1	1			1	1		=
	lin Portion D, F, G, H, I			·										+									-
n D inage and Ducts									iii	i	i	i	i	1	i	i	i			1		1	
rench Method									1 1	1	- 1	I	I	1	1	1	I	1 1		1	1	1	
		1						100	1 1	I	I	I	I	I	I	1	I			1	I I		
S4DEA100 DN ework - Rising Ma	I1200 Pipe & Manhole (G1-Treatment Plant)	60	-6d	40 31MA	R08 A 01JU	N09 31N	MAR 08 A 23MA	Y09			- 1					i	1						-
rench Method	Can T								i i	i	Ī	i	i	i i	Ī	Ī	i .	i i		i i	i i	i	
SADEMAND Turi	in Rising Main DN900 (ChA1850- WOIC1)	101	-15d	55 15DE	C06 A 12JU	NOO 1155	DEC 06 A 25MA	V00	1 1	I	I	I	I	1	1		I			1	l I		_
	in Rising Main DN900 (ChA2095 - ChA2215)	148		55 20DE			DEC07 A 30MA		1 1	1		1	-	-				-		1		Twin Ri	is
	TV Inspection of Pipeline	5	-1d	20 16AU			AUG08 A 11MA																_
renchless Metho										-	- :	-	-	-	-	+	+				-	-	-
oup Eput do		1 00		ما مو ده	loo Louis	Dog Loui	EEDOO LOOM	Dag								Cor	nstruct WOI	 C1					
S4DFB110 Co		30		0 29JAN			FEB09 30MA		i i	i	i	- 1	1	1	I	1	CCTV Ins	1 1	Pinalina	i i		i	
technical works	TV Inspection of Pipeline	3	53d	0 05MA	R09 07MA	RU9 U81	MAY09 11MA	1109						_	-	+Ξ	CCTVIIIS	pection of r	ipeline				-
nooninoar works											-		ı	-	1	1	1						
C4D D4 ood Ma	a ita sin a sel la atronaca de	1 000	L 64-I	0.41.0011.0	V06 A 12MA	Doo Look	NOV06 A 25MA	V00								<u>. </u>	Mo	nitoring of I	netrumo	nte	i	i i	
1.F	nitoring of Instruments	602	61d	94 02110	VUO A IZIVIA	KU9 021	10 V00 A 25 IVIA	1109		-	-	-	_		-			- Intolling of		-			_
und Investigation	n								1 1	I	- !	!	1	-	1	1	1					1	
											i i		i	i						1	 		
S4FB1500 Inst	tall Settlement Markers	698	63d	95 27APF	R06 A 10MA	R09 27	APR 06 A 25MA	Y09					_	_	-		Install	Settlemen	t Markers	s	l I	i i	
inage and Ducts	3									1	- !	!	!		1		1						-
rench Method										1	-		1		1	I	1				 		
S4FEA100 DN	1900 Pipe & Manhole (H8 - H7) 1st Stage	53	-77d	0 31MA	R09 03JU	N09 24	DEC08 02MA	R09	i i	i	i	i	i	i	i	i	Í					:_	_
renchless Metho	od	30		-1	1220	1- 1- 1- 1- 1- 1- 1- 1- 1- 1- 1- 1- 1- 1	1*=***			1	- 1	1			1								-
				'						I		 		I Maritir		1	1					1	
S4FEB104 Col	nstructManhole H2 & H1	27	84d	65 27SEF	08 A 07FEE	309 279	SEP08 A 19MA	Y09					- Construc	ct Manhole	H2 & H1	I	1	1 1	1	1	1		_
te 13NOV10										. 144												Early bar Progress	
mber 4A						L	Leager Civi DSD Cor	ı ⊑ngır ıtract N	eering Corp o. DC/2005/	o. Ltd. 02												Criticalba	ar
					3-1	Month R			- 3M01 at 28		2009											Summary Start miles	
	1																				V	Finish mile	. es







	Act Description			Orig	Total	Percent	Farly	Farly	Late	Late	20									:	2009								
		ID.	Description	Orig Dur	Total Float	omplete	Early Start	Early Finish	Late Start	Late Finish	E(29	05	J# 12	19	26	02	2	FE 09	B 16	23	02		MAR 16	23	30	06	APR 13	20	27
	į,	S7KEA110	DN600 Pipe & Manhole (M2 - M3) Stage 2	35	-316d	0	29JAN09	10MAR 09	03JAN08	15FEB08												DN6	00 Pipe 8	& Manhole	M2 - M3) :	Stage 2	1	1	
	1	S7KEA16	DN900 Pipe & Manhole (M11 - M12) Stage 2	54	-286d	90	20AUG08 A	03FEB09	20AUG08	15FEB08	_					_	DN900	Pipe & I	Manhole (f	M11 - M12	2) Stage 2		1	1	1	I	I	1	1
	-	S7KEA210	CCTV Inspection of Pipeline	5	-316d	30	16AUG08 A	14MAR 09	16AUG08	20FEB08			_									+-	■ CCTV II	nspection o	f Pipeline	1	1	1	
	Tre	nchless I	Method									-		-	-:-				-	:		-	-	-	-		-	-	-
																	- 1		1						-	1	1		
	Ţ	S7KEB130	CCTV Inspection of Pipeline	2	-278d	30	16AUG08 A	29JAN09	16AUG08	20FEB08	_				-	CCTV	Inspect	ion of Pi	eline						1				- 1
R	Road	s and Pav	rings	<u> </u>															-	-									_
												1				- 1					1					i	i		1
	١.							•					i		i		- ^					i	i	i	i	i	i	i	i
			Concrete Footpath from M14 to M16a	18	-282d	70	25OCT08 A	03FEB09	25OCT08	20FEB08		1		1			Concre	te Footp	ath from N	/114 to M1	Ба								
			ation and Protection of Trees									i	i	i	i	i	i		i	i	i	i	i	i	i	I	I	i	1
	Portic		tworks and Establishment Works									1	1	1	-1	1	- 1		1	1	1	1	1	1	1	I	I	1	1
l i	anus	scape 30	WOLKS AND ESTADISTIMENT WOLKS									1	1	1	-1	1	- 1		I .	I	1	1	1	1	1	1	1	1	1
												1	1	1	-1	1	- 1		1	I	I	1	1	1	1	1	1	1	1
	Ī	S8QR110	Preservation & Protection of Preserved Trees	744	-21d	84	29JUL06 A	19JUN09	29JUL06 A	25MAY09	_	-	-	-	-	_	_							_	_	-	-		_
Deco	ntam	nination W	orks												1				1	1	1	1	1	1	1	T	T	T	1
Por	tion I	Н										1	1	1	-1	1			1	I	1	1	1	1	1	I	1	1	1
C)есо	ntaminatio	n									1	1	1	-1	- 1			1	I	1	1		I	1	I	1	1	1
												1	1	1	-1	- 1	- 1		I	I	I	1	1	I	1	I	I	I	1
	۱-	201111400	Decontamination Works	40	CO-1	I 0I	225500	LOO ADDOO	Localivoo	Loouu.oo	-	1	1	1	- 1	- 1			1		I	1	I	I	1	I	1	Decont	taminat
	ì	59HU100	Decontamination works	48	60d	0	23FEB09	20APR09	06MAY09	02JUL09		1	- 1		-				1							T	I	T Decom	.amillali

 Startdate
 19DEC05

 Finish date
 13NOV10

 Data date
 28JAN09

 Page number
 8A
 c Primavera Systems, Inc.

Leader Civ il Engineering Corp. Ltd. DSD Contract No. DC/2005/02 3-Month Rolling Programme - 3M01 at 28 January 2009

Early bar
Progress bar
Critical bar
Summary bar
Start miles tone poin

Finish milestone po



ANNEX D

PHOTOGRAPHICAL RECORDS – NOISE BARRIER ON-SITE






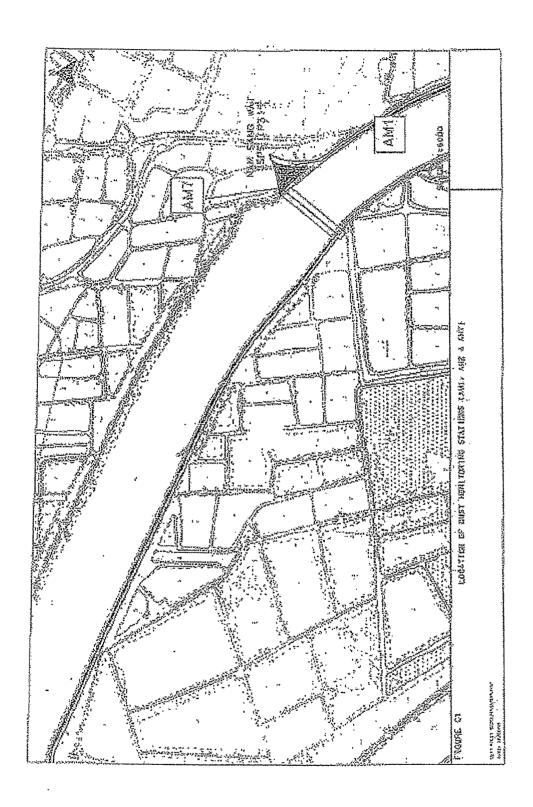


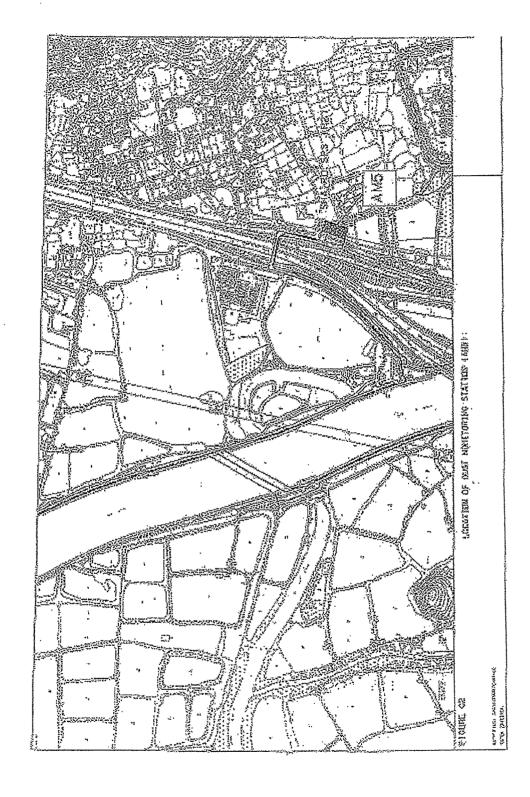






ANNEX E LOCATIONS OF MONITORING STATIONS

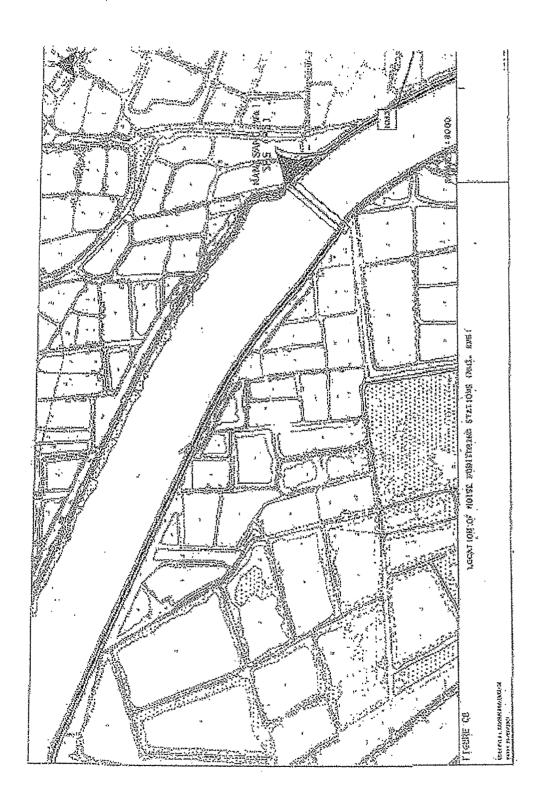


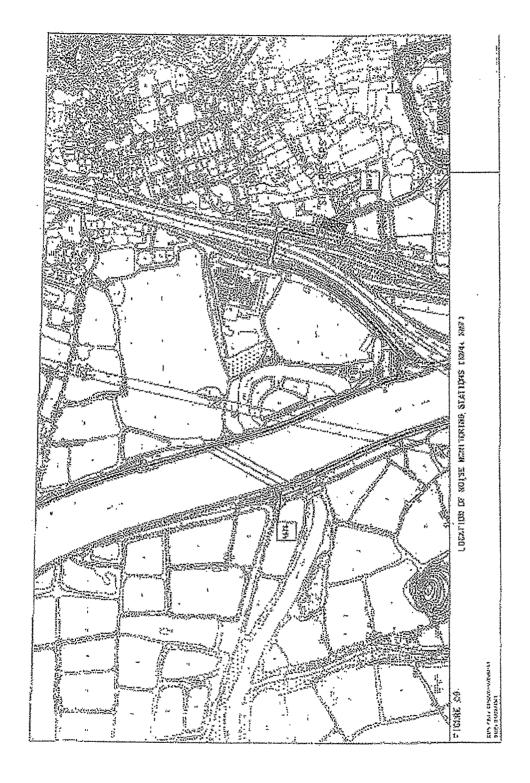














ANNEX F EVENT AND ACTION PLAN





Event and Action Plan for Construction Phase Air Quality

EVENT	ACTION												
		ET Leader		IEC		Engineer		Contractor					
Action Level													
Exceedance for one sample	1. 2. 3. 4.	Identify source (s) of exceedance and inform IEC, Contractor and Engineer Repeat dust measurements to confirm findings Increase monitoring frequency to daily Assess efficacy of remedial measures and keep the Contractor, IEC, and Engineer informed	 2. 3. 	Check monitoring data submitted by ET Check monitoring data trends and Contractors working methods Check and confirm Contractors proposed remedial actions and working methods are appropriate	 1. 2. 3. 4. 	Confirm receipt of notification of exceedance in writing Remind the Contractor of his contractual obligations and review the Contractor's working methods Discuss remedial actions with the Contractor and IEC Inform complainant of actions taken, if necessary	1. 2. 3.	Rectify any unacceptable practice Liaise with Engineer and IEC to develop appropriate remedial measures to reduce dust impact Amend working methods and remedial proposals if required by the Engineer or IEC Implement the agreed remedial actions upon instruction from the Engineer and IEC					
Exceedance for two or more consecutive samples	1. 2. 3. 4. 5.	Identify source (s) of exceedance and inform IEC, Contractor and Engineer Repeat measurements to confirm findings Increase the monitoring frequency to daily to assess the efficacy of remedial measures and keep the Contractor informed Discuss remedial actions with IEC and Contractor If exceedance continues, arrange meeting with Engineer, IEC and Contractor to review working practices and identify further remedial actions If exceedance stops, inform the Contractor and cease additional monitoring	1. 2. 3. 4. 5.	Check monitoring data submitted by ET Check monitoring data trends and Contractors working methods Discuss with Contractor and Engineer on possible remedial measures Check and confirm Contractors proposed remedial measures are appropriate Determine the efficacy of remedial actions and keep the Engineer informed	1. 2. 3. 4. 5.	Confirm receipt of notification of exceedance in writing Remind the Contractor of his contractual obligations and review the Contractor's working methods Discuss remedial actions with the Contractor and IEC Ensure remedial measures are properly implemented Inform complainant of actions taken, if necessary.	1. 2. 3. 4.	Rectify any unacceptable practice, if possible Submit proposals for remedial actions to Engineer and IEC within three working days of notification Discuss and amend remedial actions, if required, by the Engineer and IEC Implement the remedial action (s) immediately upon instruction from the Engineer Discuss with Engineer and IEC, to optimise the effectiveness of the agreed remedial actions					



Event and Action Plan for Construction Phase Air Quality

EVENT		AC	CTION	
	ET Leader	IEC	Engineer	Contractor
Limit Level				
Exceedance for one sample	 Identify source (s) of exceedance and inform IEC, Contractor and Engineer Repeat dust measurements to confirm findings Increase monitoring frequency to daily Assess efficacy of remedial measures and keep the Contractor, IEC, Engineer and EPD informed 	Check monitoring data submitted by ET Check monitoring data trends and Contractors working methods Check and confirm Contractors proposed remedial actions and working methods are appropriate Check and confirm Contractors proposed remedial measures are appropriate Determine the efficacy of remedial actions and keep the Engineer informed	Confirm receipt of notification of exceedance in writing Remind the Contractor of his contractual obligations and review the Contractor's working methods Discuss remedial actions with the Contractor and IEC, Ensure remedial measures are properly implemented Inform complainant of actions taken, if necessary.	Take immediate action to avoid further exceedance Submit proposals for remedial actions to Engineer and IEC within three working days of notification Discuss and amend remedial actions, if required, by the Engineer and IEC Implement the remedial action (s) immediately upon instruction from the Engineer Discuss with Engineer and IEC, to optimise the effectiveness of the agreed remedial actions
Exceedance for two or more consecutive samples	 Identify source (s) of exceedance and inform IEC, Contractor and Engineer Repeat measurements to confirm findings Increase the monitoring frequency to daily to assess the efficacy of remedial measures and keep the Contractor informed Discuss remedial actions with IEC and Contractor If exceedance continues, arrange meeting with Engineer, IEC and Contractor to review working practices and identify further remedial actions If exceedance stops, inform the Contractor and cease additional monitoring. 	Discuss with Contractor and Engineer on possible remedial measures Check and confirm Contractors proposed remedial measures are appropriate Determine the efficacy of remedial actions and keep the Engineer informed	Confirm receipt of notification of exceedance in writing Remind the Contractor of his contractual obligations and review the Contractor's working methods Discuss remedial actions with the Contractor and IEC Ensure remedial measures are properly implemented If exceedance continues, instruct the Contractor to stop the relevant portion of work until the exceedance is abated Inform complainant of actions taken, if necessary.	Rectify any unacceptable practice, if possible Submit proposals for remedial actions to Engineer and IEC within three working days of notification Discuss and amend remedial actions, if required, by the Engineer and IEC Implement the remedial action (s) immediately upon instruction from the Engineer Discuss with Engineer and IEC, to optimise the effectiveness of the agreed remedial actions



Event and Action Pl	an for Construction Noise			
EVENT		AC	CTION	
	ET Leader	IEC	Engineer	Contractor
Limit Level				
Exceedance for one sample	Identify source (s) of exceedance and inform IEC, Contractor and Engineer Repeat dust measurements to confirm findings If repeat measurements confirm exceedance ,increase monitoring frequency to daily Assess efficacy of remedial measures and keep the Contractor, IEC, and Engineer informed If exceedance stops, inform Contractor and cease additional noise monitoring	Check monitoring data submitted by ET Check monitoring data trends and Contractors working methods Check and confirm Contractors proposed remedial actions and working methods are appropriate	Confirm receipt of notification of exceedance in writing Remind the Contractor of his contractual obligations and review the Contractor's working methods Discuss remedial actions with the Contractor and IEC Inform complainant of actions taken, if necessary	Rectify any unacceptable practice Liaise with Engineer and IEC to develop appropriate remedial measures to reduce noise impact Amend working methods and remedial proposals if required by the Engineer or IEC Implement the agreed remedial actions upon instruction from the Engineer and IEC
Exceedance for two or more consecutive samples	Identify source (s) of exceedance and inform IEC, Contractor and Engineer Repeat measurements to confirm findings Increase the monitoring frequency to daily Discuss remedial actions with IEC, Engineer and the EPD Assess the efficacy of remedial measures and keep the Contractor informed If exceedance continues, arrange meeting with Engineer, IEC and Contractor to review working practices and identify further remedial actions If exceedance stops, inform the Contractor and cease additional monitoring.	Check monitoring data submitted by ET Check monitoring data trends and Contractors working methods Discuss with Contractor and Engineer on possible remedial measures Check and confirm Contractors proposed remedial measures are appropriate Determine the efficacy of remedial actions and keep the Engineer informed	Confirm receipt of notification of exceedance in writing Remind the Contractor of his contractual obligations and review the Contractor's working methods Discuss remedial actions with the Contractor and IEC Ensure remedial measures are properly implemented If exceedance continues, instruct the Contractor to stop the relevant portion of work until the exceedance is abated Inform complainant of actions taken, if necessary.	Rectify any unacceptable practice, if possible Submit proposals for remedial actions to Engineer and IEC within three working days of notification Discuss and amend remedial actions, if required, by the Engineer and IEC Implement the remedial action (s) immediately upon instruction from the Engineer Discuss with Engineer and IEC, to optimise the effectiveness of the agreed remedial actions Stop the relevant portion of work as determined by the Engineer until the exceedance is abated



ANNEX G

MITIGATION IMPLEMENTATION SCHEDULE



EIA* Ref.	EM&A Ref	Environmental Protection Measures	Objectives of the Recommended Measures & Main Concerns	Location of the measure	Implementation Agent	Imple Stage	emen e**	tatio		Relevant Legislation & Guidelines
						Des	С	0	Dec	
		CONSTRUCTION PHASE								
		AIR QUALITY - Construction Phase The following measures are enforceable under the Air Pollution Control (Construction Dust) Regulations Site boundary and entrance								
3.5	A1	 where a site boundary adjoins a road, street, service lane or other area accessible to the public, hoarding of not less than 2.4 m high from ground level should be provided along the boundaries of the seven pumping stations sites and the works area where the Engineer's site office and the Contractor's site office erected; 	To prevent access to the site and control potential dust impacts from construction works.	Site wide and throughout the full duration of the construction contract.	The Contractor		√			Part III, Clause 13 (c), Air Pollution Control (Construction Dust) Regulations
		Access Road								
3.5	A2	 the portion of any road leading only to a construction site that is within 30 m of a discernible or designated vehicle entrance or exit should be kept clear of dusty materials; 	To control potential dust impacts from vehicle movements.	Site wide and throughout the full duration of the construction contract.	The Contractor		✓			Part III, Clause 14, (b), Air Pollution Control (Construction Dust) Regulations
		Stockpiling of Dusty Materials								
3.5	А3	 any stockpile of dusty materials should be either covered entirely by impervious sheeting and placed in an area sheltered on the top and the 3 sides or sprayed with water so as to maintain the entire surface wet; 	To control potential dust impacts during excavation and stockpiling activities.	Site wide and throughout the full duration of the construction contract.	The Contractor		✓			Part IV, Clause 18, (a, b & c), Air Pollution Control (Construction Dust) Regulations
3.5	A4	Loading, unloading or transfer of dusty materials all dusty materials should be sprayed with water or a dust suppression chemical immediately prior to any loading and unloading so as to maintain the dusty materials wet;	To control potential dust impacts during material handling and truck movements.	Site wide and throughout the full duration of the construction contract.	The Contractor		✓			Part IV, Clause 19, Air Pollution Control (Construction Dust) Regulations
		Use of vehicles								
3.5	A5	 every vehicle should be washed to remove any dusty materials from its body and wheels immediately before leaving a construction site; 	To control potential dust impacts from vehicle movements.	Site wide and throughout the full duration of the construction contract.	The Contractor		✓			Part IV, Clause 21, (1), Air Pollution Control (Construction



EIA* Ref.	EM&A Ref	Environmental Protection Measures	Objectives of the Recommended Measures & Main Concerns	Location of the measure	Implementation Agent	Imple Stage		tatio	n	Relevant Legislation & Guidelines
						Des	С	0	Dec	
3.5	A6	where a vehicle leaving a construction site is carrying a load of dusty materials, the load should be covered entirely by clean impervious sheeting to ensure that the dusty materials do not leak from the vehicle;	To control potential dust impacts during material transportation.	Site wide and throughout the full duration of the construction contract.	The Contractor		✓			Dust) Regulations Part IV, Clause 21, (2), Air Pollution Control (Construction Dust) Regulations
3.5	A7	Power-driven drilling, and cutting water should be continuously sprayed on the surface where any mechanical breaking operation that causes dust emission is carried out, unless the process is accompanied by the operation of an effective dusty extraction and filtering device;	To control potential dust impacts during mechanical breaking.	Site wide and throughout the full duration of the construction contract.	The Contractor		✓			Part IV, Clause 22, Air Pollution Control (Construction Dust) Regulations
3.5		the working area of excavation should be sprayed with water immediately before, during and immediately after the operation so as to maintain the entire surface wet;	To control potential dust impacts arising from excavation works.	Site wide and throughout the full duration of the construction contract.	The Contractor		✓			Part IV, Clause 24, Air Pollution Control (Construction Dust) Regulations
3.5	А9	where a scaffolding is erected around the perimeter of a building under construction, effective dust screens, sheeting or netting should be provided to enclose the scaffolding from the round floor level of the SPS, or if a canopy is provided a the first floor level, from the first floor level, up to the highest level of the scaffolding; and	To control potential dust impacts from SPS building construction works.	Full duration of SPS construction contract.	The Contractor		✓			Part I, Clause 6, (a), Air Pollution Control (Construction Dust) Regulations
3.5	A10	any skip hoist for material transport should be totally enclosed by the impervious sheeting.	To control potential dust impacts during material transportation.	Full duration of SPS construction contract.	The Contractor		✓			Part I, Clause 6, (b), Air Pollution Control (Construction Dust) Regulations



EIA* Ref.	EM&A Ref	Environmental Protection Measures	Objectives of the Recommended Measures & Main Concerns	Location of the measure	Implementation Agent	Imple Stage		tatio		Relevant Legislation & Guidelines
						Des	С	0	Dec	
4.7.1	B1	NOISE - Construction Phase General Site Clearance – Demolition Works Use of quiet PME which meet the SWLs taken from British Standard, Noise and Vibration Control on Construction Open Sites, BS 5228: Part 1: 1997 (Examples of these PME are shown in Table F2),	To control potential noise impacts during site clearance and demolition works	Site wide and throughout the full duration of the construction contract.	The Contractor		✓			Annex 5 of EIAO-TM
4.7.1	B2	Construction of Sewage Pumping Stations P1, P2 & P3 Use of quiet PME which meet the SWLs taken from British Standard, Noise and Vibration Control on Construction Open Sites, BS 5228: Part 1: 1997,	To minimise potential noise impacts arising during the construction of <i>P1</i> , <i>P2</i> & <i>P3</i>	Site wide and throughout the full duration of the construction contract.	The Contractor		✓			Annex 5 of EIAO-TM
		Adoption of temporary noise barrier, in the form of a site hoarding (with a superficial density of at least 20kg/m2, with no substantial gaps), along the site boundary of the pumping station sites.	To minimise potential noise impacts arising during the construction of <i>P1</i> , <i>P2</i> & <i>P3</i>	Site wide and throughout the full duration of the construction contract.	The Contractor		✓			Annex 5 of EIAO-TM
		Sewers and Rising Mains using Open Trench								
4.7.1	В3	 Method Use of quiet PME which meet the SWLs taken from British Standard, Noise and Vibration Control on Construction Open Sites, BS 5228: Part 1: 1997, 	To control potential noise impacts during excavation works.	Site wide and throughout the full duration of the construction contract.	The Contractor		✓			Annex 5 of EIAO-TM
4.7.1	B4	Use of handheld breakers for all initial road opening activities, when breaking tarmac/concrete road surface to a depth of 300mm or when granular material is reached.	To control potential noise impacts during road opening activities.	Where there are NSRs located within 50m of the line of sight. Throughout the full duration of the road opening activities.	The Contractor		✓			
4.7.1	B5	Use of movable noise barriers or 3 sided enclosures for all initial road opening activities	To control potential noise impacts during road opening	Where there are NSRs located within 50m of the	The Contractor		✓			



EM&A Ref	Environmental Protection Measures	Objectives of the Recommended Measures & Main Concerns	Location of the measure	Implementation Agent				Relevant Legislation & Guidelines	
					Des	С	0	Dec	
	enclosures for all initial road opening activities (breaking tarmac/concrete road surface to a depth of 300mm or when granular material is reached), where there are NSRs located within 50m of the line of sight from the works area.	activities.	line of sight. Throughout the full duration of the road opening activities.						
	Sewers and Rising Mains using Pipe Jacking Method								
В6	Use of quiet PME which meet the SWLs taken from British Standard, Noise and Vibration Control on Construction Open Sites, BS 5228: Part 1: 1997,	To control potential noise impacts from PME during construction works	Site wide and throughout the full duration of the construction contract.	The Contractor		✓			Annex 5 of EIAO-TM
В7	Use of quiet PME which meet the SWLs taken from British Standard, Noise and Vibration Control on Construction Open Sites, BS 5228: Part 1: 1997,	To control potential noise impacts from PME during pavement and finish works	Site wide and throughout the full duration of the construction contract.	The Contractor		✓			Annex 5 of EIAO-TM
	WATER QUALITY - Construction Phase No water quality monitoring is required under this study.								
	WASTE - Construction Phase								
D1	The Contractor shall obtain the necessary waste disposal permits from the appropriate authorities for the disposal of chemical and C&D waste, • Chemical Waste Producer and Chemical Waste Disposal Licence (Waste Disposal (Chemical Waste) (General) Regulations); and • Dumping Licence (Land (Miscellaneous Provisions) Ordinance (Cap 28))	To monitor the collection, handling and disposal of chemical waste and C&D waste, and in compliance with relevant Hong Kong Standards and Regulations.	Site wide and throughout the full duration of the construction contract.	The Contractor	✓	✓			Waste Disposal Ordinance (Cap 354), Waste Disposal (Chemical Waste)(General) Regulation (Cap 354), the Land (Miscellaneous Provisions) Ordinance (Cap 28))
	B6	enclosures for all initial road opening activities (breaking tarmac/concrete road surface to a depth of 300mm or when granular material is reached), where there are NSRs located within 50m of the line of sight from the works area. Sewers and Rising Mains using Pipe Jacking Method B6 Use of quiet PME which meet the SWLs taken from British Standard, Noise and Vibration Control on Construction Open Sites, BS 5228: Part 1: 1997, Road Pavement and Finishes Use of quiet PME which meet the SWLs taken from British Standard, Noise and Vibration Control on Construction Open Sites, BS 5228: Part 1: 1997, WATER QUALITY - Construction Phase No water quality monitoring is required under this study. WASTE - Construction Phase The Contractor shall obtain the necessary waste disposal permits from the appropriate authorities for the disposal of chemical and C&D waste, Chemical Waste Producer and Chemical Waste Disposal Licence (Waste Disposal (Chemical Waste) (General) Regulations); and Dumping Licence (Land (Miscellaneous	enclosures for all initial road opening activities (breaking tarmac/concrete road surface to a depth of 300mm or when granular material is reached), where there are NSRs located within 50m of the line of sight from the works area. Sewers and Rising Mains using Pipe Jacking Method • Use of quiet PME which meet the SWLs taken from British Standard, Noise and Vibration Control on Construction Open Sites, BS 5228: Part 1: 1997, Road Pavement and Finishes • Use of quiet PME which meet the SWLs taken from British Standard, Noise and Vibration Control on Construction Open Sites, BS 5228: Part 1: 1997, Road Pavement and Finishes • Use of quiet PME which meet the SWLs taken from British Standard, Noise and Vibration Control on Construction Open Sites, BS 5228: Part 1: 1997, WATER QUALITY - Construction Phase No water quality monitoring is required under this study. WASTE - Construction Phase The Contractor shall obtain the necessary waste disposal permits from the appropriate authorities for the disposal of chemical and C&D waste, • Chemical Waste Producer and Chemical Waste Disposal (Chemical Waste) (General) Regulations); and • Dumping Licence (Land (Miscellaneous	EM&A Ref Environmental Protection Measures Recommended Measures & Location of the measure Control of Construction Phase	### Environmental Protection Measures ### Environmental Protection Measures #### Environmental Protection Measures #### Environmental Protection Measures ###################################	EM&A Ref Environmental Protection Measures Recommended Measures & Main Concerns Coation of the measure Coation of the measure Coation of the Measures Coation of t	EM&A Ref Environmental Protection Measures Recommended Measures & Main Concerns Recommended Measures & Location of the measure Stage**	EM&A Ref Environmental Protection Measures Recommended Measures & Main Concerns Recommended Measures & Location of the measure Superior Sizes ** Coation of the measure Superior Sizes*** Coation of the measure Superior Sizes**** Coation of the measure Superior Sizes***** Coation of the full duration of the full duration of the construction of the construction of the construction contract. Site wide and throughout the full duration of the construction contract. Size wide and throughout the full duration of the construction contract. Size wide and throughout the full duration of the construction contract. Size wide and throughout the full duration of the construction contract. Size wide and throughout the full duration of the construction contract. Size wide and throughout the full duration of the construction contract. Size wide and throughout the full duration of the construction contract. Size wide and throughout the full duration of the construction contract. Size wide and throughout the full duration of the construction contract. Size wide and throughout the full duration of the construction contract. Size wide and throughout the full duration	Recommended Measures & Location of the measure Main Concerns



EIA* Ref.	EM&A Ref	Environmental Protection Measures	Objectives of the Recommended Measures & Main Concerns	Location of the measure	Implementation Agent	Imple Stage		tatio	n	Relevant Legislation & Guidelines
						Des	С	0	Dec	
6.6.2	D2	Chemical Waste Chemical waste that is produced, as defined by Schedule 1 of the Waste Disposal (Chemical Waste) (General) Regulation, should be handled in accordance with the regulations and Code of Practice on the Packaging, Handling and Storage of Chemical Wastes as follows. All chemical waste producers should be registered with the EPD.	To control the handling, storage and disposal of chemical waste, in order to minimise potential spillages/leakages and human health and environmental impacts.	To be implemented at all worksites throughout the full duration of the construction phase.	The Contractor		✓			Part II, (6) Waste Disposal (Chemical Waste) (General) Regulation
6.6.2	D3	Storage, Packaging and Labelling of Chemical Waste Containers used for storage of chemical wastes should: • be suitable for the substance they are holding, resistant to corrosion, maintained in a good condition, and securely closed; • have a capacity of less than 450 L unless the specifications have been approved by the EPD; and • display a label in English and Chinese in accordance with instructions prescribed in Schedule 2 of the Regulations.	To ensure the proper storage, packaging and labelling of chemical waste in accordance with the Regulations.	To be implemented at all worksites throughout the full duration of the construction phase.	The Contractor		✓			Part IV, (9, 10, 11 & 12) Waste Disposal (Chemical Waste) (General) Regulation
6.6.2	D4	Storage of chemical waste The storage area for chemical wastes should: • be clearly labelled and used solely for the storage of chemical waste; • be enclosed on at least 3 sides; • have an impermeable floor and bunding, of capacity to accommodate 110% of the volume of the largest container or 20% by volume of the chemical waste stored in that area, whichever is the greatest; • have adequate ventilation; • be covered to prevent rainfall entering (water collected within the bund must be tested and disposed as chemical waste, if necessary); and • be arranged so that incompatible materials are	To ensure the proper storage of chemical waste in accordance with the Regulations.	To be implemented at all worksites throughout the full duration of the construction phase.	The Contractor		~			Part IV, (13,14, 15, 16, 17, & 18) Waste Disposal (Chemical Waste) (General) Regulation



EIA* Ref.	EM&A Ref	Environmental Protection Measures	Objectives of the Recommended Measures & Main Concerns	Location of the measure	Implementation Agent	Imple Stage		tatio	n	Relevant Legislation & Guidelines
						Des	С	0	Dec	
		adequately separate								
		Disposal of chemical waste The Contractor should ensure that the disposal of chemical waste is via a licensed Waste Collector and in accordance with the Waste Disposal (Chemical Waste) (General) Regulations.	To control the disposal of chemical waste in accordance with the Regulations.	To be implemented at all worksites throughout the full duration of the construction phase.	The Contractor		✓			Part IV, (20 -25) Waste Disposal (Chemical Waste) (General) Regulation
6.6.2	D5	Management of Waste Disposal A trip-ticket system should be established which monitors the disposal of C&DM and solid wastes at public filling facilities and landfills and to control fly-tipping, in accordance with Land (Miscellaneous Provisions) Ordinance (Cap28) and the Works Bureau Technical Circular No. 5/99. LAND CONTAMINATION- Construction Phase	To monitor the disposal of C&DM and solid wastes at public filling facilities and landfills and to control fly-tipping.	To be implemented at all worksites throughout the full duration of the construction phase.	The Engineer/ Contractor		✓			Land (Miscellaneous Provisions) Ordinance (Cap 295) and Works Bureau Technical Circular No. 5/99.
7.5.6		A revised CAP should be submitted to the EPD for approval before the commencement of the construction works. Following receipt of the EPD's approval, the CAP shall be implemented and the findings of the investigations will be reported in the Contaminated Assessment Report (CAR), before ground disturbance is allowed at the concerned sites. If land contamination is confirmed, a Remediation Action Plan (RAP) shall be prepared, and both the CAR and the RAP shall be submitted as a combined report to the EPD for approval before disturbing the ground of the concerned sites. If applicable and required in consultation with the	To determine the presence of soil and groundwater contamination and remedy any potential concerns to acceptable levels.	To be implemented before the commencement of the construction works.	To be Implemented by DSD or their sub-consultants at the Detailed Design Stage, depending upon when site access can be gained.	✓				EIAO TM Annex 19/3.1.1 & 3.1.2



EIA* Ref.	EM&A Ref	Environmental Protection Measures	Objectives of the Recommended Measures & Main Concerns	Location of the measure	Implementation Agent		Implementation Stage**				Relevant Legislation & Guidelines
						Des	С	0	Dec		
		EPD, the contaminated site(s) shall be remediated in accordance with the approved CAR/RAP.									
8.7.1	F1	ECOLOGY - Construction Phase Mitigation Measures Adopted - Avoidance Construction activities shall be prohibited during the winter season (November to March) along the section of the proposed sewerage alignment, which fall within the Deep Bay Wetland Conservation Area and the Deep Bay Wetland Buffer Area (WCA and WBA) and close to the locations of ecologically sensitive species (including Intermediate Egret, Black-faced Spoonbill, Buzzard, Imperial Eagle and Avocet). (See Figure 8.7a attached). Regular site inspections (at least twice a month) should be conducted by the Environmental Team during the winter season (November to March) to ensure proper implementation of this restriction	To schedule construction works in order to minimise potential impacts to winter visiting birds. To be confirmed by regular site inspections.	At identified location (Figure 8.7a) for the full duration of the construction contract.	The Contractor		~				
8.7.2	F2	Mitigation Measures Adopted - Minimisation Pipe jacking method should be used instead of dredging where sewers and rising mains cross over existing MDC within the WCA and WBA.	To minimise potential construction noise impacts to ecological sensitive receivers within the WCA/WBA.	For the full duration of the construction contract.	The Contractor		✓				
8.7.2	F4	Regular inspections (at least twice a month) should be conducted by the ET during the winter season (November to March) for the remaining sections of the proposed sewerage alignment (including parts of S4, S5 and S6) within the WCA and WBA, where construction activities cannot be rescheduled.	To schedule noisy construction activities to minimise potential impacts to winter visiting birds.	Work fronts other than identified sections within WBA & WCA (see Figure 8.7a attached) throughout the full duration of the construction contract.	The Contractor		✓				
		The site inspections shall check and report the number of workfronts and implementation of									



EIA* Ref.	EM&A Ref	Environmental Protection Measures	Objectives of the Recommended Measures & Main Concerns	Location of the measure	Implementation Agent	Imple		tatio		Relevant Legislation & Guidelines
						Des	С	0	Dec	
8.7.3	F5	mitigation measures (i.e. erection of movable noise barriers with a suitable footing along the sites) in the monthly EM&A reports. Mitigation Measures Adopted Quietened construction plant and equipment (as shown in Table F2) should be used for the construction of pumping stations (P3 and P2) and sewerage alignment (S4, S5 and S6) located within the WCA and WBA.	Quiet construction plant shall minimise potential noise impacts to the wildlife, particularly rare birds including Black-faced Spoonbill, Buzzard, Hobby, Imperial Eagle, Intermediate Egret, Avocet and Black-eared Kite	At described locations and throughout the full duration of the construction contract.	The Contractor		✓			
8.7.4	F6	Erection of fences along the boundary of pumping station construction sites (P1 to P3) before the commencement of construction works to prevent tipping, vehicle movements, and encroachment of personnel into adjacent areas, and P2 to avoid disturbance to the remaining pond areas (0.7 ha);	To erect fences to prevent encroachment of construction activities onto adjacent areas.	At P1 to P3 for full duration of the construction contract.	The Contractor		✓			
8.7.4	F7	No filling and dumping to the remaining abandoned fishpond at P2.	To avoid disturbance to abandoned fishponds from construction activities and illegal dumping.	At P2 for full duration of the construction contract	The Contractor		✓			
8.7.4	F8	Installation and operation of silt removal facilities at construction sites of P1 to P3. The silt removal facilities should be designed in accordance with Appendix A1 of ProPECC Note PN1/94 Construction Site Drainage. The minimal total combined volume of the silt removal facilities at Nam Sang Wai SPS (P3) should be 15m³.	To install silt removal facilities in potentially impact streams and ponds to prevent sedimentation.	At P1 to P3 for full duration of the construction contract.	The Contractor		✓			
8.7.4	F9	No open fires within the site boundary during	To prohibit open fires, thereby	Site wide and throughout	The Contractor		✓			Air Pollution Control



EIA* Ref.	EM&A Ref	Environmental Protection Measures	Objectives of the Recommended Measures & Main Concerns	Location of the measure	Implementation Agent		Implementation Stage**			Relevant Legislation & Guidelines
						Des	С	0	Dec	
8.7.4	F7	construction and provide temporary fire fighting equipment in the work areas. No filling and dumping to the remaining abandoned fishpond at P2.	minimising potential damage to trees and shrubs. To avoid disturbance to abandoned fishponds from construction activities and illegal dumping.	the full duration of the construction contract. At P2 for full duration of the construction contract	The Contractor		~			(Open Burning) Regulation
8.7.4	F8	Installation and operation of silt removal facilities at construction sites of P1 to P3. The silt removal facilities should be designed in accordance with Appendix A1 of ProPECC Note PN1/94 Construction Site Drainage.	To install silt removal facilities in potentially impact streams and ponds to prevent sedimentation.	At P1 to P3 for full duration of the construction contract.	The Contractor		✓			
8.7.4	F9	No open fires within the site boundary during construction and provide temporary fire fighting equipment in the work areas.	To prohibit open fires, thereby minimising potential damage to trees and shrubs.	Site wide and throughout the full duration of the construction contract.	The Contractor		✓			Air Pollution Control (Open Burning) Regulation
		FISHERIES - Construction Phase								
		No specific mitigation measures are required for inclusion in the EP.								
		CULTURAL HERITAGE – Not Applicable for Package 1A-1T (DC/2005/02)								
		LANDSCAPE AND VISUAL - Construction Phase								
	H1	The site inspections shall check and report the implementation of mitigation measures (i.e. top-soil are reused and new compensatory planting works are carried out immediately after the construction of the civil structure) in the monthly EM&A reports.	To minimise potential landscape and visual impacts.	To be implemented during the construction phases of the project.	The Contractor		\			
		The first monthly EM&A Report should also report the appearance of the temporary hoarding barriers.								
	H2	Prior to application for an Environmental Permit, a set of landscape plans and building elevations of the proposed pumping stations should be	To minimise potential landscape and visual impacts.	To be implemented during the design and construction phases of the	DSD and The Contractor	✓	✓			



EIA* Ref.	EM&A Ref	Environmental Protection Measures	Objectives of the Recommended Measures & Main Concerns	Location of the measure Agent		Implementation Agent Stage**			Relevant Legislation & Guidelines	
						Des	С	0	Dec	
		submitted for approval by the EPD.		project.						
		The landscape plans and pumping station elevations should demonstrate that the following elements are considered: existing landscape elements (such as mature trees), transplantation of valuable trees, new compensatory planting								
		 incorporate information on materials, details and textures so as to be as visually recessive as possible and in a style that fits with the surrounding village buildings. colour should be of low chromatic intensity to reduce the potential contrast between the structures and their background. The external finishing of the Pumping Stations shall be designed in conjunction with the landscape scheme. a minimum screen planting of 3m width and use of trees with a dense canopy of up to 5 m in height subject to constraints such as engineering and land availability. felling of mature trees are kept to a minimum. 								
		EM&A REQUIEMENTS - Construction Phase								
3.7		Air Quality Subject to the Environmental Protection Departments (EPDs) agreement, construction phase dust monitoring shall be undertaken at the following locations in accordance with the recommendations of the EIA. Worksite boundary facing Scattered house in Nam Sang Wai (AM1);	Installations of the dust monitoring stations to ensure the action and limit levels are not exceeded.	At specified dust monitoring locations for the duration of the construction works.	To be undertaken by the Environmental Team (ET) and reviewed and audited by the Engineer /DSD		✓			Air Pollution Control (Construction Dust) Regulations
		 Worksite boundary facing Fung Kat Heung (AM5); Worksite boundary facing Scattered House near Route 3 (AM6); 								



EIA* Ref.	EM&A Ref	Environmental Protection Measures	Objectives of the Recommended Measures & Main Concerns	Location of the measure	Implementation Agent				Relevant Legislation & Guidelines	
						Des	С	0	Dec	
4.9.1		 at any additional locations, where considered necessary, in agreement with EPD. Construction Noise Subject to the Environmental Protection Departments (EPDs) agreement, construction phase noise monitoring shall be undertaken at the following locations in accordance with the recommendations of the EIA. (NM3) Scattered House in Nam San Wai (D12); (NM4) Scattered House in Nam San Wai (D11); (NM6) Scattered House near Route 3 (D17); (NM7) Fung Kat Heung (D19); and at any additional locations, where considered necessary, in agreement with EPD Construction, O = Operation, Dec = Decommissioning 	Installations of the noise monitoring stations to ensure the action and limit levels are not exceeded.	At specified noise monitoring locations throughout the duration of the construction works.	To be undertaken by the Environmental Team (ET) and reviewed and audited by the Engineer		✓			Noise Control Ordinance



ANNEX H EQUIPMENT CALIBRATION CERTIFICATES



Equipment Calibration List for Construction of Sewers, Rising Mains & Sewage Pumping Station at Kam Tin, Nam Sang Wai and Au Tau in Yuen Long Project

Items	Aspect	Description of Equipment	Serial No.	Date of Calibration	Date of Next Calibration
1**	Air	Greasby Anderson GMWS2310 High Volume Sampler	0329 (AM1)	14 Feb 09	14 Apr 09
2**		Greasby Anderson GMWS2310 High Volume Sampler	0355 (AM5)	02 Jan 09	02 Apr 09
3**		Greasby Anderson GMWS2310 High Volume Sampler	10394 (AM6)	02 Jan 09	02 Apr 09
4**		Greasby Anderson GMWS2310 High Volume Sampler	1283 (AM7)	14 Feb 09	14 Apr 09
5**	Noise	Bruel & Kjaer 4231 Acoustical Calibrator	2326408	22 Apr 08	22 Apr 09
6**		Bruel & Kjaer 2238 Integrating Sound Level Meter	2285762	22 Apr 08	22 Apr 09
7**		Bruel & Kjaer 4231 Acoustical Calibrator	2292167	22 Apr 08	22 Apr 09
8**		Bruel & Kjaer 2238 Integrating Sound Level Meter	2285721	22 Apr 08	22 Apr 09

Note:

- Calibration certificates will only be provided if monitoring equipment is re-calibrated or new.
- * Calibration done in this reporting month, see calibration certificate attached.
- ** Calibration will be done in next reporting month.



ANNEX I

METEOROLOGICAL DATA IN THE REPORTING MONTH



Meteorological Data Extracted From the HK Observatory at Lau Fau Shan Weather Station

			Lau Fau Shan Weather S				tation		
Date		Weather	Total Rainfall (mm)	Mean Air Temperature (°C)	Wind Speed (km/h)	Mean Relative Humidity (%)	Wind Direction		
1-Mar-09	Sun	cloudy/rain/moderate/fresh	0.8	18.6	8.7	74.5	E/NE		
2-Mar-09	Mon	cloudy/rain/moderate/fresh	Trace	18.1	10	80.5	E/NE		
3-Mar-09	Tue	cloudy/sunny intervals/moderate	Trace	18.6	9.2	67	E/NE		
4-Mar-09	Wed	cloudy/rain/mist/moderate/fresh	0.4	19.7	9.5	72.5	E/NE		
5-Mar-09	Thu	foggy/rain/moderate/fresh	28.5	23.3	21.5	78	E/NE		
6-Mar-09	Fri	cloudy/rain/squally thunderstorm/cool/moderate/fresh	11.6	15.4	27	84.5	E/NE		
7-Mar-09	Sat	cool/rain/moderate/fresh	0.2	12.9	17	85.7	N/NE		
8-Mar-09	Sun	cloudy/moderate/sunny intervals	0.1	13.7	8.5	90	E/NE		
9-Mar-09	Mon	sunny intervals/cloudy/moderate/warm	0.4	16.1	10.2	77.7	N/NE		
10-Mar-09	Tue	cloudy/fresh/strong	0	19.2	10.5	67.7	E/SE		
11-Mar-09	Wed	cloudy/sunny intervals/fresh/strong	Trace	22.4	11.5	69.5	Е		
12-Mar-09	Thu	cloudy/sunny intervals/misty/fresh/strong	Trace	23.2	19.5	71	E/SE		
13-Mar-09	Fri	cloudy/rain/fog/light winds	Trace	19.1	19	75.5	E/NE		
14-Mar-09	Sat	fine/dry/moderate/fresh	Trace	16.4	34	58.5	N/NE		
15-Mar-09	Sun	fine/moderate	0	17.4	9	52	S/SE		
16-Mar-09	Mon	fine/moderate	0	19.4	7.7	72	E/NE		
17-Mar-09	Tue	fine/moderate	0	22.3	12	74.5	W/SW		
18-Mar-09	Wed	fine/warm/cloudy/light winds	0	23	11.5	66.5	S/SE		
19-Mar-09	Thu	mist/sunny periods/cloudy/light winds	0	22	14.5	80	S/SE		
20-Mar-09	Fri	fog/sunny periods/cloudy/light winds	0	24.1	8.5	84.5	W/SW		
21-Mar-09	Sat	cloudy/fog/rain/moderate/fresh	0.1	25.1	12.2	78.7	S/SE		
22-Mar-09	Sun	fog/light winds/rain	Trace	26.4	15.2	78	SW		
23-Mar-09	Mon	foggy/rain/moderate	Trace	26.7	9.7	80.7	S/SE		
24-Mar-09	Tue	cloudy/rain/moderate/fresh	27.1	20.8	18	76.5	E/NE		
25-Mar-09	Wed	cloudy/rain/squally thunderstorm/moderate/fresh	27.9	18.1	13	83.2	E/NE		
26-Mar-09	Thu	cloudy/rain/moderate/fresh	Trace	18.1	11.5	76.5	E/NE		
27-Mar-09	Fri	cloudy/rain/mist/moderate/fresh	10.4	20.6	14	84.5	Е		
28-Mar-09	Sat	cloudy/fog/rain/thunderstorm/moderate	0.6	24.4	10	86.2	E/NE		
29-Mar-09	Sun	cloudy/rain/fresh/strong	2.6	19.1	11.5	84.5	E/NE		
30-Mar-09	Mon	sunny intervals/cloudy/fresh/strong	Trace	18.7	12.5	78.5	E/NE		
31-Mar-09	Tue	sunny periods/cloudy/iterate/fresh	Trace	20	12	75	E/NE		



ANNEX J

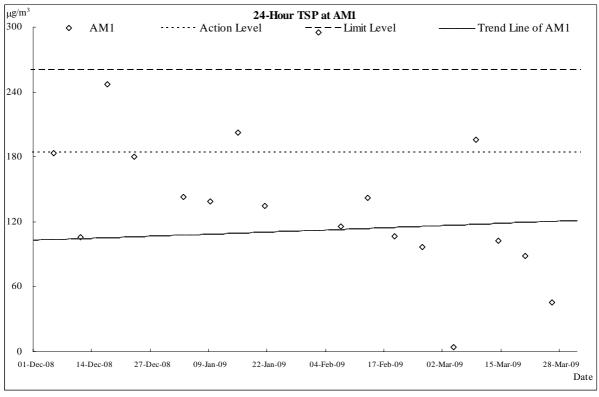
GRAPHICAL PLOTS OF AIR QUALITY AND CONSTRUCTION NOISE MONITORING RESULTS



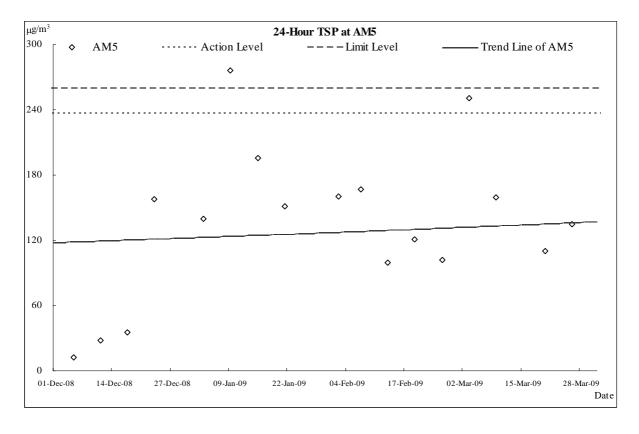
AIR QUALITY



Air Quality Monitoring Results

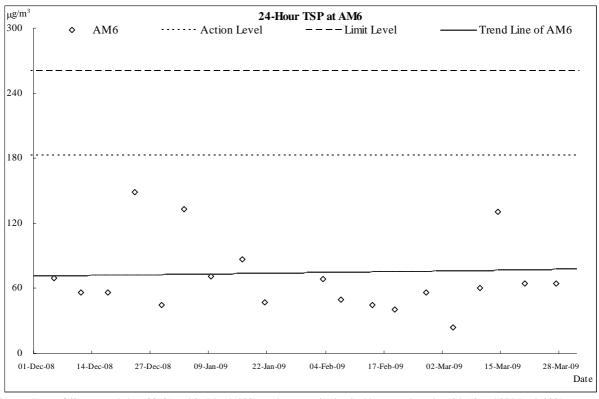


Note: Power failure recorded on 03 March 2009, makeup monitoring had been conducted on 04 March 2009.

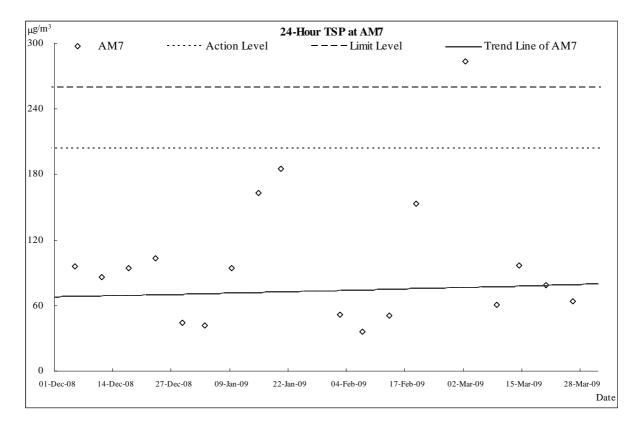




Air Quality Monitoring Results



Note: Power failure recorded on 03, 09 and 26 March 2009, makeup monitoring had been conducted on 04, 10 and 27 March 2009.

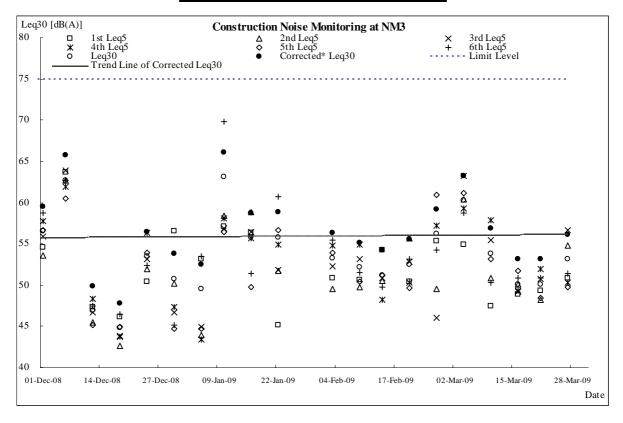


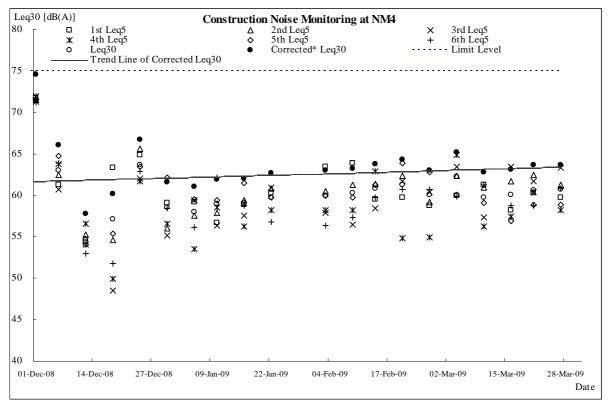


CONSTRUCTION NOISE



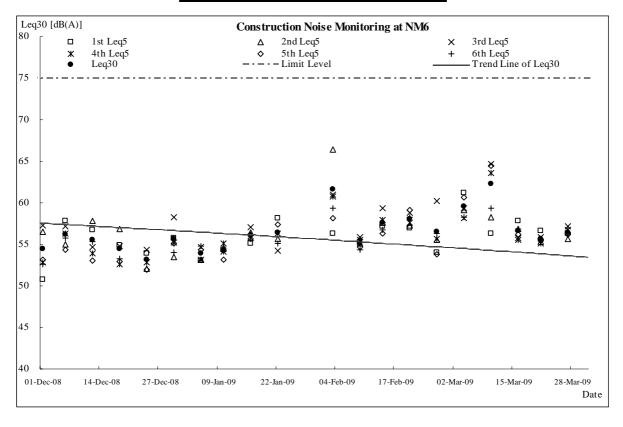
Construction Noise Monitoring Results

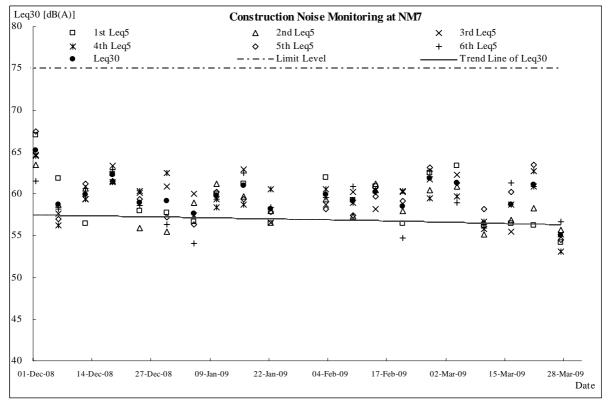






Construction Noise Monitoring Results

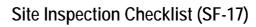






ANNEX K

PROFORMA OF SITE INSPECTION & IEC AUDIT IN THE REPORTING MONTH





Project	& Sewage	Construction of Sewers, Rising Mains Pumping Station at Kam Tin, Nam	Contra	actor:		Leader Civil Engineering Corp. Ltd			p. Ltd		
	Sally Wal all	nd Au Tau in Yuen Long	Engin	eer:		Babtie As	ia Ltd				
Inspected by:	ET Auditor:	Anfernee Chow	IEC:	IEC:			Mott MacDonald Hong Kong Ltd				
	Contractor Re	p: Edwin Leung	Enviro	nmental 1	Team:	Action-United Environmental Services &					
	IEC's Rep:		Inspec	ction Date	& Time:	Consulting : 03 March 2009 (09:30)					
	RE's Rep:			list Refer		DSD-AT03					
			No.:								
General Meteor	ological Informa	ation									
Weather	Sunny	Fine Cloudy		Overcast		Drizzle		Rain	Hazy		
Temp:	18.6 °C										
Humidity:	High (R	H > 90%) ✓ Moderate (9	0% > RH >	> 50%)		Low (RH	< 50%)				
Wind:	Calm	✓ Light Breeze		Strong							
Air Quality				Yes	NO	NA NA	NC	Follow-	Remarks		
								up	Kemarks		
Is hoarding of no	ot less than 2.4m	provided?		✓				Ш_			
Are site vehicles	traveling within o	controlled speed limit?		✓							
Are site vehicles	movement confir	ned to designated haul roads?		✓							
Are public roads	outside site exits	kept clean and free from dust?		✓							
Are haul roads a	and unpaved surfa	aces watered regularly to avoid dust generation?	•	✓							
Are there wheel	washing facilities	provided at site exits?		\checkmark							
Is water spraying used during the main dust-generating activities?				✓							
Are the excav impermeable/tarp		ile of dusty materials kept wet or cove	red by	√							
Is exposed area	of ground covere	d or watered frequently?		✓							
Are load on vehic	cles covered by c	clean impervious sheeting?		✓							
Are vehicles and	d equipment switc	hed off while not in use?		✓							
Are smoky emiss	sions from plants/	/equipment avoided?		✓							
Is open burning a	avoided?			✓							
Observable dust	sources	Wind erosion		✓NA	ı.						
		Loading/unloading of materials		Oth	ners _						
Construction No	oise										
Are the construc	ction works sched	uled to minimize noise nuisance?		✓							
Are the works or	equipment sited	to minimize noise nuisance?		✓							
Are all plant and	equipment well n	naintained and in good operating condition?		✓							
Is idle equipmen	t turned off or thre	ottled down?		✓							
Is powered mech materials?	hanical equipmen	t covered or shielded by appropriate acoustic				√					
Is silenced equip	oment used where	e appropriate?				✓					
Are noise enclos	sures or noise bar	riers used where necessary?				√					
Does specified e	equipment has va	lid noise label?				√					
Are Construction	n Noise Permits (0	CNPs) available for inspection?				✓					
Major Noise Sou	ırce	Traffic		✓ Co	nstructior	activities ins	ide the site	:			
		Construction activities outside of site		Oth	ners N	Nil					



Water Qual	ity & Drainage	Yes	NO	NA	NC	Follow- up	Remarks
Is a wastewater discharge I	icense obtained for the Project?	✓					
Is site effluent discharged in	n accordance with the discharge license?	✓					
Is the discharge of silty wat	er avoided?	✓					
Is drainage adequate?		✓					
Is drainage system well ma	intained?	✓					
Are there temporary ditches	s for runoff discharge into appropriate watercourse?	✓					
Are there sedimentation tar	aks for settling runoff prior to discharge?	✓					
Are the sedimentation tanks	s: Constructed of pre-formed individual cells?	✓					
	With adequate capacity?	✓					
	Free from silt and sediment?	✓					
Are there neutralization tan	ks for concrete batching/mixing discharge?			✓			
Are there oil interceptors in	drainage system?			✓			
Is wheel wash facility provid	ded at every site exit?	\checkmark					
Are vehicles and plant clea	ned of earth, mud & debris before leaving the site?	✓					
Are wheel washing facilities	regularly inspected and maintained?	✓					
Are toilets provided on site	? If so, are they properly maintained?	✓					
Are manholes covered and	sealed?			✓			
Is oil leakage or spillage avoided?		✓					
Waste Management and F	Potential Land Contamination						
General Refuse:	Are receptacles (rubbish bins) available?	✓					
	Is there regular and proper disposal?	✓					
	Is proper sorting and recycling implemented?	✓					
Construction Waste:	Is generation of construction waste minimized?	✓					
	Is waste sorting implemented on site?	✓					
	Is construction waste reused where practicable?	\checkmark					
	Is construction waste properly disposed of?	✓					
	Are disposal records available for inspection?	✓					
Chemical waste/waste oil	Is there designated storage area?	✓					
	Is chemical waste stored properly?	✓					
	Is there proper disposal?	✓					
	Is chemical waste license available for inspection?	✓					
Excavated Materials	Do excavated materials appear uncontaminated?	✓					
	Are appropriate procedures followed if contaminated materials exist?			√			
	Are disposal records available for inspection?	✓					
Chemical/Fuel	Is chemical/fuel stored in bounded area?	✓					
	Is bund capacity adequate (>110% of the largest tank)?	✓					
	Are storage areas lockable?	✓					
Is foam, oil, grease or other avoided?	objectionable matters in water or nearby drains of sewer	✓					



R	em	าลเ	'ks	•

Follow up

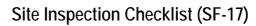
No excavated soil deposit in the road was observed.

No PME open the flap during operation was observed.

Observations Recorded in this Site Inspection:

No environmental issue was observed during site inspection.

Signatures:			
Env. Auditor	Contractor's Representative	IC(E) Auditor	Resident Site Staff
AND	Janny 40 thun		
Name : Anfernee Chow	Name: Edwin Leung	Name:	Name:






Project	DC/2005/02 Construction of Sewers, Rising Mains & Sewage Pumping Station at Kam Tin, Nam	Contractor:			Leader Civil Engineering Corp. Ltd				
	Sang Wai and Au Tau in Yuen Long	Engine	er:		Babtie Asia Ltd				
Inspected by:	ET Auditor: Anfernee Chow	IEC:			Mott MacDonald Hong Kong Ltd				
	Contractor Rep: Edwin Leung	Enviror	nmental 1	Team:	Action-United Environmental Services &				
	IEC's Rep:	Inspect	ion Date	& Time:	Consulting 10 March 2009 (09:30)				
	RE's Rep:		ist Refere		DSD-AT10	•			
		No.:			202 /11 100000				
General Meteor	ological Information								
Weather	Sunny Fine Cloudy	O	vercast		Drizzle		Rain	Hazy	
Temp:	22 °C								
Humidity:	High (RH > 90%) ✓ Moderate (90	0% > RH >	50%)		Low (RH	< 50%)			
Wind:	Calm Light Breeze	St	trong						
Air Quality			Yes	NO	NA	NC	Follow- up	Remarks	
Is hoarding of no	ot less than 2.4m provided?		✓						
Are site vehicles	traveling within controlled speed limit?		✓						
Are site vehicles	movement confined to designated haul roads?		✓						
Are public roads	outside site exits kept clean and free from dust?		✓						
Are haul roads a	and unpaved surfaces watered regularly to avoid dust generation?		✓						
Are there wheel	washing facilities provided at site exits?		✓						
Is water spraying	g used during the main dust-generating activities?		V						
Are the excav	rated or stockpile of dusty materials kept wet or cover paulin sheet?	red by	✓						
Is exposed area	of ground covered or watered frequently?		✓						
Are load on vehi	cles covered by clean impervious sheeting?				V				
Are vehicles and	equipment switched off while not in use?		✓						
Are smoky emiss	sions from plants/equipment avoided?		✓						
Is open burning	avoided?		✓						
Observable dust	sources Wind erosion		✓NA						
	Loading/unloading of materials		Oth	ers _					
Construction N	oise								
Are the construc	tion works scheduled to minimize noise nuisance?		✓						
Are the works or	equipment sited to minimize noise nuisance?		✓						
Are all plant and	equipment well maintained and in good operating condition?		✓						
Is idle equipmen	t turned off or throttled down?		✓						
Is powered mech materials?	nanical equipment covered or shielded by appropriate acoustic				Y				
Is silenced equipment used where appropriate?					✓				
Are noise enclos	sures or noise barriers used where necessary?				✓				
Does specified e	equipment has valid noise label?				✓				
Are Construction	Noise Permits (CNPs) available for inspection?				✓				
Major Noise Sou	urceTraffic		✓ Cor	nstruction	activities ins	ide the site			
	Construction activities outside of site		Oth	ers <u>N</u>	Nil				



Water Qual	ity & Drainage	Yes	NO	NA	NC	Follow- up	Remarks
Is a wastewater discharge I	icense obtained for the Project?	✓					
Is site effluent discharged in	n accordance with the discharge license?	✓					
Is the discharge of silty wat	er avoided?	✓					
Is drainage adequate?		✓					
Is drainage system well ma	intained?	✓					
Are there temporary ditches	s for runoff discharge into appropriate watercourse?	✓					
Are there sedimentation tar	nks for settling runoff prior to discharge?	✓					
Are the sedimentation tanks	s: Constructed of pre-formed individual cells?	✓					
	With adequate capacity?	✓					
	Free from silt and sediment?	✓					
Are there neutralization tan	ks for concrete batching/mixing discharge?			✓			
Are there oil interceptors in	drainage system?			✓			
Is wheel wash facility provide	ded at every site exit?	✓					
Are vehicles and plant clear	ned of earth, mud & debris before leaving the site?	✓					
Are wheel washing facilities	regularly inspected and maintained?	✓					
Are toilets provided on site?	? If so, are they properly maintained?	✓					
Are manholes covered and sealed?				✓			
Is oil leakage or spillage avoided?		✓					
Waste Management and F	Potential Land Contamination						
General Refuse:	Are receptacles (rubbish bins) available?	✓					
	Is there regular and proper disposal?	✓					
	Is proper sorting and recycling implemented?	✓					
Construction Waste:	Is generation of construction waste minimized?	✓					
	Is waste sorting implemented on site?	✓					
	Is construction waste reused where practicable?	✓					
	Is construction waste properly disposed of?	✓					
	Are disposal records available for inspection?	✓					
Chemical waste/waste oil	Is there designated storage area?	✓					
	Is chemical waste stored properly?	✓					
	Is there proper disposal?	✓					
	Is chemical waste license available for inspection?	✓					
Excavated Materials	Do excavated materials appear uncontaminated?	✓					
	Are appropriate procedures followed if contaminated materials exist?			√			
	Are disposal records available for inspection?	✓					
Chemical/Fuel	Is chemical/fuel stored in bounded area?	✓					
	Is bund capacity adequate (>110% of the largest tank)?	✓					
	Are storage areas lockable?	✓					
Is foam, oil, grease or other avoided?	objectionable matters in water or nearby drains of sewer	✓					



Remarks:			
Follow up N.A.			
Observations Recorded in this	Site Inspection:		
There was no adverse observat water pollution mitigation measure		s approaching, the Contractor v	was reminded to implement necessary
Signatures:			
Env. Auditor	Contractor's Representative	IC(E) Auditor	Resident Site Staff
Addition	Jany 40 thun		
Name : Anfernee Chow	Name: Edwin Leung	Name:	Name:





Project	DC/2005/02 Construction of Sewers, Rising Mains & Sewage Pumping Station at Kam Tin, Nam	Contractor: Engineer: IEC:			Leader Civil Engineering Corp. Ltd Babtie Asia Ltd			
	Sang Wai and Au Tau in Yuen Long							
Inspected by:	ET Auditor: Anfernee Chow				Mott MacDonald Hong Kong Ltd			
	Contractor Rep: Edwin Leung	Enviror	nmental 1	Team:			rironmenta	Services &
	IEC's Rep:	Inspect	tion Date	& Time:	Consultin 17 March		30)	
	RE's Rep:		ist Refere		DSD-AT17	•	<u> </u>	
		No.:						
General Meteor	ological Information							
Weather	✓ Sunny Fine Cloudy	0	vercast		Drizzle		Rain	Hazy
Temp:	24 °C							
Humidity:	High (RH > 90%)	0% > RH >	50%)		Low (RH	< 50%)		
Wind:	Calm Light Breeze	St	trong					
Air Quality			Yes	NO	NA	NC	Follow-	Remarks
Is hoarding of no	ot less than 2.4m provided?		V				up	
· ·	traveling within controlled speed limit?		<u> </u>					
	movement confined to designated haul roads?		<u></u> ✓					
	outside site exits kept clean and free from dust?		<u> </u>					
Are haul roads a	and unpaved surfaces watered regularly to avoid dust generation?	ı	<u> </u>					
Are there wheel	washing facilities provided at site exits?		✓					
Is water spraying	g used during the main dust-generating activities?		√					
Are the excav	rated or stockpile of dusty materials kept wet or cover paulin sheet?	red by	✓					
Is exposed area	of ground covered or watered frequently?		✓					
Are load on vehi	cles covered by clean impervious sheeting?				✓			
Are vehicles and	equipment switched off while not in use?		✓					
Are smoky emiss	sions from plants/equipment avoided?		✓					
Is open burning	avoided?		✓					
Observable dust	sources Wind erosion		✓NA					
	Loading/unloading of materials		Oth	ers _				
Construction N	oise							
Are the construc	tion works scheduled to minimize noise nuisance?		✓					
Are the works or	equipment sited to minimize noise nuisance?		✓					
Are all plant and	equipment well maintained and in good operating condition?		✓					
Is idle equipmen	t turned off or throttled down?		✓					
Is powered mech materials?	nanical equipment covered or shielded by appropriate acoustic				✓			
Is silenced equip	oment used where appropriate?				✓			
Are noise enclos	sures or noise barriers used where necessary?				✓			
Does specified e	equipment has valid noise label?				✓			
Are Construction	Noise Permits (CNPs) available for inspection?				✓			
Major Noise Sou	rrceTraffic		✓ Cor	nstruction	activities ins	ide the site		
	Construction activities outside of site		Oth	ers N	lil .			



Water Qua	lity & Drainage	Yes	NO	NA	NC	Follow- up	Remarks
Is a wastewater discharge	license obtained for the Project?	✓					
Is site effluent discharged i	n accordance with the discharge license?	√					
Is the discharge of silty wat	er avoided?	✓					
Is drainage adequate?		✓					
Is drainage system well ma	intained?	\checkmark					
Are there temporary ditches	s for runoff discharge into appropriate watercourse?	✓					
Are there sedimentation tar	nks for settling runoff prior to discharge?	✓					
Are the sedimentation tank	s: Constructed of pre-formed individual cells?	\checkmark					
	With adequate capacity?	\checkmark					
	Free from silt and sediment?	✓					
Are there neutralization tan	ks for concrete batching/mixing discharge?			✓			
Are there oil interceptors in	drainage system?			✓			
Is wheel wash facility provide	ded at every site exit?	\checkmark					
Are vehicles and plant clea	ned of earth, mud & debris before leaving the site?	\checkmark					
Are wheel washing facilities	s regularly inspected and maintained?	✓					
Are toilets provided on site	? If so, are they properly maintained?	\checkmark					
Are manholes covered and	sealed?			✓			
Is oil leakage or spillage av	oided?	\checkmark					
Waste Management and F	Potential Land Contamination						
General Refuse:	Are receptacles (rubbish bins) available?	\checkmark					
	Is there regular and proper disposal?		✓				
	Is proper sorting and recycling implemented?	✓					
Construction Waste:	Is generation of construction waste minimized?	✓					
	Is waste sorting implemented on site?	\checkmark					
	Is construction waste reused where practicable?	\checkmark					
	Is construction waste properly disposed of?	✓					
	Are disposal records available for inspection?	✓					
Chemical waste/waste oil	Is there designated storage area?	\checkmark					
	Is chemical waste stored properly?	✓					
	Is there proper disposal?	✓					
	Is chemical waste license available for inspection?	✓					
Excavated Materials	Do excavated materials appear uncontaminated?	✓					
	Are appropriate procedures followed if contaminated materials exist?			✓			
	Are disposal records available for inspection?	✓					
Chemical/Fuel	Is chemical/fuel stored in bounded area?	✓					
	Is bund capacity adequate (>110% of the largest tank)?	\checkmark					
	Are storage areas lockable?	\checkmark					
Is foam, oil, grease or othe avoided?	r objectionable matters in water or nearby drains of sewer	✓					



Remarks:

Follow up

Follow up actions completed.

Observations Recorded in this Site Inspection:





Materials should be removed to avoid damage to the roots of the trees.



Materials on the tree should be removed to avoid damage to the tree.

Signatures:

Env. Auditor

Contractor's Representative

IC(E) Auditor

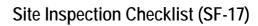
Resident Site Staff

Name : Anfernee Chow

Name: Edwin Leung

Name:

Name:





Project	DC/2005/02 Construction of Sewers, Rising Mains & Sewage Pumping Station at Kam Tin, Nam Sang Wai and Au Tau in Yuen Long			Contractor:			Leader Civil Engineering Corp. Ltd				
	Sang wai ai	nd Au Tau in Yuen Long	Engin	Engineer:			Babtie Asia Ltd				
Inspected by:	ET Auditor:	Anfernee Chow	IEC:			Mott MacDonald Hong Kong Ltd					
	Contractor Re	ep: Edwin Leung	Enviro	onmental ⁻	Team:	Action-Un	ited Env	/ironmenta	I Services &		
	IEC's Rep:		Insped	ction Date	& Time:	Consulting 24 March	_	30)			
	RE's Rep:			dist Refer		DSD-AT24	•				
			No.:								
General Meteore	ological Informa	ation									
Weather	Sunny	Fine Cloudy		Overcast		Drizzle		Rain	Hazy		
Temp:	23 °C										
Humidity:	High (R	H > 90%) ✓ Moderate (9	00% > RH >	> 50%)		Low (RH	< 50%)				
Wind:	Calm	✓ Light Breeze		Strong							
Air Ovelity								Falle			
Air Quality				Yes	NO	NA	NC	Follow- up	Remarks		
Is hoarding of no	t less than 2.4m	provided?		✓							
Are site vehicles	traveling within	controlled speed limit?		\checkmark							
Are site vehicles	movement confi	ned to designated haul roads?		✓							
Are public roads	outside site exits	s kept clean and free from dust?		√							
Are haul roads a	nd unpaved surf	aces watered regularly to avoid dust generation	?	✓							
Are there wheel	washing facilities	s provided at site exits?		✓							
Is water spraying	g used during the	main dust-generating activities?		✓							
Are the excave impermeable/tarp		oile of dusty materials kept wet or cove	ered by	✓							
Is exposed area	of ground covere	ed or watered frequently?		√							
Are load on vehic	cles covered by	clean impervious sheeting?				V					
Are vehicles and	equipment switch	ched off while not in use?		✓							
Are smoky emiss	sions from plants	/equipment avoided?		√							
Is open burning a	avoided?			✓							
Observable dust	sources	Wind erosion		✓NA							
		Loading/unloading of materials		Oth	ners _						
Construction No	oise										
Are the construct	tion works sched	luled to minimize noise nuisance?		✓							
Are the works or	equipment sited	to minimize noise nuisance?		✓							
Are all plant and	equipment well i	maintained and in good operating condition?		✓							
Is idle equipment	t turned off or thr	ottled down?		✓							
Is powered mech materials?	nanical equipmer	nt covered or shielded by appropriate acoustic				V					
Is silenced equip	ment used wher	e appropriate?				✓					
Are noise enclos	ures or noise ba	rriers used where necessary?				<u> </u>					
Does specified e	quipment has va	lid noise label?				<u> </u>					
•		CNPs) available for inspection?				<u> </u>					
Major Noise Sou		Traffic		C∩	nstruction	n activities ins	ide the site				
,		Construction activities outside of site		_		vil					



Water Qual	ity & Drainage	Yes	NO	NA	NC	Follow- up	Remarks
Is a wastewater discharge I	icense obtained for the Project?	✓					
Is site effluent discharged in	n accordance with the discharge license?	✓					
Is the discharge of silty wat	er avoided?	✓					
Is drainage adequate?		✓					
Is drainage system well ma	intained?	✓					
Are there temporary ditches	s for runoff discharge into appropriate watercourse?	✓					
Are there sedimentation tar	aks for settling runoff prior to discharge?	✓					
Are the sedimentation tanks	s: Constructed of pre-formed individual cells?	✓					
	With adequate capacity?		✓				
	Free from silt and sediment?	✓					
Are there neutralization tan	ks for concrete batching/mixing discharge?			✓			
Are there oil interceptors in	drainage system?			✓			
Is wheel wash facility provid	ded at every site exit?	√					
Are vehicles and plant clear	ned of earth, mud & debris before leaving the site?	✓					
Are wheel washing facilities	regularly inspected and maintained?	✓					
Are toilets provided on site?	If so, are they properly maintained?	✓					
Are manholes covered and	sealed?			✓			
Is oil leakage or spillage av	oided?	✓					
Waste Management and F	Potential Land Contamination						
General Refuse:	Are receptacles (rubbish bins) available?	✓					
	Is there regular and proper disposal?	✓					
	Is proper sorting and recycling implemented?	✓					
Construction Waste:	Is generation of construction waste minimized?	√					
	Is waste sorting implemented on site?	√					
	Is construction waste reused where practicable?	✓					
	Is construction waste properly disposed of?	✓					
	Are disposal records available for inspection?	✓					
Chemical waste/waste oil	Is there designated storage area?	✓					
	Is chemical waste stored properly?	✓					
	Is there proper disposal?	✓					
	Is chemical waste license available for inspection?	✓					
Excavated Materials	Do excavated materials appear uncontaminated?	✓					
	Are appropriate procedures followed if contaminated materials exist?			√			
	Are disposal records available for inspection?	✓					
Chemical/Fuel	Is chemical/fuel stored in bounded area?	✓					
	Is bund capacity adequate (>110% of the largest tank)?	✓					
	Are storage areas lockable?	✓					
Is foam, oil, grease or other avoided?	objectionable matters in water or nearby drains of sewer	✓					



Remarks:

Follow up

Follow-up actions completed.

Observations Recorded in this Site Inspection:



Overflow of desilting tank observed, the Contractor was recommended to place extra desilting tank after heavy rain.



Stagnant water accumulated in the drip tray after heavy rain, the Contractor was reminded to remove the stagnant water.

Si	ar	าลเ	tu	r۵	s.

Env. Auditor	Contractor's Representative	IC(E) Auditor	Resident Site Staff
All The second	Jenny 40 thin		
Name : Anfernee Chow	Name: Edwin Leung	Name:	Name:

Agreement No. CE37/2005 (EP) Environmental Monitoring and Audit for Kam Tin Trunk Sewerage Phase 1 and Au Tau Trunk sewers

MONTHLY SITE INSPECTION CHECKLIST

Inspectio	Date 24 Mar 200 Time 103	1 - [[230] Inspected I	ET: Anterne Chow DSD: WK Tsorg
Site Loca	tion Wan San War Rd Wan San War Pouring Rd Spa Po Purping Station Ko Po Road, Kan Purping station		DSD: WK Tsorg IEC: Benny Lin (Soc
Weather			
Condition	Sunny Fine Overcast	Drizzle Rain	Storm Hazy
Temperatu	re 20°C Humidity V	High Moderate	Low
Wind	Calm Light Breeze	Strong Direction	NE
EIA ref:	Construction Phase	Close-out N/A Y on last or comments not Y/N obs	'es No Photo/Remarks
	Air Quality - Construction Phase		
3.5	 Are hoardings of not less than 2.4m high provided along site boundary? 	he	✓
3.5	 Is the portion of any road leading only to construction s that is within 30m of a vehicle entrance or exit kept clear dusty materials? 		
3.5	 Are stockpiled dusty materials covered by impervious sheeting and placed in an area sheltered on top and 3 side or sprayed with water? 		
3.5	 Are dusty material loads on vehicles sprayed with water pr to loading and unloading? 	or 🗸	
3.5	Are all vehicles washed to remove dusty materials from body and wheels before leaving site?	its	
3.5	Are vehicles which are carrying dusty materials cover entirely by impervious sheeting when leaving site?	ed 🗸	
3.5	 Are surfaces where any mechanical breaking operation taken place sprayed? 	es	
3.5	 Are working area of any excavation sprayed with wat immediately before, during and immediately after t operation? 		
3.5	 Where a scaffolding is erected around the perimeter of building under construction, are effective dust screer sheeting or netting provided to enclose the scaffolding fro the ground floor level of the SPS, or a canopy from the fi floor level up to the highest level of the scaffolding? 	s, m	/
3.5	Are skip hoists for material transport totally enclosed?		

3.7	 Have dust monitors been provided at the following locations: Boundary facing scattered house in NSW (AM1) Boundary facing Fung Kat Heung (AM5) Boundary facing scattered house near route 3 (AM6)
	Construction Noise Demolition works
4.7.1	Are quiet PME which meet the SWLs from BS 5228:Part 1: 1997 used?
4.7.1	Sewage Pumping Stations P1, P2 & P3 • Are quiet PME which meet the SWLs from BS 5228:Part 1: 1997 used?
4.7.1	Are temporary noise barrier, in the form of a site hoarding (with superficial density of at least 20kg/m2, with no substantial gaps), along the site boundaries of the pumping station sites adopted?
4.7.1	Sewers and Rising Mains using Open Trench • Are quiet PME which meet the SWLs from BS 5228:Part 1: 1997 used?
4.7.1	Are handheld breakers used for all initial road opening activities, when breaking tarmac/concrete road surface to a depth of 300mm or when granular material is reached?
4.7.1	Are movable noise barriers or 3 sided enclosures installed for all initial road opening activities (breaking tarmac/concrete road surface to a depth of 300mm or when granular material is reached) where there NSRs within 50m of the line of sight?
4.7.1	Sewers and Rising Mains using Pipe Jacking • Are quiet PME which meet the SWLs from BS 5228:Part 1: 1997 used?
4.7.1	Road Pavement and Finishes Are quiet PME which meet the SWLs from BS 5228:Part 1: 1997 used?
4.9.1	Have noise monitors been provided at the following locations: (NM3) Scattered house in NSW (NM4) Scattered house in NSW (NM6) Scattered house near Route 3 (NM7) Fung Kat Heung
	Construction Runoff and Site Drainage
	Are perimeter cut-off drains to direct off-site water around the site constructed with internal drainage works and erosion and sedimentation control facilities implemented. Are channels (both temporary and permanent drainage pipes and culverts), earth bunds or sand bag barriers provided on site to direct stormwater to silt removal facilities?
	Are dikes or embankments for flood protection implemented around the boundaries of earthwork areas. Are sediment/silt traps incorporated in the permanent drainage channels to enhance deposition rates?
	Are silt removal facilities provided with retention time for silt/sand traps of 5 minutes under maximum flow conditions? See Ohs.
	Are construction works programmed to minimize surface excavation works during the rainy seasons (April to September)?
	Are slopes minimised and erosion potential reduced?
	Is deposited silt and grit removed regularly and disposed of by spreading evenly over stable, vegetated areas?

	 Are measures taken to minimise the ingress of site drainage into excavations? Is water pumped out from trenches of foundation excavations discharged into storm drains via site removal facilities? 	or
	 Are open stockpiles of construction materials (for example aggregates, sand and fill material) of more than 50m covered with tarpaulin or similar fabric during rainstorms? 	3
	 Are manholes (including newly constructed ones) adequated covered and temporarily sealed? 	У
	Are precautions taken before rainstorms?	
	Are all vehicles and plant cleaned before leaving site?	
	 Is solid waste, debris and rubbish on site appropriatel collected, handled and disposed of properly to avoid wate quality impacts? 	
	 Are all fuel tanks and storage areas provided with locks an sited on sealed areas, within bunds of a capacity equal to 110% of the storage capacity of the largest tank to preven spilled fuel oils from reaching water sensitive receivers nearby? 	ot
	Sewage Effluent - Construction Phase	
	1) Are portable chemical toilets and sewage holding tanks provided? Is handling the construction sewage generated fo collection and disposal of this waste? Is a licensed contractor employed?	r . /
	Waste Management - Construction Phase	
6.6.2	 Are the necessary waste disposal permits from the appropriate authorities in placed for chemical and C&E wastes, in accordance with the Waste Disposal (Chemica Waste) (General) Regulations and the Land (Miscellaneous Provisions) Ordinance (Cap 28)? 	
6.6.2	 Is chemical waste that is produced, as defined by Schedule of of the Waste Disposal (Chemical Waste) (General Regulation, being handled in accordance with the Code of Practice on the Packaging, Labelling and Storage of Chemical Wastes? 	
6.6.2	 Are containers used for the storage of chemical wastes suitable for the substance they are holding, resistant to corrosion, maintained in a good condition, and securely closed; have a capacity of less than 450 liters unless the specification has been approved by the EPD; and display a label in English and Chinese in accordance with instructions prescribed in Schedule 2 of the regulation? 	
6.6.2	• Is the storage area for chemical wastes clearly labelled and used solely for the storage of chemical waste; enclosed on at least 3 sides; have an impermeable floor and bunding of sufficient capacity to accommodate 110% of the volume of the largest container or 20 % of the total volume of waste stored in that area, whichever is the greatest; have adequate ventilation; covered to prevent rainfall entering; and arranged so that incompatible materials are adequately separated?	
6.6.2	 Is disposal of chemical waste via a licensed waste collector; be to a facility licensed to receive chemical waste, such as the Chemical Waste Treatment Centre which also offers a chemical waste collection service and can supply the necessary storage containers; or be to a reuser of the waste, under approval from the EPD? 	
6.6.2	 Are trip tickets for disposal available to monitor disposal of C&DM and solid wastes at public filling and landfills, and to control fly tipping? 	

	Lan	d Contamination - Construction Phase			-	
7.5.6	•	Is a revised CAP submitted to the EPD before commencement of construction works? Is the CAP implemented and findings of the investigations reported in the CAR, before ground disturbance is allowed?	, i			
7.5.6	•	If land contamination is confirmed, has a RAP been prepared and submitted to EPD?	\ \ \	/		
7.5.6	•	Are contaminated sites remediated in accordance with the approved CAR/RAP?	~		-	
	Fco	logy - Construction Phase				
8.7.1	•	Are construction activities prohibited during November to March for the sections of works within the WCA and WBA, and close to locations of ecologically sensitive species.		/		
8.7.1	•	During November to March periods, are regular site inspections (at least twice a month) undertaken by ET to ensure proper implementation of this restriction?				
8.7.2	•	Is pipe jacking method used for sewers and rising mains crossing over MDC within the WCA and WBA?		V		
8.7.2	•	During November to March, are regular site inspections (at least twice a month) undertaken by ET for the remaining sewerage sections (including parts of S4, S5 and S6) within the WCA and WBA where construction activities cannot be rescheduled?				
8.7.2	•	The site inspections shall check and report the number of workfronts and implementation of mitigation measures in the monthly EM&A Report.		/	-	
8.7.3	•	Are quietened construction plant and equipment used for PS (P2 and P3) and sewers (S4, S5, S6) within the WCA and WBA?	\checkmark		1	
8.7.4	•	For P1-P3, have fences along the boundary of the pumping stations construction sites been erected?		/	1 <u>2</u>	
8.7.4	•	There shall be no filling and dumping to the remaining abandoned fishpond at P2.		V		
8.7.4	•	Are silt removal facilities, designed to the ProPECC Note PN1/94, installed and operated at the P1 to P3 sites? The minimal total combined volume of the silt removal facilities at P3 (NSW SPS) should be 15m3.		/		
8.7.4	•	There shall be no open fires within the site boundary.		V		
8.7.4		Have temporary fire fighting equipment provided in the works areas.				
	ē					
	•	Have the implementation of mitigation measures (i.e., top soil reused, new compensatory planting) been reported in the monthly EM&A?		/		
	•	The first monthly EM&A Report should report on the appearance of the temporary hoarding barriers.		V		
	•	Are screen planting (3m wide) and trees with dense canopy (up to 5m) provided?	/			
	•	Is felling of mature trees kept to a minimum?				

OTHER OBSERVATIONS

This month's observations (24 Mar 2009)

- 1. Mold oil drum was placed on bare ground instead of drip tray. The Contractor was reminded to store it properly inside drip tray (Nam Sang Wai Sewage Pumping Station).
- 2. The Contractor was reminded to clear the mud inside sedimentation tanks after rainfall. The Contractor was also recommended to review the capacity of sedimentation tanks during wet reason.
- 3. The Contractor was reminded to drain off the rainwater in drip trays after rainfall.

Follow-up last month's observation (17 Feb 2009)

1. Oil drum was provided with drip tray at Nam Sang Wai Sewage Pumping Station.

DSD Representati	ive	Contractor Representative	ETL	IEC
()	()	(leas worky)	(Benny Lin)

Agreement No. CE37/2005 (EP) Environmental Monitoring and Audit for Kam Tin Trunk Sewerage Phase 1 and Au Tau Trunk Sewers

MONTHLY SITE INSPECTION PHOTOS 24 March 2009 Environmental Observations

This month's observations

This month's observations	This month's observations
Chemical Waste	Chemical Waste
S6001401 Oil drum was provided with drip tray	DSC00741 Mold oil drum was placed on bare
at Nam Sang Wai Sewage Pumping Station. The	ground instead of drip tray. The Contractor was
Contractor was reminded to drain off the	reminded to store it properly inside drip tray
rainwater in the drip trays after rainfall.	(Nam Sang Wai Sewage Pumping Station).
Water Quality	
	Control of the contro
DSC00754 The Contractor was reminded to clear	DSC00721 The Contractor was also
the mud inside sedimentation tanks after rainfall.	recommended to review the capacity of
	sedimentation tanks during wet reason.