

JOB No.: TCS00310/06

VERSION No.: 2

DRAINAGE SERVICES DEPARTMENT CONTRACT No.: DC/2005/02

CONSTRUCTION OF SEWERS, RISING MAINS & SEWAGE PUMPING STATION AT KAM TIN, NAM SANG WAI AND AU TAU IN YUEN LONG

MONTHLY ENVIRONMENTAL MONITORING & AUDIT (EM&A) REPORT FOR MAY 2009 (No. 38) (DESIGNATED ELEMENTS)

PREPARED FOR

LEADER CIVIL ENGINEERING CORPORATION LIMITED

#### **Quality Index**

Date Reference No.			
10 June 2009	TCS00310/06/600/R0860v2		
Prepared By Certified By		Approved By	Verified By
Ben Tam David Yeung		TW Tam	Dr. Anne F Kerr

Environmental Consultant Environmental Team Leader General Manager Independent Environmental Checker

Version No.	Date	Remarks
1	4 June 2009	First Submission
2	10 June 2009	Amended against IEC's comments on 9 June 2009

This report has been prepared by Action-United Environmental Services & Consulting with all reasonable skill, care and diligence within the terms of the Agreement with the client, incorporating our General Terms and Conditions of Business and taking account of the resources devoted to it by agreement with the client. We disclaim any responsibility to the client and others in respect of any matters outside the scope of the above. This report is confidential to the client and we accept no responsibility of whatsoever nature to third parties to whom this report, or any part thereof, is made known. Any such party relies upon the report at their own risk.



#### **EXECUTIVE SUMMARY**

- ES01. Leader Civil Engineering Corporation Limited (the Contractor) has been awarded the DSD Contract DC/2005/02 Construction of Sewers, Rising Mains and Sewage Pumping Station at Kam Tin, Nam Sang Wai and Au Tau in Yuen Long (the Project). The Project requires an Environmental Monitoring and Audit (EM&A) program to be implemented by an Environmental Team (ET) throughout the contract period in compliance with the requirements as stated in the project Environmental Permit (EP-220/2005) and the Project's Updated EM&A (Designated Elements) Manual.
- ES02. This Monthly Environmental Monitoring and Audit (EM&A) Report for May 2009 (No. 38) presents the environmental impact monitoring and audit (EM&A) program conducted from 1 to 31 May 2009 for the Designated Elements. The EM&A program in May 2009 covered air quality, construction noise and waste management only.

#### BREACH OF ACTION AND LIMIT (AL) LEVELS

- ES03. No 24-hour TSP monitoring result that triggered the Action or Limit Level was recorded in this month.
- ES04. No construction noise complaint (Action Level) or exceeded the Limit Level was recorded in this month.

#### **COMPLAINT LOG**

ES05. No environmental complaint was received in this month.

#### NOTIFICATION OF ANY SUMMONS AND SUCCESSFUL PROSECUTION

ES06. There was no environmental summons or prosecution in this month.

#### **REPORTING CHANGES**

ES07. There are no changes in the reporting format or content in this month.

#### **FUTURE KEY ISSUES**

ES08. Construction activities to be undertaken in **June 2009** include sheet piling, excavation, pipe laying, backfilling, concreting, pipe jacking, grouting and extract sheet pile Potential environmental impacts arising from the works include construction waste, air quality, noise and water quality (particularly site runoff during rainy seasons). Environmental mitigation measures will be properly implemented and maintained as per the Mitigation Implementation Schedule to ensure site environmental performance is acceptable.



#### **TABLE OF CONTENTS**

1.0	BASI	C PROJECT INFORMATION1
2.0	ENV	IRONMENTAL STATUS2
3.0	SUM	MARY OF EM&A REQUIREMENTS3
		LEMENTATION STATUS4
		ITORING RESULTS5
		ORT ON NON-COMPLIANCE, COMPLAINTS, NOTIFICATIONS OF
	SUM	MONS AND SUCCESSFUL PROSECUTIONS10
7.0	OTH	ERS11
LIST	OF T	ABLES
TABL	E <b>2-1</b>	WORK UNDERTAKEN AND ILLUSTRATIONS OF MITIGATION MEASURES
TABL	E 2-2	DESCRIPTION OF THE MONITORING STATIONS
		SUMMARY OF EM&A REQUIREMENTS
		ACTION AND LIMIT LEVELS FOR AIR QUALITY
		ACTION AND LIMIT LEVELS FOR CONSTRUCTION NOISE
		STATUS OF ENVIRONMENTAL LICENSES AND PERMITS
		MONITORING EQUIPMENT USED IN IMPACT EM&A PROGRAM
TABL	E 5-2	LOCATION OF AIR QUALITY AND CONSTRUCTION NOISE MONITORING STATIONS/LOCATIONS
TABL	E 5-3	SUMMARY OF AIR QUALITY MONITORING RESULTS
TABL	Е 5-4	SUMMARY OF NOISE MONITORING RESULTS AT NM3
TABL	E 5-5	SUMMARY OF NOISE MONITORING RESULTS AT NM4
TABL	E <b>5-6</b>	SUMMARY OF NOISE MONITORING RESULTS AT NM6
TABL	E <b>5-7</b>	SUMMARY OF NOISE MONITORING RESULTS AT NM7
TABL	E <b>5-8</b>	MONITORING SCHEDULE FOR THE NEXT MONTH
TABL	Е <b>7-1</b>	SUMMARY OF WASTE QUANTITIES FOR DISPOSAL
TABL	E <b>7-2</b>	SUMMARY OF WASTE QUANTITIES FOR REUSE/RECYCLING
LIST	OF A	<u>INNEXES</u>
ANNE	x A	PROJECT SITE LAYOUT
ANNE	хB	PROJECT ORGANIZATION AND MANAGEMENT STRUCTURE
ANNE	x C	CONSTRUCTION PROGRAM
ANNE	x D	PHOTOGRAPHICAL RECORDS – NOISE BARRIER ON-SITES
ANNE	хE	LOCATIONS OF MONITORING STATIONS
ANNE		EVENT AND ACTION PLAN
ANNE	x G	MITIGATION IMPLEMENTATION SCHEDULE
ANNE		EQUIPMENT CALIBRATION CERTIFICATES
ANNE	ΧI	METEOROLOGICAL DATA
ANNE	хJ	GRAPHICAL PLOTS OF AIR QUALITY AND CONSTRUCTION NOISE MONITORING
		RESULTS
<b>ANNE</b>	хK	PROFORMA OF SITE INSPECTION AND IEC AUDIT



#### 1.0 BASIC PROJECT INFORMATION

- 1.01 Leader Civil Engineering Corporation Ltd (the Contractor) has been awarded the DSD Contract DC/2005/02 Construction of Sewers, Rising Mains and Sewage Pumping Station at Kam Tin, Nam Sang Wai and Au Tau in Yuen Long (the Project). The Project is part of the Yuen Long and Kam Tin Sewerage and Sewage Disposal (YLKTSSD) Scheme. A site layout map showing the site boundary and the work areas is shown in Annex A.
- 1.02 This **Monthly EM&A Report for May 2009 (No. 38)** (Designated Elements Construction Phase) summarizes the impact monitoring results and audit findings from **1 to 31 May 2009**.

#### **PROJECT ORGANIZATION**

1.03 The organization chart and lines of communication with respect to the on-site environmental management and monitoring program are shown in **Annex B**.

#### CONSTRUCTION PROGRAM OF THIS MONTH

1.04 A construction program showing the construction work undertaken in this month Is shown in **Annex C**. Environmental mitigation measures implemented are given in **Table 2-1**.

#### MANAGEMENT STRUCTURE

1.05 The management structure of the Project is provided in **Annex B**.

#### CONSTRUCTION ACTIVITIES UNDERTAKEN IN THIS MONTH

1.06 The major construction activities undertaken during this month under the Environmental Permit (EP-220/2005) were as follows:-

Kam Tin Pumping Station (P1)

- Excavation
- Pipe jacking
- Grouting

#### Sha Po Pumping Station (P2)

- Sheet piling
- Excavation
- Backfilling
- Concreting

#### Nam Sang Wai Pumping Station (P3)

- Backfilling
- Concreting

#### Nam Sang Wai Road (S4)

- Sheet piling
- Excavation
- Pipe laying
- Backfilling
- Concreting
- Extract sheet pile

#### Pok Wai South Road (S5 and S6)

- Backfilling
- Concreting



#### 2.0 ENVIRONMENTAL STATUS

#### WORKS UNDERTAKEN IN THIS MONTH

2.01 A summary of the works undertaken in this month with illustrations and environmental mitigation measures implemented is shown in **Table 2-1**.

Table 2-1 Work Undertaken and Illustrations of Mitigation Measures

Locations	Description of Construction Activities	Environmental Mitigation Measures	EM&A Ref.
P1 (Kam Tin Pumping Station)	<ul><li>Excavation</li><li>Pipe jacking</li><li>Grouting</li></ul>	<ul> <li>Erect 2.4m high noise barrier hoarding around the works area at P1, P2 and P3</li> <li>Remove dust and spray water at the construction access</li> <li>Cover the stockpiles of dusty material properly</li> <li>Spray water to all dusty materials immediately before loading and unloading</li> </ul>	A2 A3
P2 (Sha Po Pumping Station) and P3 (Nam Sang Wai Pumping Station	<ul><li>Sheet piling</li><li>Excavation</li><li>Backfilling</li><li>Concreting</li></ul>	<ul> <li>Wash the wheels of vehicles before leaving the site</li> <li>Install and use power-operated cover at the dump trucks</li> <li>Spray water at the pavement breaking locations</li> <li>Spray the working area of excavation frequently</li> <li>Maximize the use of quiet PME on site</li> <li>Apply and obtain appropriate waste disposal licenses</li> </ul>	• A5 A6 A7 A8 B1, B2 & F5 D1
S4 (Nam Sang Wai Road) and S5 & S6 (Pok Wai South Road)	<ul> <li>Sheet piling</li> <li>Excavation</li> <li>Pipe laying</li> <li>Backfilling</li> <li>Concreting</li> <li>Extract sheet pile</li> </ul>	<ul> <li>Handle, store and dispose of chemical wastes as per relevant regulations</li> <li>Implement trip-ticket system for waste disposal</li> <li>Restrict open fires and provide fire fighting equipment in the works area</li> </ul>	D4 D5 F9 H1 I1 & I2

2.02 Photographic records showing the implemented 2.4m high noise barrier at the pumping station (S3) are shown in **Annex D**.

#### **PROJECT DRAWINGS**

- 2.03 Drawings showing the work areas under EP-220/2005 and the locations of the designated monitoring stations are presented in **Annex E**.
- 2.04 There are four designated air quality monitoring stations (AM1, AM5, AM6 & AM7) and four noise monitoring stations (NM3, NM4, NM6 & NM7) under the project EP. Locations of the monitoring stations and description are summarized in Table 2-2.

Table 2-2 Description of the Monitoring Stations

Station	Nature of Premise	Site Work Description	<b>Station Coordinates</b>		
ID	D Nature of Frenche Site Work Description		Northern	Eastern	
AM1	Site Boundary in NSW		835829	822910	
AM5	Site Boundary in FKH	Excavation;	835121	823515	
AM6	Site Boundary in KT	Sheet piling;	833308	823987	
AM7	Site Boundary in NSW	Backfilling;	836171	822586	
NM3	Village House in NSW	Pipe laying;	835808	822817	
NM4	Village House in NSW	Concreting; and	835282	822811	
NM6	Village House in KT	Extract sheet pile	833288	823999	
NM7	Village House in FKH		835121	823495	



#### 3.0 SUMMARY OF EM&A REQUIREMENTS

#### MONITORING PARAMETERS

- 3.01 Environmental monitoring and audit requirements are set out in the Updated EM&A Manual. Air quality and construction noise have been identified as the key monitoring parameters during the construction phase of the project.
- 3.02 A summary of the impact EM&A requirements for air quality and construction noise is shown in **Table 3-1**.

Table 3-1 Summary of EM&A Requirements

Environmental Aspect	Monitoring Parameters	
Air Quality	24-hour TSP	
Construction Noise	Leq 30min day time 07:00 to 19:00 (Supplementary L10 and L90 for reference.)	

#### ENVIRONMENTAL QUALITY PERFORMANCE LIMITS

3.03 A summary of the Action/Limit (A/L) Levels for air quality and construction noise is shown in Tables 3-2 and 3-3.

Table 3-2 Action and Limit Levels for Air Quality

Monitoring Locations	Action Level (µg/m³)		Limit Level (µg/m³)	
Withitto ing Locations	1-hour TSP	24-hour TSP	1-hour TSP	24-hour TSP
AM1	> 391	> 184	> 500	> 260
AM5	> 353	> 237	>500	> 260
AM6	> 329	> 183	> 500	> 260
AM7	> 383	> 204	> 500	> 260

Table 3-3 Action and Limit Levels for Construction Noise

Monitoring Period		d	Action Level	Limit Level	
0700-1900	hours	on	normal	When one or more documented	> 75 dB(A)
weekdays				complaints are received	> 13 dB(A)

#### EVENT AND ACTION PLANS

3.04 An Event Action Plan for air quality and construction noise has been implemented for this project. Details of the Event Action Plan are presented in **Annex F**.

#### **ENVIRONMENTAL MITIGATION MEASURES**

3.05 The project EIA report has recommended environmental mitigation measures to minimize potential environmental impacts arising from the construction of the project. A full list of the mitigation measures is detailed in **Annex G**.

#### ENVIRONMENTAL REQUIREMENTS IN CONTRACT DOCUMENTS

3.06 The environmental requirements in the contract documents generally refer to the compliance of the requirements as stipulated in the project EP (EP-220/2005) and the updated EM&A Manual.



#### 4.0 IMPLEMENTATION STATUS

- 4.01 The implementation status of environmental protection and pollution control/mitigation measures as recommended in the project EIA report are summarized in **Table 2-1** and the implementation schedule as shown in **Annex G**.
- 4.02 The status of permits, licenses, and/or notifications related to environmental protection under this Project during the month is presented in **Table 4-1**.

Table 4-1 Status of Environmental Licenses and Permits

Items	Item Description	License/Permit Status
1	Environmental Permit No.: EP-220/2005	Issued in June 2005
	` '	Notified EPD on 24 Dec 2005
3	Chemical Waste Producer Registration (No. 5213-528-L2544-08)	Registration on 27 Jan 2006
4	Water Pollution Control (Discharge License No. 1U434/1)	Issued on 8 May 2006
5	Account for Disposal of Construction Waste No. 5004959	Registration on 27 Dec 2005



#### 5.0 MONITORING RESULTS

#### MONITORING METHODOLOGY OF AIR QUALITY MONITORING

- 5.01 The 24-hour TSP monitoring was carried out by a High Volume Air Sampler (HVAS) in compliance with the updated EM&A Manual. The HVAS employed complies with the PS specifications including.
  - Power supply of 220v/50 Hz for 24-hour continuous operation;
  - 0.6-1.7m<sup>3</sup>/min (20-60 SCFM) adjustable flow rate;
  - A 7-day mechanical timer for 24-hour operation;
  - An elapsed time indicator with  $\pm 2$  minutes accuracy for 24-hour operation;
  - Minimum exposed area of 63in<sup>2</sup>;
  - Flow control accuracy of  $\pm 2.5\%$  deviation over 24-hour operation;
  - An anodized aluminum shelter to protect the filter and sampler;
  - A motor speed-voltage control to control mass flow rate with accuracy of  $\pm 2.5\%$  deviation over 24-hour sampling period;
  - Provision of a flow recorder for continuous monitoring;
  - Provision of a peaked roof inlet;
  - Incorporation with a manometer; and
  - An 8"x10" stainless steel filter holder to hold, seal and easy to change the filter paper.
- 5.02 The filter papers used in 24-hour TSP monitoring were of size 8"x10" and provided by a local HOKLAS-accredited laboratory, ALS Techichem Pty (HK) Limited (HOKLAS No. 66). The filters papers after measurements were returned to the laboratory for the required treatment and analysis. The validation of all monitoring practices and data were following the in-house QA/QC procedures. Blank filters samples were collected and delivered to the HOKLAS-accredited laboratory for QA/QC check.
- 5.03 The meteorological information in this month was obtained from Lau Fau Shan Station of the Hong Kong Observatory (HKO).

#### METHODOLOGY FOR CONSTRUCTION NOISE MONITORING

- Noise measurements were taken in terms of the A-weighted equivalent sound pressure level (Leq) measured in decibels (dB). Supplementary statistical results ( $L_{10}$  and  $L_{90}$ ) were also obtained for reference.
- 5.05 Hand-held sound level meters and associated acoustical calibrators in compliance with the International Electrotechnical Commission (IEC) Publication 651:1979 (Type 1) and 804:1985 (Type 1) specifications were used for taking the baseline noise measurements.
- 5.06 Windshield was fitted in all measurements. All noise measurements were made with the meter set to FAST response and on the A-weighted equivalent continuous sound pressure level (Leq).
- 5.07 No noise measurement was made in the presence of fog, rain, wind with a steady speed exceeding 5m/s or wind with gusts exceeding 10m/s.

#### LABORATORY AND MONITORING EQUIPMENT USED

- 5.08 A local HOKLAS-accredited laboratory, ALS Technichem (HK) Pty Ltd (HOKLAS No. 66), is responsible for the analytical testing of the 24-hour TSP filter papers.
- 5.09 Monitoring equipment used in the impact EM&A program is presented in **Table 5-1**.



Table 5-1 Monitoring Equipment Used in Impact EM&A Program

Env. Aspect	Parameters	Monitoring Equipment			
Air Quality		Greasby Anderson GMWS2310 High Volume Air Sampler			
Noise	Leq(30mins)	B&K Sound Level Meter (Type 2238) and Acoustics Calibrator (Type 4231)			

#### **EQUIPMENT CALIBRATION**

- 5.10 Initial calibration of the HVAS was performed upon installation and thereafter at a six month intervals in accordance with the manufacturer's instruction using the NIST-certified standard calibrator (Tisch Calibration Kit Model TE-5025A). The calibration data are properly documented and the records are maintained by ET for future reference. HVAS of AM5 and AM6 was required calibration in this month, HVAS of AM5 and AM6 monitoring equipment required to calibrate in next month. Updated calibration certificate and schedule is shown in Annex H.
- 5.11 The sound level meters were calibrated using an acoustical calibrator prior to and after measurements. The meters are regularly calibrated in accordance with the manufacturer's instructions. Prior to and following each noise measurement, the accuracy of the sound level meter was checked using an acoustical calibrator generating a known sound pressure level at a known frequency. Measurements were considered valid only if the calibration levels before and after the noise measurement agree to within 1.0 dB.
- 5.12 Calibration certificates of the sound level meters will provide depend on the annual calibration had undertaken.

#### PARAMETERS MONITORED

5.13 The environmental parameters monitoring in this month were compliance with the monitoring requirements as in **Table 3-1**.

#### MONITORING LOCATIONS

5.14 There are four designated air quality and four noise monitoring stations under the project EP. For this month, monitoring was carried out at four designated air (AM1, AM5, AM6 & AM7) and four noise (NM3, NM4, NM6 & NM7) monitoring stations. The locations of the designated monitoring stations are shown in **Table 5-2** and geographically in **Annex E**.

Table 5-2 Location of Air Quality and Construction Noise Monitoring Stations/Locations

Air Quality (4 Stations	8)				
AM1	Worksite boundary facing scattered house in Nam Sang Wai				
AM5 Worksite boundary facing Fung Kat Heung					
AM6	Worksite boundary facing scattered near Route 3				
AM7	Worksite boundary facing scattered house in Nam Sang Wai				
<b>Construction Noise (4</b>	Construction Noise (4 Locations)				
NM3	Village House in Nam Sang Wai				
NM4	Village House in Nam Sang Wai				
NM6	Scattered House near Route 3				
NM7	Fung Kat Heung				

#### MONITORING FREQUENCY AND PERIOD

5.15 The impact 24-hour TSP monitoring was conducted at the designated stations once every 6 days in compliance with the updated EM&A Manual. In this month, 16 monitoring events of 24-hour TSP monitoring were conducted.



5.16 The impact noise monitoring was conducted at the designated stations once every 6 normal working days in compliance with the updated EM&A Manual. Total of 16 monitoring events were carried out in this month.

#### MONITORING RESULTS AND SCHEDULE

- 5.17 Monitoring results in this month for air quality and construction noise were summarized at Tables 5-3 to 5-7.
- 5.18 No air quality exceedance or dust complaint was recorded in this month. Power failure was occurred at AM6 on 13 May 2009 and the scheduled 24-hour TSP monitoring has been affected, re-sampling to make up the lost sample was done on 14 May 2009

Table 5-3 Summary of Air Quality Monitoring Results

Date		24-hour TSP (μg/m³)			
Date	AM1	AM5	AM6	AM7	
7-May-09	129	103	98	55	
13-May-09	72	107	*91	65	
19-May-09	58	119	17	68	
25-May-09	27	91	24	42	
Average (Range)	72 (27-129)	105 (91-119)	57 (17-98)	58 (42-68)	
<b>Action / Limit</b>	> 184 / >260	> 237 / >260	> 183 / >260	> 204 / >260	

Note: All 24-hour TSP monitoring were preset to start at 00:00 on each monitoring date.

5.19 No construction noise complaint (Action Level) was received and no construction noise monitoring above the Limit Level was recorded in this month.

Table 5-4 Summary of Noise Monitoring Results at NM3

Date	Start Time	1st Leq5	2nd Leq5	3rd Leq5	4th Leq5	5th Leq5	6th Leq5	Leq30	Corrected* Leq30
8-May-09	11:04	45.9	48.7	48.5	51.4	50.3	48.8	49.3	52.3
14-May-09	9:45	46.7	50.2	51.3	48.6	46.7	45.9	48.7	51.7
20-May-09	9:46	45.9	45.3	46.7	48.7	51.3	50.4	48.6	51.6
26-May-09	9:52	48.7	49.2	49.9	50.3	51.4	49.5	49.9	52.9
Limit Level							75		

Note: \* A façade correction of +3 dB(A) has been added according to acoustical principles and EPD guidelines.

Table 5-5 Summary of Noise Monitoring Results at NM4

Date	Start Time	1st Leq5	2nd Leq5	3rd Leq5	4th Leq5	5th Leq5	6th Leq5	Leq30	Corrected* Leq30
8-May-09	10:13	44.5	45.9	45.7	43.2	44.6	44.9	44.9	47.9
14-May-09	10:42	45.9	47.3	47.6	49.4	51.3	48.2	48.6	51.6
20-May-09	9:00	46.8	45.4	44.7	47.2	49.5	50.1	47.7	50.7
26-May-09	10:51	55.2	53.9	54.8	56.7	55.5	52.6	55.0	58.0
Limit Level							75		

Note: \* A façade correction of +3 dB(A) has been added according to acoustical principles and EPD guidelines.

Table 5-6 Summary of Noise Monitoring Results at NM6

Date	Start Time	1st Leq5	2nd Leq5	3rd Leq5	4th Leq5	5th Leq5	6th Leq5	Leq30
8-May-09	11:27	59.3	55.7	56.2	55.5	55.0	54.8	56.4
14-May-09	11:28	56.5	56.4	55.5	54.5	55.7	55.4	55.7
20-May-09	11:30	60.7	59.3	61.6	57.3	60.0	62.1	60.4
26-May-09	11:27	63.0	61.9	60.4	62.8	64.0	65.4	63.2

<sup>\*</sup> re-sampling on 14 May 2009 to make up the lost sample.



	Limit Level		75
--	-------------	--	----

Note: \* Noise monitoring was undertaken at the façade, correction was not necessary

Table 5-7 Summary of Noise Monitoring Results at NM7

Date	Start Time	1st Leq5	2nd Leq5	3rd Leq5	4th Leq5	5th Leq5	6th Leq5	Leq30
8-May-09	9:00	59.4	58.7	58.9	60.3	58.3	57.2	58.9
14-May-09	9:00	45.7	46.2	46.8	47.9	50.2	48.7	47.9
20-May-09	11:15	48.7	47.1	50.4	51.7	52.4	50.9	50.5
26-May-09	9:00	50.4	51.3	50.9	50.5	48.7	47.2	50.0
Limit Level						75		

Note: \* Noise monitoring was undertaken at the façade, correction was not necessary.

#### 5.20 The tentative monitoring schedule for the coming month (June 2009) is shown in Table 5-8.

Table 5-8 Tentative Schedule of Monitoring for Next Month

Da	ate	Air Quality	<b>Construction Noise</b>
1-June-09	Mon	✓	
2-June-09	Tue		✓
3-June-09	Wed		
4-June-09	Thu		
5-June-09	Fri		
6-June-09	Sat	✓	
7-June-09	Sun		
8-June-09	Mon		✓
9-June-09	Tue		
10-June-09	Wed		
11-June-09	Thu		
12-June-09	Fri	✓	
13-June-09	Sat		<b>✓</b>
14-June-09	Sun		
15-June-09	Mon		
16-June-09	Tue		
17-June-09	Wed		
18-June-09	Thu	✓	
19-June-09	Fri		✓
20-June-09	Sat		
21-June-09	Sun		
22-June-09	Mon		
23-June-09	Tue		
24-June-09	Wed	✓	
25-June-09	Thu		✓
26-June-09	Fri		
27-June-09	Sat		
28-June-09	Sun		
29-June-09	Mon		
30-June-09	Tue	✓	

✓	Monitoring Day
	Sunday or Public Holiday



#### WEATHER CONDITIONS DURING THE MONITORING MONTH

5.21 The meteorological data during the monitoring date are summarized in **Annex I**.

#### GRAPHICAL PLOTS OF TRENDS OF MONITORED PARAMETERS

5.22 The graphical plots of air quality and construction noise monitoring data are presented in **Annex J**.

#### WEATHER CONDITIONS THAT AFFECT THE MONITORING RESULTS

5.23 The weather conditions during monitoring were considered acceptable for monitoring activities and did not have significant impact on the monitoring results obtained.

#### OTHER FACTORS INFLUENCING THE MONITORING RESULTS

5.24 There were no other noticeable external factors generally affecting the monitoring results in this month.

#### **QA/QC RESULTS AND DETECTION LIMITS**

5.25 Not applicable.



## 6.0 REPORT ON NON-COMPLIANCE, COMPLAINTS, NOTIFICATIONS OF SUMMONS AND SUCCESSFUL PROSECUTIONS

#### RECORD OF NON-COMPLIANCE OF ACTION AND LIMIT LEVELS

- 6.01 No air quality exceedance or dust complaint was recorded in this month.
- 6.02 No construction noise complaint (Action Level) or monitoring noise level exceeding the Limit Level was recorded in this month.

#### RECORD OF ENVIRONMENTAL COMPLAINTS RECEIVED

6.03 There was no environmental complaint received in this month.

#### RECORD OF NOTIFICATIONS OF SUMMONS AND SUCCESSFUL PROSECUTION

6.04 There was no notification of summons or prosecution received in this month.

#### REVIEW OF REASONS FOR AND IMPLICATIONS OF NC, COMPLAINTS AND NOS

6.05 No complaints or notification of summons was received in this month.

#### **DESCRIPTION OF FOLLOW-UP ACTIONS TAKEN**

6.06 As mention in Section 6.05, no non-compliance, complaints or notification of symmons was received in this month. Therefore, no follow-up action was needed. The Contractor was reminded to implement the environmental mitigation measures as present in **Table 2-1** as necessary.



#### 7.0 OTHERS

#### **FUTURE KEY ISSUES**

7.01 Construction activities to be undertaken in **June 2009** include sheet piling, excavation, pipe laying, backfilling, concreting, pipe jacking, grouting and extract sheet pile at Kam Tin Pumping Station (P1); sheet piling, excavation, backfilling, concreting and extract sheet pile at Sha Po Pumping Station (P2); backfilling, concreting and extract sheet pile at Nam Sang Wai P/S(P3) and Pok Wai South Road (S5 & S6); sheet piling, excavation, pipe laying, backfilling, concreting and extract sheet pile at Nam Sang Wai Road (S4). Potential environmental impacts arising from the works include air quality, noise and water quality (particularly site runoff). Environmental mitigation measures will be properly implemented and maintained according to the Mitigation Implementation Schedule to ensure site environmental performance is acceptable.

#### SOLID AND LIQUID WASTE MANAGEMENT STATUS

7.02 The quantities of waste for disposal or reuse in this month are summarized in **Tables 7-1** and **7-2**.

Table 7-1 Summary of Waste Quantities for Disposal

Type of Waste	Quantity	Disposal Location
C&D Materials (Inert) (tons) – Disposed	2.440	Tuen Mun 38 Fill Bank
C&D Materials (Inert) (tons) – Reused	0	DSD Contract DC/2005/02
C&D Materials (Non-Inert) (tons)	0	NA
Chemical Waste (Litres)	0	NA
General Refuse (tons)	0.042	Refuse Collector

Table 7-2 Summary of Waste Quantities for Reuse/Recycling

Type of Waste	Quantity	Disposal Location
Metals for Recycling (kg)	0	NA
Paper for Recycling (kg)	0	NA
Plastics for Recycling (kg)	0	NA

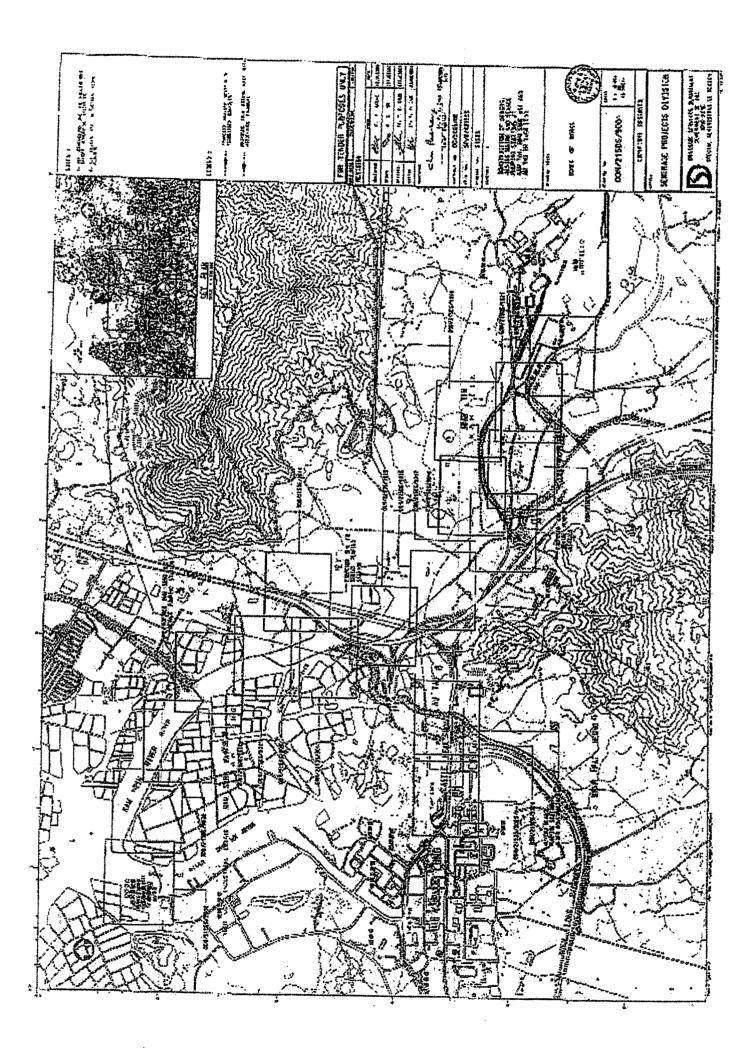
7.03 There was no site effluent discharged but an estimated volume of less than 50m³ of surface runoff was discharged in the month. The sampling of effluent had been carried out by the Contractor in compliance with the Discharge License (No.1U434/1) requirement in this month.

#### SUBMISSION OF PROFORMA

- 7.04 Representatives of the Engineer, the Contractor and ET carried out regular weekly site inspection on 6, 12, 19 and 26 May 2009 to evaluate the site environmental performance. No non-compliance was found in this month. Nine observations were recorded from the ET weekly site inspections. Two observations were recorded on 6 May 2009; one observation was recorded on 12 May 2009; four observations were recorded on 19 May 2009; and the other two were found on 26 May 2009 during the regular weekly site inspections. The monthly site audit by the IEC for May 2009 was undertaken on 19 May 2009. No non-compliance but three observations were indicated by IEC.
- 7.05 Records of the weekly site inspection and joint IEC site audit are presented in **Annex K**.



## ANNEX A PROJECT SITE LAYOUT

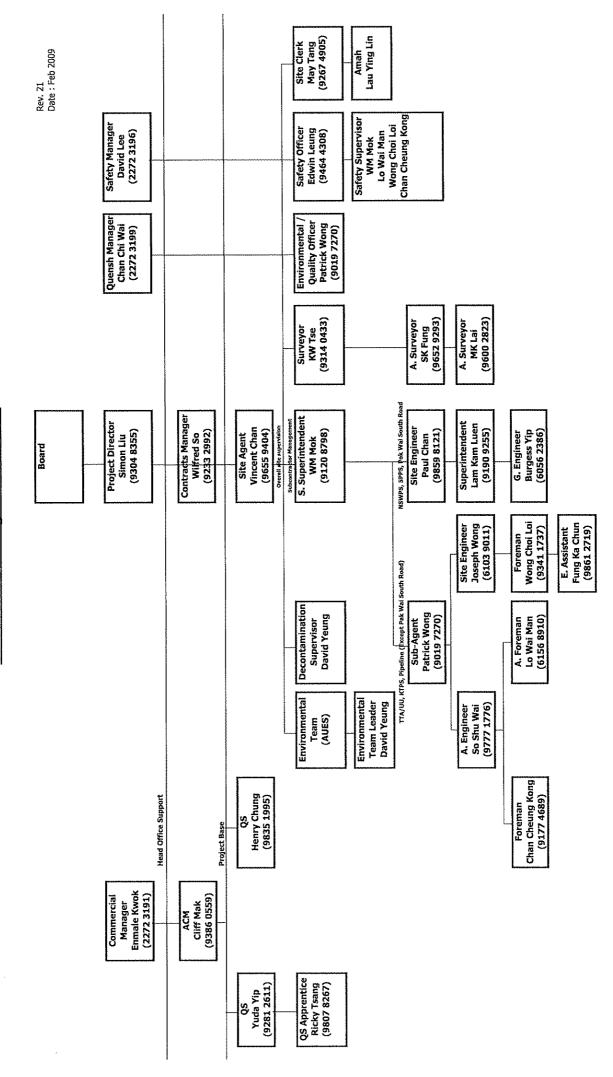




#### ANNEX B


PROJECT ORGANIZATION AND MANAGEMENT STRUCTURE

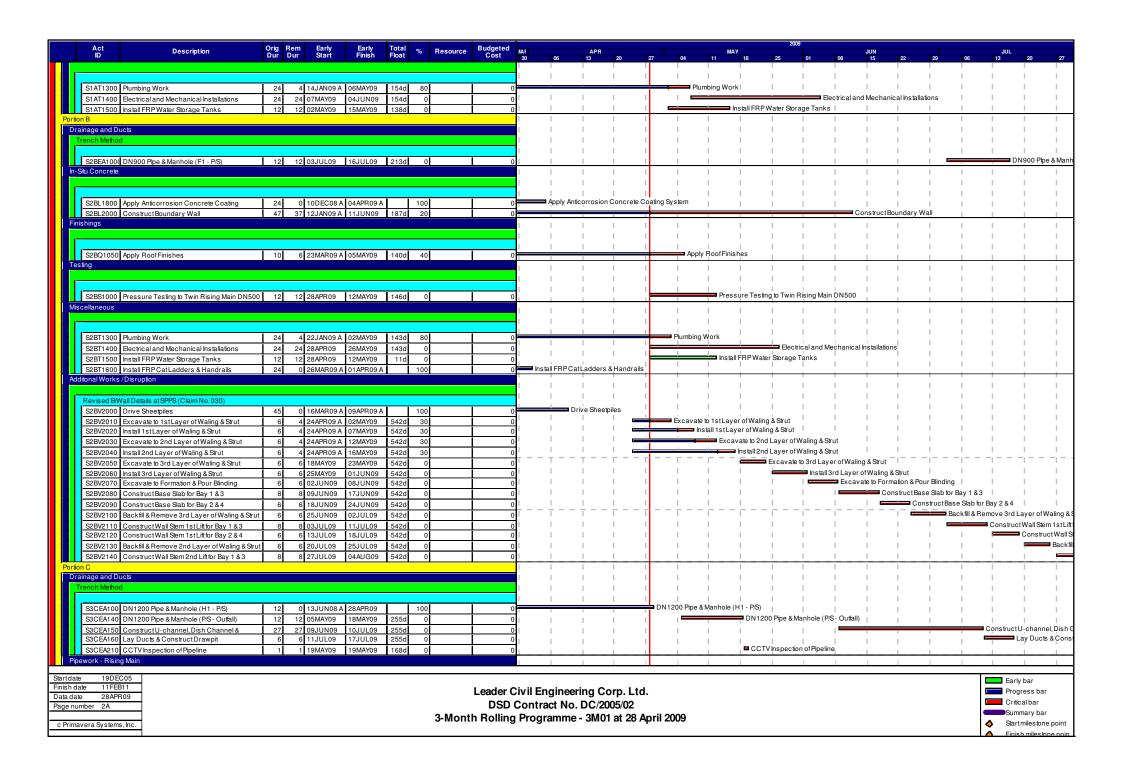
# Construction of Sewers, Rising Mains and Sewage Pumping Station at Kam Tin Nam Sang Wai and Au Tau in Yuen Long Contractor's Site Organization Chart DSD Contract No. DC/2005/02







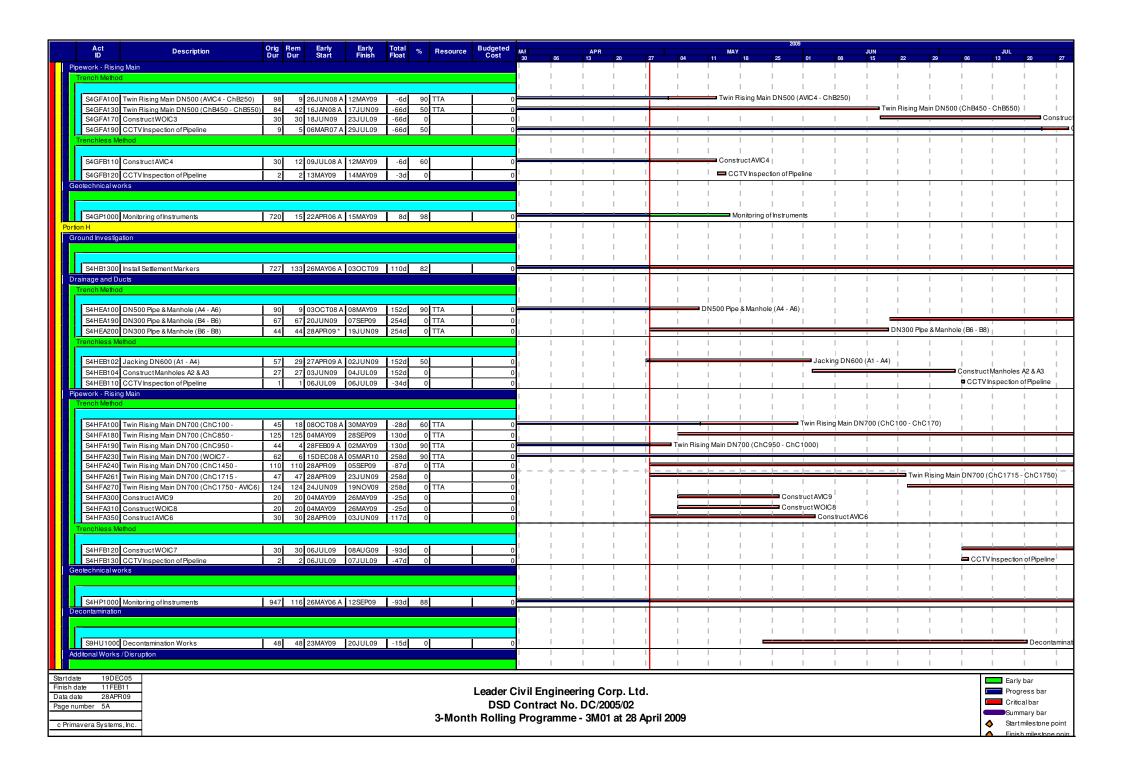
# ANNEX C CONSTRUCTION PROGRAM




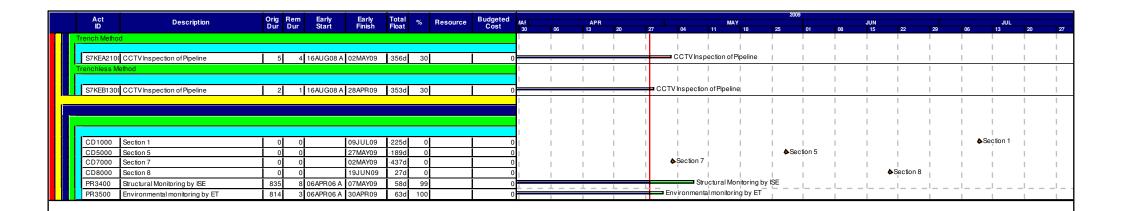












Startdate 19DEC05
Finish date 11FEB11
Data date 28APR09
Page number 7A

c Primavera Systems, Inc.

Leader Civil Engineering Corp. Ltd.
DSD Contract No. DC/2005/02
3-Month Rolling Programme - 3M01 at 28 April 2009





### ANNEX D

PHOTOGRAPHICAL RECORDS – NOISE BARRIER ON-SITE






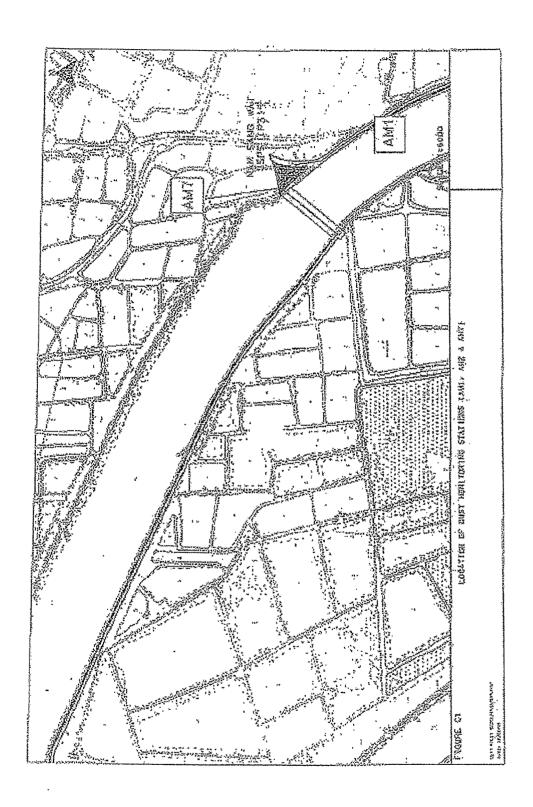


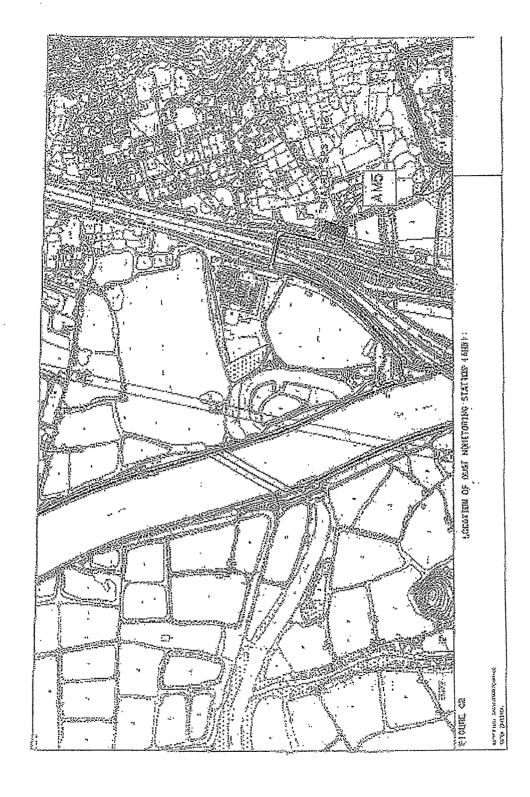






## ANNEX E LOCATIONS OF MONITORING STATIONS

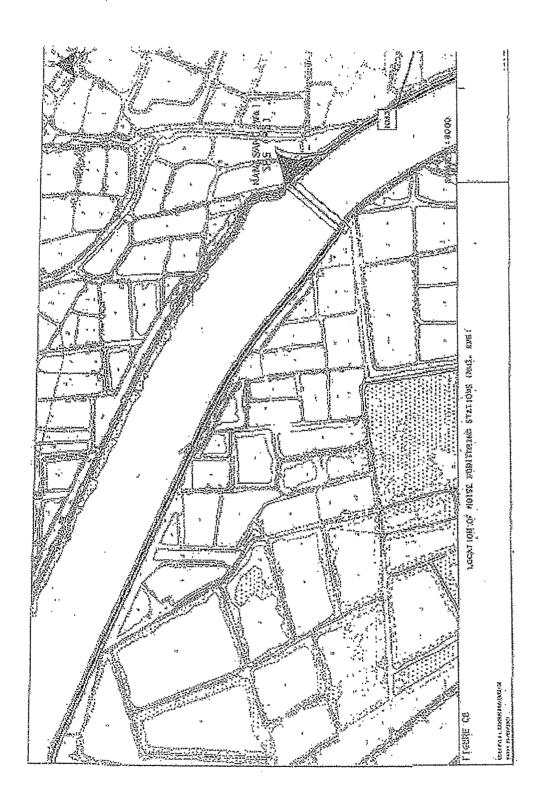


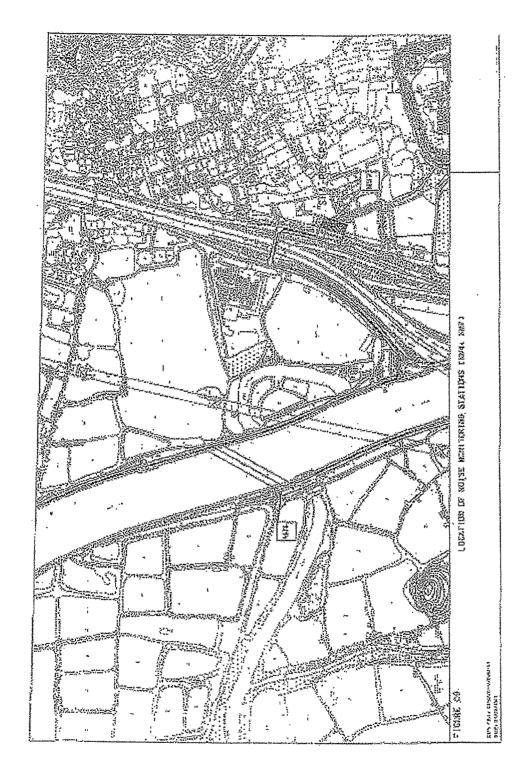














# ANNEX F EVENT AND ACTION PLAN





#### **Event and Action Plan for Construction Phase Air Quality**

EVENT	ACTION												
	ET Leader			IEC		Engineer		Contractor					
Action Level													
Exceedance for one sample	1. 2. 3. 4.	Identify source (s) of exceedance and inform IEC, Contractor and Engineer Repeat dust measurements to confirm findings Increase monitoring frequency to daily Assess efficacy of remedial measures and keep the Contractor, IEC, and Engineer informed	<ol> <li>2.</li> <li>3.</li> </ol>	Check monitoring data submitted by ET Check monitoring data trends and Contractors working methods Check and confirm Contractors proposed remedial actions and working methods are appropriate	1. 2. 3. 4.	Confirm receipt of notification of exceedance in writing Remind the Contractor of his contractual obligations and review the Contractor's working methods Discuss remedial actions with the Contractor and IEC Inform complainant of actions taken, if necessary	1. 2. 3.	Rectify any unacceptable practice Liaise with Engineer and IEC to develop appropriate remedial measures to reduce dust impact Amend working methods and remedial proposals if required by the Engineer or IEC Implement the agreed remedial actions upon instruction from the Engineer and IEC					
Exceedance for two or more consecutive samples	1. 2. 3. 4. 5.	Identify source (s) of exceedance and inform IEC, Contractor and Engineer Repeat measurements to confirm findings Increase the monitoring frequency to daily to assess the efficacy of remedial measures and keep the Contractor informed Discuss remedial actions with IEC and Contractor If exceedance continues, arrange meeting with Engineer, IEC and Contractor to review working practices and identify further remedial actions If exceedance stops, inform the Contractor and cease additional monitoring	1. 2. 3. 4. 5.	Check monitoring data submitted by ET Check monitoring data trends and Contractors working methods Discuss with Contractor and Engineer on possible remedial measures Check and confirm Contractors proposed remedial measures are appropriate Determine the efficacy of remedial actions and keep the Engineer informed	1. 2. 3. 4. 5.	Confirm receipt of notification of exceedance in writing Remind the Contractor of his contractual obligations and review the Contractor's working methods Discuss remedial actions with the Contractor and IEC Ensure remedial measures are properly implemented Inform complainant of actions taken, if necessary.	1. 2. 3. 4.	Rectify any unacceptable practice, if possible Submit proposals for remedial actions to Engineer and IEC within three working days of notification Discuss and amend remedial actions, if required, by the Engineer and IEC Implement the remedial action (s) immediately upon instruction from the Engineer Discuss with Engineer and IEC, to optimise the effectiveness of the agreed remedial actions					



#### **Event and Action Plan for Construction Phase Air Quality**

EVENT		ACTION										
	ET Leader	IEC	Engineer	Contractor								
Limit Level												
Exceedance for one sample	<ol> <li>Identify source (s) of exceedance and inform IEC, Contractor and Engineer</li> <li>Repeat dust measurements to confirm findings</li> <li>Increase monitoring frequency to daily</li> <li>Assess efficacy of remedial measures and keep the Contractor, IEC, Engineer and EPD informed</li> </ol>	Check monitoring data submitted by ET     Check monitoring data trends and Contractors working methods     Check and confirm Contractors proposed remedial actions and working methods are appropriate     Check and confirm Contractors proposed remedial measures are appropriate     Determine the efficacy of remedial actions and keep the Engineer informed	<ol> <li>Confirm receipt of notification of exceedance in writing</li> <li>Remind the Contractor of his contractual obligations and review the Contractor's working methods</li> <li>Discuss remedial actions with the Contractor and IEC,</li> <li>Ensure remedial measures are properly implemented</li> <li>Inform complainant of actions taken, if necessary.</li> </ol>	<ol> <li>Take immediate action to avoid further exceedance</li> <li>Submit proposals for remedial actions to Engineer and IEC within three working days of notification</li> <li>Discuss and amend remedial actions, if required, by the Engineer and IEC</li> <li>Implement the remedial action (s) immediately upon instruction from the Engineer</li> <li>Discuss with Engineer and IEC, to optimise the effectiveness of the agreed remedial actions</li> </ol>								
Exceedance for two or more consecutive samples	1. Identify source (s) of exceedance and inform IEC, Contractor and Engineer 2. Repeat measurements to confirm findings 3. Increase the monitoring frequency to daily to assess the efficacy of remedial measures and keep the Contractor informed 4. Discuss remedial actions with IEC and Contractor 5. If exceedance continues, arrange meeting with Engineer, IEC and Contractor to review working practices and identify further remedial actions 6. If exceedance stops, inform the Contractor and cease additional monitoring.	Discuss with Contractor and Engineer on possible remedial measures     Check and confirm Contractors proposed remedial measures are appropriate     Determine the efficacy of remedial actions and keep the Engineer informed	Confirm receipt of notification of exceedance in writing     Remind the Contractor of his contractual obligations and review the Contractor's working methods     Discuss remedial actions with the Contractor and IEC     Ensure remedial measures are properly implemented     If exceedance continues, instruct the Contractor to stop the relevant portion of work until the exceedance is abated     Inform complainant of actions taken, if necessary.	Rectify any unacceptable practice, if possible     Submit proposals for remedial actions to Engineer and IEC within three working days of notification     Discuss and amend remedial actions, if required, by the Engineer and IEC     Implement the remedial action (s) immediately upon instruction from the Engineer     Discuss with Engineer and IEC, to optimise the effectiveness of the agreed remedial actions								



EVENT		A	CTION	
	ET Leader	IEC	Engineer	Contractor
Limit Level			8 **	
Exceedance for one sample	Identify source (s) of exceedance and inform IEC, Contractor and Engineer     Repeat dust measurements to confirm findings     If repeat measurements confirm exceedance ,increase monitoring frequency to daily     Assess efficacy of remedial measures and keep the Contractor, IEC, and Engineer informed     If exceedance stops, inform Contractor and cease additional noise monitoring	Check monitoring data submitted by ET     Check monitoring data trends and     Contractors working methods     Check and confirm Contractors proposed remedial actions and working methods are appropriate	Confirm receipt of notification of exceedance in writing     Remind the Contractor of his contractual obligations and review the Contractor's working methods     Discuss remedial actions with the Contractor and IEC	Rectify any unacceptable practice     Liaise with Engineer and IEC to develop appropriate remedial measures to reduce noise impact     Amend working methods and remedial proposals if required by the Engineer or IEC     Implement the agreed remedial actions upon instruction from the Engineer and IEC
Exceedance for two or more consecutive samples	Identify source (s) of exceedance and inform IEC, Contractor and Engineer     Repeat measurements to confirm findings     Increase the monitoring frequency to daily     Discuss remedial actions with IEC, Engineer and the EPD     Assess the efficacy of remedial measures and keep the Contractor informed     If exceedance continues, arrange meeting with Engineer, IEC and Contractor to review working practices and identify further remedial actions     If exceedance stops, inform the Contractor and cease additional monitoring.	Check monitoring data submitted by ET     Check monitoring data trends and     Contractors working methods     Discuss with Contractor and Engineer on     possible remedial measures     Check and confirm Contractors proposed     remedial measures are appropriate     Determine the efficacy of remedial     actions and keep the Engineer informed	Confirm receipt of notification of exceedance in writing     Remind the Contractor of his contractual obligations and review the Contractor's working methods     Discuss remedial actions with the Contractor and IEC     Ensure remedial measures are properly implemented     If exceedance continues, instruct the Contractor to stop the relevant portion of work until the exceedance is abated     Inform complainant of actions taken, if necessary.	1. Rectify any unacceptable practice, if possible 2. Submit proposals for remedial actions to Engineer and IEC within three working days of notification 3. Discuss and amend remedial actions, if required, by the Engineer and IEC 4. Implement the remedial action (s) immediately upon instruction from the Engineer 5. Discuss with Engineer and IEC, to optimise the effectiveness of the agreed remedial actions 6. Stop the relevant portion of work as determined by the Engineer until the exceedance is abated



## ANNEX G

### MITIGATION IMPLEMENTATION SCHEDULE



EIA* Ref.	EM&A Ref	Environmental Protection Measures	Objectives of the Recommended Measures & Main Concerns	Location of the measure	Implementation Agent	Imple Stage	emen e**	tatio		Relevant Legislation & Guidelines
						Des	С	0	Dec	
		CONSTRUCTION PHASE								
		AIR QUALITY - Construction Phase  The following measures are enforceable under the Air Pollution Control (Construction Dust) Regulations  Site boundary and entrance								
3.5	A1	<ul> <li>where a site boundary adjoins a road, street, service lane or other area accessible to the public, hoarding of not less than 2.4 m high from ground level should be provided along the boundaries of the seven pumping stations sites and the works area where the Engineer's site office and the Contractor's site office erected;</li> </ul>	To prevent access to the site and control potential dust impacts from construction works.	Site wide and throughout the full duration of the construction contract.	The Contractor		<b>√</b>			Part III, Clause 13 (c), Air Pollution Control (Construction Dust) Regulations
		Access Road								
3.5	A2	<ul> <li>the portion of any road leading only to a construction site that is within 30 m of a discernible or designated vehicle entrance or exit should be kept clear of dusty materials;</li> </ul>	To control potential dust impacts from vehicle movements.	Site wide and throughout the full duration of the construction contract.	The Contractor		✓			Part III, Clause 14, (b), Air Pollution Control (Construction Dust) Regulations
		Stockpiling of Dusty Materials								
3.5	А3	<ul> <li>any stockpile of dusty materials should be either covered entirely by impervious sheeting and placed in an area sheltered on the top and the 3 sides or sprayed with water so as to maintain the entire surface wet;</li> </ul>	To control potential dust impacts during excavation and stockpiling activities.	Site wide and throughout the full duration of the construction contract.	The Contractor		✓			Part IV, Clause 18, (a, b & c), Air Pollution Control (Construction Dust) Regulations
3.5	A4	Loading, unloading or transfer of dusty materials     all dusty materials should be sprayed with water or a dust suppression chemical immediately prior to any loading and unloading so as to maintain the dusty materials wet;	To control potential dust impacts during material handling and truck movements.	Site wide and throughout the full duration of the construction contract.	The Contractor		✓			Part IV, Clause 19, Air Pollution Control (Construction Dust) Regulations
		Use of vehicles								
3.5	A5	<ul> <li>every vehicle should be washed to remove any dusty materials from its body and wheels immediately before leaving a construction site;</li> </ul>	To control potential dust impacts from vehicle movements.	Site wide and throughout the full duration of the construction contract.	The Contractor		✓			Part IV, Clause 21, (1), Air Pollution Control (Construction



EIA* Ref.	EM&A Ref	Environmental Protection Measures	Objectives of the Recommended Measures & Main Concerns	Location of the measure	Implementation Agent	Imple Stage		tatio	n	Relevant Legislation & Guidelines
						Des	С	0	Dec	
3.5	A6	where a vehicle leaving a construction site is carrying a load of dusty materials, the load should be covered entirely by clean impervious sheeting to ensure that the dusty materials do not leak from the vehicle;	To control potential dust impacts during material transportation.	Site wide and throughout the full duration of the construction contract.	The Contractor		<b>✓</b>			Dust) Regulations Part IV, Clause 21, (2), Air Pollution Control (Construction Dust) Regulations
3.5	A7	Power-driven drilling, and cutting water should be continuously sprayed on the surface where any mechanical breaking operation that causes dust emission is carried out, unless the process is accompanied by the operation of an effective dusty extraction and filtering device;	To control potential dust impacts during mechanical breaking.	Site wide and throughout the full duration of the construction contract.	The Contractor		<b>✓</b>			Part IV, Clause 22, Air Pollution Control (Construction Dust) Regulations
3.5		the working area of excavation should be sprayed with water immediately before, during and immediately after the operation so as to maintain the entire surface wet;	To control potential dust impacts arising from excavation works.	Site wide and throughout the full duration of the construction contract.	The Contractor		✓			Part IV, Clause 24, Air Pollution Control (Construction Dust) Regulations
3.5	А9	where a scaffolding is erected around the perimeter of a building under construction, effective dust screens, sheeting or netting should be provided to enclose the scaffolding from the round floor level of the SPS, or if a canopy is provided a the first floor level, from the first floor level, up to the highest level of the scaffolding; and	To control potential dust impacts from SPS building construction works.	Full duration of SPS construction contract.	The Contractor		✓			Part I, Clause 6, (a), Air Pollution Control (Construction Dust) Regulations
3.5	A10	any skip hoist for material transport should be totally enclosed by the impervious sheeting.	To control potential dust impacts during material transportation.	Full duration of SPS construction contract.	The Contractor		<b>✓</b>			Part I, Clause 6, (b), Air Pollution Control (Construction Dust) Regulations



EIA* Ref.	EM&A Ref	Environmental Protection Measures	Objectives of the Recommended Measures & Main Concerns	Location of the measure	Implementation Agent	Imple Stage		tatio		Relevant Legislation & Guidelines
						Des	С	0	Dec	
4.7.1	B1	NOISE - Construction Phase  General Site Clearance – Demolition Works  Use of quiet PME which meet the SWLs taken from British Standard, Noise and Vibration Control on Construction Open Sites, BS 5228: Part 1: 1997 (Examples of these PME are shown in Table F2),	To control potential noise impacts during site clearance and demolition works	Site wide and throughout the full duration of the construction contract.	The Contractor		✓			Annex 5 of EIAO-TM
4.7.1	B2	Construction of Sewage Pumping Stations P1, P2 & P3  Use of quiet PME which meet the SWLs taken from British Standard, Noise and Vibration Control on Construction Open Sites, BS 5228: Part 1: 1997,	To minimise potential noise impacts arising during the construction of <i>P1</i> , <i>P2</i> & <i>P3</i>	Site wide and throughout the full duration of the construction contract.	The Contractor		✓			Annex 5 of EIAO-TM
		Adoption of temporary noise barrier, in the form of a site hoarding (with a superficial density of at least 20kg/m2, with no substantial gaps), along the site boundary of the pumping station sites.	To minimise potential noise impacts arising during the construction of <i>P1</i> , <i>P2</i> & <i>P3</i>	Site wide and throughout the full duration of the construction contract.	The Contractor		✓			Annex 5 of EIAO-TM
		Sewers and Rising Mains using Open Trench								
4.7.1	В3	<ul> <li>Method</li> <li>Use of quiet PME which meet the SWLs taken from British Standard, Noise and Vibration         Control on Construction Open Sites, BS 5228:         Part 1: 1997,</li> </ul>	To control potential noise impacts during excavation works.	Site wide and throughout the full duration of the construction contract.	The Contractor		✓			Annex 5 of EIAO-TM
4.7.1	B4	Use of handheld breakers for all initial road opening activities, when breaking tarmac/concrete road surface to a depth of 300mm or when granular material is reached.	To control potential noise impacts during road opening activities.	Where there are NSRs located within 50m of the line of sight. Throughout the full duration of the road opening activities.	The Contractor		✓			
4.7.1	B5	Use of movable noise barriers or 3 sided enclosures for all initial road opening activities	To control potential noise impacts during road opening	Where there are NSRs located within 50m of the	The Contractor		✓			



EM&A Ref	Environmental Protection Measures	Objectives of the Recommended Measures & Main Concerns	Location of the measure	Implementation Agent	Implementation Stage**			Relevant Legislation & Guidelines	
					Des	С	0	Dec	
	enclosures for all initial road opening activities (breaking tarmac/concrete road surface to a depth of 300mm or when granular material is reached), where there are NSRs located within 50m of the line of sight from the works area.	activities.	line of sight. Throughout the full duration of the road opening activities.						
	Sewers and Rising Mains using Pipe Jacking Method								
В6	Use of quiet PME which meet the SWLs taken from British Standard, Noise and Vibration Control on Construction Open Sites, BS 5228: Part 1: 1997,	To control potential noise impacts from PME during construction works	Site wide and throughout the full duration of the construction contract.	The Contractor		✓			Annex 5 of EIAO-TM
В7	Use of quiet PME which meet the SWLs taken from British Standard, Noise and Vibration Control on Construction Open Sites, BS 5228: Part 1: 1997,	To control potential noise impacts from PME during pavement and finish works	Site wide and throughout the full duration of the construction contract.	The Contractor		✓			Annex 5 of EIAO-TM
	WATER QUALITY - Construction Phase  No water quality monitoring is required under this study.								
	WASTE - Construction Phase								
D1	The Contractor shall obtain the necessary waste disposal permits from the appropriate authorities for the disposal of chemical and C&D waste,  • Chemical Waste Producer and Chemical Waste Disposal Licence (Waste Disposal (Chemical Waste) (General) Regulations); and  • Dumping Licence (Land (Miscellaneous Provisions) Ordinance (Cap 28))	To monitor the collection, handling and disposal of chemical waste and C&D waste, and in compliance with relevant Hong Kong Standards and Regulations.	Site wide and throughout the full duration of the construction contract.	The Contractor	<b>✓</b>	✓			Waste Disposal Ordinance (Cap 354), Waste Disposal (Chemical Waste)(General) Regulation (Cap 354), the Land (Miscellaneous Provisions) Ordinance (Cap 28))
	B6	enclosures for all initial road opening activities (breaking tarmac/concrete road surface to a depth of 300mm or when granular material is reached), where there are NSRs located within 50m of the line of sight from the works area.  Sewers and Rising Mains using Pipe Jacking Method  B6  Use of quiet PME which meet the SWLs taken from British Standard, Noise and Vibration Control on Construction Open Sites, BS 5228: Part 1: 1997, Road Pavement and Finishes  Use of quiet PME which meet the SWLs taken from British Standard, Noise and Vibration Control on Construction Open Sites, BS 5228: Part 1: 1997,  WATER QUALITY - Construction Phase  No water quality monitoring is required under this study.  WASTE - Construction Phase  The Contractor shall obtain the necessary waste disposal permits from the appropriate authorities for the disposal of chemical and C&D waste, Chemical Waste Producer and Chemical Waste Disposal Licence (Waste Disposal (Chemical Waste) (General) Regulations); and Dumping Licence (Land (Miscellaneous	enclosures for all initial road opening activities (breaking tarmac/concrete road surface to a depth of 300mm or when granular material is reached), where there are NSRs located within 50m of the line of sight from the works area.  Sewers and Rising Mains using Pipe Jacking Method  • Use of quiet PME which meet the SWLs taken from British Standard, Noise and Vibration Control on Construction Open Sites, BS 5228: Part 1: 1997, Road Pavement and Finishes  • Use of quiet PME which meet the SWLs taken from British Standard, Noise and Vibration Control on Construction Open Sites, BS 5228: Part 1: 1997,  Road Pavement and Finishes  • Use of quiet PME which meet the SWLs taken from British Standard, Noise and Vibration Control on Construction Open Sites, BS 5228: Part 1: 1997,  WATER QUALITY - Construction Phase  No water quality monitoring is required under this study.  WASTE - Construction Phase  The Contractor shall obtain the necessary waste disposal permits from the appropriate authorities for the disposal of chemical and C&D waste,  • Chemical Waste Producer and Chemical Waste Disposal (Chemical Waste) (General) Regulations); and  • Dumping Licence (Land (Miscellaneous	EM&A Ref Environmental Protection Measures  Recommended Measures & Location of the measure    Control of Construction Phase	### Environmental Protection Measures  ### Environmental Protection Measures  #### Environmental Protection Measures  #### Environmental Protection Measures  ###################################	EM&A Ref   Environmental Protection Measures   Recommended Measures & Main Concerns   Coation of the measure   Coation of the measure   Coation of the Measures   Coation of t	EM&A Ref Environmental Protection Measures Recommended Measures & Main Concerns    Recommended Measures & Location of the measure   Stage**	EM&A Ref Environmental Protection Measures Recommended Measures & Main Concerns  Recommended Measures & Location of the measure Superior Sizes **    Coation of the measure Superior Sizes***   Coation of the measure Superior Sizes****   Coation of the measure Superior Sizes*****   Coation of the full duration of the full duration of the construction of the construction of the construction contract. Size wide and throughout the full duration of the construction contract. Size wide and throughout the full duration of the construction contract. Size wide and throughout the full duration of the construction contract. Size wide and throughout the full duration of the construction contract. Size wide and throughout the full duration of the construction contract. Size wide and throughout the full duration of the construction contract. Size wide and throughout the full duration of the construction contract. Size wide and throughout the full duration of the construction contract. Size wide and throughout the full duration of the construction contract. Size wide and throughout the full duration of the construction contract. Size wide and throughout the full duration	Recommended Measures & Location of the measure   Main Concerns



EIA* Ref.	EM&A Ref	Environmental Protection Measures	Objectives of the Recommended Measures & Main Concerns	Location of the measure	Implementation Agent	Imple Stage		tatio	n	Relevant Legislation & Guidelines
						Des	С	0	Dec	
6.6.2	D2	Chemical Waste Chemical waste that is produced, as defined by Schedule 1 of the Waste Disposal (Chemical Waste) (General) Regulation, should be handled in accordance with the regulations and Code of Practice on the Packaging, Handling and Storage of Chemical Wastes as follows. All chemical waste producers should be registered with the EPD.	To control the handling, storage and disposal of chemical waste, in order to minimise potential spillages/leakages and human health and environmental impacts.	To be implemented at all worksites throughout the full duration of the construction phase.	The Contractor		<b>✓</b>			Part II, (6) Waste Disposal (Chemical Waste) (General) Regulation
6.6.2	D3	Storage, Packaging and Labelling of Chemical Waste Containers used for storage of chemical wastes should:  • be suitable for the substance they are holding, resistant to corrosion, maintained in a good condition, and securely closed;  • have a capacity of less than 450 L unless the specifications have been approved by the EPD; and  • display a label in English and Chinese in accordance with instructions prescribed in Schedule 2 of the Regulations.	To ensure the proper storage, packaging and labelling of chemical waste in accordance with the Regulations.	To be implemented at all worksites throughout the full duration of the construction phase.	The Contractor		✓			Part IV, (9, 10, 11 & 12) Waste Disposal (Chemical Waste) (General) Regulation
6.6.2	D4	Storage of chemical waste  The storage area for chemical wastes should:  • be clearly labelled and used solely for the storage of chemical waste;  • be enclosed on at least 3 sides;  • have an impermeable floor and bunding, of capacity to accommodate 110% of the volume of the largest container or 20% by volume of the chemical waste stored in that area, whichever is the greatest;  • have adequate ventilation;  • be covered to prevent rainfall entering (water collected within the bund must be tested and disposed as chemical waste, if necessary); and  • be arranged so that incompatible materials are	To ensure the proper storage of chemical waste in accordance with the Regulations.	To be implemented at all worksites throughout the full duration of the construction phase.	The Contractor		~			Part IV, (13,14, 15, 16, 17, & 18) Waste Disposal (Chemical Waste) (General) Regulation



EIA* Ref.	EM&A Ref	Environmental Protection Measures	Objectives of the Recommended Measures & Main Concerns	Location of the measure	Implementation Agent	Imple Stage		tatio	n	Relevant Legislation & Guidelines
						Des	С	0	Dec	
		adequately separate								
		Disposal of chemical waste  The Contractor should ensure that the disposal of chemical waste is via a licensed Waste Collector and in accordance with the Waste Disposal (Chemical Waste) (General) Regulations.	To control the disposal of chemical waste in accordance with the Regulations.	To be implemented at all worksites throughout the full duration of the construction phase.	The Contractor		<b>✓</b>			Part IV, (20 -25) Waste Disposal (Chemical Waste) (General) Regulation
6.6.2	D5	Management of Waste Disposal A trip-ticket system should be established which monitors the disposal of C&DM and solid wastes at public filling facilities and landfills and to control fly-tipping, in accordance with Land (Miscellaneous Provisions) Ordinance (Cap28) and the Works Bureau Technical Circular No. 5/99.  LAND CONTAMINATION- Construction Phase	To monitor the disposal of C&DM and solid wastes at public filling facilities and landfills and to control fly-tipping.	To be implemented at all worksites throughout the full duration of the construction phase.	The Engineer/ Contractor		<b>✓</b>			Land (Miscellaneous Provisions) Ordinance (Cap 295) and Works Bureau Technical Circular No. 5/99.
7.5.6		A revised CAP should be submitted to the EPD for approval before the commencement of the construction works. Following receipt of the EPD's approval, the CAP shall be implemented and the findings of the investigations will be reported in the Contaminated Assessment Report (CAR), before ground disturbance is allowed at the concerned sites.  If land contamination is confirmed, a Remediation Action Plan (RAP) shall be prepared, and both the CAR and the RAP shall be submitted as a combined report to the EPD for approval before disturbing the ground of the concerned sites. If applicable and required in consultation with the	To determine the presence of soil and groundwater contamination and remedy any potential concerns to acceptable levels.	To be implemented before the commencement of the construction works.	To be Implemented by DSD or their sub-consultants at the Detailed Design Stage, depending upon when site access can be gained.	<b>✓</b>				EIAO TM Annex 19/3.1.1 & 3.1.2



EIA* Ref.	EM&A Ref	Environmental Protection Measures	Objectives of the Recommended Measures & Main Concerns	Location of the measure	Implementation Agent		Implementation Stage**				Relevant Legislation & Guidelines
						Des	С	0	Dec		
		EPD, the contaminated site(s) shall be remediated in accordance with the approved CAR/RAP.									
8.7.1	F1	ECOLOGY - Construction Phase Mitigation Measures Adopted - Avoidance Construction activities shall be prohibited during the winter season (November to March) along the section of the proposed sewerage alignment, which fall within the Deep Bay Wetland Conservation Area and the Deep Bay Wetland Buffer Area (WCA and WBA) and close to the locations of ecologically sensitive species (including Intermediate Egret, Black-faced Spoonbill, Buzzard, Imperial Eagle and Avocet). (See Figure 8.7a attached). Regular site inspections (at least twice a month) should be conducted by the Environmental Team during the winter season (November to March) to ensure proper implementation of this restriction	To schedule construction works in order to minimise potential impacts to winter visiting birds. To be confirmed by regular site inspections.	At identified location (Figure 8.7a) for the full duration of the construction contract.	The Contractor		~				
8.7.2	F2	Mitigation Measures Adopted - Minimisation Pipe jacking method should be used instead of dredging where sewers and rising mains cross over existing MDC within the WCA and WBA.	To minimise potential construction noise impacts to ecological sensitive receivers within the WCA/WBA.	For the full duration of the construction contract.	The Contractor		✓				
8.7.2	F4	Regular inspections (at least twice a month) should be conducted by the ET during the winter season (November to March) for the remaining sections of the proposed sewerage alignment (including parts of S4, S5 and S6) within the WCA and WBA, where construction activities cannot be rescheduled.	To schedule noisy construction activities to minimise potential impacts to winter visiting birds.	Work fronts other than identified sections within WBA & WCA (see Figure 8.7a attached) throughout the full duration of the construction contract.	The Contractor		<b>✓</b>				
		The site inspections shall check and report the number of workfronts and implementation of									



EIA* Ref.	EM&A Ref	Environmental Protection Measures	Objectives of the Recommended Measures & Main Concerns	Location of the measure	Implementation Agent	Imple		tatio		Relevant Legislation & Guidelines
						Des	С	0	Dec	
8.7.3	F5	mitigation measures (i.e. erection of movable noise barriers with a suitable footing along the sites) in the monthly EM&A reports.  Mitigation Measures Adopted  Quietened construction plant and equipment (as shown in Table F2) should be used for the construction of pumping stations (P3 and P2) and sewerage alignment (S4, S5 and S6) located within the WCA and WBA.	Quiet construction plant shall minimise potential noise impacts to the wildlife, particularly rare birds including Black-faced Spoonbill, Buzzard, Hobby, Imperial Eagle, Intermediate Egret, Avocet and Black-eared Kite	At described locations and throughout the full duration of the construction contract.	The Contractor		✓			
8.7.4	F6	Erection of fences along the boundary of pumping station construction sites (P1 to P3) before the commencement of construction works to prevent tipping, vehicle movements, and encroachment of personnel into adjacent areas, and P2 to avoid disturbance to the remaining pond areas (0.7 ha);	To erect fences to prevent encroachment of construction activities onto adjacent areas.	At P1 to P3 for full duration of the construction contract.	The Contractor		✓			
8.7.4	F7	No filling and dumping to the remaining abandoned fishpond at P2.	To avoid disturbance to abandoned fishponds from construction activities and illegal dumping.	At P2 for full duration of the construction contract	The Contractor		<b>✓</b>			
8.7.4	F8	Installation and operation of silt removal facilities at construction sites of P1 to P3. The silt removal facilities should be designed in accordance with Appendix A1 of ProPECC Note PN1/94 Construction Site Drainage. The minimal total combined volume of the silt removal facilities at Nam Sang Wai SPS (P3) should be 15m³.	To install silt removal facilities in potentially impact streams and ponds to prevent sedimentation.	At P1 to P3 for full duration of the construction contract.	The Contractor		✓			
8.7.4	F9	No open fires within the site boundary during	To prohibit open fires, thereby	Site wide and throughout	The Contractor		✓			Air Pollution Control



EIA* Ref.	EM&A Ref	Environmental Protection Measures	Objectives of the Recommended Measures & Main Concerns	Location of the measure	Implementation Agent		Implementation Stage**			Relevant Legislation & Guidelines
						Des	С	0	Dec	
8.7.4	F7	construction and provide temporary fire fighting equipment in the work areas.  No filling and dumping to the remaining abandoned fishpond at P2.	minimising potential damage to trees and shrubs. To avoid disturbance to abandoned fishponds from construction activities and illegal dumping.	the full duration of the construction contract. At P2 for full duration of the construction contract	The Contractor		~			(Open Burning) Regulation
8.7.4	F8	Installation and operation of silt removal facilities at construction sites of P1 to P3. The silt removal facilities should be designed in accordance with Appendix A1 of ProPECC Note PN1/94 Construction Site Drainage.	To install silt removal facilities in potentially impact streams and ponds to prevent sedimentation.	At P1 to P3 for full duration of the construction contract.	The Contractor		<b>✓</b>			
8.7.4	F9	No open fires within the site boundary during construction and provide temporary fire fighting equipment in the work areas.	To prohibit open fires, thereby minimising potential damage to trees and shrubs.	Site wide and throughout the full duration of the construction contract.	The Contractor		✓			Air Pollution Control (Open Burning) Regulation
		FISHERIES - Construction Phase								
		No specific mitigation measures are required for inclusion in the EP.								
		CULTURAL HERITAGE – Not Applicable for Package 1A-1T (DC/2005/02)								
		LANDSCAPE AND VISUAL - Construction Phase								
	H1	The site inspections shall check and report the implementation of mitigation measures (i.e. top-soil are reused and new compensatory planting works are carried out immediately after the construction of the civil structure) in the monthly EM&A reports.	To minimise potential landscape and visual impacts.	To be implemented during the construction phases of the project.	The Contractor		<b>\</b>			
		The first monthly EM&A Report should also report the appearance of the temporary hoarding barriers.								
	H2	Prior to application for an Environmental Permit, a set of landscape plans and building elevations of the proposed pumping stations should be	To minimise potential landscape and visual impacts.	To be implemented during the design and construction phases of the	DSD and The Contractor	✓	✓			



EIA* Ref.	EM&A Ref	Environmental Protection Measures	Objectives of the Recommended Measures & Main Concerns	Location of the measure	Implementation Agent	Imple Stage		tatio	n	Relevant Legislation & Guidelines
						Des	С	0	Dec	
		submitted for approval by the EPD.		project.						
		The landscape plans and pumping station elevations should demonstrate that the following elements are considered:  existing landscape elements (such as mature trees), transplantation of valuable trees, new compensatory planting								
		<ul> <li>incorporate information on materials, details and textures so as to be as visually recessive as possible and in a style that fits with the surrounding village buildings.</li> <li>colour should be of low chromatic intensity to reduce the potential contrast between the structures and their background. The external finishing of the Pumping Stations shall be designed in conjunction with the landscape scheme.</li> <li>a minimum screen planting of 3m width and use of trees with a dense canopy of up to 5 m in height subject to constraints such as engineering and land availability.</li> <li>felling of mature trees are kept to a minimum.</li> </ul>								
		EM&A REQUIEMENTS - Construction Phase								
3.7		Air Quality Subject to the Environmental Protection Departments (EPDs) agreement, construction phase dust monitoring shall be undertaken at the following locations in accordance with the recommendations of the EIA.  Worksite boundary facing Scattered house in Nam Sang Wai (AM1);	Installations of the dust monitoring stations to ensure the action and limit levels are not exceeded.	At specified dust monitoring locations for the duration of the construction works.	To be undertaken by the Environmental Team (ET) and reviewed and audited by the Engineer /DSD		<b>✓</b>			Air Pollution Control (Construction Dust) Regulations
		<ul> <li>Worksite boundary facing Fung Kat Heung (AM5);</li> <li>Worksite boundary facing Scattered House near Route 3 (AM6);</li> </ul>								



EIA* Ref.	EM&A Ref	Environmental Protection Measures	Objectives of the Recommended Measures & Main Concerns	Location of the measure	Implementation Agent	-				Relevant Legislation & Guidelines
						Des	ပ	0	Dec	
4.9.1		<ul> <li>at any additional locations, where considered necessary, in agreement with EPD.</li> <li>Construction Noise</li> <li>Subject to the Environmental Protection</li> <li>Departments (EPDs) agreement, construction phase noise monitoring shall be undertaken at the following locations in accordance with the recommendations of the EIA.</li> <li>(NM3) Scattered House in Nam San Wai (D12);</li> <li>(NM4) Scattered House in Nam San Wai (D11);</li> <li>(NM6) Scattered House near Route 3 (D17);</li> <li>(NM7) Fung Kat Heung (D19);</li> <li>and at any additional locations, where considered necessary, in agreement with EPD</li> </ul>	Installations of the noise monitoring stations to ensure the action and limit levels are not exceeded.	At specified noise monitoring locations throughout the duration of the construction works.	To be undertaken by the Environmental Team (ET) and reviewed and audited by the Engineer		<b>✓</b>			Noise Control Ordinance



# ANNEX H EQUIPMENT CALIBRATION CERTIFICATES



## Equipment Calibration List for Construction of Sewers, Rising Mains & Sewage Pumping Station at Kam Tin, Nam Sang Wai and Au Tau in Yuen Long Project

Items	Aspect	Description of Equipment	Serial No.	Date of Calibration	Date of Next Calibration
1*	Air	Greasby Anderson GMWS2310 High Volume Sampler	0329 (AM1)	1 Apr 09	1 Jun 09
2*		Greasby Anderson GMWS2310 High Volume Sampler	(AM5)	1 Apr 09	1 Jun 09
3*		Greasby Anderson GMWS2310 High Volume Sampler	(AM6)	1 Apr 09	1 Jun 09
4*		Greasby Anderson GMWS2310 High Volume Sampler	1283 (AM7)	1 Apr 09	1 Jun 09
5	Noise	Bruel & Kjaer 4231 Acoustical Calibrator	2326408	28 Apr 09	28 Apr 10
6		Bruel & Kjaer 2238 Integrating Sound Level Meter	T212509	28 Apr 09	28 Apr 10

Note:

- Calibration certificates will only be provided if monitoring equipment is re-calibrated or new.
- \* Calibration done in this reporting month, see calibration certificate attached.
- \*\* Calibration will be done in next reporting month.



## ANNEX I METEOROLOGICAL DATA



#### Meteorological Data Extracted From the HK Observatory at Lau Fau Shan Weather Station

				n Weather Statio	on		
Date		Weather	Total Rainfall (mm)	Mean Air Temperature (°C)	Wind Speed (km/h)	Mean Relative Humidity (%)	Wind Direction
1-May-09	Fri	Holiday					
2-May-09	Sat	Holiday					
3-May-09	Sun	Holiday					
4-May-09	Mon	cloudy/sunny periods/moderate	0.3	25.1	12.5	71	Е
5-May-09	Tue	fine/dry/moderate/fresh	0	24.9	11.2	66	E/NE
6-May-09	Wed	fine/dry/moderate/fresh	0	24.5	13	59	E/NE
7-May-09	Thu	sunny/very dry/fine/moderate/fresh	0	24.6	15	45.7	Е
8-May-09	Fri	fine/dry/moderate/fresh	0	25.2	12	49.7	E/SE
9-May-09	Sat	fine/dry/cloudy/moderate	Trace	25.4	12.5	65	E/NE
10-May-	Sun	cloudy/sunny	Trace	27.2	11.5	67.2	E/SE
11-May-	Mon	sunny periods/cloudy/moderate	0	26.8	6	76.5	E/NE
12-May- 09	Tue	fine/hot/light winds	0	26.6	12.5	75.5	S/SE
13-May-	Wed	fine/hot/cloudy/light	Trace	27.4	13	74.5	S/SE
14-May-	Thu	cloudy/sunny intervals/fresh	T	27.3	15	69.3	E/SE
15-May- 09	Fri	sunny periods/cloudy/moderate	0	27.6	10.5	69	E/NE
16-May-	Sat	cloudy/rain/moderate/	0.1	26.4	11.5	65	S/SE
17-May-	Sun	sunny periods/a few showers/moderate	0.2	28.3	14	78	W/SW
18-May-	Mon	sunny periods/hot/moderate	0	29.6	10.5	79.5	W/SW
19-May-	Tue	cloudy/showers/sunny	0.3	30.3	14.5	67	S/SE
20-May-	Wed	cloudy/showers/sunny	10.9	26.9	19.5	79.5	S/SE
21-May-	Thu	sunny intervals/shower/squally	1.4	27.5	3	83	E/SE
22-May-	Fri	cloudy/a few showers/squally	2.3	28.8	12.7	73.5	E/NE
23-May-	Sat	overcast/rain/squally	62.3	25.2	16.5	76.2	E/NE
24-May-	Sun	cloudy/showers/squally	61.2	24.8	18.5	91.7	E/NE
25-May- 09	Mon	showers/squally thunderstorm/showers/fresh	29.8	25.5	18.5	87	E/NE
26-May-	Tue	cloudy/a few showers/moderate	20.2	26.2	12.7	86	Е
27-May-	Wed	cloudy/showers/sunny	39.2	28	12	78.5	E/NE
28-May-	Thu	Holiday					
29-May-	Fri	cloudy/rain/moderate/fresh	5.5	21.8	14.5	78	E/NE
30-May-	Sat	cloudy/sunny periods/dry/moderate	0	24.8	10	73.5	Е
31-May-	Sun	fne/light winds	0	26.6	13.7	65	S/SE



### ANNEX J

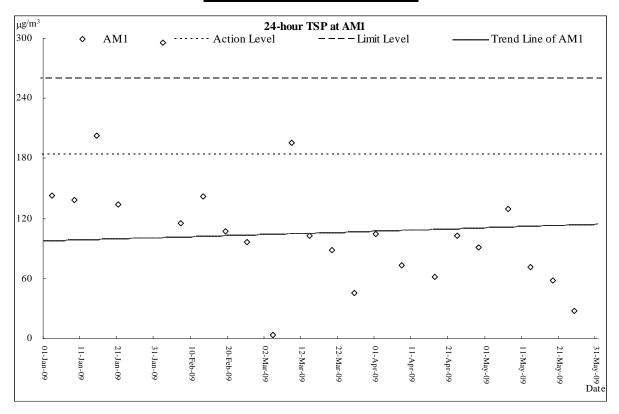
GRAPHICAL PLOTS OF AIR QUALITY AND CONSTRUCTION NOISE MONITORING RESULTS

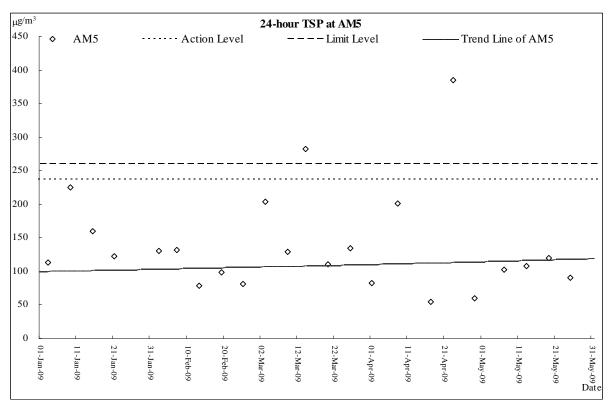


## AIR QUALITY



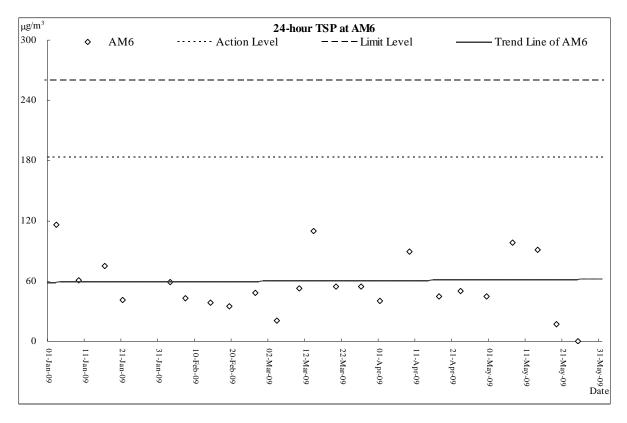
#### **Air Quality Monitoring Results**

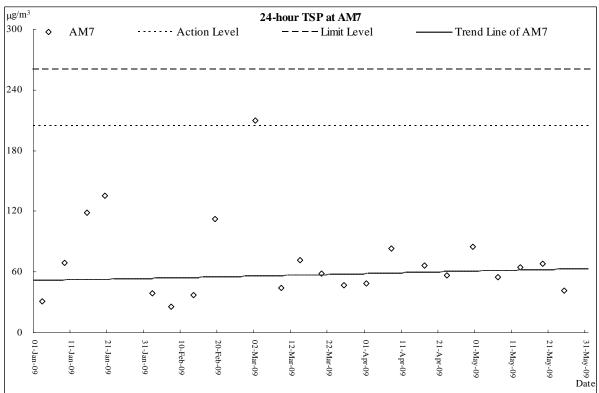






#### **Air Quality Monitoring Results**



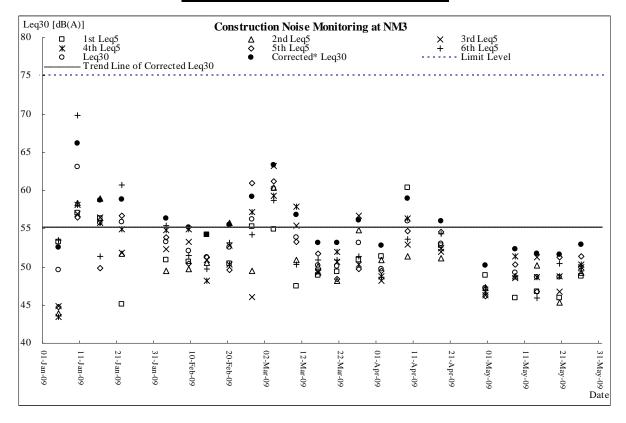


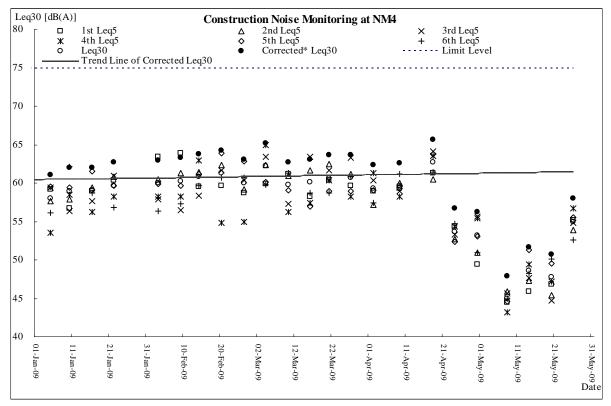


**CONSTRUCTION NOISE** 



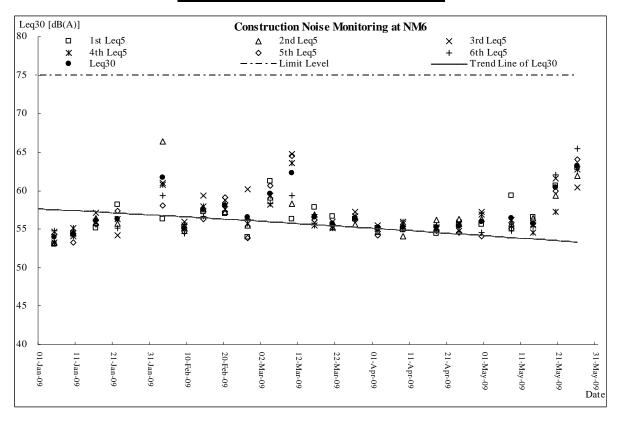
#### **Construction Noise Monitoring Results**

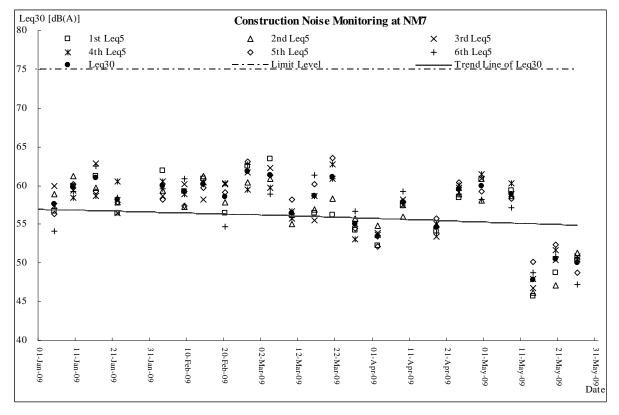






#### **Construction Noise Monitoring Results**

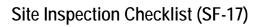






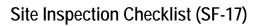
### ANNEX K

PROFORMA OF SITE INSPECTION & IEC AUDIT





Project	& Sewage	Construction of Sewers, Rising Mains Pumping Station at Kam Tin, Nam nd Au Tau in Yuen Long		actor:		Leader Ci	p. Ltd					
	Sally Wal al	id Ad Tad III Tuell Long	_ Engin	eer:		Babtie As	ia Ltd					
Inspected by:	ET Auditor:	Carson Chan	IEC:					ong Kong l	Ltd			
	Contractor Re		Enviro	<u>(</u>			Action-United Environmental Services &					
	IEC's Rep:	Edwin Leung	Inspe	ction Date	& Time:	Consulting : 06 May 2009 (14:30)						
	RE's Rep:	Mr. Tseng		dist Refer	ence	DSD-AT06	60509					
	-		_ No.:									
General Meteor	ological Inform	ation										
Weather	Sunny	✓ Fine Cloudy		Overcast		Drizzle		Rain	Hazy			
Temp:	25.1 °C											
Humidity:	High (R	H > 90%) Moderate (	(90% > RH >	> 50%)		Low (RH	< 50%)					
Wind:	Calm	Light ✓ Breeze		Strong								
Air Quality								Follow-				
· · · · · · · · · · · · · · · · · · ·				Yes	NO	NA	NC	up	Remarks			
Is hoarding of no	ot less than 2.4m	provided?		✓								
Are site vehicles	traveling within	controlled speed limit?		✓								
Are site vehicles	movement confi	ned to designated haul roads?		✓								
Are public roads	outside site exit	s kept clean and free from dust?		✓								
Are haul roads a	and unpaved surf	aces watered regularly to avoid dust generatio	n?		$\checkmark$							
Are there wheel	washing facilities	s provided at site exits?		✓								
Is water spraying used during the main dust-generating activities?				✓								
Are the excav impermeable/tarp		oile of dusty materials kept wet or cov	ered by	<b>V</b>								
Is exposed area	of ground covere	ed or watered frequently?		✓								
Are load on vehic	cles covered by	clean impervious sheeting?		✓								
Are vehicles and	d equipment swite	ched off while not in use?		✓								
Are smoky emiss	sions from plants	/equipment avoided?		✓								
Is open burning a	avoided?			✓								
Observable dust	sources	Wind erosion		✓NA								
		Loading/unloading of materials		Oth	hers _							
Construction No	oise											
Are the construc	ction works sched	duled to minimize noise nuisance?		$\checkmark$								
Are the works or	equipment sited	to minimize noise nuisance?		✓								
Are all plant and	equipment well	maintained and in good operating condition?		✓								
Is idle equipmen	t turned off or the	rottled down?		✓								
Is powered mechanical equipment covered or shielded by appropriate acoustic materials?						<b>√</b>						
Is silenced equipment used where appropriate?						✓						
Are noise enclos	Are noise enclosures or noise barriers used where necessary?					✓						
Does specified equipment has valid noise label?						✓						
Are Construction	n Noise Permits (	CNPs) available for inspection?				✓						
Major Noise Sou	ırce	Traffic		✓Co	nstruction	activities ins	ide the site	<b>;</b>				
		Construction activities outside of site		Oth	ners 1	Nil						





Water Qua	lity & Drainage	Yes	NO	NA	NC	Follow- up	Remarks
Is a wastewater discharge	license obtained for the Project?	✓					
Is site effluent discharged i	n accordance with the discharge license?	$\checkmark$					
Is the discharge of silty water avoided?		✓					
Is drainage adequate?		✓					
Is drainage system well ma	intained?	$\checkmark$					
Are there temporary ditches	s for runoff discharge into appropriate watercourse?	✓					
Are there sedimentation tar	nks for settling runoff prior to discharge?	✓					
Are the sedimentation tank	s: Constructed of pre-formed individual cells?	$\checkmark$					
	With adequate capacity?	$\checkmark$					
	Free from silt and sediment?	✓					
Are there neutralization tan	ks for concrete batching/mixing discharge?			✓			
Are there oil interceptors in	drainage system?			✓			
Is wheel wash facility provide	ded at every site exit?	✓					
Are vehicles and plant clea	ned of earth, mud & debris before leaving the site?	✓					
Are wheel washing facilities	s regularly inspected and maintained?	$\checkmark$					
Are toilets provided on site	? If so, are they properly maintained?	$\checkmark$					
Are manholes covered and	sealed?			✓			
Is oil leakage or spillage av	oided?	$\checkmark$					
Waste Management and F	Potential Land Contamination						
General Refuse:	Are receptacles (rubbish bins) available?	✓					
	Is there regular and proper disposal?	✓					
	Is proper sorting and recycling implemented?	$\checkmark$					
Construction Waste:	Is generation of construction waste minimized?	✓					
	Is waste sorting implemented on site?	✓					
	Is construction waste reused where practicable?	$\checkmark$					
	Is construction waste properly disposed of?	$\checkmark$					
	Are disposal records available for inspection?	$\checkmark$					
Chemical waste/waste oil	Is there designated storage area?	$\checkmark$					
	Is chemical waste stored properly?	✓					
	Is there proper disposal?	$\checkmark$					
	Is chemical waste license available for inspection?	$\checkmark$					
Excavated Materials	Do excavated materials appear uncontaminated?	$\checkmark$					
	Are appropriate procedures followed if contaminated materials exist?			✓			
	Are disposal records available for inspection?	<b>√</b>					
Chemical/Fuel	Is chemical/fuel stored in bounded area?	✓					
	Is bund capacity adequate (>110% of the largest tank)?	✓					
	Are storage areas lockable?	$\checkmark$					
Is foam, oil, grease or othe avoided?	r objectionable matters in water or nearby drains of sewer	<b>√</b>					

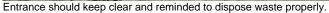


#### Follow up

No environmental observation was required to follow up.

#### Observations Recorded in this Site Inspection:









Dust control measures should be done to minimize the dust nuisance to surrounding residents.

Signatures: ទីថ្ងៃកុងស្រុកស			
Env. Auditor	Contractor's Representative	IC(E) Auditor	Resident Site Staff
Conson	. Jeny 200 Sheer 1.1/5/09		
Name : Carson Chan	Name: Edwin Leung	Name:	Namet





Project	& Sewage P	onstruction of Sewers, Rising Mains Pumping Station at Kam Tin, Nam Au Tau in Yuen Long	Contra	actor:		Leader Ci	o. Ltd				
	Salig Wal allu	Au Tau III Tuell Long	Engine	eer:		Babtie As	ia Ltd				
Inspected by:	ET Auditor:	K.M.LUI					ong Kong I	_td			
	Contractor Rep:		<u>(</u>			Action-United Environmental Services &					
	IEC's Rep:	Edwin Leung p:		tion Date	& Time:	Consulting		)			
	RE's Rep:	Mr. Tseng	Check	list Refer		DSD-AT12					
			No.:								
General Meteor	ological Information	on									
Weather	Sunny	✓ Fine Cloudy		Overcast		Drizzle		Rain	Hazy		
Temp:	28.0 °C										
Humidity:	High (RH >	> 90%) ✓ Moderate (9	0% > RH >	50%)		Low (RH	< 50%)				
Wind:	Calm	Light ✓ Breeze		Strong							
Air Quality								Follow-			
7 <b></b>				Yes	NO	NA	NC	up	Remarks		
Is hoarding of no	ot less than 2.4m pro	ovided?		✓							
Are site vehicles	traveling within con	ntrolled speed limit?		✓							
Are site vehicles	movement confined	d to designated haul roads?		✓							
Are public roads	outside site exits ke	ept clean and free from dust?		✓							
Are haul roads a	and unpaved surface	es watered regularly to avoid dust generation	?	✓							
Are there wheel washing facilities provided at site exits?				✓							
Is water spraying	g used during the m	ain dust-generating activities?		$\checkmark$							
Are the excav impermeable/tar		of dusty materials kept wet or cover	red by	<b>V</b>							
Is exposed area	of ground covered	or watered frequently?		✓							
Are load on vehi	cles covered by clea	an impervious sheeting?		<b>✓</b>							
Are vehicles and	d equipment switche	d off while not in use?		$\checkmark$							
Are smoky emiss	sions from plants/ed	quipment avoided?		✓							
Is open burning	avoided?			✓							
Observable dust	sources	Wind erosion		✓NA							
		Loading/unloading of materials		Oth	ners _						
Construction N	oise										
Are the construc	ction works schedule	ed to minimize noise nuisance?		✓							
Are the works or	equipment sited to	minimize noise nuisance?		<b>✓</b>							
Are all plant and	equipment well ma	intained and in good operating condition?		<b>✓</b>							
Is idle equipmen	at turned off or thrott	led down?		✓							
Is powered mechanical equipment covered or shielded by appropriate acoustic materials?						<b>√</b>					
Is silenced equipment used where appropriate?						✓					
Are noise enclos	Are noise enclosures or noise barriers used where necessary?					✓					
Does specified equipment has valid noise label?						✓					
Are Construction	n Noise Permits (CN	IPs) available for inspection?				✓					
Major Noise Sou	ırce	Traffic		✓ Co	nstruction	activities ins	ide the site	:			
		Construction activities outside of site		Oth	ners 1	Nil					





Water Qual	ity & Drainage	Yes	NO	NA	NC	Follow- up	Remarks
Is a wastewater discharge I	icense obtained for the Project?	<b>✓</b>					
Is site effluent discharged in	n accordance with the discharge license?	<b>✓</b>					
Is the discharge of silty wat	er avoided?	✓					
Is drainage adequate?		<b>✓</b>					
Is drainage system well ma	intained?	✓					
Are there temporary ditches	s for runoff discharge into appropriate watercourse?	<b>✓</b>					
Are there sedimentation tar	nks for settling runoff prior to discharge?	✓					
Are the sedimentation tank	s: Constructed of pre-formed individual cells?	✓					
	With adequate capacity?	✓					
	Free from silt and sediment?	✓					
Are there neutralization tan	ks for concrete batching/mixing discharge?			✓			
Are there oil interceptors in	drainage system?			✓			
Is wheel wash facility provide	ded at every site exit?	✓					
Are vehicles and plant clea	ned of earth, mud & debris before leaving the site?	<b>✓</b>					
Are wheel washing facilities	regularly inspected and maintained?	✓					
Are toilets provided on site	? If so, are they properly maintained?	✓					
Are manholes covered and	sealed?			✓			
Is oil leakage or spillage av	oided?	<b>✓</b>					
Waste Management and F	Potential Land Contamination						
General Refuse:	Are receptacles (rubbish bins) available?	<b>✓</b>					
	Is there regular and proper disposal?	<b>✓</b>					
	Is proper sorting and recycling implemented?	<b>✓</b>					
Construction Waste:	Is generation of construction waste minimized?	<b>✓</b>					
	Is waste sorting implemented on site?	<b>✓</b>					
	Is construction waste reused where practicable?	✓					
	Is construction waste properly disposed of?	✓					
	Are disposal records available for inspection?	✓					
Chemical waste/waste oil	Is there designated storage area?	✓					
	Is chemical waste stored properly?	✓					
	Is there proper disposal?	✓					
	Is chemical waste license available for inspection?	✓					
Excavated Materials	Do excavated materials appear uncontaminated?	✓					
	Are appropriate procedures followed if contaminated materials exist?			✓			
	Are disposal records available for inspection?	<b>✓</b>					
Chemical/Fuel	Is chemical/fuel stored in bounded area?	<b>✓</b>					
	Is bund capacity adequate (>110% of the largest tank)?	✓					
	Are storage areas lockable?	<b>✓</b>					
Is foam, oil, grease or other avoided?	objectionable matters in water or nearby drains of sewer	<b>√</b>					



#### Follow up


1. The site assess has been maintained moisturized to suppress the dust emission.

#### Observations Recorded in this Site Inspection:




The C&D waste and the used paint container should be disposed properly in order to maintain the site clean and tidy.

Signatures:		,	
Env. Auditor	Contractor's Representative	(C(E) Auditor	Resident Site Stoff
<u></u>	Ont		the second secon
Name : K.M.LUI	Name: Edwin Leung	Name;	Namo:





Project	DC/2005/02 Construction of Sewer & Sewage Pumping Station at Sang Wai and Au Tau in Yuen Lon	Kam Tin, Nam	Contra	ictor:		Leader Civ	o. Ltd				
	Sang War and Ad Tau in Tuen Lon	9	Engine	eer:		Babtie Asi	a Ltd				
Inspected by:	ET Auditor: K.M.LUI		IEC: Mott MacDonald Hong Ko Environmental Team: Action-United Environme				ong Kong L	_td			
	Contractor Rep:		Environmental Team:			Action-United Environmental Services &					
	Edwin Leung IEC's Rep:		Inspec	tion Date	& Time:	Consulting 19 May 2009 (09:30)					
	RE's Rep: Mr. Tseng			list Refere		DSD-AT19					
			No.:								
General Meteor	ological Information										
Weather	Sunny ✓ Fine	Cloudy		Overcast		Drizzle		Rain	Hazy		
Temp:	29.5 °C										
Humidity:	High (RH > 90%)	✓ Moderate (90	0% > RH >	50%)		Low (RH	< 50%)				
Wind:	Calm Light	✓ Breeze	s	Strong							
Air Quality				Yes	NO	NA NA	NC	Follow-	Remarks		
								ир	Nemarks		
Is hoarding of no	t less than 2.4m provided?			<b>✓</b>							
Are site vehicles	traveling within controlled speed limit?			<b>√</b>	Ш		Ш				
Are site vehicles	movement confined to designated haul road	ds?		$\checkmark$							
Are public roads	outside site exits kept clean and free from o	dust?		$\checkmark$							
Are haul roads a	nd unpaved surfaces watered regularly to a	void dust generation?		✓							
Are there wheel washing facilities provided at site exits?				$\checkmark$							
Is water spraying used during the main dust-generating activities?				$\checkmark$							
Are the excavimpermeable/tar	ated or stockpile of dusty materials paulin sheet?	kept wet or cover	red by					<b>✓</b>			
Is exposed area	of ground covered or watered frequently?			✓							
Are load on vehi	cles covered by clean impervious sheeting?			✓							
Are vehicles and	equipment switched off while not in use?			$\checkmark$							
Are smoky emiss	sions from plants/equipment avoided?			$\checkmark$							
Is open burning	avoided?			✓							
Observable dust	sources Wind erosion			✓NA							
	Loading/unloading of	materials		Oth	ers _						
Construction N	oise										
Are the construc	tion works scheduled to minimize noise nuis	sance?		✓							
Are the works or	equipment sited to minimize noise nuisance	e?		✓							
Are all plant and	equipment well maintained and in good ope	erating condition?		✓							
Is idle equipmen	t turned off or throttled down?			$\checkmark$							
Is powered mech materials?	nanical equipment covered or shielded by ap	opropriate acoustic				<b>√</b>					
Is silenced equip	Is silenced equipment used where appropriate?					$\checkmark$					
Are noise enclos	Are noise enclosures or noise barriers used where necessary?					✓					
Does specified equipment has valid noise label?						✓					
Are Construction	Noise Permits (CNPs) available for inspect	ion?				✓					
Major Noise Sou	rce Traffic			✓ Cor	nstruction	activities insi	de the site				
	Construction activitie	s outside of site		Oth	ers N	lil					





Water Qual	lity & Drainage	Yes	NO	NA	NC	Follow- up	Remarks
Is a wastewater discharge I	icense obtained for the Project?	<b>✓</b>					
Is site effluent discharged in	n accordance with the discharge license?	<b>✓</b>					
Is the discharge of silty water avoided?		<b>✓</b>					
Is drainage adequate?		✓					
Is drainage system well ma	intained?	<b>✓</b>					
Are there temporary ditches	s for runoff discharge into appropriate watercourse?	✓					
Are there sedimentation tar	nks for settling runoff prior to discharge?	✓					
Are the sedimentation tank	s: Constructed of pre-formed individual cells?	✓					
	With adequate capacity?	✓					
	Free from silt and sediment?					<b>✓</b>	
Are there neutralization tan	ks for concrete batching/mixing discharge?			✓			
Are there oil interceptors in	drainage system?			✓			
Is wheel wash facility provid	ded at every site exit?	✓					
Are vehicles and plant clea	ned of earth, mud & debris before leaving the site?	✓					
Are wheel washing facilities	s regularly inspected and maintained?	✓					
Are toilets provided on site	? If so, are they properly maintained?	✓					
Are manholes covered and	sealed?			✓			
Is oil leakage or spillage av	oided?	✓					
Waste Management and F	Potential Land Contamination						
General Refuse:	Are receptacles (rubbish bins) available?	<b>✓</b>					
	Is there regular and proper disposal?	✓					
	Is proper sorting and recycling implemented?	✓					
Construction Waste:	Is generation of construction waste minimized?	✓					
	Is waste sorting implemented on site?	✓					
	Is construction waste reused where practicable?	✓					
	Is construction waste properly disposed of?	✓					
	Are disposal records available for inspection?	✓					
Chemical waste/waste oil	Is there designated storage area?	✓					
	Is chemical waste stored properly?	✓					
	Is there proper disposal?	<b>√</b>					
	Is chemical waste license available for inspection?	<b>√</b>					
Excavated Materials	Do excavated materials appear uncontaminated?	<b>✓</b>					
	Are appropriate procedures followed if contaminated materials exist?			✓			
	Are disposal records available for inspection?	<b>V</b>					
Chemical/Fuel	Is chemical/fuel stored in bounded area?	✓					
	Is bund capacity adequate (>110% of the largest tank)?	✓					
	Are storage areas lockable?	<b>✓</b>					
Is foam, oil, grease or other avoided?	r objectionable matters in water or nearby drains of sewer	✓					



#### Follow up

1. The C&D waste and the used paint container has been removed.

#### Observations Recorded in this Site Inspection:



1. The soil stockpile in the site (Kam Tin River Ch.150-200) should be covered with tarpaulin sheet and the weeds accumulated in the U-Channel should be removed in order to prevent the blockage of the stream.



2. Sufficient area should be provided for the preserved trees when the soil stockpile in the site in order to protect against the trees.




3. The contractor was reminded to maintain the site area clean and tidy. (Nam Sang Wai Pumping Station)




4. Cleaning of the de-sliting tank (Ko Po Road) should be performed to improve the efficiency of the tank.

Signatures:			
Env. Auditor	Contractor's Representative	IC(E) Auditor	Wilness by RE's Representative
La	length shem		
Name: K.M.LUI	Name: Edwin Leung	Name:	Namo:





Project	& Sewage	Construction of Sewers, Rising Mains Pumping Station at Kam Tin, Nam nd Au Tau in Yuen Long	Contra	actor:		Leader Ci	vil Engin	eering Cor <sub>l</sub>	o. Ltd
	Sally Wal a	nu Au Tau in Tuen Long	Engin	eer:		Babtie As	ia Ltd		
Inspected by:	ET Auditor:	K.M.LUI	IEC:			Mott Mac	Oonald H	ong Kong I	_td
	Contractor R	ер:	Enviro	nmental <sup>-</sup>	Team:			vironmenta	Services &
	IEC's Rep:	Edwin Leung	Inspec	ction Date	& Time:	Consulting 26 May 20		<b>)</b>	
	RE's Rep:	Mr. Tseng		list Refere		DSD-AT26		•	
			No.:						
General Meteor	ological Inform	ation							
Weather	Sunny	Fine Cloudy		Overcast		Drizzle	✓	Rain	Hazy
Temp:	25 °C								
Humidity:	✓ High (R	H > 90%) Moderate (9	0% > RH >	> 50%)		Low (RH	< 50%)		
Wind:	Calm	Light ✓ Breeze		Strong					
Air Quality				V	NO		NO	Follow-	Damada
•				Yes	NO	NA	NC	up	Remarks
Is hoarding of no	ot less than 2.4m	provided?		✓					
Are site vehicles	traveling within	controlled speed limit?		$\checkmark$					
Are site vehicles	movement confi	ined to designated haul roads?		✓					
Are public roads	outside site exit	s kept clean and free from dust?		✓					
Are haul roads a	and unpaved surf	aces watered regularly to avoid dust generation?	•	✓					
Are there wheel washing facilities provided at site exits?				✓					
Is water spraying used during the main dust-generating activities?				✓					
Are the excavated or stockpile of dusty materials kept wet or covere impermeable/tarpaulin sheet?			red by	<b>√</b>					
Is exposed area of ground covered or watered frequently?				✓					
Are load on vehicles covered by clean impervious sheeting?				<b>✓</b>					
Are vehicles and	d equipment swite	ched off while not in use?		✓					
Are smoky emiss	sions from plants	s/equipment avoided?		✓					
Is open burning	avoided?			✓					
Observable dust	sources	Wind erosion		✓NA					
		Loading/unloading of materials		Oth	ners _				
Construction No	oise								
Are the construc	ction works sched	duled to minimize noise nuisance?		✓					
Are the works or	equipment sited	to minimize noise nuisance?		✓					
Are all plant and	equipment well	maintained and in good operating condition?		✓					
Is idle equipment turned off or throttled down?			✓						
Is powered mech materials?	hanical equipme	nt covered or shielded by appropriate acoustic				<b>✓</b>			
Is silenced equip	oment used wher	re appropriate?				✓			
Are noise enclos	sures or noise ba	rriers used where necessary?				✓			
Does specified equipment has valid noise label?						✓			
Are Construction	n Noise Permits (	(CNPs) available for inspection?				✓			
Major Noise Sou	ırce	Traffic		✓ Co	nstruction	activities ins	ide the site	<b>:</b>	
		Construction activities outside of site		Oth	ners 1	Nil			





Water Qua	lity & Drainage	Yes	NO	NA	NC	Follow- up	Remarks
Is a wastewater discharge	icense obtained for the Project?	<b>✓</b>					
Is site effluent discharged i	n accordance with the discharge license?	✓					
Is the discharge of silty wat	er avoided?	✓					
Is drainage adequate?		<b>√</b>					
Is drainage system well ma	intained?	<b>√</b>					
Are there temporary ditches	s for runoff discharge into appropriate watercourse?	✓					
Are there sedimentation tar	nks for settling runoff prior to discharge?	✓					
Are the sedimentation tank	s: Constructed of pre-formed individual cells?	✓					
	With adequate capacity?	✓					
	Free from silt and sediment?	✓					
Are there neutralization tan	ks for concrete batching/mixing discharge?			✓			
Are there oil interceptors in	drainage system?			✓			
Is wheel wash facility provide	ded at every site exit?	✓					
Are vehicles and plant clea	ned of earth, mud & debris before leaving the site?	✓					
Are wheel washing facilities	s regularly inspected and maintained?	✓					
Are toilets provided on site	? If so, are they properly maintained?	✓					
Are manholes covered and	sealed?			$\checkmark$			
Is oil leakage or spillage avoided?		✓					
Waste Management and Potential Land Contamination							
General Refuse:	Are receptacles (rubbish bins) available?	✓					
	Is there regular and proper disposal?					<b>✓</b>	
	Is proper sorting and recycling implemented?	✓					
Construction Waste:	Is generation of construction waste minimized?	✓					
	Is waste sorting implemented on site?	✓					
	Is construction waste reused where practicable?	✓					
	Is construction waste properly disposed of?	✓					
	Are disposal records available for inspection?	✓					
Chemical waste/waste oil	Is there designated storage area?	✓					
	Is chemical waste stored properly?	✓					
	Is there proper disposal?	✓					
	Is chemical waste license available for inspection?	✓					
Excavated Materials	Do excavated materials appear uncontaminated?	✓					
	Are appropriate procedures followed if contaminated materials exist?			✓			
	Are disposal records available for inspection?	✓					
Chemical/Fuel	Is chemical/fuel stored in bounded area?	<b>✓</b>					
	Is bund capacity adequate (>110% of the largest tank)?	<b>✓</b>					
	Are storage areas lockable?	✓					
Is foam, oil, grease or other objectionable matters in water or nearby drains of sewer avoided?							



#### Follow up

- 1. The soil stockpile is covered and weeds in the U-channel was removed;
- 2. Tress are well preserved;
- The de-silting tank was cleaned.

#### Observations Recorded in this Site Inspection:



 The stagnant accumulated in the lifting skip should be removed to prevent mosquitoes breeding



2. The C&D waste scattered on the site should be removed in order to maintain the site area clean and tidy.

Signatures:

Env. Auditor

Contractor's Representative

IC(E) Auditor

Witness by RE's Representative

Witness by RE's Representative

Name: K.M.LUI

Name: Fdwin Leung 1/6/69.

Name: TSANG WING WAT Should Should be s

## Agreement No. CE37/2005 (EP) Environmental Monitoring and Audit for Kam Tin Trunk Sewerage Phase 1 and Au Tau Trunk sewers

## MONTHLY SITE INSPECTION CHECKLIST

Inspection	Date [9 May 200] Time	Inspected By Leader: Edwin Leury ET: KM Lui
Site Loca	ion Wan San Wai Rd Nam San Wai Pringing Station Agent Tin Runging Station	DSD: WK Tsong IEC: Benny Cin
Weather	( ) ( ) ( ) ( ) ( ) ( ) ( ) ( ) ( ) ( )	
Condition	Sunny Fine Overcast	Orizzle Rain Storm Hazy
Temperatu	re 30°C Humidity	High Moderate Low
Wind	Calm Light Breeze S	Strong Direction Suth
EIA ref:	Construction Bhose	Close-out N/A Yes No Photo/Remarks on last or comments not Y/N obs
	Construction Phase	
3.5	<ul> <li>Air Quality - Construction Phase</li> <li>Are hoardings of not less than 2.4m high provided along the site boundary?</li> </ul>	
3.5	<ul> <li>Is the portion of any road leading only to construction site that is within 30m of a vehicle entrance or exit kept clear of dusty materials?</li> </ul>	
3.5	<ul> <li>Are stockpiled dusty materials covered by impervious sheeting and placed in an area sheltered on top and 3 sides or sprayed with water?</li> </ul>	
3.5	<ul> <li>Are dusty material loads on vehicles sprayed with water prior to loading and unloading?</li> </ul>	
3.5	<ul> <li>Are all vehicles washed to remove dusty materials from its body and wheels before leaving site?</li> </ul>	
3.5	<ul> <li>Are vehicles which are carrying dusty materials covered entirely by impervious sheeting when leaving site?</li> </ul>	
3.5	<ul> <li>Are surfaces where any mechanical breaking operation takes place sprayed?</li> </ul>	
3.5	<ul> <li>Are working area of any excavation sprayed with water, immediately before, during and immediately after the operation?</li> </ul>	
3.5	<ul> <li>Where a scaffolding is erected around the perimeter of a building under construction, are effective dust screens, sheeting or netting provided to enclose the scaffolding from the ground floor level of the SPS, or a canopy from the first floor level up to the highest level of the scaffolding?</li> </ul>	
3.5	Are skip hoists for material transport totally enclosed?	

3.7	<ul> <li>Have dust monitors been provided at the following locations:</li> <li>Boundary facing scattered house in NSW (AM1)</li> <li>Boundary facing Fung Kat Heung (AM5)</li> <li>Boundary facing scattered house near route 3 (AM6)</li> </ul>
4.7.1	Construction Noise Demolition works  • Are quiet PME which meet the SWLs from BS 5228:Part 1: 1997 used?
4.7.1	Sewage Pumping Stations P1, P2 & P3  • Are quiet PME which meet the SWLs from BS 5228:Part 1: 1997 used?
4.7.1	<ul> <li>Are temporary noise barrier, in the form of a site hoarding (with superficial density of at least 20kg/m2, with no substantial gaps), along the site boundaries of the pumping station sites adopted?</li> </ul>
4.7.1	Sewers and Rising Mains using Open Trench  • Are quiet PME which meet the SWLs from BS 5228:Part 1: 1997 used?
4.7.1	Are handheld breakers used for all initial road opening activities, when breaking tarmac/concrete road surface to a depth of 300mm or when granular material is reached?
4.7.1	Are movable noise barriers or 3 sided enclosures installed for all initial road opening activities (breaking tarmac/concrete road surface to a depth of 300mm or when granular material is reached) where there NSRs within 50m of the line of sight?
4.7.1	Sewers and Rising Mains using Pipe Jacking  • Are quiet PME which meet the SWLs from BS 5228:Part 1: 1997 used?
4.7.1	Road Pavement and Finishes  • Are quiet PME which meet the SWLs from BS 5228:Part 1: 1997 used?
4.9.1	Have noise monitors been provided at the following locations:  (NM3) Scattered house in NSW  (NM4) Scattered house in NSW  (NM6) Scattered house near Route 3  (NM7) Fung Kat Heung
	Construction Runoff and Site Drainage
	Are perimeter cut-off drains to direct off-site water around the site constructed with internal drainage works and erosion and sedimentation control facilities implemented. Are channels (both temporary and permanent drainage pipes and culverts), earth bunds or sand bag barriers provided on site to direct stormwater to silt removal facilities?
	Are dikes or embankments for flood protection implemented around the boundaries of earthwork areas. Are sediment/silt traps incorporated in the permanent drainage channels to enhance deposition rates?
	Are silt removal facilities provided with retention time for silt/sand traps of 5 minutes under maximum flow conditions?
	Are construction works programmed to minimize surface excavation works during the rainy seasons (April to September)?
	Are slopes minimised and erosion potential reduced?
	Is deposited silt and grit removed regularly and disposed of by spreading evenly over stable, vegetated areas?

	<ul> <li>Are measures taken to minimise the ingress of site drainag into excavations? Is water pumped out from trenches of foundation excavations discharged into storm drains via si removal facilities?</li> </ul>	or le
	<ul> <li>Are open stockpiles of construction materials (for example aggregates, sand and fill material) of more than 50m covered with tarpaulin or similar fabric during rainstorms?</li> </ul>	
	<ul> <li>Are manholes (including newly constructed ones) adequatel covered and temporarily sealed?</li> </ul>	y
	Are precautions taken before rainstorms?	
	Are all vehicles and plant cleaned before leaving site?	
	<ul> <li>Is solid waste, debris and rubbish on site appropriatel collected, handled and disposed of properly to avoid wate quality impacts?</li> </ul>	
	<ul> <li>Are all fuel tanks and storage areas provided with locks and sited on sealed areas, within bunds of a capacity equal to 110% of the storage capacity of the largest tank to preven spilled fuel oils from reaching water sensitive receivers nearby?</li> </ul>	o t
	Sewage Effluent - Construction Phase	
	1) Are portable chemical toilets and sewage holding tanks provided? Is handling the construction sewage generated for collection and disposal of this waste? Is a licensed contractor employed?	r     ./
	Waste Management - Construction Phase	
6.6.2	<ul> <li>Are the necessary waste disposal permits from the appropriate authorities in placed for chemical and C&amp;E wastes, in accordance with the Waste Disposal (Chemica Waste) (General) Regulations and the Land (Miscellaneous Provisions) Ordinance (Cap 28)?</li> </ul>	
6.6.2	<ul> <li>Is chemical waste that is produced, as defined by Schedule of of the Waste Disposal (Chemical Waste) (General Regulation, being handled in accordance with the Code of Practice on the Packaging, Labelling and Storage of Chemical Wastes?</li> </ul>	
6.6.2	<ul> <li>Are containers used for the storage of chemical wastes suitable for the substance they are holding, resistant to corrosion, maintained in a good condition, and securely closed; have a capacity of less than 450 liters unless the specification has been approved by the EPD; and display a label in English and Chinese in accordance with instructions prescribed in Schedule 2 of the regulation?</li> </ul>	
6.6.2	• Is the storage area for chemical wastes clearly labelled and used solely for the storage of chemical waste; enclosed on a least 3 sides; have an impermeable floor and bunding or sufficient capacity to accommodate 110% of the volume of the largest container or 20 % of the total volume of waste stored in that area, whichever is the greatest; have adequate ventilation; covered to prevent rainfall entering; and arranged so that incompatible materials are adequately separated?	
6.6.2	<ul> <li>Is disposal of chemical waste via a licensed waste collector be to a facility licensed to receive chemical waste, such as the Chemical Waste Treatment Centre which also offers a chemical waste collection service and can supply the necessary storage containers; or be to a reuser of the waste, under approval from the EPD?</li> </ul>	
6.6.2	<ul> <li>Are trip tickets for disposal available to monitor disposal of C&amp;DM and solid wastes at public filling and landfills, and to control fly tipping?</li> </ul>	

	Land Contamination - Construction Phase	
7.5.6	<ul> <li>Is a revised CAP submitted to the EPD before commencement of construction works? Is the CA implemented and findings of the investigations reported the CAR, before ground disturbance is allowed?</li> </ul>	(P
7.5.6	<ul> <li>If land contamination is confirmed, has a RAP been prepared and submitted to EPD?</li> </ul>	en
7.5.6	<ul> <li>Are contaminated sites remediated in accordance with the approved CAR/RAP?</li> </ul>	ne
	Ecology - Construction Phase	
8.7.1	Are construction activities prohibited during November     March for the sections of works within the WCA and WB     and close to locations of ecologically sensitive species.	to A,
8.7.1	<ul> <li>During November to March periods, are regular si inspections (at least twice a month) undertaken by ET ensure proper implementation of this restriction?</li> </ul>	
8.7.2	<ul> <li>Is pipe jacking method used for sewers and rising main crossing over MDC within the WCA and WBA?</li> </ul>	
8.7.2	<ul> <li>During November to March, are regular site inspections (least twice a month) undertaken by ET for the remainir sewerage sections (including parts of S4, S5 and S6) with the WCA and WBA where construction activities cannot be rescheduled?</li> </ul>	ng in
8.7.2	<ul> <li>The site inspections shall check and report the number workfronts and implementation of mitigation measures the monthly EM&amp;A Report.</li> </ul>	
8.7.3	<ul> <li>Are quietened construction plant and equipment used for PS (P2 and P3) and sewers (S4, S5, S6) within the WC and WBA?</li> </ul>	
8.7.4	<ul> <li>For P1-P3, have fences along the boundary of the pumpin stations construction sites been erected?</li> </ul>	g
8.7.4	<ul> <li>There shall be no filling and dumping to the remainin abandoned fishpond at P2.</li> </ul>	9
8.7.4	<ul> <li>Are silt removal facilities, designed to the ProPECC Not PN1/94, installed and operated at the P1 to P3 sites? Th minimal total combined volume of the silt removal facilities at P3 (NSW SPS) should be 15m3.</li> </ul>	e /
8.7.4	There shall be no open fires within the site boundary.	
8.7.4	<ul> <li>Have temporary fire fighting equipment provided in the works areas.</li> </ul>	е
	Landscape and Visual - Construction Phase	
	Have the implementation of mitigation measures (i.e., to soil reused, new compensatory planting) been reported in the monthly EM&A?	
	<ul> <li>The first monthly EM&amp;A Report should report on the appearance of the temporary hoarding barriers.</li> </ul>	e
	<ul> <li>Are screen planting (3m wide) and trees with dens canopy (up to 5m) provided?</li> </ul>	e
	Is felling of mature trees kept to a minimum?	

#### **OTHER OBSERVATIONS**

#### This month's observations (19 May 2009)

- 1. The Contractor was reminded to protect the newly backfilled material by tarpaulin and clean-up the material deposited at the u-channel at Nam San Wai Road near Kam Kin River CH1+150 to CH1+200.
- 2. Small amount of rubbish was found outside NSW Pumping Station. The Contractor was reminded to maintain tidiness.
- 3. Sediment was noticed deposited inside the sedimentation tank at Ko Po Road. The Contractor was reminded to regularly clean all sedimentation tanks on site.

#### Follow-up last month's observation (28 Apr 2009)

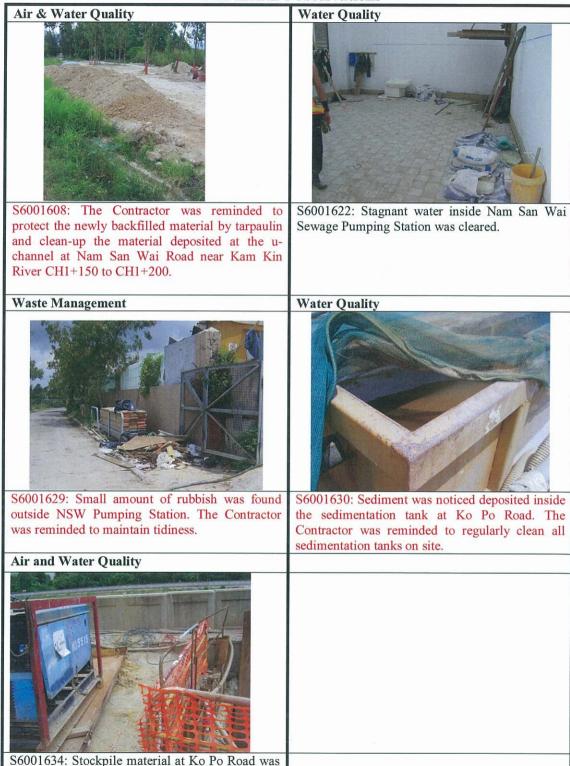
- 1. Stagnant water inside Nam San Wai Sewage Pumping Station was cleared.
- 2. Stockpiled material at Ko Po Road was cleared.

DSD Representative	Contractor Representative	ETL	IEC
		el-Mh	
(	) (	(NWA Hon)	(Benny Lin )
			19(5/2009

## Agreement No. CE37/2005 (EP) Environmental Monitoring and Audit for Kam Tin Trunk Sewerage Phase 1 and Au Tau Trunk Sewers

#### MONTHLY SITE INSPECTION PHOTOS 19 May 2009 Environmental Observations

#### This month's observations



cleared.