Issue No.:1Issue Date:June 2009Project No.:768

JOINT USER COMPLEX AND WHOLESALE FISH MARKET AT AREA 44, TUEN MUN

ENVIRONMENTAL MONITORING & AUDIT REPORT (MAY 2009)

Prepared By:


ALLIED ENVIRONMENTAL CONSULTANTS LTD.

COMMERCIAL-IN-CONFIDENCE

Allied Environmental Consultants Limited

Acousticians & Environmental Engineers

1001, Shanghai Industrial Investment Building, 48 Hennessy Rd., Wanchai, H.K. Tel: (852) 2815 7028 Fax: (852) 2815 5399 Email: info@aechk.com



Issue No.:1Issue Date:June 2009Project No.:768

JOINT USER COMPLEX AND WHOLESALE FISH MARKET AT AREA 44, TUEN MUN

ENVIRONMENTAL MONITORING & AUDIT REPORT (MAY 2009)

Prepared By:

ALLIED ENVIRONMENTAL CONSULTANTS LTD.

COMMERCIAL-IN-CONFIDENCE

Author:

Nic Lam BSc(Hons)

Checked:

Anthea Ng BSc (Hons)

Lan

Approved:

Grace Kwok BEng(Hons) MHKIEIA MHKIOA MISWA MIAIA MRAPA LEED AP

This report has been prepared by Allied Environmental Consultants Limited with all reasonable skill, care and diligence within the terms of the Agreement with the client, incorporating our General Terms and Conditions of Business and taking account of the resources devoted to it by agreement with the client.

We disclaim any responsibility to the client and others in respect of any matters outside the scope of the above.

This report is confidential to the client and we accept no responsibility of whatsoever nature to third parties to whom this report, or any part thereof, is made known. Any such party relies upon the report at their own risk.

Table of Contents

Table of Contents	i
List of Tables	ii
List of Figures	ii
List of Appendices	ii
EXECUTIVE SUMMARY	1
1. PROJECT BACKGROUND	2
1.1 Project Organization and Contact Personnel	2
2. SENSITIVE RECEIVERS	3
3. CONSTRUCTION WORKS & PROGRAMME	3
4. SUMMARY OF EM&A REQUIREMENT	3
5. MONITORING METHODOLOGY	5
5.1 Monitoring Programme	5
5.2 Air Quality Monitoring	6
5.3 Noise Monitoring	6
6. RESULTS	7
6.1. Air Quality	7
6.2. Noise	7
6.3. Weather Conditions	8
7. SITE INSPECTION & AUDIT	9
8. NON-COMPLIANCE, COMPLAINTS, NOTIFICATIONS OF SUMMONS AND SUCCESSF PROSECUTIONS	FUL 9
9. OTHERS	9
10. CONCLUSIONS	10

i

List of Tables

- Table 1Contact Details of Key Personnel
- Table 2Interrelationship between Construction Activities and Mitigation Measures
- Table 3Action and Limit Level for Air Quality Impact Monitoring at Yuet Wu Villa
- Table 4
 Action and Limit Levels for Construction Noise Impact Monitoring
- Table 5Event Action Plan
- Table 6Noise Monitoring Equipment
- Table 71-hour TSP Monitoring Results
- Table 824-hour TSP Monitoring Results
- Table 9Noise Monitoring Results
- Table 10Summary of Weather Conditions during the Monitoring Period
- Table 11Summary of Site Inspections

List of Figures

- Figure 1 Site Location Plan
- Figure 2 Location of Air Quality Monitoring Station
- Figure 3 Location of Noise Monitoring Station
- Figure 4 Photos of Air Quality Monitoring Station
- Figure 5 Photos of Noise Monitoring Station
- Figure 6 Photos of the Construction Site for the Junior Police Officers' Married Quarters

List of Appendices

- Appendix A Calibration Record of High-Volume TSP Sampler
- Appendix B Calibration Certification of the Sound Level Meter and Calibrator
- Appendix C Summary of 1-Hour TSP Monitoring Record
- Appendix D Summary of 24-Hour TSP Monitoring Record
- Appendix E Summary of Noise Monitoring Record
- Appendix F Wind Record from Hong Kong Observatory
- Appendix G Mitigation Measures Implementation Schedule for Construction Stage

AEC

EXECUTIVE SUMMARY

Allied Environmental Consultants Limited (AEC) has been appointed to conduct an environmental monitoring and audit (EM&A) program for the proposed Joint User Complex and Wholesale Fish Market at Area 44, Tuen Mun. The construction works were commenced on 31st July 2008. This report is the tenth monthly EM&A report, which detailed the environmental monitoring and audit results recorded during the period from 1st May 2009 to 31st May 2009.

Impact environmental monitoring for the proposed Joint User Complex and Wholesale Fish Market at Area 44, Tuen Mun has been carried out on 4th, 9th, 15th, 21st and 27th May 2009 at Block 15, Yuet Wu Villa. 1-hr TSP and noise monitoring were conducted within the period of 0700-1900 hours, where 24-hr TSP monitoring was conducted continuously for a 24-hour period.

1-hour TSP monitoring results at the monitoring location ranged from $125\mu g/m^3$ to $169\mu g/m^3$ with an average of $142\mu g/m^3$. 24-hour TSP monitoring results ranged from $67\mu g/m^3$ to $81\mu g/m^3$ with an average of $75\mu g/m^3$.

Noise monitoring results at the monitoring location ranged from 61.7dB(A) to 64.2dB(A) with an average of 63.3dB(A).

Based on the monitoring results, the air quality and construction noise level complied with the environmental requirements in EM&A Manual. There were no breaches of the action and limit levels. There were no environmental complaints received in the reporting month. No notification of summons or prosecution was received.

Construction activities will be undertaken in June 2009 include ELS and pile cap construction, underground building services, U/G, U/G, G/F - M/F, G/F - 1/F E&M works construction, G/F - M/F, G/F - 1/F superstructure. Potential environmental impacts include dust generation from stockpiles of dusty materials, the superstructure and the underground building services; noise from operation of the equipments, runoff from the storage of various C&D and chemical wastes. The Contractor should properly implement the required environmental mitigation measures as per the implementation schedule in the EM&A manual to ensure no significant adverse environmental impacts to be arisen from the construction works. The Contractor was reminded to maintain good housekeeping throughout the construction phase.

1

2

1. PROJECT BACKGROUND

A Joint User Complex and Wholesale Fish Market (WFM Complex) at Area 44 in Tuen Mun is proposed to be designed and built by Architectural Services Department on behalf of Agriculture, Fisheries and Conservation Department, Marine Department, Home Affairs Department, and Food and Environmental Hygiene Department of the Hong Kong SAR. The WFM Complex is to provide a permanent site for the relocation of the existing temporary wholesale fish market at Tuen Mun Area 27 and to accommodate a community hall, a dragon boat racing spectator stand, and other community facilities for public use. The proposed development is a 3-storey complex to accommodate a wholesale fish market, a public toilet, a refuse collection point and a marine refuse collection point at the ground floor, a community hall on the first floor, and a dragon boat race spectator stand with landscaped deck on roof level. The proposed Wholesale Fish Market is categorized as a designated project under the Environmental Impact Assessment Ordinance (EIAO) and therefore a detailed Environmental Impact Assessment (EIA-085/2002) has been conducted in year 2002 and an Environmental Permit (EP-296/2007) was issued by Environmental Protection Department in December 2007.

The subject site is located at Castle Peak Bay of Tuen Mun given in Figure 1. The subject site is bounded to the north by a future local open space presently used as a temporary car park, to the east by Castle Peak Bay typhoon shelter, to the south by a future lorry park and to the west by Wu Shan Road. Yuet Wu Villa being the nearest residential establishment is located at around 85m from the site boundary.

1.1 **Project Organization and Contact Personnel**

Key personnel and contact particulars are summarized in Table 1.

Role	Department / Company	Names	Contact Number	Fax Number
Lead User	Agriculture, Fisheries, and	Mr. K.H. Chan	2150 7092	2314 2866
Department	Conservation Department	Ms. Louise Li	2150 7104	
Environmental	Architecture Services	Mr. S.W. Chow	2867 3716	2523 9622
Permit Holder	Department	Ms. Susana Chan	2867 3706	
Architect	P&T Architects and	Ms. Sarah Ng	2835 3548	2891 3834
	Engineers Ltd.	Ms. Vivian Law	2832 3046	
Main Contractor	W. Hing Construction Co.	Mr. Andy Chan	9630 7404	8343 9188
	Ltd.	Mr. Jim Lee	6105 4076	
Environmental	Allied Environmental	Ms. Grace Kwok	2815 7028	2815 5399
Team Leader	Consultants Ltd.			
Independent	Cinotech Consultants Ltd.	Mr. Alex Ngai	2151 2083	3107 1388
Environmental				
Checker				

 Table 1
 Contact Details of Key Personnel

2. SENSITIVE RECEIVERS

Air Sensitive Receivers (ASRs) within 500m include Yuet Wu Villa, lawn bowling field, tennis court, which are less than 100m away from the subject site. Tuen Mun Wu Hong Clinic is located to the west at about 100m to the site boundary. Two secondary schools, Ka Chi Secondary School and South Tuen Mun Government Secondary School, are approximately 300m to the south of the site boundary.

Noise Sensitive Receivers (NSRs) within 300m are Yuet Wu Villa, Siu Hei Court, Yan Chai Hospital Low Chan Chor Si Primary School and Wu King Estate. The nearest NSR will be Block 15 of Yuet Wu Villa.

3. CONSTRUCTION WORKS & PROGRAMME

The major works undertaken and/or completed during the monitoring period are listed below:

- ELS and pile cap construction;
- U/G, G/F M/F, G/F 1/F E&M works construction;
- G/F M/F, G/F 1/F superstructure.

Table 2 shows the interrelationship between construction activities and environmental mitigation measures for the reporting month.

 Table 2
 Interrelationship between Construction Activities and Mitigation Measures

Construction Works	Major Environmental Impact	Mitigation Measures
Superstructure	Noise impact	Well-maintained plants were
		used
Concrete works	Noise and water quality	Well-maintained plants were
	impacts	used, waste water were reused
		when practicable

4. SUMMARY OF EM&A REQUIREMENT

For regular impact monitoring, the sampling frequency of at least once in every six-days, shall be strictly observed at the monitoring station for 24-hr TSP monitoring. For 1-hr TSP monitoring, the sampling frequency of at least three times in every six-days should be undertaken when the highest dust impact occurs. For noise monitoring, one set of measurement between 0700-1900 hours on normal weekdays. Leq(30 min) shall be used as the monitoring parameter.

Project No. : 768
Joint User Complex and Wholesale Fish Market at Area 44, Tuen Mun
Environmental Monitoring & Audit Report (May 2009)

From baseline monitoring results, the proposed Action and Limit Levels for air quality are summarized in Table 3. The average baseline 1-hr TSP value of $129\mu g/m^3$ and 24-hr TSP value of $65\mu g/m^3$ measured at Block 15, Yuet Wu Villa was used to determine the action and limit level for air quality impact monitoring. The proposed Action and Limit Levels for construction noise are summarized in Table 4.

Parameters	Baseline Level (µg/m ³)	Action Level (µg/m ³)	Limit Level (µg/m ³)
24-Hour TSP Level	65	173	260
1-Hour TSP Level	129	334	500

Table 3Action and Limit Level for Air Quality Impact Monitoring at Yuet Wu Villa
--

Table 4	Action and Limit Levels	for Construction Noise I	Impact Monitoring

Time Period	Action Level	Limit Level
Daytime (0700-1900 hours) on weekdays	When one documented compliant is received	Dwelling $75dB(A)^{1}$ School $70dB(A)^{1}$ (65dB(A) during examinations)^{1}
1900-2300 on any day and 0700-2300 on Sunday and general holidays, for use of PME ²	When one documented compliant is received	$65 dB(A)^3$
All days during the night- time (2300-0700 hours) ²	When one documented compliant is received	50dB(A) ³

Note: 1. Construction noise criteria stipulated in the TM-EIAO
2. A Construction Noise Permit (CNP) shall be required for the carrying out of the construction work during the restricted hours (1900-2300 on any day and 0700-2300 on Sunday and general holidays, for use of PME; and All days during the night-time (2300-0700 hours))
3. Area sensitivity rating of the monitoring location is "B".

Should non-compliance of the above Action and Limit levels occurs, the contractor shall undertake corresponding in accordance with the proposed Event Action Plan given in the EM&A Manual. A summarized general Event Action Plan is given in Table 5. Details should be referred to the Event Action Plan in the EM&A Manual.

4

Joint User Complex and Wholesale Fish Market at Area 44, Tuen Mun Environmental Monitoring & Audit Report (May 2009)

Table 5Event Action Plan

Level	Step 1	Step 2	Step 3
Action	 Identify source Check monitoring data and working methods 	 Contact project manager to discuss and implement remedial action Rectify any unacceptable practice Amend working methods if appropriate If exceedance continues, commence additional monitoring 	 Notify client/project manager following correct of the situation Cease additional monitoring if exceedance stops
Limit	 Identify source Notify client/project manager Check monitoring data and working methods Repeat measurement to confirm finding Commence additional monitoring 	 Take immediate action to avoid further exceedance Submit proposal for remedial actions to client/project manager within 3 working days Implement the agreed proposal If exceedance continues, amend and resubmit the proposal 	 Notify client/project manager following correction of the situation Cease additional monitoring if exceedance stops

5. MONITORING METHODOLOGY

5.1 Monitoring Programme

Air quality monitoring and noise monitoring were conducted at Block 15, Yuet Wu Villa on 4th, 9th, 15th, 21st and 27th May 2009. Air quality monitoring station was set up at the roof top of the residential block and noise monitoring was conducted at 1.2m above ground level at the junction of Wu Sau Street and Wu On Street as given in Figure 2 and 3. Figure 4 and 5 show photos taken during monitoring at the two locations.

A construction site for the proposed Junior Police Officers' Married Quarters is located at Wu Hong Street which is 110m away from the monitoring location, which can be a major source of the noise and TSP generation during the monitoring period. Figure 6 shows the photo of the construction site.

5

5.2 Air Quality Monitoring

1-hour and 24-hour TSP air quality monitoring was conducted at the designated air quality monitoring location using a High Volume TSP Sampler (Model No: Anderson GMWS-2310 ACCU-VOL) at the designated location. The Calibration Record of the High-Volume TSP Sampler is given in Appendix A. 24-hour TSP samples were taken every six days. 1-hour TSP samples were taken three times a day between 0700-1900 hours.

5.3 Noise Monitoring

Noise monitoring was conducted at the designated noise monitoring location between 0700-1900 hours using a sound level meter which complies with the International Electrotechnical Commission Publications 651:1979 (Type 1) and 804:1985 (Type 1). Noise instrumentation details are given in Table 6 and the Calibration Certificate for the sound level meter and calibrator is given in Appendix B.

Manufacturer	Type/Model No.	Equipment
RION	Model NL 31	Precision Sound Level
		Analyser with windshield
RION	Model NC 73	Calibrator

Table 6	Noise	Monito	ring	Equi	ipment

Noise level measurements were recorded in terms of thirty minutes A-weighted equivalent continuous sound pressure level (Leq(30min)) on a daily basis. The sound level meter was calibrated immediately prior to and following each noise measurement. The meter was mounted on a tripod at a height of 1.2m and the microphone was positioned at 1m away the building façade of the noise monitoring station facing the construction site.

Noise measurements were not made in the presence of fog, rain, and wind with a steady speed exceeding 5m/s or wind with gusts exceeding 10m/s. The wind speed was checked with a portable anemometer capable of measuring the wind speed in m/s.

6. **RESULTS**

6.1. Air Quality

1-hour and 24-hour TSP monitoring results are summarized in Table 7 and 8 and serve as the basis for determining the action and limit levels. The minimum and maximum 1-hour TSP measured at Yuet Wu Villa was $125\mu g/m^3$ and $169\mu g/m^3$ respectively with an average of $142\mu g/m^3$. The minimum and maximum 24-hour TSP measured was $67\mu g/m^3$ and $81\mu g/m^3$ respectively with an average of $75\mu g/m^3$. Summary of air quality monitoring record is provided in Appendix C and D.

Davi	Data		1-hr TSP ($\mu g/m^3$)		Average
Day	Date	Reading 1	Reading 2	Reading 3	Average	(µg/m ³)
1	4 May 2009	134	142	154	143	
2	9 May 2009	134	127	143	135	
3	15 May 2009	125	156	167	153	142
4	21 May 2009	134	145	169	147	
5	27 May 2009	131	136	131	150	

 Table 7
 1-Hour TSP Monitoring Results

Table 824-Hour TSP Monitoring Results

Day	Date	24-hr TSP (µg/m ³)
1	4 May 2009	76
2	9 May 2009	73
3	15 May 2009	78
4	21 May 2009	81
5	27 May 2009	67
	Average	75

6.2. Noise

Noise monitoring results in terms of $L_{eq(30min)}$, $L_{10(30min)}$ $L_{90(30min)}$ measured at the designated noise monitoring location are summarized in Table 9. L_{10} and L_{90} represent sound levels that are exceeded 10% and 90% of the time respectively. Normally, L_{10} measurements can be considered as the average peak levels, whilst L_{90} levels can be considered as the average background noise levels.

During the reporting month, the minimum and maximum noise level measured at Yuet Wu Villa was $61.7dB(A) L_{eq(30min)}$ and $64.2dB(A) L_{eq(30min)}$ respectively with an average of $63.3dB(A) L_{eq(30min)}$. No exceedance was recorded in this reporting period. Summary of noise monitoring record will be provided in Appendix E.

Joint User Complex and Wholesale Fish Market at Area 44, Tuen Mun Environmental Monitoring & Audit Report (May 2009)

Day	Date	L _{10(30mins)} (dB(A))	L _{90(30mins)} (dB(A))	L _{eq(30mins)} (dB(A))
1	4 May 2009	63.9	58.2	61.7
2	9 May 2009	66.2	62.5	64.2
3	15 May 2009	63.9	60.2	62.9
4	21 May 2009	65.2	59.7	63.7
5	27 May 2009	66.2	59.2	64.2
	Average	65.1	60.0	63.3

Table 9Noise Monitoring Results

6.3. Weather Conditions

Weather data of the monitoring station were obtained from the nearest Hong Kong Observatory (HKO) Tuen Mun automatic weather station located at Tuen Mun Town Park (63 mPD). Table 10 summarizes the wind data during the monitoring dates. Wind record from HKO is shown in Appendix F.

Table 10 Summary of Weather Conditions during the Monitoring Period

Date	Weather	Prevailing Wind direction	Daily Average Wind speed (m/s)
4 May 2009	Sunny	S	2.53
9 May 2009	Sunny	SE	3.74
15 May 2009	Sunny	SE	2.82
21 May 2009	Cloudy	S	2.19
27 May 2009	Cloudy	SE	3.54

8

7. SITE INSPECTION & AUDIT

4 site inspections were conducted by the Environmental Team (ET) in this reported period. Major observations by the ET, actions by the Contractor and outcome are summarized in the Table 11.

Table 11	Summary o	of Site	Inspections

	Date	Observations	Action taken by Contractor	Outcome
1	8 May 2009	No outstanding observations during	Contractor was required to keep up with the	
2	15 May 2009	inspection. Haul road appeared dry.	mitigation measures.Contractorwasrequested to increase thefrequency of watering.	The situation was rectified after work immediately.
		Stockpiles were compacted not properly.	The contractor was	The situation was
3	21 May 2009	Stockpiles of sand were partially covered.	The contractor was advised to cover the stockpiles after work.	The situation was rectified after work immediately.
4	27 May 2009	No outstanding observations during inspection.	1	

During site inspections in the reporting month, no non-conformance of implementation of environmental mitigation measures was identified. All environmental mitigation measures for construction stages stated in approved EIA Report, EM&A Manual and Environmental Permit shall be carried out throughout the whole construction period as shown in Appendix G.

8. NON-COMPLIANCE, COMPLAINTS, NOTIFICATIONS OF SUMMONS AND SUCCESSFUL PROSECUTIONS

In this reporting period, no complaint, inspection notice, notification of summons or prosecution was received. No non-compliance was recorded.

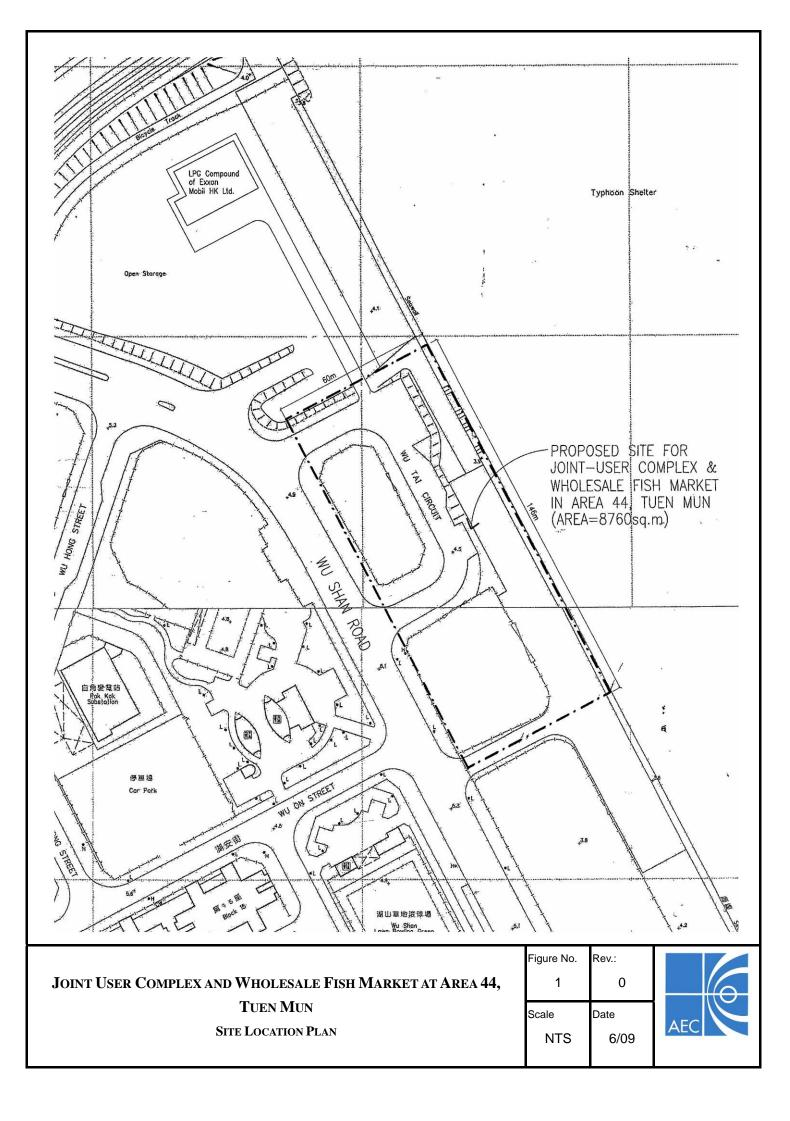
9. OTHERS

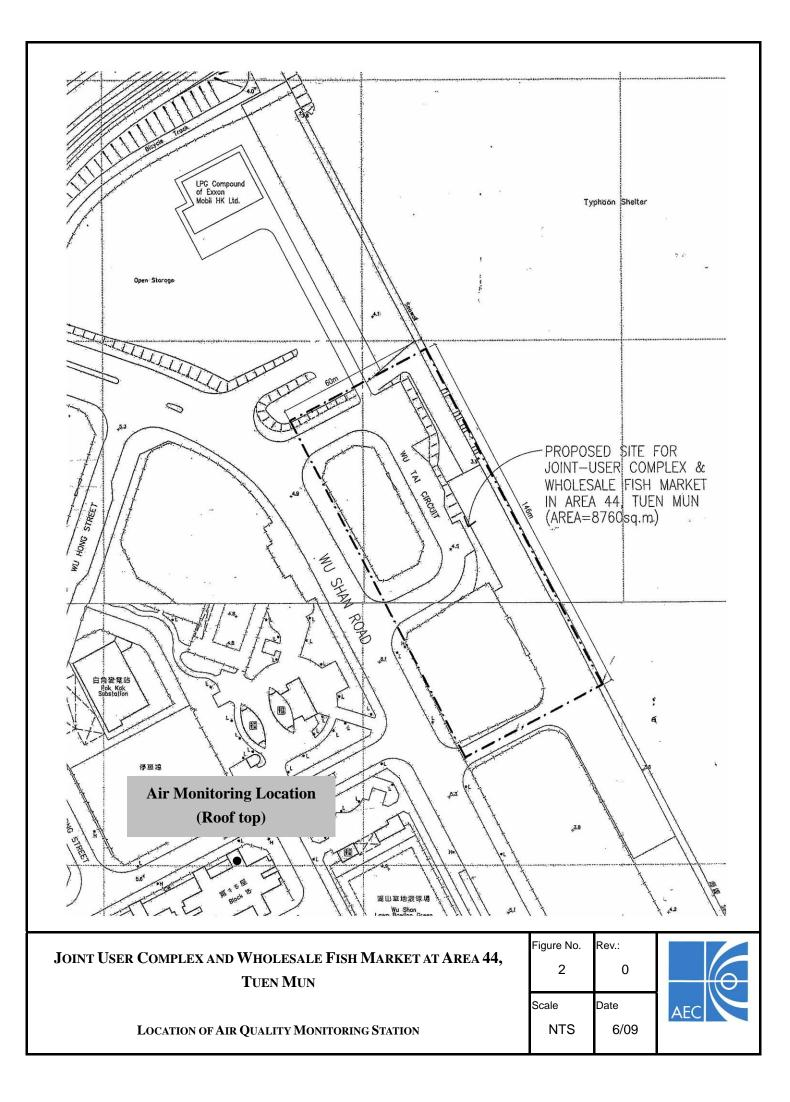
383.2 inert C&D waste was disposed of at public fill. 7.29 tonnes of waste was disposed to landfill. No chemical waste was transported off site in this reporting period.

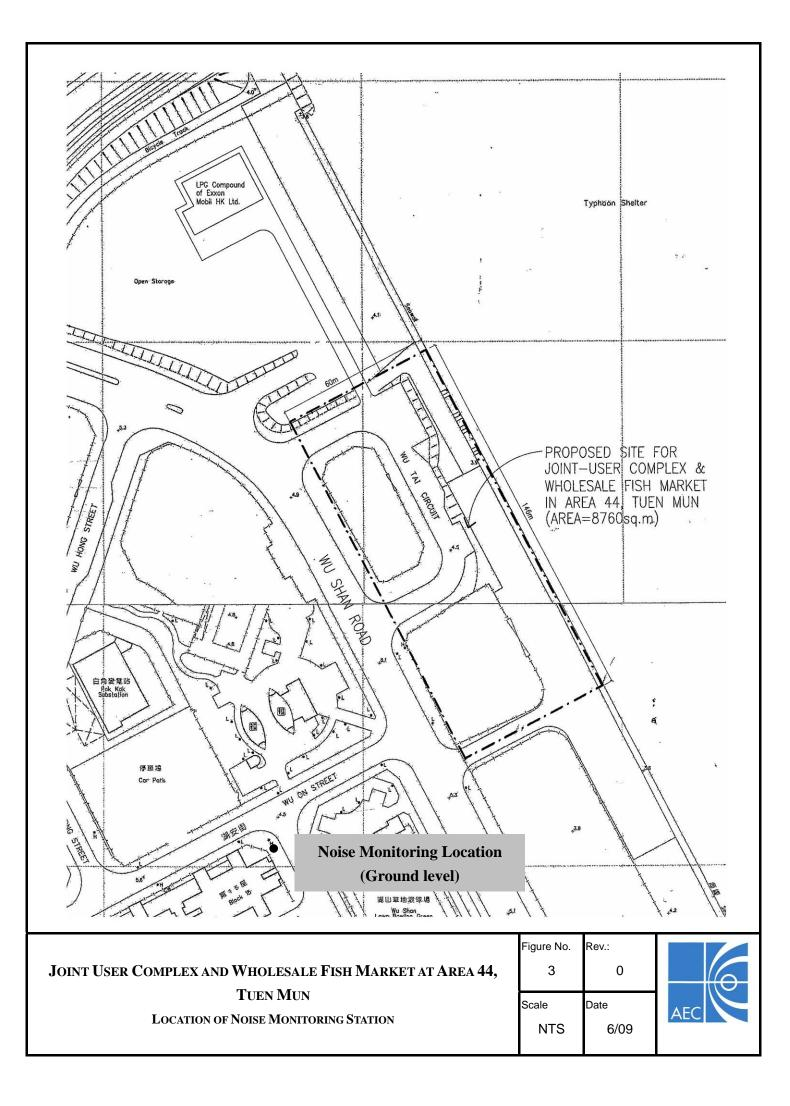
10. CONCLUSIONS

Environmental monitoring has been carried out for the proposed Joint User Complex and Wholesale Fish Market at Area 44, Tuen Mun. 1-hour and 24-hour TSP air quality monitoring and noise monitoring was conducted at Block 15, Yuet Wu Villa during the period from 1st May 2009 to 31st May 2009.

The average 1-hour TSP level is $142\mu g/m^3$ and average 24-hour TSP level is $75\mu g/m^3$. For impact noise monitoring, the Average $L_{eq(30min)}$ is 63.3dB(A). All monitoring results complied with the relevant action and limit levels.









Roof top of Block 15, Yuet Wu Villa



High-Volume Dust Sampler

JOINT USER COMPLEX AND WHOLESALE FISH MARKET AT AREA 44,	Figure No. 4	Rev.: 0	6
TUEN MUN	Scale	Date	AEC
Photos of Air Quality Monitoring Station	NTS	6/09	



Noise monitoring station



View from the noise monitoring station

JOINT USER COMPLEX AND WHOLESALE FISH MARKET AT AREA 44,	Figure No. 5	Rev.: 0	
TUEN MUN	Scale	Date	AEC
Photos of Noise Monitoring Station	NTS	6/09	



JOINT USER COMPLEX AND WHOLESALE FISH MARKET AT AREA 44,	Figure No. 6	Rev.: 0	6
TUEN MUN	Scale	Date	AEC
Photo of Construction Site for Junior Police Officers' Married Quarters	NTS	6/09	

Appendix A Calibration Record of High-Volume TSP Sampler

High-Volume TSP Sampler

1-Point Calibration Record

Location	:	A 1
Calibrated by	:	P.F.Yeung
Date	Ţ	5/3/09
Sampler		

ownpica		
Model	:	GMWS-2310 ACCU-VOL
Serial Number	;	S/N 0890

Calibration Orfice and Standard Calibration Relationship

Serial Number	:	CM-AIR-43
Service Date	:	10 July 2008
Slope (m)	:	0.056389
Intercept (b)	:	-0.025123
Correlation Coefficient(r)	:	0.999909

Standard Condition

Pstd (hpa)	:	1013
Tstd (K)	:	298.18

Calibration Condition

Pa (hpa)	:	1010
Ta(K)	;	293

IC (Indicated flow) ; 42 cfm

Actual flow : I.21 m³/min

.

Checked by: Magnum Fan Date: 7/03/09 *.*

ł

High-Volume TSP Sampler 1-Point Calibration Record

Location	;	Al (Tuen Mun)
Calibrated by	:	P.F.Yeung
Date	;	5/5/09

<u>Sampler</u>		
Model	:	GMWS-2310 ACCU-VOL
Serial Number	:	S/N 0890

Calibration Orfice and Standard Calibration Relationship

Serial Number	:	CM-AIR-43
Service Date	;	10 July 2008
Slope (m)	:	0.056389
Intercept (b)	:	-0.025123
Correlation Coefficient(r)	:	0.999909

Standard Condition

()

(

Pstd (hpa)	:	1013
Tstd (K)	:	298.18

Calibration Condition

Pa (hpa)	:	1012
Ta(K)	:	297

IC (Indicated flow) : 42 cfm

Actual flow : 1.21 m³/min

Checked by: Magnum Fan

Date: 7/05/09

١.

Appendix B Calibration Certification of the Sound Level Meter and Calibrator



輝創工程有限公司

Sun Creation Engineering Limited Calibration and Testing Laboratory

Certificate No. : C083195

Certificate of Calibration

This is to certify that the equipment

Description : Sound Level Meter Manufacturer : Rion Model No. : NL-31 Serial No. : 00320533

has been calibrated for the specific items and ranges. The results are shown in the Calibration Report No. C083195.

The equipment is supplied by

Co. Name : Envirotech Services Co.

Address : Shop 6, G/F., Casio Mansion, 209 Shaukeiwan Road, Hong Kong

Date of Issue : 25 June 2008

Certified by : ΚĈ Lee

The test equipment used for testing are traceable to the National Standards as specified in this report. This report shall not be reproduced except in full and with prior written approval from this laboratory.

Catibration and Testing Laboratory of Sun Creation Engineering Limited

con 4/F, Tsing Shen Wan Exchange Building, J Ring On Lane, Tuen Mun, New Territories, Hong Kong Fax: 2744 8986 Tel. 2927 2606 E-mail: callab@supervation.com Website: www.suncreation.com



輝創工程有限公司

Sun Creation Engineering Limited Calibration and Testing Laboratory

Certificate No. : C083194

Certificate of Calibration

This is to certify that the equipment

Description : Sound Level Calibrator Manufacturer : Rion Model No. : NC-73 Serial No. : 10997142

has been calibrated for the specific items and ranges. The results are shown in the Calibration Report No. C083194.

The equipment is supplied by

Co. Name : Envirotech Services Co.

Address : Shop 6, G/F., Casio Mansion, 209 Shaukeiwan Road, Hong Kong

Date of Issue : 25 June 2008

Certified by : Lee

The test equipment used for testing are traceable to the National Stondards as specified in this report. This report shall not be reproduced except in full and with prior written approval from this laboratory.

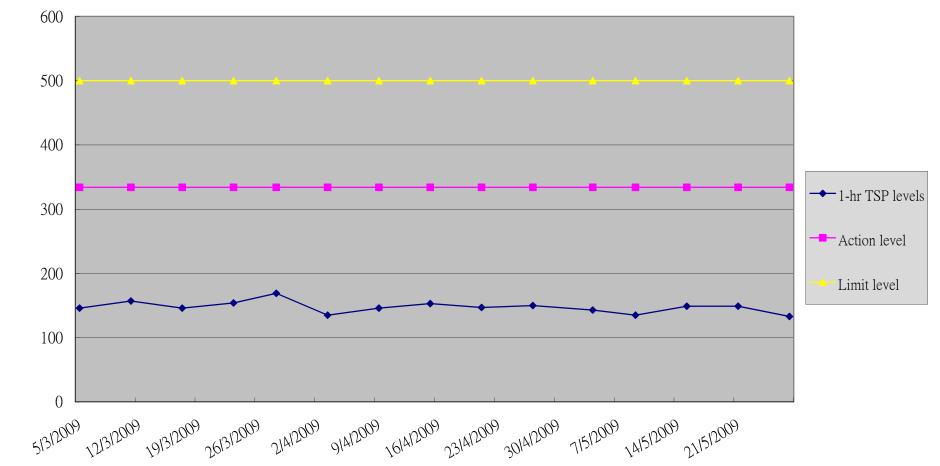
Calibration and Testing Laboratory of Sun Creation Engineering Limited

ero 477 Tsing Shap Wan Exchange Building, (Hing On Lane, Tuen Mun, New Territories, Hong Kong Tel: 2927 2606 Fax: 2744-8986 F-mail: callab@suncreation.com Website: www.suncreation.com Appendix C Summary and Graphical Plot of 1-Hour TSP Monitoring Record

Impact Monitoring for Fish Market Project in Tuen Mun Air Quality monitoring: 1-hour TSP Month: May 2009

Date	Time	1-hr TSP (µg/m3)	Average
	08:40 - 09:40	134	
4-May-09	09:40 - 10:40	142	143
	10:40 - 11:40	154	
	08:50 - 09:50	134	
9-May-09	09:50 - 10:50	127	135
	10:50 - 11:50	143	
	13:00 - 14:00	125	
15-May-09	14:00 - 15:00	156	149
	15:00 - 16:00	167	
	08:40 - 09:40	134	
21-May-09	09:40 - 10:40	145	149
	10:40 - 11:40	169	
	08:40 - 09:40	131	
27-May-09	09:40 - 10:40	136	133
	10:40 - 11:40	131	
		Average	142

1-hr TSP Levels



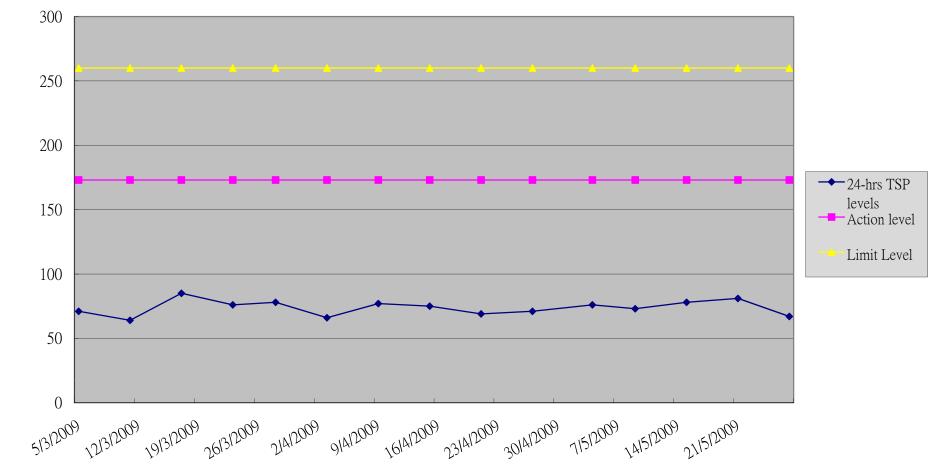
TSP Level (μ g/m3)

Appendix D Summary and Graphical Plot of 24-Hour TSP Monitoring Record

Impact Monitoring for Fish Market Project in Tuen Mun Air Quality monitoring: 24-Hour TSP Month: May 2009

Date	Start time	24-hr TSP ($\mu g/m^3$)
4-May-09	11:40	76
9-May-09	11:50	73
15-May-09	16:00	78
21-May-09	11:40	81
27-May-09	11:40	67
Average		75

24-hour TSP Levels



TSP Level (μ g/m3)

Appendix E Summary and Graphical Plot of Noise Monitoring Record

Impact Monitoring for Fish Market Project in Tuen Mun Noise Monitoring Month: May 2009

Date	Time	L10(30mins) (dB(A))	L90(30mins) (dB(A))	Leq(30mins) (dB(A))
4-May-09	09:05 - 09:35	63.9	58.2	61.7
9-May-09	09:00 - 09:30	66.2	62.5	64.2
15-May-09	13:10 - 13:40	63.9	60.2	62.9
21-May-09	09:00 - 09:30	65.2	59.7	63.7
27-May-09	09:00 - 09:30	66.2	59.2	64.2
Average		65.1	60.0	63.3

Noise Monitoring Record



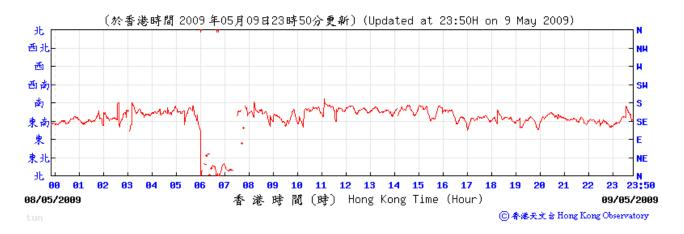
Date

Appendix F Wind Record from Hong Kong Observatory

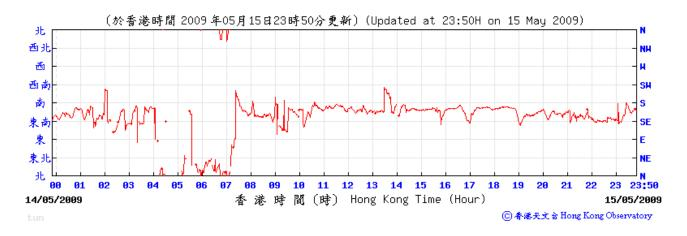
Wind Direction at Hong Kong Observatory Tuen Mun Automatic Weather Station

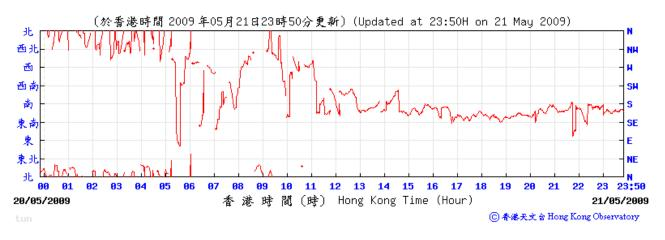
4/5/2009

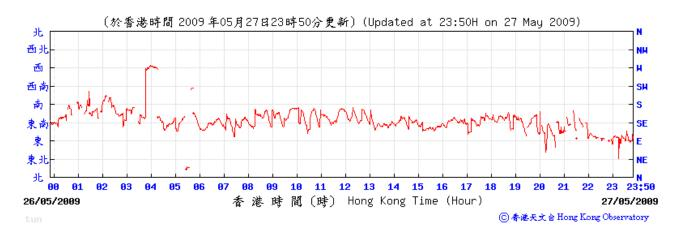




^{15/5/2009}

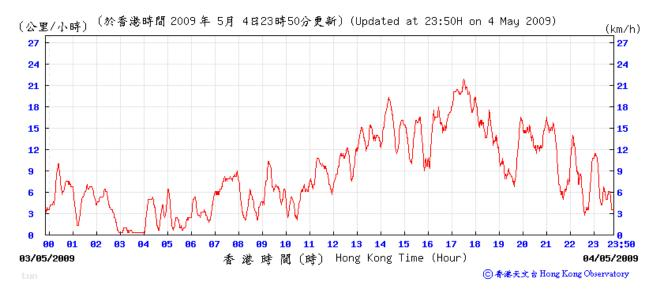


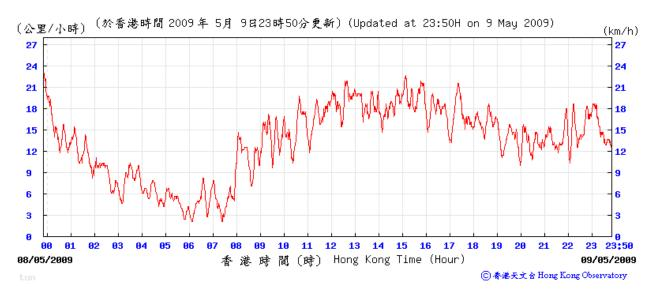




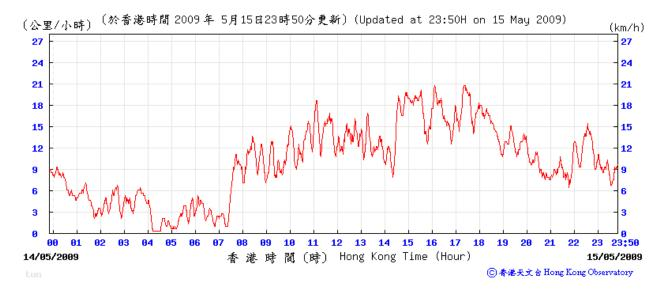
Wind Speed at Hong Kong Observatory Tuen Mun Automatic Weather Station



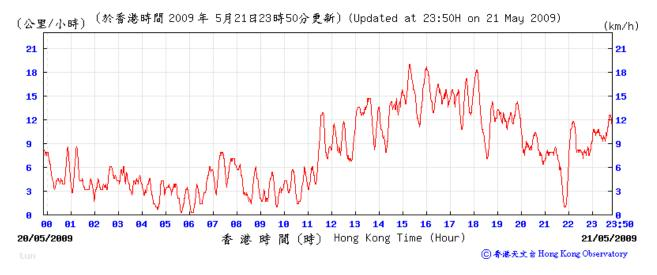


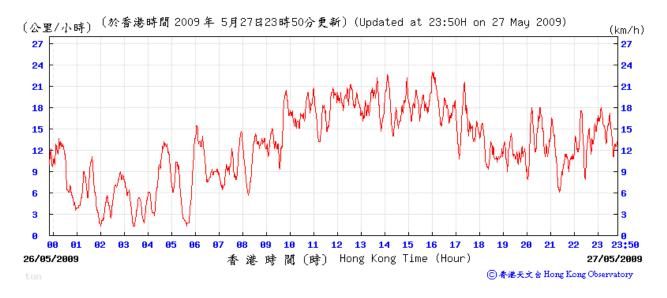












Appendix G Mitigation Measures Implementation Schedule for Construction Stage

EIA Ref. Section	EM&A Ref. Section	Environmental Protection Measures	Location/Duration of Measures/ Timing of completion measures	Relevant Legislation & Guidelines
4.7	2.8	 Air Quality Hoarding of not less than 2.4m high shall be provided along the site boundary section adjoins a road, street, service land or other area accessible to the public Spray water to where excavation to be taken place immediately prior to, during and after excavation Any stockpile of dusty material shall be either: (a) covered entirely by impervious sheeting; (b) placed in an area sheltered on the top and the three sides; or (c) sprayed with water or a dust suppression chemical so as to maintain the entire surface wet Cement bags or any other dusty materials collected during the work should be disposed of in totally enclosed containers All dusty materials should be sprayed with water immediately prior to any loading, unloading or transfer operation so as to minimise the dusty materials wet Any dusty material remaining after a stockpile of cement or other materials is removed should be wetted and removed from the surface of roads Where a vehicle leaving the construction site is carrying a load of dusty materials do not leak from the vehicle Conveyor belts shall be fitted with windboards, and conveyor transfer points and hopper discharge areas shall be enclosed and fitted with belt cleaners Skip hoist for the transport of construction wastes should be provided at the designated vehicle exit point and every vehicle immediately before leaving the construction site shall be washed to remove any dusty materials from its body and wheels Every main haul road, vehicle washing areas and the section of road between the washing facilities and kept clear of dusty materials or sprayed with water so as to maintain the entire road surface wet Debris from the construction of the WFM shall be covered entirely by impervious sheeting or metal plates and kept clear of dusty materials or sprayed with water so as to maintain the entire road surface wet 	Construction site of the proposed WFM/ Throughout the construction period	APCO/EIA Study
5.7	3.7	 Noise Use quiet construction equipment Use silencers / mufflers, noise barriers / enclosure where practicable The Contractor is required to determine the number and type of construction equipment taking 	Construction site of the proposed WFM throughout the	NCO/EIA Study

MITIGATION MEASURES IMPLEMENTATION SCHEDULE FOR CONSTRUCTION STAGE

EIA Ref. Section	EM&A Ref. Section	Environmental Protection Measures	Location/Duration of Measures/ Timing of completion measures	Relevant Legislation & Guidelines
67	4.1	 into account the use of quiet plant while devising a feasible work programme Only well-maintained plant shall be operated on-site and all equipment shall be routinely checked Turn off or throttle down idle plant Plants known to emit noise strongly shall be oriented away from NSRs Mobile plants shall be sited as far away from NSRs as possible Stockpiles and other structures shall be effectively utilised as practicable to screen noise from on-site construction activities Obtain valid noise permits for construction work during restricted hours 	construction period	
6.7	4.1	 Water Quality Site shall be kept clean and tidy to avoid construction materials and waste being washed off from site Works shall be planned to avoid rainy season so as to minimize the runoff and reduce the amount of soil that can be carried offsite Surface run-off from the construction site shall be directed to silt traps or sedimentation basin before reuse or discharge with help of channels, earth bunds or sand bag barriers for suspended solids removal prior to its being discharged to storm water drain. Silt trap design shall conform to the guidelines laid down in Appendix A1 of ProPECC PN 1/94 Wastewater likely to be contaminated with oil or grease should be passed through an oil separator or grease trap before entering the site drainage system Hoarding gaps should be tightly sealed to avoid the seepage of wastewater to the nullah and outside the site Perimeter channels shall be provide at site boundaries, where necessary, to intercept stormwater runoff from outside the site Silt traps, sedimentation basins, channels and manholes shall be regularly cleaned to remove the deposited silt and grit Temporarily exposed slope surfaces and construction material stockpiles shall be covered with tarpaulin or similar fabric to prevent erosion Wastewater generated from bored-piling shall be re-circulated after sedimentation as practicable. The final discharge of the wastewater shall be via silt removal facilities All fuel tanks and chemical storage areas shall be surrounded by bunds with a capacity equal to 110% of the storage capacity of the largest tank to prevent spilled oil, fuel and chemicals from reaching the receiving waters Obtain valid discharge license for construction site discharges Chemical toilets shall be provided on site 	Construction site of the proposed WFM Throughout the construction period	WPCO/EIA Study

EIA Ref. Section	EM&A Ref. Section	Environmental Protection Measures	Location/Duration of Measures/ Timing of completion measures	Relevant Legislation & Guidelines
		 Surface drainage channels of operational areas shall be easily cleaned and connected to foul sewerage 		
7.2	5.1	 Sewerage Waste Management Reuse of excavated soils for back-filling and landscaping purposes All reusable and recyclable waste materials shall be segregated and stored in different containers, skips or stockpiled Separate the inert and non-inert portions of construction material for disposal of public fill and landfill respectively Employ approved licensed waste collectors to collect the inert construction materials to be disposed of at public fill Provide a temporary storage areas for storing and stockpiling reusable and recyclable materials Contractor should register as chemical waste producer should chemical waste is produced Licensed waste collectors shall be employed for collecting chemical wastes for disposal Handling and Disposal of chemical waste shall be in accordance with the Code of Practice on the Practice on the Packaging, Labelling and Storage of Chemical Wastes issued under the Waste Disposal Ordinance Quantities of waste materials generated on site and disposal record (e.g. trip ticket) shall be kept on site for inspection A Waste Management Plan (WMP) shall be prepared to set out waste handling and disposal strategy and submitted for the architect's approval Material being temporary used for construction shall be recyclable as possible Design and provide an area within the construction site to allow on-site sorting and segregation of waste materials Training shall be provided to site staff on waste minimisation practices including waste reduction, reuse and recycling Disposal of C&D material shall be monitored by Trip-Ticket System In order to minimize the amount of waste disposal, durable and reusable containers should be used, where practicable, instead of plastic bags 	Construction site of the proposed WFM Throughout the construction period	WDO/EIA Study WBTC No.5/99
8.7	6.1	 Hazard to Life Cranes shall be located away from the LPG compound and its access as far as possible Before excavation work is undertaken, the gas company should be contacted to obtain information (drawings, plans) of all gas pipes in the vicinity of the site. Suitable pipe locating devices must be used to locate underground pipes. Hand dug trial holes must then be used to confirm the position of underground pipes. Excavation must be carried out with extreme care following any advice given by the Gas Authority or Gas Company 	Construction site of the proposed WFM Throughout the construction period	

EIA	EM&A	Environmental Protection Measures	Location/Duration of	Relevant
Ref.	Ref.		Measures/ Timing of	Legislation &
Section	Section		completion measures	Guidelines
		 Sufficient guidance shall be given to all workers before carrying out excavation in the vicinity of pipelines Manually operated warning siren shall be installed to instruct people to take timely shelter Fire drill exercises shall be organized for the workers at the site and users of the WFM 		