Issue No. : 1 Issue Date : November 2009 Project No. : 768

JOINT USER COMPLEX AND WHOLESALE FISH MARKET AT AREA 44, TUEN MUN

FIFTH QUARTERLY **ENVIRONMENTAL MONITORING &** AUDIT REPORT (AUGUST 2009 – OCTOBER 2009)

Prepared By:

ALLIED ENVIRONMENTAL CONSULTANTS LTD.

COMMERCIAL-IN-CONFIDENCE







Issue No. :

Issue Date

November 2009

Project No.

768

JOINT USER COMPLEX AND WHOLESALE FISH MARKET AT AREA 44, TUEN MUN

FIFTH QUARTERLY **ENVIRONMENTAL MONITORING &** AUDIT REPORT (AUGUST 2009 – OCTOBER 2009)

Prepared By:

ALLIED ENVIRONMENTAL CONSULTANTS LTD.

**COMMERCIAL-IN-CONFIDENCE** 

Author:

Nic Lam BSc(Hons)

Checked:

Adi Lee

BEng(Hons) MEng MHKIEIA

Approved:

Grace Kwok

BEng(Hons) MHKIEIA MHKIOA MISWA MIAJA MRAPA LEED AP

This report has been prepared by Allied Environmental Consultants Limited with all reasonable skill, care and diligence within the terms of the Agreement with the client, incorporating our General Terms and Conditions of Business and taking account of the resources devoted to it by agreement with the client

We disclaim any responsibility to the client and others in respect of any matters outside the scope of the above.

This report is confidential to the client and we accept no responsibility of whatsoever nature to third parties to whom this report, or any part thereof, is made known. Any such party relies upon the

i

## **Table of Contents**

Table	of Contents	i
List of	f Tables	ii
List of	f Figures	ii
List of	f Appendices	ii
EXEC	CUTIVE SUMMARY	1
1. P	PROJECT BACKGROUND	2
1.1	Project Organization and Contact Personnel	2
2. SI	SENSITIVE RECEIVERS	3
3. SI	SUMMARY OF EM&A REQUIREMENT	3
4. M	MONITORING METHODOLOGY	5
4.1	Monitoring Programme	5
4.2	Air Quality Monitoring	5
4.3	Noise Monitoring	5
5. R	RESULTS	6
5.1.	Air Quality	6
5.2.	Noise	6
5.3	Weather Conitions	6
6. SI	SITE INSPECTION & AUDIT	7
	NON-COMPLIANCE, COMPLAINTS, NOTIFICATIONS OF SUMMONS AND SU SECUTIONS	CCESSFUL 8
8. O	OTHERS	8
9. R	RECOMMENDATIONS AND CONCLUSIONS	9
9.1.	Recommendations	9
9.2.	Conclusions	9

Issue 1\_\_\_\_\_AEC

## **List of Tables**

Table 1	Contact Details of Key Personnel
Table 2	Action and Limit Level for Air Quality Impact Monitoring at Yuet Wu Villa
Table 3	Action and Limit Levels for Construction Noise Impact Monitoring
Table 4	Event Action Plan
Table 5	Noise Monitoring Equipment
Table 6	Summary of Weather Conditions during the Monitoring Period
Table 7	Summary of Site Inspections

# **List of Figures**

Figure 1	Site Location Plan
Figure 2	Location of Air Quality Monitoring Station
Figure 3	Location of Noise Monitoring Station
Figure 4	Photos of Air Quality Monitoring Station
Figure 5	Photos of Noise Monitoring Station
Figure 6	Photos of Construction Site for Junior Police Officers' Married Quarters

# **List of Appendices**

Appendix A	Detail Schedule of Monitoring Programme
Appendix B	Calibration Record of High-Volume TSP Sampler
Appendix C	Calibration Certification of the Sound Level Meter and Calibrator
Appendix D	Summary of 1-Hour TSP Monitoring Record
Appendix E	Summary of 24-Hour TSP Monitoring Record
Appendix F	Summary of Noise Monitoring Record
Appendix G	Wind Record from Hong Kong Observatory
Appendix H	Mitigation Measures Implementation Schedule for Construction Stage

Issue 1\_\_\_\_\_AEC

1

#### EXECUTIVE SUMMARY

Allied Environmental Consultants Limited (AEC) has been appointed to conduct an environmental monitoring and audit (EM&A) program for the proposed Joint User Complex and Wholesale Fish Market at Area 44, Tuen Mun. The construction works was commenced on 31<sup>st</sup> July 2008. This report is the fifth quarterly EM&A report, which summarizes the environmental monitoring and audit results recorded during the period from 1<sup>st</sup> August 2009 to 31<sup>st</sup> October 2009.

Based on the monitoring results, the air quality and construction noise level complied with the environmental requirements in EM&A Manual. There were no environmental complaints received in this quarter. No notification of summons or prosecution was received.

Construction activities undertaken from August 2009 to October 2009 included construction of superstructure from G/F to M/F, M/F to 1/F and 1/F to 2/F, installation of E&M services concealed conduit to wall and slab of superstructure and construction of underground E&M services. Potential environmental impacts include dust generation from stockpiles of dusty materials, the superstructure and the underground building services; noise from operation of the equipments; runoff from underground building services and the storage of various C&D and chemical wastes. The Contractor should properly implement the required environmental mitigation measures as per the implementation schedule in the EM&A manual to ensure no significant adverse environmental impacts to be arisen from the construction works. The Contractor was reminded to maintain good housekeeping throughout the construction phase.

#### 1. PROJECT BACKGROUND

A Joint User Complex and Wholesale Fish Market (WFM Complex) at Area 44 in Tuen Mun is proposed to be designed and built by Architectural Services Department on behalf of Agriculture, Fisheries and Conservation Department, Marine Department, and Food and Environmental Hygiene Department of the Hong Kong SAR. The WFM Complex is to provide a permanent site for the relocation of the existing temporary wholesale fish market at Tuen Mun Area 27 and to accommodate a community hall and dragon boat racing spectator stand for public use. The proposed development is a 3-storey complex to accommodate the wholesale fish market at the ground floor, a community hall on the first and second floors, and an extensive landscaped deck on roof level. The proposed Wholesale Fish Market is categorized as a designated project under the Environmental Impact Assessment Ordinance (EIAO) and therefore a detailed Environmental Impact Assessment (EIA-085/2002) has been conducted in year 2002 and an Environmental Permit (EP-296/2007) was issued by Environmental Protection Department in December 2007.

The subject site is located at Castle Peak Bay of Tuen Mun given in Figure 1. The subject site is bounded to the north by a future local open space presently used as a temporary car park, to the east by Castle Peak Bay typhoon shelter, to the south by a future lorry park and to the west by Wu Shan Road. Yuet Wu Villa being the nearest residential establishment is located at around 85m from the site boundary.

#### 1.1 Project Organization and Contact Personnel

Key personnel and contact particulars are summarized in Table 1.

Table 1 Contact Details of Key Personnel

Role Department / Company		Names	Contact Number	Fax Number
Lead User	Agriculture, Fisheries, and	Mr. K.H. Chan	2150 7092	2314 2866
Department	Conservation Department	Ms. Louise Li	2150 7104	
Environmental	Architecture Services	Mr. S.W. Chow	2867 3716	2523 9622
Permit Holder	Department	Ms. Susana Chan	2867 3706	
Architect	P&T Architects and	Ms. Sarah Ng	2835 3548	2891 3834
	Engineers Ltd.	Ms. Vivian Law	2832 3046	
Main Contractor	W. Hing Construction Co.	Mr. Andy Chan	9630 7404	8343 9188
	Ltd.	Mr. Jim Lee	6105 4076	
Environmental	Allied Environmental	Ms. Grace Kwok	2815 7028	2815 5399
Team Leader	Consultants Ltd.			
Independent	Cinotech Consultants Ltd.	Dr. Priscilla Choy	2151 2089	3107 1388
Environmental				
Checker				

#### 2. SENSITIVE RECEIVERS

Air Sensitive Receivers (ASRs) within 500m include Yuet Wu Villa, Lawn Bowling Field, Tennis Court, which are less than 100m away from the subject site. Tuen Mun Wu Hong Clinic is located to the west at about 100m to the site boundary. Two secondary schools, namely Ka Chi Secondary School and South Tuen Mun Government Secondary School, are approximately 300m to the south of the site boundary.

Noise Sensitive Receivers (NSRs) within 300m are Yuet Wu Villa, Siu Hei Court, Yan Chai Hospital Low Chan Chor Si Primary School and Wu King Estate. The nearest NSR will be Block 15 of Yuet Wu Villa.

#### 3. SUMMARY OF EM&A REQUIREMENT

For regular impact monitoring, the sampling frequency of at least once in every six-days, shall be strictly observed at the monitoring station for 24-hr TSP monitoring. For 1-hr TSP monitoring, the sampling frequency of at least three times in every six-days should be undertaken when the highest dust impact occurs. For noise monitoring, one set of measurement between 0700-1900 hours on normal weekdays. Leq<sub>(30 min)</sub> shall be used as the monitoring parameter.

From baseline monitoring results, the proposed Action and Limit Levels for air quality are summarized in Table 2. The average baseline 1-hr TSP value of  $129\mu g/m^3$  and 24-hr TSP value of  $65\mu g/m^3$  measured at Block 15, Yuet Wu Villa was used to determine the action and limit level for air quality impact monitoring. The proposed Action and Limit Levels for construction noise are summarized in Table 3.

Table 2 Action and Limit Level for Air Quality Impact Monitoring at Yuet Wu Villa

Parameters	Baseline Level (µg/m³)	Action Level (μg/m³)	Limit Level (µg/m³)
24 Hour TSP Level	65	173	260
1 Hour TSP Level	129	334	500

Table 3 Action and Limit Levels for Construction Noise Impact Monitoring

Time Period	Action Level	Limit Level
Daytime (0700-1900 hours) on weekdays	When one documented compliant is received	Dwelling 75dB(A) <sup>1</sup> School 70dB(A) <sup>1</sup> (65dB(A) during examinations) <sup>1</sup>
1900-2300 on any day and 0700-2300 on Sunday and general holidays, for use of PME <sup>2</sup>	When one documented compliant is received	65dB(A) <sup>3</sup>
All days during the night-time (2300-0700 hours) <sup>2</sup>	When one documented compliant is received	50dB(A) <sup>3</sup>

Note: 1. Construction noise criteria stipulated in the TM-EIAO

Should non-compliance of the above Action and Limit levels occurs, the contractor shall undertake corresponding action in accordance with the proposed Event Action Plan given in EM&A Manual. A summarized general Event Action Plan is given in Table 4. Details should be referred to the Event Action Plan in the EM&A Manual.

Table4 Event Action Plan

Level	Step 1	Step 2	Step 3
Action	Identify source     Check monitoring data and working methods	<ul> <li>Contact project         manager to discuss         and implement         remedial action</li> <li>Rectify any         unacceptable practice</li> <li>Amend working         methods if         appropriate</li> <li>If exceedance         continues, commence         additional monitoring</li> </ul>	<ul> <li>Notify client/project manager following correct of the situation</li> <li>Cease additional monitoring if exceedance stops</li> </ul>
Limit	<ul> <li>Identify source</li> <li>Notify client/project manager</li> <li>Check monitoring data and working methods</li> <li>Repeat measurement to confirm finding</li> <li>Commence additional</li> </ul>	<ul> <li>Take immediate action to avoid further exceedance</li> <li>Submit proposal for remedial actions to client/project manager within 3 working days</li> <li>Implement the agreed proposal</li> </ul>	<ul> <li>Notify client/project manager following correction of the situation</li> <li>Cease additional monitoring if exceedance stops</li> </ul>

Issue 1\_\_\_\_\_AEC

<sup>2.</sup> A Construction Noise Permit (CNP) shall be required for the carrying out of the construction work during the restricted hours (1900-2300 on any day and 0700-2300 on Sunday and general holidays, for use of PME; and All days during the night-time (2300-0700 hours))

<sup>3.</sup> Area sensitivity rating of the monitoring location is "B".

	oint User Complex and Wholesale Fish Market at Area 44, Tuen Mun					
Fifth Quarte	<u>erly Environmental Monitoring &amp; A</u>	Audit Report (August 2009 - October 2009)				
	monitoring	If exceedance continues, amend and				

resubmit the proposal

#### 4. MONITORING METHODOLOGY

#### 4.1 Monitoring Programme

Air quality monitoring and noise monitoring were conducted at Block 15, Yuet Wu Villa on 6<sup>th</sup>, 12<sup>th</sup>, 18<sup>th</sup>, 24<sup>th</sup> and 29<sup>th</sup> August, 4<sup>th</sup>, 10<sup>th</sup>, 16<sup>th</sup>, 22<sup>nd</sup> and 28<sup>th</sup> September, 2<sup>nd</sup>, 8<sup>th</sup>, 14<sup>th</sup>, 20<sup>th</sup> and 27<sup>th</sup> October 2009. Appendix A displayed the detail schedule of the monitoring programme. Air quality monitoring station was set up at the roof top of the residential block and noise monitoring was conducted at 1.2m above ground level in front of the residential block and at the junction of Wu Sau Street and Wu On Street as given in Figure 2 and 3. Figure 4 and 5 show photos taken during monitoring at the two locations.

A construction site for the proposed Junior Police Officers' Married Quarters is located at Wu Hong Street which is 110m northwest from the monitoring location, which is also a potential major source of the TSP generation. Figure 6 shows the photos of the construction site.

#### 4.2 Air Quality Monitoring

1-hour and 24-hour TSP air quality monitoring was conducted at the designated air quality monitoring location using a High Volume TSP Sampler (Model No: Anderson GMWS-2310 ACCU-VOL) at the designated location. The Calibration Record of the High-Volume TSP Sampler is given in Appendix B. 24-hour TSP samples were taken every six days. 1-hour TSP samples were taken three times a day between 0700-1900 hours.

#### 4.3 Noise Monitoring

Noise monitoring was conducted at the designated noise monitoring location between 0700-1900 hours using a sound level meter which complies with the International Electrotechnical Commission Publications 651:1979 (Type 1) and 804:1985 (Type 1). Noise instrumentation details are given in Table 5 and the Calibration Certificate for the sound level meter and calibrator is given in Appendix C.

Table 5 Noise Monitoring Equipment

Manufacturer	Type/Model No.	Equipment
RION	Model NL 31	Precision Sound Level
		Analyzer with windshield
RION	Model NC 73	Calibrator

6

Noise levels measurements were recorded in terms of thirty minutes A-weighted equivalent continuous sound pressure level ( $Leq_{(30min)}$ ) on a weekly basis. The sound level meter was calibrated immediately prior to and following each noise measurement. The meter was mounted on a tripod at a height of 1.2m and the microphone was positioned at 1m away the building façade of the noise monitoring station facing the construction site.

Noise measurements were not made in the presence of fog, rain, and wind with a steady speed exceeding 5m/s or wind with gusts exceeding 10m/s. The wind speed was checked with a portable anemometer capable of measuring the wind speed in m/s.

#### 5. RESULTS

#### 5.1. Air Quality

No exceedance was recorded in this quarter. Summary and graphical plots of air quality monitoring record of 1-hour TSP levels and 24-hour TSP levels are provided in Appendices D and E. The weighing of the filter paper used in the monitoring will be undertaken by ASL Laboratory Group Environmental Division.

#### 5.2. Noise

Noise monitoring results in terms of  $L_{eq(30min)}$ ,  $L_{10(30min)}$   $L_{90(30min)}$  were measured at the designated noise monitoring location.  $L_{10}$  and  $L_{90}$  represent sound levels that are exceeded 10% and 90% of the time respectively. Normally,  $L_{10}$  measurements can be considered as the average peak levels, whilst  $L_{90}$  levels can be considered as the average background noise levels.

No exceedance was recorded in this quarter. Summary of noise monitoring record is provided in Appendix F.

#### **5.3.** Weather Conditions

Weather data of the monitoring station were obtained from the nearest Hong Kong Observatory (HKO) Tuen Mun automatic weather station located at Tuen Mun Town Park (63 mPD). Table 6 summarizes the wind data during the monitoring dates. Wind record from HKO is shown in Appendix G.

Issue 1 \_\_\_\_\_\_AEC

Table 6 Summary of Weather Conditions during the Monitoring Period

Date	Weather	Prevailing Wind Direction	Daily Average Wind Speed (m/s)
6 Aug 2009	Cloudy	SE	3.81
12 Aug 2009	Cloudy	S	1.60
18 Aug 2009	Fine	Maintenance	Maintenance
24 Aug 2009	Sunny	SE	1.93
29 Aug 2009	Sunny	S	1.78
4 Sep 2009	Sunny	SE	2.56
10 Sep 2009	Fine	NE	2.79
16 Sep 2009	Cloudy	SE	3.55
22 Sep 2009	Sunny	NE	3.36
28 Sep 2009	Cloudy	NE	3.18
2 Oct 2009	Sunny	N	1.98
8 Oct 2009	Sunny	SE	2.24
14 Oct 2009	Rainy	NE	2.14
20 Oct 2009	Cloudy	NE	2.01
27 Oct 2009	Sunny	SE	3.21

#### 6. SITE INSPECTION & AUDIT

Weekly site inspections were carried out by representatives of the ET. Thirteen site inspections were conducted on 6<sup>th</sup>, 12<sup>th</sup>, 18<sup>th</sup>, 24<sup>th</sup> and 29<sup>th</sup> August 2009, 4<sup>th</sup>, 10<sup>th</sup>, 16<sup>th</sup>, 22<sup>nd</sup> and 28<sup>th</sup> September 2009, 2<sup>nd</sup>, 8<sup>th</sup>, 14<sup>th</sup>, 20<sup>th</sup> and 27<sup>th</sup> October 2009. Key findings are summarized in Table 7.

The mitigation measures undertaken by the Contractor are effective in minimizing the environmental impact; however, the Contractor should implement these mitigation measures more effectively in order to prevent causing any adverse environmental impact.

Table 7 Summary of Site Inspections

Date	Observations	Action taken by contractor	Outcome
7/8/2009	No observations during inspection.	Contractor was required to keep up with the mitigation measures.	
14/8/2009	No observations during inspection.	Contractor was required to keep up with the mitigation measures.	
21/8/2009	Haul road appeared dry.	Contractor was requested to increase the frequency of watering.	The situation was rectified immediately.
28/8/2009	No observations during inspection.	Contractor was required to keep up with the	

Issue 1 \_\_\_\_\_\_ AEC

		mitigation measures.	
18/6/2009	Haul road appeared dry.	Contractor was requested to increase the frequency of watering.	The situation was rectified immediately.
4/9/2009	Haul road appeared dry.	Contractor was requested to increase the frequency of watering.	The situation was rectified immediately.
10/9/2009	No observations during inspection.	Contractor was required to keep up with the mitigation measures.	
17/9/2009	No observations during inspection.	Contractor was required to keep up with the mitigation measures.	
25/9/2009	Haul road appeared dry.	Contractor was requested to increase the frequency of watering.	The situation was rectified immediately.
2/10/2009	Haul road appeared dry.	Contractor was requested to increase the frequency of watering.	The situation was rectified immediately.
9/10/2009	No observations during inspection.	Contractor was required to keep up with the mitigation measures.	
16/10/2009	Haul road appeared dry.	Contractor was requested to increase the frequency of watering.	The situation was rectified immediately.
23/10/2009	No observations during inspection.	Contractor was required to keep up with the mitigation measures.	
30/10/2009	No observations during inspection.	Contractor was required to keep up with the mitigation measures.	

During site inspections in this quarter, no non-conformance of implementation of environmental mitigation measures was identified. All environmental mitigation measures for construction stages stated in the approved EIA Report, EM&A Manual and Environmental Permit shall be carried out throughout the whole construction period as shown in Appendix H.

# 7. NON-COMPLIANCE, COMPLAINTS, NOTIFICATIONS OF SUMMONS AND SUCCESSFUL PROSECUTIONS

In this quarter, no complaints, inspection notices, and notifications of summons or prosecution were received.

#### 8. OTHERS

1581.63 tonnes of inert C&D waste was disposed at public fill. 94.8 tonnes of waste was disposed to landfill. No chemical waste was transported off site in this quarter.

#### 9. RECOMMENDATIONS AND CONCLUSIONS

#### 9.1. Recommendations

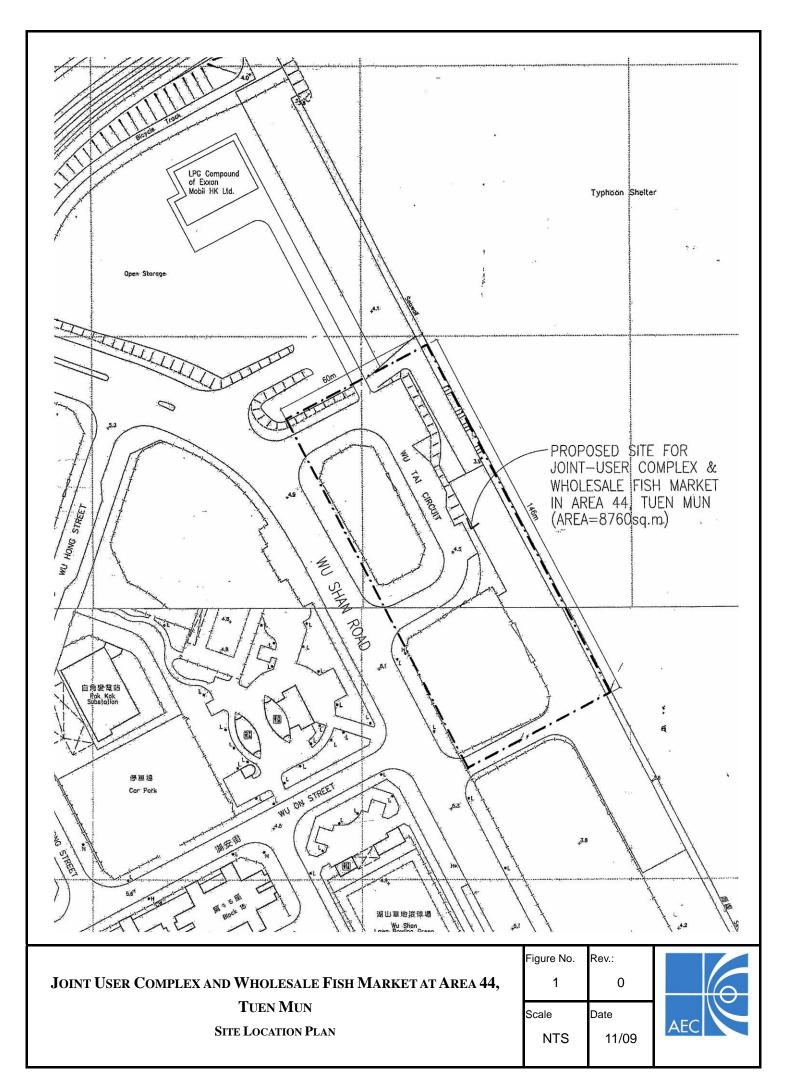
In accordance with the environmental site audits undertaken during the reporting quarter, the following recommendations are made:

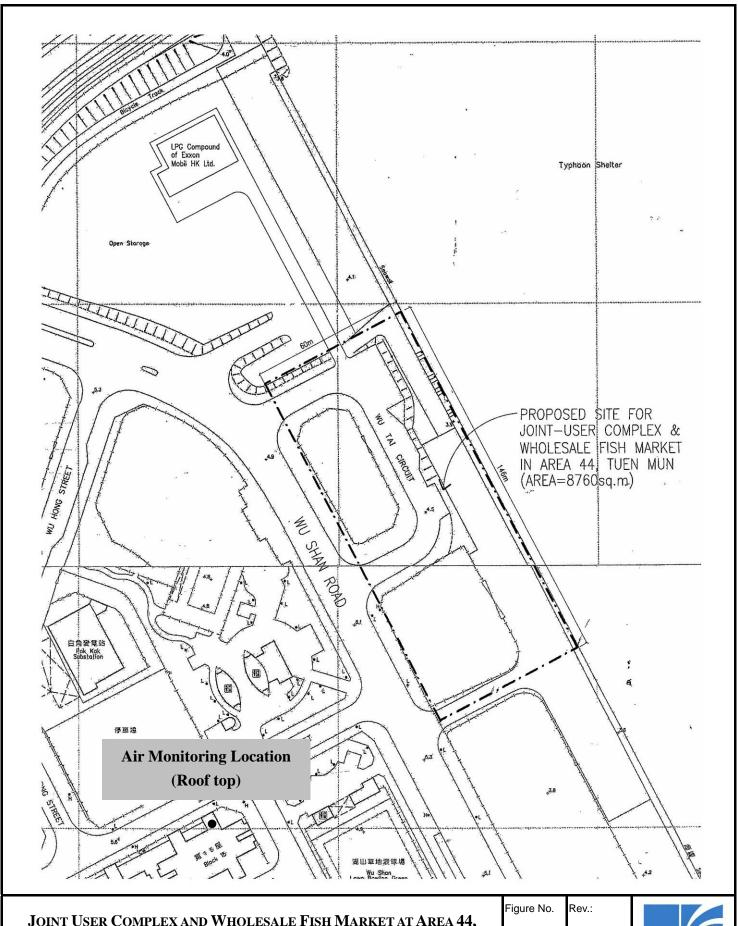
• Increase the frequency of watering when the haul road appeared dry.

The ET will keep track on the EM&A programme to ensure compliance of environmental requirements and proper implementation of all necessary mitigation measures.

#### 9.2. Conclusions

Environmental monitoring has been carried out for the proposed Joint User Complex and Wholesale Fish Market at Area 44, Tuen Mun. 1-hour and 24-hour TSP air quality monitoring and noise monitoring was conducted at Block 15, Yuet Wu Villa during the period from 1<sup>st</sup> August 2009 to 31<sup>st</sup> October 2009, in accordance with EM&A Manual and the requirement under Environmental Permit (No. EP-296/2007). All monitoring results were checked and reviewed. 45 sets of 1-hour TSP level monitoring, 15 sets of 24-hour TSP level monitoring, and 15 sets of noise monitoring were carried out during the reporting quarter. No exceedance of any of the monitoring data was recorded. No environmental complaints and notification of summons or prosecution were received during the second quarter.





LOCATION OF AIR QUALITY MONITORING STATION

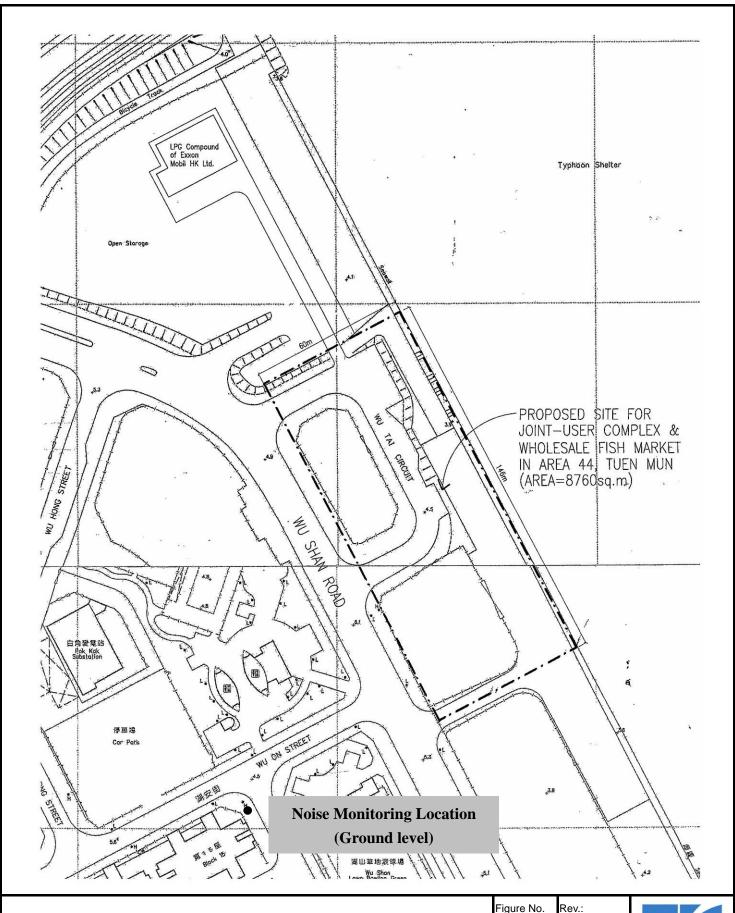
Figure No. Rev.:

2 0

Scale Date

NTS 11/09





LOCATION OF NOISE MONITORING STATION

Figure No.	Rev.:
3	0
Scale	Date
NTS	11/09





Roof top of Block 15, Yuet Wu Villa



High-Volume Dust Sampler

PHOTOS OF AIR QUALITY MONITORING STATION

Figure No.	Rev.:
4	0
Scale	Date
NTS	11/09





Noise monitoring station



View from the noise monitoring station

PHOTOS OF NOISE MONITORING STATION

Figure No.	Rev.:
5	0
Scale	Date
	4.4.10.0
NTS	11/09





JOINT USER COMPLEX AND WHOLESALE FISH MARKET AT AREA 44,
TUEN MUN

 ${\bf Photo\ of\ Construction\ Site\ for\ Junior\ Police\ Officers'\ Married\ Quarters}$ 

Figure No.	Rev.:
6	0
Scale	Date
NTS	11/09





Schedule for air and noise monitoring programme of Tuen Mun Wholesale Fish Market

### Monitoring schedule for the reporting month

Date	Start Time
6 <sup>th</sup> August 2009	08:40
12 <sup>th</sup> August 2009	08:40
18 <sup>th</sup> August 2009	08:40
24 <sup>th</sup> August 2009	13:00
29 <sup>th</sup> August 2009	08:40
4 <sup>th</sup> September 2009	13:00
10 <sup>th</sup> September 2009	08:40
16 <sup>th</sup> September 2009	08:40
22 <sup>nd</sup> September 2009	13:00
28 <sup>th</sup> September 2009	08:40
2 <sup>nd</sup> October 2009	08:40
8 <sup>th</sup> October 2009	08:40
14 <sup>th</sup> October 2009	08:50
20 <sup>th</sup> October 2009	08:40
27 <sup>th</sup> October 2009	08:40

## Monitoring schedule of the coming month

Date	Time
2 <sup>nd</sup> November 2009	To be confirmed
7 <sup>th</sup> November 2009	To be confirmed
13 <sup>th</sup> November 2009	To be confirmed
19 <sup>th</sup> November 2009	To be confirmed
25 <sup>th</sup> November 2009	To be confirmed



High-Volume TSP Sampler 5-Point Calibration Record

Location

Al, Yuet Wu Villa

Calibrated by

P.F.Yeung

Date

5/07/09

<u>Sampler</u>

Model

GMWS-2310 ACCU-VOL

Serial Number

S/N 0890

Calibration Orfice and Standard Calibration Relationship

Serial Number

CM-AIR-43

Service Date

10 July 2008

Slope (m)

0.056389

Intercept (b)

-0.025123

Correlation Coefficient(r):

0.999909

Standard Condition

Pstd (hpa) Tstd (K)

1013

298.18

Calibration Condition

Pa (hpa)

1012

Ta(K)

303

#### Zero Erro of Sampler Flow Rate Indication

Ю

0.0

Res	istance Plate	dH [green liquid] (inch water)	Z	X=Qstd (cubic meter/min)	IC (indicated flow)	Ŷ
I	18 holes	12.5	3.560	1.719	62	62.4
2	13 holes	9.8	3.152	1.595	52	52.4
3	10 holes	7.8	2.812	1,428	44	44,3
4	7 holes	4.8	2.206	1.123	30	30,2
5	5 holes	3.0	1.744	0.892	18	18.1

#### Sampler Calibration Relationship

Slope(m):48.427 Intercept(b): -24.712

Correlation Coefficient(r): 0.9998

Checked by: Magnum Fan

Date: 6/07/09

To: Allied Heen = Mr. Lam

# High-Volume TSP Sampler 1-Point Calibration Record

Location

A1

Calibrated by

P.F.Yeung

Date

4/9/09

<u>Sampler</u>

Model

GMWS-2310 ACCU-VOL

Serial Number

S/N 0890

Calibration Orfice and Standard Calibration Relationship

Serial Number

CM-AIR-52

Service Date

15 Dec 2008

Slope (m)

0.057423

Intercept (b)

-0.026110

Correlation Coefficient(r)

0.999909

Standard Condition

Pstd (hpa)

1013

Tstd (K)

298.18

Calibration Condition

Pa (hpa)

1010

Ta(K)

303

IC (Indicated flow)

36 cfm

Actual flow

1.25 m³/min

Checked by: Magnum Fan

Date: 12/09/09

<b>Appendix</b>	
Аррениіх	

Calibration Certification of the Sound Level Meter and Calibrator

FROM : ENVIROTECH (HK) LTD



# 輝 創 工 程 有 限 公 司

Sun Creation Engineering Limited Calibration and Testing Laboratory

Certificate No.: C092284

# Certificate of Calibration

This is to certify that the equipment

Description: Sound Level Meter

Manufacturer: Rion

Model No.: NL-31

Serial No.: 00410224

has been calibrated for the specific items and ranges.

The results are shown in the Calibration Report No. C092284.

The equipment is supplied by

Co. Name . Envirotech Services Co.

Address: Shop 6, G/F., Casio Mansion, 209 Shaukeiwan Road, Hong Kong

Date of Issue: 8 May 2009

Certified by:

K of Lee

The test equipment used for cultivation are traccable to the National Standards as specified in this report. This report shall not be reproduced except in full and with prior written approval from this laboratory.

Te:: 2927 2606

Pax: 2744 8986

E-mail: entlan@suncreation.com

Website: www.soncreation.com



# 耀創工程有限公司

Sun Creation Engineering Limited Calibration and Testing Laboratory

Certificate No.: C093598

# Certificate of Calibration

This is to certify that the equipment

Description: Sound Level Calibrator

Manufacturer: Rion

Model No.: NC-73

Serial No.: 10786708

has been calibrated for the specific items and ranges. The results are shown in the Calibration Report No. C093598.

The equipment is supplied by

Co. Name: Envirotech Services Co.

Address: Shop 6, G/F., Casio Mansion, 209 Shaukeiwan Road, Hong Kong

Date of Issue: 10 July 2009

Certified by: Chen the HC Chan

The test equipment used for calibration are traceable to the National Standards as specified in this report. This report shall not be reproduced except in full and with prior written approval from this laboratory.



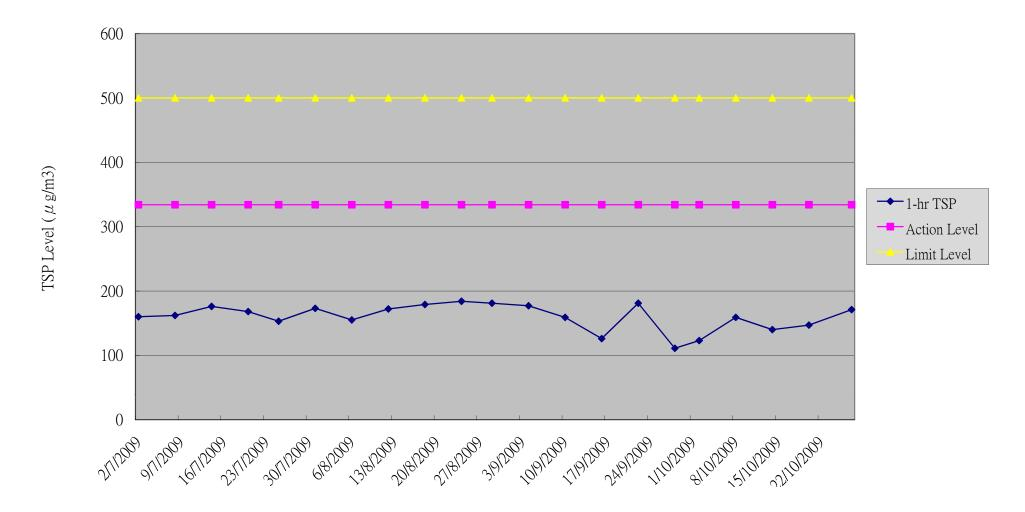
Summary and Graphical Plot of 1-Hour TSP Monitoring Record

## Impact Monitoring for Fish Market Project in Tuen Mun Air Quality Monitoring: 1-hour TSP

**Quarter: August 2009 - October 2009** 

6-Aug-09	Date	Time	1-hr TSP (μg/m3)	Average
10:40 - 11:40		08:40 - 09:40	140	
12-Aug-09	6-Aug-09	09:40 - 10:40	165	155
12-Aug-09		10:40 - 11:40	159	
10:40 - 11:40		08:40 - 09:40	168	
18-Aug-09	12-Aug-09	09:40 - 10:40	169	172
18-Aug-09		10:40 - 11:40	180	
10:40 - 11:40		08:40 - 09:40	167	
24-Aug-09  13:00 - 14:00 171 15:00 - 16:00 204  08:40 - 09:40 165  29-Aug-09  09:40 - 10:40 172  4-Sep-09  14:00 - 15:00 172  4-Sep-09  14:00 - 15:00 184 177  15:00 - 16:00 175  08:40 - 09:40 152  10-Sep-09  10:40 - 10:40 157 10:40 - 11:40 167  08:40 - 09:40 152  10-Sep-09  10:40 - 10:40 11:40 167  10:40 - 11:40 167  10:40 - 11:40 175  126  22-Sep-09  14:00 - 15:00 175 181  15:00 - 16:00 175  121 126  122-Sep-09  14:00 - 15:00 175 181  15:00 - 16:00 175 181  22-Sep-09  14:00 - 15:00 175 181  15:00 - 16:00 193  08:40 - 09:40 101  28-Sep-09  09:40 - 10:40 108 111  10:40 - 11:40 124  08:40 - 09:40 116  10:40 - 11:40 135 08:40 - 09:40 117 123  8-Oct-09  09:40 - 10:40 173 159 14-Oct-09 09:50 - 10:50 139 140 10:50 - 11:50 163 08:40 - 09:40 149	18-Aug-09	09:40 - 10:40	180	179
24-Aug-09  14:00 - 15:00  15:00 - 16:00  204  08:40 - 09:40  165  29-Aug-09  09:40 - 10:40  13:00 - 14:00  172  4-Sep-09  14:00 - 15:00  184  177  15:00 - 16:00  175  08:40 - 09:40  152  10-Sep-09  10:40 - 10:40  157  10-Sep-09  09:40 - 10:40  157  10-Sep-09  10:40 - 11:40  10:40 - 11:40  10:40 - 11:40  137  13:00 - 14:00  175  10:40 - 11:40  137  13:00 - 14:00  175  121  126  122-Sep-09  14:00 - 15:00  175  181  15:00 - 16:00  175  181  15:00 - 16:00  193  08:40 - 09:40  101  22-Sep-09  14:00 - 15:00  175  181  15:00 - 16:00  193  08:40 - 09:40  101  28-Sep-09  09:40 - 10:40  108  111  10:40 - 11:40  124  08:40 - 09:40  116  2-Oct-09  09:40 - 10:40  117  123  10:40 - 11:40  135  08:40 - 09:40  143  8-Oct-09  09:40 - 10:40  173  159  14-Oct-09  09:50 - 10:50  139  140  10:50 - 11:50  163  08:40 - 09:40  149		10:40 - 11:40	189	
15:00 - 16:00   204		13:00 - 14:00	176	
29-Aug-09 09:40 - 10:40 185 10:40 - 11:40 192 13:00 - 14:00 172 14:00 - 15:00 184 15:00 - 16:00 175  08:40 - 09:40 152 10-Sep-09 09:40 - 10:40 152 10-Sep-09 10:40 - 11:40 167 08:40 - 09:40 1121 16-Sep-09 10:40 - 11:40 1137 13:00 - 14:00 175 10:40 - 11:40 110:40 - 11:40 110:40 - 11:40 110:40 - 11:40 110:40 - 11:40 110:40 - 11:40 110:40 - 11:40 110:40 - 11:40 110:40 - 11:40 110:40 - 11:40 111 28-Sep-09 09:40 - 10:40 101 10:40 - 11:40 111 10:40 - 11:40 112 2-Oct-09 09:40 - 10:40 116 08:40 - 09:40 116 2-Oct-09 09:40 - 10:40 117 123 10:40 - 11:40 135 08:40 - 09:40 143 8-Oct-09 09:40 - 10:40 117 119 14-Oct-09 09:50 - 10:50 139 140 119 10:50 - 11:50 163 08:40 - 09:40 149	24-Aug-09	14:00 - 15:00	171	184
29-Aug-09		15:00 - 16:00	204	
10:40 - 11:40		08:40 - 09:40	165	
13:00 - 14:00	29-Aug-09	09:40 - 10:40	185	181
4-Sep-09		10:40 - 11:40	192	
15:00 - 16:00		13:00 - 14:00	172	
10-Sep-09	4-Sep-09	14:00 - 15:00	184	177
10-Sep-09     09:40 - 10:40     157     159       10:40 - 11:40     167       08:40 - 09:40     121       16-Sep-09     09:40 - 10:40     121     126       10:40 - 11:40     137       13:00 - 14:00     175       22-Sep-09     14:00 - 15:00     175     181       15:00 - 16:00     193       08:40 - 09:40     101       28-Sep-09     09:40 - 10:40     108     111       10:40 - 11:40     124       2-Oct-09     09:40 - 10:40     116       2-Oct-09     09:40 - 10:40     117     123       8-Oct-09     09:40 - 10:40     173     159       10:40 - 11:40     160       08:50 - 09:50     119       14-Oct-09     09:50 - 10:50     139     140       10:50 - 11:50     163       08:40 - 09:40     149	1	15:00 - 16:00	175	
10:40 - 11:40		08:40 - 09:40	152	
16-Sep-09	10-Sep-09	09:40 - 10:40	157	159
16-Sep-09       09:40 - 10:40       121       126         10:40 - 11:40       137         13:00 - 14:00       175         22-Sep-09       14:00 - 15:00       175         15:00 - 16:00       193         08:40 - 09:40       101         28-Sep-09       09:40 - 10:40       108         10:40 - 11:40       124         2-Oct-09       09:40 - 10:40       117         10:40 - 11:40       135         08:40 - 09:40       143         8-Oct-09       09:40 - 10:40       173         10:40 - 11:40       160         08:50 - 09:50       119         14-Oct-09       09:50 - 10:50       139         140       10:50 - 11:50       163         08:40 - 09:40       149	-	10:40 - 11:40	167	
10:40 - 11:40		08:40 - 09:40	121	
22-Sep-09	16-Sep-09	09:40 - 10:40	121	126
22-Sep-09		10:40 - 11:40	137	
15:00 - 16:00 193  08:40 - 09:40 101  28-Sep-09 09:40 - 10:40 124  2-Oct-09 09:40 - 10:40 116  2-Oct-09 09:40 - 10:40 117 123  10:40 - 11:40 135  8-Oct-09 09:40 - 10:40 173 159  10:40 - 11:40 160  08:50 - 09:50 119  14-Oct-09 09:50 - 10:50 139 140  10:50 - 11:50 163  08:40 - 09:40 149		13:00 - 14:00	175	
28-Sep-09	22-Sep-09	14:00 - 15:00	175	181
28-Sep-09		15:00 - 16:00	193	
10:40 - 11:40		08:40 - 09:40	101	
2-Oct-09	28-Sep-09	09:40 - 10:40	108	111
2-Oct-09		10:40 - 11:40	124	
10:40 - 11:40		08:40 - 09:40	116	
8-Oct-09	2-Oct-09	09:40 - 10:40	117	123
8-Oct-09		10:40 - 11:40	135	
10:40 - 11:40 160 08:50 - 09:50 119 14-Oct-09 09:50 - 10:50 139 140 10:50 - 11:50 163 08:40 - 09:40 149		08:40 - 09:40	143	
14-Oct-09	8-Oct-09	09:40 - 10:40	173	159
14-Oct-09		10:40 - 11:40	160	
10:50 - 11:50		08:50 - 09:50	119	
08:40 - 09:40 149	14-Oct-09	09:50 - 10:50	139	140
		10:50 - 11:50	163	
20-Oct-09 09:40 - 10:40 128 147		08:40 - 09:40	149	
	20-Oct-09	09:40 - 10:40	128	147

	10:40 - 11:40	165	
	08:40 - 09:40	161	
27-Oct-09	09:40 - 10:40	172	171
	10:40 - 11:40	179	



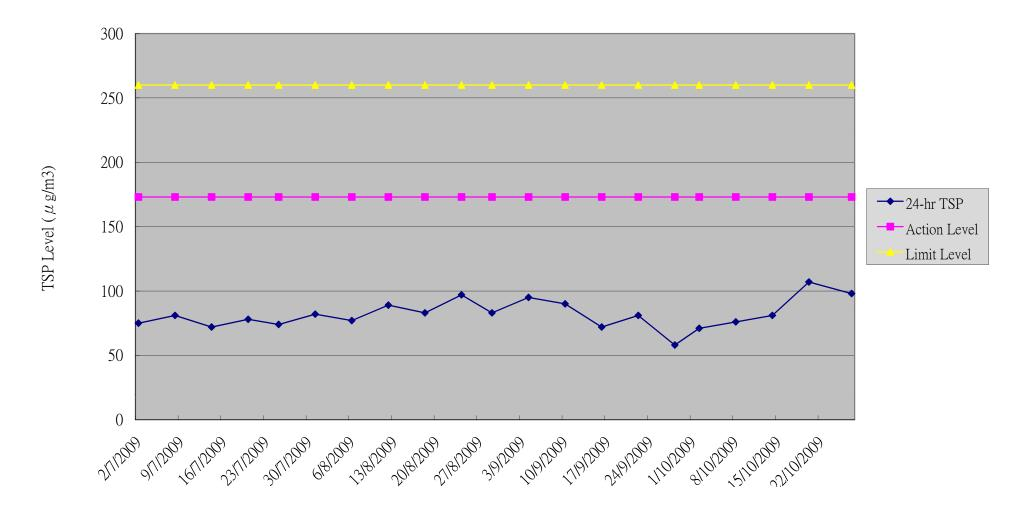


Summary and Graphical Plot of 24-Hour TSP Monitoring Record

# Impact Monitoring for Fish Market Project in Tuen Mun

Air Quality Monitoring: 24-hour TSP Quarter: August 2009 - October 2009

Date	Start time	24-hr TSP ( $\mu$ g/m <sup>3</sup> )		
6-Aug-09	11:40	77		
12-Aug-09	11:40	89		
18-Aug-09	11:40	83		
24-Aug-09	16:00	97		
29-Aug-09	11:40	83		
4-Sep-09	16:00	95		
10-Sep-09	11:40	90		
16-Sep-09	11:40	72		
22-Sep-09	16:00	81		
28-Sep-09	11:40	58		
2-Oct-09	11:40	71		
8-Oct-09	11:40	76		
14-Oct-09	11:50	81		
20-Oct-09	11:40	107		
27-Oct-09	11:40	98		



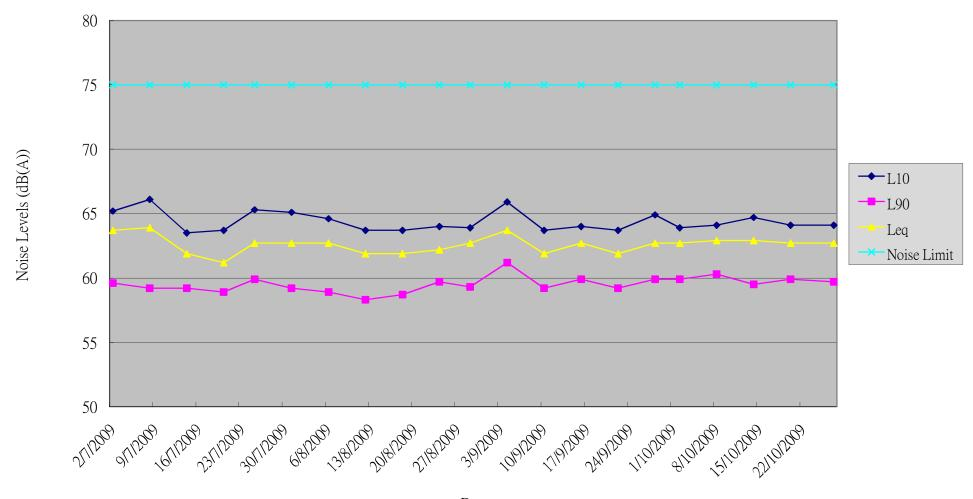
	Appendix F
Summary and Graphical Plot of	Noise Monitoring
	Record

## Impact Monitoring for Fish Market Project in Tuen Mun

**Noise Monitoring** 

Quarter: August 2009 - October 2009

Date	Time	L10(30mins) (dB(A))	L90(30mins) (dB(A))	Leq(30mins) (dB(A))
6-Aug-09	09:00 - 09:30	64.6	58.9	62.7
12-Aug-09	09:10 - 09:40	63.7	58.3	61.9
18-Aug-09	09:00 - 09:30	63.7	58.7	61.9
24-Aug-09	13:10 - 13:40	64	59.7	62.2
29-Aug-09	09:00 - 09:30	63.9	59.3	62.7
4-Sep-09	13:10 - 13:40	65.9	61.2	63.7
10-Sep-09	09:05 - 09:35	63.7	59.2	61.9
16-Sep-09	09:45 - 10:15	64	59.9	62.7
22-Sep-09	13:10 - 13:40	63.7	59.2	61.9
28-Sep-09	09:05 - 09:35	64.9	59.9	62.7
2-Oct-09	09:05 - 09:35	63.9	59.9	62.7
8-Oct-09	09:00 - 09:30	64.1	60.3	62.9
14-Oct-09	10:40 - 11:10	64.7	59.5	62.9
20-Oct-09	09:10 - 09:40	64.1	59.9	62.7
27-Oct-09	09:00 - 09:30	64.1	59.7	62.7

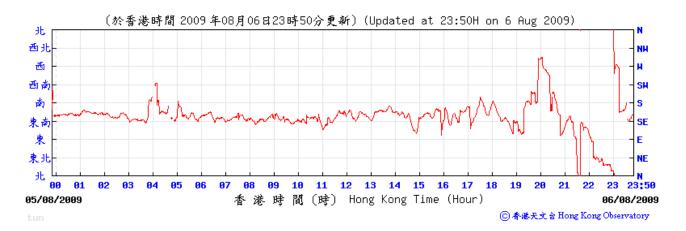


Date



# Wind direction at Hong Kong Observatory (Tuen Mun Automatic Weather Station)

## 6/8/2009



### 12/8/2009

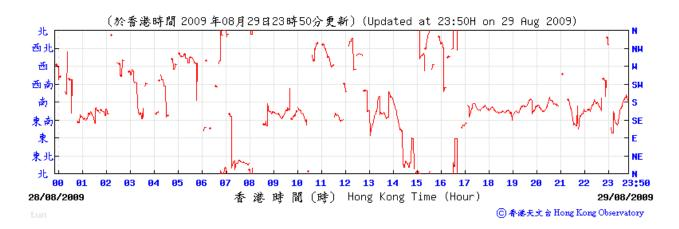


18/8/2009

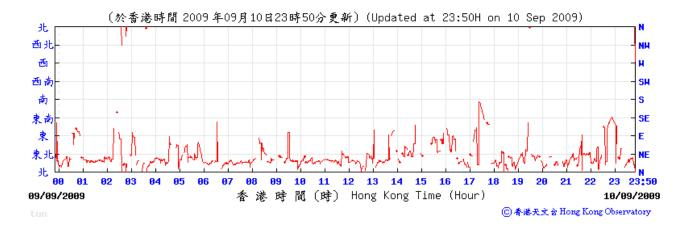
Maintenance



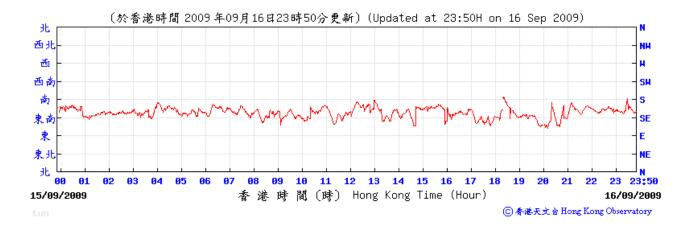
### 29/8/2009

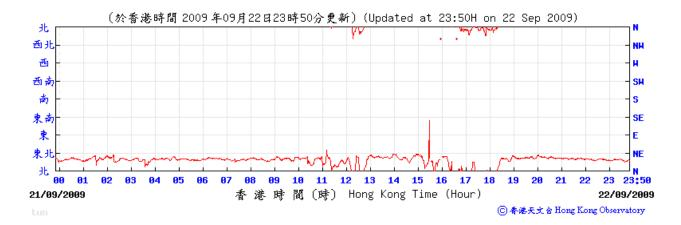


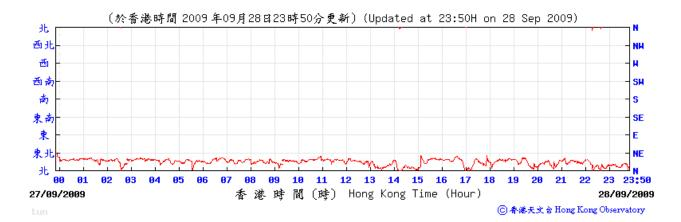




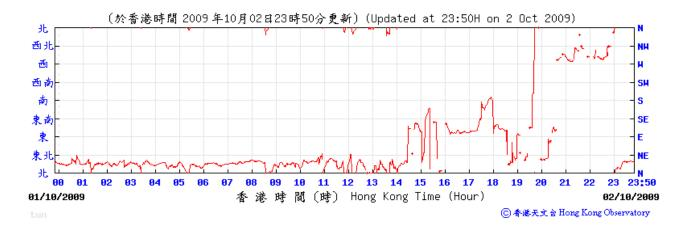
### 16/9/2009







### 2/10/2009

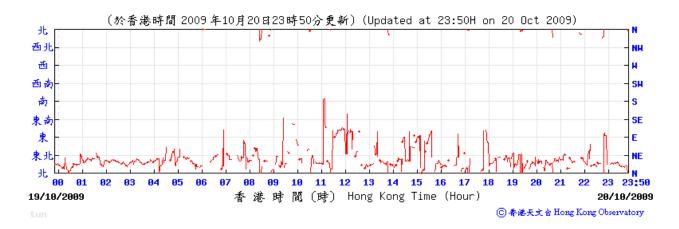


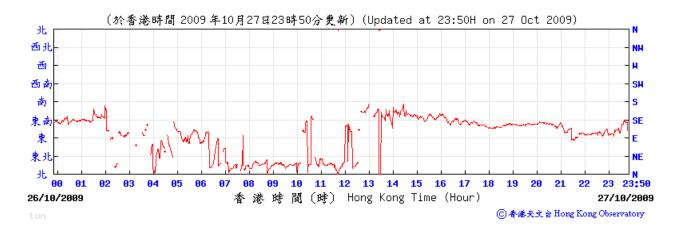


### 14/10/2009



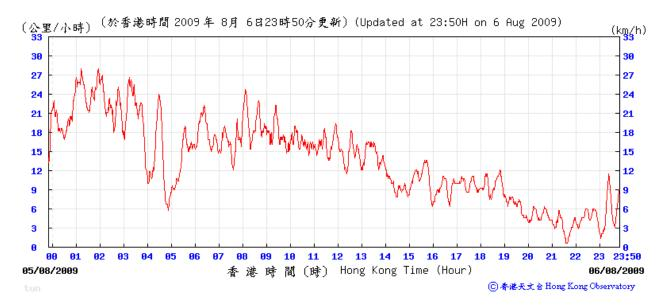
### 20/10/2009





# Wind speed at Hong Kong Observatory (Tuen Mun Automatic Weather Station)

6/8/2009



### 12/8/2009



14/7/2009

Maintenance

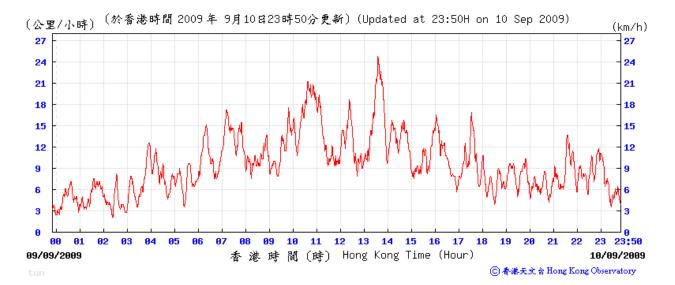
### 24/8/2009



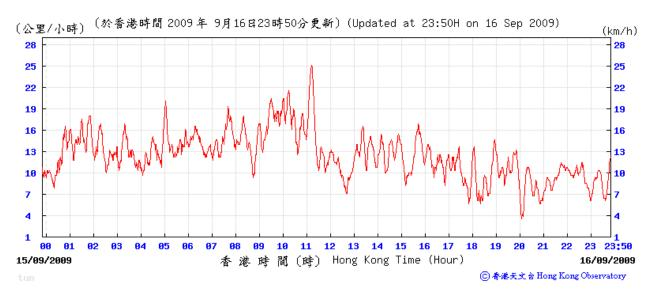
### 29/8/2009

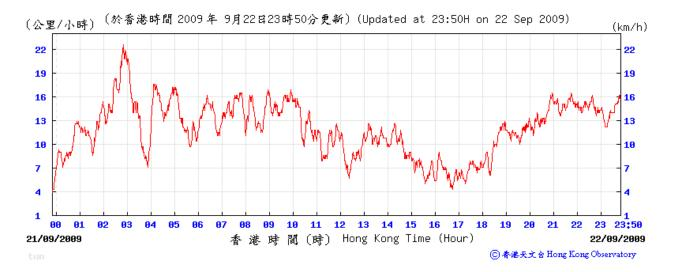






### 16/9/2009

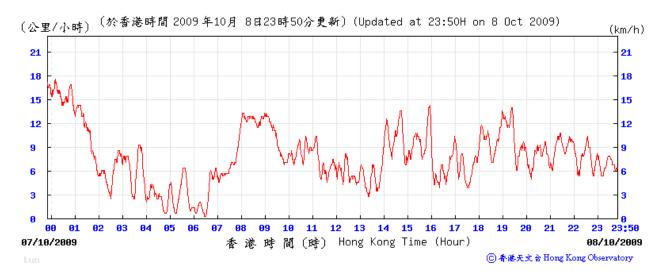




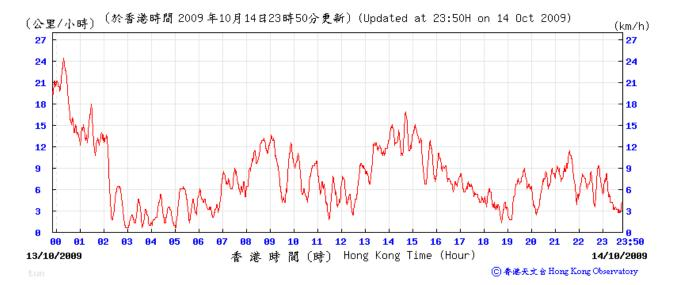


### 2/10/2009



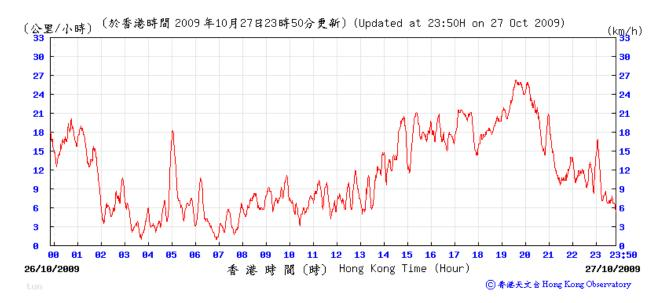


### 14/10/2009



### 20/10/2009







Mitigation Measures Implementation Schedule for Construction Stage

EIA Ref. Section  EM&A Ref. Section	Environmental Protection Measures	Status
4.7 2.8	<ul> <li>Air Quality</li> <li>Hoarding of not less than 2.4m high shall be provided along the site boundary section adjoins a road, street, service land or other area accessible to the public</li> <li>Spray water to where excavation to be taken place immediately prior to, during and after excavation</li> <li>Any stockpile of dusty material shall be either: (a) covered entirely by impervious sheeting; (b) placed in an area sheltered on the top and the three sides; or (c) sprayed with water or a dust suppression chemical so as to maintain the entire surface wet</li> <li>Cement bags or any other dusty materials collected during the work should be disposed of in totally enclosed containers</li> <li>All dusty materials should be sprayed with water immediately prior to any loading, unloading or transfer operation so as to minimise the dusty materials wet</li> <li>Any dusty material remaining after a stockpile of cement or other materials is removed should be wetted and removed from the surface of roads</li> <li>Where a vehicle leaving the construction site is carrying a load of dusty materials, the load shall be covered entirely by clean impervious sheeting to ensure that the dusty materials do not leak from the vehicle</li> <li>Conveyor belts shall be fitted with windboards, and conveyor transfer points and hopper discharge areas shall be enclosed and fitted with belt cleaners</li> <li>Skip hoist for the transport of construction wastes should be properly enclosed</li> <li>Vehicle washing facilities including a high pressure water jet shall be provided at the designated vehicle exit point and every vehicle immediately before leaving the construction site shall be washed to remove any dusty materials from its body and wheels</li> <li>Every main haul road, vehicle washing areas and the section of road between the washing facilities and the exit point shall be paved with concrete, bituminous materials, hardcore or metal plates and kept clear of dusty materials or sprayed with water so as to maintain the entire road sur</li></ul>	^

- X Non-compliance of mitigation measure;
   \* Not satisfactory but rectified by the contractor.

EIA Ref. Section	EM&A Ref. Section	Environmental Protection Measures	Status
5.7	3.7	Noise	
		Use quiet construction equipment	^
		Use silencers / mufflers, noise barriers / enclosure where practicable	^
		• The Contractor is required to determine the number and type of construction equipment taking into account the use of quiet	
		plant while devising a feasible work programme	^
		Only well-maintained plant shall be operated on-site and all equipment shall be routinely checked  The pass of an above the data of the plant.	^
		<ul> <li>Turn off or throttle down idle plant</li> <li>Plants known to emit noise strongly shall be oriented away from NSRs</li> </ul>	^
		<ul> <li>Mobile plants shall be sited as far away from NSRs as possible</li> </ul>	^
		<ul> <li>Stockpiles and other structures shall be effectively utilised as practicable to screen noise from on-site construction activities</li> </ul>	٨
		Obtain valid noise permits for construction work during restricted hours	٨
6.7	4.1	Water Quality	
0.7	4.1	Site shall be kept clean and tidy to avoid construction materials and waste being washed off from site	٨
		Works shall be planned to avoid rainy season so as to minimize the runoff and reduce the amount of soil that can be carried	
		offsite	٨
		• Surface run-off from the construction site shall be directed to silt traps or sedimentation basin before reuse or discharge with help of channels, earth bunds or sand bag barriers for suspended solids removal prior to its being discharged to storm water drain. Silt trap design shall conform to the guidelines laid down in Appendix A1 of ProPECC PN 1/94	۸
		Wastewater likely to be contaminated with oil or grease should be passed through an oil separator or grease trap before	
		entering the site drainage system	^
		Hoarding gaps should be tightly sealed to avoid the seepage of wastewater to the nullah and outside the site  Outside the site of the	^
		• Perimeter channels shall be provide at site boundaries, where necessary, to intercept storm-water runoff from outside the site	N/A
		• Silt traps, sedimentation basins, channels and manholes shall be regularly cleaned to remove the deposited silt and grit	^
		Temporarily exposed slope surfaces and construction material stockpiles shall be covered with tarpaulin or similar fabric to prevent erosion	٨
		<ul> <li>Wastewater generated from bored-piling shall be re-circulated after sedimentation as practicable. The final discharge of the</li> </ul>	^
		wastewater shall be via silt removal facilities.	٨
		All fuel tanks and chemical storage areas shall be surrounded by bunds with a capacity equal to 110% of the storage capacity	

Non-compliance of mitigation measure; Not satisfactory but rectified by the contractor.

EIA Ref. Section	EM&A Ref. Section	Environmental Protection Measures	Status
		of the largest tank to prevent spilled oil, fuel and chemicals from reaching the receiving waters	٨
		Obtain valid discharge license for construction site discharges	٨
		Chemical toilets shall be provided on site	^
		Monitor the quality of water discharge to ensure compliance of the license condition	^
		Surface drainage channels of operational areas shall be easily cleaned and connected to foul sewerage	^
7.2	5.1	<ul> <li>Waste Management</li> <li>Reuse of excavated soils for back-filling and landscaping purposes</li> <li>All reusable and recyclable waste materials shall be segregated and stored in different containers, skips or stockpiled</li> <li>Separate the inert and non-inert portions of construction material for disposal of public fill and landfill respectively</li> </ul>	^ ^
		Employ approved licensed waste collectors to collect the inert construction materials to be disposed of at public fill	٨
		<ul> <li>Provide a temporary storage areas for storing and stockpiling reusable and recyclable materials.</li> </ul>	^
		<ul> <li>Contractor should register as chemical waste producer should chemical waste is produced.</li> </ul>	^
		<ul> <li>Licensed waste collectors shall be employed for collecting chemical wastes for disposal.</li> </ul>	۸
		<ul> <li>Handling and Disposal of chemical waste shall be in accordance with the Code of Practice on the Practice on the Packaging, Labelling and Storage of Chemical Wastes issued under the Waste Disposal Ordinance</li> <li>Quantities of waste materials generated on site and disposal record (e.g. trip ticket) shall be kept on site for inspection</li> <li>A Waste Management Plan (WMP) shall be prepared to set out waste handling and disposal strategy and submitted for the</li> </ul>	^
		architect's approval	۸
		Material being temporary used for construction shall be recyclable as possible	^
		<ul> <li>Design and provide an area within the construction site to allow on-site sorting and segregation of waste materials</li> </ul>	^
		Training shall be provided to site staff on waste minimisation practices including waste reduction, reuse and recycling	^
		Disposal of C&D material shall be monitored by Trip-Ticket System	^
		In order to minimize the amount of waste disposal, durable and reusable containers should be used, where practicable, instead of plastic bags	٨

X Non-compliance of mitigation measure;
 \* Not satisfactory but rectified by the contractor.

8.7	6.1	Hazard to Life	
		<ul> <li>Cranes shall be located away from the LPG compound and its access as far as possible</li> </ul>	^
		• Before excavation work is undertaken, the gas company should be contacted to obtain information (drawings, plans) of all gas	
		pipes in the vicinity of the site. Suitable pipe locating devices must be used to locate underground pipes. Hand dug trial holes	
		must then be used to confirm the position of underground pipes. Excavation must be carried out with extreme care following	^
		any advice given by the Gas Authority or Gas Company.	
		• Sufficient guidance shall be given to all workers before carrying out excavation in the vicinity of pipelines	^
		<ul> <li>Manually operated warning siren shall be installed to instruct people to take timely shelter</li> </ul>	^
		• Fire drill exercises shall be organized for the users of the WFM.	^

X Non-compliance of mitigation measure;
 \* Not satisfactory but rectified by the contractor.