Issue No. Issue Date Project No.

1

:

.

1 December 2010 768

JOINT USER COMPLEX AND WHOLESALE FISH MARKET AT AREA 44, TUEN MUN

ENVIRONMENTAL MONITORING & AUDIT REPORT (NOVEMBER 2010)

Prepared By:


ALLIED ENVIRONMENTAL CONSULTANTS LTD.

COMMERCIAL-IN-CONFIDENCE

Allied Environmental Consultants Limited

Acousticians & Environmental Engineers

19/F., Kwan Chart Tower, 6 Tonnochy Road, Wan Chai, Hong Kong Tel: (852) 2815 7028 Fax: (852) 2815 5399 Email: info@aechk.com



Issue No. : 1 Issue Date : December 2010 Project No. : 768

JOINT USER COMPLEX AND WHOLESALE FISH MARKET AT AREA 44, TUEN MUN

ENVIRONMENTAL MONITORING & AUDIT REPORT (NOVEMBER 2010)

Prepared By:

ALLIED ENVIRONMENTAL CONSULTANTS LTD.

COMMERCIAL-IN-CONFIDENCE

Author:

am Nic H. H. Lam

Nic H. H. Lam BSc(Hons) AMHKIOA

Checked:

Winnie M.W. Ma

Winnie M.W. Ma BEnvMgmt(Hons) MSc AMHKIOA Approved:

Grace M/H. Kwok BEng(Hons) MHKIELA MHKIOA MISWA MIAHA MRAPA LEED AP

This report has been prepared by Allied Environmental Consultants Limited with all reasonable skill, care and diligence within the terms of the Agreement with the client, incorporating our General Terms and Conditions of Business and taking account of the resources devoted to it by agreement with the client.

We disclaim any responsibility to the client and others in respect of any matters outside the scope of the above.

This report is confidential to the client and we accept no responsibility of whatsoever nature to third parties to whom this report, or any part thereof, is made known. Any such party relies upon the report at their own risk.

Table of Contents

Table of Contents	i
List of Tables	ii
List of Figures	ii
List of Appendices	ii
EXECUTIVE SUMMARY	1
1. PROJECT BACKGROUND	2
1.1 Project Organization and Contact Personnel	2
2. SENSITIVE RECEIVERS	3
3. CONSTRUCTION WORKS & PROGRAMME	3
4. SUMMARY OF EM&A REQUIREMENT	4
5. MONITORING METHODOLOGY	6
5.1 Monitoring Programme	6
5.2 Air Quality Monitoring	6
5.3 Noise Monitoring	6
6. RESULTS	7
6.1. Air Quality	7
6.2. Noise	8
6.3. Weather Conditions	8
7. SITE INSPECTION & AUDIT	9
8. NON-COMPLIANCE, COMPLAINTS, NOTIFICATIONS OF S PROSECUTIONS	UMMONS AND SUCCESSFUL 9
9. OTHERS	10
10. CONCLUSIONS	10

i

List of Tables

- Table 1Contact Details of Key Personnel
- Table 2Interrelationship between Construction Activities and Mitigation Measures
- Table 3Action and Limit Level for Air Quality Impact Monitoring at Yuet Wu Villa
- Table 4
 Action and Limit Levels for Construction Noise Impact Monitoring
- Table 5Event Action Plan
- Table 6Noise Monitoring Equipment
- Table 71-hour TSP Monitoring Results
- Table 824-hour TSP Monitoring Results
- Table 9Noise Monitoring Results
- Table 10Summary of Weather Conditions during the Monitoring Period
- Table 11Summary of Site Inspections

List of Figures

- Figure 1 Site Location Plan
- Figure 2 Location of Air Quality Monitoring Station
- Figure 3 Location of Noise Monitoring Station
- Figure 4 Photos of Air Quality Monitoring Station
- Figure 5 Photos of Noise Monitoring Station

List of Appendices

- Appendix A Detail Schedule of Monitoring Programme
- Appendix B Calibration Record of High-Volume TSP Sampler
- Appendix C Calibration Certification of the Sound Level Meter and Calibrator
- Appendix D Summary of 1-Hour TSP Monitoring Record
- Appendix E Summary of 24-Hour TSP Monitoring Record
- Appendix F Summary of Noise Monitoring Record
- Appendix G Wind Record from Hong Kong Observatory
- Appendix H Mitigation Measures Implementation Schedule for Construction Stage

EXECUTIVE SUMMARY

Allied Environmental Consultants Limited (AEC) has been appointed to conduct an environmental monitoring and audit (EM&A) program for the proposed Joint User Complex and Wholesale Fish Market at Area 44, Tuen Mun. The construction works were commenced on 31st July 2008. This report is the twenty-eighth monthly EM&A report, which detailed the environmental monitoring and audit results recorded during the period from 1st November 2010 to 30th November 2010.

Impact environmental monitoring for the proposed Joint User Complex and Wholesale Fish Market at Area 44, Tuen Mun has been carried out on 2nd, 8th, 13th, 19th and 25th November 2010 at Block 15, Yuet Wu Villa. 1-hr TSP and noise monitoring were conducted within the period of 0700-1900 hours, where 24-hr TSP monitoring was conducted continuously for a 24-hour period.

1-hour TSP monitoring results at the monitoring location ranged from $81\mu g/m^3$ to $120\mu g/m^3$ with an average of $101\mu g/m^3$. 24-hour TSP monitoring results ranged from $56\mu g/m^3$ to $73\mu g/m^3$ with an average of $67\mu g/m^3$.

Noise monitoring results at the monitoring location ranged from 60.7dB(A) to 61.2dB(A) with an average of 60.9dB(A).

Based on the monitoring results, the air quality and construction noise level complied with the environmental requirements in EM&A Manual. There were no breaches of the action and limit levels.

In this reporting period, there was no updated status from EPD regarding the use of powered mechanical equipment, for the purpose of carrying out construction work other than percussive piling in respect of which a construction noise permit was not in force on 16th May 2010 at Joint-User complex and Wholesale Fish Market in Area 44, Tuen Mun, New Territories.

No other complaint, inspection notice, notification of summons or prosecution was received.

Construction activities were completed in November 2010.

Potential environmental impacts include dust generation from stockpiles of dusty materials and the internal finishes; noise from operation of the equipments, and the storage of various C&D and chemical wastes. The Contractor should properly implement the required environmental mitigation measures as per the implementation schedule in the EM&A manual to ensure no significant adverse environmental impacts to be arisen from the construction works. The Contractor was reminded to maintain good housekeeping throughout the construction phase.

AEC

1. PROJECT BACKGROUND

A Joint User Complex and Wholesale Fish Market (WFM Complex) at Area 44 in Tuen Mun is proposed to be designed and built by Architectural Services Department on behalf of Agriculture, Fisheries and Conservation Department, Marine Department, Home Affairs Department, and Food and Environmental Hygiene Department of the Hong Kong SAR. The WFM Complex is to provide a permanent site for the relocation of the existing temporary wholesale fish market at Tuen Mun Area 27 and to accommodate a community hall, a dragon boat racing spectator stand, and other community facilities for public use. The proposed development is a 3-storey complex to accommodate a wholesale fish market, a public toilet, a refuse collection point and a marine refuse collection point at the ground floor, a community hall on the first floor, and a dragon boat race spectator stand with landscaped deck on roof level. The proposed Wholesale Fish Market is categorized as a designated project under the Environmental Impact Assessment Ordinance (EIAO) and therefore a detailed Environmental Impact Assessment (EIA-085/2002) has been conducted in year 2002 and an Environmental Permit (EP-296/2007) was issued by Environmental Protection Department in December 2007.

The subject site is located at Castle Peak Bay of Tuen Mun given in Figure 1. The subject site is bounded to the north by a future local open space presently used as a temporary car park, to the east by Castle Peak Bay typhoon shelter, to the south by a future lorry park and to the west by Wu Shan Road. Yuet Wu Villa being the nearest residential establishment is located at around 85m from the site boundary.

1.1 **Project Organization and Contact Personnel**

Key personnel and contact particulars are summarized in Table 1.

Role	Department / Company	Names	Contact Number	Fax Number
Lead User	Agriculture, Fisheries, and	Mr. K.H. Chan	2150 7092	2314 2866
Department	Conservation Department	Ms. Louise Li	2150 7104	
Environmental	Architecture Services	Mr. S.W. Chow	2867 3716	2523 9622
Permit Holder	Department	Ms. Susana Chan	2867 3706	
Architect	P&T Architects and	Ms. Sarah Ng	2835 3548	2891 3834
	Engineers Ltd.	Ms. Vivian Law	2832 3046	
Main Contractor	W. Hing Construction Co.	Mr. Andy Chan	9630 7404	8343 9188
	Ltd.	Mr. Jim Lee	6105 4076	
Environmental	Allied Environmental	Ms. Grace Kwok	2815 7028	2815 5399
Team Leader	Consultants Ltd.			
Independent	Cinotech Consultants Ltd.	Dr. Priscilla Choy	2151 2089	3107 1388
Environmental				
Checker				

 Table 1
 Contact Details of Key Personnel

2. SENSITIVE RECEIVERS

Air Sensitive Receivers (ASRs) within 500m include Yuet Wu Villa, lawn bowling field, tennis court, which are less than 100m away from the subject site. Tuen Mun Wu Hong Clinic is located to the west at about 100m to the site boundary. Two secondary schools, Ka Chi Secondary School and South Tuen Mun Government Secondary School, are approximately 300m to the south of the site boundary.

Noise Sensitive Receivers (NSRs) within 300m are Yuet Wu Villa, Siu Hei Court, Yan Chai Hospital Low Chan Chor Si Primary School and Wu King Estate. The nearest NSR will be Block 15 of Yuet Wu Villa.

3. CONSTRUCTION WORKS & PROGRAMME

The major works undertaken and/or completed during the monitoring period are listed below:

- Defects rectification for internal / external finishing works;
- Installation of additional / variation of E&M works; and
- Preparation works for handover to end user.

Table 2 shows the interrelationship between construction activities and environmental mitigation measures for the reporting month.

Table 2 Interrelationship between Construction Activities and Mitigation Measures

Construction Works	Major Environmental Impact	Mitigation Measures
E&M services and planting works	Water quality impacts	Waste water were reused when practicable
Internal & external finishes and installation works	Noise impacts	Closely monitoring of noise impacts

4. SUMMARY OF EM&A REQUIREMENT

For regular impact monitoring, the sampling frequency of at least once in every six-days, shall be strictly observed at the monitoring station for 24-hr TSP monitoring. For 1-hr TSP monitoring, the sampling frequency of at least three times in every six-days should be undertaken when the highest dust impact occurs. For noise monitoring, one set of measurement between 0700-1900 hours on normal weekdays. $L_{eq (30 \text{ min})}$ shall be used as the monitoring parameter.

From baseline monitoring results, the proposed Action and Limit Levels for air quality are summarized in Table 3. The average baseline 1-hr TSP value of $129\mu g/m^3$ and 24-hr TSP value of $65\mu g/m^3$ measured at Block 15, Yuet Wu Villa was used to determine the action and limit level for air quality impact monitoring. The proposed Action and Limit Levels for construction noise are summarized in Table 4.

Table 3 Action and Limit Level for Air Quality Impact Monitoring at Yuet Wu Villa

Parameters	Baseline Level ($\mu g/m^3$)	Action Level ($\mu g/m^3$)	Limit Level (µg/m ³)
24-Hour TSP Level	65	173	260
1-Hour TSP Level	129	334	500

 Table 4
 Action and Limit Levels for Construction Noise Impact Monitoring

Time Period	Action Level	Limit Level
Daytime (0700-1900 hours) on weekdays	When one documented compliant is received	Dwelling 75dB(A) ¹ School 70dB(A) ¹ (65dB(A) during examinations) ¹
1900-2300 on any day and 0700-2300 on Sunday and general holidays, for use of PME2	When one documented compliant is received	65dB(A) ³
All days during the night-time (2300-0700 hours) ²	When one documented compliant is received	50dB(A) ³

Note: 1. Construction noise criteria stipulated in the TM-EIAO

2. A Construction Noise Permit (CNP) shall be required for the carrying out of the construction work during the restricted hours (1900-2300 on any day and 0700-2300 on Sunday and general holidays, for use of PME; and All days during the night-time (2300-0700 hours)) 3. Area sensitivity rating of the monitoring location is "B".

Should non-compliance of the above Action and Limit levels occurs, the contractor shall undertake corresponding in accordance with the proposed Event Action Plan given in the EM&A Manual. A summarized general Event Action Plan is given in Table 5. Details should be referred to the Event Action Plan in the EM&A Manual.

Joint User Complex and Wholesale Fish Market at Area 44, Tuen Mun Environmental Monitoring & Audit Report (November 2010)

Table 5Event Action Plan

Level	Step 1	Step 2	Step 3
Action	 Identify source Check monitoring data and working methods 	 Contact project manager to discuss and implement remedial action Rectify any unacceptable practice Amend working methods if appropriate If exceedance continues, commence additional monitoring 	 Notify client/project manager following correct of the situation Cease additional monitoring if exceedance stops
Limit	 Identify source Notify client/project manager Check monitoring data and working methods Repeat measurement to confirm finding Commence additional monitoring 	 Take immediate action to avoid further exceedance Submit proposal for remedial actions to client/project manager within 3 working days Implement the agreed proposal If exceedance continues, amend and resubmit the proposal 	 Notify client/project manager following correction of the situation Cease additional monitoring if exceedance stops

5

5. MONITORING METHODOLOGY

5.1 Monitoring Programme

Air quality monitoring and noise monitoring were conducted at Block 15, Yuet Wu Villa on 2nd, 8th, 13th, 19th and 25th November 2010. The construction activities were completed in November 2010. Appendix A displayed the detail schedule of the monitoring programme. Air quality monitoring station was set up at the roof top of the residential block and noise monitoring was conducted at 1.2m above ground level in front of the residential block and at the junction of Wu Sau Street and Wu On Street as given in Figures 2 and 3. Figures 4 and 5 show photos taken during monitoring at the two locations.

5.2 Air Quality Monitoring

1-hour and 24-hour TSP air quality monitoring was conducted at the designated air quality monitoring location using a High Volume TSP Sampler (Model No: Anderson GMWS-2310 ACCU-VOL) at the designated location. The Calibration Record of the High-Volume TSP Sampler is given in Appendix B. 24-hour TSP samples were taken every six days. 1-hour TSP samples were taken three times a day between 0700-1900 hours. The weighing of the filter paper used in the monitoring was undertaken by ALS Laboratory Group Environmental Division. (HOKLAS Registration No.: 066)

5.3 Noise Monitoring

Noise monitoring was conducted at the designated noise monitoring location between 0700-1900 hours using a sound level meter which complies with the International Electrotechnical Commission Publications 651:1979 (Type 1) and 804:1985 (Type 1). Noise instrumentation details are given in Table 6 and the Calibration Certificate for the sound level meter and calibrator is given in Appendix C.

Manufacturer	Type/Model No.	Equipment
RION	Model NL 31	Precision Sound Level Analyser with windshield
RION	Model NC 73	Calibrator
AZ Instrument	AZ Instrument 8908	Thermo-anemometer

 Table 6
 Noise Monitoring Equipment

Noise level measurements were recorded in terms of thirty minutes A-weighted equivalent continuous sound pressure level ($L_{eq(30min)}$) on a weekly basis. The sound level meter was calibrated immediately prior to and following each noise measurement. The meter was mounted on a tripod at a height of 1.2m and the microphone was positioned at 1m away the building façade of the noise monitoring station facing the construction site.

Noise measurements were not made in the presence of fog, rain, and wind with a steady speed exceeding 5m/s or wind with gusts exceeding 10m/s. The wind speed was checked with a portable anemometer capable of measuring the wind speed in m/s.

6. **RESULTS**

6.1. Air Quality

1-hour and 24-hour TSP monitoring results are summarized in Tables 7 and 8 and serve as the basis for determining the action and limit levels. The minimum and maximum 1-hour TSP measured at Yuet Wu Villa was $81\mu g/m^3$ and $120\mu g/m^3$ respectively with an average of $101\mu g/m^3$. The minimum and maximum 24-hour TSP measured was $56\mu g/m^3$ and $73\mu g/m^3$ respectively with an average of $67\mu g/m^3$. Summary of air quality monitoring record is provided in Appendices D and E.

Table 7	1-Hour TSP Monitoring Results

Date		1-hr TSP (µg/m3)			
Date	Reading 1	Reading 2	Reading 3	Average	$(\mu g/m^3)$
2 nd November 2010	110	119	81	103	
8 th November 2010	92	102	95	96	
13 th November 2010	113	95	89	99	101
19 th November 2010	116	119	120	118	
25 th November 2010	83	96	81	87	

Table 824-Hour TSP Monitoring Results

Date	24-hr TSP (μ g/m ³)
2 nd November 2010	56
8 th November 2010	69
13 th November 2010	73
19 th November 2010	70
25 th November 2010	68
Average	67

Issue 1

6.2. Noise

Noise monitoring results in terms of $L_{eq(30min)}$, $L_{10(30min)}$ $L_{90(30min)}$ measured at the designated noise monitoring location are summarized in Table 9. $L_{10(30min)}$ and $L_{90(30min)}$ represent sound levels that are exceeded 10% and 90% of the time respectively. Normally, $L_{10(30min)}$ measurements can be considered as the average peak levels, whilst $L_{90(30min)}$ levels can be considered as the average background noise levels.

During the reporting month, the minimum and maximum noise level measured at Yuet Wu Villa was $60.7dB(A) L_{eq(30min)}$ and $61.2dB(A) L_{eq(30min)}$ respectively with an average of $60.9dB(A) L_{eq(30min)}$. No exceedance was recorded in this reporting period. Summary of noise monitoring record will be provided in Appendix F.

Date	$L_{10(30 \text{mins})}(dB(A))$	L _{90(30mins)} (dB(A))	$L_{eq(30mins)}$ (dB(A))
2 nd November 2010	62.7	58.0	60.9
8 th November 2010	62.9	58.1	60.7
13 th November 2010	63.9	58.7	61.2
19 th November 2010	63.1	58.2	61.1
25 th November 2010	62.2	57.9	60.7
Average	63.0	58.2	60.9

Table 9 Noise Monitoring Results

6.3. Weather Conditions

Weather data of the monitoring station were obtained from the nearest Hong Kong Observatory (HKO) Tuen Mun automatic weather station located at Tuen Mun Town Park (63 mPD). Table 10 summarizes the wind data during the monitoring dates. Wind record from HKO is shown in Appendix G.

Table 10	Summary o	f Weather Conditions	during	the Monitoring Period

Date	Weather	Prevailing Wind direction	Daily Average Wind speed (m/s)
2 nd November 2010	Sunny	Ν	2.10
8 th November 2010	Sunny	NE	1.85
13 th November 2010	Sunny	N	2.31
19 th November 2010	Sunny	Maintenance*	Maintenance*
25 th November 2010	Sunny	Ν	2.19

Remarks: *The HKO Tuen Mun automatic weather station is under maintenance on that day.

8

7. SITE INSPECTION & AUDIT

4 site inspections were conducted by the Environmental Team (ET) in this reporting period. Major observations by the ET, actions by the Contractor and outcome are summarized in the Table 11.

Date	Observations	Action taken by Contractor	Outcome
5 th November 2010	No observations during inspection.	Contractor was required to keep up with the mitigation measures.	Nil.
12 th November 2010	No observations during inspection.	Contractor was required to keep up with the mitigation measures.	Nil.
19 th November 2010	No observations during inspection.	Contractor was required to keep up with the mitigation measures.	Nil.
26 th November 2010	No observations during inspection.	Contractor was required to keep up with the mitigation measures.	Nil.

 Table 11
 Summary of Site Inspections

During site inspections in the reporting month, no non-conformance of implementation of environmental mitigation measures was identified. All environmental mitigation measures for construction stages stated in approved EIA Report, EM&A Manual and Environmental Permit shall be carried out throughout the whole construction period as shown in Appendix H.

8. NON-COMPLIANCE, COMPLAINTS, NOTIFICATIONS OF SUMMONS AND SUCCESSFUL PROSECUTIONS

In this reporting period, there was no updated status from EPD regarding the use of powered mechanical equipment, for the purpose of carrying out construction work other than percussive piling in respect of which a construction noise permit was not in force on 16th May 2010 at Joint-User complex and Wholesale Fish Market in Area 44, Tuen Mun, New Territories.

No other complaint, inspection notice, notification of summons or prosecution was received.

9. OTHERS

In the reporting month, a total of 15.7 tonnes of inert C&D material was disposed of at public fill. A total of 7.08 tonnes of waste including general refuse and non-inert C&D wastes such as timber and bamboo were disposed to landfill. No chemical waste was transported off site in this reporting period.

10. CONCLUSIONS

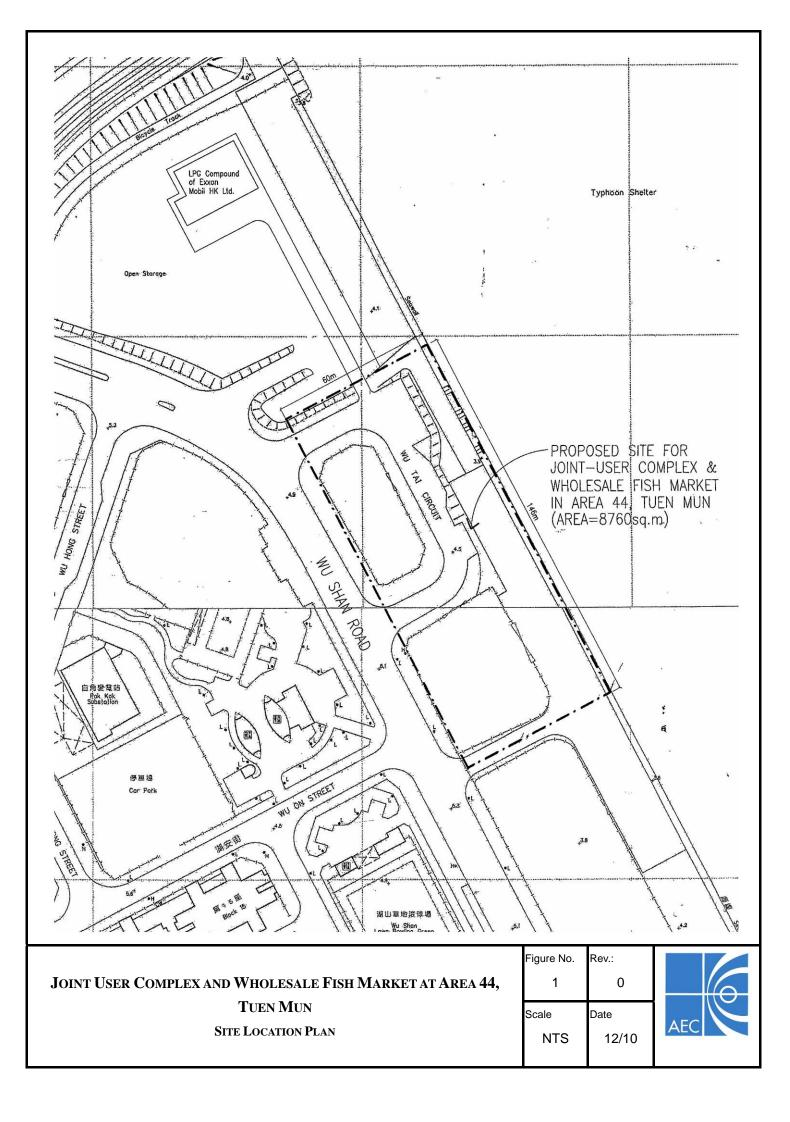
Environmental monitoring has been carried out for the proposed Joint User Complex and Wholesale Fish Market at Area 44, Tuen Mun. 1-hour and 24-hour TSP air quality monitoring and noise monitoring was conducted at Block 15, Yuet Wu Villa during the period from 1st November 2010 to 30th November 2010.

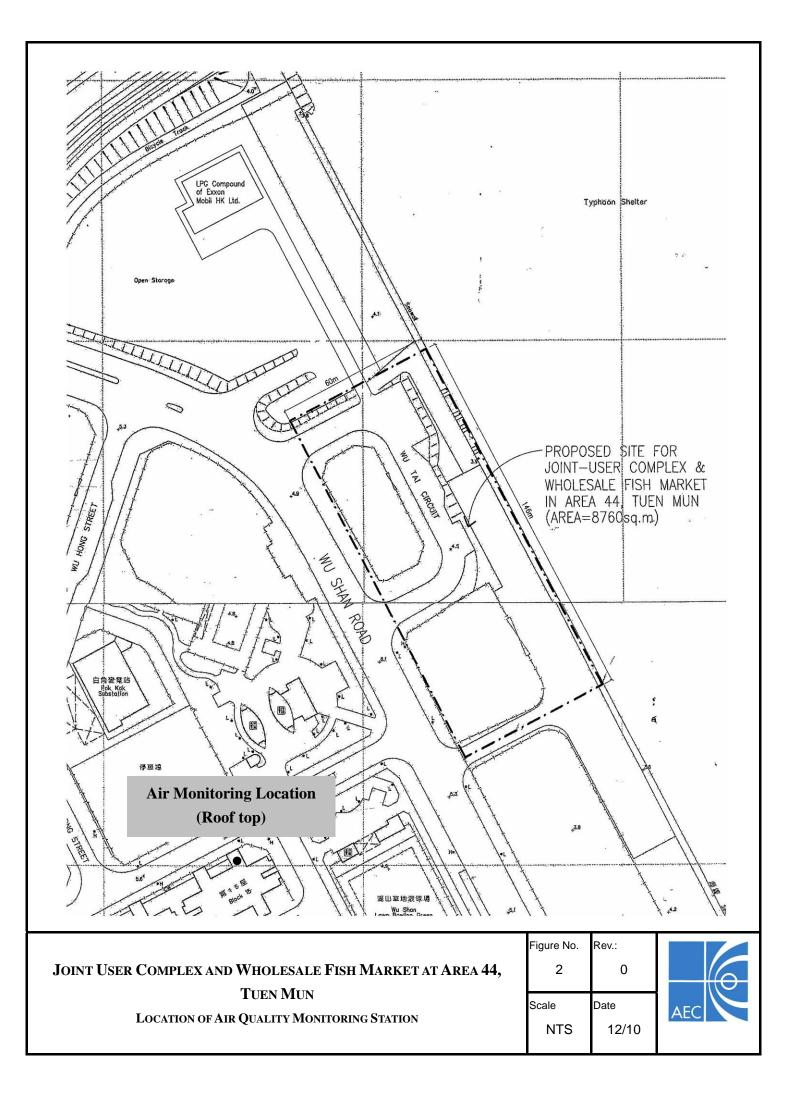
The average 1-hour TSP level is $101\mu g/m^3$ and average 24-hour TSP level is $67\mu g/m^3$. For impact noise monitoring, the average $L_{eq(30min)}$ is 60.9dB(A). All monitoring results complied with the relevant action and limit levels.

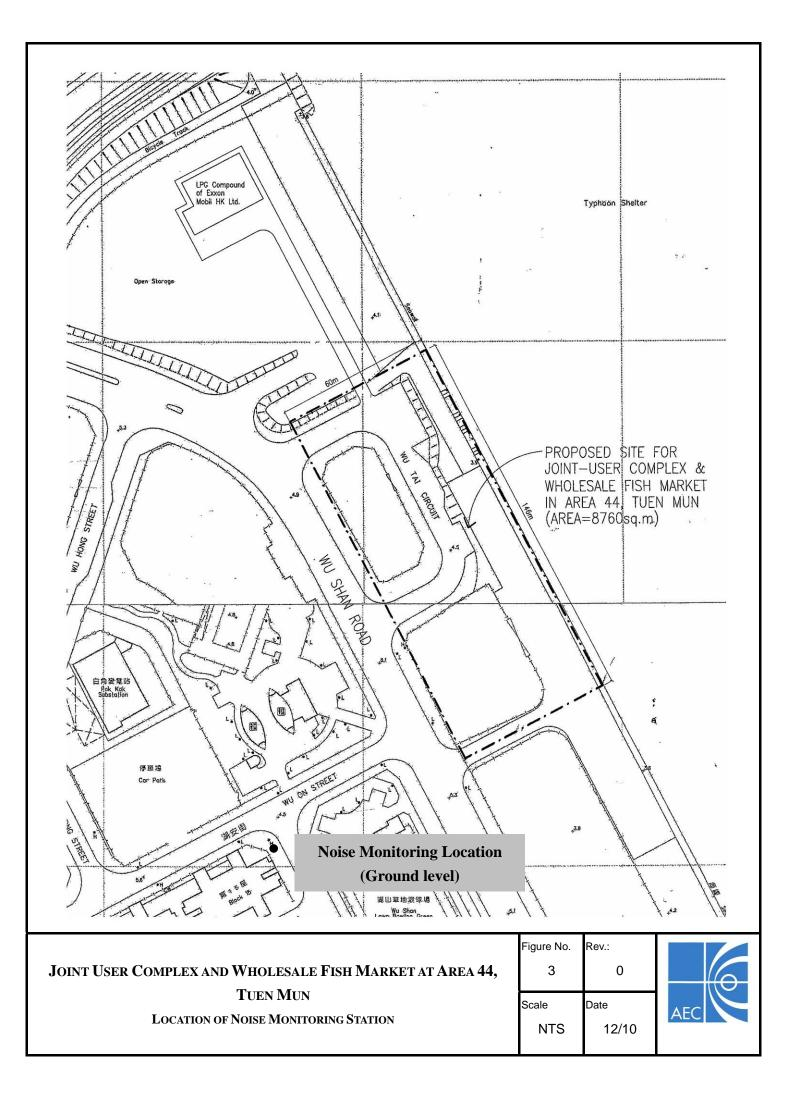
In this reporting period, there was no updated status from EPD regarding the use of powered mechanical equipment, for the purpose of carrying out construction work other than percussive piling in respect of which a construction noise permit was not in force on 16th May 2010 at Joint-User complex and Wholesale Fish Market in Area 44, Tuen Mun, New Territories.

No other complaint, inspection notice, notification of summons or prosecution was received.

Issue 1







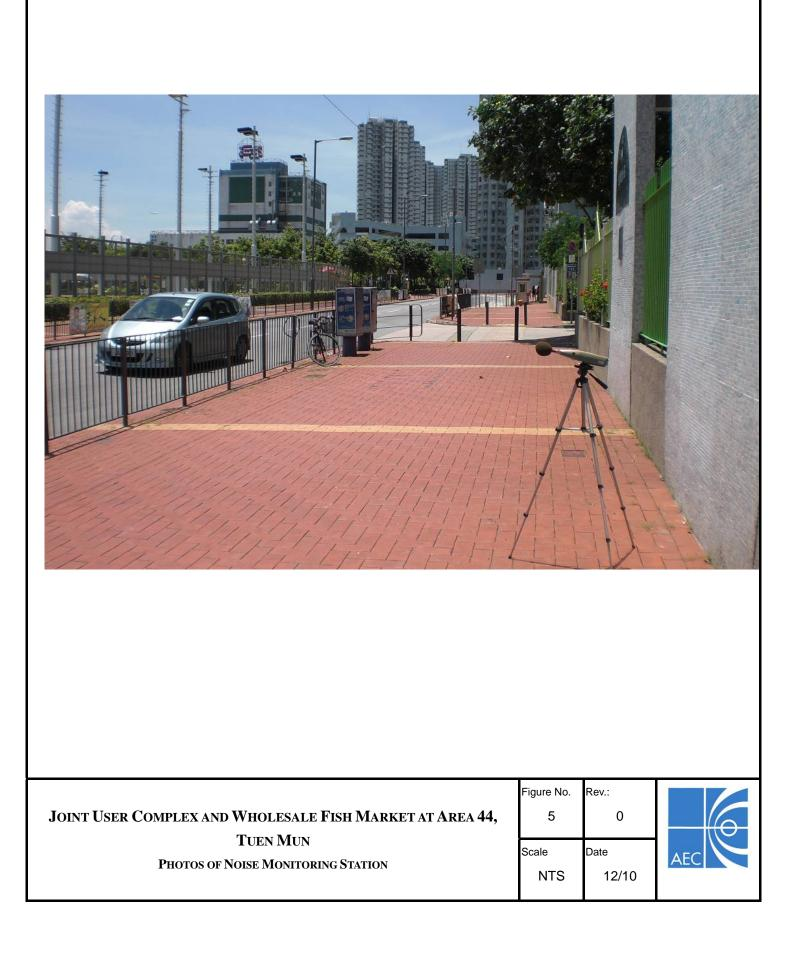


Roof top of Block 15, Yuet Wu Villa



High-Volume Dust Sampler

JOINT USER COMPLEX AND WHOLESALE FISH MARKET AT AREA 44,	Figure No. 4	Rev.: 0	6
TUEN MUN	Scale	Date	AEC
Photos of Air Quality Monitoring Station	NTS	12/10	



Appendix A Detail Schedule of Monitoring Programme Schedule for air and noise monitoring programme of Tuen Mun Wholesale Fish Market

Date	Start Time
2 nd November 2010	13:00
8 th November 2010	13:00
13 th November 2010	13:00
19 th November 2010	13:00
25 th November 2010	13:00

Monitoring schedule for the reporting month

Appendix B Calibration Record of High-Volume TSP Sampler

High-Volume TSP Sampler 5-Point Calibration Record

Location Calibrated by Date	: : :	AM1 K.T.Ho 5/09/2010
<u>Sampler</u> Model Serial Number	:	GMWS-2310 ACCU-VOL S/N 0890
Calibration Orfice and Sta Serial Number Service Date Slope (m) Intercept (b) Correlation Coefficient(r)	: : :	<u>alibration Relationship</u> 1785 10 May 2010 2.01637 -0.02316 0.99996
<u>Standard Condition</u> Pstd (hpa) Tstd (K) <u>Calibration Condition</u> Pa (hpa) Ta(K)	: : - :	1013 298.18 1008 301

Resi	stance Plate	dH [green liquid] (inch water)	Z	X=Qstd (cubic meter/min)	IC	Y
1	18 holes	10.2	3.165	1.581	62	61.4
2	13 holes	8.0	2.803	1.401	54	53.5
3	10 holes	6.4	2.507	1.255	47	46.6
4	7 holes	4.0	1.982	0.994	35	34.7
5	5 holes	2.5	1.567	0.789	26	25.8

Sampler Calibration Relationship

Slope(m):<u>45.249</u> Intercept(b): <u>-10.088</u>

Correlation Coefficient(r): 0.9999

Checked by: Magnum Fan

Date: 06/09/2010

High-Volume TSP Sampler 5-Point Calibration Record

Location Calibrated by Date	: : :	AM1 K.T.Ho 5/11/2010
<u>Sampler</u> Model Serial Number	:	GMWS-2310 ACCU-VOL S/N 0890
Calibration Orfice and Sta Serial Number	ndard Ca :	<u>ulibration Relationship</u> 1785
Service Date Slope (m)	:	10 May 2010 2.01637
Intercept (b) Correlation Coefficient(r)	:	-0.02316 0.99996
<u>Standard Condition</u> Pstd (hpa) Tstd (K)	:	1013 298.18
Calibration Condition Pa (hpa) Ta(K)	- : :	1015 297

Resi	stance Plate	dH [green liquid] (inch water)	Z	X=Qstd (cubic meter/min)	IC	Y
1	18 holes	9.8	3.150	1.574	60	60.4
2	13 holes	7.6	2.774	1.387	52	52.3
3	10 holes	6.0	2.465	1.234	45	45.3
4	7 holes	3.6	1.909	0.958	33	33.2
5	5 holes	2.1	1.458	0.735	24	24.2

Sampler Calibration Relationship

Slope(m):<u>43.414</u> Intercept(b): <u>-8.057</u>

Correlation Coefficient(r): 0.9998

Checked by: Magnum Fan

Date: 15/11/2010

Appendix C Calibration Certification of the Sound Level Meter and Calibrator



Certificate No.: C103778

Certificate of Calibration

This is to certify that the equipment

Description : Sound Level Meter Manufacturer : Rion Model No. : NL-31 Serial No. : 00320533

has been calibrated for the specific items and ranges. The results are shown in the Calibration Report No. C103778.

The equipment is supplied by

Co. Name : Envirotech Services Co.

Address : Shop 6, G/F., Casio Mansion, 209 Shaukeiwan Road, Hong Kong


Date of Issue: 13 July 2010

Certified by : K Lee

The test equipment used for calibration are traceable to the National Standards as specified in this report. This report shall not be reproduced except in full and with prior written approval from this laboratory.

Calibration and Testing Laboratory of Sun Creation Engineering Limited

c/o 4/F, Tsing Shan Wan Exchange Building, 1 Hing On Lane, Tuen Mun, New Territories, Hong Kong Tel: 2927 2606 E-mail: callab@suncreation.com Website: www.suncreation.com Fax: 2744 8986



Certificate No.: C103765

Certificate of Calibration

This is to certify that the equipment

Description : Sound Level Calibrator Manufacturer : Rion Model No. : NC-73 Serial No. : 10997142

has been calibrated for the specific items and ranges. The results are shown in the Calibration Report No. C103765.

The equipment is supplied by

Co. Name : Envirotech Services Co.

Address : Shop 6, G/F., Casio Mansion, 209 Shaukeiwan Road, Hong Kong

Date of Issue: 13 July 2010

Certified by : K C/Lee

The test equipment used for calibration are traceable to the National Standards as specified in this report. This report shall not be reproduced except in full and with prior written approval from this laboratory.

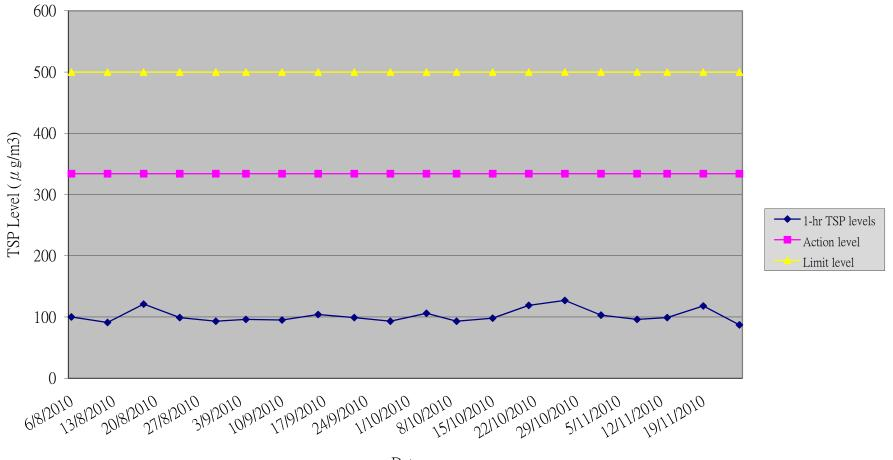
Calibration and Testing Laboratory of Sun Creation Engineering Limited

c/o 4/F, Tsing Shan Wan Exchange Building, 1 Hing On Lane, Tuen Mun, New Territories, Hong Kong Tel: 2927 2606 Fax: 2744 8986 E-mail: callab@suncreation.com Website: www.sur E-mail: callab@suncreation.com Website: www.suncreation.com Appendix D Summary and Graphical Plot of 1-Hour TSP Monitoring Record

Impact Monitoring for Fish Market Project in Tuen Mun Air Quality Monitoring: 1-hour TSP Month: November 2010

Date	Time	1-hr TSP (μg/m3)	Average
	13:00 - 14:00	110	
2-Nov-10	14:00 - 15:00	119	103
	15:00 - 16:00	81	
	13:00 - 14:00	92	
8-Nov-10	14:00 - 15:00	102	96
	15:00 - 16:00	95	
	13:00 - 14:00	113	
13-Nov-10	14:00 - 15:00	95	99
	15:00 - 16:00	89	
	13:00 - 14:00	116	
19-Nov-10	14:00 - 15:00	119	118
	15:00 - 16:00	120	
	13:00 - 14:00	83	
25-Nov-10	14:00 - 15:00	96	87
	15:00 - 16:00	81	

1-hr TSP Levels

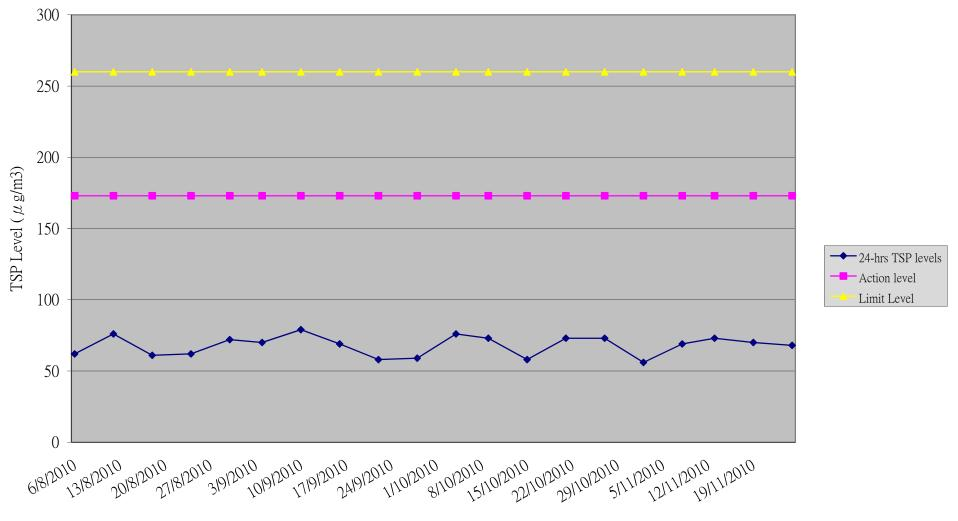


Date

Appendix E Summary and Graphical Plot of 24-Hour TSP Monitoring Record Impact Monitoring for Fish Market Project in Tuen Mun Air Quality Monitoring: 24-Hour TSP Month: November 2010

Date	Start time	24-hr TSP ($\mu g/m^3$)
2-Nov-10	16:00	56
8-Nov-10	16:00	69
13-Nov-10	16:00	73
19-Nov-10	16:00	70
25-Nov-10	16:00	68
Average		67

24-hour TSP Levels



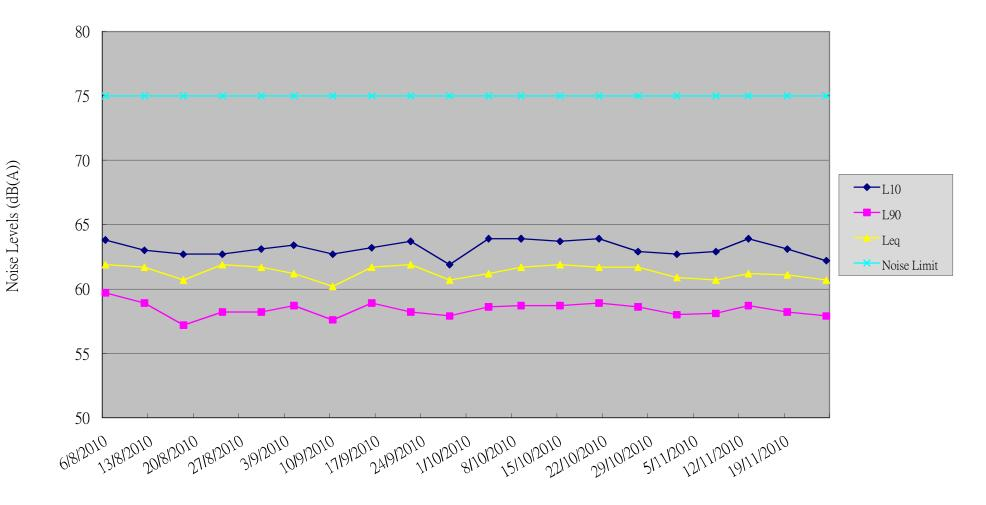
Date

Appendix F Summary and Graphical Plot of Noise Monitoring Record

Impact Monitoring for Fish Market Project in Tuen Mun Noise Monitoring Month: November 2010

Date	Time	L10(30mins) (dB(A))	L90(30mins) (dB(A))	Leq(30mins) (dB(A))
2-Nov-10	13:10 - 13:40	62.7	58.0	60.9
8-Nov-10	13:10 - 13:40	62.9	58.1	60.7
13-Nov-10	13:10 - 13:40	63.9	58.7	61.2
19-Nov-10	13:10 - 13:40	63.1	58.2	61.1
25-Nov-10	13:10 - 13:40	62.2	57.9	60.7
Average		63.0	58.2	60.9

Noise Monitoring Record

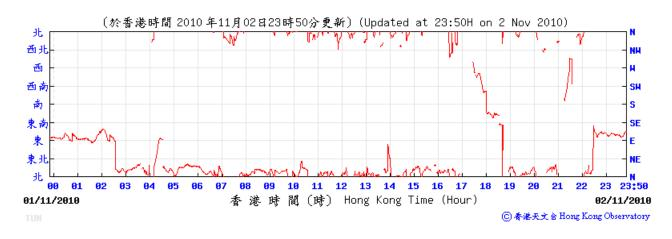


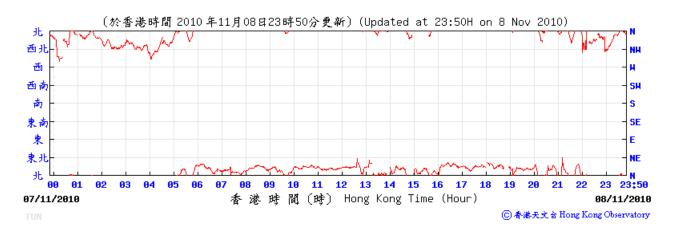
Date

Appendix G Wind Record from Hong Kong Observatory

Wind Direction at Hong Kong Observatory Tuen Mun Automatic Weather Station

2/11/2010



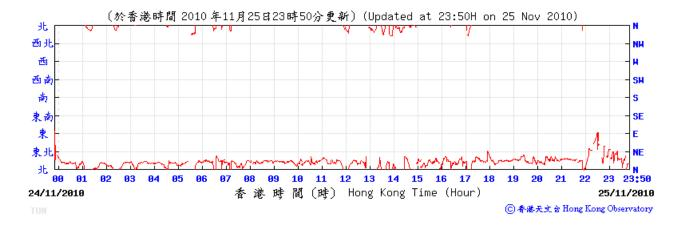


```
13/11/2010
```



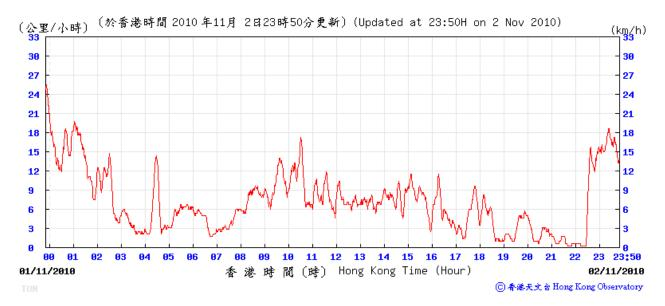
19/11/2010

Maintenance



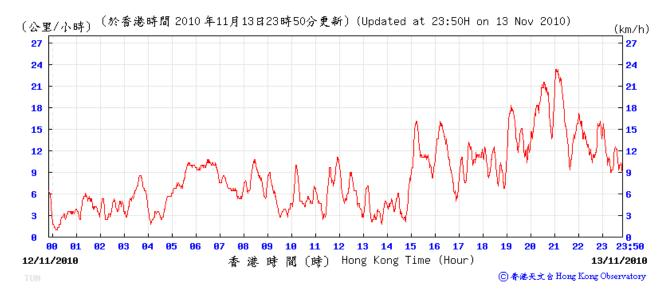
Wind Speed at Hong Kong Observatory Tuen Mun Automatic Weather Station

2/11/2010



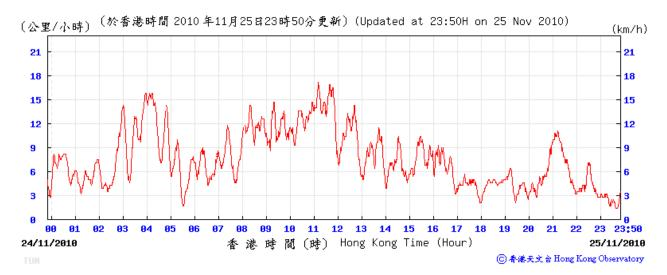






19/11/2010

Maintenance



Appendix H Mitigation Measures Implementation Schedule for Construction Stage

Ref.	&A Ref. Section	Environmental Protection Measures	Status
4.7	2.0	 Air Quality Hoarding of not less than 2.4m high shall be provided along the site boundary section adjoins a road, street, service land or other area accessible to the public Spray water to where excavation to be taken place immediately prior to, during and after excavation Any stockpile of dusty material shall be either: (a) covered entirely by impervious sheeting; (b) placed in an area sheltered on the top and the three sides; or (c) sprayed with water or a dust suppression chemical so as to maintain the entire surface wet Cement bags or any other dusty materials collected during the work should be disposed of in totally enclosed containers All dusty materials should be sprayed with water immediately prior to any loading, unloading or transfer operation so as to minimise the dusty materials wet Any dusty material remaining after a stockpile of cement or other materials is removed should be wetted and removed from the surface of roads Where a vehicle leaving the construction site is carrying a load of dusty materials, the load shall be covered entirely by clean impervious sheeting to ensure that the dusty materials do not leak from the vehicle Conveyor belts shall be fitted with windboards, and conveyor transfer points and hopper discharge areas shall be enclosed and fitted with belt cleaners Skip hoist for the transport of construction wastes should be properly enclosed Vehicle washing facilities including a high pressure water jet shall be provided at the designated vehicle exit point and every vehicle immediately before leaving the construction site shall be washed to remove any dusty materials from its body and wheels Every main haul road, vehicle washing areas and the section of road between the washing facilities and the exit point shall be paved with concrete, bituminous materials, hardcore or metal plates and kept clear of dusty materials or sprayed with water so as to maintain the entire road sur	^ ^ ^ ^ ^ ^ N/A N/A ^ N/A

Compliance of mitigation measure;N/A Not Applicable at this stage; Remarks:

X Non-compliance of mitigation measure;
* Not satisfactory but rectified by the contractor.

EIA Ref. Section	EM&A Ref. Section	Environmental Protection Measures	Status
5.7	3.7	Noise	
		Use quiet construction equipment	^
		• Use silencers / mufflers, noise barriers / enclosure where practicable	^
		• The Contractor is required to determine the number and type of construction equipment taking into account the use of quiet	
		plant while devising a feasible work programme	۸ ۸
		 Only well-maintained plant shall be operated on-site and all equipment shall be routinely checked Turn off or throttle down idle plant 	^
		 Turn off or throttle down idle plant Plants known to emit noise strongly shall be oriented away from NSRs 	^
		 Mobile plants shall be sited as far away from NSRs as possible 	Λ
		 Stockpiles and other structures shall be effectively utilised as practicable to screen noise from on-site construction activities 	Λ
		 Obtain valid noise permits for construction work during restricted hours 	^
6.7	4.1	Water Quality	
0.7	7.1	• Site shall be kept clean and tidy to avoid construction materials and waste being washed off from site	^
		• Works shall be planned to avoid rainy season so as to minimize the runoff and reduce the amount of soil that can be carried offsite	٨
		• Surface run-off from the construction site shall be directed to silt traps or sedimentation basin before reuse or discharge with help of channels, earth bunds or sand bag barriers for suspended solids removal prior to its being discharged to storm water drain. Silt trap design shall conform to the guidelines laid down in Appendix A1 of ProPECC PN 1/94	٨
		 Wastewater likely to be contaminated with oil or grease should be passed through an oil separator or grease trap before entering the site drainage system 	
		 Hoarding gaps should be tightly sealed to avoid the seepage of wastewater to the nullah and outside the site 	^ ^
		 Perimeter channels shall be provide at site boundaries, where necessary, to intercept storm-water runoff from outside the site 	
		 Silt traps, sedimentation basins, channels and manholes shall be regularly cleaned to remove the deposited silt and grit 	N/A
		 Temporarily exposed slope surfaces and construction material stockpiles shall be covered with tarpaulin or similar fabric to 	
		prevent erosion	Λ
		• Wastewater generated from bored-piling shall be re-circulated after sedimentation as practicable. The final discharge of the	
		wastewater shall be via silt removal facilities.	^
		• All fuel tanks and chemical storage areas shall be surrounded by bunds with a capacity equal to 110% of the storage capacity	

Compliance of mitigation measure;N/A Not Applicable at this stage; Remarks:

X Non-compliance of mitigation measure;
* Not satisfactory but rectified by the contractor.

EIA Ref. Section	EM&A Ref. Section	Environmental Protection Measures	Status
		of the largest tank to prevent spilled oil, fuel and chemicals from reaching the receiving waters	٨
		Obtain valid discharge license for construction site discharges	۸
		Chemical toilets shall be provided on site	۸
		Monitor the quality of water discharge to ensure compliance of the license condition	۸
		• Surface drainage channels of operational areas shall be easily cleaned and connected to foul sewerage	۸
7.2	5.1	Waste Management	
1.2	5.1	• Reuse of excavated soils for back-filling and landscaping purposes	^
		• All reusable and recyclable waste materials shall be segregated and stored in different containers, skips or stockpiled	^
		• Separate the inert and non-inert portions of construction material for disposal of public fill and landfill respectively	۸
		• Employ approved licensed waste collectors to collect the inert construction materials to be disposed of at public fill	^
		• Provide a temporary storage areas for storing and stockpiling reusable and recyclable materials.	^
		• Contractor should register as chemical waste producer should chemical waste is produced.	^
		• Licensed waste collectors shall be employed for collecting chemical wastes for disposal.	^
		• Handling and Disposal of chemical waste shall be in accordance with the Code of Practice on the Practice on the Packaging, Labelling and Storage of Chemical Wastes issued under the Waste Disposal Ordinance	^
		• Quantities of waste materials generated on site and disposal record (e.g. trip ticket) shall be kept on site for inspection	٨
		• A Waste Management Plan (WMP) shall be prepared to set out waste handling and disposal strategy and submitted for the	
		architect's approval	۸
		Material being temporary used for construction shall be recyclable as possible	^
		• Design and provide an area within the construction site to allow on-site sorting and segregation of waste materials	^
		• Training shall be provided to site staff on waste minimisation practices including waste reduction, reuse and recycling	^
		Disposal of C&D material shall be monitored by Trip-Ticket System	^
		• In order to minimize the amount of waste disposal, durable and reusable containers should be used, where practicable, instead of plastic bags	^

- Compliance of mitigation measure;N/A Not Applicable at this stage; Remarks:

X Non-compliance of mitigation measure;
* Not satisfactory but rectified by the contractor.

8.7	6.1	Hazard to Life	
017	0.1	 Cranes shall be located away from the LPG compound and its access as far as possible 	^
		• Before excavation work is undertaken, the gas company should be contacted to obtain information (drawings, plans) of all gas	
		pipes in the vicinity of the site. Suitable pipe locating devices must be used to locate underground pipes. Hand dug trial holes	
		must then be used to confirm the position of underground pipes. Excavation must be carried out with extreme care following	^
		any advice given by the Gas Authority or Gas Company.	
		• Sufficient guidance shall be given to all workers before carrying out excavation in the vicinity of pipelines	^
		• Manually operated warning siren shall be installed to instruct people to take timely shelter	^
		• Fire drill exercises shall be organized for the users of the WFM.	^

Compliance of mitigation measure;N/A Not Applicable at this stage; Remarks:

X Non-compliance of mitigation measure;
* Not satisfactory but rectified by the contractor.

As updated on 7 December 2010