Room 723 & 725, 7/F, Block B, Profit Industrial Building,

: (852)-24508238 1-15 Kwai Fung Crescent, Kwai Fong, : (852)-24508032 Fax Hong Kong.. Email : mcl@fugro.com.hk



MONTHLY EM&A REPORT

May 2016

Client Civil Engineering and Development

Department, HKSAR

Contract No. KLN/2015/07

Contract Name: Environmental Monitoring Works for

Contract KL/2014/03 - Kai Tak Development - Stage 3 Infrastructure Works for Developments at the Southern Part of the Former Runway

0405/15/ED/0472A Report No.

EP-337/2009 New Distributor Roads Serving the Planned Kai Tak

Development Area

EP-339/2009/A Decommissioning of the Remaining Parts (Ex-GFS

Building, Radar Station and Hong Kong Aviation Club)

of the former Kai Tak Airport

EP-451/2013 Trunk Road T2

Prepared by Alfred Y. S. Lam

Reviewed by Cyrus C. Y. Lai

Certified by Colin K. L. Yung

> **Environmental Team Leader** MateriaLab Consultants Limit



Ref.: CEDKTDS3EM00 0 0079L.16

10 June 2016

By Post and Email

Hyder-Meinhardt Joint Venture 20/F., AXA Tower, Landmark East, 100 How Ming Street, Kwun Tong, Kowloon, Hong Kong

Attention: Mr. Wong W K, Chris

Dear Mr. Wong,

Re: Contract No. KL/2014/03 - Kai Tak Development - Stage 3 Infrastructure Works for Developments at the Southern Part of the Former Runway Monthly EM&A Report for May 2016

Reference is made to the Environmental Team's submission of the Monthly EM&A Report for May 2016 (Report No. 0405/15/ED/0472A) we received by e-mail on 10 June 2016.

Please be informed that we have no adverse comment on the captioned report. We hereby verify the captioned submission according to Condition 3.3 of EP-337/2009, Condition 3.3 of EP-339/2009/A and Condition 3.4 of EP-451/2013.

Thank you for your attention. Please do not hesitate to contact us should you have any queries.

Yours sincerely, For and on behalf of Ramboll Environ Hong Kong Limited

F. C. Tsang

Independent Environmental Checker

C.C.

CEDD Attn.: Ms. Amy Chu

Fax: 2369 4980

ta fa Deof

MateriaLab Attn.: Mr. Colin K. L. Yung

Fax: 2450 8032

CRBC

Attn.: Mr. Arnold Chan

Fax: 2283 1689

Q:\Projects\CEDKTDS3EM00\02_Proj_Mgt\02_Corr\CEDKTDS3EM00_0_0079L.16.docx

Room 723 & 725, 7/F, Block B,

Profit Industrial Building, 1-15 Kwai Fung Crescent, Kwai Fong,

: (852)-24508238 Fax : (852)-24508032 Hong Kong.. Email : mcl@fugro.com.hk



TABLE OF CONTENTS

EXE(CUTIVE SUMMARY	- 1
1.	INTRODUCTION	1
2.	AIR QUALITY	5
3.	NOISE	10
4.	LANDSCAPE AND VISUAL	14
5.	WASTE MANAGEMENT	15
6.	SITE INSPECTION	16
7.	ENVIRONMENTAL COMPLAINT AND NON-COMPLIANCE	17
8.	IMPLEMENTATION STATUS OF ENVIRONMENTAL MITIGATION MEASURES	18
9.	FUTURE KEY ISSUES	19
10.	CONCLUSIONS	20

FIGURES

Figure 1 Project General Layout

Figure 2 Air and Noise Monitoring Locations

LIST OF APPENDICES

Construction Programme
Project Organization Chart
Action and Limit Levels for Air Quality and Noise
Calibration Certificates of Monitoring Equipment
Environmental Monitoring Schedules
Air Quality Monitoring Data
Noise Monitoring Data
Event Action Plans
Waste Flow Table
Environmental Mitigation Implementation Schedule (EMIS)
Weather and Meteorological Conditions during Reporting Month
Cumulative statistics on Environmental Complaints, Notifications of Summons
and Successful Prosecutions
Summary of Site Audit in the Reporting Month
Outstanding Issues and Deficiencies

Room 723 & 725, 7/F, Block B, Profit Industrial Building,

: (852)-24508238 1-15 Kwai Fung Crescent, Kwai Fong, : (852)-24508032 Hong Kong.. Email : mcl@fugro.com.hk



EXECUTIVE SUMMARY

- i. The Civil Engineering and Development Department HKSAR has appointed MateriaLab Consultants Limited (MCL) to undertake the Environmental Team services for the Project and implement the EM&A works.
- ii. This Monthly EM&A report presents the environmental monitoring and audit works for the period between 1 May 2016 and 31 May 2016. As informed by the Contractor, major activities in the reporting month were:
 - Carrying out ground investigation and pre-drilling;
 - Construction of guide walls and D-walls at Zone 1 & Zone 2;
 - Construction of H piles at Zone 1;
 - Demolition of foundation at Zone 4:
 - Demolition of guard house at Zone 4;
 - Construction of temporary drainage system at Zone 1:
 - Construction of subway B:
 - Construction of hoarding along Shing Fung Road, Shing Cheong Road & Cheung Yip Street:
 - Implementation of Temporary Traffic Arrangement (TTA) along Cheung Yip Street and Shing Cheong Road;
 - Erection of scaffolding at Radar Tower: and
 - Setting up waste water treatment system at Zone 4.

Breaches of the Action and Limit Levels

iii. No Action / Limit Level exceedance was recorded for 24-hr TSP and construction noise at KTD1a, KTD2a and KER1a in the reporting month.

Complaint, Notification of Summons and Successful Prosecution

iv. No environmental complaint and no notification of summons and successful prosecution were received in the reporting month.

Reporting Changes

v. There was no reporting change in the reporting month.

Future Key Issues

vi. The key issues to be considered in the coming reporting month include:

Potential environmental impacts arising from the above construction activities are mainly associated with construction dust, construction noise, water quality, waste management and landscape and visual impact.

Room 723 & 725, 7/F, Block B, Profit Industrial Building, 1-15 Kwai Fung Crescent, Kwai Fong,

: (852)-24508238 : (852)-24508032 Fax Hong Kong.. Email : mcl@fugro.com.hk



1. INTRODUCTION

1.1 **Background**

- The Kai Tak Development is located in the south-eastern part of Kowloon Peninsula of the HKSAR, comprising the apron and runway areas of the former Kai Tak Airport and existing waterfront areas at To Kwa Wan, Ma Tau Kok, Kowloon Bay, Kwun Tong and Cha Kwo Ling.
- 1.1.2 Contract No. KL/2014/03 is the works package to construct an approximately 420m long supporting underground structure (SUS) underneath Shing Cheong Road and Cheung Yip Street. The EM&A programme under this Contract is governed by three EPs (EP-337/2009, EP-339/2009/A and EP-451/2013) and two EM&A Manuals (AEIAR-130/2009 and AEIAR-174/2013). The Works to be executed under this Contract and corresponding EPs include but not be limited to the following main items:

EP-451/2013 - Trunk Road T2

Construction of approximately 420m long supporting underground structure (SUS) (i) including diaphragm walls, barrettes, piled foundation, top and bottom slabs, end wall and adits underneath Shing Cheong Road and Cheung Yip Street;

EP-337/2009 - New Distributor Roads Serving the Planned Kai Tak Development

- Widening and re-alignment of Cheung Yip Street of approximately 330m long and associated footpaths:
- Demolition, reconstruction and widening of Shing Cheong Road of approximately 410m (iii) long and associated footpaths;
- Construction of drainage outfall and modification of existing seawall; (iv)
- Construction of ancillary works including surface drainage, sewerage, water, fire (v) fighting, street lighting, street furniture, road marking, road signage, utilities and services, irrigation and landscape works.

EP-339/2009/A - Decommissioning of the Remaining Parts (Ex-GFS Building, Radar Station and Hong Kong Aviation Club) of the former Kai Tak Airport

(vi) Demolition of RADAR Tower and guard house;

Other works not covered by any EP

- Construction of two subways between Phase II of New Acute Hospital (Site A) and Hong Kong Children's Hospital (Site C), and between Phase I of New Acute Hospital (Site B) and Site C;
- (viii) Construction of District Cooling System (DCS) along Cheung Yip Street and Shing Cheong Road
- The location and boundary of the site is shown in **Figure 1**.
- This Monthly EM&A report is required under EP-337/2009 Condition 3.3, EP-339/2009/A Condition 3.3 and EP-451/2013 Condition 3.4. It is to report the results and findings of the EM&A programme required in the EM&A Manuals.
- This is the third monthly EM&A Report which summaries the impact monitoring results and audit findings for the Project within the period between 1 May 2016 and 31 May 2016.

Room 723 & 725, 7/F, Block B, Profit Industrial Building, 1-15 Kwai Fung Crescent, Kwai Fong,

: (852)-24508238 : (852)-24508032 Hong Kong.. Email : mcl@fugro.com.hk



1.2 **Project Organization**

- The project proponent was the Civil Engineering and Development Department, HKSAR 1.2.1 (CEDD). Hyder Meinhardt Joint Venture (HMJV) was commissioned by CEDD as the Engineer for the Project. Ramboll Environ Hong Kong Limited was commissioned as the Independent Environmental Checker (IEC). China Road and Bridge Corporation (Hong Kong) (CRBC) was appointed as the main contractor for the construction works under the contract KL/2014/03. MateriaLab Consultants Limited (MCL) was appointed as the Environmental Team (ET) by CEDD to implement the EM&A programme for the Project.
- 1.2.2 The organization structure is shown in Appendix B. The key personnel contact names and numbers for the Project are summarized in **Table 1.1**.

Table 1.1 Contact Information of Key Personnel

Tuble 1.1 Contact information of Rey 1 croomics				
Party	Position	Name	Telephone	Fax
Project Proponent (CEDD)	Co-ordinator	Ms. Amy Chu	3106 3172	2369 4980
Engineer's Representative (HMJV)	Chief Resident Engineer	Mr. W. K., Chris Wong	2911 2233	2805 5028
IEC (Ramboll Environ Hong Kong Limited)	Independent Environmental Checker	Mr. F. C. Tsang	3465 2888	3465 2899
Main Contractor (CRBC)	Site Agent	Mr. Chan See Wai, Arnold	9380 4110	2283 1689
Main Contractor (CRBC)	Environmental Officer	Mr. Wong Tan Tat	9492 5918	2283 1689
ET (MCL)	Environmental Team Leader	Mr. Colin Yung	3565 4114	3565 4160

1.3 **Construction Programme and Activities**

- The construction of the Project commenced in February 2016 and is expected to complete in 2020. The construction programme is shown in **Appendix A**.
- 1.3.2 A summary of the major construction activities undertaken in the reporting month were:
 - Carrying out ground investigation and pre-drilling;
 - Construction of guide walls and D-walls at Zone 1 & Zone 2;
 - Construction of H piles at Zone 1;
 - Demolition of foundation at Zone 4;
 - Demolition of guard house at Zone 4;
 - Construction of temporary drainage system at Zone 1:
 - Construction of subway B;
 - Construction of hoarding along Shing Fung Road, Shing Cheong Road & Cheung Yip Street;
 - Implementation of Temporary Traffic Arrangement (TTA) along Cheung Yip Street and Shing Cheong Road;
 - Erection of scaffolding at Radar Tower; and
 - Setting up waste water treatment system at Zone 4.

Room 723 & 725, 7/F, Block B, Profit Industrial Building, 1-15 Kwai Fung Crescent, Kwai Fong,

: (852)-24508238 : (852)-24508032 Hong Kong. Email : mcl@fugro.com.hk



1.4 Inter-relationship with the environmental protection/ mitigation measures with the construction programme

- According to the construction activities in the construction programme mentioned in Section 1.4.1 1.3.2, the following environmental protection/ mitigation measures including Air Quality Impact, Construction Noise Impact, Water Quality Impact, Chemical and Waste Management, Landscape and Visual Impact shall be implemented:
 - Sufficient watering of the works site with the active dust emitting activities;
 - Limitation of the speed for vehicles on unpaved site roads;
 - Properly cover or enclosure of the stockpiles and dusty materials;
 - Good site practices on loading dusty materials;
 - Providing sufficient vehicles washing facilities at every vehicle exit point;
 - Good maintenance to the plant and equipment;
 - Use of guieter plant and Quality Powered Mechanical Equipment (QPME);
 - Use of acoustic fabric and noise barrier;
 - Using the approved Non-road Mobile Machineries (NRMMs);
 - Proper storage and handling of chemical:
 - Appropriate desilting, oil interceptors or sedimentation devices provided on site for treatment before discharge;
 - Onsite waste sorting and implementation of trip ticket system;
 - Training of the site personnel in proper waste management and chemical waste handling procedures;
 - Proper storage of the construction materials:
 - Erection of decorative screen hoarding:
 - Strictly following the Environmental Permits and Licenses:
 - Provide sufficient mitigation measures as recommended in Approved EIA Reports

Room 723 & 725, 7/F, Block B, Profit Industrial Building,

: (852)-24508238 1-15 Kwai Fung Crescent, Kwai Fong, : (852)-24508032 Hong Kong.. Email : mcl@fugro.com.hk



1.5 Status of Environmental Licences, Notifications and Permits

A summary of the relevant environmental licenses, permits and/or notifications on 1.5.1 environmental protection for this Contract is presented in Table 1.2.

Relevant Environmental Licenses. Permits and/or Notifications Table 1.2

Table 1.2 Relevant Environmental Licenses, 1 en into and/or Notifications					
Environmental License / Permit / Notification	Reference Number	Valid From	Valid Till		
Environmental Permit	EP-337/2009 EP-339/2009/A EP-451/2013	23 April 2009 18 June 2009 19 September 2009	Not Applicable Not Applicable Not Applicable		
Notification pursuant to Air Pollution (Construction Dust) Regulation	395601	16 November 2015	Not Applicable		
Billing Account for Waste Disposal	A/C No.: 7023814	30 November 2015	Not Applicable		
Construction Noise Permit	GW-RE0070-16	11 February 2016	7 May 2016		
Construction Noise Permit	GW-RE0354-16	18 April 2016	17 October 2016		
Construction Noise Permit	PP-RE0013-16	16 May 2016	15 November 2016		
Wastewater Discharge License	WT00023125-2015	6 January 2016	31 January 2021		
Chemical Waste Producer License	5213-247-C1232-12	23 November 2015	Not Applicable		

Room 723 & 725, 7/F, Block B, Profit Industrial Building,

: (852)-24508238 1-15 Kwai Fung Crescent, Kwai Fong, : (852)-24508032 Fax Hong Kong.. Email : mcl@fugro.com.hk



2. **AIR QUALITY**

2.1 **Monitoring Requirement**

In accordance with the approved EM&A Manuals, 24-hour Total Suspended Particulates (TSP) level at the designated air quality monitoring station is required. Impact 24-hour TSP monitoring should be carried out at least once every 6 days. In case of complaints, 1-hour TSP monitoring should be carried out at least 3 times per 6 days when the highest dust impacts are likely to occur. The Action and Limit Levels of the air quality monitoring are given in Appendix C.

2.2 **Monitoring Equipment**

The 24-hour TSP air quality monitoring was performed using High Volume Air Samplers (HVS) located at each of the designated monitoring station. Portable TSP Monitors would be used in case of complaints for 1-hour TSP monitoring.

Table 2.1 summarizes the equipment used in air quality monitoring.

Table 2.1 Air Quality Monitoring Equipment

Item	Brand	Model Model	Equipment	Serial Number
1		TE-5170 (TSP)	High Volume Sampler	
		TE-300-310X	- Mass Flow Controller	2037
	Tisch	TE-5005X	- Blower Motor Assembly	3482
		TE-5007X	- Mechanical Timer	4488
		TE-5009X	- Continuous Flow Recorder	4371
2		TE-5170 (TSP)	High Volume Sampler	
		TE-300-310X	- Mass Flow Controller	2364
	Tisch	TE-5005X	- Blower Motor Assembly	3478
	TE-5007X		- Mechanical Timer	4492
		TE-5009X	- Continuous Flow Recorder	4377
3	TE-5170 (TSP)		High Volume Sampler	
		TE-300-310X	- Mass Flow Controller	2618
	Tisch	TE-5005X	- Blower Motor Assembly	3838
		G3031	- Mechanical Timer	2251
		G1051	- Continuous Flow Recorder	2307
4	Tioch	TE 5005A	LIVC Complex Colibrator	0438320 / 2154
	Tisch	TE-5025A	HVS Sampler Calibrator	0428320 / 2456
5	*Sibata	Model LD-3B	Sibata Portable TSP Monitors	NA

Note:

No complaint of air quality was received. Therefore, no impact 1-hour TSP monitoring was conducted.

2.3 **Monitoring Methodology**

2.3.1 24-hour TSP air quality monitoring

HVS Installation

The following guidelines were adopted during the installation of HVS:

- Sufficient support is provided to secure the samplers against gusty wind.
- No two samplers are placed less than 2 meters apart.

Room 723 & 725, 7/F, Block B, Profit Industrial Building, 1-15 Kwai Fung Crescent, Kwai Fong,

: (852)-24508238 Fax : (852)-24508032 Email : mcl@fugro.com.hk



- The distance between the sampler and an obstacle, such as buildings, is at least twice the height that the obstacle protrudes above the sampler.
- A minimum of 2 meters of separation from walls, parapets and penthouses is required for rooftop samples.
- A minimum of 2 meters separation from any supporting structure, measured horizontally is required.
- No furnaces or incineration flues are nearby.
- Airflow around the samplers is unrestricted.
- The samplers are more than 20 meters from the drip line.
- Any wire fence and gate, to protect the sampler, should not cause any obstruction during monitoring.

Filters Preparation

Fiberglass filters (provided by the HOKLAS accredited laboratory) shall be used (Note: these filters have a collection efficiency of larger than 99% for particles of 0.3 µm diameter). A HOKLAS accredited laboratory (ALS Technichem (HK) Pty Ltd.) is responsible for the preparation of 24-hr conditioned and pre-weighed filter papers for monitoring team.

All filters are equilibrated in the conditioning environment for 24 hours before weighing. The conditioning environment temperature is around 25°C and not variable by more than ±3°C; the relative humidity (RH) is < 50% and not variable by more than ±5%. A convenient working RH is 40%.

Operating / Analytical Procedures

Operating / analytical procedures for the air quality monitoring are highlighted as follows:

- Prior to the commencement of the dust sampling, the flow rate of the HVS are properly set (between 1.1 m³/min. and 1.4 m³/min.) in accordance with the manufacturer's instruction to within the range recommended in USEPA Standard Title 40, CFR Part 50. The flow rate shall be indicated on the flow rate chart.
- The power supply shall be checked to ensure the samplers worked properly.
- On sampling, the samplers shall be operated for 5 minutes to establish thermal equilibrium before placing any filter media at the designated air quality monitoring station.
- The filter holding frame is then removed by loosening the four nuts and carefully a weighted and conditioned filter is centered with the stamped number upwards, on a supporting screen.
- The filter shall be aligned on the screen so that the gasket formed an airtight seal on the outer edges of the filter. Then the filter holding frame is tightened to the filter holder with swing bolts. The applied pressure should be sufficient to avoid air leakage at the edges.
- The shelter lid shall be closed and secured with the aluminum strip.
- The timer is then programmed. Information shall be recorded on the record sheet, which included the starting time, the weather condition and the filter number (the initial weight of the filter paper can be found out by using the filter number).
- After sampling, the filter shall be removed and sent to laboratory for weighing. The elapsed time is also recorded.
- Before weighing, all filters are equilibrated in a conditioning environment for 24 hours. The conditioning environment temperature should be between 25°C and 30°C and not vary by more than ±3°C; the relative humidity (RH) should be < 50% and not vary by more than ±5%. A convenient working RH is 40%. Weighing results are returned to MCL for further analysis of TSP concentrations collected by each filter.

Room 723 & 725, 7/F, Block B, Profit Industrial Building, 1-15 Kwai Fung Crescent, Kwai Fong,

: (852)-24508238 : (852)-24508032 Hong Kong.. Email : mcl@fugro.com.hk



2.3.2 1-hour TSP air quality monitoring

Operating / Analytical Procedures

The measuring procedures of the 1-hr dust meter are in accordance with the Manufacturer's instruction Manual as follows:

- Pull up the air sampling inlet cover
- Change the Mode 0 to BG once
- Push Start/Stop switch once
- Turn the knob to SENSI.ADJ and press it
- Push Start/Stop switch once
- Return the knob to the position MEASURE slowly
- Push the timer set switch to set measuring time
- Remove the cap and make a measurement

2.4 Maintenance / Calibration

24-hour TSP air quality monitoring

The following maintenance / calibration are required for the HVS:

- The high volume motors and their accessories are properly maintained. Appropriate maintenance such as routine motor brushes replacement and electrical wiring checking are made to ensure that the equipments and necessary power supply are in good working condition.
- All HVS shall be calibrated (five point calibration) using Calibration Kit upon installation and thereafter in every 3 months.
- A copy of the calibration certificates for the HVS and calibrator are provided in **Appendix** D.

2.4.2 1-hour TSP air quality monitoring

The portable TSP monitor should be calibrated at 1 year intervals

2.5 **Monitoring Locations**

- According to the EM&A Manual, three air quality monitoring locations, namely KTD1, KTD2 and KER1, are covered by this Contract within the South Apron Area of Former Kai Tak Airport. The other two air quality monitoring locations, which are identified in Cha Kwo Ling area, are farther than 500m away from the site boundary and thus not covered by this Contract. The monitoring works in Cha Kwo Ling area are covered by other Contract(s) respectively.
- 2.5.2 According to the approved alternative baseline air quality and noise monitoring locations (EPD reference: EP2/K19/A/21 Pt.5), the original monitoring locations (KTD1, KTD2 and KER1) are proposed to be replaced by alternative monitoring locations (KTD1a, KTD2a and KER1a) for air quality monitoring, they are summarized in Table 2.2 and shown in Figure 2.

Room 723 & 725, 7/F, Block B, Profit Industrial Building,

: (852)-24508238 1-15 Kwai Fung Crescent, Kwai Fong, : (852)-24508032 Fax Hong Kong.. Email : mcl@fugro.com.hk



Table 2.2 **Location of Air Quality Monitoring Station**

Monitoring Station	Location
KTD1a	Centre of Excellence in Paediatrics (Children's Hospital)
KTD2a	G/IC Zone next to Kwun Tong Bypass (Future Hospital at Site 3C1)
KER1a	Site Boundary at Cheung Yip Street

2.6 **Results and Observations**

- 2.6.1 The schedule of air quality monitoring in reporting month is provided in **Appendix E**.
- 2.6.2 No Action / Limit Level exceedance was recorded for 24-hr TSP at KTD1a, KTD2a and KER1a in the reporting month.
- 2.6.3 No complaint of air quality was received. Therefore, no impact 1-hour TSP monitoring was conducted in the reporting month.
- During the reporting month, major dust sources including loading and unloading of C&D wastes, vehicles movement were observed in the site. Non-project related construction activities at the nearby construction site and road traffic along Shing Cheong Road, Cheung Yip Street and the Kwun Tong By-pass were observed. The above factors may affect the monitoring results.
- 2.6.5 The weather conditions during the monitoring are provided in **Appendix K**.
- 2.6.6 The monitoring data of 24-hr TSP are summarized in Table 2.3. Detailed monitoring data are presented in Appendix F.

Summary of 24-hr TSP Monitoring Results Table 2.3

Parameter	Monitoring Station	Average (µg/m³)	Range (µg/ m³)	Action Level (µg/ m³)	Limit Level (µg/ m³)
24-hr TSP	KTD1a	64	47 – 106	177	
in μg/m ³	KTD2a	45	23 – 79	157	260
πι μg/πι	KER1a	85	47 – 110	172	

2.6.7 The Event and Action Plan for air quality is given in **Appendix H**.

2.7 Comparison of 24-hr TSP Monitoring Results with EIA Predictions

The monitoring data of 24-hr TSP was compared with the EIA predictions as summarized in 2.7.1 **Table 2.4.**

Room 723 & 725, 7/F, Block B, Profit Industrial Building,

: (852)-24508238 1-15 Kwai Fung Crescent, Kwai Fong, Fax : (852)-24508032 Hong Kong.. Email : mcl@fugro.com.hk



Table 2.4 Comparison of 24-hr TSP data with EIA predictions

Monitoring Receiver Reference		Predicted Maximum 24-hour TSP Concentration (µg/m³)	24-hour TSP concentration in May 2016 (µg/ m³)	Average 24-hour TSP concentration in May 2016 (μg/ m³)	
KTD1a	KTD3	126	47 – 106	64	
KTD2a	-	-	23 – 79	45	
KER1a	KTD6	169	47 – 110	85	

Note:

For KTD2a, there was no receiver reference in the EIA report, EIAR-174/2013. Predicted Maximum TSP Concentration extracted from Table 4.14 of EIA Report, EIAR-174/2013.

The 24-hour TSP monitoring results were well below the Predicted Maximum 24-hr TSP concentration in the approved Environmental Impact Assessment (EIA) Report and no Action / Limit Level exceedance was recorded in the reporting period.

Room 723 & 725, 7/F, Block B, Profit Industrial Building,

: (852)-24508238 1-15 Kwai Fung Crescent, Kwai Fong, : (852)-24508032 Fax Hong Kong.. Email : mcl@fugro.com.hk



3. **NOISE**

3.1 **Monitoring Requirement**

In accordance with the approved EM&A Manuals, Leg (30min) monitoring is conducted for at least once a week during the construction phase between 0700 and 1900 on normal weekdays at the designated monitoring locations.

3.2 **Monitoring Equipment**

The sound level meter used in noise monitoring will comply with the International Electrotechnical Commission Publication (IEC) 651:1979 (Type 1) and 804:1985 (Type 1) specifications as referred to in the Technical Memorandum issued under the Noise Control Ordinance (NCO).

Sound level calibrator will be used for the on-site calibration of the meter. This calibrator complies with the IEC Publication 942 (1988) Class 1 and ANSI S1.40 - 1984. Noise measurements were only accepted to be valid if the calibration levels from before and after the measurement agree to within 1.0dB.

Measurements shall be recorded to the nearest 0.1dB. This noise monitors are programmed to measure A-weighted equivalent continuous sound pressure level at 30-minute intervals between 0700 and 1900 on normal weekdays at least once a week when construction activities are underway.

Table 3.1 summarizes the noise monitoring equipment model being used for this project.

Table 3.1 Noise Monitoring Equipment

Table 3.1 Noise Monitoring Equipment					
Item	Brand	Model	Equipment	Serial Number	
1	Casella	CEL-63X Series	Integrating Sound Level Meter	2451028	
2	Casella	CEL-63X Series	Integrating Sound Level Meter	2451091	
3	Casella	CEL-63X Series	Integrating Sound Level Meter	3756084	
4	Casella	CEL-120/1	Calibrator	5230736	
5	Casella	CEL-120/1	Calibrator	5230758	
6	Casella	CEL-120/1	Calibrator	5230950	
7	Smart Sensor	AR816+	Wind Speed Anemometer	NA	

3.3 **Monitoring Parameters and Frequency**

Table 3.2 presents the noise monitoring parameters and frequencies.

Table 3.2 Monitoring Parameters and Frequencies of Noise Monitoring

able oil monitoring randimotors and risquenties or iteles monitoring				
Parameter	Frequency and Period			
LAeq (30min)	At each station at 0700-1900 hours on normal weekdays at a frequency			
L10 and L90 will be recorded for reference	of once a week			

Room 723 & 725, 7/F, Block B, Profit Industrial Building, 1-15 Kwai Fung Crescent, Kwai Fong,

: (852)-24508238 Fax : (852)-24508032 Hong Kong. Email : mcl@fugro.com.hk



3.4 **Monitoring Methodology**

The monitoring procedures are as follows:

- The monitoring station is set at a point 1m from the exterior of the sensitive receivers building façade and set at a position 1.2m above the ground.
- The battery condition is checked to ensure good functioning of the meter.
- Parameters such as frequency weighting, the time weighting and the measurement time are set as follows:

frequency weighting: A

time weighting: Fast

- measurement time: Weekly 30 minutes between 0700-1900 on normal weekdays
- Prior to and after noise measurement, the meter shall be calibrated using the calibrator for 94.0 dB at 1000 Hz. If the difference in the calibration level before and after measurement is more than 1.0 dB, the measurement will be considered invalid and repeat of noise measurement is required after re-calibration or repair of the equipment.
- Noise monitoring should be cancelled in the presence of fog, rain, and wind with a steady speed exceeding 5 m/s, or wind with gusts exceeding 10 m/s.
- Noise measurement should be paused during periods of high intrusive noise if possible and observation shall be recorded when intrusive noise is not avoided.
- At the end of the monitoring period, the Leg, L10 and L90 are recorded. In addition, site conditions and noise sources are recorded on a standard record sheet.

3.5 **Maintenance / Calibration**

Maintenance and Calibration procedures are as follows:

- The microphone head of the sound level meter and calibrator should be cleaned with a soft cloth at quarterly intervals.
- The sound level meter and calibrator should be calibrated annually by a HOKLAS laboratory.
- Relevant calibration certificates are provided in **Appendix D**.

3.6 **Monitoring Locations**

- According to the EM&A Manual, three noise monitoring locations, namely KTD1, KTD2 and KER1, are covered by this Contract within the South Apron Area of Former Kai Tak Airport. The other two noise quality monitoring locations, which are identified in Cha Kwo Ling area, are farther than 300m away from the site boundary and thus not covered by this Contract. The monitoring works in Cha Kwo Ling area are covered by other Contract(s) respectively.
- 3.6.2 According to the approved alternative baseline air quality and noise monitoring locations (EPD reference: EP2/K19/A/21 Pt.5), the original monitoring locations (KTD1, KTD2 and KER1) are proposed to be replaced by alternative monitoring locations (KTD1a, KTD2a and KER1a) for noise monitoring, they are summarized in **Table 3.3** and shown in **Figure 2**.

Room 723 & 725, 7/F, Block B, Profit Industrial Building,

: (852)-24508238 1-15 Kwai Fung Crescent, Kwai Fong, Fax : (852)-24508032 Hong Kong.. Email : mcl@fugro.com.hk



Table 3.3 **Location of Noise Monitoring Station**

Monitoring Station	Location
KTD1a	Centre of Excellence in Paediatrics (Children's Hospital)
KTD2a	G/IC Zone next to Kwun Tong Bypass (Future Hospital at Site 3C1)
KER1a	Site Boundary at Cheung Yip Street

3.7 **Results and Observations**

- 3.7.1 The schedule of noise monitoring in reporting month is provided in **Appendix E**.
- 3.7.2 During the monitoring month, at KTD1a, non-project related construction activities at the nearby construction site and road traffic along Shing Cheong Road were observed in the surroundings. At KTD2a, road traffic along the Kwun Tong By-pass was observed. At KER1a, road traffic along Cheung Yip Street was observed. Major noise sources including noise emission from plant & PME and some other construction activities, travel of vehicles, loading and unloading of C&D waste were observed in the site. The above factors may affect the monitoring results.
- No raining and wind with speed over 5 m/s was observed during noise monitoring according to the onsite observation. The weather conditions during the monitoring month are provided in Appendix K.
- 3.7.4 The noise monitoring data are summarized in Table 3.4. Detailed monitoring data are presented in Appendix G.

Table 3.4 **Summary of Noise Impact Monitoring Results**

Time Period	Leq _(30min) dB(A) (Range) Noise Monitoring Stations		Action Level	Limit Level	
	KTD1a	KTD2a	KER1a		
0700-1900 hrs on normal weekdays	65 - 71	58 - 63	68 - 69	When one documented complaint is received	75 dB(A)

Note:

KTD1a: Façade Measurement

KTD2a & KER1a: Free-field measurement (+3dB(A) correction has been applied)

- 3.7.5 No Action / Limit Level exceedance was recorded for construction noise in the reporting month.
- 3.7.6 The Action and Limit Levels for noise impact monitoring have been set are presented in Appendix C.
- 3.7.7 The Event and Action Plan for noise is given in **Appendix H**.

3.8 **Comparison of Noise Monitoring Results with EIA Predictions**

The noise monitoring data was compared with the EIA predictions as summarized in **Table 3.5**. 3.8.1

Room 723 & 725, 7/F, Block B, Profit Industrial Building,

: (852)-24508238 1-15 Kwai Fung Crescent, Kwai Fong, Fax : (852)-24508032 Hong Kong.. Email : mcl@fugro.com.hk



Table 3.5 **Comparison of Noise Monitoring data with EIA predictions**

Monitoring Station	Receiver Reference	Maximum Predicted Mitigated Construction Noise Level, dB(A)	Leq _(30min) dB(A) in May 2016
KTD1a	KTD1	74	65 - 71
KTD2a	KTD2	75	58 - 63
KER1a	KER1	75	68 - 69

Maximum Predicted Mitigated Construction Noise Level extracted from Table 5.13 of EIA Report, EIAR-174/2013.

3.8.2 The impact noise monitoring results in the reporting month were below the Maximum Predicted Mitigated Construction Noise Level in the approved Environmental Impact Assessment (EIA) Report and no Action / Limit Level exceedance was recorded in the reporting period.

Room 723 & 725, 7/F, Block B, Profit Industrial Building, 1-15 Kwai Fung Crescent, Kwai Fong,

: (852)-24508238 : (852)-24508032 Hong Kong.. Email : mcl@fugro.com.hk



4. LANDSCAPE AND VISUAL

4.1 **Audit Requirements**

- 4.1.1 As per the Trunk Road T2 EM&A Manual, the landscape and visual mitigation measures during the construction phase shall be audited by a Registered Landscape Architect, as a member of the Environmental Team, at least once every two weeks to ensure compliance with the intended aims of the measures.
- 4.1.2 According to the Kai Tak Development EM&A Manual, measures to mitigate landscape and visual impacts during construction should be checked to ensure compliance with the intended aims of the measures. The progress of the engineering works shall be regularly reviewed onsite to identify the earliest practical opportunities for the landscape works to be undertaken. The ET shall report on the Contractor's compliance on a weekly basis.

4.2 **Results and Observations**

- 4.2.1 To monitor and audit the implementation of landscape and visual mitigation measures, 4 weekly Landscape and Visual Site audits were carried out on 5, 12, 18 and 26 May 2016 and 2 of them, 5 and 18 May 2016 were carried out by a Registered Landscape Architect. The weekly Landscape and Visual Impact reports were counter-signed by IEC as according to the requirement of EM&A Manual (AEIAR-130/2009).
- 4.2.2 No non-compliance of the landscape and visual impact was recorded in the reporting month.
- Should non-compliance of the landscape and visual impact occur, action in accordance to the 4.2.3 event action plan presented in **Appendix H** shall be carried out.

Room 723 & 725, 7/F, Block B, Profit Industrial Building, 1-15 Kwai Fung Crescent, Kwai Fong,

: (852)-24508238 : (852)-24508032 Hong Kong.. Email : mcl@fugro.com.hk



5. **WASTE MANAGEMENT**

5.1 **Audit Requirements**

- The effective management of waste arising during the construction phase will be monitored through the site audit programme. Regular audits and site inspections should be carried out to ensure that the recommended good site practices and other mitigation measures are implemented by the Contractor.
- 5.1.2 The audit should look at all aspects of on-site waste management practices including the waste generation, storage, recycling, transport and disposal. The aims of waste audit are:
 - to ensure the waste arising from the works are handled, stored, collected, transferred and disposed of in an environmentally acceptable manner;
 - verify the implementation status and evaluate the effectiveness of the mitigation measures; and
 - to encourage the reuse and recycling of material.

5.2 **Results and Observations**

- C&D materials and wastes sorting were carried out on site. Receptacles were available for 5.2.1 C&D wastes and general refuse collection.
- 5.2.2 The amount of wastes generated by the site activities in the reporting month is shown in Appendix I.
- 5.2.3 The Contractor is advised to properly maintain on site C&D materials and wastes collection, sorting and recording system and maximize reuse / recycle of C&D materials and wastes. The Contractor is reminded to properly maintain the site tidiness and dispose of the wastes accumulated on site regularly and properly.
- The Contractor is reminded that chemical waste containers should be properly treated and stored temporarily in designated chemical waste storage area on site in accordance with the Code of Practice on the Packaging, Labelling and Storage of Chemical Wastes.

Room 723 & 725, 7/F, Block B, Profit Industrial Building,

: (852)-24508238 1-15 Kwai Fung Crescent, Kwai Fong, : (852)-24508032 Hong Kong.. Email : mcl@fugro.com.hk



6. SITE INSPECTION

6.1 **Site Inspection**

- Site inspections were carried out weekly to monitor the implementation of proper environmental pollution control and mitigation measures for the Project. A summary of the mitigation measures implementation schedule is provided in **Appendix J**.
- 6.1.2 In the reporting month, 4 site inspections were carried out on 5, 12, 18 and 26 May 2016. Two of them, held on 5 and 18 May 2016 were the joint inspections with the IEC, ER, the Contractor and the ET.
- 6.1.3 No outstanding issues were reported during the reporting month. Details of observations recorded during the site inspections are summarized in **Appendix M**.
- 6.1.4 All the follow-up actions requested by Contractor's ET and IEC during the site inspections were undertaken as reported by the Contractor and confirmed in the following weekly site inspection conducted during the reporting month.

Room 723 & 725, 7/F, Block B, Profit Industrial Building,

: (852)-24508238 1-15 Kwai Fung Crescent, Kwai Fong, : (852)-24508032 Hong Kong.. Email : mcl@fugro.com.hk



7. **ENVIRONMENTAL COMPLAINT AND NON-COMPLIANCE**

7.1 **Environmental Exceedance**

No Action / Limit Level exceedance was recorded for 24-hr TSP and construction noise at KTD1a, KTD2a and KER1a in the reporting month.

7.2 **Complaints, Notification of Summons and Prosecution**

No complaint, inspection notice, notification of summons or prosecution was received in this reporting month. Cumulative complaint log, summaries of complaints, notification of summons and successful prosecutions are presented in Appendix L.

Room 723 & 725, 7/F, Block B, Profit Industrial Building,

: (852)-24508238 1-15 Kwai Fung Crescent, Kwai Fong, : (852)-24508032 Hong Kong.. Email : mcl@fugro.com.hk



8. **IMPLEMENTATION STATUS OF ENVIRONMENTAL MITIGATION MEASURES**

8.1 **Implementation Status**

8.1.1 The Contractor has implemented environmental mitigation measures and requirements as stated in the EIA Reports, the EP and the EM&A Manuals. The implementation status of the mitigation measures during the reporting month is summarized in Appendix J. Status of required submission under the EP during the reporting period is summarized in Table 8.1.

Table 8.1 Status of Required Submission under Environmental Permit

Table 6.1 Ctatus of Nequired Submission under Environmental Fermit					
EP Condition	Submission	Submission Date			
EP-337/2009					
Condition 2.3	Management Organization of Main Construction Companies	18/12/2015			
Condition 2.4	Design Drawing of the Project	18/12/2015			
Condition 2.11	Landscape Mitigation Plan(s)	18/12/2015			
Condition 3.3	Monthly EM&A Report (April 2016)	13/5/2016			
EP-339/2009/A					
Condition 2.4	Management Organization of Main Construction Companies	18/12/2015			
Condition 2.5	Design Drawing of the Project	18/12/2015			
Condition 3.3	n 3.3 Monthly EM&A Report (April 2016) 13/5/2016				
EP-451/2013					
Condition 2.3	Management Organization of Main Construction Companies	18/12/2015			
Condition 2.4	Design Drawing of the Project	18/12/2015			
Condition 2.5	Landscape Mitigation Plan(s)	18/12/2015			
Condition 2.10	Supplementary Contamination Assessment Report	18/12/2015			
Condition 3.3	Baseline Monitoring Report	12/2/2016			
Condition 3.4	Monthly EM&A Report (April 2016)	13/5/2016			

Room 723 & 725, 7/F, Block B, Profit Industrial Building,

: (852)-24508238 1-15 Kwai Fung Crescent, Kwai Fong, : (852)-24508032 Hong Kong.. Email : mcl@fugro.com.hk



9. **FUTURE KEY ISSUES**

9.1 **Construction Programme for the Next Two Months**

- Carrying out ground investigation and pre-drilling:
- Carrying out pumping test for Supporting Underground Structure (SUS):
- Implementation of Temporary Traffic Arrangement (TTA):
- Temporary diversion of existing Underground Utility (UU);
- Setting up temporary barging point;
- Erection of scaffolding and demolition of Radar Tower;
- Setting up waste water treatment system at Zone 4;
- Setting up stockpiling area at Portion I and K;
- Construction of subway B;
- Carrying out piling works at Zone 1 and 2; and
- Construction of guide walls and D-walls at Zone 2.

Key Issues for the Coming Month 9.2

9.2.1 Potential environmental impacts arising from the above construction activities are mainly associated with construction dust, construction noise, water quality, waste management and landscape and visual impact.

9.3 **Monitoring Schedules for the Next Three Months**

9.3.1 The tentative schedules for environmental monitoring in the coming three months are provided in Appendix E.

Room 723 & 725, 7/F, Block B, Profit Industrial Building, 1-15 Kwai Fung Crescent, Kwai Fong,

: (852)-24508238 : (852)-24508032 Hong Kong.. Email : mcl@fugro.com.hk



10. CONCLUSIONS

- 10.1.1 24-hour TSP impact monitoring and construction noise monitoring were carried out in the reporting month, no Action / Limit Level exceedance was recorded during the period.
- 10.1.2 No complaint of air quality was received. Therefore, no impact 1-hour TSP monitoring was conducted in the reporting month.
- 10.1.3 Four no. of environmental site inspections were carried out in May 2016. Recommendations on mitigation measures on air quality, water quality, noise, waste management and landscape and visual impact were given to the Contractor for remediating the deficiencies identified during the site inspections.
- 10.1.4 Four weekly Landscape and Visual Site audits were carried out on 5, 12, 18 and 26 May 2016 and 2 of them, 5 and 18 May 2016 were carried out by a Registered Landscape Architect in the reporting month. The weekly Landscape and Visual Impact reports were counter-signed by IEC as according to the requirement of EM&A Manual (AEIAR-130/2009). No non-compliance of the landscape and visual impact was recorded in the reporting month.
- 10.1.5 Referring to the Contractor's information, no environmental complaint, notification of summons and successful prosecution was received in the reporting month.

10.2 **Comment and Recommendations**

- 10.2.1 The recommended environmental mitigation measures, as proposed in the EIA reports and EM&A Manuals shall be effectively implemented to minimize the potential environmental impacts from the Project. The EM&A programme would effectively monitor the environmental impacts generated from the construction activities and ensure the proper implementation of mitigation measures.
- 10.2.2 According to the environmental audit performed in the reporting month, the following recommendations were made:

Air Quality Impact

No specific observation was identified in the reporting month.

Construction Noise Impact

Effective noise mitigation measures shall be implemented to minimize construction noise impact

Water Quality Impact

Implement effective/preventive measures to prevent accumulation of stagnant water.

Chemical and Waste Management

Chemical and Waste Management shall be provided properly.

Landscape and Visual Impact

No specific observation was identified in the reporting month.

Permit / Licenses

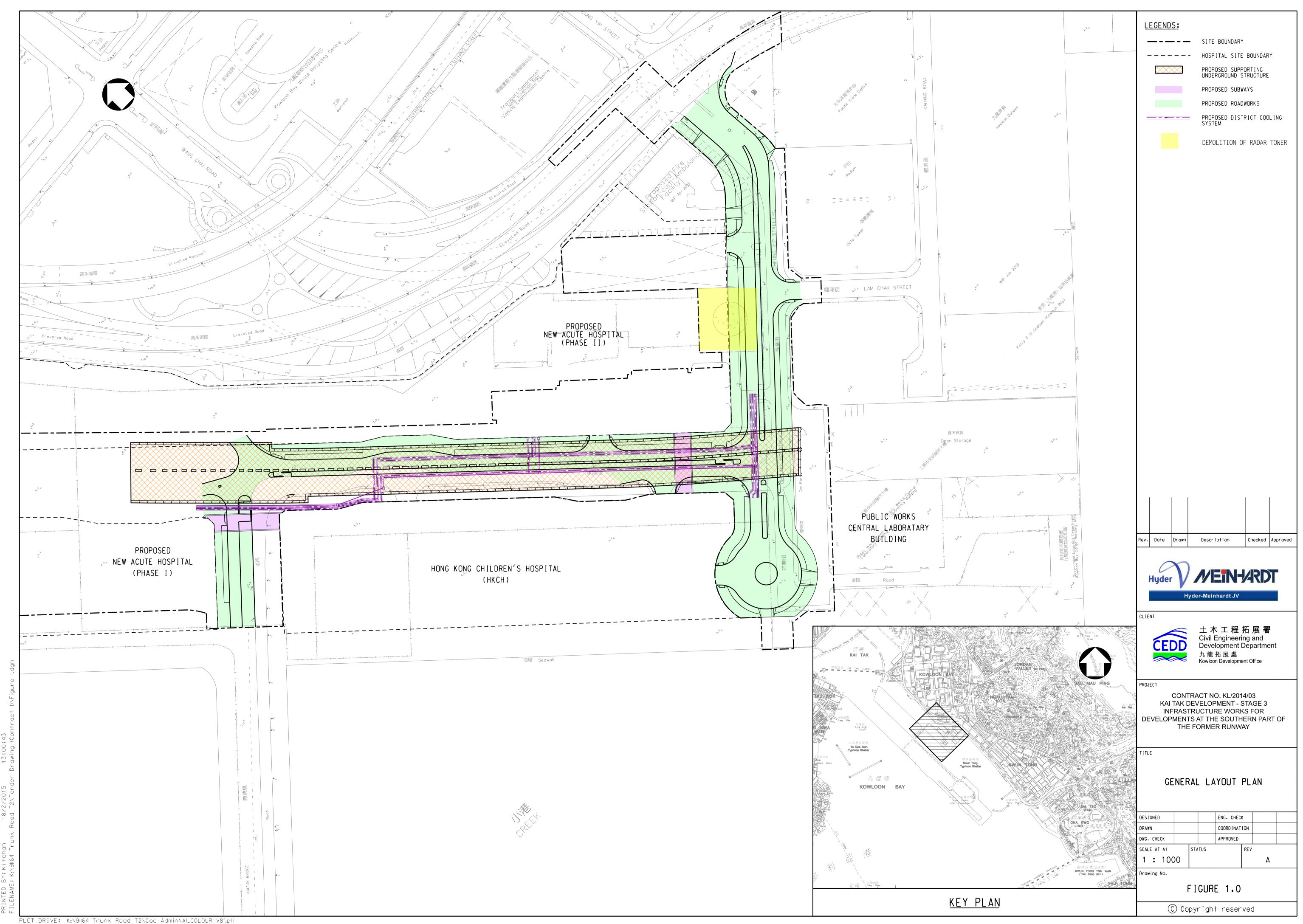
No specific observation was identified in the reporting month.

Room 723 & 725, 7/F, Block B, Profit Industrial Building, 1-15 Kwai Fung Crescent, Kwai Fong, Hong Kong.. : (852)-24508238 : (852)-24508032 : mcl@fugro.com.hk Fax Email



Figure 1

Project General Layout



Room 723 & 725, 7/F, Block B, Profit Industrial Building, 1-15 Kwai Fung Crescent, Kwai Fong, Hong Kong.. Tel : (852)-24508238 Fax : (852)-24508032 Email : mcl@fugro.com.hk



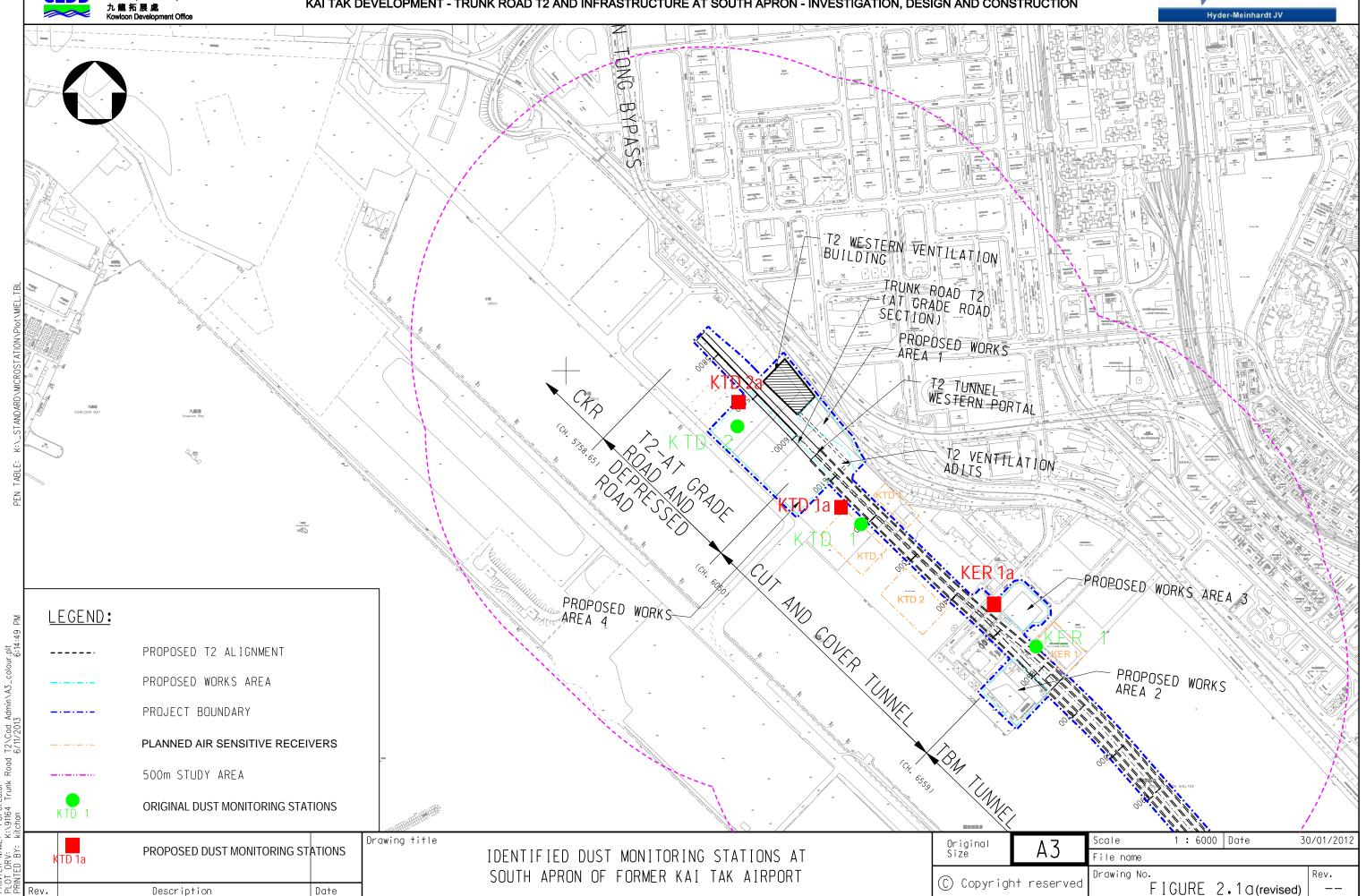
Figure 2

Air and Noise Monitoring Locations

上木工程拓展署
Civil Engineering and
Development Department
九龍拓展處
Kowloon Development Office

AGREEMENT NO. CE 38/2008(HY) KAI TAK DEVELOPMENT - TRUNK ROAD T2 AND INFRASTRUCTURE AT SOUTH APRON - INVESTIGATION, DESIGN AND CONSTRUCTION

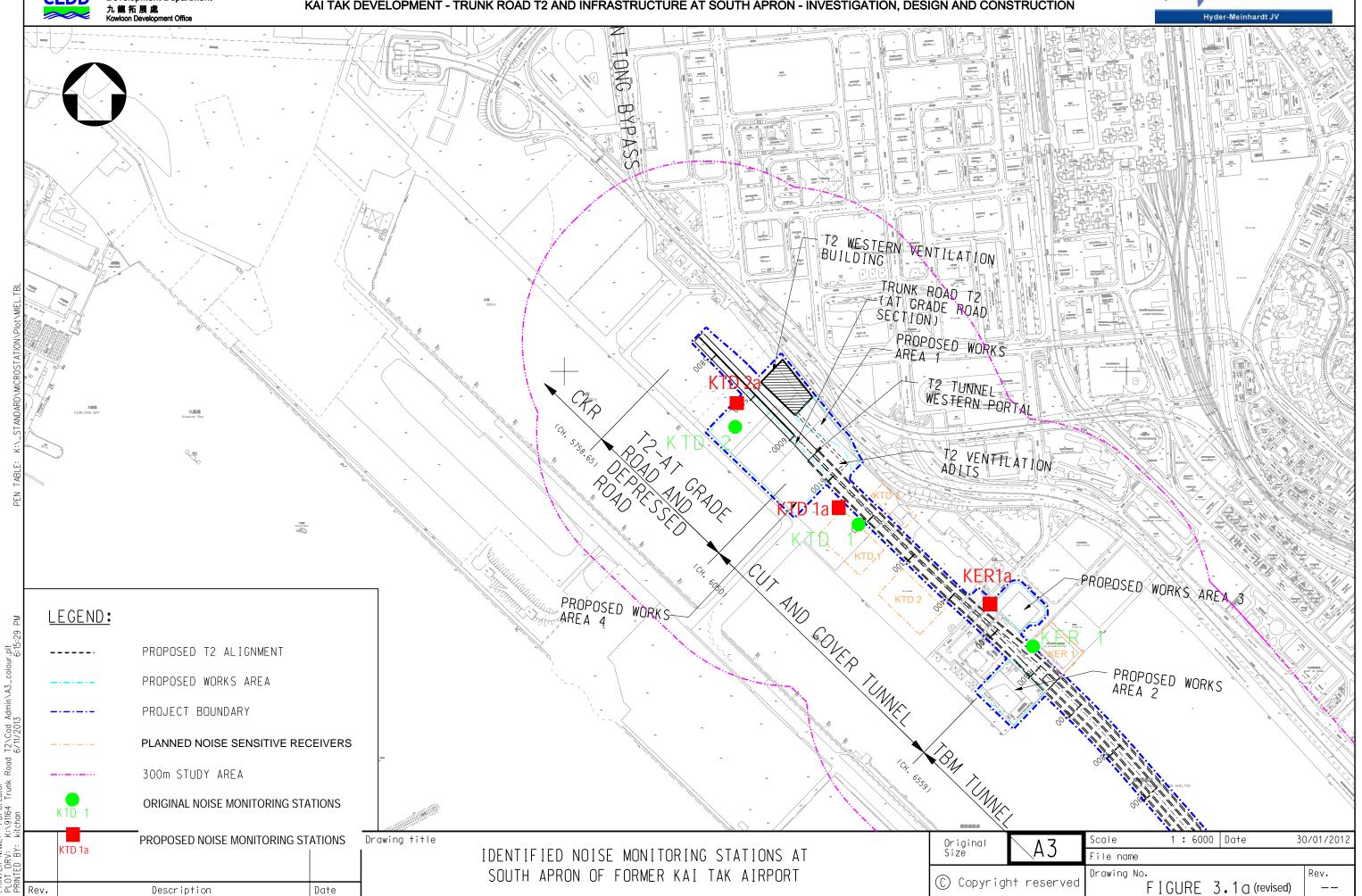




土木工程拓展署
Civil Engineering and
Development Department
九龍拓展處
Kowloon Development Office

AGREEMENT NO. CE 38/2008(HY) KAI TAK DEVELOPMENT - TRUNK ROAD T2 AND INFRASTRUCTURE AT SOUTH APRON - INVESTIGATION, DESIGN AND CONSTRUCTION





Room 723 & 725, 7/F, Block B, Profit Industrial Building, 1-15 Kwai Fung Crescent, Kwai Fong, Hong Kong.. : (852)-24508238 : (852)-24508032 : mcl@fugro.com.hk Tel Fax Email



Appendix A

Construction Programme

KL/2014/03 Kai Tak Development-Stage 3 Infrastructure Works for Developments at the Southern Part of the Former Runway Activity ID Total | March 2016 | April 2016 | May 2016 | June 2016 | July 2016 | Float | 28 | 06 | 13 | 20 | 27 | 03 | 10 | 17 | 24 | 01 | 08 | 15 | 22 | 29 | 05 | 12 | 19 | 26 | 03 | 10 | 17 | 24 3 Infrastructure Works for Developments at the Southern Part of the Former Runway **▼** Project Key Dates 02-May-16 02-May-16 **Project Key Dates** 0 02-May-16 02-May-16 ▼ Site Possession Date Site Possession Date • Portion A K-PK-SPD-100 Portion A 0 02-May-16* K-PK-PCC-100 0 23-Nov-15 A 27-Oct-16 Preliminaries, Alternative Design, Submission and Approval 210 24-Dec-15 A 24-Jul-16 Alternative Design for Supporting Underground Structure(SUS) AIP Submission and approval K-PA-ADS-100 AIP Submission and approval 35 24-Dec-15 A 20-Apr-16 K-PA-ADS-090 39 K-PA-ADS-110 DDA Submisson and approval- Tunnle box from CH6+150 to CH6+227 35 20-Jun-16 24-Jul-16 K-PA-ADS-100 115 DDA Submisson and approval- SUS D-Wall from CH6+227 to CH6+56 K-PA-ADS-115 DDA Submisson and approval- SUS D-Wall from CH6+227 to CH6+568 K-PA-ADS-100 41 35 26-Feb-16 A 25-May-16 K-PA-ADS-125 DDA Submisson and approval- Socketted H-Pile foundation from CH6+150 to CH6+227 35 K-PA-ADS-100 65 DDA Submisson and approval- Socketted H-Pile foundation from CH6+150 to CH6+227 19-Jan-16 A 22-Apr-16 DDA Submisson and approval- Socketted H-Pile foundation from CH6+227 to CH6+568 K-PA-ADS-130 DDA Submisson and approval- Socketted H-Pile foundation from CH6+227 to CH6+568 21-Mar-16 A 11-May-16 K-PA-ADS-125 90 General Submission Under PS ▼ Programming / Reporting 60 19-Mar-16 A 16-May-16 Programming / Reporting 60 19-Mar-16 A 16-May-16 ♥ Works Programme Works Programme Prepare & submit Works Programme 60 19-Mar-16 A 16-May-16 156 K-PA-GSP-420 Prepare & submit Works Programme K-PA-GSP-410 07-Jan-16 A 26-Jul-16 Major Temporary Works Design ELS design for construction of SUS and ventilation adit from CH6+150 to CH6+227 in Zone 1 K-PA-GSP-680 ELS design for construction of SUS and ventilation adit from CH6+150 to CH6+227 in Zone 1 35 07-Jan-16 A 04-May-16 K-PA-GSP-665, 1 196 K-PA-GSP-885 645 K-PA-GSP-686 ELS design for construction of subway B (Bay 3&4) 35 22-Jun-16 26-Jul-16 K-PA-GSP-687 Temporary vehicular and pedestrian access for HKCH 21-May-16 24-Jun-16 K-PK-SPD-260, 1 145 Temporary vehicular and pedestrian a Temporary work design for demoliton K-PA-GSP-694 Temporary work design for demoliton of the existing radar tower 35 21-May-16 24-Jun-16 K-PK-PCC-100 241 Temporary work design for construction 27 K-PA-GSP-835 Temporary work design for construction of subway structure 35 21-May-16 24-Jun-16 K-PK-PCC-100 Pumping Test for SUS Cofferdam in Zone K-PA-GSP-885 Pumping Test for SUS Cofferdam in Zone 2 to 4 18-May-16 21-Jun-16 K-PA-GSP-875 247 35 111 14-Mar-16 A 19-Jul-16 **Major Construction Works Method Statement** K-PA-GSP-714 Method statement of Excavation and ELS 60 21-May-16 19-Jul-16 K-PK-PCC-100 120 Method statement for Demolition of Rader Tower K-PA-GSP-732 Method statement for Demolition of Rader Tower 14-Mar-16 A 17-Apr-16 K-PK-SPD-230 214 223 23-Nov-15 A 27-Oct-16 Temporary Utility Diversion/ Relocation Submission and approval utility diversion scheme in Zone 1 K-PA-GSP-666 Submission and approval utility diversion scheme in Zone 1 30 12-Jan-16 A 02-Apr-16 K-PK-PCC-100 2 Submission and approval utility diversion scheme in Zone 2,3&4 45 25-Jan-16 A 22-Apr-16 K-PA-GSP-665 52 K-PA-GSP-667 Submission and approval utility diversion scheme in Zone 2.3&4 Utility coordination and liasion K-PA-GSP-668 Utility coordination and liasion 09-Dec-15 A 02-May-16 K-PA-GSP-666, 1 19 K-PA-GSP-860 Temporary utility diversion work in Zone 1 03-May-16 15-Aug-16 K-PA-GSP-666 K-PA-GSP-865 Temporary utility diversion work in Zone 2,3&4 01-Jun-16 29-Sep-16 K-PA-GSP-860, I 47 **Utility Diversion Works** K-PA-GSP-861 Laying DN600 MS fresh watermain at Zone 1 30-Jul-16 K-PA-GSP-860 4 01-Jun-16 K-PA-GSP-866 Laying DN300 D.I fresh watermain at Zone 4 K-PA-GSP-861 01-Jun-16 15-Sep-16 K-PA-GSP-867 Laying DN250 D.I salt watermain at Zone 4 01-Jun-16 15-Sep-16 K-PA-GSP-861, 1 4 K-PA-GSP-868 Construction of 900 covered rectangular channel (E/B) at Zone 3 & 4 01-Jun-16 29-Aug-16 K-PA-GSP-861 19 23-Nov-15 A 27-Oct-16 Diversion of existing 132ky C K-1A-UDN-120 Diversion of existing 132kv CLP cable at Cheung Yip Street by others 223 23-Nov-15 A 02-Jul-16 50 K-PK-PCC-100 K-PA-GSP-845 Utility laying for HGC, HKBN, CT, PCCW, NWT, TGT, MP&LPB by others 155 25-May-16 27-Oct-16 K-PA-GSP-667, 1 19 **Temporary Traffic Management** 30 22-Feb-16 A 18-Aug-16 130 22-Feb-16 A 18-Aug-16 49 **Temp Traffic Arrangement** Submission and approval of TTA schemes-TTA stage 1A for D-wall W/B and K-PA-GSP-805 Submission and approval of TTA schemes-TTA stage 1A for D-wall W/B and End wall 22-Feb-16 A 20-May-16 K-PA-GSP-800 49 K-PA-GSP-810 Submission and approval of TTA schemes-TTA stage 2 for D-wall W/B at Zone 2 90 20-May-16 18-Aug-16 49 K-PA-GSP-805, 1 169 23-Nov-15 A 15-Sep-16 Submit temporary works design and method statement for barging K-DR-PRE-140 Submit temporary works design and method statement for barging point 35 27-Apr-16 31-May-16 62 15-Sep-16 K-PK-SPD-220, 1 62 K-DR-PRE-145 Set up temporary barging point 08-Jun-16 Site clearance and erection of hoarding & fencing 70 K-DR-PRE-170 Site clearance and erection of hoarding& fencing 70 23-Nov-15 A 10-Apr-16 K-PK-PCC-100 182 15-Dec-15 A 07-Nov-16 Section 1A of the Works -Construction of Supporting Underground Structure(Alternative Design) 151 15-Dec-15 A 29-Sep-16 SUS and Ventilation Adits from CH6+150 to CH6+224 in Zone 1 151 15-Dec-15 A 29-Sep-16 **Preparation Works** Additional Ground investigation work 60 15-Dec-15 A 05-Apr-16 K-1A-SV1-007 Additional Ground investigation work K-PA-GSP-665 55 K-1A-SV1-008 Fabrication and delivery of ELS strut/waling 110 21-May-16 29-Sep-16 K-PA-ADS-100 Date Revision Checked Approved Remaining Level of Effort Remaining Work 3 MRP (April to June) 31-Mar-16 Actual Work Critical Remaining Work Page:1 of 2

Original Duration	177-5	Finish	Predecessors	Total	March 2016 April 2016 May 2016 June 2016 July 2016
106	26-Feb-16 A	05-Jul-16	The State of the S	Float 65	13 20 27 03 10 17 24 01 08 15 22 29 05 12 19 26 03 10 17 24
80	12-Mar-16 A	06-May-16	K-1A-SV1-110, K	55	Construction of temporary D-wall eastbound and End Wall (CH6+150 - CH6+224)
65	11-Mar-16 A	04-May-16	K-1A-SV1-120	63	Construction of temporary D-wall westbound (CH6+150 - CH6+224)
	Committee of the commit				Installation of temporary bulkhead wall at CH6+224
				200	Installation of socketted H-piles for Intermediate Wall
		1	= = = = = = = = = = = = = = = = = = = =		Installation of socketted H-piles for Ea
					Loading test for socketted
			K-1A-SV1-140, F		
	NO. OF THE REAL PROPERTY.	Constitution of the Consti			Tunnel Box Stru
30	08-Jun-16	14-Jul-16	K-1A-SV1-340, F	43	Installation of d
164	18-Feb-16 A	17-Oct-16		56	
164	18-Feb-16 A	17-Oct-16		56	
164	18-Feb-16 A	17-Oct-16		56	
32	18-Feb-16 A	01-Apr-16	K-1A-SV1-100, F	55	□ Predrilling works
25	19-Apr-16	20-May-16	K-PA-GSP-712, 1	55	Construction of guide wall
5	04-May-16	10-May-16	K-1A-SV2-110, F	63	Plant mobilization and set up for D-wall
72	26-May-16	19-Aug-16	K-1A-SV2-128, F	51	
112	02-Jun-16	17-Oct-16	K-PA-ADS-130, 1	56	
182	19-Feb-16 A	07-Nov-16		54	
182	19-Feb-16 A	07-Nov-16		54	
182	19-Feb-16 A	07-Nov-16		54	
74	19-Feb-16 A	27-Apr-16	K-PA-GSP-665, 1	74	Predrilling works
21	27-Apr-16	24-May-16	K-1A-SV3-130	131	Construction of guide wall
1			K-1A-SV3-130, k	66	Plant mobilization and set up for D-wall
-					
-					
			K-1A-5 / 1-140, F	31	
			V DA CCD 960	2	
	81	100	K-FA-GSF-000		
na della lincola della d	se and the selection of				
			W DW CDD 200 1		Predrilling works
			31		
					Plant mobilization and set up for I
21	06-Jun-16	30-Jun-16	K-PA-GSP-712, 1		Construction of guide wall
112	25-Jun-16	07-Nov-16	K-1A-SV3-150	79	
105	31-Mar-16	05-Aug-16		329	
30	31-Mar-16	06-May-16	K-PK-SPD-230	161	Condition survey and installation of monitoring point
75	07-May-16	05-Aug-16		161	
75	07-May-16	05-Aug-16	K-02-DRG-110, I	161	
90	31-Mar-16	19-Jul-16	TO THE PERSON NAMED IN	344	Demolition
30	31-Mar-16	06-May-16	K-PA-GSP-734	344	Trial trenches of before demolition of foundation
60	07-May-16	19-Jul-16	K-PA-GSP-734, 1	344	Demolition
42				22	•
		29-Jul-16		22	-
			K-4B-BAY-100, I	22	
	29-Feb-16 A	22.00	K-DR-PRE-175,	8	
	70 70 8 30 30 30 164 164 164 32 25 5 72 112 182 182 182 182 182 182 182 181 5 62 112 80 80 182 182 182 182 182 182 182 182 182 182	70 26-Feb-16 A 70 31-Mar-16 8 25-Jun-16 30 08-Jun-16 30 08-Jun-16 164 18-Feb-16 A 164 18-Feb-16 A 164 18-Feb-16 A 32 18-Feb-16 A 32 18-Feb-16 A 25 19-Apr-16 5 04-May-16 112 02-Jun-16 182 19-Feb-16 A 182 19-Feb-16 A 182 19-Feb-16 A 182 19-Feb-16 A 21 27-Apr-16 5 06-May-16 62 24-May-16 112 25-Jun-16 80 16-Jun-16 180 16-Jun-16 181 18-Jan-16 A 182 18-Jan-16 A 182 18-Jan-16 A 183 18-Jan-16 A 184 18-Jan-16 A 185 18-Jan-16 A 187 18-Jan-16 A 188 18-Jan-16 A 189 18-Jan-16 A 180 31-Mar-16 100 31-Mar-16 100 31-Mar-16 100 31-Mar-16 100 07-May-16 100 07-May-16 100 10-Jun-16	70 26-Feb-16 A 27-May-16 70 31-Mar-16 24-Jun-16 8 25-Jun-16 05-Jul-16 30 08-Jun-16 14-Jul-16 30 08-Jun-16 14-Jul-16 164 18-Feb-16 A 17-Oct-16 164 18-Feb-16 A 17-Oct-16 164 18-Feb-16 A 17-Oct-16 32 18-Feb-16 A 01-Apr-16 25 19-Apr-16 20-May-16 5 04-May-16 10-May-16 72 26-May-16 17-Oct-16 182 19-Feb-16 A 07-Noy-16 182 19-Feb-16 A 07-Noy-16 182 19-Feb-16 A 07-Noy-16 182 19-Feb-16 A 07-Noy-16 5 06-May-16 12-May-16 5 06-May-16 12-May-16 5 06-May-16 12-May-16 62 24-May-16 06-Aug-16 112 25-Jun-16 07-Noy-16 80 16-Jun-16 19-Sep-16 80 16-Jun-16 19-Sep-16 80 16-Jun-16 19-Sep-16 182 18-Jan-16 A 07-Noy-16 183 18-Jan-16 A 07-Noy-16 184 18-Jan-16 A 07-Noy-16 185 18-Jan-16 A 07-Noy-16 186 05-Aug-16 187 07-May-16 05-Aug-16 188 05-Aug-16 190 31-Mar-16 05-Aug-16	70 26-Feb-16 A 27-May-16 K-PA-ADS-125,1 70 31-Mar-16 24-Jun-16 K-PA-GSP-713, 1 8 25-Jun-16 05-Jul-16 K-1A-SV1-140, F 30 08-Jun-16 14-Jul-16 K-1A-SV1-340, k 164 18-Feb-16 A 17-Oct-16 164 18-Feb-16 A 17-Oct-16 164 18-Feb-16 A 17-Oct-16 32 18-Feb-16 A 01-Apr-16 K-PA-GSP-712, 1 5 04-May-16 10-May-16 K-PA-GSP-712, 1 5 04-May-16 19-Aug-16 K-PA-ADS-130, 1 182 19-Feb-16 A 07-Noy-16 184 19-Feb-16 A 07-Noy-16 185 19-Feb-16 A 07-Noy-16 180 16-Jun-16 19-Sep-16 K-1A-SV3-130, k 62 24-May-16 06-Aug-16 K-1A-SV3-132, k 112 25-Jun-16 07-Noy-16 180 16-Jun-16 19-Sep-16 180 16-Jun-16 19-Sep-16 181 18-Jan-16 A 07-Noy-16 182 18-Jan-16 A 07-Noy-16 183 18-Jan-16 A 07-Noy-16 184 18-Jan-16 A 07-Noy-16 185 18-Jan-16 A 07-Noy-16 186 18-Jan-16 A 07-Noy-16 187 18-Jan-16 A 07-Noy-16 188 18-Jan-16 A 07-Noy-16 189 18-Jan-16 A 07-Noy-16 180 18-Jan-16 A 07-Noy-16 181 18-Jan-16 A 07-Noy-16 182 18-Jan-16 A 07-Noy-16 183 18-Jan-16 A 07-Noy-16 184 18-Jan-16 A 07-Noy-16 185 18-Jan-16 A 07-Noy-16 186 18-Jan-16 A 07-Noy-16 187 18-Jan-16 A 07-Noy-16 188 18-Jan-16 A 07-Noy-16 189 18-Jan-16 A 07-Noy-16 180 18-Jan-16 A 07-Noy-16 181 18-Jan-16 A 07-Noy-16 182 18-Jan-16 A 07-Noy-16 183 18-Jan-16 A 07-Noy-16 184 18-Jan-16 A 07-Noy-16 185 18-Jan-16 A 07-Noy-16 186 187 187 187 187 187 187 187 187 187 187	70

Room 723 & 725, 7/F, Block B, Profit Industrial Building, 1-15 Kwai Fung Crescent, Kwai Fong, Hong Kong.. : (852)-24508238 : (852)-24508032 : mcl@fugro.com.hk Tel Email



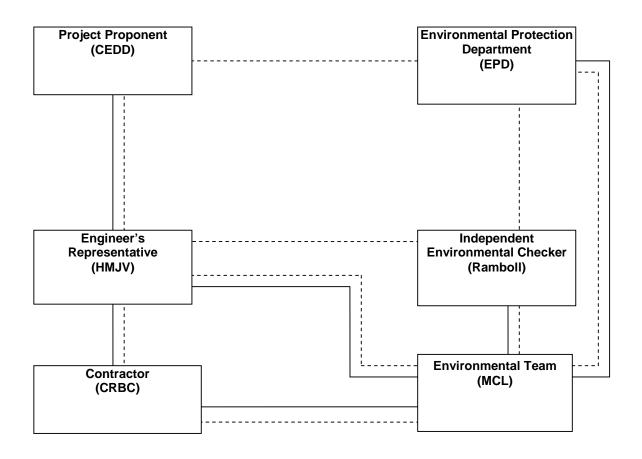
Appendix B


Project Organization Chart

Room 723 & 725, 7/F, Block B, Profit Industrial Building

Profit Industrial Building, Tel : (852)-24508238 1-15 Kwai Fung Crescent, Kwai Fong, Fax : (852)-24508032 Hong Kong.. Email : mcl@fugro.com.hk







Room 723 & 725, 7/F, Block B,

Profit Industrial Building, 1-15 Kwai Fung Crescent, Kwai Fong, Hong Kong.. : (852)-24508238 : (852)-24508032 Tel Fax Email: mcl@fugro.com.hk



Appendix C

Action and Limit Levels for Air Quality and Noise

Room 723 & 725, 7/F, Block B, Profit Industrial Building,

Tel : (852)-24508238 1-15 Kwai Fung Crescent, Kwai Fong, Fax : (852)-24508032 Hong Kong.. Email : mcl@fugro.com.hk



Action and Limit Levels for 24-hr TSP and 1-hr TSP

Parameter	Monitoring Station	Action Level (μg/m³)	Limit Level (µg/ m³)
24 hr TCD	KTD1a	177	
24-hr TSP (µg/m³)	KTD2a	157	260
	KER1a	172	
*4 b. TCD	KTD1a	285	
*1-hr TSP (µg/m³)	KTD2a	279	500
	KER1a	295	

Action and Limit Levels for Construction Noise, Leq (30min), dB(A)

Time Period	Location	Action	Limit
0700-1900 hrs on normal weekdays	KTD1a KTD2a KER1a	When one documented complaint is received	75 dB(A)

¹⁻hr TSP monitoring should be required in case of complaints.

Room 723 & 725, 7/F, Block B, Profit Industrial Building, 1-15 Kwai Fung Crescent, Kwai Fong, Hong Kong.. : (852)-24508238 : (852)-24508032 Fax Email: mcl@fugro.com.hk



Appendix D

Calibration Certificates of Monitoring Equipment



TISCH ENVIRONMENTAL, INC.
145 SOUTH MIAMI AVE
VILLAGE OF CLEVES, OH
45002
513.467.9000
877.263.7610 TOLL FREE
513.467.9009 FAX

ORIFICE TRANSFER STANDARD CERTIFICATION WORKSHEET TE-5025A

Date - Ja Operator		Rootsmeter Orifice I.I	- /	438320 2456	Ta (K) - Pa (mm) -	292 748.03
PLATE OR Run #	VOLUME START (m3) NA NA	VOLUME STOP (m3) NA	DIFF VOLUME (m3) 1.00 1.00	DIFF TIME (min) 1.4420 1.0220	METER DIFF Hg (mm) 3.2 6.4	ORFICE DIFF H2O (in.) 2.00 4.00
3 4 5	NA NA NA	NA NA NA	1.00 1.00 1.00	0.9130 0.8670 0.7170	7.9 8.8 12.7	5.00 5.50 8.00

DATA TABULATION

(x axis) Ostd	(y axis)		Va	(x axis) Qa	(y axis)
0.6936 0.9745 1.0885 1.1449 1.3771	1.4174 2.0045 2.2411 2.3504 2.8347		0.9957 0.9915 0.9893 0.9882 0.9830	0.6905 0.9701 1.0836 1.1398 1.3710	0.8836 1.2496 1.3971 1.4653 1.7672
pe (m) = (b) = ent (r) =	2.07173 -0.01761 0.99996) O N	intercep coeffici	t (b) = ent (r) =	1.29728 -0.01098 0.99996
	Qstd 0.6936 0.9745 1.0885 1.1449 1.3771 De (m) = (b) = ent (r) =	Qstd 0.6936	Qstd 0.6936	Qstd Va 0.6936 1.4174 0.9957 0.9745 2.0045 0.9915 1.0885 2.2411 0.9893 1.1449 2.3504 0.9882 1.3771 2.8347 0.9830 De (m) = 2.07173 Qa slop interceptoent (r) = 0.99996	Qstd 0.6936 0.9745 1.0885 2.2411 0.9893 1.0836 1.1449 2.3504 0.9882 1.3771 2.8347 Qa 0.9957 0.6905 0.9915 0.9701 0.9893 1.0836 0.9882 1.1398 0.9830 1.3710 Qa slope (m) = 2.07173 che (m) = 2.07173 che (m) = 0.99996 Qa slope (m) = coefficient (r) = coefficient

CALCULATIONS

Vstd = Diff. Vol[(Pa-Diff. Hg)/760](298/Ta)
Qstd = Vstd/Time

Va = Diff Vol [(Pa-Diff Hg)/Pa]
Qa = Va/Time

For subsequent flow rate calculations:

Qstd = $1/m\{[SQRT(H2O(Pa/760)(298/Ta))] - b\}$ Qa = $1/m\{[SQRT H2O(Ta/Pa)] - b\}$

Room 723 & 725, 7/F, Block B. Profit Industrial Building,

1-15 Kwai Fung Crescent, Kwai Fong,

Hong Kong.

Location: KTD1a

Model:

Tel : (852)-24508238 : (852)-24508032 Fax Email : mcl@fugro.com.hk



TSP SAMPLER CALIBRATION CALCULATION SPREADSHEET

Project: Environmantal Monitoring Works For Contract No. KLN/2015/07

Technician: Jimmy Lui

Date of Calibration: 18-Apr-16 Next Calibration Date: 17-Jul-16

Tisch Brand:

TE-5170

CONDITIONS

761 1001.4 Corrected Pressure (mm Hg): Sea Level Pressure (hPa):

3478

Temperature (K): 297 Temperature (°C): 23

CALIBRATION ORIFICE

Make: Tisch

Qstd Slope:

2.07173

Model:

TE-5025A

S/N:

Qstd Intercept:

-0.01761

Calibration Date:

14-Jan-16

Expiry Date:

14-Jan-17

2456 S/N:

CALIBRATIONS

	CALDIVITION								
DI-4- NI-	H2O (L)	H2O (R)	H2O	Qstd	l	IC		LINEAR	
Plate No.	(in)	(in)	(in)	(m³/min)	(chart)	(corrected)	R	EGRESSION	
18	7.50	-4.80	12.300	1.705	64.00	64.15	Slope =	32.1712	
13	6.40	-3.50	9.900	1.531	58.00	58.14	Intercept =	9.1954	
10	5.10	-2.40	7.500	1.333	52.00	52.12	Corr. coeff.:	0.9995	
7	3.80	-1.00	4.800	1.068	44.00	44.10			
5	2.90	-0.10	3.000	0.846	36.00	36.08			

Calculations:

Qstd = 1/m[Sqrt(H2O(Pa/Pstd)(Tstd/Ta))-b]

IC = I[Sqrt(Pa/Pstd)(Tstd/Ta)]

Qstd = standard flow rate

IC = corrected chart response

I = actual chart response

m = calibrator Qstd slope

b = calibrator Qstd intercept

Ta = actual temperature during calibration (deg K)

Pa = actual pressure during calibration (mm Hg)

Tstd = 298 deg K

Pstd = 760 mm Hg

For subsequent calculation of sampler flow:

1/m((I)[Sqrt(298/Tav)(Pav/760)]-b)

m = sampler slope

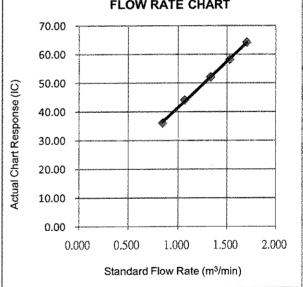
b = sampler intercept

I = chart response

Tav = daily average temperature

Pav = daily average pressure

FLOW RATE CHART 70.00



CHOI KAM HO Project Consultant Report Date: 18th April,2016

Room 723 & 725, 7/F, Block B, Profit Industrial Building,

1-15 Kwai Fung Crescent, Kwai Fong,

Hona Kona.

: (852)-24508238 Tel : (852)-24508032 Fax : mcl@fugro.com.hk Email



TSP SAMPLER CALIBRATION CALCULATION SPREADSHEET

Project: Environmantal Monitoring Works For Contract No. KLN/2015/07

Date of Calibration: 18-Apr-16

Location: KTD2a

Next Calibration Date: 17-Jul-16

Brand:

Tisch

Model:

TE-5170

S/N:

Technician: Jimmy Lui

CONDITIONS

3838

Sea Level Pressure (hPa):

1001.4

Corrected Pressure (mm Hg):

761

Temperature (°C):

23

Temperature (K):

297

CALIBRATION ORIFICE

Make:

Tisch

Qstd Slope:

2.07173

Model: Calibration Date: TE-5025A 14-Jan-16 **Qstd Intercept:**

-0.01761

S/N:

2456

Expiry Date:

14-Jan-17

CALIBRATIONS

	CALIDIATIONS								
Distanta	H2O (L)	H2O (R)	H2O	Qstd	1	IC		LINEAR	
Plate No.	(in)	(in)	(in)	(m³/min)	(chart)	(corrected)	R	EGRESSION	
18	7 <i>.</i> 20	-4.60	11.800	1.670	51.00	51.12	Slope =	28.4227	
13	6.00	-3.40	9.400	1.492	44.00	44.10	Intercept =	2.7436	
10	4.90	-2.30	7.200	1.307	40.00	40.09	Corr. coeff.:	0.9960	
7	3.70	-1.00	4.700	1.057	32.00	32.07			
5	2.80	-0.10	2.900	0.832	27.00	27.06			

Calculations:

Qstd = 1/m[Sqrt(H2O(Pa/Pstd)(Tstd/Ta))-b]

IC = I[Sqrt(Pa/Pstd)(Tstd/Ta)]

Qstd = standard flow rate

IC = corrected chart response

I = actual chart response

m = calibrator Qstd slope

b = calibrator Qstd intercept

Ta = actual temperature during calibration (deg K)

Pa = actual pressure during calibration (mm Hg)

Tstd = 298 deg K

Pstd = 760 mm Hg

For subsequent calculation of sampler flow:

1/m((I)[Sqrt(298/Tav)(Pav/760)]-b)

m = sampler slope

b = sampler intercept

= chart response

Tay = daily average temperature

Pav = daily average pressure

FLOW RATE CHART 60.00 50.00 Actual Chart Response (IC) 40.00 30.00 20.00 10.00 0.00 2.000 1.000 1.500 0.000 0.500 Standard Flow Rate (m3/min)

CHOI KAM HO Project Consultant

18th April, 2016 Report Date:

Room 723 & 725, 7/F, Black B. Profit Industrial Building.

1-15 Kwai Fung Crescent, Kwai Fong, Hong Kong.

Tel : (852)-24508238 : (852)-24508032 Fax Email : mcl@fugro.com.hk



TSP SAMPLER CALIBRATION CALCULATION SPREADSHEET

Project: Environmantal Monitoring Works For Contract No. KLN/2015/07

Date of Calibration: 18-Apr-16

Location: KER1a

Next Calibration Date: 17-Jul-16

Brand:

Tisch

Technician: Jimmy Lui

Model:

TE-5170

3482

CONDITIONS

Sea Level Pressure (hPa):

1001.4

Corrected Pressure (mm Hg):

761

Temperature (°C):

23

Temperature (K):

297

CALIBRATION ORIFICE

Make:

Tisch

S/N:

Qstd Slope:

2.07173

Model:

TE-5025A 14-Jan-16 **Qstd Intercept:**

-0.01761

Calibration Date:

Expiry Date:

14-Jan-17

S/N: 2456

CALIBRATIONS

1	O LIDIO TOTO								
Dista Na	H2O (L)	H2O (R)	H2O	Qstd	l	IC		LINEAR	
Plate No.	(in)	(in)	(in)	(m³/min)	(chart)	(corrected)	F	REGRESSION	
18	12.00	2.00	10.000	1.538	60.00	60.14	Slope =	38.0025	
13	11.40	2.30	9.100	1.468	58.00	58.14	Intercept =	1.6770	
10	10.50	3.50	7.000	1.289	50.00	50.12	Corr. coeff.	0.9979	
7	9.00	4.50	4.500	1.035	40.00	40.09			
5	8.20	5.30	2.900	0.832	34.00	34.08			

Calculations:

Qstd = 1/m[Sqrt(H2O(Pa/Pstd)(Tstd/Ta))-b]

IC = I[Sqrt(Pa/Pstd)(Tstd/Ta)]

Qstd = standard flow rate

IC = corrected chart response

I = actual chart response

m = calibrator Qstd slope b = calibrator Qstd intercept

Ta = actual temperature during calibration (deg K)

Pa = actual pressure during calibration (mm Hg)

Tstd = 298 deg K

Pstd = 760 mm Hg

For subsequent calculation of sampler flow:

1/m((I)[Sqrt(298/Tav)(Pav/760)]-b)

m = sampler slope

b = sampler intercept

1 = chart response

Tav = daily average temperature

Pav = daily average pressure

FLOW RATE CHART 70.00 60.00 50.00 Actual Chart Response (IC) 40.00 30.00 20.00 10.00 0.00 1.500 2.000 0.000 0.500 1.000 Standard Flow Rate (m3/min)



CHOI KAM HO Project Consultant Report Date:

18th April,2016

FUGRO TECHNICAL SERVICES LIMITED

Fugro Development Centre. 5 Lok Yi Street, Tai Lam, Tuen Mun, N.T., Hong Kong.

: +852 2450 8233 Fax : +852 2450 6138 E-mail: matlab@fugro.com Website: www.materialab.com



Report no.: 161966CA160797

Page 1 of 1

CALIBRATION CERTIFICATE OF SOUND CALIBRATOR

Client: MateriaLab Consultants Ltd.

Address: Room 723 & 725, 7F., Block B Profit Industrial Building, 1-15 Kwai Fung Crescent, Kwai Chung, N.T.

Project: Calibration Services

Client Supplied Information

Details of Unit Under Test, UUT

Description

Sound Calibrator

Manufacturer

Casella (Model no. CEL-120/1)

Serial No.

5230736

Next Calibration Date

20-Apr-2017

Specification Limit

±0.5dB

Laboratory Information

Description

Reference Sound Level Meter

Equipment ID. :

R-119-1

Date of Calibration:

21-Apr-2016

Ambient Temperature: 21

°C

Calibration Location:

Calibration Laboratory of MateriaLab

Method Used

By direct comparison

Calibration Results:

Parameters (Setting of UUT)	Mean of Measured value	Specification Limit(dB)
94dB	93.9 dB	±0.5dB
114dB	114.1 dB	±0.3dB

Remarks:

- 1. The equipment used in this calibration is traceable to recognized National Standards.
- 2. The mean value is the average of four measurements.
- 3. The equipment does comply with specification limit.

Checked by

Date: 7 6-72-16 Certified by

Date:

2 2 APR 2016

CA-R-297 (22/07/2009)

Kwok Chi Wa (Assistant Manager)

** End of Report **

FUGRO TECHNICAL SERVICES LIMITED

Fugro Development Centre, 5 Lok Yi Street, Tai Lam, Tuen Mun, N.T., Hong Kong.

: +852 2450 8233 Fax : +852 2450 6138 E-mail: matlab@fugro.com Website: www.materialab.com



Report no.: 940891CA160281

Page 1 of 1

CALIBRATION CERTIFICATE OF SOUND CALIBRATOR

Client: Fugro Technical Services Ltd.

Project: Calibration Services

Client Supplied Information

Details of Unit Under Test, UUT

Description

Sound Calibrator

Manufacturer

Casella (Model no. CEL-120/1)

Serial No.

5230758

Next Calibration Date : 05-Feb-2017

Specification Limit

±0.5dB

Laboratory Information

Description

Reference Sound level meter

Equipment ID. :

R-119-1

Date of Calibration:

06-Feb-2016

Ambient Temperature: 21

Calibration Location:

Calibration Laboratory of MateriaLab

Method Used : By direct comparison

Calibration Results:

Parameters (Setting of UUT)	Mean Value (error of measurement)	Specification Limit(dB)
94dB	0.1 dB	±0.5dB
114dB	-0.1 dB	±0.50B

Remarks:

- 1. The equipment used in this calibration is traceable to recognized National Standards.
- 2. The mean value is the average of four measurements.
- 3. The equipment does comply with the specification limit.

Date: 16-2-2016 Certified by:

15 FEB 2016

Kwok Chi Wa (Assistant Manager)

** End of Report **







SOUTH CHINA NATIONAL CENTER OF METROLOGY
GUANGDONG INSTITUTE OF METROLOGY

校准证书

CALIBRATION CERTIFICATE

证书编号

SSD201504447

Certificate No.

第1页,共4页

Page of

MateriaLab Consultants Limited 委托方 Client Fugro Development Centre, 5 Lok Yi Street, Tai 委托方地址 Lam, Tuen Mun, N T., Hong Kong Add. of Client Sound Level Calibrator 计量器具名称 Description 型号规格 CEL-120/1 Model/Type 制造厂 CASELLA Manufacturer 出厂编号 5230950 设备编号 Equipment No. Serial No. 接收日期 2015年 07 月 27 日 M Date of Receipt 符合JJG 176-2005中1级技术要求 结论 Conclusion 校准日期 2015年 07 月 28 日 Date of Calibration

批准人 Approved Signatory 声ない

核 验 Checked by

校 准 Calibrated by

P东池理 哲奉起 证书专用章 Stamp



本中心地址:中国广州市广园中路松柏东街30号

邮政编码: 510405

电话: (8620)86594172 传真: (8620)86590743 投诉电话: (8620)26296063 E-mail: scm@scm.com.cn

Add: No.30, Songbaidong Street, Guangyuanzhong Road, Guangzhou, P. R. China

Post Code: 510405 Tel: (8620)86594172 Fax: (8620)86590743 Complaint Tel: (8620)26296063

证书真伪查询: www.scm.com.cn; www.mtpsp.com Certificate AuthenticityIdentify: www.scm.com.cn; www.mtpsp.com







说明

证书编号 SSD201504447 Certificate No.

DIRECTIONS

第 2 页, 共 4 页

Page of

1. 本中心是国家质量监督检验检疫总局在华南地区设立的国家法定计量检定机构,计量授权证书号是: (国)法计(2012)01043号、(国)法计(2012)01032号。本中心质量管理体系符合ISO/IEC 17025:2005标准的要求。

This laboratory is the National Legal Metrological Verification Institution in southern China set up by the General Administration of Quality Supervision, Inspection and Quarantine of the People's Republic of China (AQSIQ) under authorization certificates No.(2012)01043 & (2012)01032. The quality system is in accordance with ISO/IEC 17025:2005.

2. 本中心所出具的数据均可溯源至国家计量基准和国际单位制(SI)。

All data issued by this laboratory are traceable to national primary standards and International System of Units (SI).

3. 本次校准的技术依据:

Reference documents for the calibration:

JJG 176-2005 声校准器检定规程 V. R. of Sound Calibrators

4. 本次校准所使用的主要计量标准器具:

Major standards of measurement used in the calibration:

设备名称/型号	编号	证书号/有效期	计量特性
Name of Equipment	Serial No.	Certificate No.	Metrological
/Model		/Due Date	Characteristic
测量放大器	2160821	SSD201500612	1级
Measuring Amplifier /2636		72016-01-27	Grade 1
声校准器	2713562	SSD201503065	1级
Sound Calibrator		/2016-05-25	Grade 1

5. 校准地点、环境条件:

Place and environmental conditions of the calibration:

地点 声学/振动实验室 Acoustics/Vibration Lab. 温度 (23±3) ℃ 相对湿度 (50~60) %

Place

Temperature

RH

6. 被校准仪器限制使用条件:

Limiting condition of the instrument calibrated:


Note: 1. The results relate only to the items calibrated.

2. This certificate shall not be reproduced excent in full, without the written approval of our laboratory.

注: 1. 本证书校准结果只与受校准仪器有关。

^{2.} 未经本机构书面批准,不得部分复制此证书。







校准结果 RESULTS OF CALIBRATION

证书编号: SSD201504447

原始记录编号: 2201504447

第 3 页, 共 4 页

Certification No.

Record No.

Page of

1 外观: 合格

Apparent inspection: Pass

2 声压级 (dB): 见表1

Sound Pressure Level: Showed in table 1

表1 Table 1

标称值 (dB) Nominal Value	实测值(dB) Measured Value	允差(dB) Tolerance	结论 Conclusion	稳定度 (dB) Stabilization	稳定度允差(dB) Stabilization Tolerance	结论 Conclusion
94	93.93	±0.40	合格(Pass)	0.01	≤0.10	合格(Pass)
114	113.93	±0.40	合格(Pass)	0.01	≤0.10	合格(Pass)

3 频率: 见表2

Frequency: Showed in table 2

表2 Table 2

标称值(Hz)	实测值(Hz)	允差(%)	结论
Nominal Value	Measured Value	Tolerance	Conclusion
1000	1000.0	±1.0	

4 总失真: 见表3

Total harmonic distortion: Showed in table 3

表3 Table 3

频率(Hz) Frequency	声压级(dB) Sound Pressure Level	总失真(%) Total Harmonic Distortion	允差(%) Tolerance	结论 Conclusion
1000	94	0.1	≤3	合格(Pass)
1000	114	0.2	≤3	合格(Pass)







校准结果 **RESULTS OF CALIBRATION**

证书编号: SSD201504447

原始记录编号: 2201504447

第 4 页, 共 4 页

Record No.

Page of

说明(Note):

Certification No.

1 测量结果扩展不确定度:

Expanded uncertainty of measurement:

声压级: U=0.15 dB, k=2

Sound Pressure Level Calibration

频率: Urel=0.1%, k=2

Frequency

失真度: Urel=1.4%, k=2

Harmonic distortion

(依据JJF 1059.1-2012 测量不确定度评定与表示)

(According to JJF 1059.1-2012 Evaluation and Expression of Uncertainty in Measurement)

2 建议校准周期不超过1年。

The interval of calibration advised within one year.



Certificate of Conformity and Calibration

Instrument Model:-CEL-633A

Serial Number 2451028 Firmware revision V129-09

Microphone Type:-**CEL-251** Preamplifier Type:-CFI -495 Serial Number 1163 Serial Number 002850

Instrument Class/Type:-1

Applicable standards:-

IEC 61672: 2002 / EN 60651 (Electroacoustics - Sound Level Meters) IEC 60651 1979 (Sound Level Meters), ANSI S1.4: 1983 (Specifications For Sound Level Meters)

Note:- The test sequences performed in this report are in accordance with the current Sound level meter Standard - IEC61672. The combination of tests performed are considered to confirm the products electro-acoustic performance to all applicable standards including superceeded Sound Level Meter Standards - IEC60651 and IEC60804.

Test Conditions:-21.3 °c Test Engineer:-45.1 %RH October 26, 2015 Date of Issue:-

1008.8 mBar



Declaration of conformity:-

This test certificate confirms that the instrument specified above has been successfully tested to comply with the manufacturer's published specifications. Tests are performed using equipment traceable to national standards in accordance with Casella's ISO 9001:2008 quality procedures. This product is certified as being compliant to the requirements of the CE Directive.

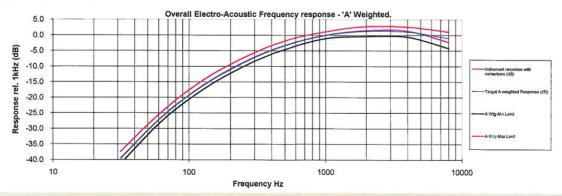
Test Summary:-

Self Generated Noise Test All Tests Pass Electrical Signal Test Of Frequency Weightings All Tests Pass Frequency & Time Weightings At 1 kHz All Tests Pass Level Linearity On The Reference Level Range **All Tests Pass** Toneburst Response Test All Tests Pass C-peak Sound Levels **All Tests Pass** Overload Indication **All Tests Pass** Acoustic Tests **All Tests Pass**

Combined Electro-Acoustic Frequency Response - A Weighted

Combined Electro-Acoustic Frequency Response - A Weighted (IEC 61672-3:2006)

The following A-Weighted frequency response graph shows this instruments overall frequency response based upon the application of multi-frequency pressure field calibrations. The microphones Pressure to Free field correction coefficients are applied to pressure response. Reference level taken at 1kHz.



Casella CEL Regen House, Wolseley Road, Kempston, Bedford MK42 7JY

Phone: +44(0) 1234 844100 Fax: +44(0) 1234 841490

Fax: +44(U) 1234 041430
E-mail: info@casellameasurement.com
Web: www.casellameasurement.com

Casella CEL, Inc. a subsidiary of IDEAL Industries Inc.

Unit 4 Buffalo. NY 14221

Toll Free. (800) 366-2966 Tel: (603) 672-0031 Fax: (603) 672-8053

info@casellausa.com www.casellausa.com E-mail:



Certificate of Conformity and Calibration

Instrument Model:-

CEL-633A

Serial Number

2451091

Firmware revision

V129-09

Microphone Type:-

CEL-251

Preamplifier Type:-

CEL -495

Serial Number

1207

Serial Number

002752

Instrument Class/Type:-

1

Applicable standards:-

IEC 61672: 2002 / EN 60651 (Electroacoustics - Sound Level Meters) IEC 60651 1979 (Sound Level Meters), ANSI S1.4: 1983 (Specifications For Sound Level Meters)

Note:- The test sequences performed in this report are in accordance with the current Sound level meter Standard - IEC61672. The combination of tests performed are considered to confirm the products electro-acoustic performance to all applicable standards including superceeded Sound Level Meter Standards - IEC60651 and IEC60804.

Test Conditions:-

21.4 °C

Test Engineer:-

45.5 %RH 1008.6 mBar Date of Issue:-

October 26, 2015

Declaration of conformity:-

This test certificate confirms that the instrument specified above has been successfully tested to comply with the manufacturer's published specifications. Tests are performed using equipment traceable to national standards in accordance with Casella's ISO 9001:2008 quality procedures. This product is certified as being compliant to the requirements of the CE Directive.

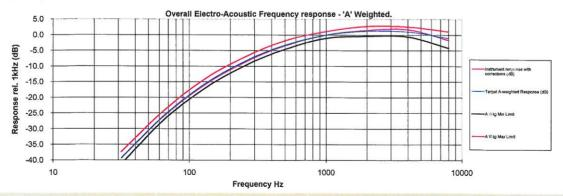
Test Summary:-

Self Generated Noise Test All Tests Pass Electrical Signal Test Of Frequency Weightings All Tests Pass Frequency & Time Weightings At 1 kHz All Tests Pass Level Linearity On The Reference Level Range **All Tests Pass** Toneburst Response Test All Tests Pass C-peak Sound Levels **All Tests Pass** Overload Indication All Tests Pass Acoustic Tests **All Tests Pass**

Combined Electro-Acoustic Frequency Response - A Weighted

Combined Electro-Acoustic Frequency Response - A Weighted (IEC 61672-3:2006)

The following A-Weighted frequency response graph shows this instruments overall frequency response based upon the application of multi-frequency pressure field calibrations. The microphones Pressure to Free field correction coefficients are applied to pressure response. Reference level taken at 1kHz.



Casella CEL Regen House, Wolseley Road, Kempston, Bedford MK42 7JY

Phone: +44(0) 1234 844100
Fax: +44(0) 1234 841490
E-mail: info@casellameasurement.com
Web: www.casellameasurement.com

Casella CEL, Inc. a subsidiary of IDEAL Industries, Inc.

415 Lawrence Bell Drive Unit 4

Buffalo, NY 14221

Toll Free. (800) 366-2966 Tel: (603) 672-0031 Fax: (603) 672-8053

E-mail: info@casellausa.com www.casellausa.com



Certificate of Conformity and Calibration

Instrument Model:-

CEL-633A

Serial Number Firmware revision 3756084 V129-09

Microphone Type:-Serial Number

CEL-251

1257

Preamplifier Type:-Serial Number

CFI -495 003538

Instrument Class/Type:-

1

Applicable standards:-

IEC 61672: 2002 / EN 60651 (Electroacoustics - Sound Level Meters)

IEC 60651 1979 (Sound Level Meters), ANSI S1.4: 1983 (Specifications For Sound Level Meters)

Note:- The test sequences performed in this report are in accordance with the current Sound level meter Standard - IEC61672. The combination of tests performed are considered to confirm the products electro-acoustic performance to all applicable standards including superceeded Sound Level Meter Standards - IEC60651 and IEC60804.

Test Conditions:-

25 °C 52 %RH

Test Engineer:-Date of Issue:-

Millie Duncan

1010 mBar

February 2, 2016

Declaration of conformity:-

This test certificate confirms that the instrument specified above has been successfully tested to comply with the manufacturer's published specifications. Tests are performed using equipment traceable to national standards in accordance with Casella's ISO 9001:2008 quality procedures. This product is certified as being compliant to the requirements of the CE Directive.

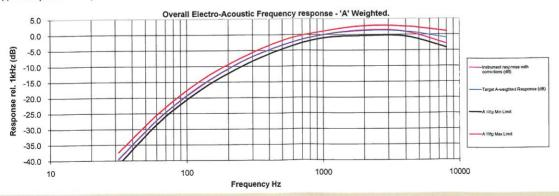
Test Summary:-

All Tests Pass Self Generated Noise Test All Tests Pass Electrical Signal Test Of Frequency Weightings All Tests Pass Frequency & Time Weightings At 1 kHz **All Tests Pass** Level Linearity On The Reference Level Range All Tests Pass Toneburst Response Test **All Tests Pass** C-peak Sound Levels **All Tests Pass** Overload Indication All Tests Pass Acoustic Tests

Combined Electro-Acoustic Frequency Response - A Weighted

Combined Electro-Acoustic Frequency Response - A Weighted (IEC 61672-3:2006)

The following A-Weighted frequency response graph shows this instruments overall frequency response based upon the application of multi-frequency pressure field calibrations. The microphones Pressure to Free field correction coefficients are applied to pressure response. Reference level taken at 1kHz.



Casella CEL Regen House, Wolseley Road, Kempston, Bedford MK42 7JY

Phone: +44(0) 1234 844100

Fax: +44(0) 1234 841490 E-mail: info@casellameasurement.com www.casellameasurement.com

Casella CEL. Inc. a subsidiary of IDEAL Industries, Inc.

415 Lawrence Bell Drive

Buffaln NY 14221

Toll Free. (800) 366-2966 Tel: (603) 672-0031 Fax: (603) 672-8053

E-mail: info@casellausa.com www.casellausa.com

Room 723 & 725, 7/F, Block B, Profit Industrial Building, 1-15 Kwai Fung Crescent, Kwai Fong, Hong Kong.. : (852)-24508238 : (852)-24508032 Fax Email : mcl@fugro.com.hk



Appendix E

Environmental Monitoring Schedule

Room 723 & 725, 7/F, Block B,

Profit Industrial Building, 1-15 Kwai Fung Crescent, Kwai Fong,

: (852)-24508238 : (852)-24508032 Fax Hong Kong. Email : mcl@fugro.com.hk



Project: KL/2014/03 - Kai Tak Development - Stage 3 Infrastructure Works for Developments at the **Southern Part of the Former Runway**

Impact Monitoring Schedule (May 2016)

Sun	Mon	Tue	Wed	Thur	Fri	Sat
1 May 2016	2	3	4 TSP Monitoring Noise Monitoring	5	6	7
8	9	10 TSP Monitoring Noise Monitoring	11	12	13	14
15	16 TSP Monitoring Noise Monitoring	17	18	19	20	21 TSP Monitoring Noise Monitoring
22	23	24	25	26	27 TSP Monitoring Noise Monitoring	28
29	30	31				

- 1. Monitoring Locations KTD1a: Centre of Excellence in Paediatric (Children's Hospital), KTD2a: G/IC Zone next to Kwun Tong Bypass (Future at Site 3C1), KER1a: Site Boundary at Cheung Yip Street
- 2. TSP Monitoring: 24-hours TSP Monitoring per 6 days, and 3 x 1-hour TSP Monitoring per 6 days (as required in case of complaints)
- 3. Noise Monitoring: Leg (30 min) between 0700 and 1900 hours.

Room 723 & 725, 7/F, Block B,

Profit Industrial Building, 1-15 Kwai Fung Crescent, Kwai Fong,

: (852)-24508238 : (852)-24508032 Fax Hong Kong. Email: mcl@fugro.com.hk



KL/2014/03 - Kai Tak Development - Stage 3 Infrastructure Works for Developments at the **Project: Southern Part of the Former Runway**

Impact Monitoring Schedule (June 2016)

Sun	Mon	Tue	Wed	Thur	Fri	Sat
			1 June 2016	2 TSP Monitoring Noise Monitoring	3	4
5	6	7	8 TSP Monitoring Noise Monitoring	9	10	11
12	13	14 TSP Monitoring Noise Monitoring	15	16	17	18
19	20 TSP Monitoring Noise Monitoring	21	22	23	24	25 TSP Monitoring Noise Monitoring
26	27	28	29	30 TSP Monitoring Noise Monitoring		

- 1. Actual monitoring may be subjected to change due to any safety concern or adverse weather condition
- 2. Monitoring Locations KTD1a: Centre of Excellence in Paediatric (Children's Hospital), KTD2a: G/IC Zone next to Kwun Tong Bypass (Future at Site 3C1), KER1a: Site Boundary at Cheung Yip Street
- 3. TSP Monitoring: 24-hours TSP Monitoring per 6 days, and 3 x 1-hour TSP Monitoring per 6 days (as required in case of complaints)
- 4. Noise Monitoring: Leg (30 min) between 0700 and 1900 hours.

Room 723 & 725, 7/F, Block B,

Profit Industrial Building, Tel
1-15 Kwai Fung Crescent, Kwai Fong, Fax
Hong Kong. Email

Tel : (852)-24508238 Fax : (852)-24508032 Email : mcl@fugro.com.hk



Project: KL/2014/03 - Kai Tak Development – Stage 3 Infrastructure Works for Developments at the Southern Part of the Former Runway

Impact Monitoring Schedule (July 2016)

Sun	Mon	Tue	Wed	Thur	Fri	Sat
					1 July 2016	2
3	4	5	6 TSP Monitoring Noise Monitoring	7	8	9
10	11	12 TSP Monitoring Noise Monitoring	13	14	15	16
17	18 TSP Monitoring Noise Monitoring	19	20	21	22	23 TSP Monitoring Noise Monitoring
24	25	26	27	28	29 TSP Monitoring Noise Monitoring	30
31						

- 1. Actual monitoring may be subjected to change due to any safety concern or adverse weather condition
- 2. Monitoring Locations KTD1a: Centre of Excellence in Paediatric (Children's Hospital), KTD2a: G/IC Zone next to Kwun Tong Bypass (Future at Site 3C1), KER1a: Site Boundary at Cheung Yip Street
- 3. TSP Monitoring: 24-hours TSP Monitoring per 6 days, and 3 x 1-hour TSP Monitoring per 6 days (as required in case of complaints)
- 4. Noise Monitoring: Leq (30 min) between 0700 and 1900 hours.

Room 723 & 725, 7/F, Block B,

Profit Industrial Building, 1-15 Kwai Fung Crescent, Kwai Fong,

: (852)-24508238 : (852)-24508032 Fax Hong Kong. Email: mcl@fugro.com.hk



KL/2014/03 - Kai Tak Development - Stage 3 Infrastructure Works for Developments at the **Project: Southern Part of the Former Runway**

Impact Monitoring Schedule (August 2016)

Sun	Mon	Tue	Wed	Thur	Fri	Sat
	1 August 2016	2	3	4 TSP Monitoring Noise Monitoring	5	6
7	8	9	10 TSP Monitoring Noise Monitoring	11	12	13
14	15	16 TSP Monitoring Noise Monitoring	17	18	19	20
21	22 TSP Monitoring Noise Monitoring	23	24	25	26	27 TSP Monitoring Noise Monitoring
28	29	30	31			

- 1. Actual monitoring may be subjected to change due to any safety concern or adverse weather condition
- 2. Monitoring Locations KTD1a: Centre of Excellence in Paediatric (Children's Hospital), KTD2a: G/IC Zone next to Kwun Tong Bypass (Future at Site 3C1), KER1a: Site Boundary at Cheung Yip Street
- 3. TSP Monitoring: 24-hours TSP Monitoring per 6 days, and 3 x 1-hour TSP Monitoring per 6 days (as required in case of complaints)
- 4. Noise Monitoring: Leq (30 min) between 0700 and 1900 hours.

Room 723 & 725, 7/F, Block B, Profit Industrial Building, 1-15 Kwai Fung Crescent, Kwai Fong, Hong Kong.. : (852)-24508238 : (852)-24508032 Fax : mcl@fugro.com.hk Email



Appendix F

Air Quality Monitoring Data

24-hour TSP Monitoring Result for Kai Tak Development - Stage 3 Infrastructure Works for Developments at the Southern Part of the Former Runway

KTD1a - Centre of Excellence in Paediatrics (Children's Hospital)

Start Date	Weather	Air Temperature	Atmospheric Pressure, Pa	Filter W	eight (g)	Particulate weight (g)		(m ³ /	Rate min.)	Average flow	Total volume	Conc. (ug/m³)	Action Level	Limit Level
	Condition	(K)	(mmHg)	Initial	Final	weight (g)	111110(1113)	Initial	Final	(m³/min.)	(m ³⁾	(ug/m)	(ug/m ³)	(ug/m ³)
4-May-16	Cloudy	298.8	758.6	2.9073	3.0051	0.0978	24	1.14	1.02	1.08	1602.9	61		
10-May-16	Cloudy	299.6	756.1	2.8908	2.9775	0.0867	24	1.26	1.27	1.26	1860.0	47		
16-May-16	Fine	297.8	758.5	2.8833	3.0513	0.1680	24	1.05	1.08	1.07	1584.7	106	177	260
21-May-16	Fine	299.5	754.5	2.8730	3.0061	0.1331	24	1.51	1.52	1.51	2244.6	59	177	200
27-May-16	Cloudy	300.5	754.9	2.8862	2.9647	0.0785	24	1.13	1.14	1.14	1634.8	48		
•											Min	47		
											Max	106		

Average

Average

85

64

KTD2a - G/IC Zone next to Kwun Tong Bypass (Future Hospital at Site 3C1)

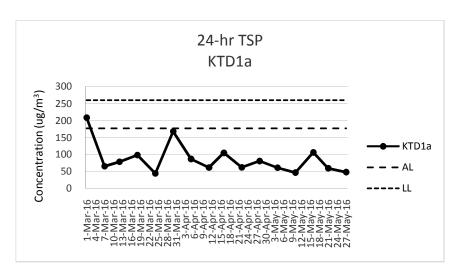
	Tibza - Offic Zoffe flexit to Nwaff Toting Dypass (1 ditale flospital at offic 301)													
	Weather	Air	Atmospheric	Filtor W	eight (g)	Particulate	Sampling	Flow	Rate	Average	Total	Conc.	Action	Limit
Start Date		Temperature	Pressure, Pa	I IIIGI VV	eigiit (g)	weight (g)		/mº/i	min.)	flow	volume		Level	Level
	Condition	(K)	(mmHg)	Initial	Final	weight (g)	111110(1113)	Initial	Final	(m³/min.)	(m ³⁾	(ug/m ³)	(ug/m ³)	(ug/m ³)
4-May-16	Cloudy	298.8	758.6	2.8870	2.9983	0.1113	24	1.45	1.49	1.47	2113.0	53		
10-May-16	Cloudy	299.6	756.1	2.9016	2.9688	0.0672	24	1.44	1.45	1.45	2084.4	32		
16-May-16	Fine	297.8	758.5	2.8886	3.0497	0.1611	24	1.42	1.42	1.42	2038.8	79	157	260
21-May-16	Fine	299.5	754.5	2.8842	2.9362	0.0520	24	1.58	1.52	1.55	2234.7	23	137	200
27-May-16	Cloudy	300.5	754.9	2.8314	2.9118	0.0804	24	1.58	1.52	1.55	2233.0	36		
											Min	23		
											Max	79		
											Average	45		

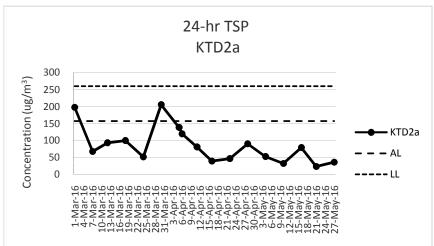
KER1a - Site Boundary at Cheung Yip Street

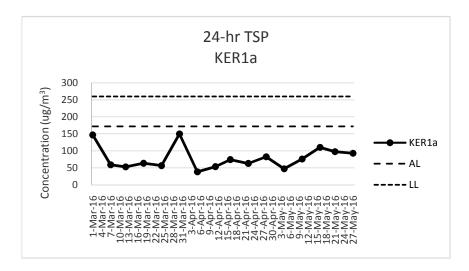
NEK Ia - SI	ER 1a - Site Boundary at Cheung Tip Street													
Start Date	Weather	Air Temperature	Atmospheric Pressure, Pa	Filter W	eight (g)	Particulate weight (g)		(m ³ /	Rate min.)	Average flow	Total volume	Conc.	Action Level	Limit Level
	Condition	(K)	(mmHg)	Initial	Final	weight (g)	Time(III3)	Initial	Final	(m³/min.)	(m ³⁾	(ug/m³)	(ug/m ³)	(ug/m ³)
4-May-16	Cloudy	298.8	758.6	2.8930	2.9750	0.0820	24	1.19	1.19	1.19	1736.8	47		
10-May-16	Cloudy	299.6	756.1	2.9191	3.0344	0.1153	24	1.06	1.06	1.06	1519.3	76		
16-May-16	Fine	297.8	758.5	2.9048	3.0789	0.1741	24	1.11	1.06	1.09	1576.4	110	172	260
21-May-16	Fine	299.5	754.5	2.8786	3.0408	0.1622	24	1.11	1.11	1.11	1663.9	97	172	200
27-May-16	Cloudy	300.5	754.9	2.8916	3.0405	0.1489	24	1.10	1.11	1.11	1602.8	93		
											Min	47		
											Max	110		

Note:

<u>Underline</u>: Exceedance of Action Level <u>Underline and Bold</u>: Exceedance of Limit Level







Note:

- 1) The major activities being carried out on site during the reporting period can be referred to Section 1.3.2.
- 2) The weather conditions during the reporting period can be referred to Appendix K.
- 3) Any other factors which might affect the monitoing results can be referred to Section 2.6.4.
- 4) QA/QC results, calibration results and detection limits can be referred to Appendix D.

Room 723 & 725, 7/F, Block B, Profit Industrial Building, 1-15 Kwai Fung Crescent, Kwai Fong, Hong Kong.. : (852)-24508238 : (852)-24508032 Fax : mcl@fugro.com.hk Email



Appendix G

Noise Monitoring Data

Noise Impact Monitoring Result for Kai Tak Development - Stage 3 Infrastructure Works for Developments at the Southern Part of the Former Runway

KTD 1a: Centre of Excellence in Paediatrics (Children's Hospital)

Date	Start Time	Leq 30min dB(A)	Wind Speed (m/s)	Weather
4-May-16	12:14	65	0.4	Cloudy
10-May-16	10:07	67	1.3	Cloudy
16-May-16	9:39	71	1.3	Fine
21-May-16	9:42	71	1.4	Fine
27-May-16	11:29	68	0.0	Cloudy
	Max	71		
	Min	65		

KTD 2a: G/IC Zone next to Kwun Tong Bypass (Future Hospital at Site 3C1)

1112 201 0110 2	one next to itw	(i dtare riospitar	at one of i	
Date	Start Time	Leq 30min dB(A)	Wind Speed (m/s)	Weather
4-May-16	11:24	60	1.3	Cloudy
10-May-16	9:30	63	1.7	Cloudy
16-May-16	10:15	60	2.1	Fine
21-May-16	9:04	58	1.6	Fine
27-May-16	10:38	62	3.3	Cloudy
	Max	63		
	Min	58		
	Limit Level	75		

KER 1a: Site Boundary at Cheung Yip Street

Limit Level

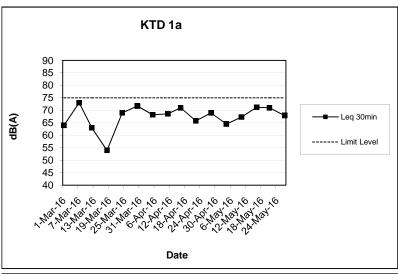
INDIX 10. OILE D	Soundary at Che		1 10 1	ir .
Date	Start Time	Leq 30min dB(A)	Wind Speed (m/s)	Weather
		. ,	` ,	
4-May-16	12:49	69	1.2	Cloudy
10-May-16	10:43	68	1.2	Cloudy
16-May-16	9:04	68	1.9	Fine
21-May-16	10:29	69	1.4	Fine
27-May-16	9:54	68	1.3	Cloudy
	Max	69		
	Min	68		
	I imit I evel	75		

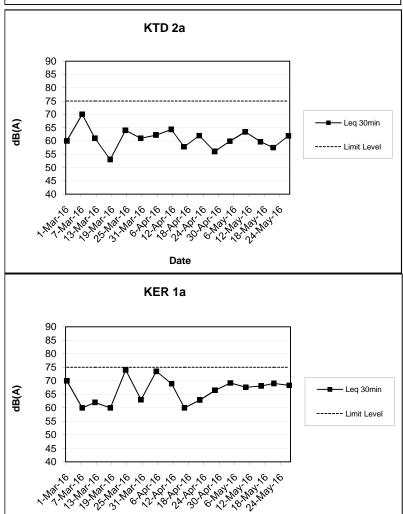
Note:

KTD1a: Façade Measurement

KTD2a & KER1a: Free-field measurement (+3dB(A) correction has been applied)

No raining or wind with speed over 5 m/s was observed during noise monitoring according to the onsite observation.





Note:

- 1) The major activities being carried out on site during the reporting period can be referred to Section 1.3.2.
- 2) The weather conditions during the reporting period can be referred to Appendix K.

Date

- 3) Any other factors which might affect the monitoing results can be referred to Section 3.7.2.
- 4) QA/QC results, calibration results and detection limits can be referred to Appendix D.

Room 723 & 725, 7/F, Block B, Profit Industrial Building, 1-15 Kwai Fung Crescent, Kwai Fong, Hong Kong.. : (852)-24508238 : (852)-24508032 Fax : mcl@fugro.com.hk Email



Appendix H

Events and Action Plan

Room 723 & 725, 7/F, Block B, Profit Industrial Building, 1-15 Kwai Fung Crescent, Kwai Fong, Hong Kong.. : (852)-24508238 : (852)-24508032 : mcl@fugro.com.hk Tel Fax Email



	Plan for Construct		TON	
EVENT	ET	IEC	ER	Contractor
Action Level				
Exceedance for one sample.	I. Identify sources, investigate the causes of complaint and propose remedial measures. Inform IEC and ER. Repeat measurement to confirm finding;. Increase monitoring frequency	Check monitoring data submitted by the ET. Check the Contractor's working methods.	Notify the Contractor.	Rectify any unacceptable practices. Amend working methods agreed with the ER as appropriate.
Exceedance for two or more consecutive samples.	1. Identify sources. 2. Inform the IEC and ER. 3. Advise the ER on the effectiveness of the proposed remedial measures; 4. Repeat measurements to confirm findings. 5. Increase monitoring frequency to daily. 6. Discuss with the IEC, ER and Contractor on remedial action required. 7. If exceedance continues, arrange meeting with the IEC, Contractor and ER. 8. If exceedance stops, cease additional monitoring.	1. Check monitoring data submitted by the ET. 2. Check the Contractor's working methods. 3. Discuss with the ET, ER and Contractor on possible remedial measures if required. 4. Advise the ER on the effectiveness of proposed remedial measures if required.	Notify the Contractor. Ensure remedial measures properly implemented.	1. Submit proposals for remedial action to the ER within 3 working days of notification. 2. Implement the agreed proposals. 3. Amend proposal as appropriate
Limit Level Exceedance for one sample.	1. Identify sources, investigate causes of exceedance and proposed remedial measures. 2. Inform the IEC, ER, and Contractor. 3. Repeat measurement to confirm finding. 4. 4. Increase monitoring frequency to daily. 5. Assess effectiveness of the Contractor's remedial action and keep the IEC and ER informed of the results	1. Check monitoring data submitted by the ET. 2. Check the Contractor's working methods. 3. Discuss with the ET, ER and Contractor on possible remedial measures. 4. Advise the ER and ET on the effectiveness of the proposed remedial measures. 5. Supervise the implementation of remedial measures.	Confirm receipt of the notification of exceedance in writing. Notify the Contractor. Ensure remedial measures are properly implemented.	1. Take immediate action to avoid further exceedance. 2. Submit proposals for remedial action to the ER and copy to the ET and IEC within 3 working days of notification. 3. Implement the agreed proposals. 4. Amend proposal as appropriate.
Exceedance for two or more consecutive samples	1. Notify the IEC, ER and Contractor. 2. Identify sources. 3. Repeat measurements to confirm findings. 4. Increase monitoring frequency to daily. 5. Carry out analysis of the Contractor's working procedures with the ER to determine the possible mitigation to be implemented. 6. Arrange meeting with the IEC and ER to	Discuss amongst the ER, ET and Contractor on the potential remedial action. Review the Contractor's remedial action whenever necessary to assure their effectiveness and advise the ER and ET accordingly. Supervise the implementation of remedial measures.	Confirm receipt of the notification of exceedance in writing. Notify the Contractor. In consultation with the IEC and ET, agree with the Contractor on the remedial measures to be implemented. Ensure remedial measures are properly implemented. If exceedance	Take immediate action to avoid further exceedance. Submit proposals for remedial action to the ER and copy to the IEC and ET within 3 working days of notification. Implement the agreed proposals. Resubmit proposals if problems still not under control. Stop the relevant portion of works as

Room 723 & 725, 7/F, Block B, Profit Industrial Building, 1-15 Kwai Fung Crescent, Kwai Fong, Hong Kong.. : (852)-24508238 : (852)-24508032 : mcl@fugro.com.hk Tel Fax Email



EVENT	ACTION								
EVENT	ET	IEC	ER	Contractor					
	discuss the remedial action to be taken. 7. Assess the effectiveness of the Contractor's remedial action and keep the IEC, EPD and ER informed of the results. 8. If exceedance stops, cease additional monitoring		continues, consider what portion of works is responsible and instruct the Contractor to stop that portion of works until the exceedance is abated.	determined by the ER until the exceedance is abated.					

Room 723 & 725, 7/F, Block B,

Profit Industrial Building, 1-15 Kwai Fung Crescent, Kwai Fong, Hong Kong.. : (852)-24508238 : (852)-24508032 Tel Fax : mcl@fugro.com.hk Email



Event and Action Plan for Noise Impact

	1 Plan for Noise imp		ΓΙΟΝ	
EVENT	ET	IEC	ER	Contractor
Action Level	1.Notify the IEC, ER and Contractor. 2.Carry out investigation. 3.Report the results of investigation to the IEC and Contractor. 4.Discuss jointly with the ER and Contractor and formulate remedial measures. 5.Increase the monitoring frequency to check the mitigation effectiveness	Review the monitoring data submitted by the ET. Review the construction methods and proposed redial measures by the Contractor, and advise the ET and ER if the proposed remedial measures would be sufficient	Notify the Contractor. Require the Contractor to propose remedial measures for implementation if required.	Submit noise mitigation proposals to the ER and copy to the IEC and ET. Implement noise mitigation proposals.
Limit Level	1.Notify the IEC, ER and Contractor. 2.Identify sources. 3.Repeat measurements to confirm findings. 4.Carry out analysis of the Contractor's working procedures with the ER and Contractor to determine possible mitigations to be implemented. 5.Record the causes and action taken for the exceedances. 6.Increase the monitoring frequency. 7.Assess the effectiveness of the Contractor's remedial action with the ER and keep the IEC informed of the results. 8.If exceedance stops, cease additional monitoring	1.Discuss amongst the ER, ET and Contractor on the potential remedial action. 2.Review the Contractor's remedial action whenever necessary to assure their effectiveness and advise the ER accordingly. 3.Supervise the implementation of remedial measures.	1. Confirm receipt of notification of exceedance in writing. 2. Notify the Contractor. 3. Require the Contractor to propose remedial measures for the analysed noise problems. 4. Ensure remedial measures are properly implemented. 5. If exceedance continues, consider what portion of work is responsible and instruct the Contractor to stop that portion of works until the exceedance is abated.	1.Take immediate action to avoid further exceedance. 2.Submit proposals for remedial action to the ER and copy to the ET and IEC within 3 working days of notification. 3.Implement the agreed proposals. 4.Resubmit proposals if problems still not under control. 5.Stop the relevant portion of works as determined by the ER until the exceedance is abated.

Room 723 & 725, 7/F, Block B,

Profit Industrial Building, 1-15 Kwai Fung Crescent, Kwai Fong, Hong Kong.. : (852)-24508238 : (852)-24508032 Tel Fax : mcl@fugro.com.hk Email



Event and Action Plan for Landscape and Visual Impact

EVENT	ACTION					
EVENT	ET	IEC	ER	Contractor		
Non-conformity on one occasion	1. Identify Source 2. Inform the IEC and the ER 3. Discuss remedial actions with the IEC, the ER and the Contractor 4. Monitor remedial actions until rectification has been completed	Check report Check the Contractor's working method Discuss with the ET and the Contractor on possible remedial measures Advise the ER on effectiveness of proposed remedial measures. Check implementation of remedial measures.	Notify Contractor Ensure remedial measures are properly implemented	Amend working methods Rectify damage and undertake any necessary replacement		
Repeated Non-conformity	1. Identify Source 2. Inform the IEC and the ER 3. Increase monitoring frequency 4. Discuss remedial actions with the IEC, the ER and the Contractor 5. Monitor remedial actions until rectification has been completed 6. If exceedance stops, cease additional monitoring	Check monitoring report Check the Contractor's working method Discuss with the ET and the Contractor on possible remedial measures Advise the ER on effectiveness of proposed remedial measures Supervise implementation of remedial measures.	Notify the Contractor Ensure remedial measures are properly implemented	Amend working methods Rectify damage and undertake any necessary replacement		

Room 723 & 725, 7/F, Block B, Profit Industrial Building, 1-15 Kwai Fung Crescent, Kwai Fong, Hong Kong.. : (852)-24508238 : (852)-24508032 Tel Fax : mcl@fugro.com.hk Email



Appendix I

Waste Flow Table

Room 723 & 725, 7/F, Block B, Profit Industrial Building,

1-15 Kwai Fung Crescent, Kwai Fong, Hong Kong.. Tel : (852)-24508238 Fax : (852)-24508032 Email : mcl@fugro.com.hk



	Actual Quantities of Inert C&D Materials Generated Monthly					Actual Quantities of Non-inert C&D Wastes Generated Monthly					
Monthly Ending	Total Quantity Generated (Inert C&D)	Hard Rock and Large Broken Concrete	Reused in the Contract	Reused in other Projects	Disposed as Public Fill	Imported Fill	Metals	Paper/ cardboard packaging	Plastics (see Note 2)	Chemical Waste	Others, e.g. general refuse
	(in '000m ³)	(in '000m ³)	(in '000m ³)	(in '000m ³)	(in '000m ³)	(in '000m ³)	(in '000 kg)	(in '000kg)	(in '000kg)	(in '000kg)	(in '000m ³)
2016 Jan	0.159	0.101	0.058	Nil	Nil	Nil	Nil	0.023	0.00002	0.0158	0.0335
2016 Feb	0.291	0.050	0.241	Nil	Nil	Nil	1.34	0.023	0.00002	0.0158	0.0335
2016 Mar	2.7389	0.0407	0.0662	Nil	2.632	Nil	5.92	0.023	0.00002	0.0158	0.0571
2016 Apr	4.1718	0.0578	0.462	Nil	3.652	Nil	12.5	0.023	0.00002	0.0158	0.0426
2016 May	3.592	Nil	0.299	Nil	3.293	Nil	5.23	0.023	0.00002	0.0158	0.0621
2016 June											
2016 July											
2016 Aug											
2016 Sept											
2016 Oct											
2016 Nov											
2016 Dec											
Total	10.9527	0.2495	1.1262	Nil	9.577	Nil	24.99	0.115	0.0001	0.079	0.2288

Note:

¹⁾ The waste flow table shall also include C&D materials that are specified in the Contract to be imported for use at the Site.

²⁾ Plastics refer to plastic bottles/containers, plastic sheets/foam from packaging materials.

Room 723 & 725, 7/F, Block B,

Profit Industrial Building, 1-15 Kwai Fung Crescent, Kwai Fong, : (852)-24508238 : (852)-24508032 Fax Hong Kong.. Email : mcl@fugro.com.hk



Appendix J

Environmental Mitigation Implementation Schedule (EMIS)

Room 723 & 725, 7/F, Block B, Profit Industrial Building,

1-15 Kwai Fung Crescent, Kwai Fong, Hong Kong.. Tel : (852)-24508238 Fax : (852)-24508032 Email : mcl@fugro.com.hk



EIA Ref	EM&A Ref	Environmental Protection Measures / Mitigation Measures	Who to implement the measure	Location / Timing	Construction Phase Implementation Status
Air Quality Measur	res_				
New Distributor Ro	oads Serving the Pla	anned KTD			
AEIAR-130/2009 S3.2	AEIAR 130/2009 EM&A Manual S2.2	8 times daily watering of the work site with active dust emitting activities.		All relevant worksites	Implemented
Decommissioning	of the Radar Station	n of the former Kai Tak Airport			1
AEIAR-130/2009 S5.2.19	AEIAR 130/2009 EM&A Manual S4.2.4	The excavation area should be limited to as small in size as possible and backfilled with clean and/or treated soil shortly after excavation work. The exposed excavated area should be covered by the tarpaulin during night time. The top layer soils should be sprayed with fine misting of water immediately before the excavation.	Contractor	All relevant worksites	Not Applicable
Trunk Road T2					1
AEIAR-174/2013 S4.9.2.1	AEIAR-174/2013 EM&A Manual S2.3.1.1	Watering of the construction areas 12 times per day to reduce dust emissions by 91.7%, with reference to the "Control of Open Fugitive Dust Sources" (USEPA AP-42). The amount of water to be applied would be 0.91L/m2 for the respective watering frequency.	Contractor	All relevant worksites	Implemented
		Dust enclosures with watering would be provided along the loading ramps and conveyor belts for unloading the C&D materials to the barge for dust suppression.	Contractor	All relevant worksites	Not Applicable
		8 km per hour is the recommended limit of the speed for vehicles on unpaved site roads.	Contractor	All relevant worksites	Implemented
		Good Site Practices			
AEIAR-130/2009	AEIAR 130/2009	Stockpiling site(s) should be lined with impermeable sheeting and bunded. Stockpiles should	Contractor	All relevant	Implemented

Room 723 & 725, 7/F, Block B, Profit Industrial Building,

1-15 Kwai Fung Crescent, Kwai Fong, Hong Kong.. Tel : (852)-24508238 Fax : (852)-24508032 Email : mcl@fugro.com.hk



EIA Ref	EM&A Ref	Environmental Protection Measures / Mitigation Measures	Who to implement the measure	Location / Timing	Construction Phase Implementation Status
S3.2, S5.2.19, AEIAR-174/2013	EM&A Manual S2.2, S4.2, AEIAR- 174/2013 EM&A Manual S2.3.1.2	be fully covered by impermeable sheeting to reduce dust emission.		worksites	
\$4.9.2.2		Use of regular watering to reduce dust emissions from exposed site surfaces and unpaved roads, particularly during dry weather. Use of frequent watering for particularly dusty construction areas and areas close to ASRs.	Contractor	All relevant worksites	Implemented
		Misting for the dusty material should be carried out before being loaded into the vehicle. Any vehicle with an open load carrying area should have properly fitted side and tail boards.	Contractor	All relevant worksites	Implemented
		Material having the potential to create dust should not be loaded from a level higher than the side and tail boards and should be dampened and covered by a clean tarpaulin.	Contractor	All relevant worksites	Implemented
		Tarpaulin covering of all dusty vehicle loads transported to, from and between site locations; The tarpaulin should be properly secured and should extent at least 300 mm over the edges of the sides and tailboards. The material should also be dampened if necessary before transportation.	Contractor	All relevant worksites	Implemented
		The vehicles should be restricted to maximum speed of 10 km per hour. Confined haulage and delivery vehicle to designated roadways insider the site. Onsite unpaved roads should be compacted and kept free of lose materials.	Contractor	All relevant worksites	Implemented
		Vehicle washing facilities should be provided at every vehicle exit point. Every vehicle should be washed to remove any dusty materials from its body and wheels before leaving the construction sites.	Contractor	All relevant worksites	Implemented
		The area where vehicle washing takes place and the section of the road between the washing facilities and the exit point should be paved with concrete, bituminous materials or hardcores.			
		Every main haul road should be scaled with concrete and kept clear of dusty materials or sprayed with water so as to maintain the entire road surface wet.	Contractor	All relevant worksites	Implemented
		Every stock of more than 20 bags of cement or dry pulverised fuel ash (PFA) should be covered entirely by impervious sheeting or placed in an area sheltered on the top and the 3 sides.	Contractor	All relevant worksites	Implemented

Room 723 & 725, 7/F, Block B, Profit Industrial Building,

1-15 Kwai Fung Crescent, Kwai Fong, Hong Kong..

Tel : (852)-24508238 fong, Fax : (852)-24508032 Email : mcl@fugro.com.hk



EIA Ref EM&A Ref		Environmental Protection Measures / Mitigation Measures	Who to implement the measure	Location / Timing	Construction Phase Implementation Status
		Cement or dry PFA delivered in bulk should be stored in a closed silo fitted with an audible high level alarm which is interlocked with the material filling line and no overfilling is allowed.	Contractor	All relevant worksites	Implemented
		Loading, unloading, transfer, handling or storage of bulk cement or dry PFA should be carried out in a totally enclosed system or facility, and any vent or exhaust should be fitted with an effective fabric filter or equivalent air pollution control system.	Contractor	All relevant worksites	Implemented
		Side enclosure and covering of any aggregate or dusty material storage piles to reduce emissions. Where this is not practicable owing to frequent usage, watering shall be applied to aggregate fines.	Contractor	All relevant worksites	Implemented
		Open stockpiles shall be avoided or covered. Prevent placing dusty material storage piles near ASRs.	Contractor	All relevant worksites	Implemented
		Routing of vehicles and position of construction plant should be at the maximum possible distance from ASRs.	Contractor	All relevant worksites	Not Applicable
		<u>Dark smoke</u>			
		Dark smoke emission shall be control in accordance with the Air Pollution Control (Smoke) Regulation and ETWB TCW 19/2005.	Contractor	All relevant worksites	Implemented
		Plant and equipment should be well maintained to prevent dark smoke emission.	Contractor	All relevant worksites	Implemented
Noise Measures					
Trunk Road T2					
AEIAR-174/2013 \$5.9.2.1	AEIAR-174/2013 EM&A Manual S3.4.1.1	The use of quieter plant, including Quality Powered Mechanical Equipment (QPME) is specified for the list of equipment: • Concrete lorry mixer • Dump Truck, 5.5 tonne < gross vehicle weight <= 38 tonne • Generator, Super Silenced, 70 dB(A) at 7m	Contractor	All relevant worksites	Implemented

Room 723 & 725, 7/F, Block B, Profit Industrial Building,

1-15 Kwai Fung Crescent, Kwai Fong, Hong Kong..



EIA Ref	EM&A Ref	Environmental Protection Measures / Mitigation Measures	Who to implement the measure	Location / Timing	Construction Phase Implementation Status
		 Poker, vibratory, Hand-held (electric) Water Pump, Submersible (Electric) Mobile Crane - KOBELCO CKS900 Excavator, wheeled/tracked - HYUNDAI R80CR-9 			
		Use of temporary or fixed noise barriers with a surface density of at least 10kg/m² to screen noise from movable and stationary plant.	Contractor	All relevant worksites	Not Applicable
		Use of enclosures with covers at top and three sides and a surface density of at least 10kg/m ² to screen noise from generally static noisy plant such as air compressors.	Contractor	All relevant worksites	Not Applicable
		Use of acoustic fabric for the silent piling system, drill rigs, rock drills etc.	Contractor	All relevant worksites	Partially Implemented
		Good Site Practices			
AEIAR-130/2009 S3.3, S5.3.10, AEIAR-174/2013	AEIAR 130/2009 EM&A Manual S2.3, S4.3.2, AEIAR-174/2013 EM&A Manual	Only well-maintained plant should be operated on-site and plant shall be serviced regularly during the construction/ decommissioning program.	Contractor	All relevant worksites	Implemented
\$5.9.2.1		Silencers or mufflers on construction equipment should be utilized and shall be properly maintained during the construction/ decommissioning program.	Contractor	All relevant worksites	Not Applicable
	S3.4.1.1	Mobile plant, if any, should be sited as far away from NSRs as possible.	Contractor	All relevant worksites	Implemented
		Machines and plant (such as trucks) that may be in intermittent use shall be shut down between works periods or should be throttled down to a minimum.	Contractor	All relevant worksites	Implemented
		Plant known to emit noise strongly in one direction shall, wherever possible, be orientated so that the noise is directed away from the nearby NSRs.	Contractor	All relevant worksites	Implemented
		Material stockpiles and other structures should be effectively utilized, wherever practicable, in screening noise from on-site construction/ decommissioning activities.	Contractor	All relevant worksites	Implemented

Room 723 & 725, 7/F, Block B, Profit Industrial Building,

1-15 Kwai Fung Crescent, Kwai Fong, Hong Kong..



EIA Ref	EM&A Ref	Environmental Protection Measures / Mitigation Measures	Who to implement the measure	Location / Timing	Construction Phase Implementation Status
		Use of site hoarding as a noise barrier to screen noise at low level NSRs.	Contractor	All relevant worksites	Implemented
		For the use of hand held percussive breakers (with mass of above 10kg) and portable air compressors (supply air at 500 kPa or above), the noise level of such PME shall comply with a stringent noise emission standard and a noise emission label shall be obtained from the DEP before use at any time in construction site.	Contractor	All relevant worksites	Implemented
		Quiet powered mechanical equipment (PME) shall be used for the construction of the Project.	Contractor	All relevant worksites	Implemented
		Full enclosures shall be used to screen noise from relatively static PMEs (including air compressor, bar bender, concrete pump, generator and water pump) from sensitive receiver(s).	Contractor	All relevant worksites	Not Applicable
		Movable cantilevered noise barriers shall be used to screen noise from mobile PMEs (including asphalt paver, breaker, excavator and hand-held breaker) from sensitive receiver(s). These movable cantilevered noise barriers shall be located close to the mobile PMEs and shall be moved/adjusted iteratively in step with each movement of the corresponding mobile PMEs in order to maximize their noise reduction effects.	Contractor	All relevant worksites	Not Applicable
		Only approved or exempted Non-road Mobile Machineries (NRMMs) including regulated machines and non-road vechicles with proper labels are allowed to be used in specified activities on-site.	Contractor	All relevant worksites	Implemented
Water Quality Mea	asures				
Trunk Road T2					
		Accidental Spillage			
AEIAR-174/2013 S6.4.8.5	AEIAR-174/2013 EM&A Manual S4.2.1.1	All bentonite slurry should be stored in a container that resistant to corrosion, maintained in good conditions and securely closed; The container should be labelled in English and Chinese and note that the container is for storage of bentonite slurry only.	Contractor	All relevant worksites	Implemented

Room 723 & 725, 7/F, Block B, Profit Industrial Building,

1-15 Kwai Fung Crescent, Kwai Fong, Hong Kong..



EIA Ref	EM&A Ref	Environmental Protection Measures / Mitigation Measures	Who to implement the measure	Location / Timing	Construction Phase Implementation Status
		The storage container should be placed on an area of impermeable flooring and bunded with capacity to accommodate 110% of the volume of the container size or 20% by volume stored in the area and enclosed with at least 3 sides.	Contractor	All relevant worksites	Implemented
		The storage container should be sufficiently covered to prevent rainfall entering the container or bunded area (water collected within the bund must be tested and disposed of as chemical waste, if necessary). An emergency clean up kit shall be readily available where bentonite fluid will be stored or used.	Contractor	All relevant worksites	Implemented
		The handling and disposal of bentonite slurries should be undertaken in accordance within ProPECC PN 1/94. Surplus bentonite slurries used in construction works shall be reconditioned and reused wherever practicable. Residual bentonite slurry shall be disposed of from the site as soon as possible as stipulated in Clause 8.56 of the General Specification for Civil Engineering Works. The Contractor should explore alternative disposal outlets for the residual bentonite slurry (dewatered bentonite slurry to be disposed to a public filling area and liquid bentonite slurry, if mixed with inert fill material, to be disposed to a public filling area) and disposal at landfill should be the last resort.	Contractor	All relevant worksites	Implemented
AEIAR-174/2013 \$6.4.8.8	AEIAR-174/2013 EM&A Manual S4.2.1.1	In order to protect against impacts to the surrounding marine waters of the KTTS and Victoria Harbour in the event of an accidental spillage of fuel or oil, the Contractor will be required to prepare a spill response plan to the satisfaction of AFCD, EPD, FSD, Police, TD and WSD to define procedures for the control, containment and clean-up of any spillage that could occur on the construction site.	Contractor	All relevant worksites	Implemented
		Dredging, Reclamation and Filling			
		No dredging, reclamation or filling in the marine environment shall be carried out.	Contractor	All relevant worksites	Implemented
Decommissioning	of the Radar Station	n of the former Kai Tak Airport			
		Building Demolition			

Room 723 & 725, 7/F, Block B, Profit Industrial Building,

1-15 Kwai Fung Crescent, Kwai Fong, Hong Kong..



EIA Ref	EM&A Ref	Environmental Protection Measures / Mitigation Measures	Who to implement the measure	Location / Timing	Construction Phase Implementation Status
AEIAR-130/2009 S5.4	AEIAR 130/2009 EM&A Manual S4.4	The site practices outlined in ProPECC PN 1/94 "Construction Site Drainage" should be followed as far as practicable in order to minimise surface runoff and the chance of erosion.	Contractor	All relevant worksites	Not Applicable
	54.4	There is a need to apply to EPD for a discharge licence under the WPCO for discharging effluent from the construction site. The discharge quality is required to meet the requirements specified in the discharge licence. All the runoff, wastewater or extracted groundwater generated from the works areas should be treated so that it satisfies all the standards listed in the TM-DSS. It is anticipated that the wastewater generated from the works areas would be of small quantity. Monitoring of the treated effluent quality from the works areas should be carried out in accordance with the WPCO license which is under the ambit of regional office (RO) of EPD.	Contractor	All relevant worksites	Implemented
		General Construction Works			
		Construction Runoff			
AEIAR- 130/2009 S3.4, S5.4/ AEIAR- 174/2013 S6.4.8.1	AEIAR 130/2009 EM&A Manual S2.4, S4.4/ AEIAR- 174/2013 EM&A Manual S4.2.1.1	Exposed soil areas should be minimised to reduce the potential for increased siltation, contamination of runoff, and erosion. Construction runoff related impacts associated with the above ground construction activities can be readily controlled through the use of appropriate mitigation measures which include the use of sediment traps and adequate maintenance of drainage systems to prevent flooding and overflow.	Contractor	All relevant worksites	Implemented
		Construction site should be provided with adequately designed perimeter channel and pretreatment facilities and proper maintenance. The boundaries of critical areas of earthworks should be marked and surrounded by dykes or embankments for flood protection. Temporary ditches should be provided to facilitate runoff discharge into the appropriate watercourses, via a silt retention pond. Permanent drainage channels should incorporate sediment basins or traps and baffles to enhance deposition rates. The design of efficient silt removal facilities should be based on the guidelines in Appendix A1 of ProPECC PN 1/94.	Contractor	All relevant worksites	Implemented
		Ideally, construction works should be programmed to minimise surface excavation works during the rainy season (April to September). All exposed earth areas should be completed as soon as possible after earthworks have been completed, or alternatively, within 14 days of the cessation of earthworks where practicable. If excavation of soil cannot be avoided during the	Contractor	All relevant worksites	Implemented

Room 723 & 725, 7/F, Block B, Profit Industrial Building,

1-15 Kwai Fung Crescent, Kwai Fong, Hong Kong..



EIA Ref	EM&A Ref	Environmental Protection Measures / Mitigation Measures	Who to implement the measure	Location / Timing	Construction Phase Implementation Status
		rainy season, or at any time of year when rainstorms are likely, exposed slope surfaces should be covered by tarpaulin or other means.			
		Sediment tanks of sufficient capacity, constructed from pre-formed individual cells of approximately 6 to 8 m³ capacity, are recommended as a general mitigation measure which can be used for settling surface runoff prior to disposal. The system capacity is flexible and able to handle multiple inputs from a variety of sources and particularly suited to applications where the influent is pumped.	Contractor	All relevant worksites	Implemented
		Open stockpiles of construction materials (for examples, aggregates, sand and fill material) of more than 50 m ³ should be covered with tarpaulin or similar fabric during rainstorms. Measures should be taken to prevent the washing away of construction materials, soil, silt or debris into any drainage system.	Contractor	All relevant worksites	Implemented
		Manholes (including newly constructed ones) should always be adequately covered and temporarily sealed so as to prevent silt, construction materials or debris being washed into the drainage system and storm runoff being directed into foul sewers.	Contractor	All relevant worksites	Implemented
		Precautions to be taken at any time of year when rainstorms are likely, actions to be taken when a rainstorm is imminent or forecast, and actions to be taken during or after rainstorms are summarised in Appendix A2 of ProPECC PN 1/94. Particular attention should be paid to the control of silty surface runoff during storm events.	Contractor	All relevant worksites	Not Applicable
		Oil interceptors should be provided in the drainage system and regularly cleaned to prevent the release of oils and grease into the storm water drainage system after accidental spillages. The interceptor should have a bypass to prevent flushing during periods of heavy rain.	Contractor	All relevant worksites	Not Applicable
		An adequately designed and located wheel washing bay should be provided at every site exit, and wash-water should have sand and silt settled out and removed at least on a weekly basis to ensure the continued efficiency of the process. The section of access road leading to, and exiting from, the wheel-wash bay to the public road should be paved with sufficient backfall toward the wheel-wash bay to prevent vehicle tracking of soil and silty water to public roads and drains.	Contractor	All relevant worksites	Implemented
		<u>Drainage</u>			

Room 723 & 725, 7/F, Block B, Profit Industrial Building,

1-15 Kwai Fung Crescent, Kwai Fong, Hong Kong..



EIA Ref	EM&A Ref	Environmental Protection Measures / Mitigation Measures	Who to implement the measure	Location / Timing	Construction Phase Implementation Status
		It is recommended that on-site drainage system should be installed prior to the commencement of other construction activities. Sediment traps should be installed in order to minimise the sediment loading of the effluent prior to discharge into foul sewers. There should be no direct discharge of effluent from the site into the sea.	Contractor	All relevant worksites	Implemented
		All temporary and permanent drainage pipes and culverts provided to facilitate runoff discharge should be adequately designed for the controlled release of storm flows. All sediment control measures should be regularly inspected and maintained to ensure proper and efficient operation at all times and particularly following rain storms. The temporarily diverted drainage should be reinstated to its original condition when the construction work has finished or the temporary diversion is no longer required.	Contractor	All relevant worksites	Implemented
		Stormwater Discharges			
		Minimum distances of 100 m should be maintained between the existing or planned stormwater discharges and the existing or planned seawater intakes.	Contractor	All relevant worksites	Not Applicable
		Sewage Effluent			
		Construction work force sewage discharges on site are expected to be connected to the existing trunk sewer or sewage treatment facilities. The construction sewage may need to be handled by portable chemical toilets prior to the commission of the on-site sewer system. Appropriate numbers of portable toilets should be provided by a licensed contractor to serve the large number of construction workers over the construction site. The Contractor should also be responsible for waste disposal and maintenance practices.	Contractor	All relevant worksites	Implemented
		Debris and Litter			
		In order to maintain water quality in acceptable conditions with regard to aesthetic quality, contractors should be required, under conditions of contract, to ensure that site management is optimised and that disposal of any solid materials, litter or wastes to marine waters does not occur. Debris and refuse generated on-site should be collected, handled and disposed of properly to avoid entering into the adjacent harbour waters. Stockpiles of cement and other	Contractor	All relevant worksites	Implemented

Room 723 & 725, 7/F, Block B, Profit Industrial Building,

1-15 Kwai Fung Crescent, Kwai Fong, Hong Kong..



EIA Ref	EM&A Ref	Environmental Protection Measures / Mitigation Measures	Who to implement the measure	Location / Timing	Construction Phase Implementation Status
		construction materials should be kept covered when not being used.			
		Accidental Spillage			
		Oils and fuels should only be used and stored in designated areas which have pollution prevention facilities. To prevent spillage of fuels and solvents to the nearby harbour waters, all fuel tanks and storage areas should be provided with locks and be sited on sealed areas, within bunds of a capacity equal to 110% of the storage capacity of the largest tank, to prevent spilled fuel oils from reaching the coastal waters of the Victoria Harbour WCZ. The bund should be drained of rainwater after a rain event.	Contractor	All relevant worksites	Implemented
		Waste Management Measures			
		Waste Management Plan			
AEIAR-174/2013 S11.4.8.1	AEIAR-174/2013 EM&A Manual S9.2.1.2	Contractor should be requested to submit an outline Waste Management Plan (WMP) prior to the commencement of construction work, in accordance with the ETWB TC(W) No.19/2005 so as to provide an overall framework of waste management and reduction.	Contractor	All relevant worksites	Implemented
		Good Site Practices			
AEIAR-130/2009 S3.5, S5.5	AEIAR 130/2009 EM&A Manual S2.5, S4.5	Nomination of an approved person, such as a site manager, to be responsible for good site practices, arrangements for collection and effective disposal to an appropriate facility, of all wastes generated at the site.	Contractor	All relevant worksites	Implemented
		Training of site personnel in proper waste management and chemical waste handling procedures.	Contractor	All relevant worksites	Implemented
		Provision of sufficient waste disposal points and regular collection for disposal.	Contractor	All relevant worksites	Implemented
		Appropriate measures to minimize windblown litter and dust during transportation of waste by either covering trucks or by transporting wastes in enclosed containers.	Contractor	All relevant worksites	Implemented

Room 723 & 725, 7/F, Block B, Profit Industrial Building,

1-15 Kwai Fung Crescent, Kwai Fong, Hong Kong..



EIA Ref	EM&A Ref	Environmental Protection Measures / Mitigation Measures	Who to implement the measure	Location / Timing	Construction Phase Implementation Status
		A recording system for the amount of wastes generated, recycled and disposed of (including the disposal sites).	Contractor	All relevant worksites	Implemented
		Waste Reduction Measures			
		Sort C&D waste from demolition of the remaining structures to recover recyclable portions such as metals.	Contractor	All relevant worksites	Not Applicable
		Segregation and storage of different types of waste in different containers, skips or stockpiles to enhance reuse or recycling of materials and their proper disposal.	Contractor	All relevant worksites	Partially Implemented
		Encourage collection of aluminum cans, PET bottles and paper by providing separate labelled bins to enable these wastes to be segregated from other general refuse generated by the work force.	Contractor	All relevant worksites	Implemented
		Any unused chemicals or those with remaining functional capacity should be recycled.	Contractor	All relevant worksites	Implemented
		Proper storage and site practices to minimize the potential for damage or contamination of construction materials.	Contractor	All relevant worksites	Implemented
		Construction and Demolition Materials			
		Where it is unavoidable to have transient stockpiles of C&D material within the work site pending collection for disposal, the transient stockpiles shall be located away from waterfront or storm drains as far as possible.	Contractor	All relevant worksites	Implemented
		Open stockpiles of construction materials or construction wastes on-site should be covered with tarpaulin or similar fabric.	Contractor	All relevant worksites	Implemented
		Skip hoist for material transport should be totally enclosed by impervious sheeting.	Contractor	All relevant worksites	Implemented

Room 723 & 725, 7/F, Block B, Profit Industrial Building,

1-15 Kwai Fung Crescent, Kwai Fong, Fax Hong Kong.. Email



EIA Ref	EM&A Ref	Environmental Protection Measures / Mitigation Measures	Who to implement the measure	Location / Timing	Construction Phase Implementation Status
		Every vehicle should be washed to remove any dusty materials from its body and wheels before leaving a construction site.	Contractor	All relevant worksites	Implemented
		The area where vehicle washing takes place and the section of the road between the washing facilities and the exit point should be paved with concrete, bituminous materials or hardcores.	Contractor	All relevant worksites	Implemented
		The load of dusty materials carried by vehicle leaving a construction site should be covered entirely by clean impervious sheeting to ensure dust materials do not leak from the vehicle.	Contractor	All relevant worksites	Implemented
		All dusty materials should be sprayed with water prior to any loading, unloading or transfer operation so as to maintain the dusty materials wet.	Contractor	All relevant worksites	Partially Implemented
		The height from which excavated materials are dropped should be controlled to a minimum practical height to limit fugitive dust generation from unloading.	Contractor	All relevant worksites	Implemented
		When delivering inert C&D material to public fill reception facilities, the material should consist entirely of inert construction waste and of size less than 250mm or other sizes as agreed with the Secretary of the Public Fill Committee. In order to monitor the disposal of the surplus C&D material at the designed public fill reception facility and to control fly tipping, a trip-ticket system as stipulated in the ETWB TCW No. 31/2004 "Trip Ticket System for Disposal of Construction and Demolition Materials" should be included as one of the contractual requirements and implemented by an Environmental Team undertaking the Environmental Monitoring and Audit work. An Independent Environmental Checker should be responsible for auditing the results of the system.	Contractor	All relevant worksites	Implemented
		<u>Chemical Waste</u>			
		After use, chemical wastes (for example, cleaning fluids, solvents, lubrication oil and fuel) should be handled according to the Code of Practice on the Packaging, Labelling and Storage of Chemical Wastes. Spent chemicals should be collected by a licensed collector for disposal at the CWTF or other licensed facility, in accordance with the Waste Disposal (Chemical Waste) (General) Regulation.	Contractor	All relevant worksites	Implemented

Room 723 & 725, 7/F, Block B, Profit Industrial Building,

1-15 Kwai Fung Crescent, Kwai Fong, Fa Hong Kong..



EIA Ref	EM&A Ref	Environmental Protection Measures / Mitigation Measures	Who to implement the measure	Location / Timing	Construction Phase Implementation Status
		General Refuse			
		General refuse should be stored in enclosed bins or compaction units separate from C&D material. A licensed waste collector should be employed by the contractor to remove general refuse from the site, separately from C&D material. Effective collection and storage methods (including enclosed and covered area) of site wastes would be required to prevent waste materials from being blown around by wind, wastewater discharge by flushing or leaching into the marine environment, or creating odour nuisance or pest and vermin problem.	Contractor	All relevant worksites	Partially Implemented
Land Contamination	on Measures				_
		For any excavation works conducted at Radar Station			
AEIAR-130/2009 \$3.6.57	AEIAR 130/2009 EM&A Manual S4.6	As the risk due to dermal contact with groundwater by site workers is uncertain, it is recommended that personnel protective equipment (PPE) be used by site workers as a mitigation measure.	Contractor	All relevant worksites	Not Applicable
Landscape and Vis	sual Impact				
New Distributor Ro	ads Serving the Pla	anned KTD			
		Construction Phase			
AEIAR-130/2009 \$3.8.12	AEIAR 130/2009 EM&A Manual S2.8	All existing trees should be carefully protected during construction.	Contractor	All relevant worksites	Not Applicable
	32.0	Trees unavoidably affected by the works should be transplanted where practical. Detailed transplanting proposal will be submitted to relevant government departments for approval in accordance with ETWBC 2/2004 and 3/2006. Final locations of transplanted trees should be agreed prior to commencement of the work.	Contractor	All relevant worksites	Not Applicable
		Control of night-time lighting.	Contractor	All relevant worksites	Not Applicable

Room 723 & 725, 7/F, Block B, Profit Industrial Building,

1-15 Kwai Fung Crescent, Kwai Fong, Hong Kong..



EIA Ref	EM&A Ref	Environmental Protection Measures / Mitigation Measures	Who to implement the measure	Location / Timing	Construction Phase Implementation Status
		Erection of decorative screen hoarding.	Contractor	All relevant worksites	Implemented
Trunk Road T2					
		Construction Phase			
AEIAR-174/2013 S9.9.1.1	AEIAR-174/2013 EM&A Manual S7.2.1.2	All works shall be carefully designed to minimize impacts on existing landscape resources and visually sensitive receivers. Existing trees within works area shall be retained and protected.	Contractor	All relevant worksites	Not Applicable
	31.2.1.2	Existing trees of good quality and condition that are unavoidably affected by the works should be transplanted.	Contractor	All relevant worksites	Not Applicable
		Large temporary stockpiles of excavated material shall be covered with unobtrusive sheeting to prevent dust and dirt spreading to adjacent landscape areas and vegetation, and to create a neat and tidy visual appearance.	Contractor	All relevant worksites	Implemented
		Construction plant and building material shall be orderly and carefully stored in order to create a neat and tidy visual appearance.	Contractor	All relevant worksites	Implemented
		Erection of decorative screen hoarding should be designed to be compatible with the existing urban context.	Contractor	All relevant worksites	Implemented
		All lighting in construction site shall be carefully controlled to minimize light pollution and night-time glare to nearby residences and GIC user. The contractor shall consider other security measures, which shall minimize the visual impacts.	Contractor	All relevant worksites	Not Applicable
General Condition			- '		•
		The Permit Holder shall display conspicuously a copy of this Permit on the Project site(s) at all vehicular site entrances/exits or at a convenient location for public's information at all times. The Permit Holder shall ensure that the most updated information about the Permit, including any amended Permit, is displayed at such locations. If the Permit Holder surrenders a part or the whole of the Permit, the notice he sends to the Director shall also be displayed at the same	Contractor	All relevant worksites	Implemented

Room 723 & 725, 7/F, Block B,

Profit Industrial Building, 1-15 Kwai Fung Crescent, Kwai Fong, Hong Kong.. Tel : (852)-24508238 Fax : (852)-24508032 Email : mcl@fugro.com.hk



EIA Ref	EM&A Ref	Environmental Protection Measures / Mitigation Measures	Who to implement the measure	Location / Timing	Construction Phase Implementation Status
		locations as the original Permit. The suspended, varied or cancelled Permit shall be removed from display at the Project site(s).			

Implementation status: Implemented / Partially Implemented / Not Implemented / Not Applicable

Room 723 & 725, 7/F, Block B,

Profit Industrial Building, 1-15 Kwai Fung Crescent, Kwai Fong, Hong Kong.. : (852)-24508238 : (852)-24508032 Tel Fax Email : mcl@fugro.com.hk



Appendix K

Weather and Meteorological Conditions during Reporting Month

Room 723 & 725, 7/F, Block B, Profit Industrial Building, 1-15 Kwai Fung Crescent, Kwai Fong, Hong Kong.. : (852)-24508238 : (852)-24508032 : mcl@fugro.com.hk Tel Fax Email



	Mean	Air Temperature			Mean Relative	Total
Date	Pressure (hPa)	Maximum (deg. C)	Mean (deg. C)	Minimum (deg. C)	Humidity (%)	Rainfall (mm)
	-	-	May 2016	-	-	-
1	1011.5	23.4	22.2	20.4	92	3.1
2	1011.0	29.8	25.6	22.8	89	0.3
3	1011.4	30.8	26.5	22.8	86	30.7
4	1011.4	28.2	25.8	23.2	87	Trace
5	1010.5	30.9	28.1	26.2	84	0.0
6	1009.9	30.5	28.4	27.2	83	0.0
7	1010.6	31.0	28.7	27.1	81	0.0
8	1011.4	31.2	28.7	27.3	82	0.0
9	1010.1	30.6	28.7	26.9	81	0.0
10	1008.1	28.4	26.6	23.7	87	60.3
11	1008.6	28.8	25.5	23.4	75	0.0
12	1009.8	27.6	25.1	23.7	80	Trace
13	1012.4	27.8	25.5	24.4	82	Trace
14	1014.2	27.7	25.4	24.0	89	4.7
15	1012.1	29.8	26.6	24.4	85	1.0
16	1011.2	27.1	24.8	22.5	73	0.3
17	1012.3	24.6	23.7	23.2	80	1.2
18	1012.0	26.3	24.5	23.4	76	0.0
19	1009.9	28.1	25.5	24.0	84	Trace
20	1006.9	26.2	25.2	24.3	94	16.1
21	1005.9	28.3	26.5	24.7	88	37.6
22	1007.8	30.8	27.2	25.3	77	0.0
23	1008.4	28.9	26.8	24.8	81	Trace
24	1007.9	30.7	27.5	25.4	82	Trace
25	1007.8	30.9	28.0	26.2	82	Trace
26	1007.6	29.5	27.6	26.7	85	0.1
27	1006.4	29.1	27.5	26.0	89	14.4
28	1007.6	30.3	27.7	24.5	89	62.9
29	1007.9	31.0	29.1	27.2	84	0.8
30	1008.8	32.1	29.8	28.0	80	0.1
31	1009.5	31.8	29.9	28.7	79	0.0

Source: Hong Kong Observatory – Hong Kong Observatory

Room 723 & 725, 7/F, Block B, Profit Industrial Building, 1-15 Kwai Fung Crescent, Kwai Fong, Hong Kong..

Tel : (852)-24508238 ong, Fax : (852)-24508032 Email : mcl@fugro.com.hk

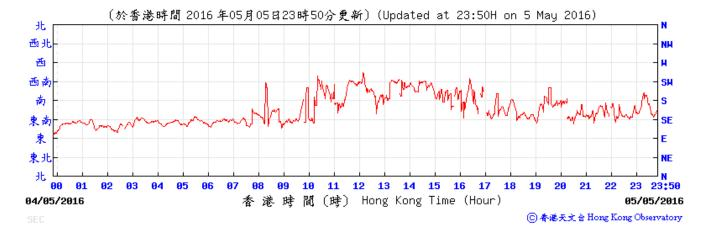


Wind Speed and Wind Direction Data by Hong Kong Observatory - Kai Tak

Elevation of station: 3m above mean sea level

Elevation of Anemometer: 16m above mean sea level

4 May 2016 - 5 May 2016



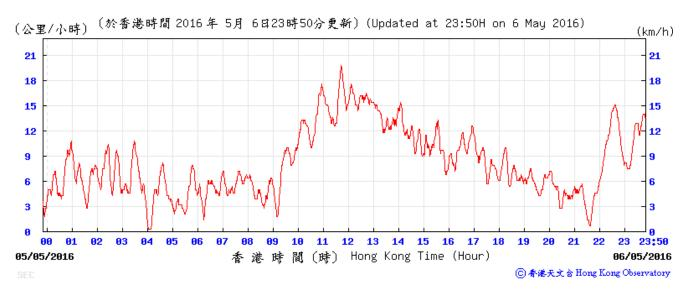




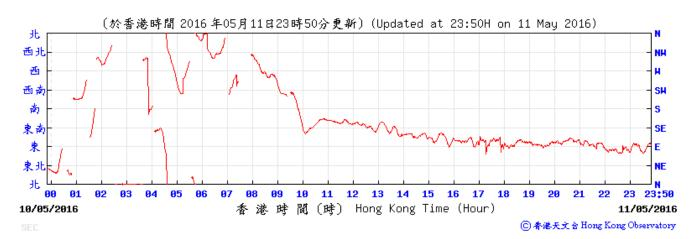
Room 723 & 725, 7/F, Block B, Profit Industrial Building, 1-15 Kwai Fung Crescent, Kwai Fong,

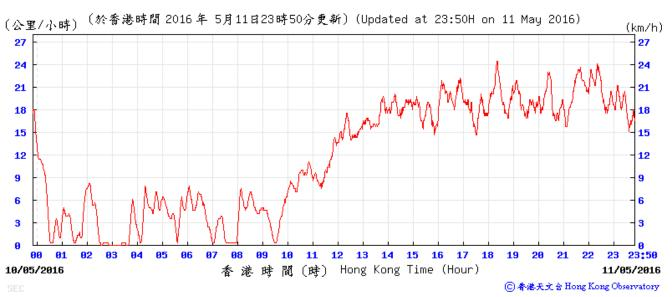
Tel : (852)-24508238 Fax : (852)-24508032 Hong Kong.. : mcl@fugro.com.hk





10 May 2016 - 11 May 2016

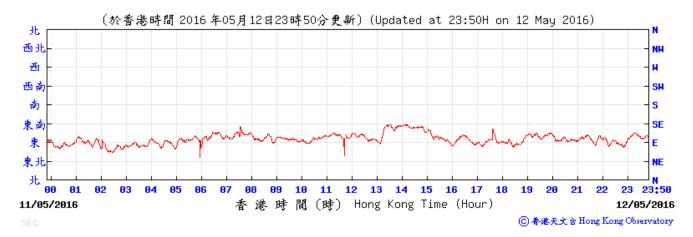




Room 723 & 725, 7/F, Block B, Profit Industrial Building,

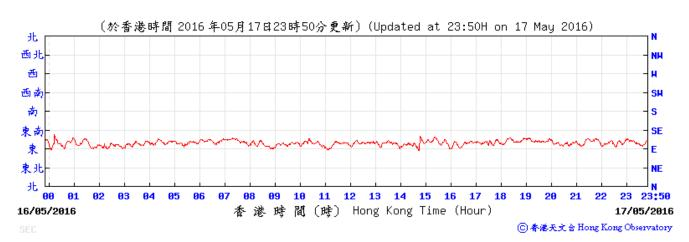
Tel : (852)-24508238 1-15 Kwai Fung Crescent, Kwai Fong, Fax : (852)-24508032 Hong Kong.. : mcl@fugro.com.hk







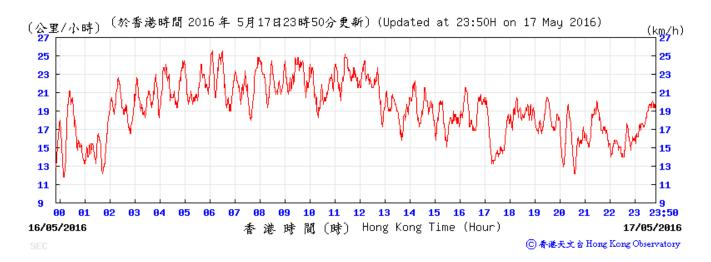
16 May 2016 - 17 May 2016



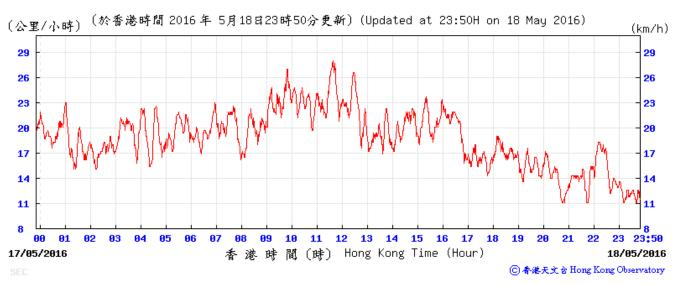
Room 723 & 725, 7/F, Block B, Profit Industrial Building,

Tel : (852)-24508238 1-15 Kwai Fung Crescent, Kwai Fong, Fax : (852)-24508032 Hong Kong.. : mcl@fugro.com.hk









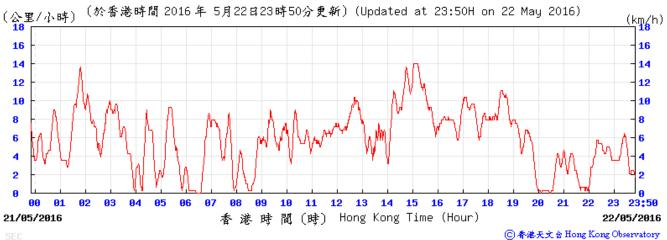
Room 723 & 725, 7/F, Block B, Profit Industrial Building,

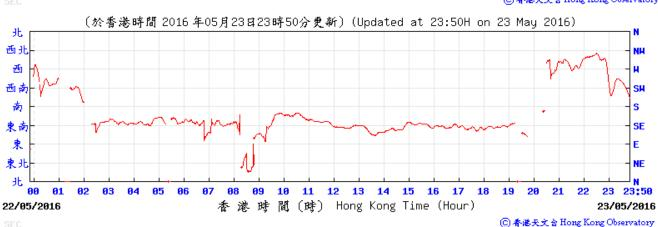
Tel : (852)-24508238 1-15 Kwai Fung Crescent, Kwai Fong, Fax : (852)-24508032 Hong Kong.. : mcl@fugro.com.hk



21 May 2016 - 22 May 2016







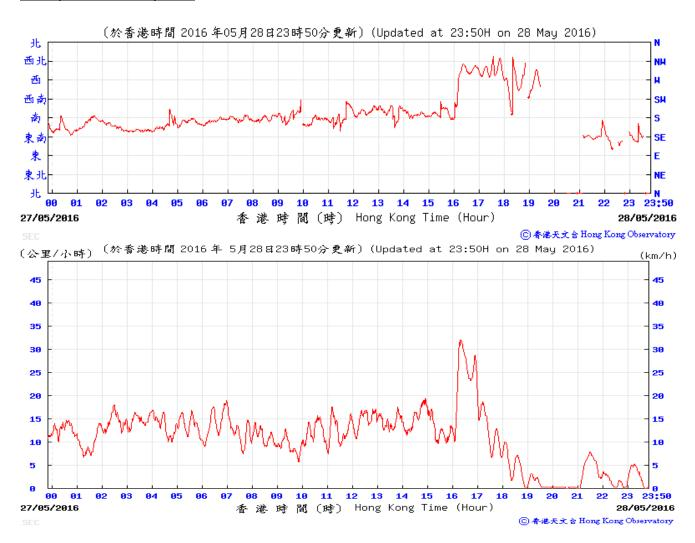
Room 723 & 725, 7/F, Block B, Profit Industrial Building,

Tel : (852)-24508238 1-15 Kwai Fung Crescent, Kwai Fong, Fax : (852)-24508032 Hong Kong.. : mcl@fugro.com.hk





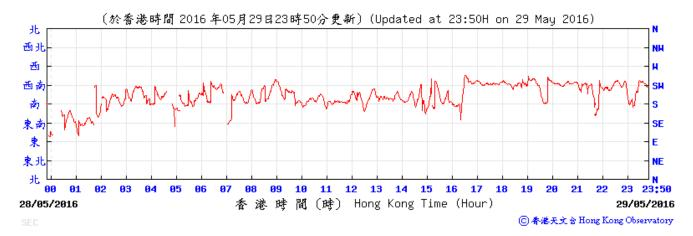
27 May 2016 - 28 May 2016

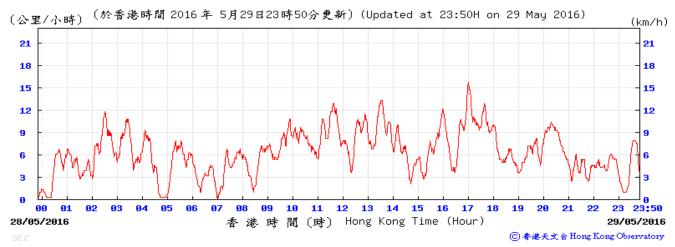


Room 723 & 725, 7/F, Block B, Profit Industrial Building,

: (852)-24508238 Tel 1-15 Kwai Fung Crescent, Kwai Fong, Fax : (852)-24508032 Hong Kong.. Email : mcl@fugro.com.hk







Room 723 & 725, 7/F, Block B,

Profit Industrial Building, 1-15 Kwai Fung Crescent, Kwai Fong, : (852)-24508238 : (852)-24508032 Fax Hong Kong.. Email : mcl@fugro.com.hk



Appendix L

Cumulative statistics on Environmental Complaints, Notifications of Summons and **Successful Prosecution**

Room 723 & 725, 7/F, Block B, Profit Industrial Building, 1-15 Kwai Fung Crescent, Kwai Fong, : (852)-24508238 : (852)-24508032 Tel Fax Hong Kong.. Email : mcl@fugro.com.hk



Environmental Complaints Log

Complaint Log No.	Date of Receipt	Received From and Received By	Nature of Complaint	Date Investigated	Outcome	Date of Reply
Nil	-	-	-	-	ı	-

Cumulative Statistics on Complaints

Environmental Parameters	Cumulative No. Brought Forward	No. of Complaints This Month	Cumulative Project- to-Date
Air	0	0	0
Noise	0	0	0
Water	0	0	0
Waste	0	0	0
Total	0	0	0

Cumulative Statistics on Notification of Summons and Successful Prosecutions

Environmental Parameters	Cumulative No. Brought Forward	No. of Notification of Summons and Prosecutions This Month	Cumulative Project- to-Date
Air	0	0	0
Noise	0	0	0
Water	0	0	0
Waste	0	0	0
Total	0	0	0

Room 723 & 725, 7/F, Block B,

Profit Industrial Building, 1-15 Kwai Fung Crescent, Kwai Fong, Hong Kong.. : (852)-24508238 : (852)-24508032 Fax Email : mcl@fugro.com.hk



Appendix M

Summary of Site Audit in the Reporting Month

Room 723 & 725, 7/F, Block B, Profit Industrial Building, 1-15 Kwai Fung Crescent, Kwai Fong, Hong Kong..

Tel : (852)-24508238 Fax : (852)-24508032 Email : mcl@fugro.com.hk



Summary of Site Audit in the Reporting Month

Parameters	Date	Observations and	Follow-up	
T di di lilotoi o	Date	Recommendations	. enem ap	
Air Quality	NA			
Noise	5 May 2016	Noise absorbing material shall be provided to wrap the breaker which operating in Portion N.	The item was rectified by the Contractor and inspected on 12 May 2016.	
	18 May 2016	Noise absorbing material shall be provided to wrap the breaker which operating in Portion C.	The item was rectified by the Contractor and inspected on 26 May 2016.	
	26 May 2016	Noise absorbing material shall be provided to wrap the breaker which operating in Portion Q.	The item was rectified by the Contractor and inspected on 2 June 2016.	
Water Quality	5 May 2016	Stagnant water in the drip tray shall be removed regularly in Portion N.	The items were rectified by the Contractor and inspected on 12 May 2016.	
Chemical and Waste Management	26 May 2016	Bags of general refuse were observed without appropriated container in Portion A next to the site office. General refuse should be stored in enclosed bins. Effective collection and storage methods shall be provided to prevent waste materials from being blown around by wind or creating odour nuisance or pest and vermin problem.	The item was rectified by the Contractor and inspected on 2 June 2016.	
	26 May 2016	No sorting of wastes was observed in the recycling bin in Portion A next to the site office. Contractor was reminded to segregate different types of waste in different containers to enhance reuse or recycling of materials and their proper disposal.	The item was rectified by the Contractor and inspected on 2 June 2016.	
Land	NA			
Contamination Landscape and				
Visual Impact				
General Condition	NA			

Room 723 & 725, 7/F, Block B,

Profit Industrial Building, 1-15 Kwai Fung Crescent, Kwai Fong, Hong Kong.. : (852)-24508238 : (852)-24508032 Fax Email : mcl@fugro.com.hk



Appendix N

Outstanding Issues and Deficiencies

Room 723 & 725, 7/F, Block B, Profit Industrial Building, 1-15 Kwai Fung Crescent, Kwai Fong, Hong Kong.. : (852)-24508238 : (852)-24508032 : mcl@fugro.com.hk Tel Fax Email



Summary of Outstanding Issues and Deficiencies in the Reporting Mon				
Parameters	Outstanding Issues	Deficiencies		
Air Quality	NA			
Noise	NA			
Water Quality	NA			
Chemical and Waste Management	NA	Any items of deficiencies can be referred to Appendix M .		
Land Contamination	NA			
Landscape and Visual Impact	NA			
General Condition	NA			
Others	NA			