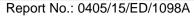
#### FUGRO TECHNICAL SERVICES LIMITED Tel

Fugro Development Centre, 5 Lok Yi Street, Tai Lam, Tuen Mun, N.T., Hong Kong.

: +852 2450 8233 Fax : +852 2450 6138 E-mail : matlab@fugro.com Website : www.fugro.com





# **MONTHLY EM&A REPORT**

# August 2018

Client	:	Civil Engineering and Development Department, HKSAR	
Contract No.	:	KLN/2015/07	
Contract Name	:	Environmental Monitoring Works for Contract KL/2014/03 – Kai Tak Development – Stage 3 Infrastructure Works for Developments at the Southern Part of the Former Runway	
Report No.	:	0405/15/ED/1098A	
EP-337/2009		Distributor Roads Serving the Planned Kai Tak elopment Area	
EP-339/2009/A	Build	ommissioning of the Remaining Parts (Ex-GFS ding, Radar Station and Hong Kong Aviation Club) e former Kai Tak Airport	
	<b>T</b>		

EP-451/2013 Trunk Road T2

Prepared by Janet W. T. Yu 2

1

**Reviewed by** 2

**Certified by** 

Alfred Y. S. Lam

Colin K. L. Yung Environmental Team Leader **Fugro Technical Services Limited** 

A Fugro Group Company



Ref.: CEDKTDS3EM00 0 0324L.18

11 September 2018

By Post and Email

Hyder-Meinhardt Joint Venture 17/F, Two Harbour Square, 180 Wai Yip Street, Kwun Tong Kowloon, Hong Kong

Attention: Mr. Wong W. K., Chris

Dear Mr. Wong,

# Re: Contract No. KL/2014/03 – Kai Tak Development – Stage 3 Infrastructure Works for Developments at the Southern Part of the Former Runway Monthly EM&A Report for August 2018

Reference is made to the Environmental Team's submission of the Monthly EM&A Report for August 2018 (Report No. 0405/15/ED/1098A) we received by e-mail on 10 September 2018.

Please be informed that we have no adverse comment on the captioned report. We hereby verify the captioned submission according to Condition 3.3 of EP-337/2009, Condition 3.3 of EP-339/2009/A and Condition 3.4 of EP-451/2013.

Thank you for your attention. Please do not hesitate to contact us should you have any queries.

Yours sincerely, For and on behalf of Ramboll Hong Kong Limited

Fafte Coarf

F. C. Tsang Independent Environmental Checker

c.c.	CEDD
	Material

Attn.: Ms. Amy Chu

MateriaLab Attn.: Mr. Colin K. L. Yung CRBC Attn.: Mr. Dickey Yau

Fax: 2369 4980 Fax: 3565 4160 Fax: 2283 1689

Q:\Projects\CEDKTDS3EM00\02\_Proj\_Mgt\02\_Corr\CEDKTDS3EM00\_0\_0324L.18.docx

Ramboll Hong Kong Limited 英環香港有限公司

21/F, BEA Harbour View Centre, 56 Gloucester Road, Wan Chai, Hong Kong Tel: 852.3465 2888 Fax: 852.3465 2899 www.ramboll.com



# TABLE OF CONTENTS

3. NOISE94. LANDSCAPE AND VISUAL135. WASTE MANAGEMENT146. SITE INSPECTION157. ENVIRONMENTAL COMPLAINT AND NON-COMPLIANCE168. IMPLEMENTATION STATUS OF ENVIRONMENTAL MITIGATION MEASURES179. FUTURE KEY ISSUES18	EXE	CUTIVE SUMMARY	I
3. NOISE94. LANDSCAPE AND VISUAL135. WASTE MANAGEMENT146. SITE INSPECTION157. ENVIRONMENTAL COMPLAINT AND NON-COMPLIANCE168. IMPLEMENTATION STATUS OF ENVIRONMENTAL MITIGATION MEASURES179. FUTURE KEY ISSUES18	1.	INTRODUCTION	1
<ul> <li>4. LANDSCAPE AND VISUAL</li> <li>5. WASTE MANAGEMENT</li> <li>6. SITE INSPECTION</li> <li>7. ENVIRONMENTAL COMPLAINT AND NON-COMPLIANCE</li> <li>8. IMPLEMENTATION STATUS OF ENVIRONMENTAL MITIGATION MEASURES</li> <li>9. FUTURE KEY ISSUES</li> </ul>	2.	AIR QUALITY	4
5.WASTE MANAGEMENT146.SITE INSPECTION157.ENVIRONMENTAL COMPLAINT AND NON-COMPLIANCE168.IMPLEMENTATION STATUS OF ENVIRONMENTAL MITIGATION MEASURES179.FUTURE KEY ISSUES18	3.	NOISE	9
6.SITE INSPECTION157.ENVIRONMENTAL COMPLAINT AND NON-COMPLIANCE168.IMPLEMENTATION STATUS OF ENVIRONMENTAL MITIGATION MEASURES179.FUTURE KEY ISSUES18	4.	LANDSCAPE AND VISUAL	13
7.ENVIRONMENTAL COMPLAINT AND NON-COMPLIANCE168.IMPLEMENTATION STATUS OF ENVIRONMENTAL MITIGATION MEASURES179.FUTURE KEY ISSUES18	5.	WASTE MANAGEMENT	14
<ol> <li>IMPLEMENTATION STATUS OF ENVIRONMENTAL MITIGATION MEASURES 17</li> <li>FUTURE KEY ISSUES 18</li> </ol>	6.	SITE INSPECTION	15
9. FUTURE KEY ISSUES 18	7.	ENVIRONMENTAL COMPLAINT AND NON-COMPLIANCE	16
	8.	IMPLEMENTATION STATUS OF ENVIRONMENTAL MITIGATION MEASURES	17
10. CONCLUSIONS19	9.	FUTURE KEY ISSUES	18
	10.	CONCLUSIONS	19

# FIGURES

Figure 1	Project General Layout
Figure 2	Air and Noise Monitoring Locations

# LIST OF APPENDICES

Appendix A	Construction Programme
------------	------------------------

- Appendix B Project Organization Chart
- Appendix C Action and Limit Levels for Air Quality and Noise
- Appendix D Calibration Certificates of Monitoring Equipment
- Appendix E Environmental Monitoring Schedules
- Appendix F Air Quality Monitoring Data
- Appendix G Noise Monitoring Data
- Appendix H Event Action Plans
- Appendix I Waste Flow Table
- Appendix J Environmental Mitigation Implementation Schedule (EMIS)
- Appendix K Weather and Meteorological Conditions during Reporting Month
- Appendix L Cumulative statistics on Environmental Complaints, Notifications of Summons and Successful Prosecutions
- Appendix M Summary of Site Audit in the Reporting Month
- Appendix N Outstanding Issues and Deficiencies



# **EXECUTIVE SUMMARY**

- i. The Civil Engineering and Development Department HKSAR has appointed Fugro Technical Services Limited (FTS) to undertake the Environmental Team services for the Project and implement the EM&A works.
- ii. This Monthly EM&A report presents the environmental monitoring and audit works for the period between 1 August 2018 and 31 August 2018. As informed by the Contractor, major activities in the reporting month were:
  - Excavation and laying of drainage pipe and manhole;
  - Construction of tunnel box structure;
  - Excavation and ELS construction.

# **Breaches of the Action and Limit Levels**

iii. No Action / Limit Level exceedance was recorded for 24-hr TSP and construction noise at KTD1a, KTD2a, KTD2b and KER1b in the reporting month.

# Complaint, Notification of Summons and Successful Prosecution

iv. No environmental complaint, notification of summons and successful prosecution were received in the reporting month.

# **Reporting Changes**

v. Due to the handover of the site to the Hospital Authority in mid-July 2018 to become the future site of the New Acute Hospital. The proposal of relocation of monitoring location KTD2a was submitted to EPD on 20 July 2018 for approval under condition 3.1 of EP-337/2009, EP339/2009/A and EP-451/2013 and Section 11.3.1.2 of the EM&A Manual, AEIAR-174/2013, and was approved by EPD on 25 July 2018. Monitoring location KTD2a was relocated to the approved location KTD2b, effective from 9 August 2018.

# Future Key Issues

vi. The key issues to be considered in the coming reporting month include:

Potential environmental impacts arising from the above construction activities are mainly associated with construction dust, construction noise, water quality, waste management and landscape and visual impact.



# 1. INTRODUCTION

#### 1.1 Background

- 1.1.1 The Kai Tak Development is located in the south-eastern part of Kowloon Peninsula of the HKSAR, comprising the apron and runway areas of the former Kai Tak Airport and existing waterfront areas at To Kwa Wan, Ma Tau Kok, Kowloon Bay, Kwun Tong and Cha Kwo Ling.
- 1.1.2 Contract No. KL/2014/03 is the works package to construct an approximately 420m long supporting underground structure (SUS) underneath Shing Cheong Road and Cheung Yip Street. The EM&A programme under this Contract is governed by three EPs (EP-337/2009, EP-339/2009/A and EP-451/2013) and two EM&A Manuals (AEIAR-130/2009 and AEIAR-174/2013). The Works to be executed under this Contract and corresponding EPs include but not be limited to the following main items:

# EP-451/2013 – Trunk Road T2

(i) Construction of approximately 420m long supporting underground structure (SUS) including diaphragm walls, barrettes, piled foundation, top and bottom slabs, end wall and adits underneath Shing Cheong Road and Cheung Yip Street;

# EP-337/2009 – New Distributor Roads Serving the Planned Kai Tak Development

- (ii) Widening and re-alignment of Cheung Yip Street of approximately 330m long and associated footpaths;
- (iii) Demolition, reconstruction and widening of Shing Cheong Road of approximately 410m long and associated footpaths;
- (iv) Construction of drainage outfall and modification of existing seawall;
- (v) Construction of ancillary works including surface drainage, sewerage, water, fire fighting, street lighting, street furniture, road marking, road signage, utilities and services, irrigation and landscape works.

# EP-339/2009/A – Decommissioning of the Remaining Parts (Ex-GFS Building, Radar Station and Hong Kong Aviation Club) of the former Kai Tak Airport

(vi) Demolition of RADAR Tower and guard house;

# Other works not covered by any EP

- (vii) Construction of two subways between Phase II of New Acute Hospital (Site A) and Hong Kong Children's Hospital (Site C), and between Phase I of New Acute Hospital (Site B) and Site C;
- (viii) Construction of District Cooling System (DCS) along Cheung Yip Street and Shing Cheong Road
- 1.1.3 The location and boundary of the site is shown in **Figure 1**.
- 1.1.4 This Monthly EM&A report is required under EP-337/2009 Condition 3.3, EP-339/2009/A Condition 3.3 and EP-451/2013 Condition 3.4. It is to report the results and findings of the EM&A programme required in the EM&A Manuals.
- 1.1.5 This is the thirtieth monthly EM&A Report which summaries the impact monitoring results and audit findings for the Project within the period between 1 August 2018 and 31 August 2018.



# 1.2 **Project Organization**

- 1.2.1 The project proponent was the Civil Engineering and Development Department, HKSAR (CEDD). Hyder Meinhardt Joint Venture (HMJV) was commissioned by CEDD as the Engineer for the Project. Ramboll Hong Kong Limited was commissioned as the Independent Environmental Checker (IEC). China Road and Bridge Corporation (Hong Kong) (CRBC) was appointed as the main contractor for the construction works under the contract KL/2014/03. Fugro Technical Services Limited (FTS) was appointed as the Environmental Team (ET) by CEDD to implement the EM&A programme for the Project.
- 1.2.2 The organization structure is shown in **Appendix B**. The key personnel contact names and numbers for the Project are summarized in **Table 1.1**.

Party	Position	Name	Telephone	Fax
Project Proponent (CEDD)	Co-ordinator	Ms. Amy Chu	3106 3172	2369 4980
Engineer's Representative (HMJV)	Chief Resident Engineer			3742 3899
IEC (Ramboll Hong Kong Limited)	Independent Environmental Checker	Mr. F. C. Tsang	3465 2851	3465 2899
Main Contractor (CRBC)	Site Agent	Mr. Yau Kwok Kiu, Dickey	5699 4503	2283 1689
	Environmental Officer	Mr. Calvin So	9724 6254	2283 1689
ET (FTS)	Environmental Team Leader	Mr. Colin Yung	3565 4114	3565 4160

 Table 1.1
 Contact Information of Key Personnel

# **1.3** Construction Programme and Activities

- 1.3.1 The construction of the Project commenced in February 2016 and is expected to complete in 2020. The construction programme is shown in **Appendix A**.
- 1.3.2 A summary of the major construction activities undertaken in the reporting month were:
  - Excavation and laying of drainage pipe and manhole;
  - Construction of tunnel box structure;
  - Excavation and ELS construction.

# 1.4 Inter-relationship with the environmental protection/ mitigation measures with the construction programme

1.4.1 According to the construction activities in the construction programme mentioned in Section 1.3.2, the following environmental protection/ mitigation measures including Air Quality Impact, Construction Noise Impact, Water Quality Impact, Chemical and Waste Management, Landscape and Visual Impact shall be implemented:

# FUGRO TECHNICAL SERVICES LIMITED

Fugro Development Centre, 5 Lok Yi Street, Tai Lam, Tuen Mun, N.T., Hong Kong. Tel : +852 2450 8233 Fax : +852 2450 6138 E-mail : matlab@fugro.com Website : www.fugro.com



- · Sufficient watering of the works site with the active dust emitting activities;
- · Limitation of the speed for vehicles on unpaved site roads;
- · Properly cover or enclosure of the stockpiles and dusty materials;
- · Good site practices on loading dusty materials;
- · Providing sufficient vehicles washing facilities at every vehicle exit point;
- · Good maintenance to the plant and equipment;
- · Use of quieter plant and Quality Powered Mechanical Equipment (QPME);
- Use of acoustic fabric and noise barrier;
- Using the approved Non-road Mobile Machineries (NRMMs);
- Proper storage and handling of chemical;
- Appropriate desilting, oil interceptors or sedimentation devices provided on site for treatment before discharge;
- Onsite waste sorting and implementation of trip ticket system;
- Training of the site personnel in proper waste management and chemical waste handling procedures;
- · Proper storage of the construction materials;
- · Erection of decorative screen hoarding;
- · Strictly following the Environmental Permits and Licenses;
- Provide sufficient mitigation measures as recommended in Approved EIA Reports

# 1.5 Status of Environmental Licences, Notifications and Permits

1.5.1 A summary of the relevant environmental licenses, permits and/or notifications on environmental protection for this Contract is presented in **Table 1.2**.

Environmental License / Permit / Notification	Reference Number	Valid From	Valid Till
Environmental Permit	EP-337/2009 EP-339/2009/A EP-451/2013	23 April 2009 18 June 2009 19 September 2013	Not Applicable Not Applicable Not Applicable
Notification pursuant to Air Pollution (Construction Dust) Regulation	395601	4 December 2015	Not Applicable
Billing Account for Waste Disposal	A/C No.: 7023814	22 December 2015	Not Applicable
Billing Account for Waste Disposal (Vessel)	A/C No.: 7027469	9 August 2018	18 November 2018
Construction Noise Permit	GW-RE0395-18	5 June 2018	4 December 2018
Construction Noise Permit	GW-RE0489-18	14 July 2018	11 January 2019
Wastewater Discharge License	WT00023125-2015	6 January 2016	31 January 2021
Chemical Waste Producer License	5213-247-C1232-12	23 November 2015	Not Applicable

# Table 1.2 Relevant Environmental Licenses, Permits and/or Notifications



# 2. AIR QUALITY

# 2.1 Monitoring Requirement

In accordance with the approved EM&A Manuals, 24-hour Total Suspended Particulates (TSP) level at the designated air quality monitoring station is required. Impact 24-hour TSP monitoring should be carried out at least once every 6 days. In case of complaints, 1-hour TSP monitoring should be carried out at least 3 times per 6 days when the highest dust impacts are likely to occur. The Action and Limit Levels of the air quality monitoring are given in **Appendix C**.

#### 2.2 Monitoring Equipment

The 24-hour TSP air quality monitoring was performed using High Volume Air Samplers (HVS) located at each of the designated monitoring station. Portable TSP Monitors would be used in case of complaints for 1-hour TSP monitoring.

**Table 2.1** summarizes the equipment used in air quality monitoring.

Item	Location	Brand	Model	Equipment Serial Numbe	
1			TE-5170 (TSP)	High Volume Sampler	
			TE-300-310X	- Mass Flow Controller	2037
	KER1b	Tisch	TE-5005X	- Blower Motor Assembly	3482
			TE-5007X	- Mechanical Timer	4488
			TE-5009X	- Continuous Flow Recorder	4371
2			TE-5170 (TSP)	High Volume Sampler	
			TE-300-310X	- Mass Flow Controller	2524
	KTD1a	Tisch	TE-5005X	- Blower Motor Assembly	4037
			TE-5007X	- Mechanical Timer	5160
			TE-5009X	- Continuous Flow Recorder	4377
3			TE-5170 (TSP)	High Volume Sampler	
	KTD2a &		TE-300-310X	- Mass Flow Controller	2618
		Liech	TE-5005X	- Blower Motor Assembly	3838
	KTD2b		G3031	- Mechanical Timer	2251
			G1051	- Continuous Flow Recorder	2307
4		Tisch	TE-5025A	HVS Sampler Calibrator	438320/2456
5		*Sibata	Model LD-3B	Sibata Portable TSP Monitors	NA

Table 2.1 Air Quality Monitoring Equipment

Note:

No complaint of air quality was received. Therefore, no impact 1-hour TSP monitoring was conducted.

# 2.3 Monitoring Methodology

2.3.1 24-hour TSP air quality monitoring

**HVS Installation** 

The following guidelines were adopted during the installation of HVS:

- Sufficient support is provided to secure the samplers against gusty wind.
- No two samplers are placed less than 2 meters apart.



- The distance between the sampler and an obstacle, such as buildings, is at least twice the height that the obstacle protrudes above the sampler.
- A minimum of 2 meters of separation from walls, parapets and penthouses is required for rooftop samples.
- A minimum of 2 meters separation from any supporting structure, measured horizontally is required.
- No furnaces or incineration flues are nearby.
- Airflow around the samplers is unrestricted.
- The samplers are more than 20 meters from the drip line.
- Any wire fence and gate, to protect the sampler, should not cause any obstruction during monitoring.

# Filters Preparation

Fiberglass filters (provided by the HOKLAS accredited laboratory) shall be used (Note: these filters have a collection efficiency of larger than 99% for particles of 0.3 µm diameter). A HOKLAS accredited laboratory (ALS Technichem (HK) Pty Ltd.) is responsible for the preparation of 24-hr conditioned and pre-weighed filter papers for monitoring team.

All filters are equilibrated in the conditioning environment for 24 hours before weighing. The conditioning environment temperature is around 25°C and not variable by more than  $\pm$ 3°C; the relative humidity (RH) is < 50% and not variable by more than  $\pm$ 5%. A convenient working RH is 40%.

# Operating / Analytical Procedures

Operating / analytical procedures for the air quality monitoring are highlighted as follows:

- Prior to the commencement of the dust sampling, the flow rate of the HVS are properly set (between 0.6 m<sup>3</sup>/min and 1.7 m<sup>3</sup>/min) in accordance with the EM&A manual. The flow rate shall be indicated on the flow rate chart.
- The power supply shall be checked to ensure the samplers worked properly.
- On sampling, the samplers shall be operated for 5 minutes to establish thermal equilibrium before placing any filter media at the designated air quality monitoring station.
- The filter holding frame is then removed by loosening the four nuts and carefully a weighted and conditioned filter is centered with the stamped number upwards, on a supporting screen.
- The filter shall be aligned on the screen so that the gasket formed an airtight seal on the outer edges of the filter. Then the filter holding frame is tightened to the filter holder with swing bolts. The applied pressure should be sufficient to avoid air leakage at the edges.
- The shelter lid shall be closed and secured with the aluminum strip.
- The timer is then programmed. Information shall be recorded on the record sheet, which included the starting time, the weather condition and the filter number (the initial weight of the filter paper can be found out by using the filter number).
- After sampling, the filter shall be removed and sent to laboratory for weighing. The elapsed time is also recorded.
- Before weighing, all filters are equilibrated in a conditioning environment for 24 hours. The conditioning environment temperature should be between 25°C and 30°C and not vary by more than ±3°C; the relative humidity (RH) should be < 50% and not vary by more than ±5%. A convenient working RH is 40%. Weighing results are returned to MCL for further analysis of TSP concentrations collected by each filter.

The copyright of this document is owned by Fugro Technical Services Limited. It may not be reproduced except with prior written approval from the Company.



# 2.3.2 1-hour TSP air quality monitoring

#### **Operating / Analytical Procedures**

The measuring procedures of the 1-hr dust meter are in accordance with the Manufacturer's instruction Manual as follows:

- Pull up the air sampling inlet cover
- Change the Mode 0 to BG once
- Push Start/Stop switch once
- Turn the knob to SENSI.ADJ and press it
- Push Start/Stop switch once
- Return the knob to the position MEASURE slowly
- Push the timer set switch to set measuring time
- Remove the cap and make a measurement

#### 2.4 Maintenance / Calibration

2.4.1 24-hour TSP air quality monitoring

The following maintenance / calibration are required for the HVS:

- The high volume motors and their accessories are properly maintained. Appropriate maintenance such as routine motor brushes replacement and electrical wiring checking are made to ensure that the equipments and necessary power supply are in good working condition.
- All HVS shall be calibrated (five point calibration) using Calibration Kit upon installation and thereafter in every 3 months.
- A copy of the calibration certificates for the HVS and calibrator are provided in Appendix D.
- 2.4.2 1-hour TSP air quality monitoring

The portable TSP monitor should be calibrated at 1 year intervals

# 2.5 Monitoring Locations

- 2.5.1 According to the EM&A Manual, three air quality monitoring locations, namely KTD1, KTD2 and KER1, are covered by this Contract within the South Apron Area of Former Kai Tak Airport. The other two air quality monitoring locations, which are identified in Cha Kwo Ling area, are farther than 500m away from the site boundary and thus not covered by this Contract. The monitoring works in Cha Kwo Ling area are covered by other Contract(s) respectively.
- 2.5.2 According to the approved alternative baseline air quality and noise monitoring locations (EPD reference: EP2/K19/A/21 Pt.5), the original monitoring locations (KTD1, KTD2 and KER1) are proposed to be replaced by alternative monitoring locations (KTD1a, KTD2a and KER1a) for air quality monitoring.
- 2.5.3 According to the approved relocation of monitoring location KER1a (EPD reference: EP2/K19/A/21 Pt.5), the monitoring location KER1a are proposed to be relocated by alternative monitoring locations KER1b for air quality monitoring.



- 2.5.4 According to the approved relocation of monitoring location KTD2a (EPD reference: EP2/K19/A/21 Pt.6), the monitoring location KTD2a are proposed to be relocated by alternative monitoring locations KTD2b for air quality monitoring.
- 2.5.5 The most updated locations are summarized in **Table 2.2** and shown in **Figure 2**.

Monitoring Station	Location	
KTD1a	Centre of Excellence in Paediatrics (Children's Hospital)	
KTD2a	G/IC Zone next to Kwun Tong Bypass (Future Hospital at Site 3C1)	
KTD2b	G/IC Zone next to Kwun Tong Bypass (Next to the site of the New Acute Hospital)	
KER1b	Site Boundary at Cheung Yip Street	

 Table 2.2
 Location of Air Quality Monitoring Station

2.5.6 The existing location KTD2a for 24-hour TSP monitoring is situated at the site area to be handed over to the Hospital Authority in mid-July 2018 to become the future site of the New Acute Hospital. The proposal of relocation of monitoring location KTD2a for TSP monitoring was submitted to EPD on 20 July 2018 for approval under condition 3.1 of EP-337/2009, EP339/2009/A and EP-451/2013 and Section 11.3.1.2 of the EM&A Manual, AEIAR-174/2013, and was approved by EPD on 25 July 2018. Monitoring location KTD2a was relocated to the approved location KTD2b, effective from 9 August 2018.

# 2.6 Results and Observations

- 2.6.1 The schedule of air quality monitoring in reporting month is provided in **Appendix E**.
- 2.6.2 No Action / Limit Level exceedance was recorded for 24-hr TSP at KTD1a, KTD2a, KTD2b and KER1b in the reporting month.
- 2.6.3 No complaint of air quality was received. Therefore, no impact 1-hour TSP monitoring was conducted in the reporting month.
- 2.6.4 During the reporting month, major dust sources including loading and unloading of C&D wastes, vehicles movement were observed in the site. Non-project related construction activities at the nearby construction site and road traffic along Shing Cheong Road, Cheung Yip Street and the Kwun Tong By-pass were observed. The above factors may affect the monitoring results.
- 2.6.5 The weather conditions during the monitoring are provided in **Appendix K**.
- 2.6.6 The monitoring data of 24-hr TSP are summarized in **Table 2.3**. Detailed monitoring data are presented in **Appendix F**.

Tuble 2.5						
Parameter	Monitoring Station	Average (µg/m³)	Range (µg/ m <sup>3</sup> )	Action Level (µg/ m <sup>3</sup> )	Limit Level (µg/ m <sup>3</sup> )	
24-hr TSP	KTD1a	43	18 - 102	177		
	KTD2a & KTD2b	36	15 - 73	157	260	
in µg/m³	KER1b	38	19 - 56	172		

 Table 2.3
 Summary of 24-hr TSP Monitoring Results

2.6.7 The Event and Action Plan for air quality is given in **Appendix H**.

The copyright of this document is owned by Fugro Technical Services Limited. It may not be reproduced except with prior written approval from the Company.



# 2.7 Comparison of 24-hr TSP Monitoring Results with EIA Predictions

2.7.1 The monitoring data of 24-hr TSP was compared with the EIA predictions as summarized in **Table 2.4**.

Table 2.4	Comparison of 24-hr TSP data with EIA predictions
-----------	---

Monitoring Station	Receiver Reference	Predicted Maximum 24-hour TSP Concentration (µg/m <sup>3</sup> )	24-hour TSP concentration in August 2018 (µg/m³)	Average 24-hour TSP concentration in August 2018 (μg/m³)
KTD1a	KTD3	126	18 - 102	43
KTD2a & KTD2b	-	-	15 - 73	36
KER1b	KTD6	169	19 - 56	38

Note:

For KTD2a and KTD2b, there was no receiver reference in the EIA report, EIAR-174/2013. Predicted Maximum TSP Concentration extracted from Table 4.14 of EIA Report, EIAR-174/2013.

2.7.2 The 24-hour TSP monitoring results at KTD1a, KTD2a, KTD2b and KER1b were below the Predicted Maximum 24-hr TSP concentration in the approved Environmental Impact Assessment (EIA) Report and no Action / Limit Level exceedance was recorded in the reporting period.



# 3. NOISE

# 3.1 Monitoring Requirement

3.1.1 In accordance with the approved EM&A Manuals, Leq (30min) monitoring is conducted for at least once a week during the construction phase between 0700 and 1900 on normal weekdays at the designated monitoring locations.

# 3.2 Monitoring Equipment

- 3.2.1 The sound level meter used in noise monitoring will comply with the International Electrotechnical Commission Publication (IEC) 651:1979 (Type 1) and 804:1985 (Type 1) specifications as referred to in the Technical Memorandum issued under the Noise Control Ordinance (NCO).
- 3.2.2 Sound level calibrator will be used for the on-site calibration of the meter. This calibrator complies with the IEC Publication 942 (1988) Class 1 and ANSI S1.40 1984. Noise measurements were only accepted to be valid if the calibration levels from before and after the measurement agree to within 1.0dB.
- 3.2.3 Measurements shall be recorded to the nearest 0.1dB. Sound level meters are programmed to measure A-weighted equivalent continuous sound pressure level at 30-minute intervals between 0700 and 1900 on normal weekdays at least once a week when construction activities are underway.

**Table 3.1** summarizes the noise monitoring equipment model being used for this project.

Item	Brand	Model	Equipment	Serial Number
1	Casella	CEL-63X Series	Integrating Sound Level Meter	3148029
2	Casella	CL63X Series	Integrating Sound Level Meter	1057055
3	Casella	CL63X Series	Integrating Sound Level Meter	4637931
4	Casella	CEL-120/1	Calibrator	5230742
5	Casella	CEL-120/1	Calibrator	5230758
6	Benetech	GM816	Wind Speed Anemometer	13372555

# Table 3.1 Noise Monitoring Equipment

# 3.3 Monitoring Parameters and Frequency

**Table 3.2** presents the noise monitoring parameters and frequencies.

# Table 3.2 Monitoring Parameters and Frequencies of Noise Monitoring

Parameter	Frequency and Period
LAeq (30min)	At each station at 0700-1900 hours on normal weekdays at a frequency
L10 and L90 will be recorded for reference	of once a week



# 3.4 Monitoring Methodology

- 3.4.1 The monitoring procedures are as follows:
  - The monitoring station is set at a point 1m from the exterior of the sensitive receivers building façade and set at a position 1.2m above the ground.
  - The battery condition is checked to ensure good functioning of the meter.
  - Parameters such as frequency weighting, the time weighting and the measurement time are set as follows:
    - frequency weighting : A
    - time weighting : Fast
    - measurement time : Weekly 30 minutes between 0700-1900 on normal weekdays
  - Prior to and after noise measurement, the meter shall be calibrated using the calibrator for 94.0 dB at 1000 Hz. If the difference in the calibration level before and after measurement is more than 1.0 dB, the measurement will be considered invalid and repeat of noise measurement is required after re-calibration or repair of the equipment.
  - Noise monitoring should be cancelled in the presence of fog, rain, and wind with a steady speed exceeding 5 m/s, or wind with gusts exceeding 10 m/s.
  - Noise measurement should be paused during periods of high intrusive noise if possible and observation shall be recorded when intrusive noise is not avoided.
  - At the end of the monitoring period, the Leq, L10 and L90 are recorded. In addition, site conditions and noise sources are recorded on a standard record sheet.

#### 3.5 Maintenance / Calibration

- 3.5.1 Maintenance and Calibration procedures are as follows:
  - The microphone head of the sound level meter and calibrator should be cleaned with a soft cloth at quarterly intervals.
  - The sound level meter and calibrator should be calibrated annually by a HOKLAS laboratory.
  - Relevant calibration certificates are provided in Appendix D.

#### 3.6 Monitoring Locations

- 3.6.1 According to the EM&A Manual, three noise monitoring locations, namely KTD1, KTD2 and KER1, are covered by this Contract within the South Apron Area of Former Kai Tak Airport. The other two noise quality monitoring locations, which are identified in Cha Kwo Ling area, are farther than 300m away from the site boundary and thus not covered by this Contract. The monitoring works in Cha Kwo Ling area are covered by other Contract(s) respectively.
- 3.6.2 According to the approved alternative baseline air quality and noise monitoring locations (EPD reference: EP2/K19/A/21 Pt.5), the original monitoring locations (KTD1, KTD2 and KER1) are proposed to be replaced by alternative monitoring locations (KTD1a, KTD2a and KER1a) for noise monitoring.
- 3.6.3 According to the approved relocation of monitoring location KER1a (EPD reference: EP2/K19/A/21 Pt.5), the monitoring location KER1a are proposed to be relocated by alternative monitoring locations KER1b for noise monitoring.



- 3.6.4 According to the approved relocation of monitoring location KTD2a (EPD reference: EP2/K19/A/21 Pt.6), the monitoring location KTD2a are proposed to be relocated by alternative monitoring locations KTD2b for noise monitoring.
- 3.6.5 The most updated locations are summarized in **Table 3.3** and shown in **Figure 2**.

 Monitoring Station
 Location

 KTD1a
 Centre of Excellence in Paediatrics (Children's Hospital)

 KTD2a
 G/IC Zone next to Kwun Tong Bypass (Future Hospital at Site 3C1)

 KTD2b
 G/IC Zone next to Kwun Tong Bypass (Next to the site of the New Acute Hospital)

 KER1b
 Site Boundary at Cheung Yip Street

3.6.6 The existing location KTD2a for noise monitoring is situated at the site area to be handed over to the Hospital Authority in mid-July 2018 to become the future site of the New Acute Hospital. The proposal of relocation of monitoring location KTD2a for noise monitoring was submitted to EPD on 20 July 2018 for approval under condition 3.1 of EP-337/2009, EP339/2009/A and EP-451/2013 and Section 11.3.1.2 of the EM&A Manual, AEIAR-174/2013, and was approved by EPD on 25 July 2018. Monitoring location KTD2a was relocated to the approved location KTD2b, effective from 9 August 2018.

# 3.7 Results and Observations

- 3.7.1 The schedule of noise monitoring in reporting month is provided in **Appendix E**.
- 3.7.2 During the monitoring month, at KTD1a, non-project related construction activities at the nearby construction site and road traffic along Shing Cheong Road were observed in the surroundings. At KTD2b, road traffic along the Kwun Tong By-pass was observed. At KER1b, road traffic along Cheung Yip Street was observed. Major noise sources including noise emission from plant & PME and some other construction activities, travel of vehicles, loading and unloading of C&D waste were observed in the site. The above factors may affect the monitoring results.
- 3.7.3 No raining and wind with speed over 5 m/s was observed during noise monitoring according to the onsite observation. The weather conditions during the monitoring month are provided in **Appendix K**.
- 3.7.4 The noise monitoring data are summarized in **Table 3.4**. Detailed monitoring data are presented in **Appendix G**.

			<u> </u>		r
	L	eq <sub>(30min)</sub> dB( <i>l</i> (Range)	4)	Action Level	Limit Level
Time Period	Noise I	Monitoring S	tations		
	KTD1a	KTD2a &KTD2b	KER1b		
0700-1900 hrs on normal weekdays	64 - 70	59 - 64	62 - 67	When one documented complaint is received	75 dB(A)

 Table 3.4
 Summary of Noise Impact Monitoring Results



Note:

KTD1a: Façade Measurement KTD2a, KTD2b & KER1b: Free-field measurement (+3dB(A) correction has been applied)

- 3.7.5 No Action / Limit Level exceedance of location KTD1a, KTD2a, KTD2b and KER1b was recorded for construction noise in the reporting month.
- 3.7.6 The Action and Limit Levels for noise impact monitoring have been set and are presented in **Appendix C**.
- 3.7.7 The Event and Action Plan for noise is given in **Appendix H**.

# 3.8 Comparison of Noise Monitoring Results with EIA Predictions

3.8.1 The noise monitoring data was compared with the EIA predictions as summarized in Table 3.5.

Monitoring Receive Station Reference		Maximum Predicted Mitigated Construction Noise Level, dB(A)	Maximum Leq <sub>(30min)</sub> dB(A) In August 2018
KTD1a	KTD1	74	70
KTD2a & KTD2b	KTD2	75	64
KER1b	KER1	75	67

# Table 3.5 Comparison of Noise Monitoring data with EIA predictions

Note:

Maximum Predicted Mitigated Construction Noise Level extracted from Table 5.13 of EIA Report, EIAR-174/2013.

3.8.2 The impact noise monitoring results of location KTD1a, KTD2a, KTD2b and KER1b in the reporting month did not exceed the Maximum Predicted Mitigated Construction Noise Level in the approved Environmental Impact Assessment (EIA) Report and no Action / Limit Level exceedance was recorded in the reporting period.



# 4. LANDSCAPE AND VISUAL

#### 4.1 Audit Requirements

- 4.1.1 As per the Trunk Road T2 EM&A Manual, the landscape and visual mitigation measures during the construction phase shall be audited by a Registered Landscape Architect, as a member of the Environmental Team, at least once every two weeks to ensure compliance with the intended aims of the measures.
- 4.1.2 According to the Kai Tak Development EM&A Manual, measures to mitigate landscape and visual impacts during construction should be checked to ensure compliance with the intended aims of the measures. The progress of the engineering works shall be regularly reviewed onsite to identify the earliest practical opportunities for the landscape works to be undertaken. The ET shall report on the Contractor's compliance on a weekly basis.

# 4.2 Results and Observations

- 4.2.1 To monitor and audit the implementation of landscape and visual mitigation measures, five weekly Landscape and Visual Site audits were carried out on 1, 8, 15, 22 and 29 August 2018 and two of them 1 and 15 August 2018 were carried out by a Registered Landscape Architect. The weekly Landscape and Visual Impact reports were counter-signed by IEC as according to the requirement of EM&A Manual (AEIAR-130/2009).
- 4.2.2 Should non-compliance of the landscape and visual impact occur, action in accordance to the event action plan presented in **Appendix H** shall be carried out.



#### 5. WASTE MANAGEMENT

#### 5.1 Audit Requirements

- 5.1.1 The effective management of waste arising during the construction phase will be monitored through the site audit programme. Regular audits and site inspections should be carried out to ensure that the recommended good site practices and other mitigation measures are implemented by the Contractor.
- 5.1.2 The audit should look at all aspects of on-site waste management practices including the waste generation, storage, recycling, transport and disposal. The aims of waste audit are:
  - to ensure the waste arising from the works are handled, stored, collected, transferred and disposed of in an environmentally acceptable manner;
  - verify the implementation status and evaluate the effectiveness of the mitigation measures; and
  - to encourage the reuse and recycling of material.

#### 5.2 Results and Observations

- 5.2.1 C&D materials and wastes sorting were carried out on site. Receptacles were available for C&D wastes and general refuse collection.
- 5.2.2 The amount of wastes generated by the site activities in the reporting month is shown in **Appendix I**.



# 6. SITE INSPECTION

#### 6.1 Site Inspection

- 6.1.1 Site inspections were carried out weekly to monitor the implementation of proper environmental pollution control and mitigation measures for the Project. A summary of the mitigation measures implementation schedule is provided in **Appendix J**.
- 6.1.2 In the reporting month, five site inspections were carried out on 1, 8, 15, 22 and 29 August 2018. Two of them, held on 1 and 15 August 2018 was the joint inspections with the IEC, ER, the Contractor and the ET.
- 6.1.3 No outstanding issues were reported during the reporting month. Details of observations recorded during the site inspections are summarized in **Appendix M**.
- 6.1.4 All the follow-up actions requested by Contractor's ET and IEC during the site inspections were undertaken as reported by the Contractor and confirmed in the following weekly site inspection conducted during the reporting month.



# 7. ENVIRONMENTAL COMPLAINT AND NON-COMPLIANCE

# 7.1 Environmental Exceedance

7.1.1 No Action / Limit Level exceedance was recorded for 24-hr TSP and construction noise at KTD1a, KTD2a, KTD2b and KER1b in the reporting month.

# 7.2 Complaints, Notification of Summons and Prosecution

- 7.2.1 No environmental complaint, notification of summons and successful prosecution were received in the reporting month.
- 7.2.2 Cumulative complaint log, summaries of complaints, notification of summons and successful prosecutions are presented in **Appendix L.**



# 8. IMPLEMENTATION STATUS OF ENVIRONMENTAL MITIGATION MEASURES

#### 8.1 Implementation Status

8.1.1 The Contractor has implemented environmental mitigation measures and requirements as stated in the EIA Reports, the EP and the EM&A Manuals. The implementation status of the mitigation measures during the reporting month is summarized in **Appendix J**. Status of required submission under the EP during the reporting period is summarized in **Table 8.1**.

EP Condition	Submission	Submission Date						
EP-337/2009								
Condition 2.3	Condition 2.3 Management Organization of Main Construction Companies							
Condition 2.4	Design Drawing of the Project	18/12/2015						
Condition 2.11								
Condition 3.3	Monthly EM&A Report (July 2018)	13/8/2018						
EP-339/2009/A								
Condition 2.4	Management Organization of Main Construction Companies	18/12/2015						
Condition 2.5	Design Drawing of the Project	18/12/2015						
Condition 3.3	Monthly EM&A Report (July 2018)	13/8/2018						
EP-451/2013								
Condition 2.3	Management Organization of Main Construction Companies	18/12/2015						
Condition 2.4	Design Drawing of the Project	18/12/2015						
Condition 2.5	Landscape Mitigation Plan(s)	18/12/2015						
Condition 2.10								
Condition 3.3	Baseline Monitoring Report	12/02/2016						
Condition 3.4	Monthly EM&A Report (July 2018)	13/8/2018						

 Table 8.1
 Status of Required Submission under Environmental Permit



# 9. FUTURE KEY ISSUES

# 9.1 Construction Programme for the Next Two Months

- · Installation of sheet pile for drainage works;
- Excavation and laying of drainage pipe and manhole;
- · Construction of road base and road pavement;
- · Construction of tunnel box structure;
- · Construction of socketed H-Pile; and
- Excavation and ELS construction.

# 9.2 Key Issues for the Coming Month

9.2.1 Potential environmental impacts arising from the above construction activities are mainly associated with construction dust, construction noise, water quality, waste management and landscape and visual impact.

# 9.3 Monitoring Schedules for the Next Three Months

9.3.1 The tentative schedules for environmental monitoring in the coming three months are provided in **Appendix E**.



# 10. CONCLUSIONS

- 10.1.1 24-hour TSP impact monitoring and construction noise monitoring were carried out in the reporting month, no Action / Limit Level exceedance was recorded during the period.
- 10.1.2 No complaint of air quality was received. Therefore, no impact 1-hour TSP monitoring was conducted in the reporting month.
- 10.1.3 Five environmental site inspections were carried out in the reporting month. Recommendations on mitigation measures on water quality, air quality and chemical and waste management were given to the Contractor for remediating the deficiencies identified during the site inspections.
- 10.1.4 Five weekly Landscape and Visual Site audits were carried out on 1, 8, 15, 22 and 29 August 2018 and two of them, 1 and 15 August 2018 were carried out by a Registered Landscape Architect in the reporting month. The weekly Landscape and Visual Impact reports were counter-signed by IEC as according to the requirement of EM&A Manual (AEIAR-130/2009).
- 10.1.5 Referring to the Contractor's information, no environmental complaint, notification of summons and successful prosecution was received in the reporting month.

# **10.2** Comment and Recommendations

- 10.2.1 The recommended environmental mitigation measures, as proposed in the EIA reports and EM&A Manuals shall be effectively implemented to minimize the potential environmental impacts from the Project. The EM&A programme would effectively monitor the environmental impacts generated from the construction activities and ensure the proper implementation of mitigation measures.
- 10.2.2 According to the environmental audit performed in the reporting month, the following recommendations were made:

# Air Quality Impact

- Frequent watering the bare soil ground surface to suppress dust.
- Proper label color should be used for NRMM label.

# Construction Noise Impact

• No specific observation was identified in the reporting month.

# Water Quality Impact

- Gully should be sealed by concrete bund.
- Sediments and stagnant water inside the gully should be removed regularly. .

# Chemical and Waste Management

- Construction waste should be removed promptly.
- Chemical containers should be placed on the drip tray.
- Different types of waste shall be segregated and handled properly. Unused waste shall be removed regularly.

# Land Contamination

• No specific observation was identified in the reporting month.



# Landscape and Visual Impact

• No specific observation was identified in the reporting month.

# **General Condition**

• No specific observation was identified in the reporting month.

# Permit / Licenses

• No specific observation was identified in the reporting month.

# FUGRO TECHNICAL SERVICES LIMITED

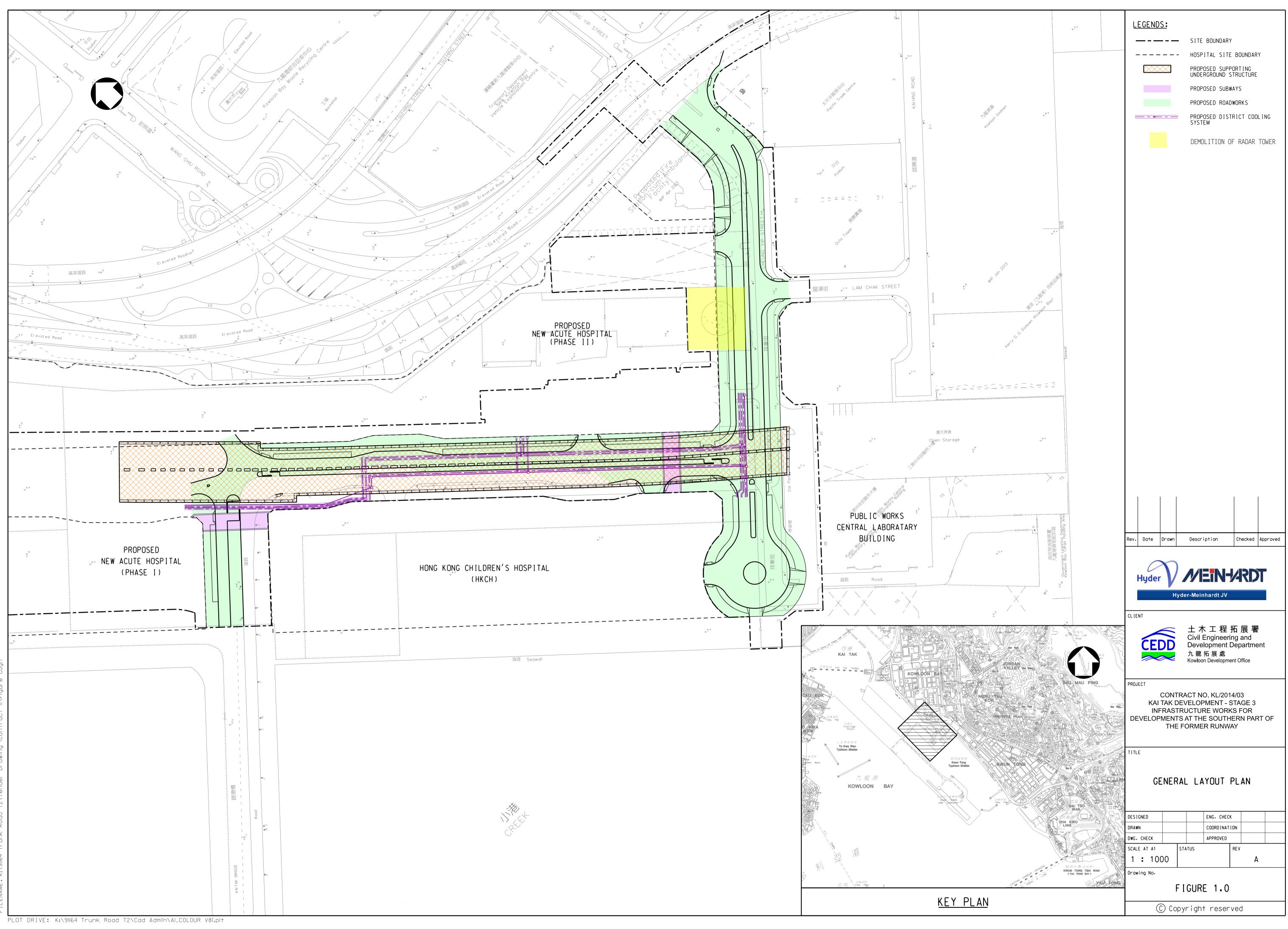
Fugro Development Centre, 5 Lok Yi Street, Tai Lam, Tuen Mun, N.T., Hong Kong.

Tel : +852 2450 8233 Fax : +852 2450 6138 E-mail : matlab@fugro.com Website : www.fugro.com



Figure 1

**Project General Layout** 



NTED BY: kitchan 18/2/2015 13:00:43 .ENAME: K:\91164 Trunk Road T2\Tender Drawing (Contract 1)\

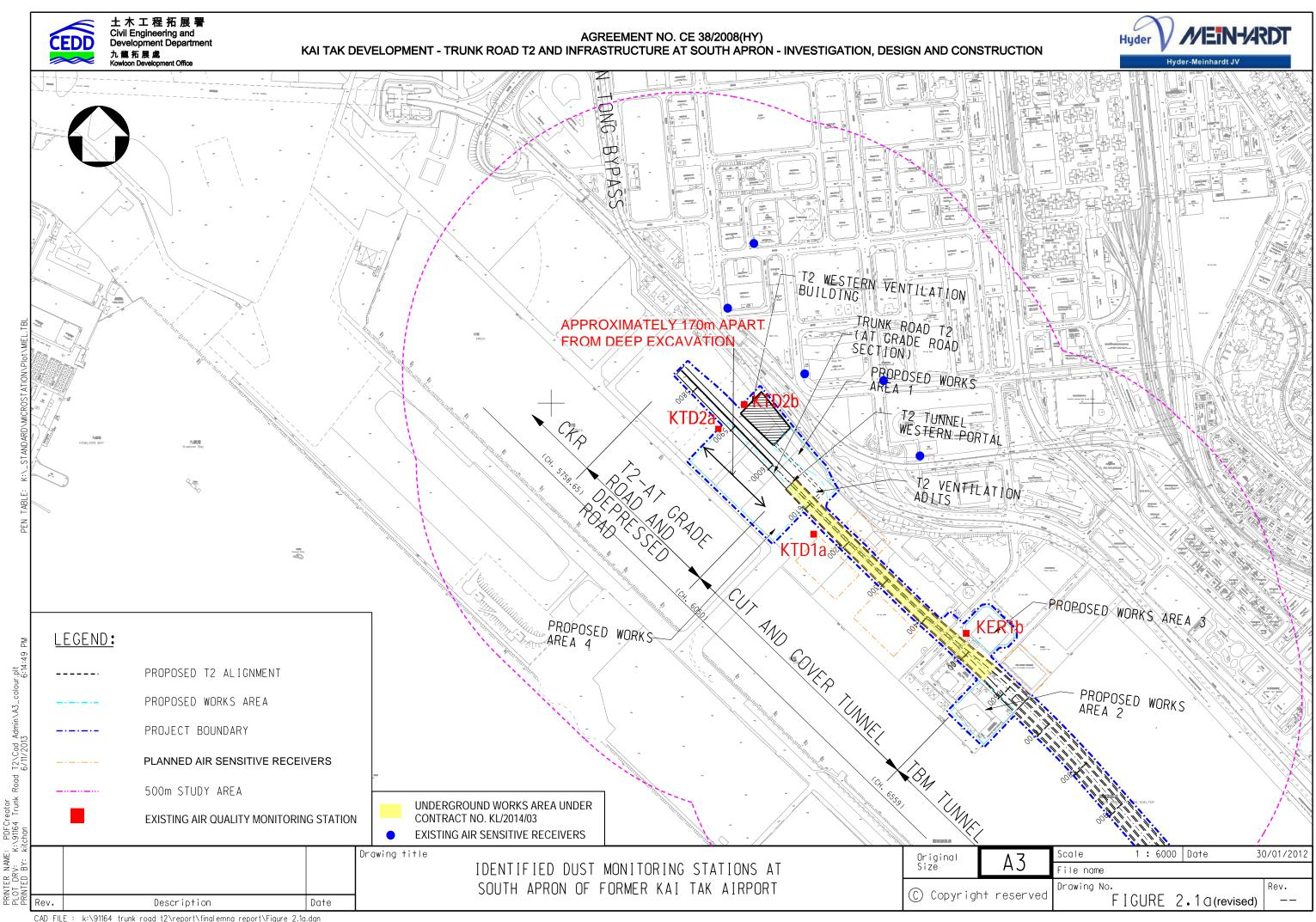
# FUGRO TECHNICAL SERVICES LIMITED

Fugro Development Centre, 5 Lok Yi Street, Tai Lam, Tuen Mun, N.T., Hong Kong. Tel : +852 2450 8233 Fax : +852 2450 6138 E-mail : matlab@fugro.com Website : www.fugro.com

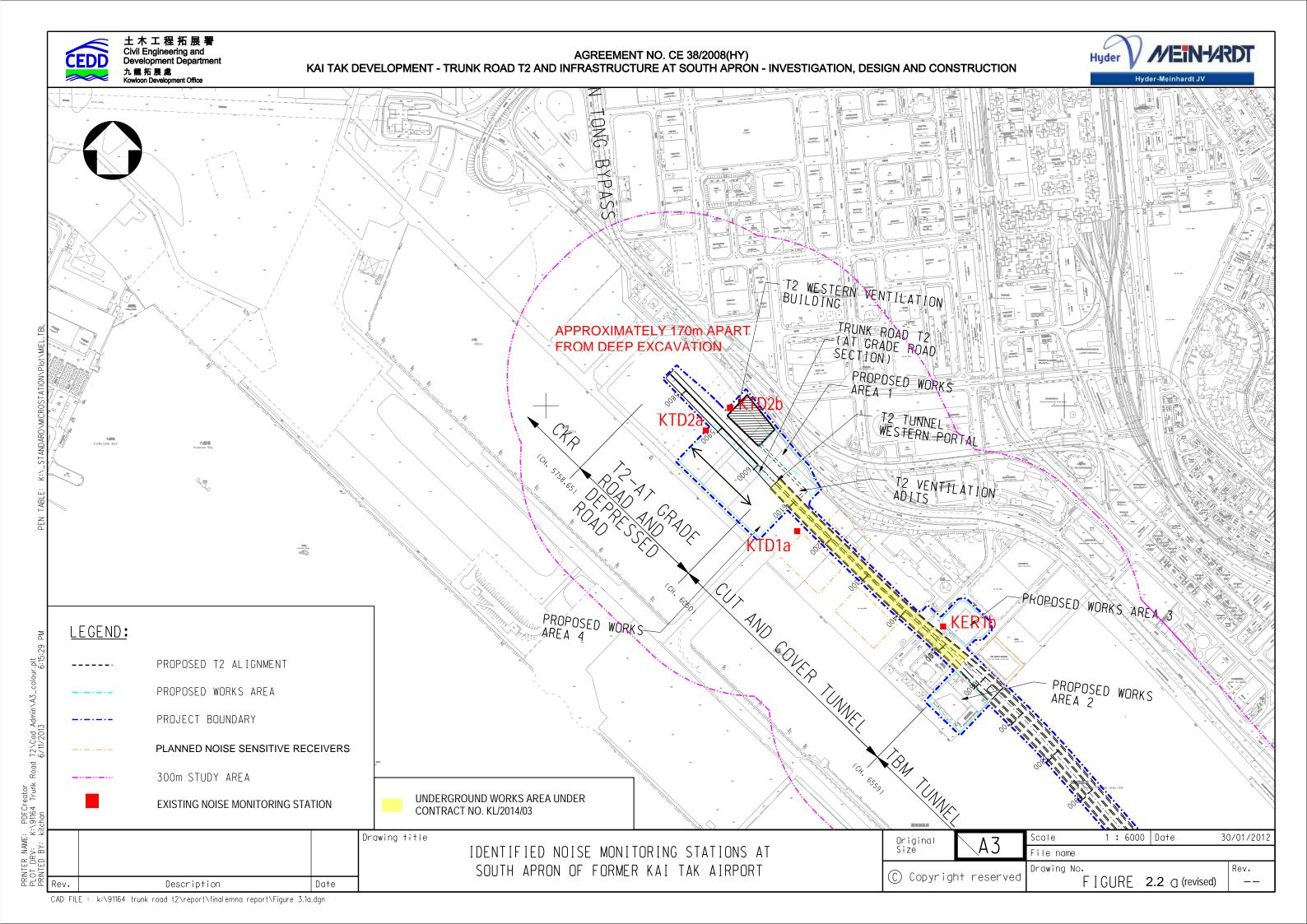


Figure 2

Air and Noise Monitoring Locations



CAD FILE : k:\91164 trunk road t2\report\finalemna report\Figure 2.1a.dgn



# FUGRO TECHNICAL SERVICES LIMITED

Fugro Development Centre, 5 Lok Yi Street, Tai Lam, Tuen Mun, N.T., Hong Kong.

Tel : +852 2450 8233 Fax : +852 2450 6138 E-mail : matlab@fugro.com Website : www.fugro.com



Appendix A

**Construction Programme** 

Hyder MEINHARDT

ivity ID	Activity Name	Rem	Start	Finish			July			August		
		Dur			01	08	37 15	22	29 05	38 12 1	19 26	<u> </u>
KL/2014/03-S	tage 3 Infrastructure Works for Developments at the Southern Part of the	Forme	r Runway									
Project Key Da	ates											
Site Handover	· Date											
K-PK-SHD-1100	Portion B	0		31-Jul-18*					<ul> <li>Portion B</li> </ul>			
K-PK-SHD-1200	Portion B1	0		31-Jul-18*					<ul> <li>Portion B1</li> </ul>			
K-PK-SHD-1300	Portion C	0		31-Jul-18*					♦ Portion C			
K-PK-SHD-1500	Portion E	0		31-Jul-18*					<ul> <li>Portion E</li> </ul>			
K-PK-SHD-1600	Portion F	0		22-Aug-18*							♦ Portion	F
K-PK-SHD-1700	Portion H	0		31-Jul-18*					◆ Portion H			
K-PK-SHD-2300	Portion P	0		31-Jul-18*					◆ Portion P			
K-PK-SHD-2500	Portion R	0		31-Jul-18*					<ul> <li>Portion R</li> </ul>			
General Subm	iission											
Major Tempo	rary Works Design											
K-PA-GSP-6840	ELS design for construction of subway A (Bay 1&5)	32	28-Feb-18 A	31-Aug-18								EL EL
K-PA-GSP-7010	ELS design for construction of DCS - Stage 2	35	31-Jul-18	03-Sep-18								
Major Constr	uction Works Method Statement											
K-PA-GSP-7460	Method statement for Construction of subway A (Bay 1&5)	28	31-Jul-18	27-Aug-18							Ň	Aethod
K-PA-GSP-7465	5 Engineer's comments and approval	28	28-Aug-18	24-Sep-18								
Temporary Tr	affic Management											
Temp Traffic A	rangement Schemes			_								
K-PA-TTA-895	0 Submission and approval of TTA schemes-TTA stage 4 for re-construction of Shing Cheong Road	90	31-Jul-18	28-Oct-18								
Implementation	of Temporary Traffic Arrangement											
K-PA-TTA-410	0 TTA stage 3 - Road diversion at Cheung Yip Street phase 2	0	31-Jul-18 A					••••••	◆ TTA stage 3	- Road diver	rsion at Cł	ieung Y
Materials Pro	curement (Major Materials)											
ELS struct / w	aling											
K-PA-MP-1150	Manufacturing & delivery to site	9	10-Jun-16 A	08-Aug-18					N	Aanufacturing	& deliver	y to sit
Water Works												
K-PA-MP-1050	Manufacturing & delivery to site	150	31-Jul-18	27-Dec-18								
Chilled Water	Pipes - DCS											
K-PA-MP-1350	Manufacturing & delivery to site	170	06-Feb-17 A	16-Jan-19	1							
Prelimiaries												
					-				-			

中國路德工程有限責任公司 CHINA ROAD AND BRIDGE CORPORATION

3 MRP Aug 2018 - Oct 2018

Page 1 of 7

Project ID :32 3MRP Aug - Oct 18 Layout : KL201403 3MRP Page 1 of 7

r Rur	nway				CED		土木工程 Civil Engine Developmen 九龍拓展劇 Kowloon Develo Octobe	nt Departme	nt
	Septen	nber					Octobe	r	þer
	39						40		41
02	09	16		23	30	0	7 14	21	28
LS desig	gn for con	nstruct	ion	of subv	vay A (	Bay	1&5)		
ELS d	esign for	const	ruct	tion of I	DCS - S	Stage	2		
d statem	ent for C	Constru	ctic	on of su	bway A	(Ba	y 1&5)		
				··.					
				Engin	eer's co	omme	ents and ap	oproval	
									<b></b> Subn
									Subli
Vin Stre	et phase	· ····							
rip sue	et phase	2							
site									
					·				
				3 Mont	hs Rolli	ing P	rogramme	9	
	Dat	e l		Revisi			hecked		roved
	31-Jul-1		Auc	g 18 - O			-		
					-			1	

KL/2014/03 Kai Tak Development - Stage 3 Infrastructure Works for Developments at the Southern Part of the Former

Hyder - Meint	hardt JV													
Activity ID	Activity Name	Rem Dur	Start	Finish		Ji 3	uly 37		+		Augus 38	st		
K-DR-PRE-1800	Submission of time-lapsed photographs and video	463	20-Feb-16 A	05-Nov-19	01	08	15	22	29	05	12	19	26	0
Barge Loading I	Facilities													
K-DR-PRE-1480	Operation of temporary barging point	80	21-Jun-17 A	03-Nov-18										
Instrumentation	and Monitoring													
Tilt Monitoring	Tile Plates													
K-IM-TMT-1000	Tilt Monitoring near PWCL	0	25-Apr-16 A	31-Jul-18					· Til	t Monitori	ing near	PWCL		
Section 1 of the V	Works-Remainder of the Works													
Roadwork and l	Drainage Works													
Road D4-4 (Che	ung Yip Street)													
Drainage Works (	CH100 to CH240)													
K-01-RWS-9840	Installation of Sheet Pile for Drainage Works (M103 to M105)	12	18-Oct-18	31-Oct-18										
K-01-RWS-9860	Laying Drainage Pipe and Construction Manhole (M103 to M105)	25	24-Oct-18	21-Nov-18										
CH240 - CH400 S	Southbound			1										
Sewerage Works														
K-01-RWS-9387	Excavation of Sewerage Pipe and Manhole (3E1-1)	6	01-Aug-18	07-Aug-18						Exc	avation	of Sew	erage P	ipe and
K-01-RWS-9460	Laying Sewerage Pipe and Manhole (3E1-1)	22	08-Aug-18	01-Sep-18										La
K-01-RWS-9470	Backfilling Sewerage Pipe and Manhole (3E1-1)	12	03-Sep-18	15-Sep-18										
Laying of Drainag	e Pipe and Construction of Manhole (M214, M301 to M306)		1											
K-01-RWS-9485	Excavation of Drainage Pipe and Manhole (M214, M301 to M306)	6	17-Sep-18	22-Sep-18										
K-01-RWS-9490	Laying Drainage Pipe and Construction Manhole (M214, M301 to M306)	22	24-Sep-18	22-Oct-18										
K-01-RWS-9500	Backfilling Drainage Pipe and Manhole (M214, M301 to M306)	12	23-Oct-18	05-Nov-18										
Temporary Traffic	c Arrangement													
K-01-RWS-9445	Temporary Road Construction for TTA stage 3 - phase 2	0	26-May-18 A	31-Jul-18 A						nporary R				-
K-01-RWS-9450	Implementation of TTA stage 3 - phase 2	0	31-Jul-18 A						♦ Imţ	plementat	tion of T	TA stag	ge 3 - p	hase 2
Section 1A of the	e Works -Construction of Supporting Underground Structure (Alternative Design)													
SUS and Ventila	ation Adits from CH6+150 to CH6+220 in Zone 1													
Construction of	Tunnel Box Structure													
SUS Bay 1 (Ch61:	50-Ch6167.5)													
	Breaking and Removal of D-wall to +2.5mPD	10	22-May-18 A	10-Aug-18							Breakin	ng and R	Remova	l of D-v
SUS Bay 2 (Ch61)														
K-1A-SV1-9020	Breaking and Removal of D-wall to +2.5mPD	10	04-May-18 A	10-Aug-18							Breakin	ng and R	Remova	l of D-v



Milestone
Critical Activity
Non-Critical Activity
Remaining Level of Effort
Actual Work



Page 2 of 7

Project ID :32 3MRP Aug - Oct 18 Layout : KL201403 3MRP Page 2 of 7

er Rur	nway			土木工程拓展署 Civil Engineering and Development Departm 九龍拓展處 Kontoon Development Office October							
	Septen	nber	-			October		per			
02	39 09	16	23	30	07	40	21	41 28			
LL			1 1								
				[							
				••••••••							
						-		II II			
				• • • • • • • • • • • • • • • • • • • •	•••••						
and Man	hole (3E)	1-1)									
Laying S	ewerage	Pine a	and Manh	de (3E1	-1)						
Luying											
		Backfi	lling Sew	erage Pi	pe and	Manhol	e (3E1-1)	,			
			Excavat	tion of [	Irainage	Dine au	nd Manho	Je (M21/			
			Encava		namago	i ipe ai	iu manne	10 (1012 1-			
				· <del> </del>			📕 Lay	ving Draii			
stage 3 -	phase 2										
e 2											
				• • • • • • • • • • • • • • • • • • • •							
D-wall to	+2.5 mP	D									
D wun u	, · 2.5 m	D									
D-wall to	0+2.5mP	D									
				1							
			3 Mont	ths Rolli	ng Proc	gramme					
	Dat	e	Revis		Che		Appro	oved			
	31-Jul-1		Aug 18 - C								

Hyder MEINHARDT

KL/2014/03 Kai Tak Development - Stage 3 Infrastructure Works for Developments at the Southern Part of the Former

ctivity ID	Activity Name	Rem	Start	Finish		July		August
		Dur			01 (	37 08 1	5 22	38 29 05 12 19 26
Backfilling Wor	ks						·	
K-1A-SV1-690	0 Backfilling (bay 1 to bay 2) ( to +3.7m)	6	23-Apr-18 A	22-Aug-18				Backfilling (b
SUS and Vent	ilation Adits from CH6+220 to CH6+291 in Zone 2			,				
W/B Construc	tion of D-Wall in TTA Stage 2							
K-1A-SV2-480	D Trimming D-wall at Cut-off Level	30	27-Sep-18	02-Nov-18				
K-1A-SV2-481	Open through D-walls for DCS mains	30	27-Sep-18	02-Nov-18				
Excavation an	d ELS Construction							
K-1A-SV2-973	Excavation and Lateral Support to formation -19.1mPD for VA2 construction (CH6+220 to CH6+260)	3	06-Jun-18 A	02-Aug-18				Excavation and Lateral Support to form
Construction	of SUS Structure at Zone 2							
VA2				-				
SUS10500	Base Slab _VA2_Bay 1	4	02-Aug-18	05-Aug-18				Base Slab _VA2_Bay 1
SUS10510	Base Slab _VA2_Bay 2	4	06-Aug-18	09-Aug-18				Base Slab _VA2_Bay 2
SUS10520	Dismantling Struts _Bay 1	1	09-Aug-18	09-Aug-18				Dismantling Struts _Bay 1
SUS10530	Dismantling Struts _Bay 2	1	12-Aug-18	12-Aug-18				Dismantling Struts _Bay 2
SUS10535	Wall Stem Bay 1	4	10-Aug-18	13-Aug-18				Wall Stem _Bay 1
SUS10540	Wall Stem _Bay 2	4	13-Aug-18	16-Aug-18				Wall Stem_Bay 2
SUS10550	Re-prop_Bay 1	3	16-Aug-18	18-Aug-18				Re-prop_Bay 1
SUS10560	Re-prop_Bay 2	3	19-Aug-18	21-Aug-18				Re-prop_Bay 2
SUS10562	Dismantling Struts _SV1Bay 1	1	19-Aug-18	19-Aug-18				Dismantling Struts
SUS10565	Dismantling Struts _SV1Bay 2	1	22-Aug-18	22-Aug-18				Dismantling S
SUS10580	Wall Stem_Bay 1	5	20-Aug-18	24-Aug-18				Wall Stem_
SUS10590	Wall Stem _Bay 2	5	23-Aug-18	27-Aug-18				Wall Ste
SUS10620	Erect Scaffolding_Base Slab 1A & B	2	28-Aug-18	29-Aug-18				Erect
SUS10630	Soffit formworks_Base Slab 1A & B	1	30-Aug-18	30-Aug-18				∎ Soff
Scaffolding / Fo	ilseworks			1				
Bay 1								
SUS10641	Base Slab _Bay 1A	0	09-Jul-18 A	14-Jul-18 A		Ba	se Slab _Ba	ay 1A
SUS10643	Base Slab _Bay 1B	6	31-Aug-18	05-Sep-18				
SUS10650	Dismantling of Struts_Bay 1	7	19-Oct-18	25-Oct-18				
SUS10652	Wall _Bay 1A & B	0	18-Jul-18 A	31-Jul-18 A				Wall _Bay 1A & B
SUS10655	RSB_Bay 1EB	6	31-Jul-18	05-Aug-18				RSB_Bay 1EB



中國路檔工程有限責任公司 CHINA ROAD AND BRIDGE CORPORATION

# Milestone Critical Activity Non-Critical Activity Remaining Level of Effort Actual Work



Project ID :32 3MRP Aug - Oct 18 Layout : KL201403 3MRP Page 3 of 7

Page 3 of 7

r Rur	nway		土木工程拓展署 Civil Engineering and Development Department 九龍拓展處 Kowtoon Development Office								
	Septemb	er				Octo	Der	Onide	per		
02	39 09	16	23	30		4	0 14	21	41 28		
how 1 to	) bay 2) ( t	o <u>⊥</u> 2 7n									
bay 1 to	) ( l	0 +3./1	1)								
mation	-19.1mPD	for VA	2 con	struction	(CH	6+220	to CH	6+260)	)		
2											
2											
2											
its SV1	Bay 1										
_	·										
Struts _	SV1_Bay	y 2									
_Bay 1											
ay I											
tem Ba	ay 2										
et Scaffe	olding_Bas	se Slab	IA&	в							
ffit form	works_Ba	se Slab	1A &	B							
	_										
Bas	se Slab _B	av 1R									
Das											
									Dismant		
			3 Mo	nths Rol	ling F	Program	me				
	Date		Revi			Checked		Appro	oved		
	31-Jul-18	Au	g 18 -	Oct 18							

Hyder - Mein ty ID	Activity Name	Rem	Start	Finish	July	August
		Dur			37 01 08 15 22	38 29 05 12 19 26 0
SUS10656	Top Slab _1A	19	06-Aug-18	24-Aug-18		Top Slab _1
SUS10670	RSB_Bay 1WB	6	24-Aug-18*	29-Aug-18		RSB_
SUS10710	Top Slab _1B	12	07-Sep-18	18-Sep-18		
Bay 2				,		
SUS10732	Wall _Bay 2_1st pour	0	09-Jul-18 A	31-Jul-18 A		Wall _Bay 2_1st pour
SUS10735	Metal Scaffolds_ Soffit and Working Platform_2nd Pour	26	31-Jul-18*	25-Aug-18		Metal Scaf
SUS10737	Wall _Bay 2_2nd pour	8	12-Aug-18	19-Aug-18		Wall _Bay 2_2nd
SUS10740	RSB_Bay 2	8	08-Aug-18	15-Aug-18		RSB_Bay 2
SUS10750	Top Slab _2	7	26-Aug-18	01-Sep-18		To
Bay 3						
SUS10802	Wall _Bay 3_1st pour	0	16-Jul-18 A	21-Jul-18 A	Wall	_Bay 3_1st pour
SUS10810	Metal Scaffolds_ Soffit and Working Platform_2nd Pour	10	23-Jul-18 A	09-Aug-18		Metal Scaffolds_Soffit and We
SUS10820	Wall _Bay 3_2nd pour	8	03-Aug-18	10-Aug-18		Wall _Bay 3_2nd pour
SUS10825	RSB_Bay 3	8	31-Jul-18*	07-Aug-18		RSB_Bay 3
SUS10830	Top Slab _3	7	10-Aug-18	16-Aug-18		Top Slab _3
Backfilling Works	S					
K-1A-SV2-9840	Backfilling (bay 3) (to +3.7mPD)	40	03-Sep-18	22-Oct-18		
K-1A-SV2-9850	Backfilling (bay 1 to bay 2) (to +3.6mPD)	30	27-Sep-18	02-Nov-18		
SUS Structure f	from CH6+291 to 6+467 in Zone 3					
W/B Constructi	on of D-Wall in TTA Stage 1A					
K-1A-SV3-4310	Trimming D-wall at Cut-off Level	90	16-Oct-18	01-Feb-19		
<b>Construction</b> of	SUS Structure at Zone 3					
SUS Construction	Works at Zone 3					
Bay 4						
SUS10895	Metal Scaffolds_ Soffit and Working Platform_2nd Pour	8	13-Jul-18 A	07-Aug-18		Metal Scaffolds_Soffit and Worl
SUS10900	RSB_Bay 4	0	05-Jul-18 A	09-Jul-18 A	RSB_Bay 4	
SUS10910	Wall _Bay 4_2nd pour	0	26-Jul-18 A	31-Jul-18 A		Wall _Bay 4_2nd pour
SUS10912	Top Slab _4	7	17-Aug-18	23-Aug-18		Top Slab _4
System Formwor	ks					
SUS10029	RSB_Bay 6	0	01-Jul-18 A	09-Jul-18 A	RSB_Bay 6	
SUS10032	Top slab_SF_Bay 2	9	23-Jul-18 A	08-Aug-18		Top slab SF Bay 2



# 中國路德工程有限責任公司 CHINA ROAD AND BRIDGE CORPORATION

Milestone
 Critical Activity
 Non-Critical Activity
 Remaining Level of Effort
 Actual Work



Project ID :32 3MRP Aug - Oct 18 Layout : KL201403 3MRP Page 4 of 7

r Rur			ED	九龍拓展處 Kowloon Development Office				
	September 39				October 40	·	per 41	
02	09 16	23	30	07	14	21	28	
1A								
B_Bay 1	WD							
5_Day 1	WD							
	To	p Slab _1E	3					
		• _						
affolds	Soffit and Wo	rking Platfo	rm 2n	1 Pour				
	Source and Wo	iking i lutit		1 I Uui				
d pour								
Top Slab								
Top Stat								
	D1 . 0	<u></u>						
Working	Platform_2nd	Pour						
						Ba	kfilling (	
						Du	Kining (	
orking Pl	atform_2nd Po	our						
4								
		3 Mont	hs Rolli	ng Pro	ogramme			
	Date	Revisi		Ch	ecked	Appr	oved	
	31-Jul-18	Aug 18 - O	ct 18					

Hyder MEIN-ARDT

# KL/2014/03 Kai Tak Development - Stage 3 Infrastructure Works for Developments at the Southern Part of the Former

ity ID	Activity Name	Rem	Start	Finish	July	August
		Dur	C.L.I.		37	29 05 12 19 26
SUS10045	RSB_Bay 7	0	09-Jul-18 A	16-Jul-18 A	RSB_Bay 7	29 05 12 19 20
SUS10050	Top slab_SF_Bay 3	15	09-Aug-18	23-Aug-18		Top slab_SF
SUS10056	Wall_Bay 8	0	30-Jun-18 A	20-Jul-18 A	Wall_Bay 8	
SUS10058	RSB_Bay 8	4	12-Jul-18 A	03-Aug-18		RSB_Bay 8
SUS10080	Top slab_SF_Bay 4	15	24-Aug-18	07-Sep-18		
SUS10092	Wall_Bay 9	10	21-Jul-18 A	09-Aug-18		Wall_Bay 9
SUS10095	RSB_Bay 9	8	04-Aug-18	11-Aug-18		RSB_Bay 9
SUS10150	Top slab_SF_Bay 5	15	08-Sep-18	22-Sep-18		
SUS10160	Dismantling of Struts _Bay 10	0	02-Jul-18 A	07-Jul-18 A	Dismantling of Struts _Bay	10
SUS10170	Wall_Bay 10	8	10-Aug-18	17-Aug-18		Wall_Bay 10
SUS10180	RSB_Bay 10	8	12-Aug-18	19-Aug-18		RSB_Bay 10
SUS10190	Top slab_SF_Bay 6	15	23-Sep-18	07-Oct-18		
Backfilling Works	S S					
K-1A-SV3-9020	Backfilling (CH6+291 to CH6+347 +0.65mPD)	50	24-Aug-18	24-Oct-18		
K-1A-SV3-9030	Backfilling (CH6+347 to CH6+387 +0.65mPD)	68	08-Sep-18	29-Nov-18		
K-1A-SV3-9040	Backfilling (CH6+387 to CH6+467 +0.65mPD)	80	08-Oct-18	12-Jan-19		
SUS Structure	from CH6+467 to 6+568 in Zone 4					
Excavation and	ELS Construction					
K-1A-SV4-5950	Excavation to Formation -27.0mPD	4	19-May-18 A	03-Aug-18		Excavation to Formation -27.0mPD
Construction of	SUS Structure at Zone 4					
System Works						
SUS10195	Base Slab_Bay 11	0	11-Jul-18 A	02-Aug-18 A		Base Slab_Bay 11
SUS10195 SUS10200	Base Slab_Bay 11 Dismantling of Struts _Bay 11	0	11-Jul-18 A 04-Aug-18	02-Aug-18 A 10-Aug-18		Dismantling of Struts _Bay
						Dismantling of Struts _Bay Wall_Bay
SUS10200	Dismantling of Struts _Bay 11	7	04-Aug-18	10-Aug-18		Dismantling of Struts _Bay Wall_Bay
SUS10200 SUS10220	Dismantling of Struts _Bay 11 Wall_Bay 11	7	04-Aug-18 18-Aug-18	10-Aug-18 25-Aug-18		Dismantling of Struts _Bay Wall_Bay
SUS10200 SUS10220 SUS10225	Dismantling of Struts _Bay 11 Wall_Bay 11 RSB_Bay 11	7 8 8	04-Aug-18 18-Aug-18 20-Aug-18	10-Aug-18 25-Aug-18 27-Aug-18		<ul> <li>Base Slab_Bay 11</li> <li>Dismantling of Struts _Bay</li> <li>Wall_Bay</li> <li>RSB_B</li> <li>Base Slab_Bay 12</li> </ul>
SUS10200 SUS10220 SUS10225 SUS10230	Dismantling of Struts _Bay 11 Wall_Bay 11 RSB_Bay 11 Top slab_SF_Bay 7	7 8 8 15	04-Aug-18 18-Aug-18 20-Aug-18 08-Oct-18	10-Aug-18 25-Aug-18 27-Aug-18 22-Oct-18		Dismantling of Struts _Bay     Wall_Bay     RSB_B
SUS10200 SUS10220 SUS10225 SUS10230 SUS10240	Dismantling of Struts _Bay 11 Wall_Bay 11 RSB_Bay 11 Top slab_SF_Bay 7 Base Slab_Bay 12	7 8 8 15 9	04-Aug-18 18-Aug-18 20-Aug-18 08-Oct-18 06-Aug-18	10-Aug-18 25-Aug-18 27-Aug-18 22-Oct-18 14-Aug-18		Dismantling of Struts _Bay     Wall_Bay     RSB_B     RSB_B     Base Slab_Bay 12
SUS10200 SUS10220 SUS10225 SUS10230 SUS10240 SUS10260	Dismantling of Struts _Bay 11 Wall_Bay 11 RSB_Bay 11 Top slab_SF_Bay 7 Base Slab_Bay 12 Dismantling of Struts _Bay 12	7 8 8 15 9 7	04-Aug-18 18-Aug-18 20-Aug-18 08-Oct-18 06-Aug-18 19-Aug-18	10-Aug-18 25-Aug-18 27-Aug-18 22-Oct-18 14-Aug-18 25-Aug-18		Dismantling of Struts _Bay     Wall_Bay     RSB_B     RSB_B     Base Slab_Bay 12



# 中國路橋工程有限責任公司 CHINA ROAD AND BRIDGE CORPORATION

Critical Activity
Non-Critical Activity
Remaining Level of Effort
Actual Work

Milestone

•



Page 5 of 7

Project ID :32 3MRP Aug - Oct 18 Layout : KL201403 3MRP Page 5 of 7

rage 5 01 /

r Rui			CED		土木工 Civil Engir Developm 九龍拓展 Kowloon Dev	ent Dep	artment		
	September			1.000 CO.400 CO.		Octob	Der	- Anna -	)e
02	39 09 16	23	ᆛ	30	0	40 7 1	4	21	41 28
F_Bay 3	3								
	-								
			·						
]	Fop slab_SF_I	Bay 4							
<u></u>					<u>.</u>				
		Top s	lab	_SF_E	Bay 5				
			·				•••••		
			·} ;		T	op slab_	SF_Ba	ay 6	
								Ē	Backfilli
<u></u>									
			·}				•••••		
11			}						
y 11									
Bay 11			·				•••••	•••••	
-									
								Тор	slab_S
			}						
ling of S	truts _Bay 12		}						
W II F									
Wall_F	say 12								
RSB	_Bay 12								
			1						
						Programn	ne		
	Date	Rev			C	hecked		Appro	oved
	31-Jul-18	Aug 18	- 00	ct 18	-		_		
					I				
	1								

KL/2014/03 Kai Tak Development - Stage 3 Infrastructure Works for Developments at the Southern Part of the Forme Activity ID Activity Name Rem Dur Start Finish 37 08 15 22 05 12 19 SUS10290 Base Slab\_Bay 13 Base Slab E 22-Aug-18 8 15-Aug-18 27-Aug-18 SUS10300 Dismantling of Struts \_Bay 13 02-Sep-18 7 SUS10310 Wall\_Bay 13 10-Sep-18 8 03-Sep-18 RSB\_Bay 13 SUS10315 8 05-Sep-18 12-Sep-18 SUS10320 Base Slab\_bay 14 30-Aug-18 23-Aug-18 8 10-Sep-18 SUS10325 Dismantling of Struts \_Bay 14 7 04-Sep-18 Wall\_Bay 14 18-Sep-18 SUS10330 11-Sep-18 8 SUS10340 Top slab\_Bay9\_Tranditional 14 26-Sep-18 09-Oct-18 SUS10350 RSB\_Bay 14 20-Sep-18 8 13-Sep-18 SUS10360 Top slab Bay10 Tranditional 10-Oct-18 17-Oct-18 8 Section 3 of the Works- Construction of District Cooling System (Subject to Excision) **Construction of District Cooling System Construction of DCS Works at Zone 2** K-03-DCS-2500 Construction Working Shaft (Jacking Pit) from CHR5-077.43 to CHR5-103 12 23-Oct-18 05-Nov-18 K-03-DCS-2510 Construction Working Shaft (Receiving Pit) from CHR5-077.43 to CHR5-103 12-Nov-18 12 30-Oct-18 **Construction of DCS Works at Zone 3** 

K-03-DCS-3000 Laying Chilled Water Pipes from CHR5-103 to CHR5-163 42 25-Oct-18 12-Dec-18 Section 4A of the Works-Construction of Subway A (Subject to Excision) Bay 1 K-4A-BAY-1100 Installation of Sheetpile for Bay 1 21 05-Oct-18 30-Oct-18 Section 4B of the Works- Construction of Subway B (Subject to Excision) Bay 1 & 2 31-Jul-18\* Handover of Portion B K-4B-BAY-3100 Handover of Portion B 0 Bay 3 & 4 Casting Blinding Layer for Bay 3 K-4B-BAY-6020 Casting Blinding Layer for Bay 3 3 31-Jul-18 A 02-Aug-18 K-4B-BAY-6040 Construction of Wall and Top Slab at Bay 3 30 03-Aug-18 06-Sep-18 Backfilling Works (Bay 3) 20-Sep-18 K-4B-BAY-6050 12 07-Sep-18 K-4B-BAY-6055 Diversion of temporary road on Bay 3 21-Sep-18 24-Sep-18 3 Installation of Sheetpipe for Bay 4 K-4B-BAY-6060 26-Sep-18 13-Oct-18 15 K-4B-BAY-6070 Excavation and Lateral Support works for Bay 4 21 15-Oct-18 08-Nov-18 Section 5 of the Works-Completion of All Landscape Softworks



中國路橋工程有限責任公司

Milestone
Critical Activity
Non-Critical Activity
Remaining Level of Effort
Actual Work

3 MRP Aug 2018 - Oct 2018

Page 6 of 7

Project ID :32 3MRP Aug - Oct 18 Layout : KL201403 3MRP Page 6 of 7

r Runway		CEDI	土木工程 Civil Engineeri Development I 九龍拓展處 Kowloon Developm	ng and Department
September			October	per
39 02 09 16	23	30	40 07 14	41
Bay 13				1 1
Dismantling of Struts	s_Bay 13			
Wall Bay	13			
RSB_Ba				
se Slab_bay 14				
Dismantlin	ng of Struts	s Bay 14		
	Vall Bay			
\	wan_bay	14		
			Top slab_E	Bay9_Tranditiona
	RSB_Ba	ay 14		
	_			
			<b>—</b> T	`op slab_Bay10_
				·····
		-		Ins
Construction of	Wall and	Top Slab a	t Bay 3	
	Backfill	ing Works	(Bay 3)	
	Div	ersion of te	emporary road of	on Bay 3
			Inctall	ation of Sheetpip
			mstan	ation of Sheetpip
	3 Mo	onths Rollin	g Programme	
Date			Checked	Annroved

3 Months Rolling Programme							
Date	Revision	Checked	Approved				
31-Jul-18	Aug 18 - Oct 18						

Hyder - Mein	Hardt JV.	KL/2014/03 Kai Tak Development - Stage	3 Infras	structure V	Vorks for I	Develo	opments	at the	e Soi	uthern	Part	of the	Form	ner Ru	inway	1	土木工程拓展 Civil Engineering and Development Departh 九龍石展處 Kowloon Development Office							
Activity ID	Activity Name	Start	Finish		July				Aug	gust			Septe	ember			(	Jctober		per				
							37			38				39			40			41				
						01	08 15	22	2	29 05	12	19	26	02	09	16	23	30	07	14	21	28		
K-05-LCS-1000	Procurement of plants	species		curement of plant species		31-Jul-18	28-Oct-18																	Procu
R 05 EC5 1000	rioeurement of plants			51 541 10	20 000 10	1												1						
1																		. <b>;</b>						
Section 7 of the '	Works-Preservation	n and Protection of Existing Trees																1						
K-07-001-1000	Section 7 of the Works	Preservation and Protection of Existing Trace	420	04-Jan-16 A	23-Sep-19	+												• • • • • • • • • • • • • • • • • • • •						
K-07-001-1000	Section / of the works	on 7 of the Works-Preservation and Protection of Existing Trees	420	04-jall-10 A	23-Sep-19	1												1						
																		i						

Section 7 of the	Works-Preservation and Protection of Existing Trees				
K-07-001-1000	Section 7 of the Works-Preservation and Protection of Existing Trees	420	04-Jan-16 A	23-Sep-19	



 Milestone • Critical Activity Non-Critical Activity Remaining Level of Effort Actual Work

# 3 MRP Aug 2018 - Oct 2018 Page 7 of 7

Project ID :32 3MRP Aug - Oct 18 Layout : KL201403 3MRP Page 7 of 7

	3 Months Rolli	ng Programme	
Date	Revision	Checked	Approved
31-Jul-18	Aug 18 - Oct 18		

Fugro Development Centre, 5 Lok Yi Street, Tai Lam, Tuen Mun, N.T., Hong Kong.

Tel : +852 2450 8233 Fax : +852 2450 6138 E-mail : matlab@fugro.com Website : www.fugro.com

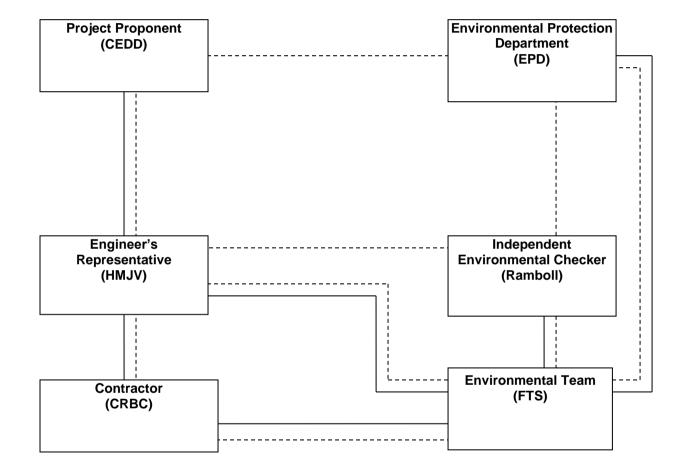


Appendix B

**Project Organization Chart** 

Fugro Development Centre, 5 Lok Yi Street, Tai Lam, Tuen Mun, N.T., Hong Kong. Tel : +852 2450 8233 Fax : +852 2450 6138 E-mail : matlab@fugro.com Website : www.fugro.com





Legen	d:
	Line of Reporting
	Line of Communication

Fugro Development Centre, 5 Lok Yi Street, Tai Lam, Tuen Mun, N.T., Hong Kong. Tel : +852 2450 8233 Fax : +852 2450 6138 E-mail : matlab@fugro.com Website : www.fugro.com



Appendix C

Action and Limit Levels for Air Quality and Noise

Fugro Development Centre, 5 Lok Yi Street, Tai Lam, Tuen Mun, N.T., Hong Kong. Tel : +852 2450 8233 Fax : +852 2450 6138 E-mail : matlab@fugro.com Website : www.fugro.com



### Action and Limit Levels for 24-hr TSP and 1-hr TSP

Parameter	Monitoring Station	Action Level (µg/m³)	Limit Level (µg/ m³)
	KTD1a	177	
24-hr TSP	KTD2a & KTD2b	157	260
(µg/m³)	KER1b	172	
*1 br TOD	KTD1a	285	
*1-hr TSP	KTD2a & KTD2b	279	500
(µg/m³)	KER1b	295	

Note:

1-hr TSP monitoring should be required in case of complaints.

### Action and Limit Levels for Construction Noise, Leq (30min), dB(A)

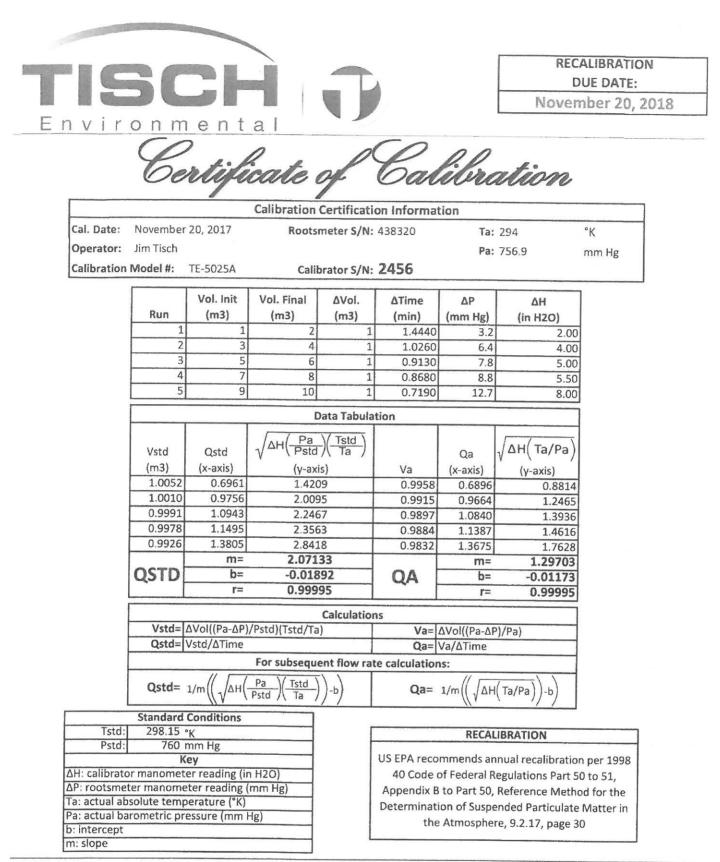
Time Period	Location	Action	Limit
0700-1900 hrs on normal weekdays	KTD1a KTD2a KTD2b KER1b	When one documented complaint is received	75 dB(A)

Fugro Development Centre, 5 Lok Yi Street, Tai Lam, Tuen Mun, N.T., Hong Kong. Tel : +852 2450 8233 Fax : +852 2450 6138 E-mail : matlab@fugro.com Website : www.fugro.com



Appendix D

**Calibration Certificates of Monitoring Equipment** 



sch Environmental, Inc. 45 South Miami Avenue illage of Cleves, OH 45002

<u>www.tisch-env.com</u> TOLL FREE: (877)263-7610 FAX: (513)467-9009

Room 723 & 725, 7/F, Block B, Profit Industrial Building, 1-15 Kwai Fung Crescent, Kwai Fong, Hong Kong.

Tel : (852)-24508238 Fax : (852)-24508032 Email : mcl@fugro.com.hk



			1997 - 1997 - 1997 - 1997 - 1997 - 1997 - 1997 - 1997 - 1997 - 1997 - 1997 - 1997 - 1997 - 1997 - 1997 - 1997 -			the second second second second	ION SPREA	Contraction of the local division of the loc		
	vironmantal N	Ionitoring W	orks For Co	ntract No. F	(LN/:	2015/07			f Calibration:	
Location : Kl Brand:		Tisch						Next Calil	pration Date:	
Model:		TE-5170		C/NI-	24	00			Technician:	Toby War
Model.		1E-3170		S/N:	34	82				
				CON	DITI	ONS				
	Se	ea Level Pres	sure (hPa):	1002.	5	Corr	ected Pressu	re (mm Hg):	752	
		Tempe	erature (°C):	30	)		Tem	perature (K):	303	
				CALIBRA			=			
		Make:		Tisch			- Qstd Slope:		2.07013	
		Model:		TE-5025A		0	std Intercept:		-0.01892	
	Calib	ration Date:		20-Nov-17		Q.	Expiry Date:		20-Nov-18	
		S/N:		2456			Expiry Date.		20-1100-10	
		1		CALIE	RAT	IONS				
Plate No.	H2O (L)	H2O (R)	H2O	Qstd	Τ	I	IC		LINEAR	
Plate No.	(in)	(in)	(in)	(m <sup>3</sup> /min)		(chart)	(corrected)		REGRESSIO	N
18	4.10	-8.40	12.500	1.694		56.00	55.24	Slope =	36.4591	
13	2.80	-7.00	9.800	1.501		49.00	48.34	Intercept =	-5.8642	
10	1.20	-6.20	7.400	1.305		44.00	43.41	Corr. coeff.:	0.9945	
7	0.50	-4.60	5.100	1.085		35.00	34.53			
5	-0.10	-3.60	3.500	0.901		26.00	25.65			
Calculation										]
	Sqrt(H2O(Pa/		a))-b]				FLOV	V RATE CHA	ART	
	a/Pstd)(Tstd/	/-				60.00 -				
	lard flow rate								P	
	ed chart respo	onse				50.00 -				-
	art response				ŝ					
	or Qstd slope				e (IC	40.00 -		1		-
	or Qstd interc				Response (IC)			4		
	emperature c				esp	30.00 -				-
	oressure duri	ng calibration	i (mm Hg)					•		
std = 298 d					Cha	20.00 -				-
std = 760 m		tion of comm	lorflow		Actual Chart					
	u <mark>ent calcula</mark> 298/Tav)(Pav		ner now:		Act	10.00				
		[[[[]]]]]				0.00				
n = sample = sampler						0.00 +				-
= chart res						0.0	00 0.500	1.000	1.500 2.	000
	verage temp	erature					Standar	d Flow Rate (m	<sup>3</sup> /min)	
	verage tempo verage press			l						
uv – daliy a	vorage press				-					

CHOI KAM HO

Project Consultant

Report Date: 3<sup>rd</sup> July, 2018

The copyright of this document is owned by MateriaLab Consultants Ltd. It may not be reproduced except with prior written approval from the Company.

Room 723 & 725, 7/F, Block B, Profit Industrial Building, 1-15 Kwai Fung Crescent, Kwai Fong, Hong Kong.

Tel : (852)-24508238 Fax : (852)-24508032 Email : mcl@fugro.com.hk



### TSP SAMPLER CALIBRATION CALCULATION SPREADSHEET

		Monitoring W	orks For Co	ntract No.	KLN/	/2015/07	and the second	Date o	f Calibration:	3-Jul-18
Location : K								Next Cali	bration Date:	2-Oct-18
Brand:		Tisch							Technician:	Toby Wa
Model:		TE-5170		S/N:	4(	037				
				CON	DIT	IONS				e con antinante e la constante de la constante
	Se	ea Level Pres	sure (hPa):	1002	.5	Corre	ected Pressu	re (mm Hg):	752	
		Tempe	erature (°C):	3	0		Tem	perature (K):	303	
				0.41.10.0.4			_			AMORE
		Make:		Tisch	TIOI	N ORIFICE			0.07040	
		Model:		TE-5025A		0	Qstd Slope: std Intercept:		2.07013	
	Calib	ration Date:		20-Nov-1		Q:	Expiry Date:		-0.01892	
		S/N:		2456			Expliny Date.		20-Nov-18	
					BRA	TIONS				
Plate No.	H2O (L)	H2O (R)	H2O	Qstd		1	IC		LINEAR	
T Tate NO.	(in)	(in)	(in)	(m <sup>3</sup> /min	)	(chart)	(corrected)		REGRESSIC	N
18	3.80	-7.90	11.700	1.63	9	59.00	58.20	Slope =	32.5139	
13	2.60	-6.80	9.400	1.47	0	55.00	54.26	Intercept =	5.6937	
10	1.50	-5.60	7.100	1.27	9	48.00	47.35	Corr. coeff.:	0.9962	
7	0.20	-4.20	4.400	1.00	9	40.00	39.46			
5	-0.30	-3.70	3.400	0.88	8	34.00	33.54			
Calculation					[			and a second		
		/Pstd)(Tstd/T	a))-b]				FLOW	RATE CHAF	RT	
C = I[Sqrt(P	a/Pstd)(Tstd	/Ta)]				70.00				
	lard flow rate					60.00				
	ed chart resp					00.00			P	
	art response				0	50.00 -				
	or Qstd slope				Ise (I	40.00				
	or Qstd interc emperature	ept during calibra	tion (dea K)		Chart Response (IC)					
		ng calibratior	,		art Re	30.00 -				
Гstd = 298 d	eg K				Cha	20.00 -				
Pstd = 760 m	•				Actual					
		tion of samp	oler flow:		Act	10.00 -				
l/m((l)[Sqrt(2	298/Tav)(Pav	//760) <b>]-</b> b)				0.00				
n = sample						0.00	0 0.500	1.000 1	.500 2.000	
= sample	-									
= chart res							Standard	Flow Rate (m <sup>3</sup> /	(min)	
	verage temp								Manufactor and all strengtheres	
low - daily a	verage press	sure								

СНОІ КАМ НО

Project Consultant

Report Date: 3<sup>rd</sup> July, 2018

The copyright of this document is owned by MateriaLab Consultants Ltd. It may not be reproduced except with prior written approval from the Company.

Room 723 & 725, 7/F, Block B, Profit Industrial Building, 1-15 Kwai Fung Crescent, Kwai Fong, Hong Kong.

Tel : (852)-24508238 Fax : (852)-24508032 Email : mcl@fugro.com.hk



### TSP SAMPLER CALIBRATION CALCULATION SPREADSHEET

Project : Env	vironmantal N	Monitoring W	Contraction of the local division of the loc	a the second	_				Calibration	· 3-Jul-18
Location : K									oration Date	
Brand:		Tisch						Noxt Oun	Technician	
Model:		TE-5170		S/N:	38	38			recimician	. 1009 Wai
				CON	DITI	ONS				
	S	ea Level Pres	ssure (hPa):	1002.	5	Corre	ected Pressu	re (mm Hg):	752	
		Temp	erature (°C):	30	)		Temp	perature (K):	303	
and set to part				CALIDDAT				States administration		
		Make:		CALIBRA1 Tisch	ION	ORIFICE			0.07040	
		Make.		TE-5025A		0	Qstd Slope: std Intercept:		2.07013	
	Calib	pration Date:		20-Nov-17		Q:	Expiry Date:		-0.01892 20-Nov-18	
		S/N:		2456			Expiry Date.		20-1100-10	
				CALIB	RAT	TIONS				
Plate No.	H2O (L)	H2O (R)	H2O	Qstd		I	IC		LINEAF	2
Flate NO.	(in)	(in)	(in)	(m³/min)		(chart)	(corrected)		REGRESSI	ON
18	4.00	-8.20	12.200	1.674		55.00	54.26	Slope =	33.5918	5
13	2.70	-6.90	9.600	1.486		46.00	45.38	Intercept =	-2.9631	
10	1.10	-5.90	7.000	1.270		41.00	40.45	Corr. coeff.:	0.9956	5
7	0.10	-4.40	4.500	1.020		31.00	30.58			
5	-0.60	-3.40	2.800	0.807		25.00	24.66			
Calculation				[						
		/Pstd)(Tstd/T	a))-b]				FLOV	<b>V RATE CHA</b>	RT	
	a/Pstd)(Tstd					60.00 7				
	lard flow rate								*	
	ed chart resp					50.00				
	art response				Ô				A	
	or Qstd slope				e (I(	40.00 -		1		
	or Qstd interc	during calibra	tion (dea K)		suo					
		ing calibration			lart Response (IC)	30.00 -				-
Tstd = 298 d		ng calibration	r (inni rig)		art F	20.00		4		
Pstd = 760 m						20.00 -				
		tion of sam	pler flow:		Actual Ch	10.00 -				
	298/Tav)(Pav				Ac	10.00				
m = sample		,,,,,				0.00 -				
· · · · · · · · · · · · · · · · · · ·	r intercept					0.00	0 0.500	1.000	1.500	2.000
o – sampler	<i>.</i>					0.00				2.000
= chart res	sponse			1						
= chart res	sponse verage temp	erature					Standar	d Flow Rate (m	³/min)	

1

CHOI KAM HO Project Consultant Report Date: 3rd July, 2018

The copyright of this document is owned by MateriaLab Consultants Ltd. It may not be reproduced except with prior written approval from the Company.

Room 723 & 725, 7/F, Block B, Profit Industrial Building, 1-15 Kwai Fung Crescent, Kwai Fong, Hong Kong.

Tel : (852)-24508238 Fax : (852)-24508032 Email : mcl@fugro.com.hk MateriaLab

Project : Env	ironmantal N	Ionitoring Wo	rks For Con	tract No. KL	N/2(	015/07			Calibration: 9	
ocation : KT								Next Calib	oration Date: 8	
Brand:		Tisch							Technician: T	oby War
Model:		TE-5170		S/N:	383	38				
				COND		ONS				
	Se	ea Level Pres	sure (hPa):	1003.3			ected Pressu	re (mm Hg):	753	
			rature (°C):	30				erature (K):	303	
				CALIBRAT	ION	ORIFICE			0.07040	
		Make:		Tisch		3 <u>-</u> 12	Qstd Slope:		2.07013	
		Model:		TE-5025A		Q	std Intercept:		-0.01892	
		ration Date:		20-Nov-17			Expiry Date:		20-Nov-18	
		S/N:		2456						
				CALIBI	RAT	IONS	10			
Plate No.	H2O (L)	H2O (R)	H2O	Qstd			IC			
	(in)	(in)	(in)	(m <sup>3</sup> /min)	-	(chart)	(corrected)		REGRESSIO	N
18	3.80	-8.50	12.300	1.682		55.00	54.29	Slope =	31.2460	
13	2.90	-6.50	9.400	1.471		46.00	45.41	Intercept =	0.7345	
10	1.00	-5.70	6.700	1.243		41.00	40.47	Corr. coeff.:	0.9933	
7	0.20	-4.20	4.400	1.009		31.00	30.60			
5	-0.80	-3.10	2.300	0.732		25.00	24.68			
			a)) b1	Γ			EL ON	W RATE CH	ADT	
		/Pstd)(Tstd/T	a))-b]				FLO			
	a/Pstd)(Tstd lard flow rate	. –				60.00 -				
	ed chart resp					50.00			1	
	art response					50.00 -				
	or Qstd slop				ΰ	10.00				
	or Qstd interc				se (I	40.00 -				
		during calibra	tion (dea K)		Response (IC)	30.00 -				
	50 AU 10	ing calibration			Ses	50.00				
Tstd = 298 d	Construction of the second s	ing calbradol	· (····· ··9/		+	20.00 -		•		
Pstd = 760 r	-				ъ	20.00				
	-	ation of samp	oler flow:		Actual Char	10.00 -				
e sole reductions.	298/Tav)(Pa				Ac	10.00				
m = sample						0.00 -				
b = sample							000 0.500	1.000	1.500 2	.000
I = chart re						0.0				
	average temp	perature					Standa	rd Flow Rate (i	m³/min)	
		sure		L						

CHOI KAM HO Project Consultant Report Date: 9<sup>th</sup> August, 2018

The copyright of this document is owned by MateriaLab Consultants Ltd. It may not be reproduced except with prior written approval from the Company.

A Fugro Group Company

Fugro Development Centre, 5 Lok Yi Street, Tai Lam, Tuen Mun, N.T., Hong Kong. Tel : +852 2450 8233 Fax : +852 2450 6138 E-mail : matlab@fugro.com Website : www.fugro.com



Report no.: 172379CA185011A

Page 1 of 1

# CALIBRATION CERTIFICATE OF SOUND LEVEL METER

### **Client Supplied Information**

Client : MateriaLab Consultants Ltd.

Address : Room 723 & 725, 7/F., Block B, Profit Industrial Building, 1-15 Kwai Fung Crescent, Kwai Chung, N.T. Project : Calibration Services

### Project . Calibration Services

Details of Unit Under Test, UUT

Description	:	Sound Level Meter				
Manufacturer	:	Casella				
		Meter	Microphone	F	Preamplifier	
Model No.	:	CEL-63X	CE-251		CEL-495	
Serial No.	:	3148029	01910		003318	
Next Calibration Date	:	12-Apr-2019		0		
Specification Limit	:	EN 61672: 2003 Type 1				
Laboratory Information						
Description : B	& K	Acoustic Multifunction Ca	alibrator 4226 (Tra	dition	al free field settin	ıg)
Equipment ID. : R-	108	3-1				
Date of Calibration :	13	-Apr-2018 Ambie	nt Temperature :	22	°C	
Calibration Location :	Ca	alibration Laboratory of F	rs			

Method Used : By direct comparison

### **Calibration Results :**

Parame	ters	Mean Value (dB)	Specific	ation	Limit(dB)
	4000Hz	1.7	2.6	to	-0.6
	2000Hz	1.4	2.8	to	-0.4
	1000Hz	0.0	1.1	to	-1.1
A-weighing frequency	500Hz	-3.4	-1.8	to	-4.6
response	250Hz	-8.8	-7.2	to	-10.0
	125Hz	-16.2	-14.6	to	-17.6
	63Hz	-26.2	-24.7	to	-27.7
	31.5Hz	-39.1	-37.4	to	-41.4
Differential level	94dB-104dB	0.0		± 0.6	3
linearity	104dB-114dB	0.0		± 0.6	3

### **Remarks**:

1. The equipment used in this calibration is traceable to recognized National Standards.

- 2. The mean value is the average of four measurements.
- 3. For calibration: Reference SPL are 94, 104 & 114dB, range setting is 20-140dB & time weighing is fast
- 4. The equipment does comply with EN 61672: 2003 Type 1 sound level meter for the above measurement.
- 5. This is to supersede the previous report no. 172379CA185011.

Checked by :	Date : <u>3 - 7 - 2018</u>	_ Certified by : _	CI Leung Date : _	7-7-2018
CA-R-297 (22/07/2009)		Leung K	(wok Tai (Assistant Manager)	
	** E	nd of Report **		

This report shall not be reproduced except in full with prior written approval from the Company.

Fugro Development Centre, 5 Lok Yi Street, Tai Lam, Tuen Mun, N.T., Hong Kong. Tel : +852 2450 8233 Fax : +852 2450 6138 E-mail : matlab@fugro.com Website : www.fugro.com



Page 1 of 1

Report no.: 172379CA180329

# CALIBRATION CERTIFICATE OF SOUND LEVEL METER

### **Client Supplied Information**

Client : MateriaLab Consultants Ltd.

Address : Room 723 & 725, 7/F., Block B Profit Industrial Building, 1-15 Kwai Fung Crescent, Kwai Chung, N.T. Project : Calibration Services

### Details of Unit Under Test, UUT

Description	:	Sound Level Meter		
Manufacturer	:	Casella		
		Meter	Microphone	Preamplifier
Model No.		CL63X	CE-251	CEL-495
Serial No.	:	1057055	00995	002317
Next Calibration Date	:	12-Feb-2019		
Specification Limit	:	EN 61672: 2003 Type 1		

### Laboratory Information

Description	:	B & K Acoustic Multifu	nction Calibrator 4226 (Tra	ditior	nal free field setting)
Equipment ID.	:	R-108-1			
Date of Calibrati	ion	: 13-Feb-2018	Ambient Temperature :	22	°C
Calibration Loca	atior	n: Calibration Laborat	tory of FTS		
Method Used	÷	By direct comparison			

### **Calibration Results :**

Parame	ters	Mean Value (dB)	Specific	Specification Limit(dB)			
	4000Hz	0.4	2.6	to	-0.6		
	2000Hz	1.0	2.8	to	-0.4		
	1000Hz	0.2	1.1	to	-1.1		
A-weighing frequency response	500Hz	-3.0	-1.8	to	-4.6		
	250Hz	-8.3	-7.2	to	-10.0		
	125Hz	-15.7	-14.6	to	-17.6		
	63Hz	-25.7	-24.7	to	-27.7		
	31.5Hz	-38.7	-37.4	to	-41.4		
Differential level linearity	94dB-104dB	0.1		± 0.6	5		
	104dB-114dB	0.0		± 0.6	;		

### Remarks :

1. The equipment used in this calibration is traceable to recognized National Standards.

2. The mean value is the average of four measurements.

3. For calibration: Reference SPL are 94, 104 & 114dB, range setting is 20-140dB & time weighing is fast

4. The equipment does comply with EN 61672: 2003 Type 1 sound level meter for the above measurement.

Date : 147-2018 Certified by : \_\_\_\_ Date : 762.2018 Checked by : CA-R-297 (22/07/2009) Chan Chun Wai (Manager) \*\* End of Report \*\*

This report shall not be reproduced except in full with prior written approval from the Company.

Fugro Development Centre, 5 Lok Yi Street, Tai Lam, Tuen Mun, N.T., Hong Kong. Tel : +852 2450 8233 Fax : +852 2450 6138 E-mail : matlab@fugro.com Website : www.fugro.com



Page 1 of 1

Report no.: 172379CA172109

# CALIBRATION CERTIFICATE OF SOUND LEVEL METER

### **Client Supplied Information**

Client : MateriaLab Consultants Ltd.

Address : Room 723 & 725, 7/F., Block B Profit Industrial Building, 1-15 Kwai Fung Crescent, Kwai Chung, N.T. Project : Calibration Services

Details of Unit Under Test, UUT

Description	:	Sound Level Meter		
Manufacturer	:	Casella		
		Meter	Microphone	Preamplifier
Model No.	:	CL63X	CE-251	CEL-495
Serial No.	:	4637931	01993	003538
Equipment ID	:	N-13		
Next Calibration Date	:	17-Sep-2018		
Specification Limit	:	EN 61672: 2003 Type 1		

### Laboratory Information

Description	:	Βð	& K Acoustic Multifur	oction Calibrator 4226 (Tra	ditior	al free field setting)
Equipment ID.				,		3,
Date of Calibrat	ion	:	18-Sep-2017	Ambient Temperature :	22	°C
Calibration Loca	atior	n :	Calibration Laborate	ory of MateriaLab		
Method Used	:	By	direct comparison			

### **Calibration Results :**

Parameters		Mean Value (dB)	Specification Lim		Limit(dB)
	4000Hz	1.4	2.6	to	-0.6
	2000Hz	1.3	2.8	to	-0.4
A-weighing	1000Hz	0.0	1.1	to	-1.1
frequency	500Hz	-3.2	-1.8	to	-4.6
	250Hz	-8.8	-7.2	to	-10.0
response	125Hz	-16.3	-14.6	to	-17.6
	63Hz	-26.3	-24.7	to	-27.7
	31.5Hz	-39.3	-37.4	to	-41.4
Differential level	94dB-104dB	0.0		± 0.6	i
linearity	104dB-114dB	0.0		± 0.6	1

### Remarks :

- 1. The equipment used in this calibration is traceable to recognized National Standards.
- 2. The mean value is the average of four measurements.
- 3. For calibration: Reference range is 30-130dB, reference SPL is 94,104 & 114dB, frequency weighing is A,
- 4. The equipment does comply with EN 61672: 2003 Type 1 sound level meter for the above measurement.

	H.
Checked by :	Date : 19-9-2017 Certified by : Date : Date :
CA-R-297 (22/07/2009)	Chan Chun Wai (Manager)
	** End of Report **

Fugro Development Centre, 5 Lok Yi Street, Tai Lam, Tuen Mun, N.T., Hong Kong.

: +852 2450 8233 Tel Fax : +852 2450 6138 E-mail : matlab@fugro.com Website : www.fugro.com



Page 1 of 1

### Report no.: 172379CA180671(1) CALIBRATION CERTIFICATE OF SOUND CALIBRATOR

### **Client Supplied Information**

Client : MateriaLab Consultants Ltd.

Address : Room 723 & 725, 7/F., Block B Profit Industrial Building, 1-15 Kwai Fung Crescent, Kwai Chung, N.T.

**Project : Calibration Services** 

### Details of Unit Under Test, UUT

Description	:	Sound Calibrator
Manufacturer	:	Casella (Model no. CEL-120/1)
Serial No.	:	5230742
Next Calibration Date	:	10-Apr-2019
Specification Limit	:	EN 60942: 2003 Type 1

### Laboratory Information

Description	;	Reference Sound Level	Reference Sound Level Meter				
Equipment ID.	:	R-119-1					
Date of Calibrat	tion	: 11-Apr-2018	Ambient Temperature :	21	°C		
Calibration Loca	atio	n: Calibration Laborato	ry of FTS				
Method Used		By direct comparison					

### **Calibration Results :**

Parameters (Setting of UUT)	Mean Value (error of measurement)	Specification Limit (dB)		
94dB	-0.4 dB	±0.4dB		
114dB	0.0 dB	±0.40B		

### **Remarks**:

- 1. The equipment used in this calibration is traceable to recognized National Standards.
- 2. The mean value is the average of four measurements.
- 3. The equipment does comply with the specification limit.

Checked by :	J	Date : <u>16 (6 2018</u>	_ Certified by :	hom	_Date : 164.300
CA-R-297 (22/07/2009)	1		Chan	Chun Wai (Man	lager)
		**	End of Report **	*	

\*\* End of Report \*\*

This report shall not be reproduced except in full with prior written approval from the Company,

Fugro Development Centre, 5 Lok Yi Street, Tai Lam, Tuen Mun, N.T., Hong Kong. Tel : +852 2450 8233 Fax : +852 2450 6138 E-mail : matlab@fugro.com Website : www.fugro.com



Page 1 of 1

Report no.: 172379CA180517(1)

# CALIBRATION CERTIFICATE OF SOUND CALIBRATOR

### **Client Supplied Information**

Client : MateriaLab Consultants Ltd.

**Project : Calibration Services** 

### Details of Unit Under Test, UUT

Description	:	Sound Calibrator
Manufacturer	:	Casella (Model no. CEL-120/1)
Serial No.	:	5230758
Equipment ID	:	FY-SLC-01
Next Calibration Date	:	11-Mar-2019
Specification Limit	:	EN 60942: 2003 Type 1

### Laboratory Information

Description	:	Reference Sound leve	el meter		
Equipment ID.	÷	R-119-1			
Date of Calibra	tion	: 12-Mar-2018	Ambient Temperature :	22	°C
Calibration Loc	atio	n : Calibration Labora	itory of FTS		
Method Used	:	By direct comparison			

### Calibration Results :

Parameters (Setting of UUT)	Mean Value (error of measurement)	Specification Limit(dB)	
94dB	-0.4 dB	±0.4dB	
114dB	-0.3 dB	10.40B	

### **Remarks** :

- 1. The equipment used in this calibration is traceable to recognized National Standards.
- 2. The mean value is the average of four measurements.
- 3. The equipment does comply with the specification limit.

Checked by :	t	/ Date : <u>13-3-,248</u>	Certified by :	hran Date	:133.20cl.
CA-R-297 (22/07/2009)	Y		Chan Ch	nun Wai (Manager)	
	/	** E	nd of Report **		

This report shall not be reproduced except in full with prior written approval from the Company.

Fugro Development Centre, 5 Lok Yi Street, Tai Lam, Tuen Mun, N.T., Hong Kong. Tel : +852 2450 8233 Fax : +852 2450 6138 E-mail : matlab@fugro.com Website : www.fugro.com



Report No. : 183057CA185180(1)

# CALIBRATION CERTIFICATE OF ANEMOMETER

### **Client Supplied Information**

Client : MateriaLab Consultants Ltd.

Project : Calibration Services

### **Details of Unit Under Test, UUT**

Description	:	Anemometer
Manufacturer	:	Benetech
Model No.	:	GM816
Serial No.	:	13372555
Equipment ID.	:	N/A
Next Calibration Date	:	08-Jun-2019

### Laboratory Information

Details of Reference Equipment -

Description :	Reference Anemometer			
Equipment ID.:	R-101-4			
Date of Calibration :	09-Jun-2018	Ambient Temperature	:	22 °C
Calibration Location :	Calibration Laboratory of	FTS		
Method Used : By dire	ect Comparison			

### **Calibration Results :**

Reference Reading	UUT Reading	Error
(m/s)	(m/s)	(m/s)
1.96	2.2	0.2
4.04	4.1	0.1
6.05	6.2	0.2
8.02	7.9	-0.1
10.06	9.7	-0.4

### Remark :

1. The equipment being used in this calibration is traceable to recognized National Standards.

Checked by : / Milliam	Date :	12-6-2018	Certified by :	his	Date :	13.6.20/8-
CA-R-297 (22/07/2009)			Chan	Chun Wai (Mar	nager)	

\*\* End of Report \*\*

This report shall not be reproduced except in full with prior written approval from the Company.

Page 1 of 1

Fugro Development Centre, 5 Lok Yi Street, Tai Lam, Tuen Mun, N.T., Hong Kong. Tel : +852 2450 8233 Fax : +852 2450 6138 E-mail : matlab@fugro.com Website : www.fugro.com



Appendix E

**Environmental Monitoring Schedule** 

Tel

Fugro Development Centre, 5 Lok Yi Street, Tai Lam. Tuen Mun, N.T., Hong Kong.

: +852 2450 8233 Fax : +852 2450 6138 E-mail : matlab@fugro.com Website : www.fugro.com



#### **Project:** KL/2014/03 - Kai Tak Development – Stage 3 Infrastructure Works for Developments at the Southern Part of the Former Runway

# Impact Monitoring Schedule (August 2018)

Sun	Mon	Tue /	Wed	Thur	Fri	Sat
			1	2	3	4 TSP Monitoring Noise Monitoring
5	6	7	8	9	10 TSP Monitoring Noise Monitoring	11
12	13	14	15	16 TSP Monitoring Noise Monitoring	17	18
19	20	21	22 TSP Monitoring Noise Monitoring	23	24	25
26	27	28 TSP Monitoring Noise Monitoring	29	30	31	

### Remarks

1. Monitoring Location KTD2a was relocated to KTD2b on 9 August 2018. TSP Monitoring and Noise Monitoring will be conducted at KTD2b from 9 August 2018 onward.

2. Monitoring Locations - KTD1a: Centre of Excellence in Paediatric (Children's Hospital), KTD2a: G/IC Zone next to Kwun Tong Bypass (Future at Site 3C1), KTD2b: G/IC Zone next to Kwun Tong Bypass (Next to the site of the New Acute Hospital), KER1b: Site Boundary at Cheung Yip Street

3. TSP Monitoring: 24-hours TSP Monitoring per 6 days, and 3 x 1-hour TSP Monitoring per 6 days (as required in case of complaints)

4. Noise Monitoring: Leq (30 min) between 0700 and 1900 hours.

Tel

Fugro Development Centre, 5 Lok Yi Street. Tai Lam. Tuen Mun, N.T., Hong Kong.

: +852 2450 8233 Fax : +852 2450 6138 E-mail : matlab@fugro.com Website : www.fugro.com



#### **Project:** KL/2014/03 - Kai Tak Development – Stage 3 Infrastructure Works for Developments at the Southern Part of the Former Runway

# Impact Monitoring Schedule (September 2018)

Sun	Mon	Tue	Wed	Thur	Fri	Sat
						1
2	3 TSP Monitoring Noise Monitoring	4	5	6	7	8 TSP Monitoring Noise Monitoring
9	10	11	12	13	14 TSP Monitoring Noise Monitoring	15
16	17	18	19	20 TSP Monitoring Noise Monitoring	21	22
23	24	25	26 TSP Monitoring Noise Monitoring	27	28	29
30						

#### Remarks

1. Actual monitoring may be subjected to change due to any safety concern or adverse weather condition

2. Monitoring Locations - KTD1a: Centre of Excellence in Paediatric (Children's Hospital), KTD2b: G/IC Zone next to Kwun Tong Bypass (Next to the site of the New Acute Hospital), KER1b: Site Boundary at Cheung Yip Street

3. TSP Monitoring: 24-hours TSP Monitoring per 6 days, and 3 x 1-hour TSP Monitoring per 6 days (as required in case of complaints)

4. Noise Monitoring: Leg (30 min) between 0700 and 1900 hours.

Tel

Fugro Development Centre,	
5 Lok Yi Street, Tai Lam,	
Tuen Mun, N.T.,	
Hong Kong.	

: +852 2450 8233 Fax : +852 2450 6138 E-mail : matlab@fugro.com Website : www.fugro.com



#### **Project:** KL/2014/03 - Kai Tak Development – Stage 3 Infrastructure Works for Developments at the Southern Part of the Former Runway

# Impact Monitoring Schedule (October 2018)

Sun	Mon	Tue	Wed	Thur	Fri	Sat
	1	2 TSP Monitoring Noise Monitoring	3	4	5	6
7	8 TSP Monitoring Noise Monitoring	9	10	11	12	13 TSP Monitoring Noise Monitoring
14	15	16	17	18	19 TSP Monitoring Noise Monitoring	20
21	22	23	24	25 TSP Monitoring Noise Monitoring	26	27
28	29	30	31 TSP Monitoring Noise Monitoring			

### Remarks

1. Actual monitoring may be subjected to change due to any safety concern or adverse weather condition

2. Monitoring Locations - KTD1a: Centre of Excellence in Paediatric (Children's Hospital), KTD2b: G/IC Zone next to Kwun Tong Bypass (Next to the site of the New Acute Hospital), KER1b: Site Boundary at Cheung Yip Street

3. TSP Monitoring: 24-hours TSP Monitoring per 6 days, and 3 x 1-hour TSP Monitoring per 6 days (as required in case of complaints)

4. Noise Monitoring: Leq (30 min) between 0700 and 1900 hours.

Tel

Fugro Development Centre,	
5 Lok Yi Street, Tai Lam,	
Tuen Mun, N.T.,	
Hong Kong.	

: +852 2450 8233 Fax : +852 2450 6138 E-mail : matlab@fugro.com Website : www.fugro.com



#### **Project:** KL/2014/03 - Kai Tak Development – Stage 3 Infrastructure Works for Developments at the Southern Part of the Former Runway

# Impact Monitoring Schedule (November 2018)

Sun	Mon	Tue	Wed	Thur	Fri	Sat
Sun	MON	Tue	wed	Thur		
				1	2	3
4	5	6 TSP Monitoring Noise Monitoring	7	8	9	10
11	12 TSP Monitoring Noise Monitoring	13	14	15	16	17 TSP Monitoring Noise Monitoring
18	19	20	21	22	23 TSP Monitoring Noise Monitoring	24
25	26	27	28	29 TSP Monitoring Noise Monitoring	30	

### Remarks

1. Actual monitoring may be subjected to change due to any safety concern or adverse weather condition

2. Monitoring Locations - KTD1a: Centre of Excellence in Paediatric (Children's Hospital), KTD2b: G/IC Zone next to Kwun Tong Bypass (Next to the site of the New Acute Hospital), KER1b: Site Boundary at Cheung Yip Street

3. TSP Monitoring: 24-hours TSP Monitoring per 6 days, and 3 x 1-hour TSP Monitoring per 6 days (as required in case of complaints)

4. Noise Monitoring: Leq (30 min) between 0700 and 1900 hours.

Fugro Development Centre, 5 Lok Yi Street, Tai Lam, Tuen Mun, N.T., Hong Kong. Tel : +852 2450 8233 Fax : +852 2450 6138 E-mail : matlab@fugro.com Website : www.fugro.com



Appendix F

Air Quality Monitoring Data

### 24-hour TSP Monitoring Result for Kai Tak Development - Stage 3 Infrastructure Works for Developments at the Southern Part of the Former Runway

#### KTD1a - Centre of Excellence in Paediatrics (Children's Hospital)

Start Date	Weather Condition	Air Temperature (K)	Atmospheric Pressure, Pa	Filter W	eight (g)	Particulate weight (g)	Sampling Time(hrs)	Flow (m <sup>3</sup> /ı		Average flow (m <sup>3</sup> /min.)	Total volume (m <sup>3)</sup>	Conc. (ug/m <sup>3</sup> )	Action Level	Limit Level
	Condition	(13)	(mmHg)	Initial	Final	weight (g)	Time(III3)	Initial	Final	(111 /11111.)	(m ·	(ug/m)	$(ug/m^3)$	(ug/m <sup>3</sup> )
4-Aug-18	Cloudy	302.8	753.6	2.7090	2.8909	0.1819	24	1.23	1.25	1.24	1785.0	102		
10-Aug-18	Cloudy	300.2	751.3	2.6981	2.7308	0.0327	24	1.24	1.25	1.24	1787.7	18		
16-Aug-18	Cloudy	300.8	750.1	2.6990	2.7800	0.0810	24	1.23	1.25	1.24	1786.0	45	177	260
22-Aug-18	Fine	301.5	750.1	2.7255	2.7710	0.0455	24	1.29	1.31	1.30	1877.3	24		
28-Aug-18	Cloudy	299.3	751.8	2.7084	2.7612	0.0528	24	1.37	1.38	1.37	1974.8	27		
						•					Min	18		
											Max	102		

\*KTD 2a: G/IC Zone next to Kwun Tong Bypass (Future Hospital at Site 3C1) (4 August 2018) KTD 2b: G/IC Zone next to Kwun Tong Bypass (Next to the site of the New Acute Hospital) (From 10 August 2018 onward)

Start Date	Weather Condition	Air Temperature (K)	Atmospheric Pressure, Pa	Filter W	eight (g)	Particulate weight (g)	Sampling Time(hrs)	$(m^{3}/m^{2})$	Rate min.)	Average flow (m <sup>3</sup> /min.)	Total volume (m <sup>3)</sup>	Conc.	Action Level	Limit Level
	(K)	(mmHg)	Initial	Final	weight (g)	11116(1115)	Initial	Final	(m /mn.)	(m )	(ug/m³)	$(ug/m^3)$	(ug/m <sup>3</sup> )	
4-Aug-18	Cloudy	302.8	753.6	2.7004	2.7671	0.0667	24	1.33	1.35	1.34	1926.8	35		
10-Aug-18	Cloudy	300.2	751.3	2.7020	2.8354	0.1334	24	1.26	1.27	1.27	1824.8	73		
16-Aug-18	Cloudy	300.8	750.1	2.6993	2.7299	0.0306	24	1.40	1.42	1.41	2033.1	15	157	260
22-Aug-18	Fine	301.5	750.1	2.7233	2.8010	0.0777	24	1.69	1.71	1.70	2452.0	32		
28-Aug-18	Cloudy	299.3	751.8	2.7107	2.7724	0.0617	24	1.63	1.64	1.63	2353.4	26		
											Min	15		
											Max	73	]	
											Average	36		

#### KER1b - Site Boundary at Cheung Yip Street

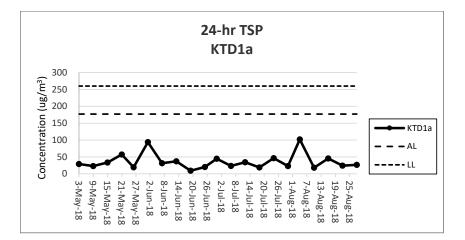
Start Date	Weather Condition	Air Temperature (K)	Atmospheric Pressure, Pa	Filter W	eight (g)	Particulate weight (g)	Sampling Time(hrs)	Flow (m <sup>3</sup> /r	Rate nin.)	Average flow (m <sup>3</sup> /min.)	Total volume (m <sup>3)</sup>	Conc.	Action Level	Limit Level
	Condition	(13)	(mmHg)	Initial	Final	weight (g)	Time(III3)	Initial	Final	(111 /11111.)	(m ·	(ug/m³)	$(ug/m^3)$	(ug/m <sup>3</sup> )
4-Aug-18	Cloudy	302.8	753.6	2.6958	2.7797	0.0839	24	1.02	1.04	1.03	1486.3	56		
10-Aug-18	Cloudy	300.2	751.3	2.6939	2.7236	0.0297	24	1.09	1.10	1.10	1577.5	19		
16-Aug-18	Cloudy	300.8	750.1	2.7155	2.7803	0.0648	24	1.03	1.04	1.03	1487.2	44	172	260
22-Aug-18	Fine	301.5	750.1	2.7245	2.8141	0.0896	24	1.27	1.29	1.28	1840.0	49		
28-Aug-18	Cloudy	299.3	751.8	2.7135	2.7522	0.0387	24	1.28	1.29	1.28	1845.2	21		
											Min	19		
											Max	56	1	

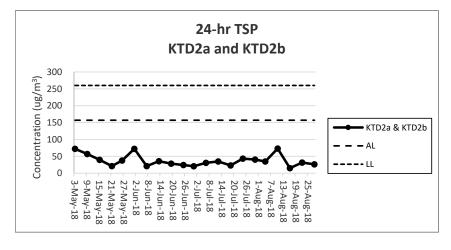
Average 38

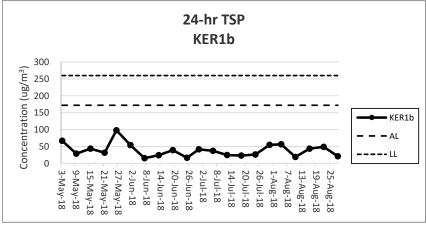
Average

43

Note: <u>Underline</u>: Exceedance of Action Level <u>Underline and Bold</u>: Exceedance of Limit Level \*KTD 2a was relocated to KTD2b on 9 August 2018







Note:

1) The major activities being carried out on site during the reporting period can be referred to Section 1.3.2.

2) The weather conditions during the reporting period can be referred to Appendix K.

3) Any other factors which might affect the monitoing results can be referred to Section 2.6.4.

4) QA/QC results, calibration results and detection limits can be referred to Appendix D.

Fugro Development Centre, 5 Lok Yi Street, Tai Lam, Tuen Mun, N.T., Hong Kong.

Tel : +852 2450 8233 Fax : +852 2450 6138 E-mail : matlab@fugro.com Website : www.fugro.com



Appendix G

**Noise Monitoring Data** 

#### Noise Impact Monitoring Result for Kai Tak Development - Stage 3 Infrastructure Works for Developments at the Southern Part of the Former Runway

Date	Start Time	Leq 30min dB(A)	L10 dB(A)	L90 dB(A)	Wind Speed (m/s)	Weather
4-Aug-18	10:20	70	74	66	0.5	Cloudy
10-Aug-18	10:54	68	70	66	0.2	Cloudy
16-Aug-18	9:55	68	72	67	0.0	Cloudy
22-Aug-18	10:01	64	65	62	0.7	Fine
28-Aug-18	9:58	70	73	64	0.2	Cloudy
	Max	70				
	Min	64				
	Limit Level	75				

#### KTD 1a: Centre of Excellence in Paediatrics (Children's Hospital)

\*KTD 2a: G/IC Zone next to Kwun Tong Bypass (Future Hospital at Site 3C1) KTD 2b: G/IC Zone next to Kwun Tong Bypass (Next to the site of the New Acute Hospital)

Date	Start Time	Leq 30min dB(A)	L10 dB(A)	L90 dB(A)	Wind Speed (m/s)	Weather
4-Aug-18	9:29	59	60	57	0.3	Cloudy
10-Aug-18	9:35	64	67	60	0.8	Cloudy
16-Aug-18	9:13	64	66	59	0.6	Cloudy
22-Aug-18	9:42	61	62	58	0.6	Fine
28-Aug-18	9:15	62	63	61	0.4	Cloudy
	Max	64				
	Min	59				
	Limit Level	75				

#### KER 1b: Site Boundary at Cheung Yip Street

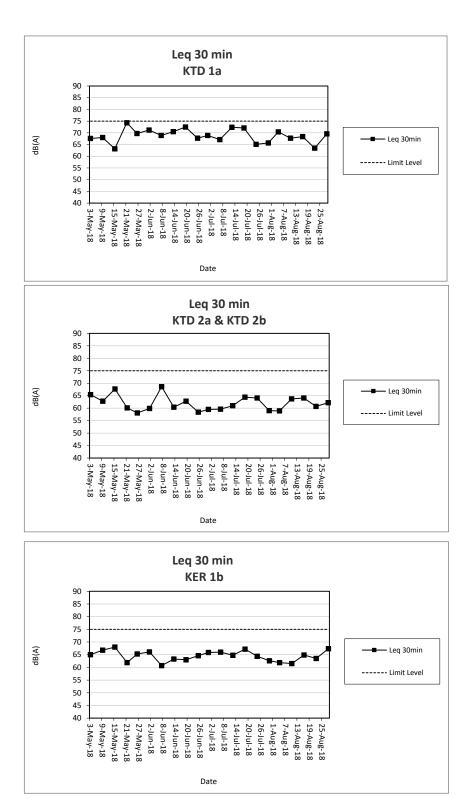
		Leq 30min	L10	L90	Wind Speed	
Date	Start Time	dB(A)	dB(A)	dB(A)	(m/s)	Weather
4-Aug-18	11:01	62	63	60	0.0	Cloudy
10-Aug-18	11:35	62	63	58	1.0	Cloudy
16-Aug-18	10:34	65	67	61	1.0	Cloudy
22-Aug-18	10:42	64	65	60	0.2	Fine
28-Aug-18	10:41	67	70	63	0.0	Cloudy
	Max	67				
	Min	62				
	Limit Level	75				

Note:

KTD1a: Façade Measurement

KTD2a, KTD2b & KER1b: Free-field measurement (+3dB(A) correction has been applied)

No raining or wind with speed over 5 m/s was observed during noise monitoring according to the onsite observation. \*KTD 2a was relocated to KTD2b on 9 August 2018



Note:

1) The major activities being carried out on site during the reporting period can be referred to Section 1.3.2.

- 2) The weather conditions during the reporting period can be referred to Appendix K.
- 3) Any other factors which might affect the monitoing results can be referred to Section 3.7.2.

4) QA/QC results, calibration results and detection limits can be referred to Appendix D.

Fugro Development Centre, 5 Lok Yi Street, Tai Lam, Tuen Mun, N.T., Hong Kong. Tel : +852 2450 8233 Fax : +852 2450 6138 E-mail : matlab@fugro.com Website : www.fugro.com



Appendix H

**Events and Action Plan** 

Fugro Development Centre, 5 Lok Yi Street, Tai Lam, Tuen Mun, N.T., Hong Kong. Tel : +852 2450 8233 Fax : +852 2450 6138 E-mail : matlab@fugro.com Website : www.fugro.com



### Event and Action Plan for Construction Dust Monitoring

EVENT		ACT		Contractor
Action Level	ET	IEC	ER	Contractor
Exceedance for one sample.	<ol> <li>Identify sources, investigate the causes of complaint and propose remedial measures.</li> <li>Inform IEC and ER.</li> <li>Repeat measurement to confirm finding;.</li> <li>Increase monitoring frequency</li> </ol>	<ol> <li>Check monitoring data submitted by the ET.</li> <li>Check the Contractor's working methods.</li> </ol>	1. Notify the Contractor.	<ol> <li>Rectify any unacceptable practices.</li> <li>Amend working methods agreed with the ER as appropriate.</li> </ol>
Exceedance for two or more consecutive samples.	<ol> <li>I.Identify sources.</li> <li>Inform the IEC and ER.</li> <li>Advise the ER on the effectiveness of the proposed remedial measures;</li> <li>Repeat measurements to confirm findings.</li> <li>Increase monitoring frequency to daily.</li> <li>Discuss with the IEC, ER and Contractor on remedial action required.</li> <li>If exceedance continues, arrange meeting with the IEC, Contractor and ER.</li> <li>If exceedance stops, cease additional monitoring.</li> </ol>	<ol> <li>Check monitoring data submitted by the ET.</li> <li>Check the Contractor's working methods.</li> <li>Discuss with the ET, ER and Contractor on possible remedial measures if required.</li> <li>Advise the ER on the effectiveness of proposed remedial measures if required.</li> </ol>	<ol> <li>Notify the Contractor.</li> <li>Ensure remedial measures properly implemented.</li> </ol>	<ol> <li>Submit proposals for remedial action to the ER within 3 working days of notification.</li> <li>Implement the agreed proposals.</li> <li>Amend proposal as appropriate</li> </ol>
Limit Level				1
Exceedance for one sample.	<ol> <li>Identify sources, investigate causes of exceedance and proposed remedial measures.</li> <li>Inform the IEC, ER, and Contractor.</li> <li>Repeat measurement to confirm finding.</li> <li>Increase monitoring frequency to daily.</li> <li>Assess effectiveness of the Contractor's remedial action and keep the IEC and ER informed of the results</li> </ol>	<ol> <li>Check monitoring data submitted by the ET.</li> <li>Check the Contractor's working methods.</li> <li>Discuss with the ET, ER and Contractor on possible remedial measures.</li> <li>Advise the ER and ET on the effectiveness of the proposed remedial measures.</li> <li>Supervise the implementation of remedial measures.</li> </ol>	<ol> <li>Confirm receipt of the notification of exceedance in writing.</li> <li>Notify the Contractor.</li> <li>Ensure remedial measures are properly implemented.</li> </ol>	<ol> <li>Take immediate action to avoid further exceedance.</li> <li>Submit proposals for remedial action to the ER and copy to the ET and IEC within 3 working days of notification.</li> <li>Implement the agreed proposals.</li> <li>Amend proposal as appropriate.</li> </ol>
Exceedance for two or more consecutive samples	<ol> <li>Notify the IEC, ER and Contractor.</li> <li>Identify sources.</li> <li>Repeat measurements to confirm findings.</li> <li>Increase monitoring frequency to daily.</li> <li>Carry out analysis of the Contractor's working procedures with the ER to determine the possible mitigation to be implemented.</li> <li>Arrange meeting with the IEC and ER to discuss the remedial</li> </ol>	<ol> <li>Discuss amongst the ER, ET and Contractor on the potential remedial action.</li> <li>Review the Contractor's remedial action whenever necessary to assure their effectiveness and advise the ER and ET accordingly.</li> <li>Supervise the implementation of remedial measures.</li> </ol>	<ol> <li>Confirm receipt of the notification of exceedance in writing.</li> <li>Notify the Contractor.</li> <li>In consultation with the IEC and ET, agree with the Contractor on the remedial measures to be implemented.</li> <li>Ensure remedial measures are properly implemented.</li> <li>If exceedance continues, consider</li> </ol>	<ol> <li>Take immediate action to avoid further exceedance.</li> <li>Submit proposals for remedial action to the ER and copy to the IEC and ET within 3 working days of notification.</li> <li>Implement the agreed proposals.</li> <li>Resubmit proposals if problems still not under control.</li> <li>Stop the relevant portion of works as determined by the ER</li> </ol>

Fugro Development Centre, 5 Lok Yi Street, Tai Lam, Tuen Mun, N.T., Hong Kong. Tel : +852 2450 8233 Fax : +852 2450 6138 E-mail : matlab@fugro.com Website : www.fugro.com



EVENT	ACTION								
EVENI	ET	IEC	ER	Contractor					
	action to be taken. 7. Assess the effectiveness of the Contractor's remedial action and keep the IEC, EPD and ER informed of the results. 8. If exceedance stops, cease additional monitoring		what portion of works is responsible and instruct the Contractor to stop that portion of works until the exceedance is abated.	until the exceedance is abated.					

Fugro Development Centre, 5 Lok Yi Street, Tai Lam, Tuen Mun, N.T., Hong Kong. Tel : +852 2450 8233 Fax : +852 2450 6138 E-mail : matlab@fugro.com Website : www.fugro.com



### **Event and Action Plan for Noise Impact**

EVENT		ACT	ΓΙΟΝ	
EVENT	ET	IEC	ER	Contractor
Action Level	<ol> <li>Notify the IEC, ER and Contractor.</li> <li>Carry out investigation.</li> <li>Report the results of investigation to the IEC and Contractor.</li> <li>Discuss jointly with the ER and Contractor and formulate remedial measures.</li> <li>Increase the monitoring frequency to check the mitigation effectiveness</li> </ol>	<ol> <li>Review the monitoring data submitted by the ET.</li> <li>Review the construction methods and proposed redial measures by the Contractor, and advise the ET and ER if the proposed remedial measures would be sufficient</li> </ol>	<ol> <li>Notify the Contractor.</li> <li>Require the Contractor to propose remedial measures for implementation if required.</li> </ol>	<ol> <li>Submit noise mitigation proposals to the ER and copy to the IEC and ET.</li> <li>Implement noise mitigation proposals.</li> </ol>
Limit Level	<ol> <li>Notify the IEC, ER and Contractor.</li> <li>Identify sources.</li> <li>Repeat measurements to confirm findings.</li> <li>Carry out analysis of the Contractor's working procedures with the ER and Contractor to determine possible mitigations to be implemented.</li> <li>Record the causes and action taken for the exceedances.</li> <li>Increase the monitoring frequency.</li> <li>Assess the effectiveness of the Contractor's remedial action with the ER and keep the IEC informed of the results.</li> <li>If exceedance stops, cease additional monitoring</li> </ol>	<ol> <li>Discuss amongst the ER, ET and Contractor on the potential remedial action.</li> <li>Review the Contractor's remedial action whenever necessary to assure their effectiveness and advise the ER accordingly.</li> <li>Supervise the implementation of remedial measures.</li> </ol>	<ol> <li>Confirm receipt of notification of exceedance in writing.</li> <li>Notify the Contractor.</li> <li>Require the Contractor to propose remedial measures for the analysed noise problems.</li> <li>Ensure remedial measures are properly implemented.</li> <li>If exceedance continues, consider what portion of work is responsible and instruct the Contractor to stop that portion of works until the exceedance is abated.</li> </ol>	<ol> <li>Take immediate action to avoid further exceedance.</li> <li>Submit proposals for remedial action to the ER and copy to the ET and IEC within 3 working days of notification.</li> <li>Implement the agreed proposals.</li> <li>Resubmit proposals if problems still not under control.</li> <li>Stop the relevant portion of works as determined by the ER until the exceedance is abated.</li> </ol>

Fugro Development Centre, 5 Lok Yi Street, Tai Lam, Tuen Mun, N.T., Hong Kong. Tel : +852 2450 8233 Fax : +852 2450 6138 E-mail : matlab@fugro.com Website : www.fugro.com



### Event and Action Plan for Landscape and Visual Impact

EVENT		ACT	ION	
EVENI	ET	IEC	ER	Contractor
Non-conformity on one occasion	<ol> <li>Identify Source</li> <li>Inform the IEC and the ER</li> <li>Discuss remedial actions with the IEC, the ER and the Contractor</li> <li>Monitor remedial actions until rectification has been completed</li> </ol>	<ol> <li>Check report</li> <li>Check the Contractor's working method</li> <li>Discuss with the ET and the Contractor on possible remedial measures</li> <li>Advise the ER on effectiveness of proposed remedial measures.</li> <li>Check implementation of remedial measures.</li> </ol>	<ol> <li>Notify Contractor</li> <li>Ensure remedial measures are properly implemented</li> </ol>	<ol> <li>Amend working methods</li> <li>Rectify damage and undertake any necessary replacement</li> </ol>
Repeated Non- conformity	<ol> <li>Identify Source</li> <li>Inform the IEC and the ER</li> <li>Increase monitoring frequency</li> <li>Discuss remedial actions with the IEC, the ER and the Contractor</li> <li>Monitor remedial actions until rectification has been completed</li> <li>If exceedance stops, cease additional monitoring</li> </ol>	<ol> <li>Check monitoring report</li> <li>Check the Contractor's working method</li> <li>Discuss with the ET and the Contractor on possible remedial measures</li> <li>Advise the ER on effectiveness of proposed remedial measures</li> <li>Supervise implementation of remedial measures.</li> </ol>	<ol> <li>Notify the Contractor</li> <li>Ensure remedial measures are properly implemented</li> </ol>	<ol> <li>Amend working methods</li> <li>Rectify damage and undertake any necessary replacement</li> </ol>

Fugro Development Centre, 5 Lok Yi Street, Tai Lam, Tuen Mun, N.T., Hong Kong.

Tel : +852 2450 8233 Fax : +852 2450 6138 E-mail : matlab@fugro.com Website : www.fugro.com



Appendix I

Waste Flow Table

Fugro Development Centre, 5 Lok Yi Street, Tai Lam, Tuen Mun, N.T., Hong Kong. 
 Tel
 : +852 2450 8233

 Fax
 : +852 2450 6138

 E-mail
 : matlab@fugro.com

 Website
 : www.fugro.com



Waste Flow Table for Year 2016												
Monthly Ending	Actual Quantities of Inert C&D Materials Generated Monthly						Actual Quantities of Non-inert C&D Wastes Generated Monthly					
	Total Quantity Generated (Inert C&D)	Hard Rock and Large Broken Concrete	Reused in the Contract	Reused in other Projects	Disposed as Public Fill	Imported Fill	Metals	Paper/ cardboard packaging	Plastics (see Note 2)	Chemical Waste	Others, e.g. general refuse	
	(in '000m <sup>3</sup> )	(in '000m <sup>3</sup> )	(in '000m <sup>3</sup> )	(in '000m <sup>3</sup> )	(in '000m <sup>3</sup> )	(in '000m <sup>3</sup> )	(in '000 kg)	(in '000kg)	(in '000kg)	(in '000kg)	(in '000m <sup>3</sup> )	
2016 Jan	0.159	0.101	0.058	Nil	Nil	Nil	Nil	0.023	0.00002	0.0158	0.0335	
2016 Feb	0.291	0.050	0.241	Nil	Nil	Nil	1.34	0.023	0.00002	0.0158	0.0335	
2016 Mar	2.7389	0.0407	0.0662	Nil	2.632	Nil	5.92	0.023	0.00002	0.0158	0.0571	
2016 Apr	4.1718	0.0578	0.462	Nil	3.652	Nil	12.5	0.023	0.00002	0.0158	0.0426	
2016 May	3.592	Nil	0.299	Nil	3.293	Nil	5.23	0.023	0.00002	0.0158	0.0621	
2016 June	4.6035	Nil	0.8555	Nil	3.748	Nil	Nil	0.023	0.00002	0.0158	0.0619	
2016 July	6.155	0.153	0.015	Nil	5.987	Nil	7.84	0.023	0.00002	0.0158	0.0433	
2016 Aug	5.1155	Nil	Nil	Nil	5.1155	Nil	19.93	0.023	Nil	Nil	0.0147	
2016 Sept	7.2267	Nil	Nil	Nil	7.2267	Nil	33.65	0.023	Nil	Nil	0.0103	
2016 Oct	4.6448	Nil	Nil	Nil	4.6448	Nil	13.30	0.023	Nil	Nil	0.0385	
2016 Nov	6.1626	Nil	Nil	Nil	6.1626	Nil	27.06	0.023	Nil	Nil	0.0192	
2016 Dec	6.3522	Nil	Nil	Nil	6.3522	Nil	13.30	0.023	Nil	Nil	0.0121	
Total	51.213	0.4025	1.9967	Nil	48.8138	Nil	140.07	0.276	0.00014	0.1106	0.4288	

Note:

1) The waste flow table shall also include C&D materials that are specified in the Contract to be imported for use at the Site.

2) Plastics refer to plastic bottles/containers, plastic sheets/foam from packaging materials.

Fugro Development Centre, 5 Lok Yi Street, Tai Lam, Tuen Mun, N.T., Hong Kong. 
 Tel
 : +852 2450 8233

 Fax
 : +852 2450 6138

 E-mail
 : matlab@fugro.com

 Website
 : www.fugro.com



Waste Flow	/ Table for Ye	ear 2017										
Monthly Ending	Actual Quantities of Inert C&D Materials Generated Monthly						Actual Quantities of Non-inert C&D Wastes Generated Monthly					
	Total Quantity Generated (Inert C&D)	Hard Rock and Large Broken Concrete	Reused in the Contract	Reused in other Projects	Disposed as Public Fill	Imported Fill	Metals	Paper/ cardboard packaging	Plastics (see Note 2)	Chemical Waste	Others, e.g. general refuse	
	(in '000m <sup>3</sup> )	(in '000m <sup>3</sup> )	(in '000m <sup>3</sup> )	(in '000m <sup>3</sup> )	(in '000m <sup>3</sup> )	(in '000m <sup>3</sup> )	(in '000 kg)	(in '000kg)	(in '000kg)	(in '000kg)	(in '000m <sup>3</sup> )	
2017 Jan	4.2300	Nil	Nil	Nil	4.2300	Nil	0.015	0.023	Nil	Nil	0.0109	
2017 Feb	3.2128	Nil	Nil	Nil	3.2128	Nil	0.015	0.023	Nil	Nil	0.0096	
2017 Mar	9.4759	Nil	Nil	Nil	9.4759	Nil	0.034	0.023	Nil	Nil	0.0162	
2017 Apr	4.8827	Nil	Nil	Nil	4.8827	Nil	0.016	0.023	Nil	Nil	0.0062	
2017 May	3.0366	Nil	Nil	Nil	3.0366	Nil	0.022	0.023	Nil	Nil	0.0282	
2017 Jun	2.5656	Nil	Nil	Nil	2.5656	Nil	41.25	Nil	Nil	Nil	0.0357	
2017 Jul	5.5267	Nil	0.7851	Nil	4.7416	Nil	4.01	0.4515	Nil	0.25	0.0364	
2017 Aug	11.4734	Nil	0.0276	Nil	11.4458	Nil	7.4	Nil	Nil	Nil	0.0196	
2017 Sep	23.9373	Nil	2.6167	Nil	21.3206	Nil	3.52	Nil	Nil	Nil	0.0333	
2017 Oct	17.8261	Nil	0.4069	Nil	17.4192	Nil	Nil	Nil	Nil	Nil	0.0156	
2017 Nov	5.8834	Nil	0.6664	Nil	5.217	Nil	Nil	Nil	Nil	Nil	0.023	
2017 Dec	21.3554	Nil	0.4763	Nil	20.8791	Nil	29.13	Nil	Nil	Nil	0.022	
Total	113.4059	Nil	4.9790	Nil	108.4269	Nil	85.412	0.5665	Nil	0.25	0.2567	

Note:

1) The waste flow table shall also include C&D materials that are specified in the Contract to be imported for use at the Site.

2) Plastics refer to plastic bottles/containers, plastic sheets/foam from packaging materials.

Fugro Development Centre, 5 Lok Yi Street, Tai Lam, Tuen Mun, N.T., Hong Kong. 
 Tel
 : +852 2450 8233

 Fax
 : +852 2450 6138

 E-mail
 : matlab@fugro.com

 Website
 : www.fugro.com



Waste Flow	Table for Ye	ar 2018									
		Actual Quantities of Inert C&D Materials Generated Monthly					Actual Quantities of Non-inert C&D Wastes Generated Monthly				
Monthly Ending	Total Quantity Generated (Inert C&D)	Hard Rock and Large Broken Concrete	Reused in the Contract	Reused in other Projects	Disposed as Public Fill	Imported Fill	Metals	Paper/ cardboard packaging	Plastics (see Note 2)	Chemical Waste	Others, e.g. general refuse
	(in '000m <sup>3</sup> )	(in '000m <sup>3</sup> )	(in '000m <sup>3</sup> )	(in '000m <sup>3</sup> )	(in '000m <sup>3</sup> )	(in '000m <sup>3</sup> )	(in '000 kg)	(in '000kg)	(in '000kg)	(in '000kg)	(in '000m <sup>3</sup> )
2018 Jan	10.2340	Nil	Nil	Nil	10.2340	Nil	32.39	Nil	Nil	Nil	0.0161
2018 Feb	6.5256	Nil	Nil	Nil	6.5256	Nil	Nil	Nil	Nil	Nil	0.0235
2018 Mar	28.1995	Nil	Nil	Nil	28.1995	Nil	54.54	Nil	Nil	Nil	0.0190
2018 Apr	11.2165	Nil	Nil	Nil	11.2165	Nil	Nil	Nil	Nil	Nil	0.0270
2018 May	5.6011	Nil	Nil	Nil	5.6011	Nil	Nil	Nil	Nil	Nil	0.0140
2018 Jun	5.8072	Nil	Nil	Nil	5.8072	Nil	93.3	Nil	Nil	Nil	0.0235
2018 Jul	7.4206	Nil	Nil	Nil	7.4206	Nil	Nil	Nil	Nil	Nil	0.0383
2018 Aug	2.0815	Nil	Nil	Nil	2.0815	Nil	Nil	Nil	Nil	Nil	0.0665
2018 Sep											
2018 Oct											
2018 Nov											
2018 Dec											
Total	77.0860	Nil	Nil	Nil	77.0860	Nil	180.23	Nil	Nil	Nil	0.2280

Note:

1) The waste flow table shall also include C&D materials that are specified in the Contract to be imported for use at the Site.

2) Plastics refer to plastic bottles/containers, plastic sheets/foam from packaging materials.

Fugro Development Centre, 5 Lok Yi Street, Tai Lam, Tuen Mun, N.T., Hong Kong. Tel : +852 2450 8233 Fax : +852 2450 6138 E-mail : matlab@fugro.com Website : www.fugro.com



Appendix J

**Environmental Mitigation Implementation Schedule (EMIS)** 

Fugro Development Centre, 5 Lok Yi Street, Tai Lam, Tuen Mun, N.T., Hong Kong. 
 Tel
 : +852 2450 8233

 Fax
 : +852 2450 6138

 E-mail
 : matlab@fugro.com

 Website
 : www.fugro.com



EIA Ref	EM&A Ref	Environmental Protection Measures / Mitigation Measures	Who to implement the measure	Location / Timing	Construction Phase Implementation Status
Air Quality Measur	res				
New Distributor Ro	oads Serving the Pla	anned KTD			
AEIAR-130/2009 S3.2	AEIAR 130/2009 EM&A Manual S2.2	8 times daily watering of the work site with active dust emitting activities.	Contractor	All relevant worksites	Implemented
Decommissioning	of the Radar Statior	n of the former Kai Tak Airport			
AEIAR-130/2009 S5.2.19	AEIAR 130/2009 EM&A Manual S4.2.4	The excavation area should be limited to as small in size as possible and backfilled with clean and/or treated soil shortly after excavation work. The exposed excavated area should be covered by the tarpaulin during night time. The top layer soils should be sprayed with fine misting of water immediately before the excavation.	Contractor	All relevant worksites	Not Applicable
Trunk Road T2	I				I
AEIAR-174/2013 S4.9.2.1	AEIAR-174/2013 EM&A Manual S2.3.1.1	Watering of the construction areas 12 times per day to reduce dust emissions by 91.7%, with reference to the "Control of Open Fugitive Dust Sources" (USEPA AP-42). The amount of water to be applied would be 0.91L/m2 for the respective watering frequency.	Contractor	All relevant worksites	Implemented
		Dust enclosures with watering would be provided along the loading ramps and conveyor belts for unloading the C&D materials to the barge for dust suppression.	Contractor	All relevant worksites	Not Applicable
		8 km per hour is the recommended limit of the speed for vehicles on unpaved site roads.	Contractor	All relevant worksites	Implemented
		Good Site Practices			
AEIAR-130/2009	AEIAR 130/2009	Stockpiling site(s) should be lined with impermeable sheeting and bunded. Stockpiles should	Contractor	All relevant	Implemented

Fugro Development Centre, 5 Lok Yi Street, Tai Lam, Tuen Mun, N.T., Hong Kong. 
 Tel
 : +852 2450 8233

 Fax
 : +852 2450 6138

 E-mail
 : matlab@fugro.com

 Website
 : www.fugro.com



EIA Ref	EM&A Ref	Environmental Protection Measures / Mitigation Measures	Who to implement the measure	Location / Timing	Construction Phase Implementation Status			
S3.2, S5.2.19, AEIAR-174/2013	EM&A Manual S2.2, S4.2, AEIAR-	be fully covered by impermeable sheeting to reduce dust emission.		worksites				
S4.9.2.2	174/2013 EM&A Manual S2.3.1.2	Use of regular watering to reduce dust emissions from exposed site surfaces and unpaved roads, particularly during dry weather. Use of frequent watering for particularly dusty construction areas and areas close to ASRs.	Contractor	All relevant worksites	Partially Implemented			
		Misting for the dusty material should be carried out before being loaded into the vehicle. Any vehicle with an open load carrying area should have properly fitted side and tail boards.	Contractor	All relevant worksites	Implemented			
					Material having the potential to create dust should not be loaded from a level higher than the side and tail boards and should be dampened and covered by a clean tarpaulin.	Contractor	All relevant worksites	Implemented
				Tarpaulin covering of all dusty vehicle loads transported to, from and between site locations; The tarpaulin should be properly secured and should extent at least 300 mm over the edges of the sides and tailboards. The material should also be dampened if necessary before transportation.	Contractor	All relevant worksites	Implemented	
					The vehicles should be restricted to maximum speed of 10 km per hour. Confined haulage and delivery vehicle to designated roadways insider the site. Onsite unpaved roads should be compacted and kept free of lose materials.	Contractor	All relevant worksites	Implemented
						Vehicle washing facilities should be provided at every vehicle exit point. Every vehicle should be washed to remove any dusty materials from its body and wheels before leaving the construction sites.	Contractor	All relevant worksites
		The area where vehicle washing takes place and the section of the road between the washing facilities and the exit point should be paved with concrete, bituminous materials or hardcores.						
		Every main haul road should be scaled with concrete and kept clear of dusty materials or sprayed with water so as to maintain the entire road surface wet.	Contractor	All relevant worksites	Implemented			
		Every stock of more than 20 bags of cement or dry pulverised fuel ash (PFA) should be covered entirely by impervious sheeting or placed in an area sheltered on the top and the 3 sides.	Contractor	All relevant worksites	Implemented			

Fugro Development Centre, 5 Lok Yi Street, Tai Lam, Tuen Mun, N.T., Hong Kong. 
 Tel
 : +852 2450 8233

 Fax
 : +852 2450 6138

 E-mail
 : matlab@fugro.com

 Website
 : www.fugro.com



EIA Ref	EM&A Ref	Environmental Protection Measures / Mitigation Measures	Who to implement the measure	Location / Timing	Construction Phase Implementation Status
		Cement or dry PFA delivered in bulk should be stored in a closed silo fitted with an audible high level alarm which is interlocked with the material filling line and no overfilling is allowed.	Contractor	All relevant worksites	Implemented
		Loading, unloading, transfer, handling or storage of bulk cement or dry PFA should be carried out in a totally enclosed system or facility, and any vent or exhaust should be fitted with an effective fabric filter or equivalent air pollution control system.	Contractor	All relevant worksites	Implemented
		Side enclosure and covering of any aggregate or dusty material storage piles to reduce emissions. Where this is not practicable owing to frequent usage, watering shall be applied to aggregate fines.	Contractor	All relevant worksites	Implemented
		Open stockpiles shall be avoided or covered. Prevent placing dusty material storage piles near ASRs.	Contractor	All relevant worksites	Implemented
		Routing of vehicles and position of construction plant should be at the maximum possible distance from ASRs.	Contractor	All relevant worksites	Implemented
		Dark smoke			
		Dark smoke emission shall be control in accordance with the Air Pollution Control (Smoke) Regulation and ETWB TCW 19/2005.	Contractor	All relevant worksites	Implemented
		Plant and equipment should be well maintained to prevent dark smoke emission.	Contractor	All relevant worksites	Implemented
Noise Measures		·			
Trunk Road T2					
AEIAR-174/2013 \$5.9.2.1	AEIAR-174/2013 EM&A Manual S3.4.1.1	The use of quieter plant, including Quality Powered Mechanical Equipment (QPME) is specified for the list of equipment: • Concrete lorry mixer • Dump Truck, 5.5 tonne < gross vehicle weight <= 38 tonne • Generator, Super Silenced, 70 dB(A) at 7m	Contractor	All relevant worksites	Implemented

Fugro Development Centre, 5 Lok Yi Street, Tai Lam, Tuen Mun, N.T., Hong Kong. 
 Tel
 : +852 2450 8233

 Fax
 : +852 2450 6138

 E-mail
 : matlab@fugro.com

 Website
 : www.fugro.com



EIA Ref	EM&A Ref	Environmental Protection Measures / Mitigation Measures	Who to implement the measure	Location / Timing	Construction Phase Implementation Status
		<ul> <li>Poker, vibratory, Hand-held (electric)</li> <li>Water Pump, Submersible (Electric)</li> <li>Mobile Crane - KOBELCO CKS900</li> <li>Excavator, wheeled/tracked - HYUNDAI R80CR-9</li> </ul>			
		Use of temporary or fixed noise barriers with a surface density of at least 10kg/m <sup>2</sup> to screen noise from movable and stationary plant.	Contractor	All relevant worksites	Implemented
		Use of enclosures with covers at top and three sides and a surface density of at least 10kg/m <sup>2</sup> to screen noise from generally static noisy plant such as air compressors.	Contractor	All relevant worksites	Implemented
		Use of acoustic fabric for the silent piling system, drill rigs, rock drills etc.	Contractor	All relevant worksites	Implemented
		Good Site Practices			
AEIAR-130/2009 S3.3, S5.3.10, AEIAR-174/2013	AEIAR 130/2009 EM&A Manual	Only well-maintained plant should be operated on-site and plant shall be serviced regularly during the construction/ decommissioning program.	Contractor	All relevant worksites	Implemented
S5.9.2.1	S2.3, S4.3.2, AEIAR-174/2013 EM&A Manual S3.4.1.1	Silencers or mufflers on construction equipment should be utilized and shall be properly maintained during the construction/ decommissioning program.	Contractor	All relevant worksites	Implemented
	55.4.1.1	Mobile plant, if any, should be sited as far away from NSRs as possible.	Contractor	All relevant worksites	Implemented
		Machines and plant (such as trucks) that may be in intermittent use shall be shut down between works periods or should be throttled down to a minimum.	Contractor	All relevant worksites	Implemented
		Plant known to emit noise strongly in one direction shall, wherever possible, be orientated so that the noise is directed away from the nearby NSRs.	Contractor	All relevant worksites	Implemented
		Material stockpiles and other structures should be effectively utilized, wherever practicable, in screening noise from on-site construction/ decommissioning activities.	Contractor	All relevant worksites	Implemented

Fugro Development Centre, 5 Lok Yi Street, Tai Lam, Tuen Mun, N.T., Hong Kong. 
 Tel
 : +852 2450 8233

 Fax
 : +852 2450 6138

 E-mail
 : matlab@fugro.com

 Website
 : www.fugro.com



EIA Ref	EM&A Ref	Environmental Protection Measures / Mitigation Measures	Who to implement the measure	Location / Timing	Construction Phase Implementation Status
		Use of site hoarding as a noise barrier to screen noise at low level NSRs.	Contractor	All relevant worksites	Implemented
		For the use of hand held percussive breakers (with mass of above 10kg) and portable air compressors (supply air at 500 kPa or above), the noise level of such PME shall comply with a stringent noise emission standard and a noise emission label shall be obtained from the DEP before use at any time in construction site.	Contractor	All relevant worksites	Implemented
		Quiet powered mechanical equipment (PME) shall be used for the construction of the Project.	Contractor	All relevant worksites	Implemented
		Full enclosures shall be used to screen noise from relatively static PMEs (including air compressor, bar bender, concrete pump, generator and water pump) from sensitive receiver(s).	Contractor	All relevant worksites	Implemented
		Movable cantilevered noise barriers shall be used to screen noise from mobile PMEs (including asphalt paver, breaker, excavator and hand-held breaker) from sensitive receiver(s). These movable cantilevered noise barriers shall be located close to the mobile PMEs and shall be moved/adjusted iteratively in step with each movement of the corresponding mobile PMEs in order to maximize their noise reduction effects.	Contractor	All relevant worksites	Implemented
		Only approved or exempted Non-road Mobile Machineries (NRMMs) including regulated machines and non-road vechicles with proper labels are allowed to be used in specified activities on-site.	Contractor	All relevant worksites	Partially Implemented
Water Quality Mea	asures				
Trunk Road T2					
		Accidental Spillage			
AEIAR-174/2013 S6.4.8.5	AEIAR-174/2013 EM&A Manual S4.2.1.1	All bentonite slurry should be stored in a container that resistant to corrosion, maintained in good conditions and securely closed; The container should be labelled in English and Chinese and note that the container is for storage of bentonite slurry only.	Contractor	All relevant worksites	Implemented

Fugro Development Centre, 5 Lok Yi Street, Tai Lam, Tuen Mun, N.T., Hong Kong. 
 Tel
 : +852 2450 8233

 Fax
 : +852 2450 6138

 E-mail
 : matlab@fugro.com

 Website
 : www.fugro.com



EIA Ref	EM&A Ref	Environmental Protection Measures / Mitigation Measures	Who to implement the measure	Location / Timing	Construction Phase Implementation Status
		The storage container should be placed on an area of impermeable flooring and bunded with capacity to accommodate 110% of the volume of the container size or 20% by volume stored in the area and enclosed with at least 3 sides.	Contractor	All relevant worksites	Implemented
		The storage container should be sufficiently covered to prevent rainfall entering the container or bunded area (water collected within the bund must be tested and disposed of as chemical waste, if necessary). An emergency clean up kit shall be readily available where bentonite fluid will be stored or used.	Contractor	All relevant worksites	Implemented
		The handling and disposal of bentonite slurries should be undertaken in accordance within ProPECC PN 1/94. Surplus bentonite slurries used in construction works shall be reconditioned and reused wherever practicable. Residual bentonite slurry shall be disposed of from the site as soon as possible as stipulated in Clause 8.56 of the General Specification for Civil Engineering Works. The Contractor should explore alternative disposal outlets for the residual bentonite slurry to be disposed to a public filling area and liquid bentonite slurry, if mixed with inert fill material, to be disposed to a public filling area) and disposal at landfill should be the last resort.	Contractor	All relevant worksites	Implemented
AEIAR-174/2013 S6.4.8.8	AEIAR-174/2013 EM&A Manual S4.2.1.1	In order to protect against impacts to the surrounding marine waters of the KTTS and Victoria Harbour in the event of an accidental spillage of fuel or oil, the Contractor will be required to prepare a spill response plan to the satisfaction of AFCD, EPD, FSD, Police, TD and WSD to define procedures for the control, containment and clean-up of any spillage that could occur on the construction site.	Contractor	All relevant worksites	Implemented
		Dredging, Reclamation and Filling			
		No dredging, reclamation or filling in the marine environment shall be carried out.	Contractor	All relevant worksites	Implemented
Decommissioning	of the Radar Statior	n of the former Kai Tak Airport			
		Building Demolition			

Fugro Development Centre, 5 Lok Yi Street, Tai Lam, Tuen Mun, N.T., Hong Kong. 
 Tel
 : +852 2450 8233

 Fax
 : +852 2450 6138

 E-mail
 : matlab@fugro.com

 Website
 : www.fugro.com



EIA Ref	EM&A Ref	Environmental Protection Measures / Mitigation Measures	Who to implement the measure	Location / Timing	Construction Phase Implementation Status
AEIAR-130/2009 \$5.4	AEIAR 130/2009 EM&A Manual S4.4	The site practices outlined in ProPECC PN 1/94 "Construction Site Drainage" should be followed as far as practicable in order to minimise surface runoff and the chance of erosion.	Contractor	All relevant worksites	Not Applicable
	54.4	There is a need to apply to EPD for a discharge licence under the WPCO for discharging effluent from the construction site. The discharge quality is required to meet the requirements specified in the discharge licence. All the runoff, wastewater or extracted groundwater generated from the works areas should be treated so that it satisfies all the standards listed in the TM-DSS. It is anticipated that the wastewater generated from the works areas would be of small quantity. Monitoring of the treated effluent quality from the works areas should be carried out in accordance with the WPCO license which is under the ambit of regional office (RO) of EPD.	Contractor	All relevant worksites	Not Applicable
		General Construction Works			
		Construction Runoff			
AEIAR- 130/2009 S3.4, S5.4/ AEIAR- 174/2013 S6.4.8.1	AEIAR 130/2009 EM&A Manual S2.4, S4.4/ AEIAR 174/2013 EM&A Manual S4.2.1.1	contamination of runoff, and erosion. Construction runoff related impacts associated with the above ground construction activities can be readily controlled through the use of appropriate	Contractor	All relevant worksites	Implemented
		Construction site should be provided with adequately designed perimeter channel and pre- treatment facilities and proper maintenance. The boundaries of critical areas of earthworks should be marked and surrounded by dykes or embankments for flood protection. Temporary ditches should be provided to facilitate runoff discharge into the appropriate watercourses, via a silt retention pond. Permanent drainage channels should incorporate sediment basins or traps and baffles to enhance deposition rates. The design of efficient silt removal facilities should be based on the guidelines in Appendix A1 of ProPECC PN 1/94.	Contractor	All relevant worksites	Implemented
		Ideally, construction works should be programmed to minimise surface excavation works during the rainy season (April to September). All exposed earth areas should be completed as soon as possible after earthworks have been completed, or alternatively, within 14 days of the cessation of earthworks where practicable. If excavation of soil cannot be avoided during the	Contractor	All relevant worksites	Implemented

Fugro Development Centre, 5 Lok Yi Street, Tai Lam, Tuen Mun, N.T., Hong Kong. 
 Tel
 : +852 2450 8233

 Fax
 : +852 2450 6138

 E-mail
 : matlab@fugro.com

 Website
 : www.fugro.com



EIA Ref	EM&A Ref	Environmental Protection Measures / Mitigation Measures	Who to implement the measure	Location / Timing	Construction Phase Implementation Status
		rainy season, or at any time of year when rainstorms are likely, exposed slope surfaces should be covered by tarpaulin or other means.			
		Sediment tanks of sufficient capacity, constructed from pre-formed individual cells of approximately 6 to 8 m3 capacity, are recommended as a general mitigation measure which can be used for settling surface runoff prior to disposal. The system capacity is flexible and able to handle multiple inputs from a variety of sources and particularly suited to applications where the influent is pumped.	Contractor	All relevant worksites	Implemented
		Open stockpiles of construction materials (for examples, aggregates, sand and fill material) of more than 50 m <sup>3</sup> should be covered with tarpaulin or similar fabric during rainstorms. Measures should be taken to prevent the washing away of construction materials, soil, silt or debris into any drainage system.	Contractor	All relevant worksites	Implemented
		Manholes (including newly constructed ones) should always be adequately covered and temporarily sealed so as to prevent silt, construction materials or debris being washed into the drainage system and storm runoff being directed into foul sewers.	Contractor	All relevant worksites	Partially Implemented
		Precautions to be taken at any time of year when rainstorms are likely, actions to be taken when a rainstorm is imminent or forecast, and actions to be taken during or after rainstorms are summarised in Appendix A2 of ProPECC PN 1/94. Particular attention should be paid to the control of silty surface runoff during storm events.	Contractor	All relevant worksites	Implemented
		Oil interceptors should be provided in the drainage system and regularly cleaned to prevent the release of oils and grease into the storm water drainage system after accidental spillages. The interceptor should have a bypass to prevent flushing during periods of heavy rain.	Contractor	All relevant worksites	Implemented
		An adequately designed and located wheel washing bay should be provided at every site exit, and wash-water should have sand and silt settled out and removed at least on a weekly basis to ensure the continued efficiency of the process. The section of access road leading to, and exiting from, the wheel-wash bay to the public road should be paved with sufficient backfall toward the wheel-wash bay to prevent vehicle tracking of soil and silty water to public roads and drains.	Contractor	All relevant worksites	Implemented

Fugro Development Centre, 5 Lok Yi Street, Tai Lam, Tuen Mun, N.T., Hong Kong. 
 Tel
 : +852 2450 8233

 Fax
 : +852 2450 6138

 E-mail
 : matlab@fugro.com

 Website
 : www.fugro.com



EIA Ref	EM&A Ref	Environmental Protection Measures / Mitigation Measures	Who to implement the measure	Location / Timing	Construction Phase Implementation Status
		Drainage			
		It is recommended that on-site drainage system should be installed prior to the commencement of other construction activities. Sediment traps should be installed in order to minimise the sediment loading of the effluent prior to discharge into foul sewers. There should be no direct discharge of effluent from the site into the sea.	Contractor	All relevant worksites	Implemented
		All temporary and permanent drainage pipes and culverts provided to facilitate runoff discharge should be adequately designed for the controlled release of storm flows. All sediment control measures should be regularly inspected and maintained to ensure proper and efficient operation at all times and particularly following rain storms. The temporarily diverted drainage should be reinstated to its original condition when the construction work has finished or the temporary diversion is no longer required.	Contractor	All relevant worksites	Implemented
		Stormwater Discharges			
		Minimum distances of 100 m should be maintained between the existing or planned stormwater discharges and the existing or planned seawater intakes.	Contractor	All relevant worksites	Implemented
		Sewage Effluent			
		Construction work force sewage discharges on site are expected to be connected to the existing trunk sewer or sewage treatment facilities. The construction sewage may need to be handled by portable chemical toilets prior to the commission of the on-site sewer system. Appropriate numbers of portable toilets should be provided by a licensed contractor to serve the large number of construction workers over the construction site. The Contractor should also be responsible for waste disposal and maintenance practices.	Contractor	All relevant worksites	Implemented
		Debris and Litter			
		In order to maintain water quality in acceptable conditions with regard to aesthetic quality, contractors should be required, under conditions of contract, to ensure that site management is optimised and that disposal of any solid materials, litter or wastes to marine waters does not occur. Debris and refuse generated on-site should be collected, handled and disposed of	Contractor	All relevant worksites	Implemented

Fugro Development Centre, 5 Lok Yi Street, Tai Lam, Tuen Mun, N.T., Hong Kong. 
 Tel
 : +852 2450 8233

 Fax
 : +852 2450 6138

 E-mail
 : matlab@fugro.com

 Website
 : www.fugro.com



EIA Ref	EM&A Ref	Environmental Protection Measures / Mitigation Measures	Who to implement the measure	Location / Timing	Construction Phase Implementation Status
		properly to avoid entering into the adjacent harbour waters. Stockpiles of cement and other construction materials should be kept covered when not being used.			
		Accidental Spillage			
		Oils and fuels should only be used and stored in designated areas which have pollution prevention facilities. To prevent spillage of fuels and solvents to the nearby harbour waters, all fuel tanks and storage areas should be provided with locks and be sited on sealed areas, within bunds of a capacity equal to 110% of the storage capacity of the largest tank, to prevent spilled fuel oils from reaching the coastal waters of the Victoria Harbour WCZ. The bund should be drained of rainwater after a rain event.	Contractor	All relevant worksites	Implemented
		Waste Management Measures			
		Waste Management Plan			
AEIAR-174/2013 S11.4.8.1	AEIAR-174/2013 EM&A Manual S9.2.1.2	Contractor should be requested to submit an outline Waste Management Plan (WMP) prior to the commencement of construction work, in accordance with the ETWB TC(W) No.19/2005 so as to provide an overall framework of waste management and reduction.	Contractor	All relevant worksites	Implemented
		Good Site Practices			
AEIAR-130/2009 S3.5, S5.5	AEIAR 130/2009 EM&A Manual S2.5, S4.5	Nomination of an approved person, such as a site manager, to be responsible for good site practices, arrangements for collection and effective disposal to an appropriate facility, of all wastes generated at the site.	Contractor	All relevant worksites	Implemented
		Training of site personnel in proper waste management and chemical waste handling procedures.	Contractor	All relevant worksites	Implemented
		Provision of sufficient waste disposal points and regular collection for disposal.	Contractor	All relevant worksites	Partially Implemented
		Appropriate measures to minimize windblown litter and dust during transportation of waste by either covering trucks or by transporting wastes in enclosed containers.	Contractor	All relevant worksites	Implemented

Fugro Development Centre, 5 Lok Yi Street, Tai Lam, Tuen Mun, N.T., Hong Kong. 
 Tel
 : +852 2450 8233

 Fax
 : +852 2450 6138

 E-mail
 : matlab@fugro.com

 Website
 : www.fugro.com



EIA Ref	EM&A Ref	Environmental Protection Measures / Mitigation Measures	Who to implement the measure	Location / Timing	Construction Phase Implementation Status
		A recording system for the amount of wastes generated, recycled and disposed of (including the disposal sites).	Contractor	All relevant worksites	Implemented
		Waste Reduction Measures			
		Sort C&D waste from demolition of the remaining structures to recover recyclable portions such as metals.	Contractor	All relevant worksites	Implemented
		Segregation and storage of different types of waste in different containers, skips or stockpiles to enhance reuse or recycling of materials and their proper disposal.	Contractor	All relevant worksites	Partially Implemented
		Encourage collection of aluminum cans, PET bottles and paper by providing separate labelled bins to enable these wastes to be segregated from other general refuse generated by the work force.	Contractor	All relevant worksites	Implemented
		Any unused chemicals or those with remaining functional capacity should be recycled.	Contractor	All relevant worksites	Implemented
		Proper storage and site practices to minimize the potential for damage or contamination of construction materials.	Contractor	All relevant worksites	Implemented
		Construction and Demolition Materials			
		Where it is unavoidable to have transient stockpiles of C&D material within the work site pending collection for disposal, the transient stockpiles shall be located away from waterfront or storm drains as far as possible.	Contractor	All relevant worksites	Implemented
		Open stockpiles of construction materials or construction wastes on-site should be covered with tarpaulin or similar fabric.	Contractor	All relevant worksites	Implemented
		Skip hoist for material transport should be totally enclosed by impervious sheeting.	Contractor	All relevant worksites	Implemented

Fugro Development Centre, 5 Lok Yi Street, Tai Lam, Tuen Mun, N.T., Hong Kong. 
 Tel
 : +852 2450 8233

 Fax
 : +852 2450 6138

 E-mail
 : matlab@fugro.com

 Website
 : www.fugro.com



EIA Ref	EM&A Ref	Environmental Protection Measures / Mitigation Measures		Location / Timing	Construction Phase Implementation Status
		Every vehicle should be washed to remove any dusty materials from its body and wheels before leaving a construction site.	Contractor	All relevant worksites	Implemented
		The area where vehicle washing takes place and the section of the road between the washing facilities and the exit point should be paved with concrete, bituminous materials or hardcores.	Contractor	All relevant worksites	Implemented
		The load of dusty materials carried by vehicle leaving a construction site should be covered entirely by clean impervious sheeting to ensure dust materials do not leak from the vehicle.	Contractor	All relevant worksites	Implemented
		All dusty materials should be sprayed with water prior to any loading, unloading or transfer operation so as to maintain the dusty materials wet.	Contractor	All relevant worksites	Implemented
		The height from which excavated materials are dropped should be controlled to a minimum practical height to limit fugitive dust generation from unloading.	Contractor	All relevant worksites	Implemented
		When delivering inert C&D material to public fill reception facilities, the material should consist entirely of inert construction waste and of size less than 250mm or other sizes as agreed with the Secretary of the Public Fill Committee. In order to monitor the disposal of the surplus C&D material at the designed public fill reception facility and to control fly tipping, a trip-ticket system as stipulated in the ETWB TCW No. 31/2004 "Trip Ticket System for Disposal of Construction and Demolition Materials" should be included as one of the contractual requirements and implemented by an Environmental Team undertaking the Environmental Monitoring and Audit work. An Independent Environmental Checker should be responsible for auditing the results of the system.	Contractor	All relevant worksites	Implemented
		Chemical Waste			
		After use, chemical wastes (for example, cleaning fluids, solvents, lubrication oil and fuel) should be handled according to the Code of Practice on the Packaging, Labelling and Storage of Chemical Wastes. Spent chemicals should be collected by a licensed collector for disposal at the CWTF or other licensed facility, in accordance with the Waste Disposal (Chemical Waste) (General) Regulation.	Contractor	All relevant worksites	Partially Implemented

Fugro Development Centre, 5 Lok Yi Street, Tai Lam, Tuen Mun, N.T., Hong Kong. 
 Tel
 : +852 2450 8233

 Fax
 : +852 2450 6138

 E-mail
 : matlab@fugro.com

 Website
 : www.fugro.com



EIA Ref	EM&A Ref Environmental Protection Measures / Mitigation Measures		Who to implement the measure	Location / Timing	Construction Phase Implementation Status
		General Refuse			
		General refuse should be stored in enclosed bins or compaction units separate from C&D material. A licensed waste collector should be employed by the contractor to remove general refuse from the site, separately from C&D material. Effective collection and storage methods (including enclosed and covered area) of site wastes would be required to prevent waste materials from being blown around by wind, wastewater discharge by flushing or leaching into the marine environment, or creating odour nuisance or pest and vermin problem.	Contractor	All relevant worksites	Partially Implemented
Land Contamination	on Measures				
		For any excavation works conducted at Radar Station			
	As the risk due to dermal contact with groundwater by site workers is uncertain, it is recommended that personnel protective equipment (PPE) be used by site workers as a mitigation measure.		Contractor	All relevant worksites	Not Applicable
Landscape and Vi	sual Impact	•			
		New Distributor Roads Serving the Planned KTD			
		Construction Phase			
		All existing trees should be carefully protected during construction.	Contractor	All relevant worksites	Not Applicable
		Trees unavoidably affected by the works should be transplanted where practical. Detailed transplanting proposal will be submitted to relevant government departments for approval in accordance with ETWBC 2/2004 and 3/2006. Final locations of transplanted trees should be agreed prior to commencement of the work.	Contractor	All relevant worksites	Not Applicable
		Control of night-time lighting.	Contractor	All relevant worksites	Not Applicable

Fugro Development Centre, 5 Lok Yi Street, Tai Lam, Tuen Mun, N.T., Hong Kong. 
 Tel
 : +852 2450 8233

 Fax
 : +852 2450 6138

 E-mail
 : matlab@fugro.com

 Website
 : www.fugro.com



EIA Ref	EM&A Ref	Environmental Protection Measures / Mitigation Measures		Location / Timing	Construction Phase Implementation Status
		Erection of decorative screen hoarding.	Contractor	All relevant worksites	Implemented
		Trunk Road T2			
		Construction Phase			
AEIAR-174/2013 S9.9.1.1	AEIAR-174/2013 EM&A Manual S7.2.1.2	All works shall be carefully designed to minimize impacts on existing landscape resources and visually sensitive receivers. Existing trees within works area shall be retained and protected.	Contractor	All relevant worksites	Not Applicable
	57.2.1.2	Existing trees of good quality and condition that are unavoidably affected by the works should be transplanted.	Contractor	All relevant worksites	Not Applicable
		Large temporary stockpiles of excavated material shall be covered with unobtrusive sheeting to prevent dust and dirt spreading to adjacent landscape areas and vegetation, and to create a neat and tidy visual appearance.	Contractor	All relevant worksites	Implemented
		Construction plant and building material shall be orderly and carefully stored in order to create a neat and tidy visual appearance.	Contractor	All relevant worksites	Implemented
		Erection of decorative screen hoarding should be designed to be compatible with the existing urban context.	Contractor	All relevant worksites	Implemented
		All lighting in construction site shall be carefully controlled to minimize light pollution and night- time glare to nearby residences and GIC user. The contractor shall consider other security measures, which shall minimize the visual impacts.	Contractor	All relevant worksites	Not Applicable
General Condition					
		The Permit Holder shall display conspicuously a copy of this Permit on the Project site(s) at all vehicular site entrances/exits or at a convenient location for public's information at all times. The Permit Holder shall ensure that the most updated information about the Permit, including any amended Permit, is displayed at such locations. If the Permit Holder surrenders a part or the whole of the Permit, the notice he sends to the Director shall also be displayed at the same	Contractor	All relevant worksites	Implemented

Fugro Development Centre, 5 Lok Yi Street, Tai Lam, Tuen Mun, N.T., Hong Kong. 
 Tel
 : +852 2450 8233

 Fax
 : +852 2450 6138

 E-mail
 : matlab@fugro.com

 Website
 : www.fugro.com



EIA Ref	EM&A Ref	Environmental Protection Measures / Mitigation Measures	Who to implement the measure	Location / Timing	Construction Phase Implementation Status
		locations as the original Permit. The suspended, varied or cancelled Permit shall be removed from display at the Project site(s).			

Implementation status: Implemented / Partially Implemented / Not Implemented / Not Applicable

Fugro Development Centre, 5 Lok Yi Street, Tai Lam, Tuen Mun, N.T., Hong Kong. Tel : +852 2450 8233 Fax : +852 2450 6138 E-mail : matlab@fugro.com Website : www.fugro.com



Appendix K

Weather and Meteorological Conditions during Reporting Month

Fugro Development Centre, 5 Lok Yi Street, Tai Lam, Tuen Mun, N.T., Hong Kong. Tel : +852 2450 8233 Fax : +852 2450 6138 E-mail : matlab@fugro.com Website : www.fugro.com



_	Mean	•		Mean Relative	Total	
Date	Pressure (hPa)	Maximum (deg. C)	Mean (deg. C)	Minimum (deg. C)	Humidity (%)	Rainfall (mm)
			August 2018			
01	1004.6	32.4	29.9	27.9	78	2.7
02	1003.8	32.9	30	26.6	78	6.1
03	1003.4	31.8	30.1	29.1	77	Trace
04	1004.7	32.5	29.8	27.3	79	5
05	1005.9	33.1	30.3	28.9	77	0.5
06	1005.4	33.8	30.2	28.8	76	0
07	1004.4	34.2	30	28.4	78	0
08	1004.2	33.9	30.3	27.1	75	0.5
09	1003.3	33.6	30.4	29.2	74	Trace
10	1001.7	29.5	27.2	26	92	47.9
11	998.7	28.2	27	25.8	93	51.9
12	996.5	28.1	26.9	25.8	93	18.9
13	996.3	32.6	28.9	27.3	84	0.1
14	996.2	29.9	27.6	26.4	90	32.9
15	999.2	30.9	28.2	26.4	86	2.2
16	1000.1	29	27.8	26.7	89	3.2
17	1000.2	28.3	27.2	25.5	91	36.1
18	1001.4	30.9	28.4	25.9	84	21.8
19	1002.5	30.4	28.6	26.4	84	31.2
20	1002.3	30.5	27.8	26.1	88	61.1
21	1000.2	30.2	28.3	26.7	86	25.7
22	1000.1	31.8	28.5	24.7	83	26.4
23	1001.7	30.9	27.7	24.6	86	24.9
24	1001.6	31.9	29.1	25.6	82	0.1
25	999.8	32.9	30.3	27.8	73	0
26	999.5	31.4	28.9	25.5	77	80.2
27	1001.3	29.9	27	25.2	87	27.3
28	1002.2	29.2	26.3	25.2	93	71.6
29	1002.5	29.3	27.4	26.1	89	23.3
30	1005.5	28.9	28	26.9	87	6.3
31	1004.6	32.4	29.9	27.9	78	2.7

Source: Hong Kong Observatory – Hong Kong Observatory

Fugro Development Centre, 5 Lok Yi Street, Tai Lam, Tuen Mun, N.T., Hong Kong. Tel : +852 2450 8233 Fax : +852 2450 6138 E-mail : matlab@fugro.com Website : www.fugro.com



Appendix L

Cumulative statistics on Environmental Complaints, Notifications of Summons and Successful Prosecution

Tuen Mun, N.T., Hong Kong.

: +852 2450 6138 E-mail : matlab@fugro.com Website : www.fugro.com



#### **Environmental Complaints Log**

Reference No.	Date of Complaint Received	Received From	Received By	Nature of Complaint	Date of Investigation	Outcome	Date of Reply
20161207_complaint_c	7 Dec 2016	EPD	Andy Choy (CRBC)	Air	13 Feb 2017	Project- related	13 Feb 2017
20170209_complaint_c	9 Feb 2017	EPD	Andy Choy (CRBC)	Air	22 Feb2017	Not Project- related	7 Mar 2017
20170502_complaint_c	2 May 2017	CEDD	Andy Choy (CRBC)	Noise	4 May 2017	Not Valid	22 May 2017
20170716_complaint_a	16 July 2017	CEDD	HMJV	Water Quality	4 Aug 2017	Not Project- related	4 Aug 2017
20180530_complaint	30 May 2018	EPD	CRBC	Air	9 June 2018	Not Valid	20 June 2018

#### **Cumulative Statistics on Complaints**

Environmental Parameters	Cumulative No. Brought Forward	No. of Complaints This Month	Cumulative Project- to-Date
Air	3	0	3
Noise	1	0	1
Water	1	0	1
Waste	0	0	0
Total	0	0	0

#### Cumulative Statistics on Notification of Summons and Successful Prosecutions

Environmental Parameters	Cumulative No. Brought Forward	No. of Notification of Summons and Prosecutions This Month	Cumulative Project- to-Date
Air	0	0	0
Noise	0	0	0
Water	0	0	0
Waste	0	0	0
Total	0	0	0

Fugro Development Centre, 5 Lok Yi Street, Tai Lam, Tuen Mun, N.T., Hong Kong. Tel : +852 2450 8233 Fax : +852 2450 6138 E-mail : matlab@fugro.com Website : www.fugro.com



Appendix M

Summary of Site Audit in the Reporting Month

# FUGRO TECHNICAL SERVICES LIMITEDFugro Development Centre,<br/>5 Lok Yi Street, Tai Lam,<br/>Tuen Mun, N.T.,<br/>Hong Kong.Tel<br/>Fax: +852 2450 8233<br/>FaxFax: +852 2450 6138<br/>E-mail<br/>: matlab@fugro.com<br/>Website : www.fugro.com



#### Summary of Site Audit in the Reporting Month

Parameters	Date	Observations and Recommendations	Follow-up		
Air Quality	1 August 2018	Reminder: Contractor was reminded to water the bare soil ground surface regularly to suppress dust. (Zone 4)	NA		
	15 August 2018	Reminder: Proper label color should be used for NRMM label. (Zone 2)	NA		
Noise	NA				
Water Quality	15 August 2018	Observation: The gully should be sealed by concrete bund. Sediments and stagnant water inside the gully should be removed regularly. (Zone 2)	The item was rectified by the Contractor and inspected on 22 August 2018.		
	1 August 2018	Reminder: Contractor was reminded to remove construction waste properly. (Zone 1)	NA		
Chemical and Waste Management	15 August 2018	Observation: Chemical containers should be placed on the drip tray. (Zone 3)	The item was rectified by the Contractor and inspected on 22 August 2018.		
	29 August 2018	Observation: Different types of waste shall be segregated and handled properly. Unused waste shall be removed regularly. (Zone 1)	The item was rectified by the Contractor and inspected on 5 September 2018.		
Land Contamination	NA				
Landscape and Visual Impact	NA				
General Condition	NA				

Fugro Development Centre, 5 Lok Yi Street, Tai Lam, Tuen Mun, N.T., Hong Kong. Tel : +852 2450 8233 Fax : +852 2450 6138 E-mail : matlab@fugro.com Website : www.fugro.com



Appendix N

**Outstanding Issues and Deficiencies** 



#### Summary of Outstanding Issues and Deficiencies in the Reporting Month

Parameters	Outstanding Issues	Deficiencies
Air Quality	NA	
Noise	NA	
Water Quality	NA	
Chemical and Waste Management	NA	Any items of deficiencies can be referred to <b>Appendix M</b> .
Land Contamination	NA	
Landscape and Visual Impact	NA	
General Condition	NA	
Others	NA	