#### CONTRACT NO: HK/2011/07

# WANCHAI DEVELOPMENT PHASE II AND CENTRAL WANCHAI BYPASS SAMPLING, FIELD MEASUREMENT AND TESTING WORK (STAGE 2)

#### **ENVIRONMENTAL PERMIT NO. EP-376/2009**

#### **MONTHLY ENVIRONMENTAL MONITORING & AUDIT REPORT**

- JUNE 2015 -

**CLIENTS:** 

Civil Engineering and Development Department

PREPARED BY:

Lam Geotechnics Limited

11/F Centre Point 181-185 Gloucester Road, Wanchai, H.K.

Telephone: (852) 2882-3939
Facsimile: (852) 2882-3331
E-mail: info@lamenviro.com
Website: http://www.lamenviro.com

**CERTIFIED BY:** 

Raymond Dai

**Environmental Team Leader** 

DATE:

9 July 2015



Ref.: AACWBIECEM00\_0\_6894L.15

14 July 2015

By Post and Fax (2691 2649)

AECOM Asia Company Limited 11/F Tower 2 Grand Central Plaza 138 Shatin Rural Committee Road Shatin New Territories Hong Kong

Attention: Mr. Conrad Ng

Dear Mr. Ng,

Re: Contract No. HK/2011/07

Wan Chai Development Phase II - Central-Wan Chai Bypass Sampling, Field Measurement and Testing Works (Stage 2)

Monthly Environmental Monitoring and Audit Report (June 2015) for EP-376/2009

Reference is made to the Environmental Team's submission of the captioned Monthly Environmental Monitoring and Audit (EM&A) Report for June 2015 received by e-mail on 9 July 2015 for our review and comment.

Please be informed that we have no adverse comment on the captioned submission. We write to verify the captioned submission in accordance with Condition 4.6 in the captioned Environmental Permit.

Thank you very much for your kind attention and please do not hesitate to contact the undersigned should you have any queries.

Yours sincerely,

David Yeung

Independent Environmental Checker

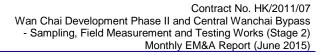
c.c. CEDD Attn: Mr. Jason Cheung by fax: 2577 5040
Lam Attn: Mr. Raymond Dai by fax: 2882 3331
AECOM Attn: Mr. Francis Leong/ Stephen Lai by fax: 2691 2649

Q:\Projects\AACWBIECEM00\Corr\AACWBIECEM00\_0\_6894L.15.docx



## **TABLE OF CONTENTS**

EXE	CUTIVE	SUMMARY	3
1	INTR	DDUCTION	5
	1.1 1.2	Scope of the ReportStructure of the Report	
2	PROJ	ECT BACKGROUND	7
	2.1 2.2 2.3	Background Scope of the Project and Site Description Project Organization and Contact Personnel	7
3	STAT	US OF REGULATORY COMPLIANCE	10
	3.1	Status of Environmental Licensing and Permitting under the Project	10
4	MON	TORING REQUIREMENTS	12
	4.1 4.2	Noise MonitoringAir Quality Monitoring	
5	MON	TORING RESULTS	15
	5.1 5.2 5.3	Noise Monitoring Results	15
6	COM	PLIANCE AUDIT	18
	6.1 6.2 6.3 6.4	Noise MonitoringAir Quality MonitoringReview of the Reasons for and the Implications of Non-complianceSummary of action taken in the event of and follow-up on non-compliance	18 18
7	CUMI	JLATIVE CONSTRUCTION IMPACTS DUE TO THE CONCURRENT PROJECTS	19
8	ENVI	RONMENTAL SITE AUDIT	20
9	COM	PLAINTS, NOTIFICATION OF SUMMONS AND PROSECUTION	21
10	CON	CLUSION	22





## **LIST OF TABLES**

Table 2.1	Schedule 2 Designated Projects under this Project
<u>Table 2.2</u>	Contact Details of Key Personnel
<u>Table 3.1</u>	Summary of the current status on licences and/or permits on environmental
	protection pertinent to the Project
Table 3.2	Cumulative Summary of Valid Licences and Permits under Contract no. HK/2012/08
Table 3.3	Summary of submission status under FEP-01/376/2009 Condition
Table 4.1	Continuous Noise Monitoring Stations
Table 4.2	Air Quality Monitoring Stations
Table 5.1	Continuous Noise Monitoring Stations for Contract no. HK/2012/08
Table 5.2	Air Quality Monitoring Station for Contract no. HK/2012/08
Table 5.3	Details of Waste Disposal for Contract no. HK/2012/08
Table 8.1	Summary of Environmental Inspections for Contract no. HK/2012/08
Table 9.1	Cumulative Statistics on Complaints
Table 9.2	Cumulative Statistics on Successful Prosecutions
Table 10.1	Summary of Key Construction Activities of Individual Contract(s) to be
	commenced in Coming Reporting Month

## LIST OF FIGURES

Figure 2.1	Project Layout
Figure 2.2	Project Organization Chart
Figure 4.1	Locations of Environmental Monitoring Stations

#### LIST OF APPENDICES

Appendix 3.1	Environmental Mitigation Implementation Schedule
Appendix 4.1	Action and Limit Level
Appendix 4.2	Copies of Calibration Certificates
Appendix 5.1	Monitoring Schedule for Reporting Month and Coming month
Appendix 5.2	Continuous Noise Monitoring Results and Graphical Presentations
Appendix 5.3	Air Quality Monitoring Results and Graphical Presentations
Appendix 6.1	Event Action Plans
Appendix 6.2	Notification of Exceedance
Appendix 9.1	Complaint Log
Appendix 10.1	Construction Programme of Individual Contracts



## EXECUTIVE SUMMARY

- i. This is the Environmental Monitoring and Audit (EM&A) Monthly Report June 2015 specific for Environmental Permit no. EP-376/2009 and Further Environmental Permit no. FEP-01/376/2009. The EM&A report is prepared by the Environmental Team (ET) employed under Contract No. HK/2011/07 Wan Chai Development Phase II and Central Wanchai Bypass Sampling, Field Measurement and Testing Works (Stage 2). This report presents the environmental monitoring findings and information recorded during the period May 2015 to June 2015. The cut-off date of reporting is at 27th of each reporting month.
- ii. In the reporting month, the principal work activities of the contract are included as follows:
   Contract no. HK/2012/08 Wan Chai Development Phase II Central- Wan Chai Bypass at Wan Chai West
  - Utilities
  - Excavation

#### **Noise Monitoring**

- iii. Continuous noise monitoring was conducted at M1a Harbour Road Sports Centre.
- iv. No exceedances were recorded at M1a Harbour Road Sports Centre in the reporting month.

#### **Air Quality Monitoring**

- v. 1-hour and 24-hour Total Suspended Particulates (TSP) monitoring were conducted on every six days basis at CMA5b and CMA6a Contractor HK/2012/08 Site Office.
- vi. No exceedances were recorded in the reporting month.

#### Complaints, Notifications of Summons and Successful Prosecutions

vii. No environmental complaint was received in this reporting month.

#### Site Inspections and Audit

viii. The Environmental Team (ET) conducted weekly site inspection for Contract no. HK/2012/08 in this reporting period. The Contractors rectified major observations and recommendations made during the audit sessions. No non-conformance was identified during the site inspections.

#### Future Key Issues

ix. In the coming reporting month, the principal work activities of the contract is anticipated as follows:



## <u>Contract no. HK/2012/08 – Wan Chai Development Phase II – Central- Wan Chai Bypass at Wan Chai West</u>

- Utilities
- Excavation



## 1 INTRODUCTION

#### 1.1 Scope of the Report

- 1.1.1. Lam Geotechnics Limited (LGL) has been appointed take up the role as the Environmental Team (ET) under Environmental Permit no. EP-376/2009 and Further Environmental Permit no. FEP-01/376/2009 to implement the Environmental Monitoring and Audit (EM&A) programme as stipulated in the EM&A Manual of the approved Environmental Impact Assessment (EIA) Report for Wan Chai Development Phase II and Central-Wan Chai Bypass (Register No.: AEIAR-458/2008).
- 1.1.2. This report documents the finding of EM&A works for Environmental Permit (EP) no. EP-376/2009 and Further Environmental Permit no. FEP-01/376/2009, during the period May 2015 to June 2015. The cut-off date of reporting is the 27<sup>th</sup> of each reporting month.

#### 1.2 Structure of the Report

- **Section 1** *Introduction* details the scope and structure of the report.
- **Section 2** *Project Background* summarizes background and scope of the project, site description, project organization and contact details of key personnel during the reporting period.
- Section 3 Status of Regulatory Compliance summarizes the status of valid Environmental Permits / Licenses during the reporting period.
- **Section 4** *Monitoring Requirements* summarizes all monitoring parameters, monitoring methodology and equipment, monitoring locations, monitoring frequency, criteria and respective event and action plan and monitoring programmes.
- **Section 5** *Monitoring Results* summarizes the monitoring results obtained in the reporting period.
- **Section 6 Compliance Audit** summarizes the auditing of monitoring results, all exceedances environmental parameters.
- Section 7 Cumulative Construction Impact due to the Concurrent Projects summarizes the relevant cumulative construction impact due to the concurrent activities of the concurrent Projects.



**Section 8** Environmental Site Audit — summarizes the findings of weekly site inspections undertaken within the reporting period, with a review of any relevant follow-up actions within the reporting period.

Section 9 Complaints, Notification of summons and Prosecution – summarizes the cumulative statistics on complaints, notification of summons and prosecution

Section 10 Conclusion

#### 2 PROJECT BACKGROUND

#### 2.1 Background

2.1.1 Wan Chai Development phase II and Central-Wan Chai Bypass (hereafter called "the Project") are Designated Project (DP) under the Environmental Impact Assessment Ordinance (Cap. 499) (EIAO). The Environmental Impact Assessment (EIA) Report for Wan Chai Development phase II and Central-Wan Chai Bypass (Register No.: AEIAR-125/2008) has been approved on 11 December 2008.

#### 2.2 Scope of the Project and Site Description

- 2.2.1. The design and construction of Wan Chai Development Phase II and Central Wanchai Bypass involves the construction and operation of primary and district distributor roads that is shown at *Figure 2.1*.
- 2.2.2. The key purpose of the study area encompasses the Wan Chai harbourfront area. The area starts at the boundary of Central Reclamation Phase III (CRIII) at the west and connects to the existing Hung Hing Road at the east. The scope of the project includes:
  - A dual 2-lane primary distributor road, Road P2, approximately 0.6km in length; and
  - Other new primary and district distributor roads connecting to the slip roads of the Central-Wan Chai Bypass with a total length of approximately 0.7km.
- 2.2.3. The project also contains various Schedule 2 DP that, under the EIAO, require Environmental Permits (EPs) to be granted by the DEP before they may be either constructed or operated. *Table 2.1* summarises the DP under this Project. *Figure 2.1* shows the locations of these Schedule 2 DP.

Table 2.1 Schedule 2 Designated Projects under this Project

Item	Designated Project	EIAO Reference	
DP2	Road P2 and other roads which are classified as	Schedule 2, Part I, A.1	
	primary/district distributor roads		

2.2.4. The designated project work II (DP2) was awarded to China State-Leader Joint Venture HK/2012/08 as part of the Project works by the Civil Engineering and Development Department (CEDD). The construction work under Contract no. HK/2012/08 was commenced on 13 May 2015.

#### 2.3 Project Organization and Contact Personnel

2.3.1 Civil Engineering and Development Department is the overall project controllers for the Central Reclamation Phase III Project. For the construction phase of the Project, Project Engineer, Contractor(s), Environmental Team and Independent Environmental Checker are

\_\_\_\_\_



appointed to manage and control environmental issues.

2.3.2 The proposed project organization and lines of communication with respect to environmental protection works are shown in <u>Figure 2.2.</u> Key personnel and contact particulars are summarized in *Table 2.2*:

Table 2.2 Contact Details of Key Personnel

Party	Role	Post	Name	Contact No.	Contact Fax
AECOM	Engineer's Representative for WDII	Principal Resident Engineer	Mr. Frankie Fan	2587 1778	2587 1877
	Engineer's Representative for CWB	Principal Resident Engineer	Mr. Peter Poon	3922 3388	3912 3010
China State- Leader JV	Contractor under Contract	Project Director	C. N. LAI	9106 5806	2877 1522
	no. HK/2012/08	Project Manager	Mr. Eddie Chung	9189 8118	
		Site Agent	Mr. Keith Tse	9037 1839	
		Environmental Officer	Mr. James Ma	9130 9549	
		Environmental Supervisor	Mr. Y. L. HO	9856 5669	
ENVIRON Hong Kong Limited	Independent Environmental Checker (IEC)	Independent Environmental Checker (IEC)	Mr. David Yeung	3465 2888	3465 2899
Lam Geotechnics Limited	Environmental Team (ET)	Environmental Team Leader (ETL)	Mr. Raymond Dai	2882 3939	2882 3331

- 2.3.3 In this reporting month, the principal work activities of the contract is included as follows:
  Contract no. HK/2012/08 Wan Chai Development Phase II Central- Wan Chai Bypass at Wan Chai West
  - Utilities
  - Excavation
- 2.3.4 In coming reporting month, the principal work activities of the contract is anticipated as follows:



## <u>Contract no. HK/2012/08 – Wan Chai Development Phase II – Central- Wan Chai Bypass at Wan Chai West</u>

- Utilities
- Excavation



#### 3 STATUS OF REGULATORY COMPLIANCE

#### 3.1 Status of Environmental Licensing and Permitting under the Project

3.1.1. A summary of the current status on licences and/or permits on environmental protection pertinent to the Project is shown in *Table 3.1*.

Table 3.1 Summary of the current status on licences and/or permits on environmental protection pertinent to the Project

Permits and/or Licences	Reference No.	Issued Date	Status
Environmental Permit	EP-376/2009	13 Nov 2009	Valid
Further Environmental Permit	FEP-01/376/2009	31 Mar 2015	Valid

3.1.2. The current status on licences and/or permits on environmental protection pertinent for contract no. HK/2012/08 under FEP-01/376/2009 showed in *Table 3.2.* and *Table 3.3* 

Table 3.2 Cumulative Summary of Valid Licences and Permits under Contract no. HK/2012/08

Permits and/or Licences	Reference No.	Issued Date	Valid Period/ Expiry Date	Status
Further Environmental Permit	FEP-01/376/2009	31 Mar 2015	N/A	Valid
Notification of Works Under APCO	355439	4 Feb 2013	N/A	Valid
Registration as a Chemical Waste Producer	5213-134-C3790-01	8 Mar 2013	N/A	Valid
Billing Account under Waste Disposal Ordinance	7016883	18 Feb 2013	18 Jul 2017	Valid
Water Discharge Licence	WT00018470-2014	6 Mar 2014	31 Mar 2019	Valid
Construction Noise Permit	GW-RS0223-15	3 Mar 2015	9 Mar 2015 to 8 Sep 2015	Valid



Table 3.3 Summary of submission status under FEP-01/376/2009 Condition

EP Condition	Submission	Date of Submission
Condition 2.9	Noise Management Plan (Rev. 0)	16 Apr 2015
Condition 2.10	Landscape Plan (Rev. 0)	21 Apr 2015

3.1.3. Implementation status of the recommended mitigation measures during this reporting month is presented in *Appendix 3.1*.



#### 4 MONITORING REQUIREMENTS

#### 4.1 Noise Monitoring

#### **NOISE MONITORING STATIONS**

4.1.1. The continuous noise monitoring station for the Project is listed and shown in *Table 4.1* and *Figure 4.1.*. *Appendix 4.1* shows the established Action/Limit Levels for the monitoring works.

Table 4.1 Continuous Noise Monitoring Stations

District	Station	Description
Wan Chai	M1a	Harbour Road Sports Centre

#### NOISE MONITORING PARAMETERS, FREQUENCY AND DURATION

- 4.1.2. The construction noise level shall be measured in terms of the A-weighted equivalent continuous sound pressure level (Leq). Leq (30 minutes) shall be used as the monitoring parameter for the time period between 0700 and 1900 hours on normal weekdays. For all other time periods, Leq (5 minutes) shall be employed for comparison with the Noise Control Ordinance (NCO) criteria. Supplementary information for data auditing, statistical results such as L10 and L90 shall also be obtained for reference.
- 4.1.3. Noise monitoring shall be carried out at all the designated monitoring stations. The monitoring frequency shall depend on the scale of the construction activities. The following is an initial guide on the regular monitoring frequency for each station on a weekly basis when noise generating activities are underway:
  - One set of measurements between 0700 and 1900 hours on normal weekdays.

#### MONITORING EQUIPMENT

- 4.1.4. As referred to in the Technical Memorandum ™ issued under the NCO, sound level meters in compliance with the International Electrotechnical Commission Publications 651: 1979 (Type 1) and 804: 1985 (Type 1) specifications shall be used for carrying out the noise monitoring. Immediately prior to and following each noise measurement the accuracy of the sound level meter shall be checked using an acoustic calibrator generating a known sound pressure level at a known frequency. Measurements may be accepted as valid only if the calibration level from before and after the noise measurement agrees to within 1.0 dB.
- 4.1.5. Noise measurements shall not be made in fog, rain, wind with a steady speed exceeding 5 m/s or wind with gusts exceeding 10 m/s. The wind speed shall be checked with a portable wind speed meter capable of measuring the wind speed in m/s.

\_\_\_\_\_



#### 4.2 Air Quality Monitoring

#### AIR QUALITY MONITORING STATIONS

4.2.1. The air quality monitoring stations for the Project are listed and shown in *Table 4.2* and *Figure*4.1. Appendix 4.1 shows the established Action/Limit Levels for the monitoring works.

Table 4.2 Air Quality Monitoring Stations

Station ID	Description
CMA5b	Pedestrian Plaza
CMA6a	WDII PRE Site Office

#### AIR QUALITY MONITORING PARAMETERS, FREQUENCY AND DURATION

- 4.2.2. One-hour and 24-hour TSP levels should be measured to indicate the impacts of construction dust on air quality. The 24-hour TSP levels shall be measured by following the standard high volume sampling method as set out in the Title 40 of the Code of Federal Regulations, Chapter 1 (Part 50), Appendix B.
- 4.2.3. All relevant data including temperature, pressure, weather conditions, elapsed-time meter reading for the start and stop of the sampler, identification and weight of the filter paper, and any other local atmospheric factors affecting or affected by site conditions, etc., shall be recorded down in detail.
- 4.2.4. For regular impact monitoring, the sampling frequency of at least once in every six-days, shall be strictly observed at all the monitoring stations for 24-hour TSP monitoring. For 1-hour TSP monitoring, the sampling frequency of at least three times in every six-days should be undertaken when the highest dust impact occurs.

## SAMPLING PROCEDURE AND MONITORING EQUIPMENT

- 4.2.5. High volume samplers (HVSs) in compliance with the following specifications shall be used for carrying out the 1-hour and 24-hour TSP monitoring:
  - 0.6 1.7 m³ per minute adjustable flow range;
  - Equipped with a timing / control device with +/- 5 minutes accuracy for 24 hours operation;
  - Installed with elapsed-time meter with +/- 2 minutes accuracy for 24 hours operation;
  - Capable of providing a minimum exposed area of 406 cm2;
  - Flow control accuracy: +/- 2.5% deviation over 24-hour sampling period;
  - Equipped with a shelter to protect the filter and sampler;
  - Incorporated with an electronic mass flow rate controller or other equivalent devices;
  - Equipped with a flow recorder for continuous monitoring;





- Provided with a peaked roof inlet;
- Incorporated with a manometer;
- Able to hold and seal the filter paper to the sampler housing at horizontal position;
- · Easily changeable filter; and
- Capable of operating continuously for a 24-hour period.
- 4.2.6. Initial calibration of dust monitoring equipment shall be conducted upon installation and thereafter at bi-monthly intervals. The transfer standard shall be traceable to the internationally recognized primary standard and be calibrated annually. The concern parties such as IEC shall properly document the calibration data for future reference. All the data should be converted into standard temperature and pressure condition.

#### LABORATORY MEASUREMENT / ANALYSIS

- 4.2.7. A clean laboratory with constant temperature and humidity control, and equipped with necessary measuring and conditioning instruments to handle the dust samples collected, shall be available for sample analysis, and equipment calibration and maintenance. The laboratory should be HOKLAS accredited.
- 4.2.8. Filter paper of size 8" x 10" shall be labelled before sampling. It shall be a clean filter paper with no pinholes, and shall be conditioned in a humidity-controlled chamber for over 24-hours and be pre-weighed before use for the sampling.
- 4.2.9. After sampling, the filter paper loaded with dust shall be kept in a clean and tightly sealed plastic bag. The filter paper shall then be returned to the laboratory for reconditioning in the humidity controlled chamber followed by accurate weighing by an electronic balance with readout down to 0.1 mg. The balance shall be regularly calibrated against a traceable standard.
- 4.2.10. All the collected samples shall be kept in a good condition for 6 months before disposal.
- 4.2.11. Current calibration certificates of equipment are presented in *Appendix 4.2*.

#### 5 MONITORING RESULTS

- 5.0.1. The environmental monitoring will be implemented based on the division of works areas of each designated project managed under different contracts with separate FEP applied by individual contractors. Overall layout showing work areas of various contracts, latest status of work commencement and monitoring stations is shown in <a href="Figure 2.1">Figure 2.1</a> and <a href="Figure 4.1">Figure 4.1</a>. The monitoring results are presented in according to the Individual Contract(s).
- 5.0.2. In the reporting month, the concurrent contract is:
  - Contract no. HK/2012/08 Wan Chai Development Phase II Central Wan Chai Bypass at Wan Chai West.
- 5.0.3. The environment monitoring schedules for reporting month and coming month are presented in *Appendix 5.1*.

#### 5.1 Noise Monitoring Results

5.1.1 The proposed division of noise monitoring stations is summarized in *Table 5.1* below.

Table 5.1 Continuous Noise Monitoring Stations for Contract no. HK/2012/08

Location ID	District	Description
M1a	Wan Chai	Harbour Road Sports Centre

Remarks: Continuous noise monitoring results and graphical presentation for ACL3 during restricted hours and night time period are for information only.

- 5.1.2 No exceedances were recorded at M1a Harbour Road Sports Centre in the reporting month.
- 5.1.3 Continuous noise monitoring results measured in this reporting period are reviewed and summarized. Details of continuous noise monitoring results and graphical presentation can be referred to *Appendix 5.2*.

#### 5.2 Air Quality Monitoring Results

5.2.1 The proposed division of air quality monitoring stations are summarized in *Table 5.2* below.

Table 5.2 Air Quality Monitoring Station for Contract no. HK/2012/08

Station	Description
CMA5b	Pedestrian Plaza
CMA6a	WDII PRE Site Office

5.2.2 No exceedances were recorded in the reporting month.



Contract No. HK/2011/07 Wan Chai Development Phase II and Central Wanchai Bypass - Sampling, Field Measurement and Testing Works (Stage 2) Monthly EM&A Report (June 2015)

5.2.3 The air quality monitoring results measured in this reporting period are reviewed and summarized. Details of air quality monitoring results and graphical presentation can be referred in *Appendix 5.3*.

## 5.3 WASTE MONITORING RESULTS

5.3.1 Inert and non-inert C&D wastes were disposed in this reporting month. Details of the waste flow table are summarized in *Table 5.3*.

Table 5.3 Details of Waste Disposal for Contract no. HK/2012/08

Waste Type	Quantity this month	Cumulative Quantity- to-Date	Disposal / Dumping Grounds
Inert C&D materials disposed, m3	NIL	NIL	NIL
Inert C&D materials recycled, m3	NIL	NIL	NIL
Non-inert C&D materials disposed, m3	NIL	NIL	NIL
Non-inert C&D materials recycled, m3	NIL	NIL	NIL
Chemical waste disposed, kg	NIL	NIL	NIL



#### 6 COMPLIANCE AUDIT

6.0.1. The Event Action Plan for construction noise and air quality are presented in *Appendix 6.1*.

#### 6.1 Noise Monitoring

6.1.1. No exceedance was recorded in this reporting month.

#### 6.2 Air Quality Monitoring

6.2.1. No exceedances were recorded in the reporting month.

#### 6.3 Review of the Reasons for and the Implications of Non-compliance

6.3.1 There was no non-compliance from the site audits in the reporting period. The observations and recommendations made in each individual site audit session were presented in Section 8.

#### 6.4 Summary of action taken in the event of and follow-up on non-compliance

6.4.1 There was no particular action taken since no non-compliance was recorded from the site audits in the reporting period.



#### 7 CUMULATIVE CONSTRUCTION IMPACT DUE TO THE CONCURRENT PROJECTS

- 7.0.1. According to the Condition 3.4 of the EP-376/2009, this section addresses the relevant cumulative construction impact due to the concurrent activities of the current projects including the Central Reclamation Phase III (CRIII), Wan Chai Development Phase II (WDII), Central-WanChai Bypass (CWB), Island Eastern Corridor Link projects (IECL) and Wan Chai Development Phase II Central Wan Chai Bypass at Wan Chai East (CWB Tunnel).
- 7.0.2. According to the Final EM&A report of Central Reclamation Phase III (CRIII) for Contract HK 12/02, the major construction activities were completed by end of January 2014 and no construction activities were undertaken thereafter and the water quality monitoring was completed in October 2011. As such, it is considered that there were no cumulative construction impact due to the concurrent activities of the current projects with the Central Reclamation Phase III (CRIII) undertaken by contractor HK12/02 in the reporting month.
- 7.0.3. According to the construction programme of Central-Wanchai Bypass at Wanchai West at the Central Reclamation Phase III area, removal of L-shape wall, installation of caisson seawall and ELS works were performed in June 2015 reporting month. As no project related exceedance were recorded during the reporting period, cumulative construction impact due to the concurrent activities of the current projects with the Central Reclamation Phase III (CRIII) was considered as insignificant.
- 7.0.4. According to the construction programme of Wan Chai Development Phase II, Central-Wan Chai Bypass and Island Eastern Corridor Link projects, the major construction activities under Wan Chai Development Phase II were tunnel works and ELS works at Wan Chai East and temporary reclamation, D-wall construction and ELS works at Wan Chai West. The major construction activities under Central-Wan Chai Bypass and Island Eastern Corridor Link Projects were bridge construction and road works at Central Interchange, land based bored pilling works and ELS works at Victoria Park, D- wall construction and ELS works at TS3, IEC demolition and tunnel works at North Point area in the reporting month.
- 7.0.5. No significant air impact from construction activities was anticipated in the reporting month. Besides, no project related exceedance was recorded during the water, air and noise environmental monitoring events in the reporting month. Thus, it is evaluated that the cumulative construction impact from the concurrent projects including Central Reclamation Phase III (CRIII), Wan Chai Development Phase II (WDII), Central-WanChai Bypass (CWB), Island Eastern Corridor Link projects (IECL) was insignificant.



## 8 ENVIRONMENTAL SITE AUDIT

8.0.1. Four site inspections for Contract no. HK/2012/08 were carried out in the reporting month on 2,9, 16 and 23 June 2015. The results of inspection and outcome are summarized in *Table 8.1.* 

Table 8.1 Summary of Environmental Inspections for Contract no. HK/2012/08

Item	Date	Observations	Action taken by Contractor	Outcome	
150602_01	2-Jun-15	Top and three sides of the grouting station at Zone D shall be covered properly	Top and three sides of the grouting station has improved and no effect on causing dust impact.	Completion as observed on 9 June 2015	
150602_02	2-Jun-15	Floating refuses shall be collected at regular intervals.	Floating refuses has cleaned.	Completion as observed on 9 June 2015	
150609_01	9-Jun-15	Cement bags shall be covered on site.	Cement bags were covered by impermeable sheet.	Completion as observed on 16 June 2015	
150609_02	9-Jun-15	Drip tray shall be provided for oil container at MVB area.	Drip tray is provided for oil container at MVB area	Completion as observed on 16 June 2015	
150609_03	9-Jun-15	Chemical waste shall be properly handle and stored in chemical storage at MVB area.	Chemical waste has cleared at MVB area.	Completion as observed on 16 June 2015	
150616_01	16-Jun-15	Drip tray shall be provided for oil containers at Portion 1B.	Drip tray has been provided for oil container at Portion 1B.	Completion as observed on 23 June 2015	
150616_02	16-Jun-15	Floating refuses shall be collected at HKCEC2W area.	Floating refuses has cleaned.	Completion as observed on 23 June 2015	
150623_01	23-Jun-15	Breaker shall be covered with acoustic material while operating next to Hong Kong Convention and Exhibition Center.	Breaker were covered with acoustic material on site.	Completion as observed on 30 June 2015	

## 9 COMPLAINTS, NOTIFICATION OF SUMMONS AND PROSECUTION

- 9.0.1. No environmental complaint was received in the reporting period.
- 9.0.2. The details of cumulative complaint log and updated summary of complaints are presented in <u>Appendix 9.1</u>
- 9.0.3. Cumulative statistic on complaints and successful prosecutions are summarized in *Table 9.1* and *Table 9.2* respectively.

Table 9.1 Cumulative Statistics on Complaints

Reporting Period	No. of Complaints
Commencement works (May 2015)	0
June 2015	0
Total	0

Table 9.2 Cumulative Statistics on Successful Prosecutions

Environmental Parameters	Cumulative No. Brought Forward	No. of Successful Prosecutions this month (Offence Date)	Cumulative No. Project-to-Date
Air	0	0	0
Noise	0	0	0
Water	0	0	0
Waste	0	0	0
Total	0	0	0

#### 10 CONCLUSION

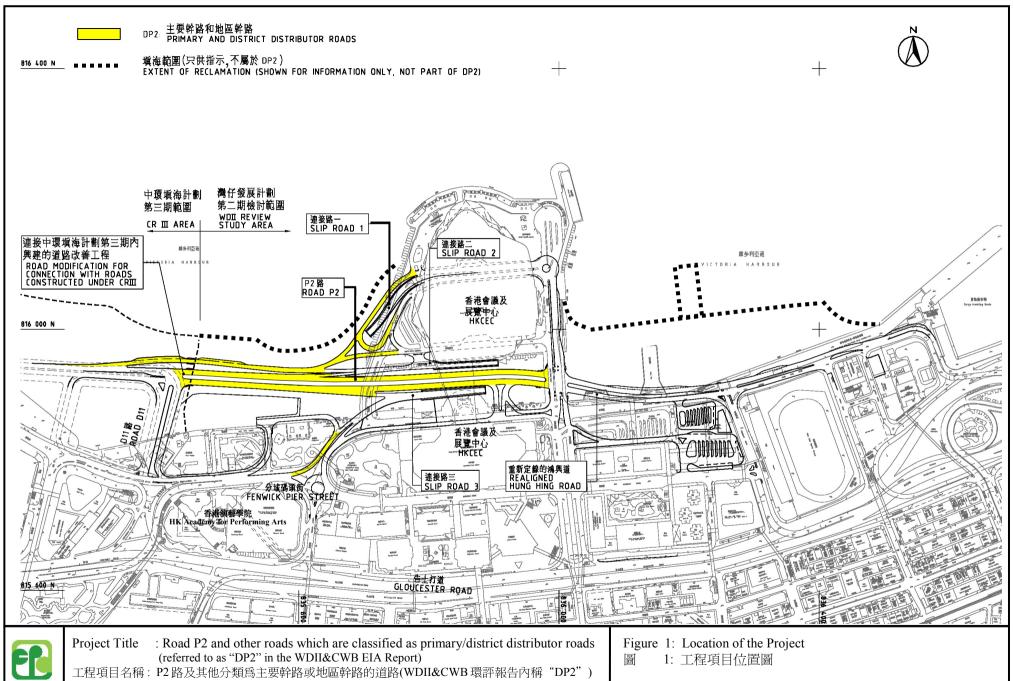
- 10.0.1. The EM&A programme was carried out in accordance with the EM&A Manual requirements, minor alterations to the programme proposed were made in response to changing circumstances.
- 10.0.2. The scheduled construction activities and the recommended mitigation measures for the coming month are listed in *Table 10.1*. The construction programmes of individual contracts are provided in *Appendix 10.1*.

Table 10.1 Summary of Key Construction Activities of Individual Contract(s) to be commenced in Coming Reporting Month

Contract No.	Key Construction Works	Recommended Mitigation Measures
HK/2012/08	<ul><li>Utilities</li><li>Excavation</li></ul>	<ul> <li>Dust control during dust generating works;</li> <li>Implementation of proper noise pollution control; and</li> <li>Provision of protection to ensure no runoff out of site area or direct discharge into public drainage system</li> </ul>

Figure 2.1

Project Layout

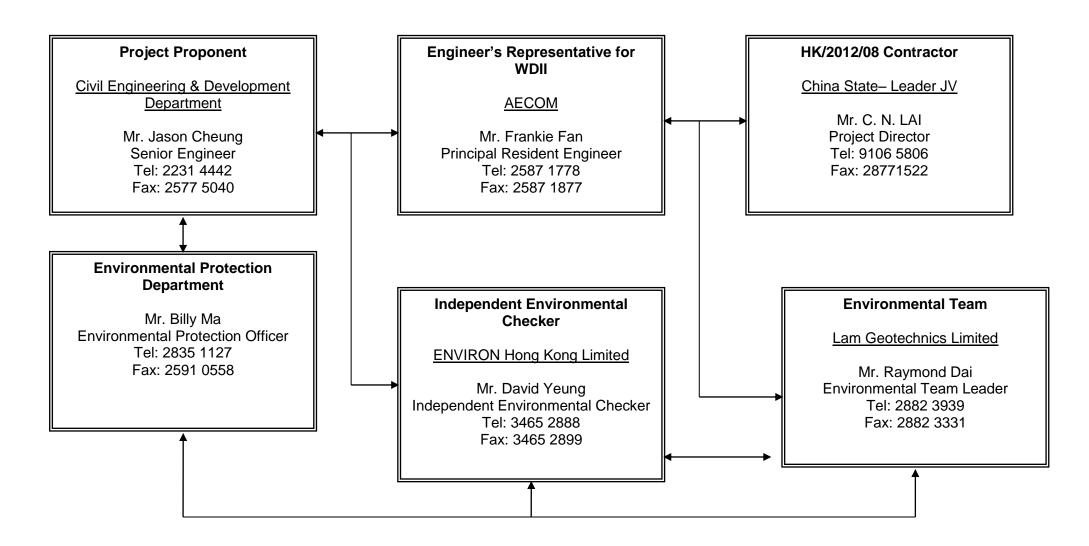


Environmental Permit No.: EP-376/2009 環境許可證編號 : EP-376/2009 (This figure was prepared based on Figure 1.2b of the WDII&CWB EIA report (Register No.: AEIAR-125/2008)) (本圖是根據 WDII&CWB 環評報告(登記冊編號 AEIAR-125/2008) 圖 1.2b 編制)

## Figure 2.2

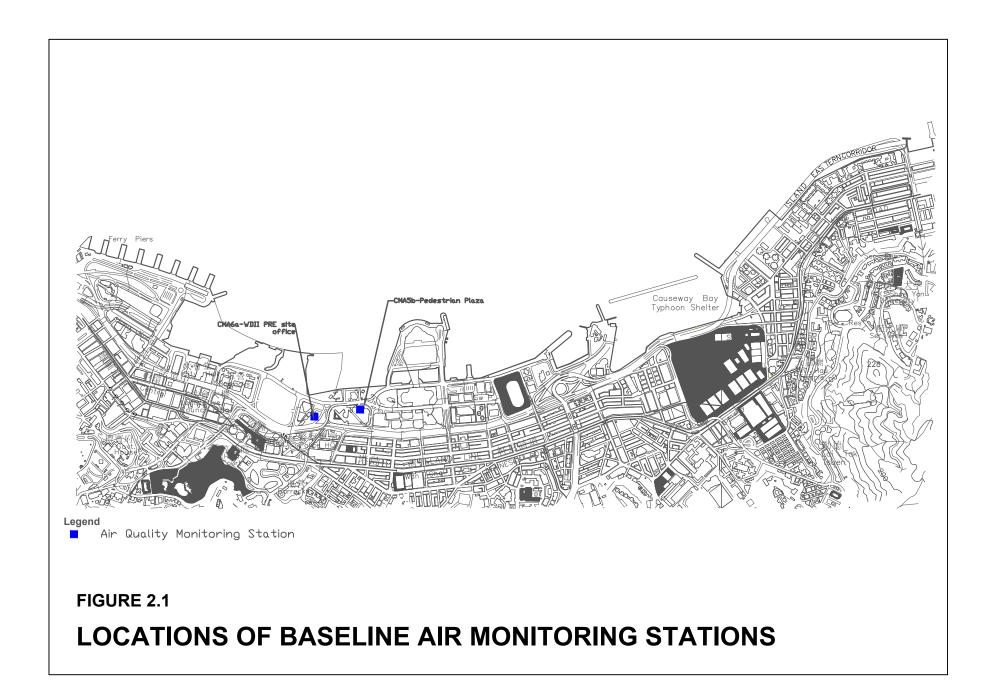
**Project Organization Chart** 

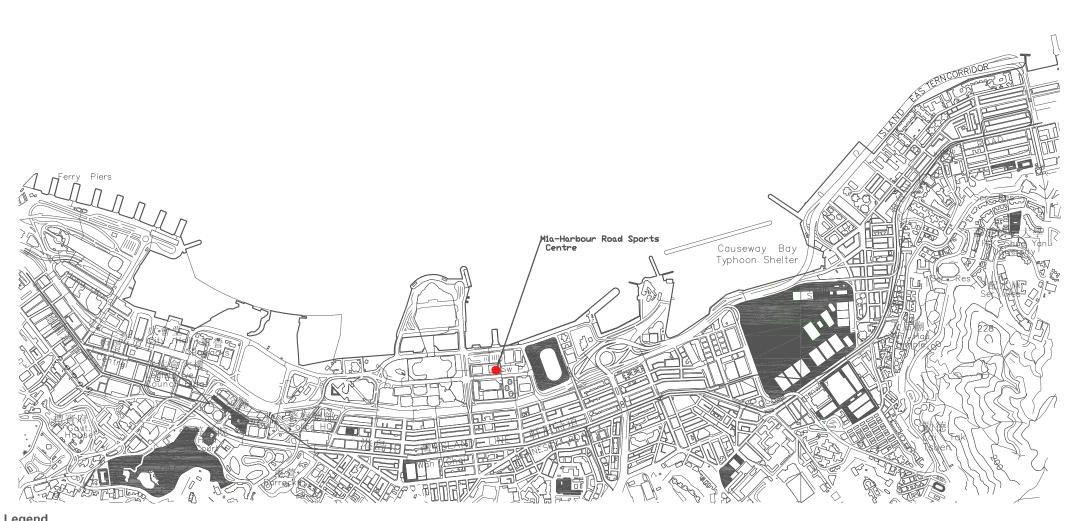
## **Project Organization Chart**



## Figure 4.1

Locations of Monitoring Stations





Noise Monitoring Station

## FIGURE 3.1

## LOCATIONS OF BASELINE NOISE MONITORING STATION

## Appendix 3.1

**Environmental Mitigation Implementation Schedule** 

## Appendix A

**Table A13.1 Implementation Schedule for Air Quality Control** 

**Table A13.2 Implementation Schedule for Noise Control** 

**Table A13.3 Implementation Schedule for Water Quality Control** 

**Table A13.4 Implementation Schedule for Waste Management** 

**Table A13.7 Implementation Schedule for Landscape and Visual** 

## IMPLEMENTATION SCHEDULE OF THE PROPOSED MITIGATION MEASURES

**Table A13.1 Implementation Schedule for Air Quality Control** 

EIA Ref	Environmental Protection Measures / Mitigation Measures	Location / Timing	Implementation Agent	Implementation stage				Relevant Legislation
				Des	C	О	Dec	and Guidelines
Constructio	n Phase							
For the Who	ole Project							
S3.6.5	Four times a day watering of the work site with active operations.	Work site / during construction	Contractor		1			EIAO-TM
S3.8.1	Implementation of dust suppression measures stipulated in Air Pollution Control (Construction Dust) Regulation. The following mitigation measures, good site practices and a comprehensive dust monitoring and audit programme are recommended to minimise cumulative dust impacts.  Strictly limit the truck speed on site to below 10 km per hour and water spraying to keep the haul roads in wet condition;  Watering during excavation and material handling;  Provision of vehicle wheel and body washing facilities at the exit points of the site, combined with cleaning of public roads where necessary; and  Tarpaulin covering of all dusty vehicle loads transported to, from and between site locations.	Work site / during construction	Contractor		<b>V</b>			

Des - Design, C - Construction, O - Operation, and Dec - Decommissioning

**Table A13.2 Implementation Schedule for Noise Control** 

EIA Ref	Environmental Protection Measures / Mitigation Measures	Location / Timing	Implementation Agent	Implementation stage				Relevant Legislation
				Des	C	О	Dec	and Guidelines
Constructio	n Phase		L			<u> </u>		
For the Who	ole Project							
S4.9.4	Good Site Practice:  Only well-maintained plant shall be operated on-site and plant shall be serviced regularly during the construction program.  Silencers or mufflers on construction equipment shall be utilized and shall be properly maintained during the construction program.  Mobile plant, if any, shall be sited as far away from NSRs as possible.  Machines and plant (such as trucks) that may be in intermittent use shall be shut down between works periods or shall be throttled down to a minimum.  Plant known to emit noise strongly in one direction shall, wherever possible, be orientated so that the noise is directed away from the nearby NSRs.  Material stockpiles and other structures shall be effectively utilized, wherever practicable, in screening noise from onsite construction activities.	Work site / during construction	Contractor		<b>V</b>			EIAO-TM, NCO
S4.8.3 – S4.8.4	Use of quiet powered mechanical equipment, movable noise barrier and temporary noise barrier for the	Work site / during construction	Contractor		V			EIAO-TM, NCO
	following tasks:  Temporary road diversion Resurfacing At-grade roadwork							

<sup>•</sup> Des - Design, C - Construction, O – Operation, and Dec – Decommissioning

**Table A13.3 Implementation Schedule for Water Quality Control** 

	installed in order to minimise the sediment loading of the effluent prior to discharge;  All temporary and permanent drainage pipes and culverts provided to facilitate runoff discharge shall be adequately designed for the controlled release of storm flows. All sediment control measures shall be regularly inspected and maintained to ensure proper and efficient operation at all times and particularly following rain storms.  The temporarily diverted drainage shall be reinstated to its original condition when the construction work is finished or the temporary diversion is no longer required.  All fuel tanks and store areas shall be provided with locks and be sited on sealed areas, within bunds of a capacity equal to 110% of the storage capacity.  Minimum distances of 100 m shall be maintained between the storm water discharges and the existing or planned WSD flushing water intakes during construction phase.				
S5.8	Sewage from Construction Work Force Construction work force sewage discharges on site shall be connected to the existing trunk sewer or sewage treatment facilities. The construction sewage shall be handled by portable chemical toilets prior to the commission of the on-site sewer system. Appropriate numbers of portable toilets shall be provided by a licensed contractor to serve the large number of construction workers over the construction site. The Contractor shall also be responsible for waste disposal and maintenance practices.	Work site / during construction	Contractor	V	ProPECC PN 1/94; WPCO (TM-DSS)

<u>EP-376/2009</u> EM&A Manual

S5.8	Floating Debris and Refuse	Work site and	Contractor			WPCO
	Collection and removal of floating refuse shall	adjacent water /				
	be performed at regular intervals on a daily	During the				
	basis. The contractor shall be responsible for	construction period.				
	keeping the water within the site boundary and					
	the neighbouring water free from rubbish.					
S5.8	Storm Water Discharges	Work site and	Contractor	 		WPCO
	Minimum distances of 100 m shall be	adjacent water				
	maintained between the existing or planned	/ During the design				
	stormwater discharges and the existing or	and construction				
	planned WSD flushing water intakes.	period.				

• Des - Design, C - Construction, O – Operation, and Dec – Decommissioning

**Table A13.4 Implementation Schedule for Waste Management** 

EIA Ref	<b>Environmental Protection Measures /</b>	<b>Location / Timing</b>	Implementation	Imp	lement	tation	stage	Relevant Legislation
	Mitigation Measures		Agent	Des	C	О	Dec	and Guidelines
Construction	on Phase	<u>l</u>	<u>l</u>		1			<u> </u>
For the Who	ole Project							
S6.7.7	Good Site Practices  Recommendations for good site practices during the construction activities include:  nomination of an approved person, such as a site manager, to be responsible for good site practices, arrangements for collection and effective disposal to an appropriate facility, of all wastes generated at the site;  training of site personnel in proper waste management and chemical waste handling procedures;  provision of sufficient waste disposal points and regular collection for disposal;  appropriate measures to minimise windblown litter and dust during transportation of waste by either covering trucks or by transporting wastes in enclosed containers;  regular cleaning and maintenance programme for drainage systems, sumps and oil interceptors; and  a recording system for the amount of wastes generated, recycled and disposed of (including the disposal sites).	Work site / During planning and design stage, and construction stage	Contractor		<b>V</b>			
S.6.7.8	Waste Reduction Measures Recommendations to achieve waste reduction include:  • Sort C&D waste from demolition of the existing waterfront structures to recover	Work site / During planning and design stage, and construction stage	Contractor	V	V			

	<ul> <li>recyclable portions such as metals.</li> <li>Segregation and storage of different types of waste in different containers, skips or stockpiles to enhance reuse or recycling of materials and their proper disposal.</li> <li>Encourage collection of aluminium cans, PET bottles and paper by providing separate labelled bins to enable these wastes to be segregated from other general refuse generated by the work force.</li> <li>Any unused chemicals or those with remaining functional capacity shall be recycled.</li> <li>Use of reusable non-timber formwork, such as in casting the tunnel box sections, to reduce the amount of C&amp;D material.</li> <li>Proper storage and site practices to minimise the potential for damage or contamination of construction materials.</li> <li>Plan and stock construction materials carefully to minimise amount of waste generated and avoid unnecessary generation of waste.</li> </ul>					
S6.7.10	General Refuse General refuse shall be stored in enclosed bins or compaction units separate from C&D material. A licensed waste collector shall be employed by the contractor to remove general refuse from the site, separately from C&D material.  A collection area shall be provided where wastes can be stored and loaded prior to removal from site. An enclosed and covered area is recommended to reduce the occurrence of 'wind	Work site / During the construction period	Contractor	<b>V</b>	Public Health and Municipal Services Ordinance (Cap. 13	

S6.7.11	Chemical Wastes After use, chemical wastes (for example, cleaning fluids, solvents, lubrication oil and fuel) shall be handled according to the Code of Practice on the Packaging, Labelling and Storage of Chemical Wastes. Spent chemicals shall be collected by a licensed collector for disposal at the CWTF or other licensed facility in accordance with the Waste Disposal (Chemical Waste) (General) Regulation.	Work site / During the construction period	Contractor	V	Waste Disposal (Chemical Waste) (General) Regulation Code of Practice on the Packaging, Labelling and Storage of Chemical Wastes
S6.7.12 – S6.7.13	Construction and Demolition Material C&D material shall be sorted on-site into inert C&D material (that is, public fill) and C&D waste. All the suitable inert C&D material shall be broken down to 250 mm in size for reuse as public fill in the WDII reclamation. C&D waste, such as wood, glass, plastic, steel and other metals shall be reused or recycled and, as a last resort, disposed of to landfill. A suitable area shall be designated to facilitate the sorting process and a temporary stockpiling area will be required for the separated materials.	Work site / During the construction period	Contractor and Independent Environmental Checker	<b>V</b>	DEVB TCW No.6/2010; ETWB TCW No. 33/2002; ETWB TCW No. 19/2005
	In order to monitor the disposal of public fill and C&D waste at public fill reception facilities and landfills, respectively, and to control fly tipping, a trip-ticket system shall be included as one of the contractual requirements and implemented by the Environmental Team undertaking the environmental monitoring and audit work.  An Independent Environment Checker shall be responsible for auditing the results of the system.				
S6.7.14	Bentonite Slurry The disposal of residual used bentonite slurry shall follow the good practice guidelines stated	Work site / During the construction period	Contractor	V	ProPECC PN 1/94

EP-376/2009 EM&A Manual in ProPECC PN 1/94 "Construction Site Drainage" and listed as follows: If the disposal of a certain residual quantity cannot be avoided, the used slurry may be disposed of at the marine spoil grounds subject to obtaining a marine dumping licence from EPD on a case-by-case basis. If the used bentonite slurry is intended to be disposed of through the public drainage system, it shall be treated to the respective effluent standards applicable to foul sewers, storm drains or the receiving waters as set out in the Technical Memorandum of Standards for Effluents Discharged into Drainage and Sewerage Systems, Inland and Coastal Waters. If the used bentonite slurry is intended to be disposed to public fill reception facilities, it will be mixed with dry soil on site before disposal.

• Des - Design, C - Construction, O – Operation, and Dec – Decommissioning

Table A13.7 Implementation Schedule for Landscape and Visual

EIA Ref	Environmental Protection Measures /	<b>Location / Timing</b>	Implementation	Imp	lemen	tation	stage	Relevant Legislation
	Mitigation Measures		Agent	Des	C	О	Dec	and Guidelines
Construction	n Phase	l	<u>l</u>	1				<u> </u>
For the Who	le Project							
Table 10.5	CM1 Topsoil, where identified, shall be stripped and stored for re-use in the construction of the soft landscape works, where practical.	Work site / During Construction Phase	Contractor	V	1			EIAO TM
Table 10.5	CM2 Existing trees to be retained on site shall be carefully protected during construction.	Work site / During Construction Phase	Contractor	V	<b>√</b>			EIAO TM
Table 10.5	CM3 Trees unavoidably affected by the works shall be transplanted where practical.	Work site / During Construction Phase	Contractor	1	<b>√</b>			EIAO TM
Table 10.5	CM4 Compensatory tree planting shall be provided to compensate for felled trees.	Work site / During Construction Phase	Contractor	1	<b>√</b>			EIAO TM
Table 10.5	CM5 Control of night-time lighting.	Work site / During Construction Phase	Contractor		√			EIAO TM
Table 10.5	CM6 Erection of decorative screen hoarding compatible with the surrounding setting.	Work site / During Construction Phase	Contractor		1			EIAO TM
For DP2 - V	VDII Major Roads (Road P2)							
Table 10.5	CM1 Topsoil, where identified, shall be stripped and stored for re-use in the construction of the soft landscape works, where practical.	Work site / During Construction Phase	Contractor	$\sqrt{}$	1			EIAO TM
Table 10.5	CM2 Existing trees to be retained on site shall be carefully protected during construction.	Work site / During Construction Phase	Contractor	V	V			EIAO TM
Table 10.5	CM3 Trees unavoidably affected by the works shall be transplanted where practical.	Work site / During Construction Phase	Contractor	1	<b>√</b>			EIAO TM
Table 10.5	CM4 Compensatory tree planting shall be provided to compensate for felled trees.	Work site / During Construction Phase	Contractor	1	<b>√</b>			EIAO TM
Table 10.5	CM5 Control of night-time lighting.	Work site / During Construction Phase	Contractor		<b>√</b>			EIAO TM
Table 10.5	CM6 Erection of decorative screen hoarding compatible with the surrounding setting.	Work site / During Construction Phase	Contractor		$\sqrt{}$			EIAO TM

Operation Pl	Operation Phase									
•	DII Major Roads (Road P2)									
Table 10.6, Figure	OM1 Aesthetic design of buildings and road- related structures,	Work site / During Design Stage and	CEDD/HyD	V	1		ETWB TCW 2/2004			
10.5.1-	including viaducts, vent buildings, subways,	Operation Phases								
10.5.5	footbridges									
Table 10.6,	and noise barriers and enclosure.  OM3 Buffer Tree and Shrub Planting to screen	Work site / During	CEDD/HyD	\ \ \	1		ETWB TCW 2/2004			
Figure	proposed roads	Design Stage and			'					
10.5.1-	and associated structures.	Operation Phases								
10.5.5 Table 10.6.	OM5 Aesthetic streetscape design.	Work site / During	CEDD/HyD	1 1	1		ETWB TCW 2/2004			
Figure		Design Stage and		'	'					
10.5.1- 10.5.5		Operation Phases								
Table 10.6,	OM6 Aesthetic design of roadside amenity areas	Work site / During	CEDD/HyD	1 1	1		ETWB TCW 2/2004			
Figure		Design Stage and			'					
10.5.1-		Operation Phases								
10.5.5										

<sup>•</sup> Des - Design, C - Construction, O – Operation, and Dec – Decommissioning

### Appendix 4.1

Action and Limit Level

### **Action and Limit Level**

### Action and Limit Level for Noise Monitoring

Time Period	Action Level	Limit Level
07:00 - 19:00 hours on normal weekdays	When one documented complaint is received.	75 dB(A)

Notes: If works are to be carried out during restricted hours, the conditions stipulated in the Construction Noise Permit (CNP) issued by the Noise Control Authority have to be followed. \*The Limit level shall be 70 dB(A) and 65 dB(A) for educational institute during normal teaching periods and school examination periods, respectively.

### Action and Limit Level for Air Monitoring

Monitoring Locations	1-hour TSP Level inµg/m3		24-hour TSP Level inµg/m		
	Action Level	Limit Level	Action Level	Limit Level	
CMA5b Pedestrian Plaza	339.7	500	209.9	260	
CMA6a WDII PRE Site Office	333.0	500	207.1	260	

### Appendix 4.2

Copies of Calibration Certificates



G/F, 9/F, 12/F, 13/F, & 20/F, Leader Centre, 37 Wong Chuk Hang Road, Aberdeen, Hong Kong. 香港黃竹坑道37號利達中心地下,9樓,12樓,13樓及20樓 E-mail: smec@cigismec.com Website: www.cigismec.com



### CERTIFICATE OF CALIBRATION

Certificate No.:

15CA0312 02-02

Page:

of

2

Item tested

Description:

Acoustical Calibrator (Class 1) B & K

Manufacturer: Type/Model No.:

4230 1411076

Serial/Equipment No.: Adaptors used:

Yes

Item submitted by

Curstomer:

Lam Geotechnics Limited

Address of Customer:

Request No.:

Date of receipt:

12-Mar-2015

Date of test:

13-Mar-2015

#### Reference equipment used in the calibration

Model:	Serial No.	Expiry Date:	Traceable to:
B&K 4180	2412857	13-May-2015	SCL
B&K 2673	2239857	10-Apr-2015	CEPREI
B&K 2610	2346941	08-Apr-2015	CEPREI
DS 360	61227	09-Apr-2015	CEPREI
34401A	US36087050	01-Dec-2015	CEPREI
8903B	GB41300350	07-Apr-2015	CEPREI
53132A	MY40003662	11-Apr-2015	CEPREI
	B&K 4180 B&K 2673 B&K 2610 DS 360 34401A 8903B	B&K 4180       2412857         B&K 2673       2239857         B&K 2610       2346941         DS 360       61227         34401A       US36087050         8903B       GB41300350	B&K 4180       2412857       13-May-2015         B&K 2673       2239857       10-Apr-2015         B&K 2610       2346941       08-Apr-2015         DS 360       61227       09-Apr-2015         34401A       US36087050       01-Dec-2015         8903B       GB41300350       07-Apr-2015

#### **Ambient conditions**

Temperature: Relative humidity:

Air pressure:

21 ± 1 °C 60 ± 10 % 1010 ± 5 hPa

#### Test specifications

- The Sound Calibrator has been calibrated in accordance with the requirements as specified in IEC 60942 1997 Annex B
  and the lab calibration procedure SMTP004-CA-156.
- 2, The calibrator was tested with its axis vertical facing downwards at the specific frequency using insert voltage technique.
- The results are rounded to the nearest 0.01 dB and 0.1 Hz and have not been corrected for variations from a reference
  pressure of 1013.25 hectoPascals as the maker's information indicates that the instrument is insensitive to pressure
  changes.

#### Test results

This is to certify that the sound calibrator conforms to the requirements of annex B of IEC 60942: 1997 for the conditions under which the test was performed. This does not imply that the sound calibrator meets IEC 60942 under any other conditions.

Details of the performed measurements are presented on page 2 of this certificate

Approved Signatory:

Date: Huang Jian Min/Feng Jun Qi

13-Mar-2015

Company Chop:

SENGINEGO COMPAND TO THE STREET OF THE STRE

Comments: The results reported in this certificate refer to the condition of the instrument on the date of calibration and carry no implication regarding the long-term stability of the instrument.

© Soils & Materials Engineering Co., Ltd.

Form No CARP156-1/Issue 1/Rev D/01/03/2007



G/F., 9/F., 12/F., 13/F. & 20/F., Leader Centre, 37 Wong Chuk Hang Road, Aberdeen, Hong Kong. 香港黃竹坑道37號利達中心地下,9樓,12樓,13樓及20樓 E-mail: smec@cigismec.com Website: www.cigismec.com

Tel: (852) 2873 6860 Fax: (852) 2555 7533



### CERTIFICATE OF CALIBRATION

(Continuation Page)

Certificate No.:

15CA0312 02-02

Page:

2

2

#### 1, Measured Sound Pressure Level

The output Sound Pressure Level in the calibrator head was measured at the setting and frequency shown using a calibrated laboratory standard microphone and insert voltage technique. The results are given in below with the estimated uncertainties.

Frequency	Output Sound Pressure	Measured Output	Estimated Expanded Uncertainty dB
Shown	Level Setting	Sound Pressure Level	
Hz	dB	dB	
1000	94.00	94.22	0.10

#### 2, Sound Pressure Level Stability - Short Term Fluctuations

The Short Term Fluctuations was determined by measuring the maximum and minimum of the fast weighted DC output of the B&K 2610 measuring amplifier over a 20 second time interval as required in the standard. The Short Term Fluctuation was found to be:

At 1000 Hz

STF = 0.002 dB

Estimated expanded uncertainty

0.005 dB

#### 3, **Actual Output Frequency**

The determination of actual output frequency was made using a B&K 4180 microphone together with a B&K 2673 preamplifier connected to a B&K 2610 measuring amplifier. The AC output of the B&K 2610 was taken to an universal counter which was used to determine the frequency averaged over 20 second of operation as required by the standard. The actual output frequency at 1 KHz was:

At 1000 Hz

Actual Frequency = 965.3 Hz

Estimated expanded uncertainty

0.1 Hz

Coverage factor k = 2.2

#### **Total Noise and Distortion** 4,

For the Total Noise and Distortion measurement, the unfiltered AC output of the B&K 2610 measuring amplifier was connected to an Agilent Type 8903 B distortion analyser. The TND result at 1 KHz was:

At 1000 Hz

TND = 0.7 %

Estimated expanded uncertainty

0.7 %

The expanded uncertainties have been calculated in accordance with the ISO Publication "Guide to the expression of uncertainty in measurement", and gives an interval estimated to have a level of confidence of 95%. A coverage factor of 2 is assumed unless explicitly stated.

Calibrated by:

End

Fung Chi Yip

Checked by:

Lam Tze Wai

Date:

13-Mar-2015

Date:

13-Mar-2015

The standard(s) and equipment used in the calibration are traceable to national or international recognised standards and are calibrated on a schedule to maintain the required accuracy level.

© Soils & Materials Engineering Co., Ltd

Form No CARP156-2/Issue 1/Rev C/01/05/2005



G/F, 9/F, 12/F, 13/F, & 20/F, Leader Centre, 37 Wong Chuk Hang Road, Aberdeen, Hong Kong. 香港 黃竹坑 道 3 7 號 利達中心地下,9 樓,1 2 樓,1 3 樓及 2 0 樓 E-mail: smec@cigismec.com Website: www.cigismec.com

Tel : (852) 2873 6860 Fax: (852) 2555 7533



### CERTIFICATE OF CALIBRATION

Certificate No.:

14CA1213 01

Page

of

Item tested

Description:

Sound Level Meter (Type 1)

Microphone **B&K** 

Manufacturer: Type/Model No.: B&K 2236

Serial/Equipment No.:

2100736

4188 2288941

Adaptors used:

Item submitted by

Customer Name:

Lam Geotechnics Limited

Address of Customer: Request No.:

13-Dec-2014

Date of receipt:

Date of test:

13-Dec-2014

Reference equipment used in the calibration

Model:

Serial No.

Expiry Date:

Traceable to:

Multi function sound calibrator

B&K 4226

2288444

20-Jun-2015

CIGISMEC

Signal generator Signal generator

DS 360 DS 360

33873 61227

09-Apr-2015 09-Apr-2015

CEPREI CEPREI

Ambient conditions

Temperature:

21 ± 1 °C

Relative humidity: Air pressure:

60 ± 5 % 1010 ± 5 hPa

Test specifications

The Sound Level Meter has been calibrated in accordance with the requirements as specified in BS 7580; Part 1: 1997 and the lab calibration procedure SMTP004-CA-152.

2. The electrical tests were performed using an electrical signal substituted for the microphone which was removed and replaced by an equivalent capacitance within a tolerance of ±20%.

The acoustic calibration was performed using an B&K 4226 sound calibrator and corrections was applied for the difference 3, between the free-field and pressure responsess of the Sound Level Meter.

### Test results

This is to certify that the Sound Level Meter conforms to BS 7580: Part 1: 1997 for the conditions under which the test was performed.

Details of the performed measurements are presented on page 2 of this certificate.

Actual Measurement data are documented on worksheets.

Approved Signatory:

Date:

15-Dec-2014

Company Chop:

Huang Jian Min/∮eng Jun Qi

Comments: The results reported in his certificate refer to the condition of the instrument on the date of calibration and carry no implication regarding the long-term stability of the instrument.

© Soils & Materials Engineering Co., Ltd.

Form No CARP152-1/Issue 1/Rev C/01/02/2007



G/F, 9/F, 12/F, 13/F. & 20/F, Leader Centre, 37 Wong Chuk Hang Road, Aberdeen, Hong Kong. 香港黃竹坑道37號利達中心地下,9樓,12樓,13樓及20樓 E-mail: smec@cigismec.com Website: www.cigismec.com

Tel (852) 2873 6860 Fax: (852) 2555 7533



### CERTIFICATE OF CALIBRATION

(Continuation Page)

Certificate No.:

14CA1213 01

Page

2

2

#### 1, Electrical Tests

The electrical tests were performed using an equivalent capacitance substituted for the microphone. The results are given in below with test status and the estimated uncertainties. The "Pass" means the result of the test is inside the tolerances stated in the test specifications. The "-" means the result of test is outside these tolerances.

Test:	Subtest:	Status:	Expanded Uncertanity (dB)	Coverage Factor
Self-generated noise	A	Pass	0.3	
	C	Pass	1.0	2.1
	Lin	Pass	2.0	2.2
Linearity range for Leq	At reference range, Step 5 dB at 4 kHz	Pass	0.3	
	Reference SPL on all other ranges	Pass	0.3	
	2 dB below upper limit of each range	Pass	0.3	
	2 dB above lower limit of each range	Pass	0.3	
Linearity range for SPL	At reference range, Step 5 dB at 4 kHz	Pass	0.3	
Frequency weightings	Α	Pass	0.3	
	C	Pass	0.3	
	Lin	Pass	0.3	
Time weightings	Single Burst Fast	Pass	0.3	
	Single Burst Slow	Pass	0.3	
Peak response	Single 100µs rectangular pulse	Pass	0.3	
R.M.S. accuracy	Crest factor of 3	Pass	0.3	
Time weighting I	Single burst 5 ms at 2000 Hz	Pass	0.3	
	Repeated at frequency of 100 Hz	Pass	0.3	
Time averaging	1 ms burst duty factor 1/103 at 4kHz	Pass	0.3	
	1 ms burst duty factor 1/104 at 4kHz	Pass	0.3	
Pulse range	Single burst 10 ms at 4 kHz	Pass	0.4	
Sound exposure level	Single burst 10 ms at 4 kHz	Pass	0.4	
Overload indication	SPL	Pass	0.3	
	Leq	Pass	0.4	

#### 2, Acoustic tests

The complete sound level meter was calibrated on the reference range using a B&K 4226 acoustic calibrator with 1000Hz and SPL 94 dB. The sensitivity of the sound level meter was adjusted. The test result at 125 Hz and 8000 Hz are given in below with test status and the estimated uncertainties.

Test:	Subtest	Status	Expanded Uncertanity (dB)	Coverage Factor
Acoustic response	Weighting A at 125 Hz	Pass	0.3	
	Weighting A at 8000 Hz	Pass	0.5	

#### 3, Response to associated sound calibrator

N/A

The expanded uncertainties have been calculated in accordance with the ISO Publication "Guide to the expression of uncertainty in measurement", and gives an interval estimated to have a level of confidence of 95%. A coverage factor of 2 is assumed unless explicitly stated.

Calibrated by:

Date:

Fung Chi Yip 13-Dec-2014 End

Checked by:

Date:

Lam Tze Wai 15-Dec-2014

The standard(s) and equipment used in the calibration are traceable to national or international recognised standards and are calibrated on a schedule to maintain the required accuracy level.

© Soils & Materials Engineering Co., Ltd.

Form No.CARP152-2/Issue 1/Rev.C/01/02/2007



### **Calibration Data for High Volume Sampler (TSP Sampler)**

Location :		CMA5b		·9·· · ·		Calbratio	on Date	-	02-Apr-15
Equipment no.		EL222				Calbratio	n Due Date	: 0	)2-Jun-15
,									
CALIBRATION OF CON	TINUOUS	FLOW RE	CORDER						
Tamanan T		000		Ambient (				000	
Temperature, T <sub>a</sub>		299		Kelvin	Pressure, P	a	1	009	mmHg
			Orifice T	ransfer Sta	andard Infor	mation			
Equipment No.		EL086		Slope, m <sub>c</sub>	1.991		Intercept, bc		-0.00041
Last Calibration Date		14-Jul-14	1		(H)	(P <sub>a</sub> / 101	3.3 x 298 /	$T_a)^{1/2}$	
Next Calibration Date		14-Jul-15	5		=	m <sub>c</sub> x	$Q_{std} + b_c$		
				Calibratio	on of TSP				
Calibration	Man	ometer Re	eading	G	l <sub>std</sub>	Continu	ious Flow		IC
Point	H (i	nches of v	vater)	(m <sup>3</sup>	/ min.)	Reco	rder, W	(W(P <sub>a</sub> /1013.	3x298/T <sub>a</sub> ) <sup>1/2</sup> /35.31)
	(up)	(down)	(difference)	X-	axis	(C	FM)	١	∕-axis
1	6.7	6.7	13.4	1.8	3311		65	6-	4.7534
2	5.3	5.3	10.6	1.6	6286		61	60	0.7686
3	4.0	4.0	8.0	1.4	4149		53	52	2.7989
4	2.5	2.5	5.0	1.1	1186		43	42	2.8369
5	1.5	1.5	3.0	0.8	3665		37	30	6.8596
By Linear Regression of `	Y on X								
	Slope, m	=	30.2	820	Inte	ercept, b =	10.	.0580	
Correlation Co	pefficient*	=	0.99	)63					
Calibration	Accepted	=	Yes/P	<del>\0</del> **					
* if Correlation Coefficien	t < 0.990,	check and	recalibration	again.					
** Delete as appropriate.									
Remarks :									
Calibrated by	L	uLu Mar				Checked	by	: 1	Derek Lo

Date

02-Apr-15

02-Apr-15

Date



## Calibration Data for High Volume Sampler (TSP Sampler)

Location :		CMA5b				Calbratio	n Date	:	02-Jun-15
Equipment no. :		EL222				Calbratio	n Due Date	:	02-Aug-15
CALIBRATION OF CON	TINUOUS	FLOW RE	CORDER						
				Ambient (	Condition				
Temperature, T <sub>a</sub>		303		Kelvin	Pressure, P	a	1	009	mmHg
			Orifice T	ransfer Sta	andard Infor	mation			
Equipment No.		EL086		Slope, m <sub>c</sub>	1.991	75	Intercept, bc		-0.00041
Last Calibration Date		14-Jul-1	1		(H)	(P <sub>a</sub> / 101	3.3 x 298 /	T <sub>a</sub> )	1/2
Next Calibration Date		14-Jul-1	5		=	$m_c x$	$Q_{std} + b_c$		
				Calibratio	on of TSP				
Calibration	Man	nometer R	eading	ď	Q <sub>std</sub>	Continu	ious Flow		IC
Point	H (i	inches of	water)	(m <sup>3</sup>	/ min.)	Reco	rder, W	(W(Pa	/1013.3x298/T <sub>a</sub> ) <sup>1/2</sup> /35.31)
	(up)	(down)	(difference)	X-	-axis	(C	FM)		Y-axis
1	6.3	6.3	12.6	1.	7639		65		64.3245
2	4.8	4.8	9.6	1.	5397		58		57.3973
3	3.6	3.6	7.2	1.3	3334		52		51.4596
4	2.3	2.3	4.6	1.	0658	,	42		41.5636
5	1.4	1.4	2.8	0.	8316		30		29.6883
By Linear Regression of	Y on X								
	Slope, m	=	36.5	046	Into	ercept, b =	1.	1799	
Correlation Co	pefficient*	=	0.99	934					
Calibration	Accepted	=	Yes/l	Ne**					
* if Correlation Coefficien	t < 0.990,	check and	recalibration	again.					
** Delete de enprenriete									
** Delete as appropriate.									
Remarks :									
									_

Checked by

Date

Derek Lo

02-Jun-15

LuLu Mar

02-Jun-15

Calibrated by

Date



# Calibration Data for High Volume Sampler (TSP Sampler)

_ocation	CMA6a					Calbrat	ion Date	: 10-Apr-15	
Equipment no.	:	EL448				Calbrat	ion Due Date	:	10-Jun-15
CALIBRATION OF CO	NTINUOUS	S FLOW R	ECORDER						
				Ambient Con	dition				
Γemperature, Τ <sub>a</sub>	Т	291		Kelvin <b>Pre</b>		<u> </u>	1	018	mmHg
			Orifice Tr	ransfer Standa	ard Inform	nation			
Equipment No.	Т	EL086		Slope, m <sub>c</sub>	1.9917		Intercept, bc		-0.00041
Last Calibration Date	,	14-Jul-1		3343, 336			13.3 x 298 /	T ) 1/2	
Next Calibration Date		14-Jul-1			=		$Q_{std} + b_c$	' a /	
			-				sta : 5 c		
				Calibration o	f TSP				
Calibration	Mar	nometer R	eading	Q <sub>std</sub>		Contin	uous Flow		IC
Point	H (i	inches of	water)	(m <sup>3</sup> / mi	n.)	Rec	order, W	(W(P <sub>a</sub> /10	013.3x298/T <sub>a</sub> ) <sup>1/2</sup> /35.31)
	(up)	(down)	(difference)	X-axis	5	(	CFM)		Y-axis
1	6.3	6.3	12.6	1.807	9		58		58.8294
2	5.0	5.0	10.0	1.610	6		53		53.7579
3	3.9	3.9	7.8	1.422	5		46		46.6578
4	2.5	2.5	5.0	1.138	9		38		38.5434
5	1.4	1.4	2.8	0.852	3		26		26.3718
By Linear Regression o	of Y on X								
	Slope, m	=	33.7	853	Inte	ercept, b =	-1.	3336	
Correlation (	Coefficient*	=	0.99	966					
Calibration	n Accepted	=	Yes/ł	No**					
if Correlation Coefficie	ont < 0.000	shook on	d rocalibration	n again					
ii Correlation Coefficie	siii < 0.990,	CHECK AIR	i recalibration	ii agaiii.					
* Delete as appropriate	e.								
Remarks :									
Calibrated by	: L	uLu Mar				Checke	d by	:	Derek Lo
	: 1	0-Apr-15				Date		:	10-Apr-15



#### Lam Geotechincs Limited

### **Calibration Data for High Volume Sampler (TSP Sampler)**

Location :		CMA6a			Calbrati	on Date	:	10-Jun-15
Equipment no. :		EL448			Calbrati	on Due Date	:	10-Aug-15
CALIBRATION OF CON	ITINUOUS	FLOW RE	CORDER					
				Ambient Condition				
Temperature, T <sub>a</sub>		303	1	Kelvin <b>Pressure, F</b>	a	1	007	mmHg
			Orifice Tr	ansfer Standard Infor	mation			
Equipment No.		EL086		<b>Slope, m</b> <sub>c</sub> 1.991	75	Intercept, bc		-0.00041
Last Calibration Date		14-Jul-1	4	(H)	(P <sub>a</sub> / 101	13.3 x 298 /	T <sub>a</sub> ) 1/2	2
Next Calibration Date		14-Jul-1	5	=	m <sub>c</sub> x	$Q_{std} + b_c$		
				Calibration of TSP				
Calibration	Mar	nometer R	eading	Q <sub>std</sub>	Contin	uous Flow		IC
Point	Н (і	inches of	water)	(m <sup>3</sup> / min.)	Reco	order, W	(W(P <sub>a</sub> /10	013.3x298/T <sub>a</sub> ) <sup>1/2</sup> /35.31)
	(up)	(down)	(difference)	X-axis	(0	CFM)		Y-axis
1	5.8	5.8	11.6	1.6908		55		54.3745
2	4.6	4.6	9.2	1.5057		50		49.4314
3	3.5	3.5	7.0	1.3135		44		43.4996
4	2.3	2.3	4.6	1.0648		35		34.6020
5	1.4	1.4	2.8	0.8308		28		27.6816
By Linear Regression of	Y on X							
	Slope, m	=	31.63	381 Int	ercept, b =	1.:	3862	
Correlation Co		=	0.99					
Calibration	Accepted	=	Yes/P	<del>\0</del> **				
* if Correlation Coefficier	nt < 0.990,	check and	l recalibration	n again.				
** Delete as appropriate.								
Remarks :								
		.uLu Mar			Checked	1 by		Derek Lo
Calibrated by		0-Jun-15			Date	y	· —	10-Jun-15
Date	'	o duii- id			Date		•	TO GUIT TO

### Appendix 5.1

Monitoring Schedules for Reporting Month and Coming Reporting Month

### Contract No. HK/2011/07 Wan Chai Development Phase II and Central-Wan Chai Bypass Sampling, Field Measurement and Testing Works (Stage 2)

### Environmental Monitoring Schedule June 2015

Sunday	Monday	Tuesday	Wednesday	Thursday	Friday	Saturday
				28-May	29-May	30-May
				24hr TSP		
					1hr TSP	
31-May	1-Jun	2-Jun	3-Jun	4-Jun	5-Jun	6-Jun
			24hr TSP			
	Noise (daytime)			1hr TSP		
	rvoise (dayume)					
7-Jun	8-Jun	9-Jun	10-Jun	11-Jun	12-Jun	13-Jun
	24hr TSP	1hr TSP			24hr TSP	1hr TSP
			Noise (daytime)			
14-Jun	15-Jun	16-Jun	17-Jun	18-Jun	19-Jun	20-Jun
				24hr TSP	1hr TSP	
	Noise (daytime)				1111 135	
21-Jun	22-Jun	23-Jun	24-Jun	25-Jun	26-Jun	27-Jun
		24hr TSP	1hr TSP			
			Noise (daytime)			

#### Contract No. HK/2011/07 Wan Chai Development Phase II and Central-Wan Chai Bypass Sampling, Field Measurement and Testing Works (Stage 2)

# Tentative Environmental Monitoring Schedule July 2015

Sunday	Monday	Tuesday	Wednesday	Thursday	Friday	Saturday
28-Jun	29-Jun	30-Jun	1-Jul			4-Jul
	24hr TSP	1hr TSP				24hr TSP
5-Jul	6-Jul	7-Jul	8-Jul	9-Jul	10-Jul	11-Jul
	1hr TSP Noise (daytime)	Noise (daytime)			24hr TSP	1hr TSP
12-Jul	13-Jul	14-Jul	15-Jul	16-Jul	17-Jul	18-Jul
	Noise (daytime)	Noise (daytime)		24hr TSP	1hr TSP	
19-Jul	20-Jul	21-Jul	22-Jul	23-Jul	24-Jul	25-Jul
	Noise (daytime)	Noise (daytime)	24hr TSP	1hr TSP		
26-Jul	27-Jul					
	Noise (daytime)					

### Appendix 5.2

Noise Monitoring Results and Graphical Presentations



### Noise Monitoring Result for EP-376/2009

### Day Time (0700 - 1900hrs on normal weekdays)

Location: M1a - Harbour Road Sports Centre

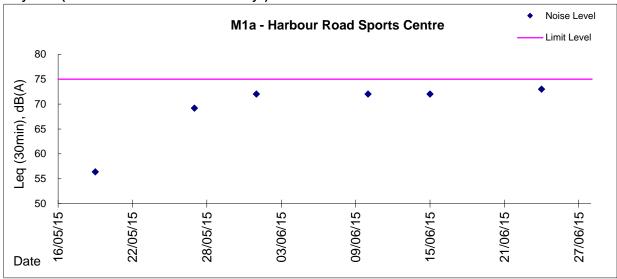
			Measure	ement Noi	se Level	Baseline Level	Construction Noise Level	Limit Level
Date	Time	Weather	Leq L10 L90			Leq	Leq	Leq
			204   210   200			Unit: di	B(A), (30-min)	
01/06/15	14:31	Fine	72.4	75.0	67.5	73	72	75
10/06/15	9:50	Fine	75.3	77.5	71.0	73	72	75
15/06/15	14:04	Fine	72.4 74.5 68.5		73	72	75	
24/06/15	13:29	Cloudy	72.6 75.0 69.0		73	73	75	



### Wanchai Development Phase II and Central Wanchai Bypass Sampling, Field Measurement and Testing Works (Stage 2)

**Graphic Presentation of Noise Monitoring Result** 

Day Time (0700 - 1900hrs on normal weekdays)



### Appendix 5.3

Air Quality Monitoring Results and Graphical Presentations



Location: CMA5b - Pedestrian Plaza

Report on 24-hour TSP monitoring for EP-376/2009 Action Level - 209.9  $\mu$ g/m³ Limit Level - 260  $\mu$ g/m³

Date	Sampling	Weather	Filter paper	Filter Weigh	Filter Weight, g		Elapse Time, hr		Flow Rate, m <sup>3</sup> /min			Total	TSP Level,
	Time	Condition	no.	Initial	Final	Initial	Final	Time, hr	Initial, Q <sub>si</sub>	Final, $Q_{\rm sf}$	Average	Volume, m <sup>3</sup>	μg/m³
28-May-15	8:00	Fine	012121	2.8382	2.9175	4838.77	4862.77	24.00	0.89	0.89	0.89	1283	61.8
3-Jun-15	8:00	Fine	012190	2.7975	2.8556	4865.77	4889.77	24.00	0.99	0.99	0.99	1422	40.9
8-Jun-15	8:00	Cloudy	011757	2.8347	2.9080	4892.77	4916.77	24.00	1.06	1.06	1.06	1528	48.0
12-Jun-15	8:00	Cloudy	011999	2.8062	2.8762	4919.78	4943.78	24.00	1.01	1.01	1.01	1455	48.1
23-Jun-15	8:00	Rainy	012293	2.8049	2.8690	4960.81	4984.81	24.00	0.99	0.98	0.99	1419	45.2
24-Jun-15	17:32	Rainy	012299	2.8136	2.8563	4987.82	5011.82	24.00	0.96	0.96	0.96	1381	30.9

Remarks: Due to interruption of electricity, the 24hr TSP was rescheduled from 18 June 2015 and 23 June 2015 to 23 June 2015 and 24 June 2015 respectively.

Report on 1-hour TSP monitoring for EP-376/2009 Action Level - 339.7  $\mu$ g/m3 Limit Level - 500  $\mu$ g/m3

Date	Sampling	Weather	0,70		Elapse Time	e, hr	Sampling	Flow Rate, m <sup>3</sup> /min		min	Total	TSP Level,	
	Time	Condition	no.	Initial	Final	Initial	Final	Time, hr	Initial, Q <sub>si</sub>	Final, $Q_{sf}$	Average	Volume, m <sup>3</sup>	μg/m³
29-May-15	10:50	Fine	012182	2.8462	2.8506	4862.77	4863.77	1.00	0.92	0.92	0.92	55	79.5
29-May-15	13:00	Fine	012186	2.8416	2.8465	4863.77	4864.77	1.00	0.92	0.92	0.92	55	88.5
29-May-15	14:15	Fine	011727	2.8261	2.8335	4864.77	4865.77	1.00	0.92	0.92	0.92	55	133.6
4-Jun-15	13:00	Fine	012194	2.8112	2.8156	4889.77	4890.77	1.00	0.96	0.96	0.96	57	76.7
4-Jun-15	14:27	Fine	011763	2.8446	2.8474	4890.77	4891.77	1.00	0.86	0.86	0.86	52	54.2
4-Jun-15	15:31	Fine	011760	2.8238	2.8248	4891.77	4892.77	1.00	0.86	0.86	0.86	52	19.3
9-Jun-15	13:00	Cloudy	011767	2.8420	2.8473	4916.77	4917.77	1.00	0.96	0.96	0.96	57	92.3
9-Jun-15	14:04	Cloudy	012135	2.8219	2.8260	4917.78	4918.78	1.00	1.06	1.06	1.06	64	64.4
9-Jun-15	15:12	Cloudy	012138	2.8222	2.8262	4918.78	4919.78	1.00	1.09	1.09	1.09	65	61.3
13-Jun-15	8:05	Cloudy	011997	2.8287	2.8321	4943.78	4944.78	1.00	0.96	0.96	0.96	57	59.2
13-Jun-15	9:15	Cloudy	011986	2.8122	2.8149	4944.78	4945.78	1.00	0.96	0.96	0.96	57	47.0
13-Jun-15	10:35	Cloudy	011989	2.8286	2.8313	4945.78	4946.78	1.00	1.01	1.01	1.01	61	44.6
19-Jun-15	11:00	Fine	011960	2.8182	2.8246	4946.83	4947.83	1.00	1.01	1.01	1.01	60	105.9
19-Jun-15	13:05	Fine	011963	2.8328	2.8407	4947.83	4948.83	1.00	0.95	0.95	0.95	57	137.9
19-Jun-15	14:56	Fine	011966	2.8172	2.8232	4948.83	4949.83	1.00	1.01	1.01	1.01	60	99.3
24-Jun-15	13:05	Rainy	012336	2.8304	2.8354	4984.82	4985.82	1.00	0.96	0.96	0.96	58	86.9
24-Jun-15	14:19	Rainy	012289	2.8095	2.8155	4985.82	4986.82	1.00	0.96	0.96	0.96	58	104.3
24-Jun-15	15:30	Rainy	012284	2.8282	2.8331	4986.82	4987.82	1.00	0.96	0.96	0.96	58	85.2



Location: CMA6a - WDII PRE Office

Report on 24-hour TSP monitoring for EP-376/2009

 Action Level 207.1 μg/m3

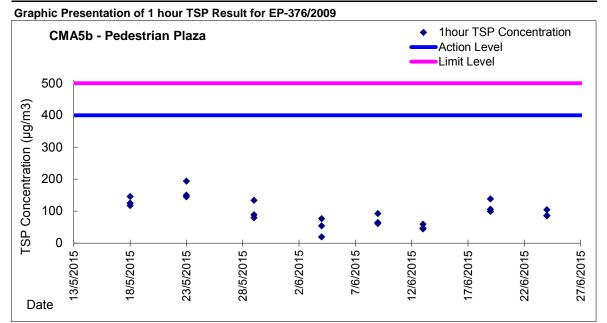
 Limit Level 260 μg/m3

Date	Sampling	Weather	Filter	Filter Weight, g		Elapse Tim	Elapse Time, hr		Flow Rate, m <sup>3</sup> /min		min	Total	TSP Level,
	Time	Condition	paper no.	Initial	Final	Initial	Final	Time, hr	Initial, Q <sub>si</sub>	Final, Q <sub>sf</sub>	Average	Volume, m <sup>3</sup>	μg/m³
28-May-15	8:00	Fine	012119	2.8315	2.9500	19945.52	19969.52	24.00	1.22	1.22	1.22	1757	67.4
3-Jun-15	8:00	Fine	011728	2.8214	2.9029	19972.53	19996.53	24.00	1.22	1.22	1.22	1760	46.3
8-Jun-15	8:00	Cloudy	011759	2.8149	2.8876	19999.53	20023.53	24.00	1.22	1.22	1.22	1758	41.3
12-Jun-15	8:00	Cloudy	011847	2.7204	2.8028	20026.53	20050.53	24.00	1.22	1.22	1.22	1756	46.9
18-Jun-15	8:00	Fine	012322	2.8364	2.9179	20053.62	20077.62	24.00	1.21	1.22	1.21	1749	46.6
23-Jun-15	8:00	Rainy	011730	2.8148	2.9261	20497.90	20521.90	24.00	1.23	1.23	1.23	1775	62.7

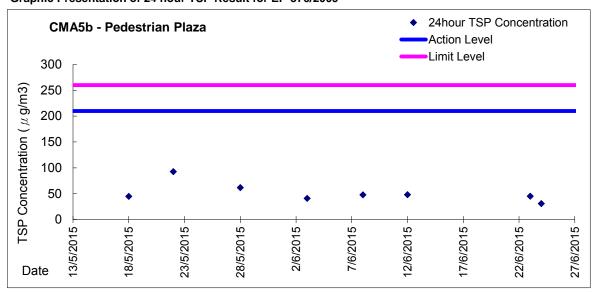
Report on 1-hour TSP monitoring for EP-376/2009

Date	Sampling	Weather	Filter	Filter Weigh	nt, g	Elapse Time	e, hr	Sampling	Flo	w Rate, m³/ı	min	Total	TSP Level,
	Time	Condition	paper no.	Initial	Final	Initial	Final	Time, hr	Initial, Q <sub>si</sub>	Final, $Q_{\text{sf}}$	Average	Volume, m <sup>3</sup>	μg/m³
29-May-15	10:30	Fine	012180	2.8259	2.8323	19969.53	19970.53	1.00	1.22	1.22	1.22	73	87.4
29-May-15	13:00	Fine	012183	2.8335	2.8387	19970.53	19971.53	1.00	1.22	1.22	1.22	73	71.0
29-May-15	14:02	Fine	011736	2.8400	2.8498	19971.53	19972.53	1.00	1.22	1.22	1.22	73	133.8
4-Jun-15	13:00	Fine	012193	2.7979	2.8043	19996.53	19997.53	1.00	1.22	1.22	1.22	73	87.3
4-Jun-15	14:10	Fine	011740	2.8184	2.8255	19997.53	19998.53	1.00	1.22	1.22	1.22	73	96.8
4-Jun-15	15:13	Fine	011762	2.8077	2.8106	19998.53	19999.53	1.00	1.22	1.22	1.22	73	39.6
9-Jun-15	13:00	Cloudy	011769	2.8282	2.8352	20023.53	20024.53	1.00	1.22	1.22	1.22	73	95.6
9-Jun-15	14:20	Cloudy	012137	2.8288	2.8336	20024.53	20025.53	1.00	1.22	1.22	1.22	73	65.5
9-Jun-15	15:25	Cloudy	011998	2.8152	2.8210	20025.53	20026.53	1.00	1.22	1.22	1.22	73	79.2
13-Jun-15	8:01	Cloudy	011775	2.8239	2.8325	20050.53	20051.53	1.00	1.22	1.22	1.22	73	117.7
13-Jun-15	9:25	Cloudy	011772	2.8384	2.8439	20051.53	20052.53	1.00	1.22	1.22	1.22	73	75.2
13-Jun-15	10:35	Cloudy	012326	2.8253	2.8338	20052.53	20053.53	1.00	1.22	1.22	1.22	73	116.3
19-Jun-15	10:40	Fine	011959	2.7991	2.8069	20077.62	20078.62	1.00	1.22	1.22	1.22	73	107.0
19-Jun-15	13:00	Fine	011961	2.8156	2.8235	20078.62	20079.62	1.00	1.22	1.22	1.22	73	108.4
19-Jun-15	15:07	Fine	011967	2.8150	2.8239	20079.62	20080.62	1.00	1.22	1.22	1.22	73	122.1
24-Jun-15	8:10	Rainy	011599	2.7350	2.7408	20521.90	20522.90	1.00	1.23	1.23	1.23	74	78.5
24-Jun-15	10:03	Rainy	011597	2.7205	2.7269	20522.90	20523.90	1.00	1.23	1.23	1.23	74	86.6
24-Jun-15	13:00	Rainy	011906	2.7427	2.7518	20523.90	20524.90	1.00	1.23	1.23	1.23	74	123.1



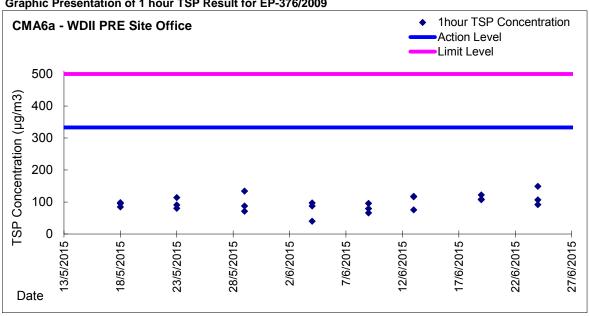


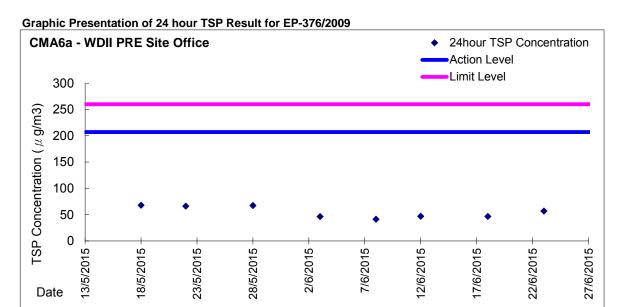
Graphic Presentation of 24 hour TSP Result for EP-376/2009





Graphic Presentation of 1 hour TSP Result for EP-376/2009





### Appendix 6.1

**Event Action Plans** 

### **Event/Action Plan for Construction Noise**

EVENT		AG	CTION						
	ET	IEC	ER	CONTRACTOR					
Action Level being exceeded	<ol> <li>Notify ER, IEC and Contractor;</li> <li>Carry out investigation;</li> <li>Report the results of investigation to the IEC, ER and Contractor;</li> <li>Discuss with the IEC and Contractor on remedial measures required;</li> <li>Increase monitoring frequency to check mitigation effectiveness.</li> <li>(The above actions should be taken within 2 working days after the exceedance is identified)</li> </ol>	1. Review the investigation results submitted by the ET; 2. Review the proposed remedial measures by the Contractor and advise the ER accordingly; 3. Advise the ER on the effectiveness of the proposed remedial measures.  (The above actions should be taken within 2 working days after the exceedance is identified)	<ol> <li>Confirm receipt of notification of failure in writing;</li> <li>Notify Contractor;</li> <li>In consolidation with the IEC, agree with the Contractor on the remedial measures to be implemented;</li> <li>Supervise the implementation of remedial measures.</li> <li>(The above actions should be taken within 2 working days after the exceedance is identified)</li> </ol>	Submit noise mitigation proposals to IEC and ER;     Implement noise mitigation proposals.     (The above actions should be taken within 2 working days after the exceedance is identified)					

am	Lam Geotechnics Limit
	Lam Ocotcominos Linni

EVENT		A	CTION	
	ET	IEC	ER	CONTRACTOR
Limit Level being exceeded	<ol> <li>Inform IEC, ER, Contractor and EPD;</li> <li>Repeat measurements to confirm findings;</li> <li>Increase monitoring frequency;</li> <li>4. Identify source and investigate the cause of exceedance;</li> <li>5. Carry out analysis of Contractor's working procedures;</li> <li>6. Discuss with the IEC, Contractor and ER on remedial measures required;</li> <li>Assess effectiveness of Contractor's remedial actions and keep IEC, EPD and ER informed of the results;</li> <li>If exceedance stops, cease additional monitoring.</li> <li>(The above actions should be taken within 2 working days after the exceedance is identified)</li> </ol>	Discuss amongst ER, ET, and Contractor on the potential remedial actions;     Review Contractor's remedial actions whenever necessary to assure their effectiveness and advise the ER accordingly.  (The above actions should be taken within 2 working days after the exceedance is identified)	<ol> <li>Confirm receipt of notification of failure in writing;</li> <li>Notify Contractor;</li> <li>In consolidation with the IEC, agree with the Contractor on the remedial measures to be implemented;</li> <li>Supervise the implementation of remedial measures;</li> <li>If exceedance continues, consider stopping the Contractor to continue working on that portion of work which causes the exceedance until the exceedance is abated.</li> <li>The above actions should be taken within 2 working days after the exceedance is identified)</li> </ol>	<ol> <li>Take immediate action to avoid further exceedance;</li> <li>Submit proposals for remedial actions to IEC and ER within 3 working days of notification;</li> <li>Implement the agreed proposals;</li> <li>Submit further proposal if problem still not under control;</li> <li>Stop the relevant portion of works as instructed by the ER until the exceedance is abated.</li> <li>(The above actions should be taken within 2 working days after the exceedance is identified)</li> </ol>

EVENT		ACTION		
	ET	IEC	ER	CONTRACTOR
ACTION LEVEL				
Exceedance for one sample	Identify source, investigate the causes of exceedance and propose remedial measures;     Inform IEC and ER;     Repeat measurement to confirm finding;     Increase monitoring frequency to daily.     (The above actions should be taken within 2 working days after the exceedance is identified)	Check monitoring data submitted by ET;     Check Contractor's working method.  (The above actions should be taken within 2 working days after the exceedance is identified)	Notify Contractor. (The above actions should be taken within 2 working days after the exceedance is identified)	Rectify any unacceptable practice;     Amend working methods if appropriat (The above actions should be taken within 2 working days after the exceedance is identified)
2. Exceedance for two or more consecutive samples	Identify source;     Inform IEC and ER;     Advise the ER on the effectiveness of the proposed remedial measures;     Repeat measurements to confirm findings;     Increase monitoring frequency to daily;     Discuss with IEC and Contractor on remedial actions required;     If exceedance continues, arrange meeting with IEC and ER;     If exceedance stops, cease additional monitoring. (The above actions should be taken within 2 working days after the exceedance is identified)	Check monitoring data submitted by ET;     Check Contractor's working method;     Discuss with ET and Contractor on possible remedial measures;     Advise the ET on the effectiveness of the proposed remedial measures;     Supervise Implementation of remedial measures.     (The above actions should be taken within 2 working days after the exceedance is identified)	Confirm receipt of notification of failure in writing;     Notify Contractor;     Ensure remedial measures properly implemented.  (The above actions should be taken within 2 working days after the exceedance is identified)	Submit proposals for remedial to ER within 3 working days of notification;     Implement the agreed proposals;     Amend proposal if appropriate.     (The above actions should be taken within 2 working days after the exceedance is identified)
LIMIT LEVEL				
Exceedance for one sample	Identify source, investigate the causes of exceedance and propose remedial measures;     Inform ER, Contractor and EPD;     Repeat measurement to confirm finding;     Increase monitoring frequency to daily;     Assess effectiveness of Contractor's remedial actions and keep IEC, EPD and ER informed of the results.  (The above actions should be taken within 2 working days after the exceedance is identified)	Check monitoring data submitted by ET;     Check Contractor's working method;     Discuss with ET and Contractor on possible remedial measures;     Advise the ER on the effectiveness of the proposed remedial measures;     Supervise implementation of remedial measures.  (The above actions should be taken within 2 working days after the exceedance is identified)	Confirm receipt of notification of failure in writing;     Notify Contractor;     Ensure remedial measures properly implemented.  (The above actions should be taken within 2 working days after the exceedance is identified)	Take immediate action to avoid furthe exceedance;     Submit proposals for remedial actions IEC within 3 working days of notificati 3. Implement the agreed proposals;     Amend proposal if appropriate. (The above actions should be taken within 2 working days after the exceedance is identified)
Exceedance for two or more consecutive samples	Notify IEC, ER, Contractor and EPD;     Identify source;     Repeat measurement to confirm findings;     Increase monitoring frequency to daily;     Carry out analysis of Contractor's working procedures to determine possible mitigation to be implemented;     Arrange meeting with IEC and ER to discuss the remedial actions to be taken;     Assess effectiveness of Contractor's remedial actions and keep IEC, EPD and ER informed of the results;     If exceedance stops, cease additional monitoring. (The above actions should be taken within 2 working days after the exceedance is identified)	Discuss amongst ER, ET, and Contractor on the potential remedial actions;     Review Contractor's remedial actions whenever necessary to assure their effectiveness and advise the ER accordingly;     Supervise the implementation of remedial measures.	Confirm receipt of notification of failure in writing;     Notify Contractor;     In consolidation with the IEC, agree with the Contractor on the remedial measures to be implemented;     Ensure remedial measures properly implemented;     If exceedance continues, consider what portion of the work is responsible and instruct the Contractor to stop that portion of work until the exceedance is abated. (The above actions should be taken within 2 working days after the exceedance is identified)	Take immediate action to avoid further exceedance;     Submit proposals for remedial actions IEC within 3 working days of notifications. Implement the agreed proposals;     Resubmit proposals if problem still not under control;     Stop the relevant portion of works as determined by the ER until the exceedance is abated. (The above actions should be taken within 2 working days after the exceedance is identified.



**Event and Action Plan for Marine Water Quality** 

EVENT		ACTION		
	ET	IEC	ER	CONTRACTOR
Action level being exceeded by one sampling day	Repeat in-situ measurement to confirm findings; Identify source(s) of impact; Inform IEC and Contractor; Check monitoring data, all plant, equipment and Contractor's working methods; Discuss mitigation measures with IEC and Contractor; (The above actions should be taken within 1 working day after the exceedance is identified) Repeat measurement on next day of exceedance.	Discuss with ET and Contractor on the mitigation measures; Review proposals on mitigation measures submitted by Contractor and advise the ER accordingly; Assess the effectiveness of the implemented mitigation measures. (The above actions should be taken within 1 working day after the exceedance is identified)	Discuss with IEC on the proposed mitigation measures; Make agreement on the mitigation measures to be implemented. (The above actions should be taken within 1 working day after the exceedance is identified)	Inform the ER and confirm notification of the non-compliance in writing; Rectify unacceptable practice; Check all plant and equipment; Consider changes of working methods; Discuss with ET and IEC and propose mitigation measures to IEC and ER; Implement the agreed mitigation measures. (The above actions should be taken within 1 working day after the exceedance is identified)
Action level being exceeded by more than one consecutive sampling days	Identify source(s) of impact; Inform IEC and Contractor; Check monitoring data, all plant, equipment and Contractor's working methods; Discuss mitigation measures with IEC and Contractor; Ensure mitigation measures are implemented; Prepare to increase the monitoring frequency to daily; (The above actions should be taken within 1 working day after the exceedance is identified) Repeat measurement on next working day of exceedance.	Discuss with ET and Contractor on the mitigation measures; Review proposals on mitigation measures submitted by Contractor and advise the ER accordingly; Assess the effectiveness of the implemented mitigation measures. (The above actions should be taken within 1 working day after the exceedance is identified)	Discuss with IEC on the proposed mitigation measures; Make agreement on the mitigation measures to be implemented; Assess the effectiveness of the implemented mitigation measures. (The above actions should be taken within 1 working day after the exceedance is identified)	Inform the Engineer and confirm notification of the non-compliance in writing; Rectify unacceptable practice; Check all plant and equipment; Consider changes of working methods; Discuss with ET and IEC and propose mitigation measures to IEC and ER within 3 working days; Implement the agreed mitigation measures. (The above actions should be taken within 1 working day after the exceedance is identified)

EVENT		ACTION		
	ET	IEC	ER	CONTRACTOR
Limit level being exceeded by one sampling day	Repeat in-situ measurement to confirm findings; Identify source(s) of impact; Inform IEC, contractor and EPD; Check monitoring data, all plant, equipment and Contractor's working methods; Discuss mitigation measures with IEC, ER and Contractor; Ensure mitigation measures are implemented; Increase the monitoring frequency to daily until no exceedance of Limit level. (The above actions should be taken within 1 working day after the exceedance is identified)	Discuss with ET and Contractor on the mitigation measures; Review proposals on mitigation measures submitted by Contractor and advise the ER accordingly; Assess the effectiveness of the implemented mitigation measures. (The above actions should be taken within 1 working day after the exceedance is identified)	Discuss with IEC, ET and Contractor on the proposed mitigation measures; Request Contractor to critically review the working methods; Make agreement on the mitigation measures to be implemented; Assess the effectiveness of the implemented mitigation measures. (The above actions should be taken within 1 working day after the exceedance is identified)	Inform the Engineer and confirm notification of the non-compliance in writing; Rectify unacceptable practice; Check all plant and equipment; Consider changes of working methods; Discuss with ET, IEC and ER and propose mitigation measures to IEC and ER within 3 working days; Implement the agreed mitigation measures. (The above actions should be taken within 1 working day after the exceedance is identified)
Limit level being exceeded by more than one consecutive sampling days	Identify source(s) of impact; Inform IEC, contractor and EPD; Check monitoring data, all plant, equipment and Contractor's working methods; Discuss mitigation measures with IEC, ER and Contractor; Ensure mitigation measures are implemented; Increase the monitoring frequency to daily until no exceedance of Limit level for two consecutive days. (The above actions should be taken within 1 working day after the exceedance is identified)	Discuss with ET and Contractor on the mitigation measures; Review proposals on mitigation measures submitted by Contractor and advise the ER accordingly; Assess the effectiveness of the implemented mitigation measures. (The above actions should be taken within 1 working day after the exceedance is identified)	Discuss with IEC, ET and Contractor on the proposed mitigation measures; Request Contractor to critically review the working methods; Make agreement on the mitigation measures to be implemented; Assess the effectiveness of the implemented mitigation measures; Consider and instruct, if necessary, the Contractor to slow down or to stop all or part of the marine work until no exceedance of Limit level. (The above actions should be taken within 1 working day after the exceedance is identified)	Inform the ER and confirm notification of the non-compliance in writing; Rectify unacceptable practice; Check all plant and equipment; Consider changes of working methods; Discuss with ET, IEC and ER and propose mitigation measures to IEC and ER within 3working days; Implement the agreed mitigation measures; As directed by the Engineer, to slow down or to stop all or part of the marine work or construction activities. (The above actions should be taken within 1 working day after the exceedance is identified)

### **Event and Action Plan for Odour Patrol**

Event		ACTION
	Person-in-charge of Odour Monitoring	Implementation Agent Identified by CEDD
Action Level		
Exceedance of Action Level	<ol> <li>Identify source/reason of exceedance;</li> <li>Repeat odour patrol to confirm finding.</li> </ol>	<ol> <li>Carry out investigation to identify the source/reason of exceedance;</li> <li>Rectify any unacceptable practice</li> <li>Implement more mitigation measures if necessary;</li> <li>Inform EPD or MD if exceedance is considered to be caused by expedient connections or floating debris.</li> </ol>
Limit Level		
Exceedance of Limit Level	1. Identify source / reason of exceedance; 2. Repeat odour patrol to confirm findings; 3. Increase odour patrol frequency; 4. If exceedance stops, cease additional odour patrol.	<ol> <li>Carry out investigation to identify the source/reason of exceedance. Investigation shall be completed within 2 weeks;</li> <li>Rectify any unacceptable practice;</li> <li>Formulate remedial actions;</li> <li>Ensure remedial actions properly implemented;</li> <li>If exceedance continues, consider what more/enhanced mitigation measures shall be implemented;</li> <li>Inform EPD or MD if exceedance is considered to be caused by expedient connections or floating debris.</li> </ol>

### Appendix 6.2

Summary for Notification of Exceedance

Ref no.	Date	Location	Parameters (Unit)	Measured	Action Leve	Limit Level	Follow-up action	
-	-	-	-	-	-	-	-	-

Appendix 9.1

Complaint Log

### Environmental Complaints Log

Complaint Log No.	Date of Complaint	Received From and Received By	Location of Complainant	Nature of Complaint	Outcome	Status
	-	-		•		

### Appendix 10.1


Construction Programme of Individual Contracts



## 中國建築-利達聯營 CHINA STATE - LEADER JOINT VENTURE

# CEDD Contract No. HK/2012/08 Wan Chai Development Phase II Central - Wan Chai Bypass at Wan Chai West

Page: 1/2





# 中國建築-利達聯營 CHINA STATE - LEADER JOINT VENTURE

### CEDD Contract No. HK/2012/08 Wan Chai Development Phase II Central - Wan Chai Bypass at Wan Chai West

Page : 2 / 2

vity ID	Activity Name	Orig Dur	Early Start	Early Finish	Road &					2	015											2010	6										2017			
					Drain	Feb	Mar	Apr	May	Jun	Jul	Aug	Sep	Oct	Nov [	ec .	Jan	Feb	Mar	Apr	May	Jun	Jul	Aug	Sep	Oct	Nov	Dec	Jan	Feb	Mar			Jun Ju	lul Aug	ug Se
SV10100	Sec V - Roadwork & Utilities - Gas Main	90	13-Sep-16	31-Dec-16	Road																								Sec V	- Roadw	ork & U	ilities - G	as Main			
SV10120	Sec V - Roadwork & Utilities - HEC cable duct and drawpit	90	28-Sep-16	16-Jan-17	Road																				-				Se	ec V - Ro	adwork	& Utilities	- HEC ca	ble duct a	and drawp	ρit
SV10140	Sec V - Roadwork & Utilities - Telecom cable duct and drawpit	90	14-Oct-16	04-Feb-17	Road																									Sec V	- Roady	ork & Uti	ilities - Te	elecom ca	able duct a	and drav
SV10160	Sec V - Roadwork & Utilities - lay & compact sub-base	110	28-Oct-16	14-Mar-17	Road																					•					Sec	V - Roadı	work & U	tilities - la	ay & comp	pact sub
SV10180	Sec V - Roadwork & Utilities - construct road kerb	110	05-Nov-16	22-Mar-17	Road																														- construc	
SV10200	Sec V - Roadwork & Utilities - flexible pavement	110	14-Nov-16	30-Mar-17	Road																											Sec V + R	loadwork	& Utilities	s - flexible	e paven
SV10220	Sec V - Roadwork & Utilities - footpath paving block	110	24-Nov-16	11-Apr-17	Road																						-					■ Sec V	- Roadw	ork & Util	lities - foo	otpath pa
SV10240	Sec V - Roadwork & Utilities - concrete footpath	72	02-Dec-16	04-Mar-17	Road																						1				I Sec V	- Roadwo	rk & Utili	ties - cond	crete foot	cpath
SV10260	Sec V - Roadwork & Utilities - construct surface channel	72	02-Dec-16	04-Mar-17	Road																										I Sec V	- Roadwo	rk & Utili	ties - cons	struct surf	face cha
SV10280	Sec V - Roadwork & Utilities - Road Lighting, TCSS Ducts &Traffic Signs	72	11-Feb-17	12-May-17	Road																												■ Sec V	- Roadwo	ork & Util	lities - R
SV10300	Achievement of Section V of the Works	0		12-May-17	Road	1														7													•			