

Lam Geotechnics Limited

#### CONTRACT NO: HK/2015/01

#### WANCHAI DEVELOPMENT PHASE II AND CENTRAL WANCHAI BYPASS SAMPLING, FIELD MEASUREMENT AND TESTING WORK (STAGE 3)

ENVIRONMENTAL PERMIT NO. EP-376/2009, FURTHER ENVIRONMENTAL PERMIT NO. FEP-01/376/2009

**MONTHLY ENVIRONMENTAL MONITORING & AUDIT REPORT** 

- MARCH 2016 -

CLIENTS:

Civil Engineering and Development Department

#### PREPARED BY:

Lam Geotechnics Limited

11/F Centre Point 181-185 Gloucester Road, Wanchai, H.K.

Telephone: (852) 2882-3939 Facsimile: (852) 2882-3331 E-mail: info@lamenviro.com Website: http://www.lamenviro.com

**CERTIFIED BY:** 

Kayit

Raymond Dai Environmental Team Leader

DATE:

11 April 2016



Ref.: AACWBIECEM00\_0\_7955L.16.docx

11 April 2016

AECOM Asia Company Limited 11/F Tower 2 Grand Central Plaza 138 Shatin Rural Committee Road Shatin New Territories Hong Kong By Post and Fax (2691 2649)

Attention: Mr. Conrad Ng

Dear Mr. Ng,

#### Re: Contract No. HK/2015/01 Wan Chai Development Phase II - Central-Wan Chai Bypass Sampling, Field Measurement and Testing Works (Stage 3)

#### Monthly Environmental Monitoring and Audit Report (March 2016) for EP-376/2009 and FEP-01/376/2009

Reference is made to the Environmental Team's submission of the captioned Monthly Environmental Monitoring and Audit (EM&A) Report for March 2016 received by email on 11 April 2016 for our review and comment.

Please be informed that we have no adverse comment on the captioned submission. We write to verify the captioned submission in accordance with Condition 3.4 in the captioned Environmental Permit.

Thank you very much for your attention and please do not hesitate to contact the undersigned should you have any queries.

Yours sincerely,

David Yeung Independent Environmental Checker

C.C.	CEDD	Attn: Mr. Stephen Lo	by fax: 2577 5040
	Lam	Attn: Mr. Raymond Dai	by fax: 2882 3331
	AECOM	Attn: Mr. Francis Leong/ Stephen Lai	by fax: 2691 2649

Q:\Projects\AACWBIECEM00\Corr\AACWBIECEM00\_0\_7955L.16.docx

Ramboll Environ Hong Kong Limited 英環香港有限公司 Room 2403, 24/F., Jubilee Centre, 18 Fenwick Street, Wanchai, Hong Kong Tel: 852.3465 2888 Fax: 852.3465 2899 www.Ramboll-Environ.com



### TABLE OF CONTENTS

EXEC		SUMMARY	3
1	INTRO	DUCTION	5
	1.1 1.2	Scope of the Report Structure of the Report	
2	PROJE	CT BACKGROUND	7
	2.1 2.2 2.3	Background Scope of the Project and Site Description Project Organization and Contact Personnel	7
3	STATU	S OF REGULATORY COMPLIANCE	.10
	3.1	Status of Environmental Licensing and Permitting under the Project	. 10
4	MONIT	ORING REQUIREMENTS	.12
	4.1 4.2	Noise Monitoring Air Quality Monitoring	
5	MONIT	ORING RESULTS	.15
	5.1 5.2 5.3	Noise Monitoring Results Air Quality Monitoring Results Waste Monitoring Results	. 15
6	COMP	LIANCE AUDIT	18
	6.1 6.2 6.3 6.4	Noise Monitoring Air Quality Monitoring Review of the Reasons for and the Implications of Non-compliance Summary of action taken in the event of and follow-up on non-compliance	.18 .18
7	CUMU	LATIVE CONSTRUCTION IMPACTS DUE TO THE CONCURRENT PROJECTS	.19
8	ENVIR	ONMENTAL SITE AUDIT	.20
9	COMP	LAINTS, NOTIFICATION OF SUMMONS AND PROSECUTION	.21
10	CONCI	_USION	.22



#### LIST OF TABLES

- Table 2.1
   Schedule 2 Designated Projects under this Project
- Table 2.2 Contact Details of Key Personnel
- Table 3.1Summary of the current status on licences and/or permits on environmentalprotection pertinent to the Project
- Table 3.2 Cumulative Summary of Valid Licences and Permits under Contract no. HK/2012/08
- Table 3.3 Summary of submission status under FEP-01/376/2009 Condition
- Table 4.1 Noise Monitoring Stations
- Table 4.2 Air Quality Monitoring Stations
- Table 5.1 Noise Monitoring Stations for Contract no. HK/2012/08
- Table 5.2 Air Quality Monitoring Station for Contract no. HK/2012/08
- Table 5.3 Details of Waste Disposal for Contract no. HK/2012/08
- Table 8.1 Summary of Environmental Inspections for Contract no. HK/2012/08
- Table 9.1 Cumulative Statistics on Complaints
- Table 9.2 Cumulative Statistics on Successful Prosecutions
- Table 10.1
   Summary of Key Construction Activities of Individual Contract(s) to be commenced in Coming Reporting Month

#### LIST OF FIGURES

- Figure 2.1 Project Layout
- Figure 2.2 Project Organization Chart
- Figure 4.1 Locations of Environmental Monitoring Stations

#### LIST OF APPENDICES

- <u>Appendix 3.1</u> Environmental Mitigation Implementation Schedule
- Appendix 4.1 Action and Limit Level
- Appendix 4.2 Copies of Calibration Certificates
- Appendix 5.1 Monitoring Schedule for Reporting Month and Coming month
- <u>Appendix 5.2</u> Noise Monitoring Results and Graphical Presentations
- <u>Appendix 5.3</u> Air Quality Monitoring Results and Graphical Presentations
- Appendix 6.1 Event Action Plans
- <u>Appendix 6.2</u> Notification of Exceedance
- Appendix 9.1 Complaint Log
- Appendix 10.1 Construction Programme of Individual Contracts



#### EXECUTIVE SUMMARY

- i. This is the Environmental Monitoring and Audit (EM&A) Monthly Report March 2016 specific for Environmental Permit no. EP-376/2009 and Further Environmental Permit no. FEP-01/376/2009. The EM&A report is prepared by the Environmental Team (ET) employed under Contract No. HK/2015/01 – Wan Chai Development Phase II and Central Wanchai Bypass – Sampling, Field Measurement and Testing Works (Stage 3). This report presents the environmental monitoring findings and information recorded during the period of 27<sup>th</sup> February 2016 to 26<sup>th</sup> March 2016. The cut-off date of reporting is at 26<sup>th</sup> of each reporting month.
- ii. In the reporting month, the principal work activities of the contract are included as follows:
   <u>Contract no. HK/2012/08 Wan Chai Development Phase II Central- Wan Chai Bypass at</u> <u>Wan Chai West</u>
  - Drainage

#### Noise Monitoring

- iii. Noise monitoring was conducted at M1a Harbour Road Sports Centre.
- iv. Three limit level exceedance was recorded at M1a Harbour Road Sports Centre on 2, 8 and 15 March 2016 in the reporting month. After the investigation, the exceedance was concluded as non-project related.

#### Air Quality Monitoring

- v. 1-hour and 24-hour Total Suspended Particulates (TSP) monitoring were conducted on every six days basis at CMA5b and CMA6a Contractor HK/2012/08 Site Office.
- vi. Due to interruption of electricity supplies, the 24hr TSP monitoring of monitoring station CMA6a was rescheduled from 11, 17 and 23 March 2016 to 12, 18 and 24 March 2016 respectively.
- vii. No exceedances were recorded in the reporting month.

#### Complaints, Notifications of Summons and Successful Prosecutions

viii. No environmental complaint was received in this reporting month.

#### Site Inspections and Audit

ix. The Environmental Team (ET) conducted weekly site inspection for Contract no. HK/2012/08 in this reporting period. The Contractors rectified major observations and recommendations made during the audit sessions. No non-conformance was identified during the site inspections.

#### Future Key Issues

x. In the coming reporting month, the principal work activities of the contract is anticipated as follows:



<u>Contract no. HK/2012/08 – Wan Chai Development Phase II – Central- Wan Chai Bypass at</u> <u>Wan Chai West</u>

• Drainage



#### 1 INTRODUCTION

#### 1.1 Scope of the Report

1.1.1. Lam Geotechnics Limited (LGL) has been appointed take up the role as the Environmental Team (ET) under Environmental Permit no. EP-376/2009 and Further Environmental Permit no. FEP-01/376/2009 to implement the Environmental Monitoring and Audit (EM&A) programme as stipulated in the EM&A Manual of the approved Environmental Impact Assessment (EIA) Report for Wan Chai Development Phase II and Central-Wan Chai Bypass (Register No.: AEIAR-458/2008).

This report documents the finding of EM&A works for Environmental Permit (EP) no. EP-376/2009 and Further Environmental Permit no. FEP-01/376/2009, during the period of 27<sup>th</sup> February 2016 to 26<sup>th</sup> March 2016. The cut-off date of reporting is the 26<sup>th</sup> of each reporting month.

#### 1.2 Structure of the Report

- Section 1 *Introduction* details the scope and structure of the report.
- Section 2 *Project Background* summarizes background and scope of the project, site description, project organization and contact details of key personnel during the reporting period.
- Section 3 Status of Regulatory Compliance summarizes the status of valid Environmental Permits / Licenses during the reporting period.
- Section 4 *Monitoring Requirements* summarizes all monitoring parameters, monitoring methodology and equipment, monitoring locations, monitoring frequency, criteria and respective event and action plan and monitoring programmes.
- Section 5 *Monitoring Results* summarizes the monitoring results obtained in the reporting period.
- Section 6 Compliance Audit summarizes the auditing of monitoring results, all exceedances environmental parameters.
- Section 7 *Cumulative Construction Impact due to the Concurrent Projects* summarizes the relevant cumulative construction impact due to the concurrent activities of the concurrent Projects.



- Section 8 *Environmental Site Audit* summarizes the findings of weekly site inspections undertaken within the reporting period, with a review of any relevant follow-up actions within the reporting period.
- Section 9 Complaints, Notification of summons and Prosecution summarizes the cumulative statistics on complaints, notification of summons and prosecution
- Section 10 Conclusion



#### 2 PROJECT BACKGROUND

#### 2.1 Background

2.1.1 Wan Chai Development phase II and Central-Wan Chai Bypass (hereafter called "the Project") are Designated Project (DP) under the Environmental Impact Assessment Ordinance (Cap. 499) (EIAO). The Environmental Impact Assessment (EIA) Report for Wan Chai Development phase II and Central-Wan Chai Bypass (Register No.: AEIAR-125/2008) has been approved on 11 December 2008.

#### 2.2 Scope of the Project and Site Description

- 2.2.1. The design and construction of Wan Chai Development Phase II and Central Wanchai Bypass involves the construction and operation of primary and district distributor roads that is shown at *Figure 2.1.*
- 2.2.2. The key purpose of the study area encompasses the Wan Chai harbourfront area. The area starts at the boundary of Central Reclamation Phase III (CRIII) at the west and connects to the existing Hung Hing Road at the east. The scope of the project includes:
  - A dual 2-lane primary distributor road, Road P2, approximately 0.6km in length; and
  - Other new primary and district distributor roads connecting to the slip roads of the Central-Wan Chai Bypass with a total length of approximately 0.7km.
- 2.2.3. The project also contains various Schedule 2 DP that, under the EIAO, require Environmental Permits (EPs) to be granted by the DEP before they may be either constructed or operated. *Table 2.1* summarises the DP under this Project. *Figure 2.1* shows the locations of these Schedule 2 DP.

Item	Designated Project	EIAO Reference
DP2	Road P2 and other roads which are classified as	Schedule 2, Part I, A.1
	primary/district distributor roads	

 Table 2.1
 Schedule 2 Designated Project under this Project

2.2.4. The designated project work II (DP2) was awarded to China State-Leader Joint Venture HK/2012/08 (Contract Title: Wan Chai Development Phase II Central – Wan Chai Bypass at Wan Chai West) as part of the Project works by the Civil Engineering and Development Department (CEDD). The construction work under Contract no. HK/2012/08 was commenced on 13 May 2015.

#### 2.3 **Project Organization and Contact Personnel**

2.3.1 Civil Engineering and Development Department and Highway Department are the overall project controllers for the Wan Chai Development Phase II and Central-Wan Chai Bypass



respectively. For the construction phase of the Project, Project Engineer, Contractor(s), Environmental Team and Independent Environmental Checker are appointed to manage and control environmental issues.

2.3.2 The proposed project organization and lines of communication with respect to environmental protection works are shown in *Figure 2.2.* Key personnel and contact particulars are summarized in *Table 2.2*:

Party	Role	Post	Name	Contact No.	Contact Fax
AECOM	Engineer's Representative for WDII	Principal Resident Engineer	Mr. Frankie Fan	2587 1778	2587 1877
	Engineer's Representative for CWB	Principal Resident Engineer	Mr. Peter Poon	3922 3388	3912 3010
China State- Leader JV	Contractor under Contract	Project Director	C. N. LAI	9106 5806	2877 1522
	no. HK/2012/08	Project Manager	Mr. Eddie Chung	9189 8118	
		Site Agent	Mr. Keith Tse	9037 1839	
		Environmental Officer	Mr. James Ma	9130 9549	
		Environmental Supervisor	Mr. Y. L. HO	9856 5669	
Ramboll Environ Hong Kong Limited	Independent Environmental Checker (IEC)	Independent Environmental Checker (IEC)	Mr. David Yeung	3465 2888	3465 2899
Lam Geotechnics Limited	Environmental Team (ET)	Environmental Team Leader (ETL)	Mr. Raymond Dai	2882 3939	2882 3331

 Table 2.2
 Contact Details of Key Personnel

- 2.3.3 In this reporting month, the principal work activities of the contract is included as follows: <u>Contract no. HK/2012/08 – Wan Chai Development Phase II – Central- Wan Chai Bypass at</u> <u>Wan Chai West</u>
  - Drainage
- 2.3.4 In coming reporting month, the principal work activities of the contract is anticipated as follows:



<u>Contract no. HK/2012/08 – Wan Chai Development Phase II – Central- Wan Chai Bypass at</u> <u>Wan Chai West</u>

• Drainage



#### 3 STATUS OF REGULATORY COMPLIANCE

#### 3.1 Status of Environmental Licensing and Permitting under the Project

3.1.1. A summary of the current status on licences and/or permits on environmental protection pertinent to the Project is shown in *Table 3.1*.

# Table 3.1 Summary of the current status on licences and/or permits on environmentalprotection pertinent to the Project

Permits and/or Licences	Reference No.	Issued Date	Status
Environmental Permit	EP-376/2009	13 Nov 2009	Valid
Further Environmental Permit	FEP-01/376/2009	31 Mar 2015	Valid

3.1.2. The current status on licences and/or permits on environmental protection pertinent for contract no. HK/2012/08 under FEP-01/376/2009 showed in *Table 3.2.* and *Table 3.3* 

## Table 3.2 Cumulative Summary of Valid Licences and Permits under Contract no. HK/2012/08

Permits and/or Licences	Reference No.	Issued Date	Valid Period/ Expiry Date	Status
Further Environmental Permit	FEP-01/376/2009	31 Mar 2015	N/A	Valid
Notification of Works Under APCO	355439	4 Feb 2013	N/A	Valid
Registration as a Chemical Waste Producer	5213-134-C3790-01	8 Mar 2013	N/A	Valid
Billing Account under Waste Disposal Ordinance	7016883	18 Feb 2013	18 Jul 2017	Valid
Water Discharge Licence	WT00018470-2014	6 Mar 2014	31 Mar 2019	Valid
Construction Noise Permit	GW-RS0921-15	26 Aug 2015	9 Sep 2015 to 8 Mar 2016	Expired
	GW-RS1263-15	18 Nov 2015	20 Nov 2015 to 19 Apr 2016	Valid



Permits and/or Licences	Reference No.	Issued Date	Valid Period/ Expiry Date	Status
	GW-RS0192-16	4 Mar 2016	9 Mar 2016 to 8 Sep 2016	Valid

#### Table 3.3 Summary of submission status under FEP-01/376/2009 Condition

EP Condition	Submission	Date of Submission
Condition 2.9	Noise Management Plan (Rev. 2)	Generally in order as commented by EPD on 27 Oct 2015
Condition 2.10	Landscape Plan (Rev. 0)	Generally in order as commented by EPD on 5 Aug 2015

3.1.3. Implementation status of the recommended mitigation measures during this reporting month is presented in <u>Appendix 3.1</u>.



#### 4 MONITORING REQUIREMENTS

#### 4.1 Noise Monitoring

#### NOISE MONITORING STATION

4.1.1. The noise monitoring station for the Project is listed and shown in *Table 4.1* and *Figure 4.1*. <u>Appendix 4.1</u> shows the established Action/Limit Levels for the monitoring works.

Table 4.1 Noise Monitoring Station	Table 4.1	Noise Monitoring Station
------------------------------------	-----------	--------------------------

District	Station	Description
Wan Chai	M1a	Harbour Road Sports Centre

#### NOISE MONITORING PARAMETERS, FREQUENCY AND DURATION

- 4.1.2. The construction noise level shall be measured in terms of the A-weighted equivalent continuous sound pressure level (Leq). Leq (30 minutes) shall be used as the monitoring parameter for the time period between 0700 and 1900 hours on normal weekdays. For all other time periods, Leq (5 minutes) shall be employed for comparison with the Noise Control Ordinance (NCO) criteria. Supplementary information for data auditing, statistical results such as L10 and L90 shall also be obtained for reference.
- 4.1.3. Noise monitoring shall be carried out at all the designated monitoring stations. The monitoring frequency shall depend on the scale of the construction activities. The following is an initial guide on the regular monitoring frequency for each station on a weekly basis when noise generating activities are underway:
  - One set of measurements between 0700 and 1900 hours on normal weekdays.

#### MONITORING EQUIPMENT

- 4.1.4. As referred to in the Technical Memorandum <sup>™</sup> issued under the NCO, sound level meters in compliance with the International Electrotechnical Commission Publications 651: 1979 (Type 1) and 804: 1985 (Type 1) specifications shall be used for carrying out the noise monitoring. Immediately prior to and following each noise measurement the accuracy of the sound level meter shall be checked using an acoustic calibrator generating a known sound pressure level at a known frequency. Measurements may be accepted as valid only if the calibration level from before and after the noise measurement agrees to within 1.0 dB.
- 4.1.5. Noise measurements shall not be made in fog, rain, wind with a steady speed exceeding 5 m/s or wind with gusts exceeding 10 m/s. The wind speed shall be checked with a portable wind speed meter capable of measuring the wind speed in m/s.



#### 4.2 Air Quality Monitoring

#### AIR QUALITY MONITORING STATIONS

4.2.1. The air quality monitoring stations for the Project are listed and shown in *Table 4.2* and *Figure* 

<u>4.1.</u> <u>Appendix 4.1</u> shows the established Action/Limit Levels for the monitoring works.

Table 4.2 Air Quality Monitoring Stations

Station ID	Description
CMA5b	Pedestrian Plaza
CMA6a	WDII PRE Site Office

#### AIR QUALITY MONITORING PARAMETERS, FREQUENCY AND DURATION

- 4.2.2. One-hour and 24-hour TSP levels should be measured to indicate the impacts of construction dust on air quality. The 24-hour TSP levels shall be measured by following the standard high volume sampling method as set out in the Title 40 of the Code of Federal Regulations, Chapter 1 (Part 50), Appendix B.
- 4.2.3. All relevant data including temperature, pressure, weather conditions, elapsed-time meter reading for the start and stop of the sampler, identification and weight of the filter paper, and any other local atmospheric factors affecting or affected by site conditions, etc., shall be recorded down in detail.
- 4.2.4. For regular impact monitoring, the sampling frequency of at least once in every six-days, shall be strictly observed at all the monitoring stations for 24-hour TSP monitoring. For 1-hour TSP monitoring, the sampling frequency of at least three times in every six-days should be undertaken when the highest dust impact occurs.

#### SAMPLING PROCEDURE AND MONITORING EQUIPMENT

- 4.2.5. High volume samplers (HVSs) in compliance with the following specifications shall be used for carrying out the 1-hour and 24-hour TSP monitoring:
  - 0.6 1.7 m<sup>3</sup> per minute adjustable flow range;
  - Equipped with a timing / control device with +/- 5 minutes accuracy for 24 hours operation;
  - Installed with elapsed-time meter with +/- 2 minutes accuracy for 24 hours operation;
  - Capable of providing a minimum exposed area of 406 cm2;
  - Flow control accuracy: +/- 2.5% deviation over 24-hour sampling period;
  - Equipped with a shelter to protect the filter and sampler;
  - Incorporated with an electronic mass flow rate controller or other equivalent devices;
  - Equipped with a flow recorder for continuous monitoring;



Lam Geotechnics Limited

- Provided with a peaked roof inlet;
- Incorporated with a manometer;
- Able to hold and seal the filter paper to the sampler housing at horizontal position;
- Easily changeable filter; and
- Capable of operating continuously for a 24-hour period.
- 4.2.6. Initial calibration of dust monitoring equipment shall be conducted upon installation and thereafter at bi-monthly intervals. The transfer standard shall be traceable to the internationally recognized primary standard and be calibrated annually. The concern parties such as IEC shall properly document the calibration data for future reference. All the data should be converted into standard temperature and pressure condition.

#### LABORATORY MEASUREMENT / ANALYSIS

- 4.2.7. A clean laboratory with constant temperature and humidity control, and equipped with necessary measuring and conditioning instruments to handle the dust samples collected, shall be available for sample analysis, and equipment calibration and maintenance. The laboratory should be HOKLAS accredited.
- 4.2.8. Filter paper of size 8" x 10" shall be labelled before sampling. It shall be a clean filter paper with no pinholes, and shall be conditioned in a humidity-controlled chamber for over 24-hours and be pre-weighed before use for the sampling.
- 4.2.9. After sampling, the filter paper loaded with dust shall be kept in a clean and tightly sealed plastic bag. The filter paper shall then be returned to the laboratory for reconditioning in the humidity controlled chamber followed by accurate weighing by an electronic balance with readout down to 0.1 mg. The balance shall be regularly calibrated against a traceable standard.
- 4.2.10. All the collected samples shall be kept in a good condition for 6 months before disposal.
- 4.2.11. Current calibration certificates of equipment are presented in Appendix 4.2.



#### 5 MONITORING RESULTS

- 5.0.1. The environmental monitoring will be implemented based on the division of works areas of the designated project managed under the contract with FEP applied by individual contractors. Overall layout showing work areas of various contracts, latest status of work commencement and monitoring stations is shown in *Figure 2.1* and *Figure 4.1*. The monitoring results are presented in according to the Individual Contract(s).
- 5.0.2. In the reporting month, the concurrent contract is:
  - Contract no. HK/2012/08 Wan Chai Development Phase II Central Wan Chai Bypass at Wan Chai West.
- 5.0.3. The environment monitoring schedules for reporting month and coming month are presented in *Appendix 5.1*.

#### 5.1 Noise Monitoring Results

5.1.1 The proposed division of noise monitoring station is summarized in *Table 5.1* below.

#### Table 5.1 Noise Monitoring Station for Contract no. HK/2012/08

Location ID	District	Description
M1a	Wan Chai	Harbour Road Sports Centre

- 5.1.2 Three limit level exceedances were recorded at M1a- Harbour Road Sports Centre on 2, 8, and 15 March 2016 in this reporting month.
- 5.1.3 No construction works for EP-376/2009 was conducted around the concerned location during the time of measurement while operation of multiple air compressors at Ex-Wan Chai Swimming Pool (adjacent to Habour Road Sports Centre immediately opposite to the monitoring station) under non WDII-CWB Contractor was observed as the major noise contribution during monitoring on 2, 8 and 15 March 2016. As such, the exceedances were considered as non-Project related.
- 5.1.4 The noise monitoring results measured in this reporting period are reviewed and summarized.
   Details of the noise monitoring results and graphical presentation can be referred to <u>Appendix</u>
   <u>5.2.</u>

#### 5.2 Air Quality Monitoring Results

5.2.1 The proposed division of air quality monitoring stations are summarized in *Table 5.2* below.



#### Table 5.2 Air Quality Monitoring Station for Contract no. HK/2012/08

Station	Description
CMA5b	Pedestrian Plaza
CMA6a	WDII PRE Site Office

- 5.2.2 No exceedances were recorded in the reporting month.
- 5.2.3 The air quality monitoring results measured in this reporting period are reviewed and summarized. Details of air quality monitoring results and graphical presentation can be referred in *Appendix 5.3*.



#### 5.3 WASTE MONITORING RESULTS

5.3.1 No Inert and non-inert C&D wastes disposed in this reporting month. Details of the waste flow table are summarized in *Table 5.3*.

Table 5.3	Details of Waste Disposal for Contract no. HK/2012/08
1 4.510 010	

Waste Type	Quantity this month	Cumulative Quantity- to-Date	Disposal / Dumping Grounds
Inert C&D materials disposed, m3	NIL	NIL	NIL
Inert C&D materials recycled, m3	NIL	NIL	NIL
Non-inert C&D materials disposed, m3	NIL	NIL	NIL
Non-inert C&D materials recycled, m3	NIL	NIL	NIL
Chemical waste disposed, kg	NIL	NIL	NIL



#### 6 COMPLIANCE AUDIT

6.0.1. The Event Action Plan for construction noise and air quality are presented in <u>Appendix 6.1</u>.

#### 6.1 Noise Monitoring

- 6.1.1 Three limit level exceedances were recorded at M1a- Harbour Road Sports Centre on 2, 8, and 15 March 2016 in this reporting month.
- 6.1.2 No construction works for EP-376/2009 was conducted around the concerned location during the time of measurement while operation of multiple air compressors at Ex-Wan Chai Swimming Pool (adjacent to Habour Road Sports Centre immediately opposite to the monitoring station) under non WDII-CWB Contractor was observed as the major noise contribution during monitoring on 2, 8 and 15 March 2016. As such, the exceedances were considered as non-Project related.

#### 6.2 Air Quality Monitoring

6.1.1. No exceedances were recorded in the reporting month.

#### 6.3 Review of the Reasons for and the Implications of Non-compliance

6.3.1 There was no non-compliance from the site audits in the reporting period. The observations and recommendations made in each individual site audit session were presented in Section 8.

#### 6.4 Summary of action taken in the event of and follow-up on non-compliance

6.4.1 There was no particular action taken since no non-compliance was recorded from the site audits in the reporting period.



#### 7 CUMULATIVE CONSTRUCTION IMPACT DUE TO THE CONCURRENT PROJECTS

- 7.0.1. According to the Condition 3.4 of the EP-376/2009, this section addresses the relevant cumulative construction impact due to the concurrent activities of the current projects including the Central Reclamation Phase III (CRIII), Wan Chai Development Phase II (WDII), Central-WanChai Bypass (CWB), Island Eastern Corridor Link projects (IECL) and Wan Chai Development Phase II Central Wan Chai Bypass at Wan Chai East (CWB Tunnel).
- 7.0.2. According to the Final EM&A report of Central Reclamation Phase III (CRIII) for Contract HK 12/02, the major construction activities were completed by end of January 2014 and no construction activities were undertaken thereafter and the water quality monitoring was completed in October 2011. As such, it is considered that there were no cumulative construction impact due to the concurrent activities of the current projects with the Central Reclamation Phase III (CRIII) undertaken by contractor HK12/02 in the reporting month.
- 7.0.3. According to the construction programme of Central-Wanchai Bypass at Wanchai West at the Central Reclamation Phase III area include structural works for tunnel construction, road works and drainage works, seawall modification, removal of bulkhead wall and P1 Road landscape establishment works were performed in March 2016 reporting month. As no project related exceedance were recorded during the reporting period, cumulative construction impact due to the concurrent activities of the current projects with the Central Reclamation Phase III (CRIII) was considered as insignificant.
- 7.0.4. According to the construction programme of Wan Chai Development Phase II, Central-Wan Chai Bypass and Island Eastern Corridor Link projects, the major construction activities under Wan Chai Development Phase II were tunnel works, D-wall construction at Wan Chai East and culvert construction, seawall installation, piling and ELS works at Wan Chai West. The major construction activities under Central-Wan Chai Bypass and Island Eastern Corridor Link Projects were bridge construction and road works at Central Interchange, Tunnel works at Ex-PCWAW, ELS works and retaining wall construction at Victoria Park, ELS works and tunnel works at TS3; bridge construction, piling and tunnel works at North Point area in the reporting month. In addition, other non-Wan Chai Development Phase II, Central-Wan Chai Bypass and Island Eastern Corridor Link projects was observed undertaken at Wan Chai North area.
- 7.0.5. No significant air impact from construction activities was anticipated in the reporting month. Besides, no project related exceedance was recorded during the water, air and noise environmental monitoring events in the reporting month. Thus, it is evaluated that the cumulative construction impact from the concurrent projects including Central Reclamation Phase III (CRIII), Wan Chai Development Phase II (WDII), Central-WanChai Bypass (CWB), Island Eastern Corridor Link projects (IECL) was insignificant.



#### 8 ENVIRONMENTAL SITE AUDIT

8.0.1. Four site inspections for Contract no. HK/2012/08 were carried out on1, 8, 15 and 22 March 2016 in this reporting period. The results of inspection and outcome are summarized in *Table 8.1.*

<b>Table 8.1</b>	Summary of Environmental Inspections for Contract no. HK/2012/08	8
		-

ltem	Date	Observations	Action taken by Contractor	Outcome
160315_01		Drip tray shall be provided for oil containers on site	provided with drip tray	Completion as observed on 22 March 2016
160322_01				Completion as observed on 29 March 2016



#### 9 COMPLAINTS, NOTIFICATION OF SUMMONS AND PROSECUTION

- 9.0.1. No environmental complaint was received in the reporting period.
- 9.0.2. The details of cumulative complaint log and updated summary of complaints are presented in <u>Appendix 9.1</u>
- 9.0.3. Cumulative statistic on complaints and successful prosecutions are summarized in *Table 9.1* and *Table 9.2* respectively.

Reporting Period	No. of Complaints
Commencement works (May 2015) to February 2016	0
March 2016	0
Total	0

#### Table 9.2 Cumulative Statistics on Successful Prosecutions

Environmental Parameters	Cumulative No. Brought Forward	No. of Successful Prosecutions this month (Offence Date)	Cumulative No. Project-to-Date
Air	0	0	0
Noise	0	0	0
Water	0	0	0
Waste	0	0	0
Total	0	0	0



Lam Geotechnics Limited

#### 10 CONCLUSION

- 10.0.1. The EM&A programme was carried out in accordance with the EM&A Manual requirements, minor alterations to the programme proposed were made in response to changing circumstances.
- 10.0.2. The scheduled construction activities and the recommended mitigation measures for the coming month are listed in *Table 10.1*. The construction programmes of individual contracts are provided in <u>Appendix 10.1</u>.

Table 10.1 Summary of Key Construction Activities of Individual Contract(s) to becommenced in Coming Reporting Month

Contract	Key Construction Works	Recommended Mitigation Measures
No.		
HK/2012/08	Drainage	<ul> <li>Dust control during dust generating works;</li> <li>Implementation of proper noise</li> </ul>
		<ul> <li>pollution control; and</li> <li>Provision of protection to ensure no</li> </ul>
		runoff out of site area or direct discharge into public drainage system



Figure 2.1

Project Layout

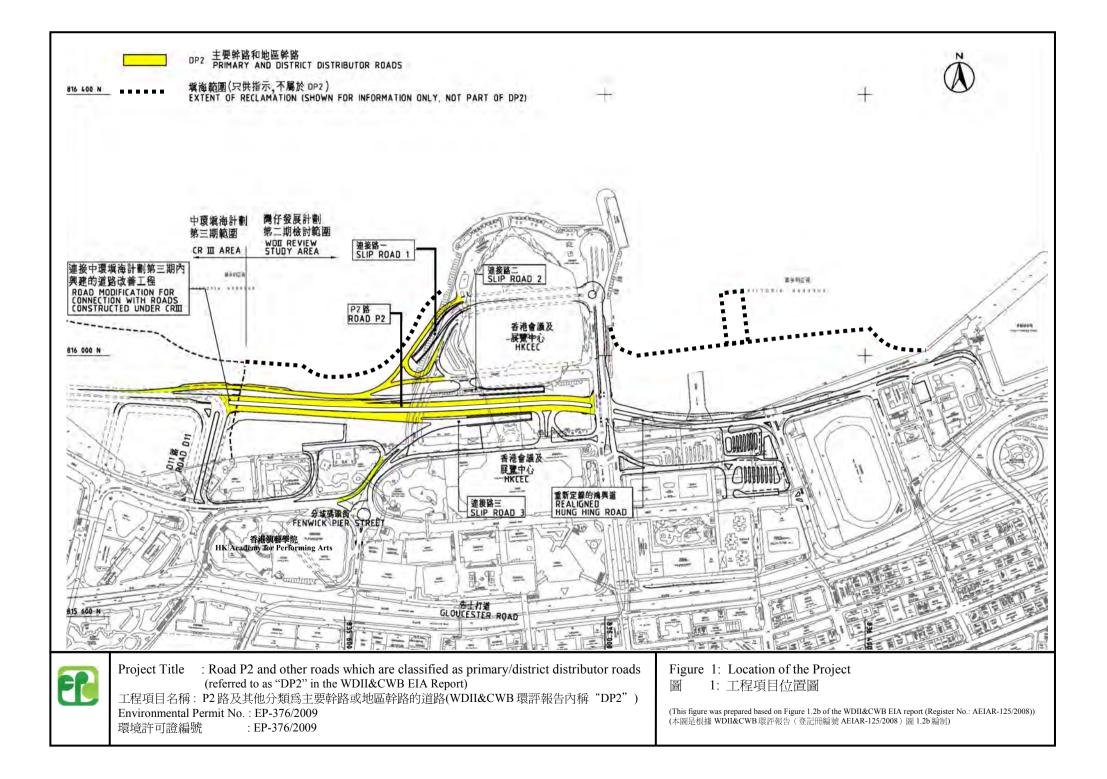




Figure 2.2

**Project Organization Chart** 



### Project Organization Chart

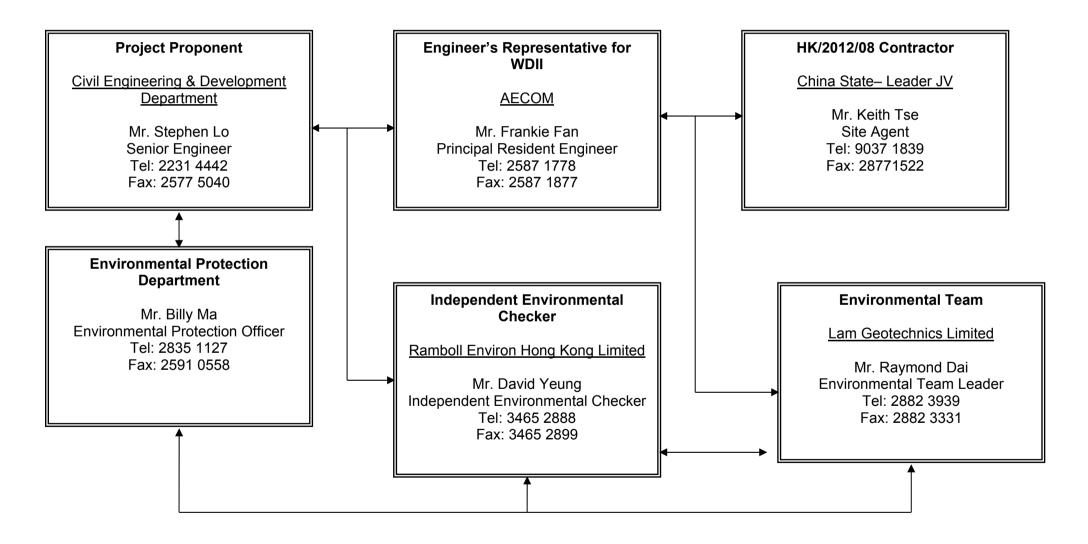
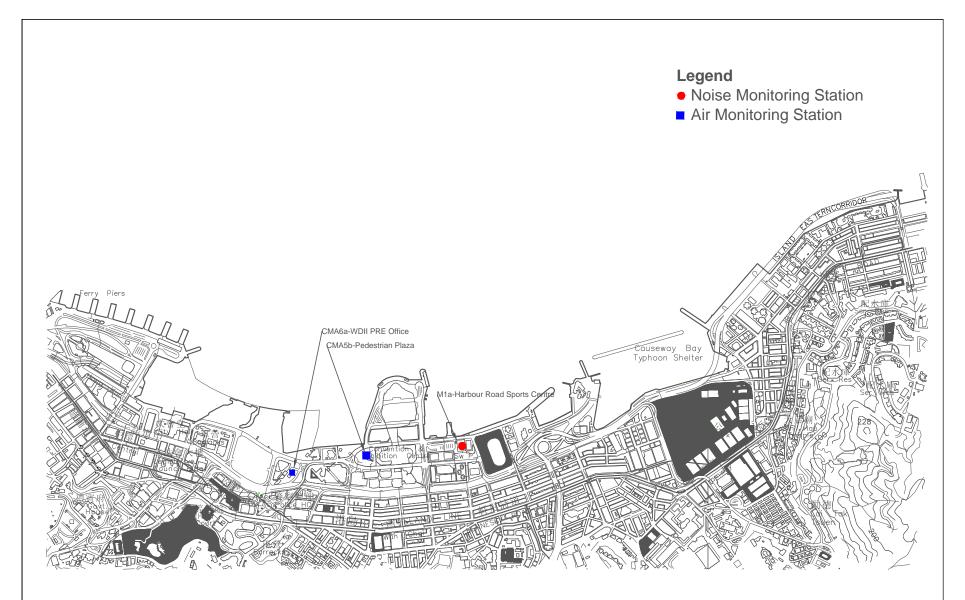




Figure 4.1

Locations of Monitoring Stations



## LOCATIONS OF AIR QUALITY AND NOISE MONITORING STATIONS

Appendix A

 Table A13.1 Implementation Schedule for Air Quality Control

Table A13.2 Implementation Schedule for Noise Control

 Table A13.3 Implementation Schedule for Water Quality Control

 Table A13.4 Implementation Schedule for Waste Management

 Table A13.7 Implementation Schedule for Landscape and Visual



Appendix 3.1

Environmental Mitigation Implementation Schedule

#### IMPLEMENTATION SCHEDULE OF THE PROPOSED MITIGATION MEASURES

#### Table A13.1 Implementation Schedule for Air Quality Control

EIA Ref	Environmental Protection Measures / Mitigation Measures	Location / Timing	Implementation Agent	Impl	ement	tation	stage	Relevant Legislation and Guidelines
				Des	С	0	Dec	
Construction	n Phase							
For the Who	le Project							
\$3.6.5	Four times a day watering of the work site with active operations.	Work site / during construction	Contractor		$\checkmark$			EIAO-TM
S3.8.1	<ul> <li>Implementation of dust suppression measures stipulated in Air Pollution Control (Construction Dust) Regulation. The following mitigation measures, good site practices and a comprehensive dust monitoring and audit programme are recommended to minimise cumulative dust impacts.</li> <li>Strictly limit the truck speed on site to below 10 km per hour and water spraying to keep the haul roads in wet condition;</li> <li>Watering during excavation and material handling;</li> <li>Provision of vehicle wheel and body washing facilities at the exit points of the site, combined with cleaning of public roads where necessary; and</li> <li>Tarpaulin covering of all dusty vehicle loads transported to, from and between site locations.</li> </ul>	Work site / during construction	Contractor		V			

• Des - Design, C - Construction, O – Operation, and Dec – Decommissioning

EIA Ref	<b>Environmental Protection Measures /</b>	Location / Timing	Implementation					<b>Relevant Legislation</b>
	Mitigation Measures		Agent	Des	C	0	Dec	and Guidelines
Constructio								
For the Wh	ole Project							
S4.9.4	<ul> <li>Good Site Practice:</li> <li>Only well-maintained plant shall be operated on-site and plant shall be serviced regularly during the construction program.</li> <li>Silencers or mufflers on construction equipment shall be utilized and shall be properly maintained during the construction program.</li> <li>Mobile plant, if any, shall be sited as far away from NSRs as possible.</li> <li>Machines and plant (such as trucks) that may be in intermittent use shall be shut down between works periods or shall be throttled down to a minimum.</li> <li>Plant known to emit noise strongly in one direction shall, wherever possible, be orientated so that the noise is directed away from the nearby NSRs.</li> <li>Material stockpiles and other structures shall be effectively utilized, wherever practicable, in screening noise from onsite</li> </ul>	Work site / during construction	Contractor					EIAO-TM, NCO
For DP2 –	construction activities.         WDII Major Roads (Road P2)							
S4.8.3 – S4.8.4	Use of quiet powered mechanical equipment, movable noise barrier and temporary noise barrier for the following tasks: Temporary road diversion Resurfacing	Work site / during construction	Contractor		V			EIAO-TM, NCO

• Des - Design, C - Construction, O – Operation, and Dec – Decommissioning

#### Table A13.3 Implementation Schedule for Water Quality Control

EIA Ref	Environmental Protection Measures / Mitigation Measures	Location / Timing	Implementation Agent	Impl	emen	tation	stage	<b>Relevant Legislation</b>
				Des	С	0	Dec	and Guidelines
Constructio	n Phase				I			
For the Who	ole Project							
S5.8	<ul> <li>Construction Runoff and Drainage</li> <li>use of sediment traps, wheel washing facilities for vehicles leaving the site, and adequate maintenance of drainage systems to prevent flooding and overflow;</li> <li>Permanent drainage channels shall incorporate sediment basins or traps and baffles to enhance deposition rates. The design of efficient silt removal facilities shall be based on the guidelines in Appendix A1 of ProPECC PN 1/94;</li> <li>a sediment tank constructed from preformed individual cells of approximately 6 - 8 m3 capacity can be used for settling ground water prior to disposal;</li> <li>Oil interceptors shall be provided in the drainage system for the tunnels and regularly cleaned to prevent flushing during periods of heavy rain; precautions and actions to be taken when a rainstorm is imminent or forecast, and during or after rainstorms. Particular attention shall be paid to the control of any silty surface runoff during storm events;</li> <li>On-site drainage system shall be installed prior to the commencement of other construction activities. Sediment traps shall be</li> </ul>	Work site / during construction	Contractor					ProPECC PN 1/94; WPCO (TM-DSS)

			1	1	1 1	
	installed in order to minimise the sediment loading of the effluent prior to discharge;					
	• All temporary and permanent drainage pipes and culverts provided to facilitate runoff					
	discharge shall be adequately designed for the					
	controlled release of storm flows. All sediment					
	control measures shall be regularly inspected and maintained to ensure proper and efficient					
	operation at all times and particularly following					
	rain storms.					
	<ul> <li>The temporarily diverted drainage shall</li> </ul>					
	be reinstated to its original condition when the					
	construction work is finished or the temporary diversion is no longer required.					
	<ul> <li>All fuel tanks and store areas shall be</li> </ul>					
	provided with locks and be sited on sealed areas,					
	within bunds of a capacity equal to 110% of the					
	storage capacity.					
	<ul> <li>Minimum distances of 100 m shall be</li> </ul>					
	maintained between the storm water discharges and the existing or planned WSD flushing water					
	intakes during construction phase.					
S5.8	Sewage from Construction Work Force	Work site / during	Contractor	$\checkmark$		ProPECC PN 1/94;
	Construction work force sewage discharges on	construction				WPCO (TM-DSS)
	site shall be connected to the existing trunk sewer or sewage treatment facilities. The					
	construction sewage shall be handled by portable					
	chemical toilets prior to the commission of the					
	on-site sewer system. Appropriate numbers of					
	portable toilets shall be provided by a licensed contractor to serve the large number of					
	construction workers over the construction site.					
	The Contractor shall also be responsible for					
	waste disposal and maintenance practices.					

<u>EP-376/20</u>	009					EM&A Manual
\$5.8	<i>Floating Debris and Refuse</i> Collection and removal of floating refuse shall be performed at regular intervals on a daily basis. The contractor shall be responsible for keeping the water within the site boundary and the neighbouring water free from rubbish.	Work site and adjacent water / During the construction period.	Contractor		V	WPCO
\$5.8	Storm Water Discharges Minimum distances of 100 m shall be maintained between the existing or planned stormwater discharges and the existing or planned WSD flushing water intakes.	Work site and adjacent water / During the design and construction period.	Contractor	$\checkmark$	V	WPCO

• Des - Design, C - Construction, O – Operation, and Dec – Decommissioning

# Table A13.4 Implementation Schedule for Waste Management

EIA Ref	Environmental Protection Measures / Mitigation Measures	Location / Timing	Implementation Agent	Implementation stage				<b>Relevant Legislation</b>
				Des	С	0	Dec	and Guidelines
Constructio	on Phase				1			
For the Wh	ole Project							
S6.7.7	<ul> <li>Good Site Practices</li> <li>Recommendations for good site practices during the construction activities include: <ul> <li>nomination of an approved person, such as a site manager, to be responsible for good site practices, arrangements for collection and effective disposal to an appropriate facility, of all wastes generated at the site;</li> <li>training of site personnel in proper waste management and chemical waste handling procedures;</li> <li>provision of sufficient waste disposal points and regular collection for disposal;</li> <li>appropriate measures to minimise windblown litter and dust during transportation of waste by either covering trucks or by transporting wastes in enclosed containers;</li> <li>regular cleaning and maintenance programme for drainage systems, sumps and oil interceptors; and</li> <li>a recording system for the amount of wastes generated, recycled and disposed of (including the disposal sites).</li> </ul> </li> </ul>	Work site / During planning and design stage, and construction stage	Contractor					
S.6.7.8	<ul> <li>Waste Reduction Measures</li> <li>Recommendations to achieve waste reduction include:</li> <li>Sort C&amp;D waste from demolition of the existing waterfront structures to recover</li> </ul>	Work site / During planning and design stage, and construction stage	Contractor	V	V			

EP-376/2009

	<ul> <li>recyclable portions such as metals.</li> <li>Segregation and storage of different types of waste in different containers, skips or stockpiles to enhance reuse or recycling of materials and their proper disposal.</li> <li>Encourage collection of aluminium cans, PET bottles and paper by providing separate labelled bins to enable these wastes to be segregated from other general refuse generated by the work force.</li> <li>Any unused chemicals or those with remaining functional capacity shall be recycled.</li> <li>Use of reusable non-timber formwork, such as in casting the tunnel box sections, to reduce the amount of C&amp;D material.</li> <li>Proper storage and site practices to minimise the potential for damage or contamination of construction materials.</li> <li>Plan and stock construction materials carefully to minimise amount of waste generated and avoid unnecessary generation of waste.</li> </ul>				
S6.7.10	<i>General Refuse</i> General refuse shall be stored in enclosed bins or compaction units separate from C&D material. A licensed waste collector shall be employed by the contractor to remove general refuse from the site, separately from C&D material.	Work site / During the construction period	Contractor	V	Public Health and Municipal Services Ordinance (Cap. 132)
	A collection area shall be provided where wastes can be stored and loaded prior to removal from site. An enclosed and covered area is recommended to reduce the occurrence of 'wind blow' light material.				

S6.7.11	Chemical Wastes	Work site / During	Contractor		Waste Disposal
,,,,,,,,,,,,,,,,,,,,,,,,,,,,,,,,,,,,,,,	After use, chemical wastes (for example,	the	Conductor	•	(Chemical Waste)
	cleaning fluids, solvents, lubrication oil and fuel)	construction period			(General) Regulation
	shall be handled according to the Code of	1			Code of Practice on
	Practice on the Packaging, Labelling and Storage				the Packaging,
	of Chemical Wastes. Spent chemicals shall be				Labelling and Storage
	collected by a licensed collector for disposal at				of Chemical Wastes
	the CWTF or other licensed facility in				
	accordance with the Waste Disposal (Chemical				
	Waste) (General) Regulation.				
56.7.12 -	Construction and Demolition Material	Work site / During	Contractor and	$\checkmark$	DEVB TCW
56.7.13	C&D material shall be sorted on-site into inert	the	Independent		No.6/2010;
	C&D material (that is, public fill) and C&D waste. All the suitable inert C&D material shall	construction period	Environmental Checker		ETWB TCW No.
	be broken down to 250 mm in size for reuse as		Cnecker		33/2002; ETWB TCW No.
	public fill in the WDII reclamation. C&D waste,				19/2005
	such as wood, glass, plastic, steel and other				19/2005
	metals shall be reused or recycled and, as a last				
	resort, disposed of to landfill. A suitable area				
	shall be designated to facilitate the sorting				
	process and a temporary stockpiling area will be				
	required for the separated materials.				
	In order to monitor the disposal of public fill and				
	C&D waste at public fill reception facilities and				
	landfills, respectively, and to control fly tipping,				
	a trip-ticket system shall be included as one of				
	the contractual requirements and implemented				
	by the Environmental Team undertaking the				
	environmental monitoring and audit work.				
	An Independent Environment Checker shall be				
6.7.14	responsible for auditing the results of the system. Bentonite Slurry	Work site / During	Contractor	√	ProPECC PN 1/94
0.7.14	The disposal of residual used bentonite slurry	the	Contractor	N	FIORECC FIN 1/94
	shall follow the good practice guidelines stated	construction period			
	shan tonow the good practice guidennes stated	construction period		I I	

## EP-376/2009

## EM&A Manual

	1		 	
in ProPECC PN 1/94 "Construction Site				
Drainage" and listed as follows:				
<ul> <li>If the disposal of a certain residual</li> </ul>				
quantity cannot be avoided, the used slurry may				
be disposed of at the marine spoil grounds				
subject to obtaining a marine dumping licence				
from EPD on a case-by-case basis.				
<ul> <li>If the used bentonite slurry is intended</li> </ul>				
to be disposed of through the public drainage				
system, it shall be treated to the respective				
effluent standards applicable to foul sewers,				
storm drains or the receiving waters as set out in				
the Technical Memorandum of Standards for				
Effluents Discharged into Drainage and				
Sewerage Systems, Inland and Coastal Waters.				
<ul> <li>If the used bentonite slurry is intended</li> </ul>				
to be disposed to public fill reception facilities, it				
· · ·				
will be mixed with dry soil on site before				
disposal.	<u> </u>			

• Des - Design, C - Construction, O – Operation, and Dec – Decommissioning

## EP-376/2009

# Table A13.7 Implementation Schedule for Landscape and Visual

EIA Ref	Environmental Protection Measures /	Location / Timing	Implementation	Impl	emen	tation	stage	<b>Relevant Legislation</b>
	Mitigation Measures		Agent	Des	С	0	Dec	and Guidelines
Construction	n Phase		I					
For the Who	le Project							
Table 10.5	CM1 Topsoil, where identified, shall be stripped and stored for re-use in the construction of the soft landscape works, where practical.	Work site / During Construction Phase	Contractor	V	V			EIAO TM
Table 10.5	CM2 Existing trees to be retained on site shall be carefully protected during construction.	Work site / During Construction Phase	Contractor	$\checkmark$	$\checkmark$			EIAO TM
Table 10.5	CM3 Trees unavoidably affected by the works shall be transplanted where practical.	Work site / During Construction Phase	Contractor	$\checkmark$	V			EIAO TM
Table 10.5	CM4 Compensatory tree planting shall be provided to compensate for felled trees.	Work site / During Construction Phase	Contractor	$\checkmark$				EIAO TM
Table 10.5	CM5 Control of night-time lighting.	Work site / During Construction Phase	Contractor		V			EIAO TM
Table 10.5	CM6 Erection of decorative screen hoarding compatible with the surrounding setting.	Work site / During Construction Phase	Contractor		$\checkmark$			EIAO TM
For DP2 – W	VDII Major Roads (Road P2)							
Table 10.5	CM1 Topsoil, where identified, shall be stripped and stored for re-use in the construction of the soft landscape works, where practical.	Work site / During Construction Phase	Contractor	V	$\checkmark$			EIAO TM
Table 10.5	CM2 Existing trees to be retained on site shall be carefully protected during construction.	Work site / During Construction Phase	Contractor	$\checkmark$	$\checkmark$			EIAO TM
Table 10.5	CM3 Trees unavoidably affected by the works shall be transplanted where practical.	Work site / During Construction Phase	Contractor	$\checkmark$	$\checkmark$			EIAO TM
Table 10.5	CM4 Compensatory tree planting shall be provided to compensate for felled trees.	Work site / During Construction Phase	Contractor	$\checkmark$	$\checkmark$			EIAO TM
Table 10.5	CM5 Control of night-time lighting.	Work site / During Construction Phase	Contractor		$\checkmark$			EIAO TM
Table 10.5	CM6 Erection of decorative screen hoarding compatible with the surrounding setting.	Work site / During Construction Phase	Contractor		$\checkmark$			EIAO TM

F	P-376/2009	
_	010/2000	

EM&A Manual

				1		
<b>Operation P</b>	hase					
For DP2 – W	DII Major Roads (Road P2)					
Table 10.6,	OM1 Aesthetic design of buildings and road-	Work site / During	CEDD/HyD	$\checkmark$	$\checkmark$	ETWB TCW 2/2004
Figure	related structures,	Design Stage and				
10.5.1-	including viaducts, vent buildings, subways,	Operation Phases				
10.5.5	footbridges					
	and noise barriers and enclosure.					
Table 10.6,	OM3 Buffer Tree and Shrub Planting to screen	Work site / During	CEDD/HyD	$\checkmark$	$\checkmark$	ETWB TCW 2/2004
Figure	proposed roads	Design Stage and				
10.5.1-	and associated structures.	<b>Operation Phases</b>				
10.5.5						
Table 10.6,	OM5 Aesthetic streetscape design.	Work site / During	CEDD/HyD	$\checkmark$	$\checkmark$	ETWB TCW 2/2004
Figure		Design Stage and				
10.5.1-		<b>Operation Phases</b>				
10.5.5						
Table 10.6,	OM6 Aesthetic design of roadside amenity areas	Work site / During	CEDD/HyD	$\checkmark$	$\checkmark$	ETWB TCW 2/2004
Figure		Design Stage and				
10.5.1-		Operation Phases				
10.5.5						

• Des - Design, C - Construction, O – Operation, and Dec – Decommissioning



Appendix 4.1

Action and Limit Level



Lam Geotechnics Limited

# Action and Limit Level

# Action and Limit Level for Noise Monitoring

Time Period	Action Level	Limit Level		
07:00 - 19:00 hours on normal weekdays	When one documented complaint is received.	75 dB(A)		

Notes: If works are to be carried out during restricted hours, the conditions stipulated in the Construction Noise Permit (CNP) issued by the Noise Control Authority have to be followed. \*The Limit level shall be 70 dB(A) and 65 dB(A) for educational institute during normal teaching periods and school examination periods, respectively.

## Action and Limit Level for Air Monitoring

Monitoring Locations	1-hour TSP Le	vel inµg/m3	24-hour TSP Level inµg/m3		
	Action Level	Limit Level	Action Level	Limit Level	
<b>CMA5b</b> Pedestrian Plaza	339.7	500	209.9	260	
CMA6a WDII PRE Site Office	333.0	500	207.1	260	



Appendix 4.2

Copies of Calibration Certificates



Website: www.cigismec.com

E-mail: smec@cigismec.com

Tel : (852) 2873 6860 Fax : (852) 2555 7533



# **CERTIFICATE OF CALIBRATION**

Certificate No.:	15CA0312 02-02		Page:	1 of 2
Item tested				
Description:	Acoustical Calibra	ator (Class 1)		
Manufacturer:	B&K			
Type/Model No.:	4230			
Serial/Equipment No.:	1411076			
Adaptors used:	Yes			
Item submitted by				
Curstomer:	Lam Geotechnics	Limited		
Address of Customer:	2			
Request No.:				
Date of receipt:	12-Mar-2015			
Date of test:	13-Mar-2015			
Reference equipment	used in the calil	bration		
Description:	Model:	Serial No.	Expiry Date:	Traceable to:
Lab standard microphone	B&K 4180	2412857	13-May-2015	SCL
Preamplifier	B&K 2673	2239857	10-Apr-2015	CEPREI
Measuring amplifier	B&K 2610	2346941	08-Apr-2015	CEPREI
Signal generator	DS 360	61227	09-Apr-2015	CEPREI
	34401A	US36087050	01-Dec-2015	CEPREI
Digital multi-meter	044017			
Audio analyzer	8903B	GB41300350	07-Apr-2015	CEPREI

#### Ambient conditions

Temperature:	21 ± 1 °C
Relative humidity:	60 ± 10 %
Air pressure:	1010 ± 5 hPa

#### **Test specifications**

1, The Sound Calibrator has been calibrated in accordance with the requirements as specified in IEC 60942 1997 Annex B and the lab calibration procedure SMTP004-CA-156.

2, The calibrator was tested with its axis vertical facing downwards at the specific frequency using insert voltage technique.

3, The results are rounded to the nearest 0.01 dB and 0.1 Hz and have not been corrected for variations from a reference pressure of 1013.25 hectoPascals as the maker's information indicates that the instrument is insensitive to pressure changes.

#### **Test results**

This is to certify that the sound calibrator conforms to the requirements of annex B of IEC 60942: 1997 for the conditions under which the test was performed. This does not imply that the sound calibrator meets IEC 60942 under any other conditions.

Details of the performed measurements are presented on page 2 of this certificate

Approved Signatory: Huang Jian Min/Feng Jun Qi

13-Mar-2015 Company Chop:



Comments: The results reported in this certificate refer to the conditon of the instrument on the date of calibration and carry no implication regarding the long-term stability of the instrument.

Date:

© Soils & Materials Engineering Co., Ltd.

Form No CARP156-1/Issue 1/Rev D/01/03/2007

Hong Kong Accreditation Service (HKAS) has accredited this laboratory (Reg. No. 028 - CAL) under the Hong Kong Laboratory Accreditation Scheme (HOKLAS) for specific calibration activities as listed in the HOKLAS Directory of Accredited Laboratories. The results shown in this certificate were determined by this laboratory in accordance with its terms of accreditation. Such terms of accreditation stipulate that the results shall be traceable to the International System of Units (S.I.) or recognised measurement standards. This certificate shall not be reproduced except in full.



# 綜合試驗有限公司 SOILS & MATERIALS ENGINEERING CO., LTD.

G/F., 9/F., 12/F., 13/F. & 20/F., Leader Centre, 37 Wong Chuk Hang Road, Aberdeen, Hong Kong. 香港黃竹坑道37號利達中心地下,9樓,12樓,13樓及20樓 E-mail: smec@cigismec.com Website: www.cigismec.com Tel : (852) 2873 6860 Fax : (852) 2555 7533



# **CERTIFICATE OF CALIBRATION**

(Continuation Page)

Certificate No.:

15CA0312 02-02

Page: 2 of 2

#### 1, Measured Sound Pressure Level

The output Sound Pressure Level in the calibrator head was measured at the setting and frequency shown using a calibrated laboratory standard microphone and insert voltage technique. The results are given in below with the estimated uncertainties.

Frequency	Output Sound Pressure	Measured Output	Estimated Expanded
Shown	Level Setting	Sound Pressure Level	Uncertainty
Hz	dB	dB	dB
1000	94.00	94.22	0.10

#### 2, Sound Pressure Level Stability - Short Term Fluctuations

The Short Term Fluctuations was determined by measuring the maximum and minimum of the fast weighted DC output of the B&K 2610 measuring amplifier over a 20 second time interval as required in the standard. The Short Term Fluctuation was found to be:

At 1000 Hz	STF = 0.002 dB
Estimated expanded uncertainty	0.005 dB

#### 3, Actual Output Frequency

The determination of actual output frequency was made using a B&K 4180 microphone together with a B&K 2673 preamplifier connected to a B&K 2610 measuring amplifier. The AC output of the B&K 2610 was taken to an universal counter which was used to determine the frequency averaged over 20 second of operation as required by the standard. The actual output frequency at 1 KHz was:


At 1000 Hz	Actual Frequency = 965.3 Hz	
Estimated expanded uncertainty	0.1 Hz	Coverage factor k = 2.2

#### 4, Total Noise and Distortion

For the Total Noise and Distortion measurement, the unfiltered AC output of the B&K 2610 measuring amplifier was connected to an Agilent Type 8903 B distortion analyser. The TND result at 1 KHz was:

At 1000 Hz	TND = 0.7 %
Estimated expanded uncertainty	0.7 %

The expanded uncertainties have been calculated in accordance with the ISO Publication "Guide to the expression of uncertainty in measurement", and gives an interval estimated to have a level of confidence of 95%. A coverage factor of 2 is assumed unless explicitly stated.



The standard(s) and equipment used in the calibration are traceable to national or international recognised standards and are calibrated on a schedule to maintain the required accuracy level.

© Soils & Materials Engineering Co., Ltd.	

Form No CARP156-2/Issue 1/Rev C/01/05/2005

Hong Kong Accreditation Service (HKAS) has accredited this laboratory (Reg. No. 028 - CAL) under the Hong Kong Laboratory Accreditation Scheme (HOKLAS) for specific calibration activities as listed in the HOKLAS Directory of Accredited Laboratories. The results shown in this certificate were determined by this laboratory in accordance with its terms of accreditation. Such terms of accreditation stipulate that the results shall be traceable to the International System of Units (S.I.) or recognised measurement standards. This certificate shall not be reproduced except in full.





# CERTIFICATE OF CALIBRATION

Item tested							
Description:	Sound Level Meter	(Type 1)		Microphone			
Manufacturer:	B & K			B&K			
Type/Model No.:	2236			4188			
Serial/Equipment No.:	2100736		,	2288941			
Adaptors used:	(H)			18 T			
Item submitted by							
Customer Name:	Lam Geotechnics I	Limited					
Address of Customer:							
Request No .:	A						
Date of receipt:	03-Dec-2015						
Date of test:	04-Dec-2015						
Reference equipment	used in the calibr	ation					
Description:	Model:	Serial No.		Expiry Date:	Trace	eable to:	
Multi function sound calibrator	B&K 4226	2288444		19-Jun-2016	CIGIS	MEC	
Signal generator	DS 360	33873		16-Apr-2016	CEPR	EI	
Signal generator	DS 360	61227		16-Apr-2016	CEPR	El	
Ambient conditions							
Temperature:	22 ± 1 °C						
Relative humidity:	50 ± 10 %						
Air pressure:	1010 ± 10 hPa						

#### Test specifications

- 1, The Sound Level Meter has been calibrated in accordance with the requirements as specified in BS 7580: Part 1: 1997 and the lab calibration procedure SMTP004-CA-152.
- 2. The electrical tests were performed using an electrical signal substituted for the microphone which was removed and replaced by an equivalent capacitance within a tolerance of ±20%.
- The acoustic calibration was performed using an B&K 4226 sound calibrator and corrections was applied for the difference between the free-field and pressure responsess of the Sound Level Meter.

## Test results

This is to certify that the Sound Level Meter conforms to BS 7580: Part 1: 1997 for the conditions under which the test was performed.

Details of the performed measurements are presented on page 2 of this certificate.

Actual Measurement data are documented on worksheets.

Approved Signatory:

Al Huang Jian Min/Feng Jun Qi

05-Dec-2015 Company Chop:



**Comments:** The results reported in this certificate refer to the condition of the instrument on the date of calibration and carry no implication regarding the long-term stability of the instrument.

Date:

© Soils & Materials Engineering Co., Ltd.

Form No.CARP152-1/Issue 1/Rev.C/01/02/2007

Hong Kong Accreditation Service (HKAS) has accredited this laboratory (Reg. No. 028 - CAL) under the Hong Kong Laboratory Accreditation Scheme (HOKLAS) for specific calibration activities as listed in the HOKLAS Directory of Accredited Laboratories. The results shown in this certificate were determined by this laboratory in accordance with its terms of accreditation. Such terms of accreditation stipulate that the results shall be traceable to the International System of Units (S.I.) or recognised measurement standards. This certificate shall not be reproduced except in full.



# 綜合試驗有限公司 SOILS & MATERIALS ENGINEERING CO., LTD.

G/F., 9/F., 12/F., 13/F. & 20/F., Leader Centre, 37 Wong Chuk Hang Road, Aberdeen, Hong Kong. 香港黄门坑道37號利達中心地下,9樓,12樓,13樓及20樓 E-mail: smec@cigismec.com Website: www.cigismec.com

15CA1203 04-01





# CERTIFICATE OF CALIBRATION

(Continuation Page)

Page 2 of 2

#### 1, Electrical Tests

Certificate No .:

The electrical tests were perfomed using an equivalent capacitance substituted for the microphone. The results are given in below with test status and the estimated uncertainties. The "Pass" means the result of the test is inside the tolerances stated in the test specifications. The "-" means the result of test is outside these tolerances.

Test:	Subtest:	Status:	Expanded Uncertanity (dB)	Coverage Factor
Self-generated noise	A	Pass	0.3	
Con gonoratoa noibo	C	Pass	1.0	2.1
	Lin	Pass	2.0	2.2
Linearity range for Leq	At reference range , Step 5 dB at 4 kHz	Pass	0.3	
	Reference SPL on all other ranges	Pass	0.3	
	2 dB below upper limit of each range	Pass	0.3	
	2 dB above lower limit of each range	Pass	0.3	
Linearity range for SPL	At reference range, Step 5 dB at 4 kHz	Pass	0.3	
Frequency weightings	A	Pass	0.3	
	С	Pass	0.3	
	Lin	Pass	0.3	
Time weightings	Single Burst Fast	Pass	0.3	
	Single Burst Slow	Pass	0.3	
Peak response	Single 100µs rectangular pulse	Pass	0.3	
R.M.S. accuracy	Crest factor of 3	Pass	0.3	
Time weighting I	Single burst 5 ms at 2000 Hz	Pass	0.3	
	Repeated at frequency of 100 Hz	Pass	0.3	
Time averaging	1 ms burst duty factor 1/10 <sup>3</sup> at 4kHz	Pass	0.3	
3 3	1 ms burst duty factor 1/10 <sup>4</sup> at 4kHz	Pass	0.3	
Pulse range	Single burst 10 ms at 4 kHz	Pass	0.4	
Sound exposure level	Single burst 10 ms at 4 kHz	Pass	0.4	
Overload indication	SPL	Pass	0.3	
	Leq	Pass	0.4	

#### 2, Acoustic tests

The complete sound level meter was calibrated on the reference range using a B&K 4226 acoustic calibrator with 1000Hz and SPL 94 dB. The sensitivity of the sound level meter was adjusted. The test result at 125 Hz and 8000 Hz are given in below with test status and the estimated uncertainties.

Test:	Subtest	Status	Expanded Uncertanity (dB)	Coverage Factor
Acoustic response	Weighting A at 125 Hz	Pass	0.3	
	Weighting A at 8000 Hz	Pass	0.5	

Response to associated sound calibrator

#### N/A

3,

The expanded uncertainties have been calculated in accordance with the ISO Publication "Guide to the expression of uncertainty in measurement", and gives an interval estimated to have a level of confidence of 95%. A coverage factor of 2 is assumed unless explicitly stated.



The standard(s) and equipment used in the calibration are traceable to national or international recognised standards and are calibrated on a schedule to maintain the required accuracy level.

Soils & Materials Engineering Co., Ltd.

Form No.CARP152-2/Issue 1/Rev.C/01/02/2007

Hong Kong Accreditation Service (HKAS) has accredited this laboratory (Reg. No. 028 - CAL) under the Hong Kong Laboratory Accreditation Scheme (HOKLAS) for specific calibration activities as listed in the HOKLAS Directory of Accredited Laboratories. The results shown in this certificate were determined by this laboratory in accordance with its terms of accreditation. Such terms of accreditation stipulate that the results shall be traceable to the International System of Units (S.I.) or recognised measurement standards. This certificate shall not be reproduced except in full.



TISCH ENVIRONMENTAL, INC. 145 SOUTH MIAMI AVE VILLAGE OF CLEVES, OH 45002 513.467.9000 877.263.7610 TOLL FREE 513.467.9009 FAX

ORIFICE TRANSFER STANDARD CERTIFICATION WORKSHEET TE-5025A								
Date - Jun 30, 2015 Rootsmeter S/N 0438320 Ta (K) - 296 Operator Tisch Orifice I.D 0005 Pa (mm) - 749.3								
					METER	ORFICE		
PLATE OR Run #	VOLUME START (m3)	VOLUME STOP (m3)	DIFF VOLUME (m3)	DIFF TIME (min)	DIFF Hg (mm)	DIFF H2O (in.)		
1 2 3 4 5	NA NA NA NA NA	NA NA NA NA NA	1.00 1.00 1.00 1.00 1.00	1.3930 0.9800 0.8790 0.8350 0.6900	3.2 6.4 7.9 8.7 12.7	2.00 4.00 5.00 5.50 8.00		

## DATA TABULATION

Vstd	(x axis) Qstd	(y axis)		Va	(x axis) Qa	(y axis)
0.9883 0.9841 0.9820 0.9810 0.9757	0.7095 1.0042 1.1172 1.1749 1.4141	1.4090 1.9926 2.2278 2.3365 2.8179		0.9957 0.9915 0.9894 0.9884 0.9830	0.7148 1.0117 1.1256 1.1837 1.4247	0.8889 1.2570 1.4054 1.4740 1.7777
Qstd slop intercept coefficie	(b) = ent (r) =	2.00072 -0.01209 0.99995	Qa slope intercept coefficie	t (b). = ent (r) =	1.25282 -0.00763 0.99995	
y axis =	SQRT [H2O (H	Pa/760) (298/5	Га)]	y axis =	SQRT [H2O (7	[a/Pa]]

# CALCULATIONS

Vstd = Diff. Vol[(Pa-Diff. Hg)/760](298/Ta) Qstd = Vstd/Time

Va = Diff Vol [(Pa-Diff Hg)/Pa] Qa = Va/Time

For subsequent flow rate calculations:

 $Qstd = 1/m\{ [SQRT(H2O(Pa/760)(298/Ta))] - b \}$  $Qa = 1/m\{[SQRT H2O(Ta/Pa)] - b\}$ 

am

Lam Geotechincs Limited

# Calibration Data for High Volume Sampler (TSP Sampler)

Location	:	CMA5b	Calbration Date	:	30-Jan-16
Equipment no.	:	EL222	Calbration Due Date	:	30-Mar-16

## CALIBRATION OF CONTINUOUS FLOW RECORDER

Ambient Condition									
Temperature, T <sub>a</sub>		290		Kelvin	Pressure, P	a	1	1018 mm	
			Orifice T	ransfer Sta	andard Infor	mation			
Equipment No.		EL086			2.000	72	Intercept, bc	-0	.01209
Last Calibration Date		30-Jun-15 $(H \times P_a / 1013.3 \times 298 / T_a)^{1/2}$							
Next Calibration Date		30-Jun-1	6		=	m <sub>c</sub>	$x Q_{std} + b_c$		
				Calibratio	on of TSP				
Calibration	Manometer Reading			C	Q <sub>std</sub>	Conti	nuous Flow	I	с
Point	H (inches of water)			(m <sup>3</sup> / min.) Reco		corder, W	(W(P <sub>a</sub> /1013.3x	298/T <sub>a</sub> ) <sup>1/2</sup> /35.31)	
	(up)	(down)	(difference)	X-	axis	(CFM)		Y-a	axis
1	5.5	5.5	11.0	1.	6904	62		62.9	9949
2	4.4	4.4	8.8	1.	5125		58	58.9	9308
3	3.4	3.4	6.8	1.3	3303		52	52.8	3345
4	2.2	2.2	4.4	1.	0713		46	46.7	7382
5	1.4	1.4	2.8	0.8558		38	38.6	6098	
By Linear Regression of	Y on X								
	Slope, m	=	28.9	045	Int	ercept, b =	= 14	.6750	
Correlation Co	oefficient*	=	0.99	967					
Calibration	Accepted	=	Yes/	No**					

\* if Correlation Coefficient < 0.990, check and recalibration again.

\*\* Delete as appropriate.

Remarks :

Calibrated by	:	LuLu Mar	Checked by	:	Derek Lo
Date	: -	30-Jan-16	Date	:	30-Jan-16



Lam Geotechincs Limited

# Calibration Data for High Volume Sampler (TSP Sampler)

Location	:	CMA6a	Calbration Date	:	30-Jan-16
Equipment no.	:	EL448	Calbration Due Date	:	30-Mar-16

## CALIBRATION OF CONTINUOUS FLOW RECORDER

				Ambient (	Condition					
Temperature, T <sub>a</sub>		290		Kelvin	Pressure, P	a	1	018 mi	mHg	
			Orifice Tr	ansfer Sta	andard Inform	nation				
Equipment No.		EL086		Slope, m <sub>c</sub>	2.000	72	Intercept, bc	-0.01209	Э	
Last Calibration Date		30-Jun-15			$(H \times P_a / 1013.3 \times 298 / T_a)^{1/2}$					
Next Calibration Date		30-Jun-1	6		=	m <sub>c</sub>	$x Q_{std} + b_c$			
				Calibratio	on of TSP					
Calibration	Manometer Reading			c	Q <sub>std</sub>	Conti	nuous Flow	IC		
Point	Н (	inches of v	water)	(m <sup>3</sup>	/ min.)	Recorder, W		(W(P <sub>a</sub> /1013.3x298/T <sub>a</sub> )	<sup>1/2</sup> /35.31)	
	(up)	(down)	(difference)	X-	axis	(CFM)		Y-axis		
1	6.6	6.6	13.2	1.	8511	55		55.8826		
2	5.2	5.2	10.4	1.	6438		50	50.8024		
3	4.0	4.0	8.0	1.	4424		42	42.6740		
4	2.5	2.5	5.0	1.	1416		34	34.5456		
5	1.6	1.6	3.2	0.	9145		26	26.4172		
By Linear Regression of	Y on X									
Slope, m = 31.6			i095 Intercept, b = -2.1475							
Correlation Coefficient* = 0.9				980						
Calibration Accepted = Yes/				₩0**						

\* if Correlation Coefficient < 0.990, check and recalibration again.

**	Delete	as	appropriate.	•
----	--------	----	--------------	---

Remarks :				 
Calibrated by	:	LuLu Mar	Checked by	Derek Lo
Date	:	30-Jan-16	Date :	30-Jan-16



Appendix 5.1

Monitoring Schedules for Reporting Month and Coming Reporting Month

#### Contract No. HK/2015/01

#### Wan Chai Development Phase II and Central-Wan Chai Bypass Sampling, Field Measurement and Testing Works (Stage 3)

#### Environmental Monitoring Schedule

#### March 2016

Sunday	Monday	Tuesday	Wednesday	Thursday	Friday	Saturday
						27-Feb
	00 F. I.			<b>0</b> Mar		5.000
28-Feb	29-Feb	1-Mar	2-Mar	3-Mar	4-Mar	5-Mar
	24hr TSP	1hr TSP	Noise (daytime)			24hr TSP
6-Mar	7-Mar	8-Mar	9-Mar	10-Mar	11-Mar	12-Mar
						24hr TSP
	1hr TSP	Noise (daytime)			24hr TSP (CMA5b)	(CMA6a) 1hr TSP
13-Mar	14-Mar	15-Mar	16-Mar	17-Mar	18-Mar	19-Mar
				24hr TSP	24hr TSP (CMA6a)	
		Noise (daytime)		(CMA5b)	1hr TSP	
20-Mar	21-Mar	22-Mar	23-Mar	24-Mar	25-Mar	26-Mar
		Noise (daytime)	24hr TSP (CMA5b)	24hr TSP (CMA6a) 1hr TSP		

#### Contract No. HK/2015/01 Wan Chai Development Phase II and Central-Wan Chai Bypass Sampling, Field Measurement and Testing Works (Stage 3)

Tentative Environmental Monitoring Schedule

April 2016

Sunday	Monday	Tuesday	Wednesday	Thursday	Friday	Saturday
27-Mar	28-Mar	29-Mar	30-Mar	31-Mar	1-Apr	2-Apr
		24hr TSP			24hr TSP	
			1hr TSP			1hr TSP
		Noise (daytime)	Noise (daytime)			
0.1	4.4	5.4	0.4	7 4	0.4	0.4
3-Apr	4-Apr	5-Apr	6-Apr	7-Apr	8-Apr	9-Apr
				24hr TSP		
					1hr TSP	
		Noise (daytime)	Noise (daytime)			
10-Apr	11-Apr	12-Apr	13-Apr	14-Apr	15-Apr	16-Apr
			24hr TSP			
			2411 15P			
				1hr TSP		
	Noise (daytime)	Noise (daytime)				
17-Apr	18-Apr	19-Apr	20-Apr	21-Apr	22-Apr	23-Apr
		24hr TSP				
			1hr TSP			
	Noise (daytime)	Noise (daytime)				
24 Artr	25-Apr	26-Apr				
24-Apr	∠5-Apr	∠o-Apr				
	24hr TSP					
		1hr TSP				
	Noise (daytime)	Noise (daytime)				



Appendix 5.2

Noise Monitoring Results and Graphical Presentations

## Noise Monitoring Result for EP-376/2009

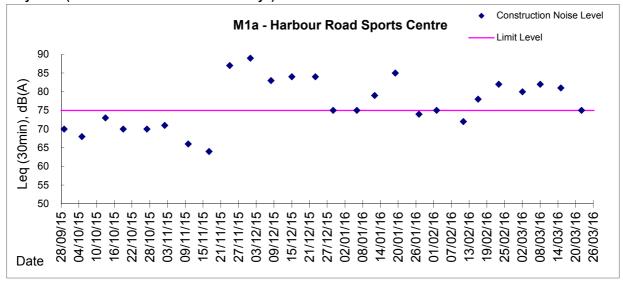
# Day Time (0700 - 1900hrs on normal weekdays)

Location: M1a - Harbour Road Sports Centre

			Measur	ement Noi	se Level	Baseline Level	Construction Noise Level	Limit Level
Date	Time	Weather	Leq	L10	L90	Leq	Leq	Leq
02/03/16	15:53	Fine	80.7	82.5	76.0	73	80	75
08/03/16	10:15	Cloudy	82.3	83.0	81.5	73	82	75
15/03/16	10:15	Cloudy	81.5	84.0	76.5	73	81	75
22/03/16	13:50	Cloudy	77.0	78.5	74.0	73	75	75



Graphic Presentation of Noise Monitoring Result Day Time (0700 - 1900hrs on normal weekdays)





Appendix 5.3

Air Quality Monitoring Results and Graphical Presentations

Limit Level -

Location: CMA5b - Pedestrian Plaza

#### Report on 24-hour TSP monitoring for EP-376/2009 Action Level - 209.9 µg/m3

209.9	µg/m3
260	µg/m3

Date	Sampling	Weather	Filter paper	Filter Weigl	nt, g	Elapse Tim	e, hr	Sampling	Flo	w Rate, m <sup>3</sup> /i	min	Total	TSP Level,
	Time	Condition	no.	Initial	Final	Initial	Final	Time, hr	Initial, Q <sub>si</sub>	Final, Q <sub>sf</sub>	Average	Volume, m <sup>3</sup>	μg/m <sup>3</sup>
29-Feb-16	8:00	Fine	014703	2.8193	2.9856	6233.08	6257.08	24.00	0.77	0.78	0.78	1117	148.8
5-Mar-16	8:00	Cloudy	014787	2.8259	2.9839	6260.08	6284.08	24.00	0.77	0.76	0.76	1100	143.6
11-Mar-16	8:00	Cloudy	013949	2.8108	2.9202	6287.08	6311.08	24.00	0.86	0.85	0.85	1227	89.2
17-Mar-16	8:00	Cloudy	014934	2.7956	2.8979	6314.09	6338.09	24.00	0.81	0.77	0.79	1131	90.4
23-Mar-16	8:00	Rainy	014899	2.8310	2.9189	6341.09	6365.09	24.00	0.75	0.76	0.76	1090	80.6

Report on 1-hour TSP monitoring for EP-376/2009 Action Level - 339.7 µg/m3 Limit Level - 500 µg/m3

Date	Sampling	Weather	Filter paper	Filter Weigh	nt, g	Elapse Tim	e, hr	Sampling	Flo	w Rate, m <sup>3</sup> /	min	Total	TSP Level
	Time	Condition	no.	Initial	Final	Initial	Final	Time, hr	Initial, Q <sub>si</sub>	Final, Q <sub>sf</sub>	Average	Volume, m <sup>3</sup>	<sup>3</sup> μg/m <sup>3</sup>
1-Mar-16	8:26	Fine	014711	2.8170	2.8272	6257.08	6258.08	1.00	0.85	0.85	0.85	51	200.9
1-Mar-16	10:05	Fine	014706	2.8158	2.8261	6258.08	6259.08	1.00	0.78	0.78	0.78	47	220.5
1-Mar-16	13:00	Fine	014809	2.8201	2.8311	6259.08	6260.08	1.00	0.78	0.78	0.78	47	235.5
7-Mar-16	8:38	Cloudy	014792	2.8248	2.8310	6284.08	6285.08	1.00	0.77	0.77	0.77	46	134.9
7-Mar-16	9:54	Cloudy	013946	2.8169	2.8240	6285.08	6286.08	1.00	0.77	0.77	0.77	46	154.5
7-Mar-16	13:00	Cloudy	013963	2.8261	2.8365	6286.08	6287.08	1.00	0.90	0.90	0.90	54	192.6
12-Mar-16	8:44	Cloudy	014782	2.8289	2.8375	6311.09	6312.09	1.00	0.78	0.85	0.81	49	176.1
12-Mar-16	10:13	Cloudy	014777	2.8409	2.8462	6312.09	6313.09	1.00	0.78	0.78	0.78	47	113.2
12-Mar-16	13:00	Cloudy	014955	2.7887	2.7960	6313.09	6314.09	1.00	0.78	0.78	0.78	47	156.0
18-Mar-16	8:44	Cloudy	014995	2.7998	2.8112	6338.09	6339.09	1.00	0.80	0.83	0.82	49	233.0
18-Mar-16	10:13	Cloudy	014991	2.8117	2.8212	6339.09	6340.09	1.00	0.90	0.90	0.90	54	176.1
18-Mar-16	13:00	Cloudy	014925	2.8070	2.8137	6340.09	6341.09	1.00	0.77	0.77	0.77	46	145.9
24-Mar-16	9:00	Rainy	014896	2.8492	2.8524	6365.09	6366.09	1.00	0.76	0.76	0.76	46	69.9
24-Mar-16	10:16	Rainy	014892	2.8250	2.8278	6366.09	6367.09	1.00	0.76	0.76	0.76	46	61.1
24-Mar-16	13:00	Rainy	014888	2.8228	2.8257	6367.09	6368.09	1.00	0.76	0.76	0.76	46	63.3

Location: CMA6a - WDII PRE Office

## Report on 24-hour TSP monitoring for EP-376/2009

Action Level -	207.1 µg/m3
Limit Level -	260 µg/m3

Date	Sampling	Weather	Filter	Filter Weigh	Filter Weight, g Ela Initial Final		e, hr	Sampling	Flo	w Rate, m³/ı	nin	Total	TSP Level,
	Time	Condition	paper no.	Initial			Final	Time, hr	Initial, Q <sub>si</sub>	Final, Q <sub>sf</sub>	Average	Volume, m <sup>3</sup>	μ <b>g</b> /m³
29-Feb-16	8:00	Fine	014752	2.8205	3.0398	21324.25	21348.25	24.00	1.24	1.24	1.24	1788	122.6
5-Mar-16	8:00	Cloudy	014799	2.8096	3.0200	21351.26	21375.26	24.00	1.23	1.23	1.23	1772	118.7
12-Mar-16	14:10	Cloudy	014944	2.7866	2.8736	21381.26	21405.26	24.00	1.25	1.24	1.24	1790	48.6
18-Mar-16	14:10	Cloudy	013922	2.8084	2.9039	21432.26	21456.26	24.00	1.24	1.23	1.24	1779	53.7
24-Mar-16	14:27	Rainy	014886	2.8350	2.9437	80.43	104.43	24.00	1.17	1.18	1.17	1692	64.3
Remarks: Due to interruption of electricity, the 24hr TSP monitoring was rescheduled from 11, 17 and 23 March 2016 to 12, 18 and 24 March 2016 respectively.													

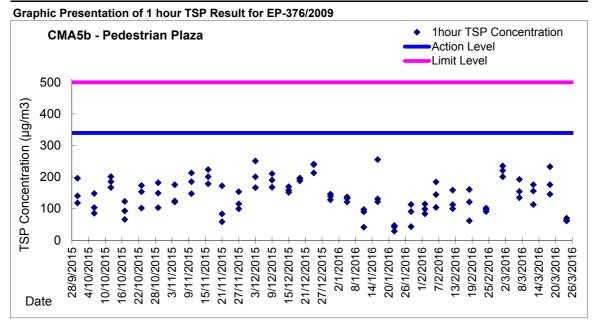
Report on 1-hour TSP monitoring for EP-376/2009Action Level -333 µg/m3Limit Level -500 µg/m3

Date	Sampling	Weather	Filter	Filter Weigh	nt, g	Elapse Tim	e, hr	Sampling	Flo	w Rate, m³/i	min	Total	TSP Level,
	Time	Condition	paper no.	Initial	Final	Initial	Final	Time, hr	Initial, Q <sub>si</sub>	Final, Q <sub>sf</sub>	Average	Volume, m <sup>3</sup>	μg/m³
1-Mar-16	8:15	Fine	014714	2.8280	2.8437	21348.25	21349.25	1.00	1.24	1.24	1.24	75	210.4
1-Mar-16	9:45	Fine	014805	2.8192	2.8311	21349.26	21350.26	1.00	1.24	1.24	1.24	75	159.4
1-Mar-16	13:00	Fine	014802	2.8257	2.8372	21350.26	21351.26	1.00	1.24	1.24	1.24	75	154.1
7-Mar-16	8:30	Cloudy	013961	2.8308	2.8385	21375.26	21376.26	1.00	1.23	1.23	1.23	74	104.1
7-Mar-16	9:40	Cloudy	013958	2.8132	2.8238	21376.26	21377.26	1.00	1.29	1.29	1.29	78	136.5
7-Mar-16	17:00	Cloudy	013952	2.8271	2.8355	21377.26	21378.26	1.00	1.23	1.23	1.23	74	113.6
12-Mar-16	8:30	Cloudy	014796	2.8242	2.8285	21378.26	21379.26	1.00	1.31	1.31	1.31	78	54.8
12-Mar-16	10:00	Cloudy	014953	2.7715	2.7781	21379.26	21380.26	1.00	1.31	1.31	1.31	78	84.1
12-Mar-16	13:00	Cloudy	014949	2.7729	2.7805	21380.26	21381.26	1.00	1.25	1.25	1.25	75	101.7
18-Mar-16	8:30	Cloudy	014943	2.7762	2.7859	21429.26	21430.26	1.00	1.26	1.26	1.26	76	128.1
18-Mar-16	10:00	Cloudy	014940	2.7892	2.7988	21430.26	21431.26	1.00	1.23	1.23	1.23	74	129.9
18-Mar-16	13:00	Cloudy	014916	2.7866	2.8077	21431.26	21432.26	1.00	1.23	1.23	1.23	74	285.5
24-Mar-16	8:30	Rainy	014902	2.8103	2.8235	21456.28	21457.28	1.00	1.37	1.37	1.37	82	160.7
24-Mar-16	10:00	Rainy	014874	2.8260	2.8325	21457.28	21458.28	1.00	1.37	1.37	1.37	82	79.2
24-Mar-16	13:00	Rainy	014884	2.8338	2.8383	21458.28	21459.28	1.00	1.37	1.37	1.37	82	54.8

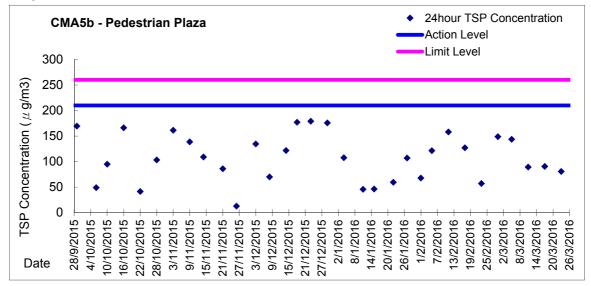


Contract No. HK/2015/01 Wanchai Development Phase II and Central Wanchai Bypass

Sampling, Field Measurement and Testing Work (Stage 3)



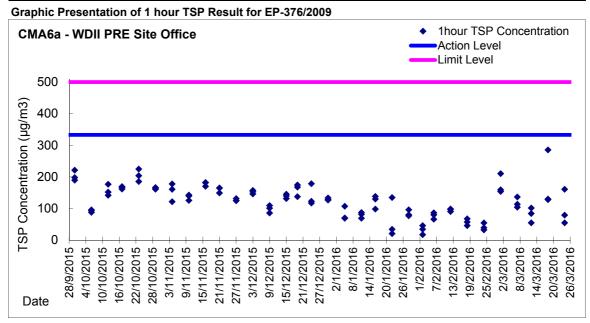
#### Graphic Presentation of 24 hour TSP Result for EP-376/2009

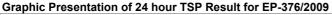


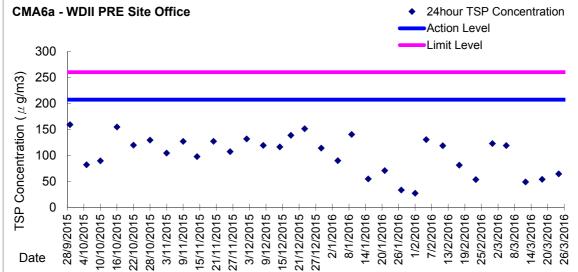
am

Contract No. HK/2015/01 Wanchai Development Phase II and Central Wanchai Bypass

Sampling, Field Measurement and Testing Work (Stage 3)









Appendix 6.1

**Event Action Plans** 



# **Event/Action Plan for Construction Noise**

EVENT		A	CTION	
	ET	IEC	ER	CONTRACTOR
Action Level being exceeded	<ol> <li>Notify ER, IEC and Contractor;</li> <li>Carry out investigation;</li> <li>Report the results of investigation to the IEC, ER and Contractor;</li> <li>Discuss with the IEC and Contractor on remedial measures required;</li> <li>Increase monitoring frequency to check mitigation effectiveness.</li> <li>(The above actions should be taken within 2 working days after the exceedance is identified)</li> </ol>	<ol> <li>Review the investigation results submitted by the ET;</li> <li>Review the proposed remedial measures by the Contractor and advise the ER accordingly;</li> <li>Advise the ER on the effectiveness of the proposed remedial measures.</li> <li>(The above actions should be taken within 2 working days after the exceedance is identified)</li> </ol>	<ol> <li>Confirm receipt of notification of failure in writing;</li> <li>Notify Contractor;</li> <li>In consolidation with the IEC, agree with the Contractor on the remedial measures to be implemented;</li> <li>Supervise the implementation of remedial measures.</li> <li>(The above actions should be taken within 2 working days after the exceedance is identified)</li> </ol>	<ol> <li>Submit noise mitigation proposals to IEC and ER;</li> <li>Implement noise mitigation proposals.</li> <li>(The above actions should be taken within 2 working days after the exceedance is identified)</li> </ol>



EVENT		A	CTION	
	ET	IEC	ER	CONTRACTOR
Limit Level being exceeded	<ol> <li>Inform IEC, ER, Contractor and EPD;</li> <li>Repeat measurements to confirm findings;</li> <li>Increase monitoring frequency;</li> <li>4. Identify source and investigate the cause of exceedance;</li> <li>5. Carry out analysis of Contractor's working procedures;</li> <li>6. Discuss with the IEC, Contractor and ER on remedial measures required;</li> <li>Assess effectiveness of Contractor's remedial actions and keep IEC, EPD and ER informed of the results;</li> <li>If exceedance stops, cease additional monitoring.</li> <li>(The above actions should be taken within 2 working days after the exceedance is identified)</li> </ol>	actions; 2. Review Contractor's remedial actions whenever necessary to assure their effectiveness and advise the ER accordingly.	<ol> <li>Confirm receipt of notification of failure in writing;</li> <li>Notify Contractor;</li> <li>In consolidation with the IEC, agree with the Contractor on the remedial measures to be implemented;</li> <li>Supervise the implementation of remedial measures;</li> <li>If exceedance continues, consider stopping the Contractor to continue working on that portion of work which causes the exceedance until the exceedance is abated.</li> <li>(The above actions should be taken within 2 working days after the exceedance is identified)</li> </ol>	<ol> <li>Take immediate action to avoid further exceedance;</li> <li>Submit proposals for remedial actions to IEC and ER within 3 working days of notification;</li> <li>Implement the agreed proposals;</li> <li>Submit further proposal if problem still not under control;</li> <li>Stop the relevant portion of works as instructed by the ER until the exceedance is abated.</li> <li>(The above actions should be taken within 2 working days after the exceedance is identified)</li> </ol>



# Event / Action Plan for Construction Air Quality

EVENT		ACTION		
EVENT	ET	IEC	ER	CONTRACTOR
ACTION LEVEL				
1. Exceedance for one sample	<ol> <li>Identify source, investigate the causes of exceedance and propose remedial measures;</li> <li>Inform IEC and ER;</li> <li>Repeat measurement to confirm finding;</li> <li>Increase monitoring frequency to daily.</li> <li>(The above actions should be taken within 2 working days after the exceedance is identified)</li> </ol>	<ol> <li>Check monitoring data submitted by ET;</li> <li>Check Contractor's working method.</li> <li>(The above actions should be taken within 2 working days after the exceedance is identified)</li> </ol>	Notify Contractor.     (The above actions should be taken within 2     working days after the exceedance is identified)	<ol> <li>Rectify any unacceptable practice;</li> <li>Amend working methods if appropriate. (The above actions should be taken within 2 working days after the exceedance is identified)</li> </ol>
2. Exceedance for two or more consecutive samples	<ol> <li>Identify source;</li> <li>Inform IEC and ER;</li> <li>Advise the ER on the effectiveness of the proposed remedial measures;</li> <li>Repeat measurements to confirm findings;</li> <li>Increase monitoring frequency to daily;</li> <li>Discuss with IEC and Contractor on remedial actions required;</li> <li>If exceedance continues, arrange meeting with IEC and ER;</li> <li>If exceedance stops, cease additional monitoring. (The above actions should be taken within 2 working days after the exceedance is identified)</li> </ol>	<ol> <li>Check monitoring data submitted by ET;</li> <li>Check Contractor's working method;</li> <li>Discuss with ET and Contractor on possible remedial measures;</li> <li>Advise the ET on the effectiveness of the proposed remedial measures;</li> <li>Supervise Implementation of remedial measures.</li> <li>(The above actions should be taken within 2 working days after the exceedance is identified)</li> </ol>	<ol> <li>Confirm receipt of notification of failure in writing;</li> <li>Notify Contractor;</li> <li>Ensure remedial measures properly implemented.</li> <li>(The above actions should be taken within 2 working days after the exceedance is identified)</li> </ol>	<ol> <li>Submit proposals for remedial to ER within 3 working days of notification;</li> <li>Implement the agreed proposals;</li> <li>Amend proposal if appropriate.</li> <li>(The above actions should be taken within 2 working days after the exceedance is identified)</li> </ol>
LIMIT LEVEL				
1. Exceedance for one sample	<ol> <li>Identify source, investigate the causes of exceedance and propose remedial measures;</li> <li>Inform ER, Contractor and EPD;</li> <li>Repeat measurement to confirm finding;</li> <li>Increase monitoring frequency to daily;</li> <li>Assess effectiveness of Contractor's remedial actions and keep IEC, EPD and ER informed of the results.</li> <li>(The above actions should be taken within 2 working days after the exceedance is identified)</li> </ol>	<ol> <li>Check monitoring data submitted by ET;</li> <li>Check Contractor's working method;</li> <li>Discuss with ET and Contractor on possible remedial measures;</li> <li>Advise the ER on the effectiveness of the proposed remedial measures;</li> <li>Supervise implementation of remedial measures.</li> <li>(The above actions should be taken within 2 working days after the exceedance is identified)</li> </ol>	<ol> <li>Confirm receipt of notification of failure in writing;</li> <li>Notify Contractor;</li> <li>Ensure remedial measures properly implemented.</li> <li>(The above actions should be taken within 2 working days after the exceedance is identified)</li> </ol>	<ol> <li>Take immediate action to avoid further exceedance;</li> <li>Submit proposals for remedial actions to IEC within 3 working days of notification;</li> <li>Implement the agreed proposals;</li> <li>Amend proposal if appropriate.</li> <li>(The above actions should be taken within 2 working days after the exceedance is identified)</li> </ol>
2. Exceedance for two or more consecutive samples	<ol> <li>Notify IEC, ER, Contractor and EPD;</li> <li>Identify source;</li> <li>Repeat measurement to confirm findings;</li> <li>Increase monitoring frequency to daily;</li> <li>Carry out analysis of Contractor's working procedures to determine possible mitigation to be implemented;</li> <li>Arrange meeting with IEC and ER to discuss the remedial actions to be taken;</li> <li>Assess effectiveness of Contractor's remedial actions and keep IEC, EPD and ER informed of the results;</li> <li>If exceedance stops, cease additional monitoring. (The above actions should be taken within 2 working days after the exceedance is identified)</li> </ol>	<ol> <li>Discuss amongst ER, ET, and Contractor on the potential remedial actions;</li> <li>Review Contractor's remedial actions whenever necessary to assure their effectiveness and advise the ER accordingly;</li> <li>Supervise the implementation of remedial measures.</li> </ol>	<ol> <li>Confirm receipt of notification of failure in writing;</li> <li>Notify Contractor;</li> <li>In consolidation with the IEC, agree with the Contractor on the remedial measures to be implemented;</li> <li>Ensure remedial measures properly implemented;</li> <li>If exceedance continues, consider what portion of the work is responsible and instruct the Contractor to stop that portion of work until the exceedance is abated.</li> <li>(The above actions should be taken within 2 working days after the exceedance is identified)</li> </ol>	<ol> <li>Take immediate action to avoid further exceedance;</li> <li>Submit proposals for remedial actions to IEC within 3 working days of notification;</li> <li>Implement the agreed proposals;</li> <li>Resubmit proposals if problem still not under control;</li> <li>Stop the relevant portion of works as determined by the ER until the exceedance is abated. (The above actions should be taken within 2 working days after the exceedance is identified)</li> </ol>



# Event and Action Plan for Marine Water Quality

EVENT		ACTION		
	ET	IEC	ER	CONTRACTOR
Action level being exceeded by one sampling day	Repeat in-situ measurement to confirm findings; Identify source(s) of impact; Inform IEC and Contractor; Check monitoring data, all plant, equipment and Contractor's working methods; Discuss mitigation measures with IEC and Contractor; (The above actions should be taken within 1 working day after the exceedance is identified) Repeat measurement on next day of exceedance.	Discuss with ET and Contractor on the mitigation measures; Review proposals on mitigation measures submitted by Contractor and advise the ER accordingly; Assess the effectiveness of the implemented mitigation measures. (The above actions should be taken within 1 working day after the exceedance is identified)	Discuss with IEC on the proposed mitigation measures; Make agreement on the mitigation measures to be implemented. (The above actions should be taken within 1 working day after the exceedance is identified)	Inform the ER and confirm notification of the non-compliance in writing; Rectify unacceptable practice; Check all plant and equipment; Consider changes of working methods; Discuss with ET and IEC and propose mitigation measures to IEC and ER; Implement the agreed mitigation measures. (The above actions should be taken within 1 working day after the exceedance is identified)
Action level being exceeded by more than one consecutive sampling days	Identify source(s) of impact; Inform IEC and Contractor; Check monitoring data, all plant, equipment and Contractor's working methods; Discuss mitigation measures with IEC and Contractor; Ensure mitigation measures are implemented; Prepare to increase the monitoring frequency to daily; (The above actions should be taken within 1 working day after the exceedance is identified) Repeat measurement on next working day of exceedance.	Discuss with ET and Contractor on the mitigation measures; Review proposals on mitigation measures submitted by Contractor and advise the ER accordingly; Assess the effectiveness of the implemented mitigation measures. (The above actions should be taken within 1 working day after the exceedance is identified)	Discuss with IEC on the proposed mitigation measures; Make agreement on the mitigation measures to be implemented; Assess the effectiveness of the implemented mitigation measures. (The above actions should be taken within 1 working day after the exceedance is identified)	Inform the Engineer and confirm notification of the non-compliance in writing; Rectify unacceptable practice; Check all plant and equipment; Consider changes of working methods; Discuss with ET and IEC and propose mitigation measures to IEC and ER within 3 working days; Implement the agreed mitigation measures. (The above actions should be taken within 1 working day after the exceedance is identified)



EVENT	ACTION											
	ET	IEC	ER	CONTRACTOR								
Limit level being exceeded by one sampling day	Repeat in-situ measurement to confirm findings; Identify source(s) of impact; Inform IEC, contractor and EPD; Check monitoring data, all plant, equipment and Contractor's working methods; Discuss mitigation measures with IEC, ER and Contractor; Ensure mitigation measures are implemented; Increase the monitoring frequency to daily until no exceedance of Limit level. (The above actions should be taken within 1 working day after the exceedance is identified)	Discuss with ET and Contractor on the mitigation measures; Review proposals on mitigation measures submitted by Contractor and advise the ER accordingly; Assess the effectiveness of the implemented mitigation measures. (The above actions should be taken within 1 working day after the exceedance is identified)	Discuss with IEC, ET and Contractor on the proposed mitigation measures; Request Contractor to critically review the working methods; Make agreement on the mitigation measures to be implemented; Assess the effectiveness of the implemented mitigation measures. (The above actions should be taken within 1 working day after the exceedance is identified)	Inform the Engineer and confirm notification of the non-compliance in writing; Rectify unacceptable practice; Check all plant and equipment; Consider changes of working methods; Discuss with ET , IEC and ER and propose mitigation measures to IEC and ER within 3 working days; Implement the agreed mitigation measures. (The above actions should be taken within 1 working day after the exceedance is identified)								
Limit level being exceeded by more than one consecutive sampling days	Identify source(s) of impact; Inform IEC, contractor and EPD; Check monitoring data, all plant, equipment and Contractor's working methods; Discuss mitigation measures with IEC, ER and Contractor; Ensure mitigation measures are implemented; Increase the monitoring frequency to daily until no exceedance of Limit level for two consecutive days. (The above actions should be taken within 1 working day after the exceedance is identified)	Discuss with ET and Contractor on the mitigation measures; Review proposals on mitigation measures submitted by Contractor and advise the ER accordingly; Assess the effectiveness of the implemented mitigation measures. (The above actions should be taken within 1 working day after the exceedance is identified)	Discuss with IEC, ET and Contractor on the proposed mitigation measures; Request Contractor to critically review the working methods; Make agreement on the mitigation measures to be implemented; Assess the effectiveness of the implemented mitigation measures; Consider and instruct, if necessary, the Contractor to slow down or to stop all or part of the marine work until no exceedance of Limit level. (The above actions should be taken within 1 working day after the exceedance is identified)	Inform the ER and confirm notification of the non-compliance in writing; Rectify unacceptable practice; Check all plant and equipment; Consider changes of working methods; Discuss with ET, IEC and ER and propose mitigation measures to IEC and ER within 3working days; Implement the agreed mitigation measures; As directed by the Engineer, to slow down or to stop all or part of the marine work or construction activities. (The above actions should be taken within 1 working day after the exceedance is identified)								



# Event and Action Plan for Odour Patrol

Event		ACTION
	Person-in-charge of Odour Monitoring	Implementation Agent Identified by CEDD
Action Level		
Exceedance of Action Level	<ol> <li>Identify source/reason of exceedance;</li> <li>Repeat odour patrol to confirm finding.</li> </ol>	<ol> <li>Carry out investigation to identify the source/reason of exceedance;</li> <li>Rectify any unacceptable practice</li> <li>Implement more mitigation measures if necessary;</li> <li>Inform EPD or MD if exceedance is considered to be caused by expedient connections or floating debris.</li> </ol>
Limit Level		
Exceedance of Limit Level	<ol> <li>Identify source / reason of exceedance;</li> <li>Repeat odour patrol to confirm findings;</li> <li>Increase odour patrol frequency;</li> <li>If exceedance stops, cease additional odour patrol.</li> </ol>	<ol> <li>Carry out investigation to identify the source/reason of exceedance. Investigation shall be completed within 2 weeks;</li> <li>Rectify any unacceptable practice;</li> <li>Formulate remedial actions;</li> <li>Ensure remedial actions properly implemented;</li> <li>If exceedance continues, consider what more/enhanced mitigation measures shall be implemented;</li> <li>Inform EPD or MD if exceedance is considered to be caused by expedient connections or floating debris.</li> </ol>



Appendix 6.2

Summary for Notification of Exceedance



Ref. No.	Date	Time	Location	Construction Noise Level	Unit	Action Level	Limit Level	Follow-up action	
X_16N015	2-Mar-16	15:53	M1a-Habour Road Sports Centre	80	Leq(30-min)	when one documented complaint was received.	75	Possible reason:	Operation of air compressor at Ex- Wan Chai Swimming Pool (adjacent to Habour Road Sports Centre) under non WDII-CWB Contractor.
						received.		Action taken / to be taken: Remarks / Other Obs:	Repeat measurement to confirm result and reviewed the trend of noise measurement. Analysis of contractor's working procedure. No construction works for EP-376/2009 was conducted by Contract HK/2012/08 around the concerned location during the time of measurement while operation of multiple air compressors at Ex- Wan Chai Swimming Pool (adjacent to Habour Road Sports Centre immediately opposite to the monitoring station) under non WDII-CWB Contractor was observed as the major noise contribution during monitoring. As such, the exceedance was considered as non-Project related.
X_16N018	8-Mar-16	10:15	M1a-Habour Road Sports Centre	82	Leq(30-min)	when one documented complaint was received.	75	Possible reason:	Operation of air compressor at Ex- Wan Chai Swimming Pool (adjacent to Habour Road Sports Centre) under non WDII-CWB Contractor.
								Action taken / to be taken: Remarks / Other Obs:	Repeat measurement to confirm result and reviewed the trend of noise measurement. Analysis of contractor's working procedure. No construction works for EP-376/2009 was conducted by Contract HK/2012/08 around the concerned location during the time of measurement while operation of multiple air compressors at Ex- Wan Chai Swimming Pool (adjacent to Habour Road Sports Centre immediately opposite to the monitoring station) under non WDII-CWB Contractor was observed as the major noise contribution during monitoring. As such, the exceedance was considered as non-Project related.
X_16N021	15-Mar-16	10:15	M1a-Habour Road Sports Centre	81	Leq(30-min)	when one documented complaint was received.	75	Possible reason:	Operation of air compressor at Ex- Wan Chai Swimming Pool (adjacent to Habour Road Sports Centre) under non WDII-CWB Contractor.
								Action taken / to be taken: Remarks / Other Obs:	Repeat measurement to confirm result and reviewed the trend of noise measurement. Analysis of contractor's working procedure. No construction works for EP-376/2009 was conducted by Contract HK/2012/08 around the concerned location during the time of measurement while operation of multiple air compressors at Ex- Wan Chai Swimming Pool (adjacent to Habour Road Sports Centre immediately opposite to the monitoring station) under non WDII-CWB Contractor was observed as the major noise contribution during monitoring. As such, the exceedance was considered as non-Project related.



Appendix 9.1

Complaint Log



# Environmental Complaints Log

Complaint Log No.	Date of Complaint	Received From and Received By	Location of Complainant	Nature of Complaint	Outcome	Status



Appendix 10.1

Construction Programme of Individual Contracts

EE:	t CHINA STATE										Ce	,	War	n Ch	ai D	ract No evelop i Bypas	ment	Pha	se II		est				
	Activity Name	Orig Dur	Early Start	Early Finish	Road & Drain	Feb	Mar	Apr I	May Ju	2015 Jun Jul	Aug	Sep	Oct	Nov	Dec	Jan Fe	o Mar	Apr	May	2 Jun	2016 Jul	Aug Sep	Oct	Nov	Dec
2012/08	Revised Works Programme Rev.4 (Revi	ised as	of 28-Feb-15	) - Road & I	Drain																				
rks for Se	ection Completion																								
nstruction																									
ction III - R	toad D11 & Part of Road P2, Area 4, Implement	1st Stag	e ITA																						
oadwork & l	Utilities																								
ieneral														-											
SIII10040	Sec III - roadwork & utilities - storm water drain	145	28-Mar-15	22-Sep-15	Road		-				_	_	Sec III ·	roadwo	ork & uti	ities - storm v	ater drair	& subso	drain						
SIII10060	& subsoil drain Sec III - roadwork & utilities - Watermain &	110	23-Apr-15	02-Sep-15	Road	_		-				Sec I	II - road	lwork &	utilities	Watermain 8	Irrigation	Mains							
SIII10080	Irrigation Mains Sec III - roadwork & utilities - gas main and	110	16-May-15	24-Sep-15	Road	_							Sec III	- roadw	ork & ut	lities - gas ma	in and val	ve cham	ber						
	valve chamber		•	-					_							& utilities - H									
SIII10100	Sec III - roadwork & utilities - HEC cable duct and catchpit	110	05-Jun-15	15-Oct-15	Road																				
SIII10120	Sec III - roadwork & utilities - sub-base	110	25-Jun-15	04-Nov-15	Road									sec		work & utilitie		1							
SIII10140	Sec III - roadwork & utilities - Road kerb	110	15-Jul-15	23-Nov-15	Road					•					Sec III	roadwork &	utilities - F	oad ker	D						
SIII10160	Sec III - roadwork & utilities - flexible pavement	110	27-Jul-15	04-Dec-15	Road										Sec 1	II - roadwork	& utilities	- flexible	pavem	ent					
SIII10180	Sec III - roadwork & utilities - Road Lighting, TCSS Ducts &Traffic Signs	110	27-Jul-15	04-Dec-15	Road										Sec 1	II - roadwork	& utilities	- Road I	ighting,	TCSS D	ucts &Ti	raffic Signs			
SIII10200	Sec III - roadwork & utilities - pave footpath	100	07-Aug-15	04-Dec-15	Road	_					_			-	Sec 1	II - roadwork	& utilities	- pave f	otpath	concrete					
511110220	concrete Sec III - roadwork & utilities - lay footpath	110	24-Aug-15	05-Jan-16	Road						•					Sec III - r	oadwork 8	utilities	lay foo	tpath co	oncrete	paver			
SIII10485	concrete paver Sec III - 1st Stage of Interim Traffic	16	15-Dec-15	05-Jan-16	Road										_	Sec III - 1	; st \$tage o	fInterim	Traffic	Arrange	ment - r	niscellaneous w	orks		
	Arrangement - miscellaneous works					_																			
5III10490	Achievement of Section III of the Works	0		05-Jan-16	Road											•									
/orks after th	he Box Culvert Reinstatement																								
51110300	Sec III - roadwork & utilities above box culvert K - storm water drain & subsoil drain	60	30-Jan-16	19-Apr-16	Road														Sec III -	roadwo	rk & util	ities above box	culvert K -	storm wa	ate
SIII10320	Sec III - roadwork & utilities above box culvert K - Watermain & Irrigation Mains	60	22-Feb-16	06-May-16	Road												-		Sec	III - roa	dwork 8	& utilities above	box culver	: K - Wate	err
5III10340	Sec III - roadwork & utilities above box culvert K - gas main and valve chamber	60	04-Mar-16	19-May-16	Road															ec III -	roadwo	rk & utilities ab	ove box cul	vert K - g	jas
SIII10360	Sec III - roadwork & utilities above box culvert K	60	16-Mar-16	31-May-16	Road														1	Sec I	II - road	lwork & utilities	above box	culvert K	( -
SIII10380	<ul> <li>HEC cable duct and catchpit</li> <li>Sec III - roadwork &amp; utilities above box culvert K</li> </ul>	60	24-Mar-16	08-Jun-16	Road	-											C			Sec	III - ro	adwork & utiliti	es above br	ox culvert	t K
SIII10400	- sub-base Sec III - roadwork & utilities above box culvert K	60	30-Mar-16	15-Jun-16	Road															s	ec III -	roadwork & util	ities above	box culve	ert
	- Road kerb     Sec III - roadwork & utilities above box culvert K																		<u>.</u>		Sec III	- roadwork & ι	itilities abo	ve box cu	ilve
5III10420	- flexible pavement		13-Apr-16	24-Jun-16	Road	_																			
5III10440	Sec III - roadwork & utilities above box culvert K - Road Lighting, TCSS Ducts &Traffic Signs		13-Apr-16	24-Jun-16	Road	_																- roadwork & u			
SIII10460	Sec III - roadwork & utilities above box culvert K - pave footpath concrete	60	13-Apr-16	24-Jun-16	Road																	- roadwork & ι			
SIII10480	Sec III - roadwork & utilities above box culvert K - lay footpath concrete paver	60	13-Apr-16	24-Jun-16	Road																Sec III	- roadwork & ι	itilities abo	'e box cul	ιlve
ction V - Re	maining At-Grade Road; Remove 2nd Stage ITA	۹.																							
oadwork & U	Utilities															+		-							
V10020	Sec V - Roadwork & Utilities - Backfilling to	55	14-Jun-16	17-Aug-16	Road															-		Sec V -	Roadwork	& Utilities	5 -
V10040	pavement formation Sec V - Roadwork & Utilities - Stormwater	120	02-Aug-16	22-Dec-16	Road	_																			
V10060	Drainage Works Sec V - Roadwork & Utilities - Sewerage Works	120	16-Aug-16	09-Jan-17	Road	_																			
			-			_																			
V10080	Sec V - Roadwork & Utilities - Watermain & Irrigation Mains	120	30-Aug-16	23-Jan-17	Road																				
	<ul> <li>Current Milestone</li> </ul>																							Date	
	Actual Work	1			'orki																		コン()-1	May-15	э

Remaining Work Remaining Level of Effort (Ref. to RWP 4.0 - Sec III & V)

				Р	age : ´	1/2			
	Feb	Mar	Apr	2017 May	, Jun	Jul	Aug	Sep	Oct
			+						
į	soil d								
	tion N								
į		hamber							
du	ict an	d catchpit							
2									
er									
		ement							
d L	.ightii	ng, TCSS D	ucts &	Traffic Sig	ns				
e f	ootpa	th concret	e						
oc	tpath	concrete	paver						
to	pave	ment form	ation						
F	Roadv	vork & Util	ities - S	Stormwate	r Draina	ge Worl	ĸs		
с	V - R	oadwork 8	Utilitie	s - Sewer	age Wo	rks			
	Sec V	- Roadwo	rk & Ut	ilities - W	atermai	n & Irrig	ation Ma	ins	
			<u>i</u>						<u> </u>
sic	on	Check	ed		A	pprov	ved		
٩									
_	$\square$								
	+								

_D.D.D.	₩ CLEADER 中國建		CEDD Contract No. HK/2012/08 Wan Chai Development Phase II															Page : 2 / 2																						
HULLE	CHINA STATE	- LEAD	DER JOINT	VENTURE			Central - Wan Chai Bypass at Wan Chai West																																	
tivity ID	Activity Name	Orig Dur	Early Start	Early Finish	Road & Drain						201	5							_					201	16		1		-	1	2017									
SV10100	Sec V - Roadwork & Utilities - Gas Main	90	13-Sep-16	31-Dec-16	Road	Feb	Ma	r Ap	r M	ay .	Jun	Jul	Aug	Sep	Oct	Nov	Dec	Jan	Fel	b Ma	ur i	Apr N	May	Jun	Jul	Aug	Sep	Oct	Nov	Dec	Jan Sec			r Apı & Utilitie			un Ju	ul A	Aug (	Sep Oc
SV10120	Sec V - Roadwork & Utilities - HEC cable duct and drawpit	90	28-Sep-16	16-Jan-17	Road																											Sec V	Roadwo	ork & Uti	lities -	HEC cab	ole duct a	and drav	vpit	
SV10140	Sec V - Roadwork & Utilities - Telecom cable duct and drawpit	90	14-Oct-16	04-Feb-17	Road																							-				s	ec V - Ro	adwork	& Utilit	ies - Tel	lecom ca	ble duct	t and dr	awpit
SV10160	Sec V - Roadwork & Utilities - lay & compact sub-base	110	28-Oct-16	14-Mar-17	Road																													Sec V - I	Roadwo	ork & Uti	ilities - la	ay & cor	mpact sı	ub-base
SV10180	Sec V - Roadwork & Utilities - construct road kerb	110	05-Nov-16	22-Mar-17	Road																								_					Sec V	- Road	work &	Utilities -	- constru	uct road	l kerb
SV10200	Sec V - Roadwork & Utilities - flexible pavement	110	14-Nov-16	30-Mar-17	Road																								-					Sec	V Roa	dwork 8	& Utilitie	s - flexil	ble pave	ement
SV10220	Sec V - Roadwork & Utilities - footpath paving block	110	24-Nov-16	11-Apr-17	Road																								1						Sec V -	Roadwo	ork & Util	lities - fo	ootpath	paving b
SV10240	Sec V - Roadwork & Utilities - concrete footpath	72	02-Dec-16	04-Mar-17	Road																									_			Se	c V - Ro	adwork	& Utiliti	es - con	crete fo	otpath	
SV10260	Sec V - Roadwork & Utilities - construct surface channel	72	02-Dec-16	04-Mar-17	Road																									_			<b>Se</b>	c V - Ro	adwork	& Utiliti	es - cons	struct su	urface cl	hannel
SV10280	Sec V - Roadwork & Utilities - Road Lighting, TCSS Ducts & Traffic Signs	72	11-Feb-17	12-May-17	Road																											•				Sec V -	Roadwo	ork & U	tilities -	Road Lig
SV10300	Achievement of Section V of the Works	0		12-May-17	Road									1	7		7		1							[	7	7	1	7	-1									