Room 723 & 725, 7/F, Block B, Profit Industrial Building,

: (852)-24508238 1-15 Kwai Fung Crescent, Kwai Fong, : (852)-24508032 Fax

Hong Kong.. Email : mcl@fugro.com



MONTHLY EM&A REPORT

March 2017

Client Civil Engineering and Development

Department, HKSAR

KLN/2015/07 Contract No.

Contract Name: Environmental Monitoring Works for

> Contract KL/2014/03 - Kai Tak Development - Stage 3 Infrastructure Works for Developments at the Southern Part of the Former Runway

0405/15/ED/0762A Report No.

EP-337/2009 New Distributor Roads Serving the Planned Kai Tak

Development Area

EP-339/2009/A Decommissioning of the Remaining Parts (Ex-GFS

Building, Radar Station and Hong Kong Aviation Club)

of the former Kai Tak Airport

EP-451/2013 Trunk Road T2

Prepared by Alfred Y. S. Lam

Reviewed by Cyrus C. Y. Lai

Certified by Colin K. L. Yung

> **Environmental Team Leader** MateriaLab Consultants Limited



Ref.: CEDKTDS3EM00_0_0185L.17

11 April 2017

By Post and Email

Hyder-Meinhardt Joint Venture 20/F., AXA Tower, Landmark East, 100 How Mina Street, Kwun Tong, Kowloon, Hong Kong

Attention: Mr. Wong W K, Chris

Dear Mr. Wong,

Re: Contract No. KL/2014/03 - Kai Tak Development - Stage 3 Infrastructure Works for Developments at the Southern Part of the Former Runway Monthly EM&A Report for March 2017

Reference is made to the Environmental Team's submission of the Monthly EM&A Report for March 2017 (Report No. 0405 15 ED 0762A) we received by e-mail on 10 April 2017.

Please be informed that we have no adverse comment on the captioned report. We hereby verify the captioned submission according to Condition 3.3 of EP-337/2009, Condition 3.3 of EP-339/2009/A and Condition 3.4 of EP-451/2013.

Thank you for your attention. Please do not hesitate to contact us should you have any queries.

Yours sincerely, For and on behalf of Ramboll Environ Hong Kong Limited

F. C. Tsang

Independent Environmental Checker

C.C.

CEDD Attn.: Ms. Amy Chu

Fax: 2369 4980

MateriaLab Attn.: Mr. Colin K. L. Yung

Fax: 2450 8032

Haffa Deof

CRBC Attn.: Mr. Arnold Chan

Fax: 2283 1689

Q:\Projects\CEDKTDS3EM00\02_Proj_Mgt\02_Corr\CEDKTDS3EM00_0_0185L.17.docx

Room 723 & 725, 7/F, Block B, Profit Industrial Building, 1-15 Kwai Fung Crescent, Kwai Fong, : (852)-24508238 : (852)-24508032 Fax Hong Kong.. Email : mcl@fugro.com



TABLE OF CONTENTS

EXE	CUTIVE SUMMARY	ı
1.	INTRODUCTION	1
2.	AIR QUALITY	5
3.	NOISE	10
4.	LANDSCAPE AND VISUAL	14
5.	WASTE MANAGEMENT	15
6.	SITE INSPECTION	16
7.	ENVIRONMENTAL COMPLAINT AND NON-COMPLIANCE	17
8.	IMPLEMENTATION STATUS OF ENVIRONMENTAL MITIGATION MEASURES	18
9.	FUTURE KEY ISSUES	19
10.	CONCLUSIONS	20

FIGURES

Figure 1 Project General Layout

Figure 2 Air and Noise Monitoring Locations

LIST OF APPENDICES

Appendix A	Construction Programme
Appendix B	Project Organization Chart
Appendix C	Action and Limit Levels for Air Quality and Noise
Appendix D	Calibration Certificates of Monitoring Equipment
Appendix E	Environmental Monitoring Schedules
Appendix F	Air Quality Monitoring Data
Appendix G	Noise Monitoring Data
Appendix H	Event Action Plans
Appendix I	Waste Flow Table
Appendix J	Environmental Mitigation Implementation Schedule (EMIS)
Appendix K	Weather and Meteorological Conditions during Reporting Month
Appendix L	Cumulative statistics on Environmental Complaints, Notifications of Summons and Successful Prosecutions
Appendix M	Summary of Site Audit in the Reporting Month
Appendix N	Outstanding Issues and Deficiencies

Room 723 & 725, 7/F, Block B, Profit Industrial Building,

: (852)-24508238 1-15 Kwai Fung Crescent, Kwai Fong, : (852)-24508032 Hong Kong.. Email : mcl@fugro.com



EXECUTIVE SUMMARY

- i. The Civil Engineering and Development Department HKSAR has appointed MateriaLab Consultants Limited (MCL) to undertake the Environmental Team services for the Project and implement the EM&A works.
- ii. This Monthly EM&A report presents the environmental monitoring and audit works for the period between 1 March 2017 and 31 March 2017. As informed by the Contractor, major activities in the reporting month were:
 - Temporary utility diversion;
 - Implementation of Temporary Traffic Arragement (TTA);
 - Construction of Tunnel structure;
 - Construction of Socket H-piles;
 - Construction of drainage works;
 - Construction of guide walls and D-walls; and
 - Construction of District Cooling System Works.

Breaches of the Action and Limit Levels

iii. No Action / Limit Level exceedance was recorded for 24-hr TSP and construction noise at KTD1a, KTD2a and KER1b in the reporting month.

Complaint, Notification of Summons and Successful Prosecution

iv. No environmental complaint and no notification of summons and successful prosecution were received in the reporting month.

Reporting Changes

v. There was no reporting change in the reporting month.

Future Key Issues

vi. The key issues to be considered in the coming reporting month include:

Potential environmental impacts arising from the above construction activities are mainly associated with construction dust, construction noise, water quality, waste management and landscape and visual impact.

Room 723 & 725, 7/F, Block B, Profit Industrial Building,

: (852)-24508238 : (852)-24508032 1-15 Kwai Fung Crescent, Kwai Fong, Fax Hong Kong.. Email : mcl@fugro.com



1. INTRODUCTION

1.1 **Background**

- The Kai Tak Development is located in the south-eastern part of Kowloon Peninsula of the HKSAR, comprising the apron and runway areas of the former Kai Tak Airport and existing waterfront areas at To Kwa Wan, Ma Tau Kok, Kowloon Bay, Kwun Tong and Cha Kwo Ling.
- 1.1.2 Contract No. KL/2014/03 is the works package to construct an approximately 420m long supporting underground structure (SUS) underneath Shing Cheong Road and Cheung Yip Street. The EM&A programme under this Contract is governed by three EPs (EP-337/2009, EP-339/2009/A and EP-451/2013) and two EM&A Manuals (AEIAR-130/2009 and AEIAR-174/2013). The Works to be executed under this Contract and corresponding EPs include but not be limited to the following main items:

EP-451/2013 - Trunk Road T2

Construction of approximately 420m long supporting underground structure (SUS) (i) including diaphragm walls, barrettes, piled foundation, top and bottom slabs, end wall and adits underneath Shing Cheong Road and Cheung Yip Street;

EP-337/2009 - New Distributor Roads Serving the Planned Kai Tak Development

- Widening and re-alignment of Cheung Yip Street of approximately 330m long and associated footpaths:
- Demolition, reconstruction and widening of Shing Cheong Road of approximately 410m (iii) long and associated footpaths;
- Construction of drainage outfall and modification of existing seawall; (iv)
- Construction of ancillary works including surface drainage, sewerage, water, fire (v) fighting, street lighting, street furniture, road marking, road signage, utilities and services, irrigation and landscape works.

EP-339/2009/A - Decommissioning of the Remaining Parts (Ex-GFS Building, Radar Station and Hong Kong Aviation Club) of the former Kai Tak Airport

(vi) Demolition of RADAR Tower and guard house;

Other works not covered by any EP

- Construction of two subways between Phase II of New Acute Hospital (Site A) and Hong Kong Children's Hospital (Site C), and between Phase I of New Acute Hospital (Site B) and Site C;
- (viii) Construction of District Cooling System (DCS) along Cheung Yip Street and Shing Cheong Road
- The location and boundary of the site is shown in **Figure 1**.
- This Monthly EM&A report is required under EP-337/2009 Condition 3.3, EP-339/2009/A Condition 3.3 and EP-451/2013 Condition 3.4. It is to report the results and findings of the EM&A programme required in the EM&A Manuals.
- This is the thirteenth monthly EM&A Report which summaries the impact monitoring results and audit findings for the Project within the period between 1 March 2017 and 31 March 2017.

Room 723 & 725, 7/F, Block B, Profit Industrial Building,

: (852)-24508238 1-15 Kwai Fung Crescent, Kwai Fong, : (852)-24508032 Hong Kong.. Email : mcl@fugro.com



1.2 **Project Organization**

- The project proponent was the Civil Engineering and Development Department, HKSAR 1.2.1 (CEDD), Hyder Meinhardt Joint Venture (HMJV) was commissioned by CEDD as the Engineer for the Project. Ramboll Environ Hong Kong Limited was commissioned as the Independent Environmental Checker (IEC). China Road and Bridge Corporation (Hong Kong) (CRBC) was appointed as the main contractor for the construction works under the contract KL/2014/03. MateriaLab Consultants Limited (MCL) was appointed as the Environmental Team (ET) by CEDD to implement the EM&A programme for the Project.
- 1.2.2 The organization structure is shown in Appendix B. The key personnel contact names and numbers for the Project are summarized in Table 1.1.

Table 1.1 Contact Information of Key Personnel

Tuble 1.1 Contact information of Key 1 croomics					
Party	Position	Name	Telephone	Fax	
Project Proponent (CEDD)	Co-ordinator	Ms. Amy Chu	3106 3172	2369 4980	
Engineer's Representative (HMJV)	Chief Resident Engineer	Mr. W. K., Chris Wong	3742 3803	3742 3899	
IEC (Ramboll Environ Hong Kong Limited)	Independent Environmental Checker	Mr. F. C. Tsang	3465 2851	3465 2899	
Main Contractor (CRBC)	Site Agent	Mr. Chan See Wai, Arnold	9380 4110	2283 1689	
Main Contractor (CRBC)	Environmental Officer	Mr. Andy Choy	6278 2693	2283 1689	
ET (MCL)	Environmental Team Leader	Mr. Colin Yung	3565 4114	3565 4160	

1.3 **Construction Programme and Activities**

- 1.3.1 The construction of the Project commenced in February 2016 and is expected to complete in 2020. The construction programme is shown in **Appendix A**.
- 1.3.2 A summary of the major construction activities undertaken in the reporting month were:
 - Temporary utility diversion;
 - Implementation of Temporary Traffic Arragement (TTA);
 - Construction of Tunnel structure;
 - Construction of Socket H-piles;
 - Construction of drainage works;
 - Construction of guide walls and D-walls; and
 - Construction of District Cooling System Works.

Room 723 & 725, 7/F, Block B, Profit Industrial Building,

: (852)-24508238 1-15 Kwai Fung Crescent, Kwai Fong, : (852)-24508032 Hong Kong. Email : mcl@fugro.com



1.4 Inter-relationship with the environmental protection/ mitigation measures with the construction programme

- According to the construction activities in the construction programme mentioned in Section 1.4.1 1.3.2, the following environmental protection/ mitigation measures including Air Quality Impact, Construction Noise Impact, Water Quality Impact, Chemical and Waste Management, Landscape and Visual Impact shall be implemented:
 - Sufficient watering of the works site with the active dust emitting activities;
 - Limitation of the speed for vehicles on unpaved site roads;
 - Properly cover or enclosure of the stockpiles and dusty materials:
 - Good site practices on loading dusty materials;
 - Providing sufficient vehicles washing facilities at every vehicle exit point;
 - Good maintenance to the plant and equipment;
 - Use of guieter plant and Quality Powered Mechanical Equipment (QPME);
 - Use of acoustic fabric and noise barrier;
 - Using the approved Non-road Mobile Machineries (NRMMs);
 - Proper storage and handling of chemical:
 - Appropriate desilting, oil interceptors or sedimentation devices provided on site for treatment before discharge;
 - Onsite waste sorting and implementation of trip ticket system;
 - Training of the site personnel in proper waste management and chemical waste handling procedures;
 - Proper storage of the construction materials:
 - Erection of decorative screen hoarding:
 - Strictly following the Environmental Permits and Licenses:
 - Provide sufficient mitigation measures as recommended in Approved EIA Reports

Room 723 & 725, 7/F, Block B, Profit Industrial Building,

: (852)-24508238 1-15 Kwai Fung Crescent, Kwai Fong, : (852)-24508032 Hong Kong.. Email : mcl@fugro.com



1.5 Status of Environmental Licences, Notifications and Permits

A summary of the relevant environmental licenses, permits and/or notifications on 1.5.1 environmental protection for this Contract is presented in Table 1.2.

Relevant Environmental Licenses Permits and/or Notifications Table 1 2

Table 1.2 Relevant Environmental Licenses, Fermits and/or Notifications					
Environmental License / Permit / Notification	Reference Number	Valid From	Valid Till		
Environmental Permit	EP-337/2009 EP-339/2009/A EP-451/2013	23 April 2009 18 June 2009 19 September 2013	Not Applicable Not Applicable Not Applicable		
Notification pursuant to Air Pollution (Construction Dust) Regulation	395601	16 November 2015	Not Applicable		
Billing Account for Waste Disposal	A/C No.: 7023814	30 November 2015	Not Applicable		
Construction Noise Permit	GW-RE1008-16	19 October 2016	09 April 2017		
Construction Noise Permit	PP-RE0032-16	23 November 2016	15 May 2017		
Wastewater Discharge License	WT00023125-2015	6 January 2016	31 January 2021		
Chemical Waste Producer License	5213-247-C1232-12	23 November 2015	Not Applicable		

Room 723 & 725, 7/F, Block B, Profit Industrial Building,

: (852)-24508238 1-15 Kwai Fung Crescent, Kwai Fong, : (852)-24508032 Fax Hong Kong.. Email : mcl@fugro.com



2. **AIR QUALITY**

2.1 **Monitoring Requirement**

In accordance with the approved EM&A Manuals, 24-hour Total Suspended Particulates (TSP) level at the designated air quality monitoring station is required. Impact 24-hour TSP monitoring should be carried out at least once every 6 days. In case of complaints, 1-hour TSP monitoring should be carried out at least 3 times per 6 days when the highest dust impacts are likely to occur. The Action and Limit Levels of the air quality monitoring are given in Appendix C.

2.2 **Monitoring Equipment**

The 24-hour TSP air quality monitoring was performed using High Volume Air Samplers (HVS) located at each of the designated monitoring station. Portable TSP Monitors would be used in case of complaints for 1-hour TSP monitoring.

Table 2.1 summarizes the equipment used in air quality monitoring.

Table 2.1 Air Quality Monitoring Equipment

Item	Brand	Model	Equipment	Serial Number
1		TE-5170 (TSP)	High Volume Sampler	
		TE-300-310X	- Mass Flow Controller	2037
	Tisch	TE-5005X	- Blower Motor Assembly	3482
		TE-5007X	- Mechanical Timer	4488
		TE-5009X	- Continuous Flow Recorder	4371
2		TE-5170 (TSP)	High Volume Sampler	
		TE-300-310X	- Mass Flow Controller	2524
	Tisch	TE-5005X	- Blower Motor Assembly	4037
		TE-5007X	- Mechanical Timer	5160
		TE-5009X	- Continuous Flow Recorder	4377
3	TE-5170 (TSP)		High Volume Sampler	
		TE-300-310X	- Mass Flow Controller	2618
	Tisch TE-5005X G3031		- Blower Motor Assembly	3838
			- Mechanical Timer	2251
		G1051	- Continuous Flow Recorder	2307
4	Tisch	TE-5025A	HVS Sampler Calibrator	0438320 / 2456
5	*Sibata	Model LD-3B	Sibata Portable TSP Monitors	NA

Note:

No complaint of air quality was received. Therefore, no impact 1-hour TSP monitoring was conducted.

2.3 **Monitoring Methodology**

2.3.1 24-hour TSP air quality monitoring

HVS Installation

The following guidelines were adopted during the installation of HVS:

- Sufficient support is provided to secure the samplers against gusty wind.
- No two samplers are placed less than 2 meters apart.

Room 723 & 725, 7/F, Block B, Profit Industrial Building,

: (852)-24508238 1-15 Kwai Fung Crescent, Kwai Fong, Fax : (852)-24508032 Hong Kong. Email : mcl@fugro.com



- The distance between the sampler and an obstacle, such as buildings, is at least twice the height that the obstacle protrudes above the sampler.
- A minimum of 2 meters of separation from walls, parapets and penthouses is required for rooftop samples.
- A minimum of 2 meters separation from any supporting structure, measured horizontally is required.
- No furnaces or incineration flues are nearby.
- Airflow around the samplers is unrestricted.
- The samplers are more than 20 meters from the drip line.
- Any wire fence and gate, to protect the sampler, should not cause any obstruction during monitoring.

Filters Preparation

Fiberglass filters (provided by the HOKLAS accredited laboratory) shall be used (Note: these filters have a collection efficiency of larger than 99% for particles of 0.3 µm diameter). A HOKLAS accredited laboratory (ALS Technichem (HK) Pty Ltd.) is responsible for the preparation of 24-hr conditioned and pre-weighed filter papers for monitoring team.

All filters are equilibrated in the conditioning environment for 24 hours before weighing. The conditioning environment temperature is around 25°C and not variable by more than ±3°C; the relative humidity (RH) is < 50% and not variable by more than ±5%. A convenient working RH is 40%.

Operating / Analytical Procedures

Operating / analytical procedures for the air quality monitoring are highlighted as follows:

- Prior to the commencement of the dust sampling, the flow rate of the HVS are properly set (between 0.6 m³/min and 1.7 m³/min) in accordance with the EM&A manual. The flow rate shall be indicated on the flow rate chart.
- The power supply shall be checked to ensure the samplers worked properly.
- On sampling, the samplers shall be operated for 5 minutes to establish thermal equilibrium before placing any filter media at the designated air quality monitoring station.
- The filter holding frame is then removed by loosening the four nuts and carefully a weighted and conditioned filter is centered with the stamped number upwards, on a supporting screen.
- The filter shall be aligned on the screen so that the gasket formed an airtight seal on the outer edges of the filter. Then the filter holding frame is tightened to the filter holder with swing bolts. The applied pressure should be sufficient to avoid air leakage at the edges.
- The shelter lid shall be closed and secured with the aluminum strip.
- The timer is then programmed. Information shall be recorded on the record sheet, which included the starting time, the weather condition and the filter number (the initial weight of the filter paper can be found out by using the filter number).
- After sampling, the filter shall be removed and sent to laboratory for weighing. The elapsed time is also recorded.
- Before weighing, all filters are equilibrated in a conditioning environment for 24 hours. The conditioning environment temperature should be between 25°C and 30°C and not vary by more than ±3°C; the relative humidity (RH) should be < 50% and not vary by more than ±5%. A convenient working RH is 40%. Weighing results are returned to MCL for further analysis of TSP concentrations collected by each filter.

Room 723 & 725, 7/F, Block B, Profit Industrial Building,

: (852)-24508238 1-15 Kwai Fung Crescent, Kwai Fong, : (852)-24508032 Hong Kong.. Email : mcl@fugro.com



2.3.2 1-hour TSP air quality monitoring

Operating / Analytical Procedures

The measuring procedures of the 1-hr dust meter are in accordance with the Manufacturer's instruction Manual as follows:

- Pull up the air sampling inlet cover
- Change the Mode 0 to BG once
- Push Start/Stop switch once
- Turn the knob to SENSI.ADJ and press it
- Push Start/Stop switch once
- Return the knob to the position MEASURE slowly
- Push the timer set switch to set measuring time
- Remove the cap and make a measurement

2.4 Maintenance / Calibration

24-hour TSP air quality monitoring

The following maintenance / calibration are required for the HVS:

- The high volume motors and their accessories are properly maintained. Appropriate maintenance such as routine motor brushes replacement and electrical wiring checking are made to ensure that the equipments and necessary power supply are in good working condition.
- All HVS shall be calibrated (five point calibration) using Calibration Kit upon installation and thereafter in every 3 months.
- A copy of the calibration certificates for the HVS and calibrator are provided in **Appendix** D.

2.4.2 1-hour TSP air quality monitoring

The portable TSP monitor should be calibrated at 1 year intervals

2.5 **Monitoring Locations**

- According to the EM&A Manual, three air quality monitoring locations, namely KTD1, KTD2 2.5.1 and KER1, are covered by this Contract within the South Apron Area of Former Kai Tak Airport. The other two air quality monitoring locations, which are identified in Cha Kwo Ling area, are farther than 500m away from the site boundary and thus not covered by this Contract. The monitoring works in Cha Kwo Ling area are covered by other Contract(s) respectively.
- 2.5.2 According to the approved alternative baseline air quality and noise monitoring locations (EPD reference: EP2/K19/A/21 Pt.5), the original monitoring locations (KTD1, KTD2 and KER1) are proposed to be replaced by alternative monitoring locations (KTD1a, KTD2a and KER1b) for air quality monitoring, they are summarized in Table 2.2 and shown in Figure 2.

Room 723 & 725, 7/F, Block B, Profit Industrial Building,

Profit Industrial Building, Tel (852)-24508238
1-15 Kwai Fung Crescent, Kwai Fong, Fax (852)-24508032
Hong Kong. Email : mcl@fugro.com



Table 2.2 Location of Air Quality Monitoring Station

Monitoring Station	Location
KTD1a	Centre of Excellence in Paediatrics (Children's Hospital)
KTD2a	G/IC Zone next to Kwun Tong Bypass (Future Hospital at Site 3C1)
KER1b	Site Boundary at Cheung Yip Street

2.6 Results and Observations

- 2.6.1 The schedule of air quality monitoring in reporting month is provided in **Appendix E**.
- 2.6.2 No Action / Limit Level exceedance was recorded for 24-hr TSP at KTD1a, KTD2a and KER1b in the reporting month.
- 2.6.3 No complaint of air quality was received. Therefore, no impact 1-hour TSP monitoring was conducted in the reporting month.
- 2.6.4 During the reporting month, major dust sources including loading and unloading of C&D wastes, vehicles movement were observed in the site. Non-project related construction activities at the nearby construction site and road traffic along Shing Cheong Road, Cheung Yip Street and the Kwun Tong By-pass were observed. The above factors may affect the monitoring results.
- 2.6.5 The weather conditions during the monitoring are provided in **Appendix K**.
- 2.6.6 The monitoring data of 24-hr TSP are summarized in **Table 2.3**. Detailed monitoring data are presented in **Appendix F**.

Table 2.3 Summary of 24-hr TSP Monitoring Results

Parameter	Monitoring Station	Average (µg/m³)	Range (μg/ m³)	Action Level (µg/ m³)	Limit Level (µg/ m³)
24-hr TSP	KTD1a	100	75 – 157	177	
in µg/m ³	KTD2a	56	39 – 83	157	260
πι μg/πι	KER1b	80	55 – 106	172	

2.6.7 The Event and Action Plan for air quality is given in **Appendix H**.

Room 723 & 725, 7/F, Block B, Profit Industrial Building,

: (852)-24508238 1-15 Kwai Fung Crescent, Kwai Fong, : (852)-24508032 Hong Kong.. Email : mcl@fugro.com



2.7 Comparison of 24-hr TSP Monitoring Results with EIA Predictions

The monitoring data of 24-hr TSP was compared with the EIA predictions as summarized in 2.7.1 **Table 2.4.**

Table 2.4 Comparison of 24-hr TSP data with EIA predictions

Monitoring Station	Predicted Receiver Maximum 24-hour Reference TSP Concentration (μg/m³)		24-hour TSP concentration in March 2017 (μg/m³)	Average 24-hour TSP concentration in March 2017 (µg/m³)
KTD1a	KTD3	126	75 – 157	100
KTD2a	-	-	39 – 83	56
KER1b	KTD6	169	55 – 106	80

Note:

For KTD2a, there was no receiver reference in the EIA report, EIAR-174/2013. Predicted Maximum TSP Concentration extracted from Table 4.14 of EIA Report, EIAR-174/2013.

- 2.7.2 The 24-hour TSP monitoring results at KER1b was below the Predicted Maximum 24-hr TSP concentration in the approved Environmental Impact Assessment (EIA) Report and no Action / Limit Level exceedance was recorded in the reporting period.
- The 24-hour TSP monitoring result of KTD 1a on 27 March 2017 exceeded the prediction in the approved EIA report. However, the result did not exceed the Action Level. Mitigation measures, including water spraying and covering of stockpiles of dusty materials were adopted and observed near the monitoring station KTD1a during the site inspections in March 2017. The discrepancy between the 24-hour TSP concentration and EIA Prediction in KTD1a is considered due to dust source from the non-project related construction activities near the monitoring station and the road travel along Shing Fung Road.

Room 723 & 725, 7/F, Block B, Profit Industrial Building,

: (852)-24508238 1-15 Kwai Fung Crescent, Kwai Fong, : (852)-24508032 Fax Hong Kong.. Email : mcl@fugro.com



3. **NOISE**

3.1 **Monitoring Requirement**

In accordance with the approved EM&A Manuals, Leg (30min) monitoring is conducted for at least once a week during the construction phase between 0700 and 1900 on normal weekdays at the designated monitoring locations.

3.2 **Monitoring Equipment**

The sound level meter used in noise monitoring will comply with the International Electrotechnical Commission Publication (IEC) 651:1979 (Type 1) and 804:1985 (Type 1) specifications as referred to in the Technical Memorandum issued under the Noise Control Ordinance (NCO).

Sound level calibrator will be used for the on-site calibration of the meter. This calibrator complies with the IEC Publication 942 (1988) Class 1 and ANSI S1.40 - 1984. Noise measurements were only accepted to be valid if the calibration levels from before and after the measurement agree to within 1.0dB.

Measurements shall be recorded to the nearest 0.1dB. This noise monitors are programmed to measure A-weighted equivalent continuous sound pressure level at 30-minute intervals between 0700 and 1900 on normal weekdays at least once a week when construction activities are underway.

Table 3.1 summarizes the noise monitoring equipment model being used for this project.

Table 3.1 **Noise Monitoring Equipment**

Item	Brand	Model	Equipment	Serial Number
1	Casella	CEL-63X Series	Integrating Sound Level Meter	2451083
2	Casella	CEL-63X Series	Integrating Sound Level Meter	2451028
3	Casella	CEL-633A Series	Integrating Sound Level Meter	3756072
4	Casella	CEL-120/1	Calibrator	5230950
5	Casella	CEL-120/1	Calibrator	4358251
6	Casella	CEL-120/1	Calibrator	3321858
7	Smart Sensor	AR816+	Wind Speed Anemometer	MC-A-001

3.3 **Monitoring Parameters and Frequency**

Table 3.2 presents the noise monitoring parameters and frequencies.

Table 3.2 Monitoring Parameters and Frequencies of Noise Monitoring

- abio cia in cinto in g i a amoto cia a i requesione ci i troice me internig					
Parameter	Frequency and Period				
LAeq (30min)	At each station at 0700-1900 hours on normal weekdays at a frequency				
L10 and L90 will be recorded for reference	of once a week				

Room 723 & 725, 7/F, Block B, Profit Industrial Building,

: (852)-24508238 : (852)-24508032 1-15 Kwai Fung Crescent, Kwai Fong, Fax Hong Kong. Email : mcl@fugro.com



3.4 **Monitoring Methodology**

The monitoring procedures are as follows:

- The monitoring station is set at a point 1m from the exterior of the sensitive receivers building façade and set at a position 1.2m above the ground.
- The battery condition is checked to ensure good functioning of the meter.
- Parameters such as frequency weighting, the time weighting and the measurement time are set as follows:

frequency weighting: A

time weighting: Fast

measurement time: Weekly 30 minutes between 0700-1900 on normal weekdays

- Prior to and after noise measurement, the meter shall be calibrated using the calibrator for 94.0 dB at 1000 Hz. If the difference in the calibration level before and after measurement is more than 1.0 dB, the measurement will be considered invalid and repeat of noise measurement is required after re-calibration or repair of the equipment.
- Noise monitoring should be cancelled in the presence of fog, rain, and wind with a steady speed exceeding 5 m/s, or wind with gusts exceeding 10 m/s.
- Noise measurement should be paused during periods of high intrusive noise if possible and observation shall be recorded when intrusive noise is not avoided.
- At the end of the monitoring period, the Leg, L10 and L90 are recorded. In addition, site conditions and noise sources are recorded on a standard record sheet.

3.5 **Maintenance / Calibration**

Maintenance and Calibration procedures are as follows:

- The microphone head of the sound level meter and calibrator should be cleaned with a soft cloth at quarterly intervals.
- The sound level meter and calibrator should be calibrated annually by a HOKLAS laboratory.
- Relevant calibration certificates are provided in **Appendix D**.

3.6 **Monitoring Locations**

- According to the EM&A Manual, three noise monitoring locations, namely KTD1, KTD2 and KER1, are covered by this Contract within the South Apron Area of Former Kai Tak Airport. The other two noise quality monitoring locations, which are identified in Cha Kwo Ling area, are farther than 300m away from the site boundary and thus not covered by this Contract. The monitoring works in Cha Kwo Ling area are covered by other Contract(s) respectively.
- 3.6.2 According to the approved alternative baseline air quality and noise monitoring locations (EPD reference: EP2/K19/A/21 Pt.5), the original monitoring locations (KTD1, KTD2 and KER1) are proposed to be replaced by alternative monitoring locations (KTD1a, KTD2a and KER1b) for noise monitoring, they are summarized in **Table 3.3** and shown in **Figure 2**.

Room 723 & 725, 7/F, Block B, Profit Industrial Building,

Profit Industrial Building, Tel (852)-24508238
1-15 Kwai Fung Crescent, Kwai Fong, Fax (852)-24508032
Hong Kong. Email : mcl@fugro.com



Table 3.3 Location of Noise Monitoring Station

Monitoring Station	Location
KTD1a	Centre of Excellence in Paediatrics (Children's Hospital)
KTD2a	G/IC Zone next to Kwun Tong Bypass (Future Hospital at Site 3C1)
KER1b	Site Boundary at Cheung Yip Street

3.7 Results and Observations

- 3.7.1 The schedule of noise monitoring in reporting month is provided in **Appendix E**.
- 3.7.2 During the monitoring month, at KTD1a, non-project related construction activities at the nearby construction site and road traffic along Shing Cheong Road were observed in the surroundings. At KTD2a, road traffic along the Kwun Tong By-pass was observed. At KER1b, road traffic along Cheung Yip Street was observed. Major noise sources including noise emission from plant & PME and some other construction activities, travel of vehicles, loading and unloading of C&D waste were observed in the site. The above factors may affect the monitoring results.
- 3.7.3 No raining and wind with speed over 5 m/s was observed during noise monitoring according to the onsite observation. The weather conditions during the monitoring month are provided in Appendix K.
- 3.7.4 The noise monitoring data are summarized in **Table 3.4**. Detailed monitoring data are presented in **Appendix G**.

Table 3.4 Summary of Noise Impact Monitoring Results

Time Period	Leq _(30min) dB(A) (Range) Noise Monitoring Stations		Action Level	Limit Level	
	KTD1a	KTD2a	KER1b		
0700-1900 hrs on normal weekdays	66 - 71	61 - 68	66 - 70	When one documented complaint is received	75 dB(A)

Note:

KTD1a: Façade Measurement

KTD2a & KER1b: Free-field measurement (+3dB(A) correction has been applied)

- 3.7.5 No Action / Limit Level exceedance was recorded for construction noise in the reporting month.
- 3.7.6 The Action and Limit Levels for noise impact monitoring have been set are presented in **Appendix C**.
- 3.7.7 The Event and Action Plan for noise is given in **Appendix H**.

Room 723 & 725, 7/F, Block B, Profit Industrial Building,

: (852)-24508238 1-15 Kwai Fung Crescent, Kwai Fong, : (852)-24508032 Hong Kong.. Email : mcl@fugro.com



3.8 **Comparison of Noise Monitoring Results with EIA Predictions**

The noise monitoring data was compared with the EIA predictions as summarized in **Table 3.5**. 3.8.1

Table 3.5 Comparison of Noise Monitoring data with EIA predictions

Monitoring Station	Receiver Reference	Maximum Predicted Mitigated Construction Noise Level, dB(A)	Leq _(30min) dB(A) in March 2017
KTD1a	KTD1	74	66 - 71
KTD2a	KTD2	75	61 - 68
KER1b	KER1	75	66 - 70

Note:

Maximum Predicted Mitigated Construction Noise Level extracted from Table 5.13 of EIA Report, EIAR-174/2013.

3.8.2 The impact noise monitoring results in the reporting month were below the Maximum Predicted Mitigated Construction Noise Level in the approved Environmental Impact Assessment (EIA) Report and no Action / Limit Level exceedance was recorded in the reporting period.

Room 723 & 725, 7/F, Block B, Profit Industrial Building,

: (852)-24508238 : (852)-24508032 1-15 Kwai Fung Crescent, Kwai Fong, Hong Kong.. Email : mcl@fugro.com



4. LANDSCAPE AND VISUAL

4.1 **Audit Requirements**

- 4.1.1 As per the Trunk Road T2 EM&A Manual, the landscape and visual mitigation measures during the construction phase shall be audited by a Registered Landscape Architect, as a member of the Environmental Team, at least once every two weeks to ensure compliance with the intended aims of the measures.
- 4.1.2 According to the Kai Tak Development EM&A Manual, measures to mitigate landscape and visual impacts during construction should be checked to ensure compliance with the intended aims of the measures. The progress of the engineering works shall be regularly reviewed onsite to identify the earliest practical opportunities for the landscape works to be undertaken. The ET shall report on the Contractor's compliance on a weekly basis.

4.2 **Results and Observations**

- 4.2.1 To monitor and audit the implementation of landscape and visual mitigation measures, five weekly Landscape and Visual Site audits were carried out on 2, 9, 15, 23 and 30 March 2017 and three of them, 2, 15 and 30 March 2017 were carried out by a Registered Landscape Architect. The weekly Landscape and Visual Impact reports were counter-signed by IEC as according to the requirement of EM&A Manual (AEIAR-130/2009).
- 4.2.2 During the Site audit on 30 March 2017, it was observed that the excavated materials at Zone 3 were not fully covered by impervious sheeting. The item was rectified by the Contractor and inspected on 6 April 2017.
- Should non-compliance of the landscape and visual impact occur, action in accordance to the event action plan presented in **Appendix H** shall be carried out.

Room 723 & 725, 7/F, Block B, Profit Industrial Building,

: (852)-24508238 1-15 Kwai Fung Crescent, Kwai Fong, : (852)-24508032 Hong Kong.. Email : mcl@fugro.com



5. **WASTE MANAGEMENT**

5.1 **Audit Requirements**

- The effective management of waste arising during the construction phase will be monitored through the site audit programme. Regular audits and site inspections should be carried out to ensure that the recommended good site practices and other mitigation measures are implemented by the Contractor.
- 5.1.2 The audit should look at all aspects of on-site waste management practices including the waste generation, storage, recycling, transport and disposal. The aims of waste audit are:
 - to ensure the waste arising from the works are handled, stored, collected, transferred and disposed of in an environmentally acceptable manner;
 - verify the implementation status and evaluate the effectiveness of the mitigation measures; and
 - to encourage the reuse and recycling of material.

5.2 **Results and Observations**

- C&D materials and wastes sorting were carried out on site. Receptacles were available for 5.2.1 C&D wastes and general refuse collection.
- 5.2.2 The amount of wastes generated by the site activities in the reporting month is shown in Appendix I.
- 5.2.3 The Contractor is advised to properly maintain on site C&D materials and wastes collection, sorting and recording system and maximize reuse / recycle of C&D materials and wastes. The Contractor is reminded to properly maintain the site tidiness and dispose of the wastes accumulated on site regularly and properly.
- The Contractor is reminded that chemical waste containers should be properly treated and stored temporarily in designated chemical waste storage area on site in accordance with the Code of Practice on the Packaging, Labelling and Storage of Chemical Wastes.

Room 723 & 725, 7/F, Block B, Profit Industrial Building,

: (852)-24508238 1-15 Kwai Fung Crescent, Kwai Fong, : (852)-24508032 Hong Kong.. Email : mcl@fugro.com



6. SITE INSPECTION

6.1 **Site Inspection**

- Site inspections were carried out weekly to monitor the implementation of proper environmental pollution control and mitigation measures for the Project. A summary of the mitigation measures implementation schedule is provided in **Appendix J**.
- 6.1.2 In the reporting month, five site inspections were carried out on 2, 9, 15, 23 and 30 March 2017. Three of them, held on 2, 15 and 30 March 2017 were the joint inspections with the IEC, ER, the Contractor and the ET.
- 6.1.3 No outstanding issues were reported during the reporting month. Details of observations recorded during the site inspections are summarized in **Appendix M**.
- 6.1.4 All the follow-up actions requested by Contractor's ET and IEC during the site inspections were undertaken as reported by the Contractor and confirmed in the following weekly site inspection conducted during the reporting month.

Room 723 & 725, 7/F, Block B, Profit Industrial Building,

: (852)-24508238 1-15 Kwai Fung Crescent, Kwai Fong, : (852)-24508032 Hong Kong.. Email : mcl@fugro.com



7. **ENVIRONMENTAL COMPLAINT AND NON-COMPLIANCE**

7.1 **Environmental Exceedance**

No Action / Limit Level exceedance was recorded for 24-hr TSP and construction noise at KTD1a, KTD2a and KER1b in the reporting month.

7.2 **Complaints, Notification of Summons and Prosecution**

- 7.2.1 No environmental complaint and no notification of summons and successful prosecution were received in the reporting month.
- 7.2.2 Cumulative complaint log, summaries of complaints, notification of summons and successful prosecutions are presented in Appendix L.

Room 723 & 725, 7/F, Block B, Profit Industrial Building,

: (852)-24508238 1-15 Kwai Fung Crescent, Kwai Fong, : (852)-24508032 Hong Kong.. Email : mcl@fugro.com



8. **IMPLEMENTATION STATUS OF ENVIRONMENTAL MITIGATION MEASURES**

8.1 **Implementation Status**

8.1.1 The Contractor has implemented environmental mitigation measures and requirements as stated in the EIA Reports, the EP and the EM&A Manuals. The implementation status of the mitigation measures during the reporting month is summarized in Appendix J. Status of required submission under the EP during the reporting period is summarized in Table 8.1.

Table 8.1 Status of Required Submission under Environmental Permit

Table 6.1 Status of Required Submission under Environmental Lemm								
EP Condition	Submission	Submission Date						
EP-337/2009								
Condition 2.3	Management Organization of Main Construction Companies	18/12/2015						
Condition 2.4	Design Drawing of the Project	18/12/2015						
Condition 2.11	Landscape Mitigation Plan(s)	18/12/2015						
Condition 3.3	Monthly EM&A Report (February 2017)	13/03/2017						
EP-339/2009/A								
Condition 2.4	Management Organization of Main Construction Companies	18/12/2015						
Condition 2.5	Design Drawing of the Project	18/12/2015						
Condition 3.3	Monthly EM&A Report (February 2017)	13/03/2017						
EP-451/2013								
Condition 2.3	Management Organization of Main Construction Companies	18/12/2015						
Condition 2.4	Design Drawing of the Project	18/12/2015						
Condition 2.5	Landscape Mitigation Plan(s)	18/12/2015						
Condition 2.10	Supplementary Contamination Assessment Report	18/12/2015						
Condition 3.3	Baseline Monitoring Report	12/02/2016						
Condition 3.4	Monthly EM&A Report (February 2017)	13/03/2017						

Room 723 & 725, 7/F, Block B, Profit Industrial Building,

: (852)-24508238 1-15 Kwai Fung Crescent, Kwai Fong, : (852)-24508032 Hong Kong.. Email : mcl@fugro.com



9. **FUTURE KEY ISSUES**

9.1 **Construction Programme for the Next Two Months**

- Temporary utility diversion;
- Implementation of Temporary Traffic Arragement (TTA);
- Construction of Socked H-piles;
- Construction of drainage works;
- Pumping test;
- Construction of Tunnel structure;
- Construction of guide walls and D-walls; and
- Construction of District Cooling System Works.

9.2 **Key Issues for the Coming Month**

Potential environmental impacts arising from the above construction activities are mainly associated with construction dust, construction noise, water quality, waste management and landscape and visual impact.

9.3 **Monitoring Schedules for the Next Three Months**

9.3.1 The tentative schedules for environmental monitoring in the coming three months are provided in Appendix E.

Room 723 & 725, 7/F, Block B, Profit Industrial Building,

: (852)-24508238 1-15 Kwai Fung Crescent, Kwai Fong, : (852)-24508032 Hong Kong.. Email : mcl@fugro.com



10. CONCLUSIONS

- 10.1.1 24-hour TSP impact monitoring and construction noise monitoring were carried out in the reporting month, no Action / Limit Level exceedance was recorded during the period.
- 10.1.2 No complaint of air quality was received. Therefore, no impact 1-hour TSP monitoring was conducted in the reporting month.
- 10.1.3 Five environmental site inspections were carried out in March 2017. Recommendations on mitigation measures on air quality, water quality, noise, waste management and landscape and visual impact were given to the Contractor for remediating the deficiencies identified during the site inspections.
- 10.1.4 Five weekly Landscape and Visual Site audits were carried out on 2, 9, 15, 23 and 30 March 2017 and three of them, 2, 15 and 30 March 2017 were carried out by a Registered Landscape Architect in the reporting month. The weekly Landscape and Visual Impact reports were counter-signed by IEC as according to the requirement of EM&A Manual (AEIAR-130/2009).
- 10.1.5 Referring to the Contractor's information, no environmental complaint, notification of summons and successful prosecution was received in the reporting month.

10.2 **Comment and Recommendations**

- 10.2.1 The recommended environmental mitigation measures, as proposed in the EIA reports and EM&A Manuals shall be effectively implemented to minimize the potential environmental impacts from the Project. The EM&A programme would effectively monitor the environmental impacts generated from the construction activities and ensure the proper implementation of mitigation measures.
- 10.2.2 According to the environmental audit performed in the reporting month, the following recommendations were made:

Air Quality Impact

- Open stockpile shall be covered with impermeable sheeting to prevent dust emission.
- Main haul road shall be kept clear of muddy or dusty materials or sprayed with water regularly.

Construction Noise Impact

The door of the air compressor shall be closed to reduce noise emission.

Water Quality Impact

No specific observation was identified in the reporting month.

Chemical and Waste Management

- The skip containing general refuse should be stored properly.
- The empty fuel bottle shall be handled properly.

Landscape and Visual Impact

Open stockpiles shall be covered by unobtrusive sheeting to prevent dust and dirt spreading to adjacent landscape areas and vegetation, and to create a neat and tidy visual appearance.

Room 723 & 725, 7/F, Block B, Profit Industrial Building,

: (852)-24508238 1-15 Kwai Fung Crescent, Kwai Fong, : (852)-24508032 Hong Kong.. Email : mcl@fugro.com



General Condition

- Proper wheel washing facilities in every vehicle exit point shall be provided or otherwise to ensure no vehicle would exit.
- Contractor was reminded to prevent flooding occurred at the sink.

Permit / Licenses

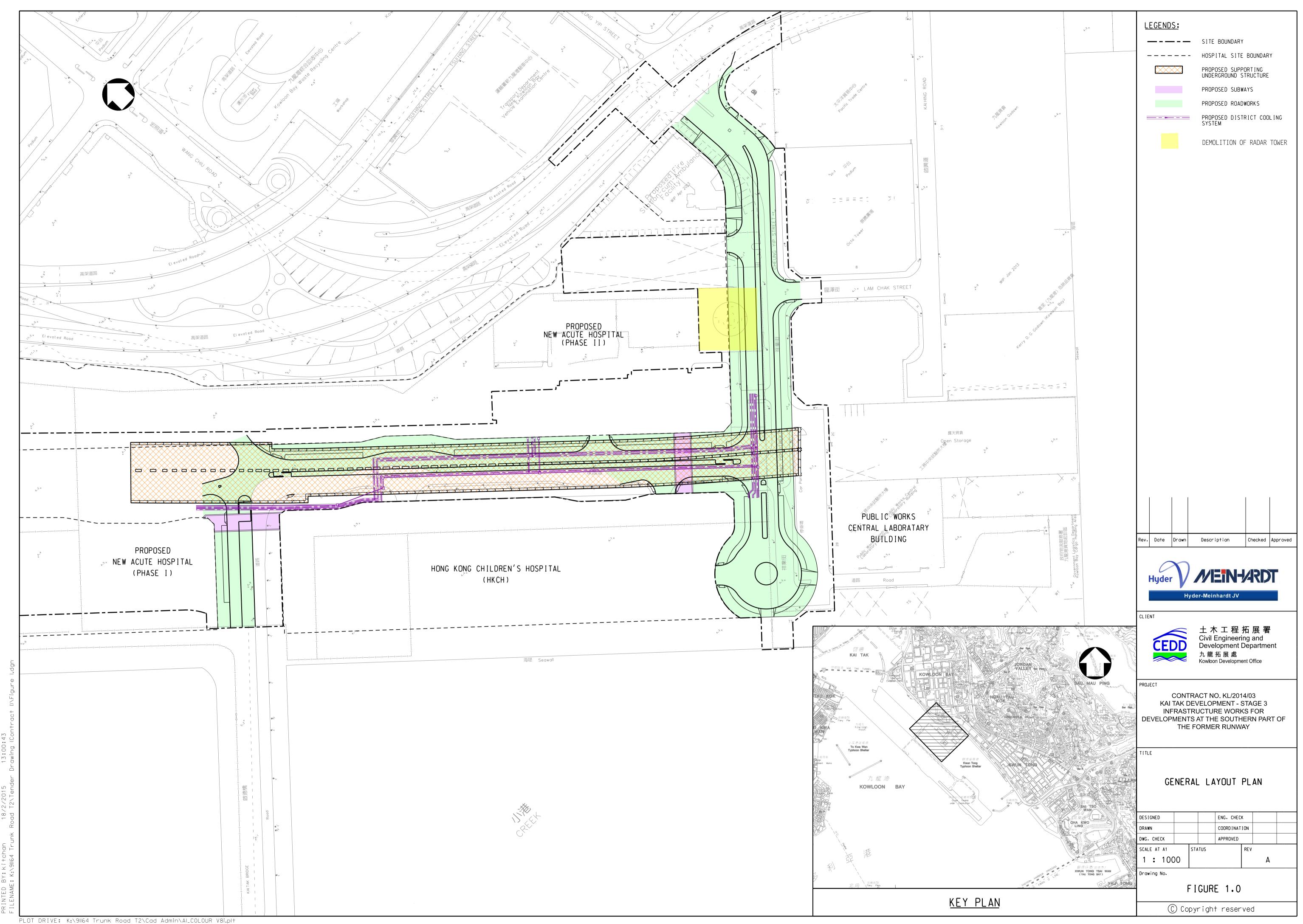
No specific observation was identified in the reporting month.

Room 723 & 725, 7/F, Block B, Profit Industrial Building, 1-15 Kwai Fung Crescent, Kwai Fong, Hong Kong.. : (852)-24508238 : (852)-24508032 : mcl@fugro.com Fax Email



Figure 1

Project General Layout



Room 723 & 725, 7/F, Block B, Profit Industrial Building, 1-15 Kwai Fung Crescent, Kwai Fong, Hong Kong.. Tel : (852)-24508238 Fax : (852)-24508032 Email : mcl@fugro.com



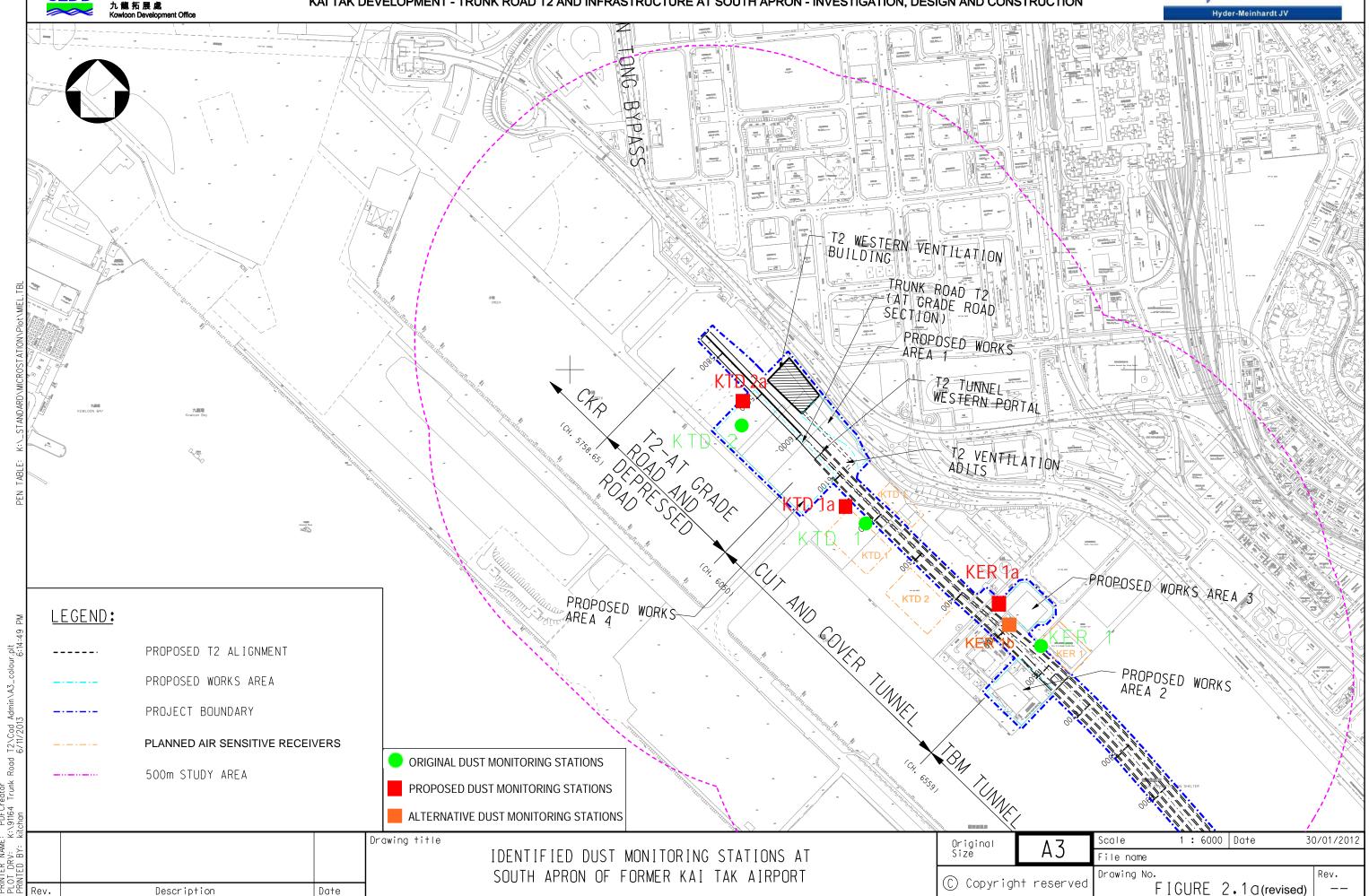
Figure 2

Air and Noise Monitoring Locations

土木工程拓展署
Civil Engineering and
Development Department
九龍拓展處
Kowloon Development Office

AGREEMENT NO. CE 38/2008(HY) KAI TAK DEVELOPMENT - TRUNK ROAD T2 AND INFRASTRUCTURE AT SOUTH APRON - INVESTIGATION, DESIGN AND CONSTRUCTION

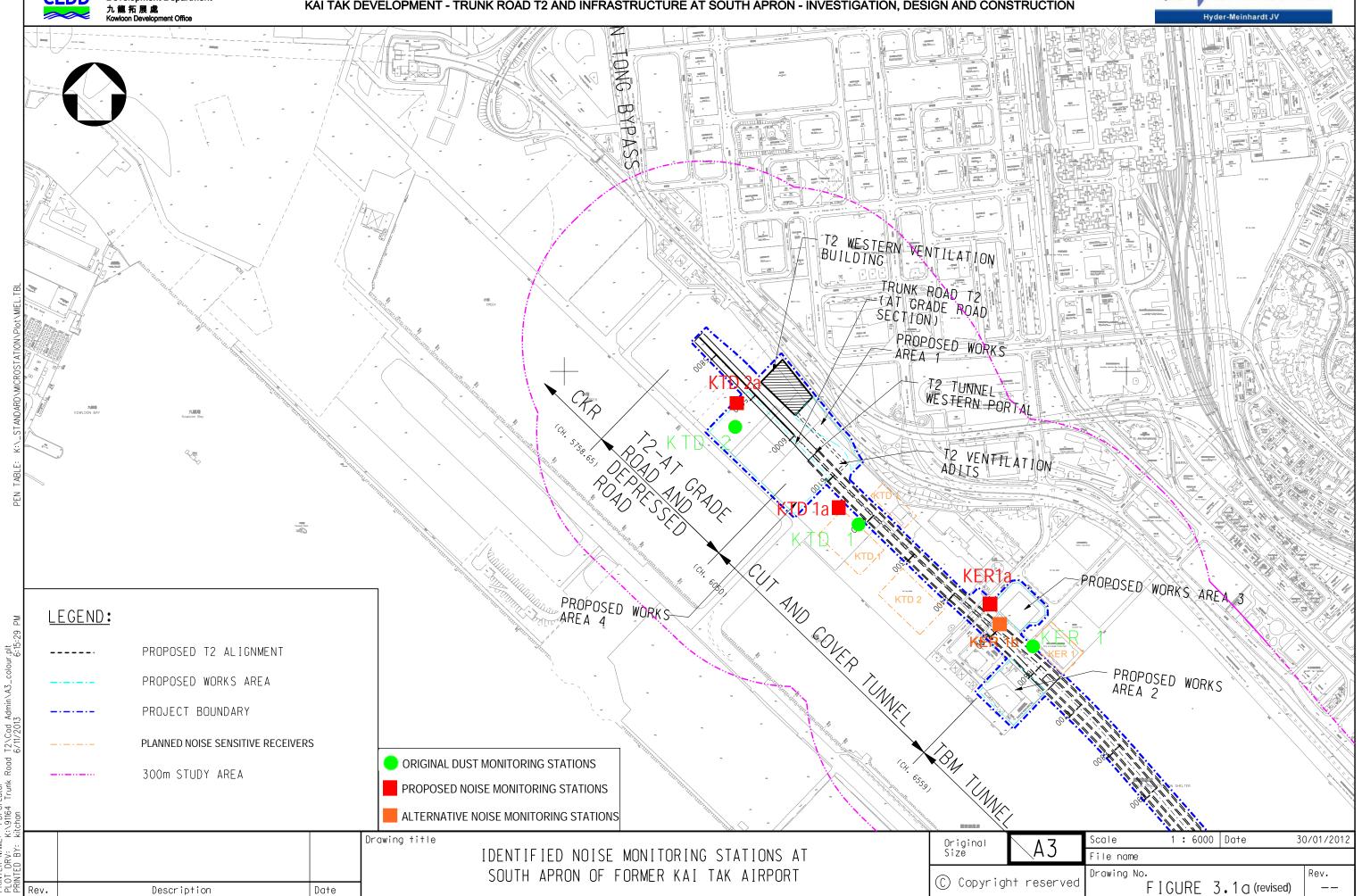




土木工程拓展署
Civil Engineering and
Development Department
九龍拓展處
Kowloon Development Office

AGREEMENT NO. CE 38/2008(HY) KAI TAK DEVELOPMENT - TRUNK ROAD T2 AND INFRASTRUCTURE AT SOUTH APRON - INVESTIGATION, DESIGN AND CONSTRUCTION





Room 723 & 725, 7/F, Block B, Profit Industrial Building, 1-15 Kwai Fung Crescent, Kwai Fong, Hong Kong.. : (852)-24508238 : (852)-24508032 : mcl@fugro.com Tel Fax Email



Appendix A

Construction Programme

土木工程拓展署 Civil Engineering and Development Department KL/2014/03 Kai Tak Development - Stage 3 Infrastructure Works for Developments at the Southern Part of the Former Runway Hyder //EIN-ARDT CEDD 九龍拓展處 Orig Dur Dur KL/2014/03-Stage 3 Infrastructure Works for Developments at the Southern 1200 | 835 | 04-Jan-16 A 1190 835 01-Feb-16 A 12-Jun-19 **Project Key Dates** 01-Apr-17 0 01-Apr-17 **Site Possession Date** K-PK-SPD-1800 Portion I Portion 0 01-Apr-17* 0 28-Apr-17 28-Apr-17 **Site Handover Date** K-PK-SHD-1100 Portion B 28-Apr-17* 143 11-May-16 A 20-Jul-17 **General Submission Programming / Reporting** 28 09-Jun-16 A Works Programme 28 09-Jun-16 A 27-Mar-17 27-Mar-17 K-PA-GSP-4300 | Acceptance of the Works Programme 28 09-Jun-16 A 58 11-May-16 A Condition Survey & Construction Impact Assessment Condition survey at HKCH K-DR-PRE-1190 Condition survey at HKCH 15-Mar-17 21-Mar-17 Submission of condition survey report at HKCH K-DR-PRE-1195 Submission of condition survey report at HKCH 14 14 22-Mar-17 04-Apr-17 Revise & Resubmit CIA Report for Zone 2 to 4 K-DR-PRE-1320 Revise & Resubmit CIA Report for Zone 2 to 4 29-Mar-17 30 11-May-16 A K-DR-PRE-1330 | Approval of the CIA report submissions 28 30-Mar-17 26-Apr-17 43 15-Feb-17 A 11-Apr-17 Alternative Design Submission and Approval Package B05: SUS D-wall from (CH6+291 to CH6+568) 43 15-Feb-17 A 11-Apr-17 ubmission of DDA drawing (Rev.J SUS D-Wall Panels EM10 to EM14, WM12 toWM16, WH01 toWH03 and SH05 to SH07) K-PA-ADS-1575 Resubmission of DDA drawing (Rev.J SUS D-Wall Panels EM10 to EM14, WM12 0 15-Feb-17 A 25-Feb-17 A toWM16, WH01 toWH03 and SH05 to SH07) K-PA-ADS-1580 Engineer's review and approval 16 25-Feb-17 A 15-Mar-17 Submission of DDA drawing (SUS D-Wall Panels at Westbound CH6+220 to CH6+291 in Zone 2) K-PA-ADS-1590 Submission of DDA drawing (SUS D-Wall Panels at Westbound CH6+220 to 14-Mar-17 15 15-Feb-17 A CH6+291 in Zone 2) K-PA-ADS-1600 | Engineer's review and approval 28 28 15-Mar-17 11-Apr-17 Engineer's review and approva 16-Mar-17 20-Jul-17 Major Temporary Works Design K-PA-GSP-6820 ELS design for construction of SUS from CH6+220 to CH6+291 in Zone 2 - horizontal 20-Jul-17 26-May-17 members K-PA-GSP-6835 ELS design for construction of SUS from CH6+291 to CH6+568 in Zone 4 - horizontal 26-Apr-17 20-Jun-17 members Submission of Pumping Test for SUS Cofferdam in Zone 4 K-PA-GSP-8860 Submission of Pumping Test for SUS Cofferdam in Zone 4 14 16-Mar-17 29-Mar-17 Engineer's review and approval K-PA-GSP-8865 Engineer's review and approval 28 30-Mar-17 26-Apr-17 Submission of Pumping Test for SUS Cofferdam K-PA-GSP-8870 Submission of Pumping Test for SUS Cofferdam in Zone 2 14 14 12-Apr-17 25-Apr-17 K-PA-GSP-8880 Engineer's review and approval 28 28 26-Apr-17 23-May-17 10-Jun-17 Major Construction Works Method Statement K-PA-GSP-7145 Engineer's comments and approval for Method statement of Excavation and ELS for Engineer's comments and approval for Method statement of Excavation and ELS for SUS Construction for Zone 1 07-Mar-17 8 06-Sep-16 A 28 SUS Construction for Zone 1 Method statement of Excavation and ELS for SUS Construction for K-PA-GSP-7150 Method statement of Excavation and ELS for SUS Construction for Zone 3 13-Apr-17 28 17-Mar-17



K-PA-GSP-7155 Engineer's comments and approval

K-PA-GSP-7405 Engineer's comments and approval

K-PA-GSP-7495 Engineer's comments and approval

access for HKCH

K-PA-GSP-7160 Method statement of Excavation and ELS for SUS Construction for Zone 4

K-PA-GSP-7490 Method statement for Erection and Removal of the temporary vehicular and pedestrian



3 MRP Mar 2017- May 2017

11-May-17

10-Jun-17

11-Mar-17

14-Mar-17

11-Apr-17

28 14-Apr-17

28 14-May-17

12 29-Oct-16 A

15 15-Dec-16 A

28 15-Mar-17

Project ID :15 3MPR Mar - May 17 Layout : KL201403 WP4 3MRP

Dogo	1	of
Page	1	OI.

Engineer's comments and approval

3 Months Rolling Programme						
Date Revision Checked Approved						
28-Feb-17	Mar 17 - May 17					

Method statement for Erection and Removal of the temporary vehicular and pedestrian access for HKCH

Engineer's comments and approval

Engineer's comments an

KL/2014/03 Kai Tak Development - Stage 3 Infrastructure Works for Developments at the Southern Part of the Former Runway Hyder / MEINHARDT CEDD Orig Dur Dur Method statement for Erection and Removal of the temporary support for the utilities K-PA-GSP-7500 Method statement for Erection and Removal of the temporary support for the utilities 0 26-Nov-16 A 17-Feb-17 A 28 20 20-Feb-17 A K-PA-GSP-7505 Engineer's comments and approval 19-Mar-17 96 05-Sep-16 A 26-Jun-17 **Temporary Utility Diversion Works** 22-Mar-17 Temporary Diversion for Watermain Works 0 0 22-Mar-17 Laying Proposed (Fresh) Watermain 22-Mar-17 22-Mar-17 ◆ DN600 connected (X1 and X2) K-PA-TUD-1150 DN600 connected (X1 and X2) 22-Mar-17 ◆ DN100 connected (X3) K-PA-TUD-1170 DN100 connected (X3) 22-Mar-17 ◆ DN450 DI connected (X4) K-PA-TUD-2050 DN450 DI connected (X4) 0 22-Mar-17 Laying Proposed (Salt) Watermain 22-Mar-17 22-Mar-17 ◆ Connection to DN300 DI (Y1) K-PA-TUD-1250 Connection to DN300 DI (Y1) 22-Mar-17 ◆ Connection to DN300 DI (Y2 and Y3) K-PA-TUD-2250 Connection to DN300 DI (Y2 and Y3) 22-Mar-17 Temporary Diversion for Drainage Works 226 96 05-Sep-16 A 26-Jun-17 Diversion of 2100 storm drain at zone 4 K-PA-TUD-2400 Diversion of 2100 storm drain at zone 4 15 05-Sep-16 A 16-Mar-17 K-PA-TUD-2500 Excavation and laying of DN600 MS pipe and manhole (N-CP-1) at zone 4 for HKCH 25 25 17-May-17 14-Jun-17 K-PA-TUD-2600 Excavation and laying of DN300 MS pipe and manhole (FMH23-15D) at zone 4 70 30-Mar-17 26-Jun-17 24-May-17 Temporary Diversion for CLP Cable at CH6+560 68 19-Jan-17 A K-PA-TUD-3555 | Trench excavation area 3 for cable diversion by CLP at zone 4 27 Trench excavation area 3 for cable diversion by CLP at zone 4 15 19-Jan-17 A 16-Mar-17 ◆ Handover area 4 to CLP cable diversion at zone 4 K-PA-TUD-3560 | Handover area 4 to CLP cable diversion at zone 4 29-Mar-17 K-PA-TUD-3700 Trench excavation area 4 for cable diversion and CLP cable slewing works by CLP 42 30-Mar-17 24-May-17 Fabrication and Erection temporary support to utilities at zo 14 30-Mar-17 K-PA-TUD-3750 | Fabrication and Erection temporary support to utilities at zone 4 19-Apr-17 Temporary Diversion for Sewage Rising Main 88 20-Feb-17 A 16-Jun-17 Construction of 3xDN K-PA-TUD-1500 | Construction of 3xDN350 sewage rising main and manhole 18 20-Feb-17 A 13-May-17 Construction of DN750 sewage pipe and manhole K-PA-TUD-1600 | Construction of DN750 sewage pipe and manhole - stage 1 20 20 29-Mar-17 25-Apr-17 Construction of DN750 sewage K-PA-TUD-1700 | Construction of DN750 sewage pipe - stage 2 (crossing tunnel box structure) 10 10 22-Apr-17 05-May-17 0 22-May-17 K-PA-TUD-1800 | Connection to existing rising main K-PA-TUD-2750 | Construction of DN450 sewerage pipe at zone 2 - stage 1 48 23-Feb-17 A 28-Apr-17 K-PA-TUD-2800 | Construction of DN450 sewerage pipe at zone 2 - stage 2 16 30-May-17 16-Jun-17 68 24-Feb-17 A Temporary Diversion for Telecommunication Cable 24-May-17 ■ Diversion of Fibre cable at Zone 2 (PCCW K-PA-TUD-4000 Diversion of Fibre cable at Zone 2 (PCCW) 3 24-Feb-17 A 02-Mar-17 K-PA-TUD-4050 Diversion of Fibre cable at Zone 4 (PCCW) 24-May-17 18 18 04-May-17 K-PA-TUD-4060 Diversion of Fibre optical cable (HGC) 18 18 04-May-17 24-May-17 31-Jul-16 A 30-May-17 **Temporary Traffic Management** Temp Traffic Arrangement Schemes 302 70 31-Jul-16 A 08-May-17 Submission and approval of TTA schemes-TTA stage 2 for D-wall W/B at Zone 2 K-PA-TTA-8100 Submission and approval of TTA schemes-TTA stage 2 for D-wall W/B at Zone 2 28 31-Jul-16 A 27-Mar-17 K-PA-TTA-8900 Submission and approval of TTA schemes-TTA stage 3 for re-construction of Cheung 70 11-Feb-17 A 08-May-17 Implementation of Temporary Traffic Arrangement 18 09-May-17 30-May-17 K-PA-TTA-3000 TTA stage 2 - Road diversion at Shing Cheong Road for D-wall W/B at Zone 2 0 30-May-17



K-PA-TTA-4000 TTA stage 3 - Road diversion at Cheung Yip Street phase 1



3 MRP Mar 2017- May 2017

0 09-May-17

Project ID :15 3MPR Mar - May 17 Layout : KL201403 WP4 3MRP Page 2 of 9

3 Months Rolling Flogramme							
Date	Revision	Checked	Approved				
28-Feb-17	Mar 17 - May 17						

◆ TTA stage 3 - Road diversion

KL/2

/2014/03 Kai Tak Development - Stage 3 Infrastructure Works for Developments at the Southern Part of the Former Runway
--



Activity ID Activity Name	Orig Dur	Rem	Start	Finish	ebruary 20	March 21	April 22	Kowloon Development Office May 23
		Dur			12 19	26 05 12 19 26	02 09 16	23 30 07 14 21
Construction of Temporary Diversion Road for Shing Cheong Road (TTA stage 2)	23	23	04-May-17	30-May-17				
K-PA-TTA-6000 Construction of concrete pavement (CH0 to CH100)	20	20	04-May-17	26-May-17				
K-PA-TTA-6050 Construction of footpath and U-channel (CH0 to CH100)	8	8	19-May-17	27-May-17				
K-PA-TTA-6100 Installation of street lighting and setup the TTA	5	5	24-May-17	29-May-17				
K-PA-TTA-6150 Road marking	1	1	30-May-17	30-May-17				
Interfacing Works	60	60		15-May-17				
K-PA-INT-6030 Handover Area B1 to HKCH's Construction (CSSOJV) for Telecom Lead-in Works	14	14	17-Mar-17	30-Mar-17			Handover Area B1 to HKCH's Const	tuction (CSSOJV) for Telecom Lead-in Works
K-PA-INT-6070 Handover Area C2 to HKCH's Construction (CSSOJV) for Stormwater Drainage Cor	16	16	30-Apr-17	15-May-17				Handover Area
Materials Procurement (Major Materials)	901	525	01-Feb-16 A	06-Aug-18				
ELS struct / waling	360	240	10-Jun-16 A	25-Oct-17				
K-PA-MP-1150 Manufacturing & delivery to site	360	240	10-Jun-16 A	25-Oct-17				
Water Works	240	240	06-Apr-17	01-Dec-17				
K-PA-MP-1050 Manufacturing & delivery to site	240	240	06-Apr-17	01-Dec-17				
Steel H-Pile	420	100	01-Feb-16 A	07-Jun-17				
K-PA-MP-1250 Manufacturing & delivery to site	420	100	01-Feb-16 A	07-Jun-17				
Chilled Water Pipes - DCS	550	520	06-Feb-17 A	06-Aug-18				
K-PA-MP-1300 Order of chilled water pipes	0	0	05-Mar-17			◆ Order of chilled water pipes		
K-PA-MP-1350 Manufacturing & delivery to site	550	520	06-Feb-17 A	06-Aug-18				
Prelimiaries	1190	835	11-Mar-16 A	12-Jun-19				
K-DR-PRE-1800 Submission of time-lapsed photographs and video	1190	835	11-Mar-16 A	12-Jun-19				
Barge Loading Facilities	48	48	17-Mar-17	19-May-17				
K-DR-PRE-1450 Setup of temporary barging point	48	48	17-Mar-17	18-May-17				Setup of ter
K-DR-PRE-1480 Operation of the barging point	0	0	19-May-17					◆ Operation
Instrumentation and Monitoring	363	182	03-Aug-16 A	28-Aug-17				
Eastbound Instrumentation and Monitoring	25	25	15-Mar-17	13-Apr-17				
Inclinometer (INC)	25	25	15-Mar-17	13-Apr-17				
K-IM-INC-1330 Installation of INC at Zone 3	15	15	15-Mar-17	31-Mar-17			Installation of INC at Zone 3	
K-IM-INC-1340 Installation of INC at Zone 4	15	15	27-Mar-17	13-Apr-17			Installation of I	NC at Zone 4
Westbound Instrumentation and Monitoring	60	60		05-Jun-17				
Extensomter (EXT)	60	60	21-Mar-17	05-Jun-17				
K-IM-EXT-1370 Installation of EXT at Zone 3	15	15	21-Mar-17	07-Apr-17			Installation of EXT at Zo	ne 3
K-IM-EXT-1380 Installation of EXT at Zone 4	15		19-May-17	05-Jun-17				
Piezometer/Standpipe (PZR)	38	38	01-Apr-17	22-May-17				
K-IM-PZR-1360 Installation of PZR at Zone 2	10	10	27-Apr-17	10-May-17				Installation of PZR at Zo
K-IM-PZR-1370 Installation of Remaining PZR at Zone 3	3	3	01-Apr-17	05-Apr-17			Installation of Remaining PZ	ZR at Zone 3
K-IM-PZR-1380 Installation of Remainging PZR at Zone 4	15	15	05-May-17	22-May-17				Insta
Inclinometer (INC)	26	26	06-Apr-17	11-May-17				·
K-IM-INC-1370 Installation of INC at Zone 3	10	10	06-Apr-17	20-Apr-17	<u> </u>		Insta	Illation of INC at Zone 3
	1			1	-			



♦	•	Milestone
		Critical Activity
		Non-Critical Activity
		Remaining Level of Effort
		Actual Work

3 MRP Mar 2017- May 2017

Project ID:15 3MPR Mar - May 17 Layout: KL201403 WP4 3MRP Page 3 of 9

	3 Months Rolling F	rogramme				
Date Revision Checked Approved						
28-Feb-17						

土木工程拓展署 Civil Engineering and Development Department KL/2014/03 Kai Tak Development - Stage 3 Infrastructure Works for Developments at the Southern Part of the Former Runway Hyder MEINHARDT CEDD 九龍拓展處 Orig Dur Dur K-IM-INC-1380 Installation of INC at Zone 4 10 10 28-Apr-17 11-May-17 22-Mar-17 31-Mar-17 **Crack Meters** Installation of Crack Meters at HKCH K-IM-CRM-1010 Installation of Crack Meters at HKCH 10 22-Mar-17 10 31-Mar-17 182 03-Aug-16 A 28-Aug-17 **Tilt Monitoring Tile Plates** K-IM-TMT-1000 Tilt Monitoring near PWCL 120 03-Aug-16 A 27-Jun-17 K-IM-TMT-1020 Tilt Monitoring near HK CH 160 22-Mar-17 28-Aug-17 92 27-Feb-17 A 21-Jun-17 Section 1 of the Works-Remainder of the Works 92 27-Feb-17 A 21-Jun-17 **Roadwork and Drainage Works Road D4-4 (Cheung Yip Street)** 92 27-Feb-17 A 21-Jun-17 Drainage Works (CH100 to CH200) 77 27-Feb-17 A 03-Jun-17 Trial Pit for Drainage Works (M101 to M102) 10 27-Feb-17 A K-01-RWS-2080 Trial Pit for Drainage Works (M101 to M102) 10-Mar-17 Installation of Sheet Pile for Drainage Works (M101 to M102) K-01-RWS-2090 Installation of Sheet Pile for Drainage Works (M101 to M102) 10 10 11-Mar-17 22-Mar-17 Excavation of Drainage Pipe and Manhole (M101 to M102) K-01-RWS-2100 | Excavation of Drainage Pipe and Manhole (M101 to M102) 8 23-Mar-17 31-Mar-17 K-01-RWS-2110 Laying Drainage Pipe and Construction Manhole (M101 to M102) 06-May-17 25 25 01-Apr-17 K-01-RWS-2120 Backfilling of Drainage Pipe and Manhole (M101 to M102) 12 08-May-17 20-May-17 K-01-RWS-9300 Installation of Sheet Pile for Drainage Works (M102h to M102e) 12 22-May-17 03-Jun-17 Drainage Works (CH200 to CH420) 21-Jun-17 61 06-Apr-17 Excavation of Drainage Pipe and Manhole (M206 to M208) K-01-RWS-1490 | Excavation of Drainage Pipe and Manhole (M206 to M208) 8 06-Apr-17 18-Apr-17 K-01-RWS-1492 Laying Drainage Pipe and Construction Manhole (M206 to M208) 30 25-May-17 30 19-Apr-17 K-01-RWS-1495 Backfilling of Drainage Pipe and Manhole (M206 to M208) 12 26-May-17 08-Jun-17 ◆ Implementation of TTA stag K-01-RWS-1500 | Implementation of TTA stage 3 - phase 1 0 09-May-17 Excavation of K-01-RWS-1600 | Excavation of Drainage Pipe and Manhole (M208 to M213) 8 09-May-17 17-May-17 K-01-RWS-1610 Laying Drainage Pipe and Construction Manhole (M208 to M213) 30 18-May-17 21-Jun-17 107 22-Sep-16 A 10-Jul-17 Section 1A of the Works -Construction of Supporting Underground Structure (Alter 76 19-Dec-16 A 02-Jun-17 SUS and Ventilation Adits from CH6+150 to CH6+220 in Zone 1 Construction of Socketed H-Pile 19-Dec-16 A Trimming Pilehead at Cut-off Level K-1A-SV1-3400 Trimming Pilehead at Cut-off Level 0 19-Dec-16 A 28-Feb-17 76 22-Feb-17 A 02-Jun-17 **Construction of Tunnel Box Structure** SUS Bay 1 (Ch6150-Ch6167.5) 02-Jun-17 76 22-Feb-17 A Construction of Base Slab for VA2 (-18.0mPD) K-1A-SV1-8070 | Construction of Base Slab for VA2 (-18.0mPD) 06-Mar-17 6 22-Feb-17 A Removal of Strut SV1A K-1A-SV1-8100 Removal of Strut SV1A 6 07-Mar-17 13-Mar-17 Construction of Base Slab VA1 and VA3 (-13.9 mPD) K-1A-SV1-8140 Construction of Base Slab VA1 and VA3 (-13.9 mPD) 15-Mar-17 14 24-Feb-17 A K-1A-SV1-8170 Removal of Strut S5 5 16-Mar-17 21-Mar-17



K-1A-SV1-8190 | Construction of Wall Struct for VA1 and VA3

K-1A-SV1-8210 Backfilling with Sand to Formation Level of Service Adit

K-1A-SV1-8240 | Construction of VA1 and VA3 Side Wall and base slab of SA



10

10 22-Mar-17

3 03-Apr-17

10 07-Apr-17

3 MRP Mar 2017- May 2017

01-Apr-17

06-Apr-17

21-Apr-17

Project ID :15 3MPR Mar - May 17 Layout : KL201403 WP4 3MRP

Construction of Wall Struct for VA1 and VA3

Backfilling with Sand to Formation Level of Service Adit

Page 4 of 9

3 Months Rolling Programme							
Date	Revision	Checked	Approved				
28-Feb-17	Mar 17 - May 17						

Construction of VA1 and VA3 Side Wall and base slab

Hyder MEINHARDT

KL/2014/03 Kai Tak Development - Stage 3 Infrastructure Works for Developments at the Southern Part of the Former Runway



ivity ID	Activity Name	Oric	Rem	Start	Finish	ebruary			March				pril	Mav
, -	Activity Name	Orig Dur	Dur	Start	FIIIISII	20			21		1		22	23
K-1A-SV1-8250	Installation of Re-porp Struct inside VA1, VA2, VA3 and SA	4	4	22-Apr-17	26-Apr-17	12 19	26	05	12	19 26	02	09	16	Installation of Re-porp Struct inside VA1
K-1A-SV1-8260	Backfilling with Sand and Casting Mass Concrete between VA1, VA2 and SA	5	5	22-Apr-17	27-Apr-17									Backfilling with Sand and Casting Mas
K-1A-SV1-8270	Removal of Strut S4	4	4	28-Apr-17	04-May-17									Removal of Strut S4
K-1A-SV1-8290	Erection of Scaffold and Formwork for Base Slab Construction (inside VA1 and VA	3) 7	7	05-May-17	12-May-17									Erection of Sca
K-1A-SV1-8300	Backfilling with Sand to Formation Level	6	6	13-May-17	19-May-17									Bacl
K-1A-SV1-8320	Construction of Base Slab for SUS	12	12	20-May-17	02-Jun-17									
SUS Bay 4 (Ch620)	2.5 Ch(220)	45	50	28-Feb-17 A	02-May-17									
	Removal of Strut S3	43	5	28-Feb-17 A	04-Mar-17	 		Removal of	Strut S3					
	Construction of Side Wall Structure	10	10	06-Mar-17	16-Mar-17				Const	ruction of Side	Wall Struc	ture		
			10											·
K-1A-SV1-8590	Installation of Re-prop Struct inside W/B and E/B	6	6	17-Mar-17	23-Mar-17							•		
K-1A-SV1-8600	Removal of Strut S2	4	4	24-Mar-17	28-Mar-17									
K-1A-SV1-8605	Erection of Scaffold for Top Slab	4	4	24-Mar-17	28-Mar-17						:	Scaffold for To		
K-1A-SV1-8610	Constrcution of Top Slab	12	12	29-Mar-17	12-Apr-17					_				of Top Slab
K-1A-SV1-8625	Waterproofing Works	5	5	13-Apr-17	21-Apr-17									Waterproofing Works
K-1A-SV1-8640	Removal of Strut S1	5	5	18-Apr-17	22-Apr-17									Removal of Strut S1
K-1A-SV1-8650	Breaking and Removal of D-wall to +2.5mPD	10	10	20-Apr-17	02-May-17	·····							_	Breaking and Removal of D-wa
SUS Bay 3 (Ch618.		45	45	28-Feb-17 A	04-May-17									
K-1A-SV1-8720	Removal of Strut S3	4	3	28-Feb-17 A	10-Mar-17			Re	emoval of Str	ıt S3				
K-1A-SV1-8740	Construction of Side Wall Structure	10	10	07-Mar-17	17-Mar-17					struction of Sic				
K-1A-SV1-8750	Installation of Re-prop Struct inside W/B and E/B	6	6	18-Mar-17	24-Mar-17					Installa	tion of Re-p	prop Struct ins	side W/B	and E/B
K-1A-SV1-8760	Removal of Strut S2	4	4	25-Mar-17	29-Mar-17			•••••			Removal of	f Strut S2		
K-1A-SV1-8765	Erection of Scaffold for Top Slab	4	4	28-Mar-17	31-Mar-17						■ Erection	of Scaffold	or Top Sla	b
K-1A-SV1-8770	Construution of Top Slab	12	12	01-Apr-17	19-Apr-17									onstrcution of Top Slab
K-1A-SV1-8785	Waterproofing Works	5	5	20-Apr-17	25-Apr-17								_	Waterproofing Works
K-1A-SV1-8800	Removal of Strut S1	4	4	20-Apr-17	24-Apr-17								_	Removal of Strut S1
K-1A-SV1-8810	Breaking and Removal of D-wall to +2.5mPD	10	10	21-Apr-17	04-May-17								ı	Breaking and Removal of D
SUS Bay 2 (Ch616)	7.5. Ch(105)	60	60	16-Mar-17	31-May-17									
K-1A-SV1-8840	Construction of Base Slab for VA2	12	12		29-Mar-17						Constructio	n of Base Sla	b for VA2	
K-1A-SV1-8860	Removal of Strut SV2	4	4	30-Mar-17	03-Apr-17						Rei	moval of Stru	SV2	
K-1A-SV1-8870	Construction of VA2 Wall Structure	8	8	07-Apr-17	19-Apr-17	 							C	onstruction of VA2 Wall Structure
K-1A-SV1-8880	Strip Formwork and Remedial Works for Waterproofing	3	3	20-Apr-17	22-Apr-17	 							_	Strip Formwork and Remedial Works for Water
K-1A-SV1-8890	Backfilling with Sand and Removal part of SV1	4	4	25-Apr-17	28-Apr-17									Backfilling with Sand and Removal p
** 4. 6**** 66***	Installation of Precast Concrete Slab for Base Slab Constrcution	2	2	29-Apr-17	02-May-17	 								Installation of Precast Concrete



*	Milestone
	Critical Activity
	Non-Critical Activity
	Remaining Level of Effort
	Actual Work

3 MRP Mar 2017- May 2017

Project ID :15 3MPR Mar - May 17 Layout : KL201403 WP4 3MRP

		•	_		-
Page	5	0	f	9	

3 Months Rolling Programme						
Date	Revision	Checked	Approved			
28-Feb-17	Mar 17 - May 17					

土木工程拓展署 Civil Engineering and Development Department KL/2014/03 Kai Tak Development - Stage 3 Infrastructure Works for Developments at the Southern Part of the Former Runway Hyder //EIN-ARDT CEDD 九龍拓展處 Orig Dur Dur Casting Blinding Layer (No-K-1A-SV1-8910 | Casting Blinding Layer (No-Fine) and Laying Waterproofing Works 4 04-May-17 08-May-17 K-1A-SV1-8920 | Construction of Base Slab 6 09-May-17 15-May-17 K-1A-SV1-8930 Removal of Strut S3 19-May-17 4 16-May-17 K-1A-SV1-8950 | Construction of Side Wall Construction 10 10 20-May-17 31-May-17 20-May-17 **Backfilling Works** 26-Apr-17 K-1A-SV1-6800 Backfilling (bay 3 to bay 4) (to +3.7m) 20 20-May-17 20 26-Apr-17 87 25-Feb-17 A SUS and Ventilation Adits from CH6+220 to CH6+291 in Zone 2 15-Jun-17 Construction of Guide Wall (EH56-EM57) K-1A-SV2-1205 Construction of Guide Wall (EH56-EM57) 6 25-Feb-17 A 06-Mar-17 Construction of D-wall Eastbound (CH6+220 to CH6+232) EH56 K-1A-SV2-2500 | Construction of D-wall Eastbound (CH6+220 to CH6+232) EH56 12 25-Mar-17 08-Apr-17 Construction of D-wall Eastbound (CH6+220 to C K-1A-SV2-2505 Construction of D-wall Eastbound (CH6+220 to CH6+232) EM57 10 10-Apr-17 24-Apr-17 K-1A-SV2-2700 Construction of Guide Wall (EH53A) 5 5 30-May-17 03-Jun-17 07-Jun-17 10-Apr-17 W/B Construction of D-Wall in TTA Stage 1A Construction of Guide Wall (WH53-WM56 K-1A-SV2-5000 Construction of Guide Wall (WH53-WM56) 15 15 10-Apr-17 29-Apr-17 Construction of D-wall Westbou K-1A-SV2-5500 Construction of D-wall Westbound (CH6+241 to CH6+291) WH48 12 12 21-Apr-17 06-May-17 Construction of D-wall We K-1A-SV2-5502 Construction of D-wall Westbound (CH6+241 to CH6+291) WM51 10 26-Apr-17 09-May-17 Construction of D-wa K-1A-SV2-5504 | Construction of D-wall Westbound (CH6+241 to CH6+291) WM53 10 10 02-May-17 13-May-17 K-1A-SV2-5505 Construction of D-wall Westbound (CH6+241 to CH6+291) WM49 10 06-May-17 17-May-17 K-1A-SV2-5506 | Construction of D-wall Westbound (CH6+241 to CH6+291) WH51A 8 10-May-17 18-May-17 Construction K-1A-SV2-5507 Construction of D-wall Westbound (CH6+241 to CH6+291) WH54 26-May-17 12 13-May-17 29-May-17 K-1A-SV2-5508 Construction of D-wall Westbound (CH6+241 to CH6+291) WH50 10 18-May-17 K-1A-SV2-5510 | Construction of D-wall Westbound (CH6+241 to CH6+291) WM52 10 10 22-May-17 01-Jun-17 K-1A-SV2-5515 Construction of D-wall Westbound (CH6+241 to CH6+291) WH55 12 12 25-May-17 07-Jun-17 30-May-17 15-Jun-17 W/B Construction of D-Wall in TTA Stage 2 K-1A-SV2-4300 | Implementation of TTA stage 2 0 30-May-17 K-1A-SV2-4400 Construction of Guide Wall 15 30-May-17 15-Jun-17

中國路橋工程有限責	任公司
CHINA ROAD AND BRIDGE COR	PORATION

SUS Structure from CH6+291 to 6+467 in Zone 3

K-1A-SV3-7625 | Commence and Completion of Toe Grout Dwall 20 to 26 WB

K-1A-SV3-7635 | Commence and Completion of Toe Grout Dwall 28 to 30 WB

K-1A-SV3-7645 | Commence and Completion of Toe Grout Dwall 39A to 45 WB

K-1A-SV3-7655 Commence and Completion of Toe Grout Dwall 32 to 38 EB

K-1A-SV3-2400 Testing of D-wall (Sonic test and IC)

K-1A-SV3-7585 Drilling for Toe Grouting Works

E/B Construction of D-Wall



3 MRP Mar 2017- May 2017

08-Jun-17

29-Mar-17

24-Apr-17

31-Mar-17

05-Apr-17

22-Apr-17

06-Apr-17

81 22-Sep-16 A

49 22-Sep-16 A

20 22-Sep-16 A

44 10-Feb-17 A

7 24-Mar-17

2 03-Apr-17

6 13-Apr-17

10 25-Mar-17

Project ID :15 3MPR Mar - May 17 Layout : KL201403 WP4 3MRP Page 6 of 9

403 WP4 3MRP	Date	Revision
	28-Feb-17	Mar 17 - May 17

Commence and Completion of Toe Grout Dwall 20 to 26 WB

Commence and Completion of Toe Grout Dwall 28 to 30 WB

Commence and Completion of Toe Grout Dwall 32 to 38 EB

Testing of D-wall (Sonic test and IC)

o Working Fregramme							
Date	Revision	Checked	Approved				
28-Feb-17 Mar 17 - May 17							

3 Months Rolling Programme

Commence and Completion of Toe Grout Dwall 39A

Drilling for Toe Grouting Works

Hyder MEIN-ARDT

KL/2014/03 Kai Tak Development - Stage 3 Infrastructure Works for Developments at the Southern Part of the Former Runway



Hyder - Mein	Activity Name	Orig	Rem	Start	Finish	ebruary	March	April	Kowloon Development Office
IVITY ID	Activity Name	Orig Dur	Dur		Tillisii	20	21	22	23
K-1A-SV3-7665	Commence and Completion of Toe Grout Dwall 39A to 43 EB	6	6	24-Apr-17	29-Apr-17	12 19	26 05 12 19 26	02 09 16 23	Commence and Completion of Toe Grout I
Construction of	Socketed H-Pile	72	74	28-Feb-17 A	31-May-17				
	Installation of Socketted H-piles HPC89 coring	2		28-Feb-17 A	01-Mar-17		Installation of Socketted H-piles HPC89 corin	g	
K-1A-SV3-3009	Installation of Socketted H-piles HPC98 coring	2	2	02-Mar-17	03-Mar-17	<u> </u>	■ Installation of Socketted H-piles HPC98 co		
K-1A-SV3-3010	Installation of Socketted H-piles HPC96 coring	2	2	07-Mar-17	08-Mar-17		■ Installation of Socketted H-piles H	PC96 coring	
K-1A-SV3-3012	Installation of Socketted H-piles HPC94 coring	2	2	09-Mar-17	10-Mar-17		■ Installation of Socketted H-piles		
K-1A-SV3-3013	Installation of Socketted H-piles HPC92 coring	2	2	11-Mar-17	13-Mar-17			piles HPC92 coring	
K-1A-SV3-3014	Installation of Socketted H-piles HPC90 coring	2	2	14-Mar-17	15-Mar-17		■ Installation of Socketted	H-piles HPC90 coring	
K-1A-SV3-3016	Installation of Socketted H-piles HPC88 coring	2	2	16-Mar-17	17-Mar-17			ted H-piles HPC88 coring	
K-1A-SV3-3017	Installation of Socketted H-piles HPC86 coring	2	2	18-Mar-17	20-Mar-17			ocketted H-piles HPC86 coring	
K-1A-SV3-3019	Installation of Socketted H-piles HPC84 coring	2	2	21-Mar-17	22-Mar-17		■ Installation o	f Socketted H-piles HPC84 coring	
K-1A-SV3-3021	Installation of Socketted H-piles HPC87 coring	2	2	23-Mar-17	24-Mar-17			n of Socketted H-piles HPC87 coring	
K-1A-SV3-3023	Installation of Socketted H-piles HPC85 coring	2	2	25-Mar-17	27-Mar-17			lation of Socketted H-piles HPC85 coring	
K-1A-SV3-3024	Grouting works for 98,96,94,92,90 to 85	18	18	14-Mar-17	03-Apr-17			Grouting works for 98,96,94,92,90	
K-1A-SV3-7430	Installation of Socketted H-piles HPC83 coring	2	2	28-Mar-17	29-Mar-17			stallation of Socketted H-piles HPC83 cor	
K-1A-SV3-7440	Installation of Socketted H-piles HPC81 coring	2	2	30-Mar-17	31-Mar-17			Installation of Socketted H-piles HPC81	
K-1A-SV3-7450	Installation of Socketted H-piles HPC79 coring	2	2	01-Apr-17	03-Apr-17			Installation of Socketted H-piles HP	_
K-1A-SV3-7455	Close No. 1 Gate and Open Gate No. 2	0	0	03-Apr-17*				◆ Close No. 1 Gate and Open Gate No	
K-1A-SV3-7460	Setting up for Zone 3 remaining piles	0	0	03-Apr-17					
K-1A-SV3-7470	Installation of Socketted H-piles HPC77 coring	2	2	05-Apr-17	06-Apr-17				-
K-1A-SV3-7480	Installation of Socketted H-piles HPC75 coring	2	2	07-Apr-17	08-Apr-17				iles HPC75 coring
K-1A-SV3-7490	Installation of Socketted H-piles HPC82 coring	2	2	10-Apr-17	11-Apr-17				
K-1A-SV3-7500	Installation of Socketted H-piles HPC80 coring	2	2	12-Apr-17	13-Apr-17				
K-1A-SV3-7510	Installation of Socketted H-piles HPC78 coring	2	2	18-Apr-17	19-Apr-17				of Socketted H-piles HPC78 coring
K-1A-SV3-7520	Installation of Socketted H-piles HPC76 coring	2	2	20-Apr-17	21-Apr-17				on of Socketted H-piles HPC76 coring
K-1A-SV3-7530	Installation of Socketted H-piles HPC74 coring (Tempo Bridge No.1)	2	2	22-Apr-17	24-Apr-17				allation of Socketted H-piles HPC74 coring (1
K-1A-SV3-7540	Installation of Socketted H-piles HPC72 coring (Tempo Bridge No.1)	2	2	25-Apr-17	26-Apr-17				nstallation of Socketted H-piles HPC72 coring
K-1A-SV3-7550	Installation of Socketted H-piles HPC70 coring (Tempo Bridge No.1)	2	2	2 , 11p1 1,	28-Apr-17			•	Installation of Socketted H-piles HPC70 co
K-1A-SV3-7560	Installation of Socketted H-piles HPC68 coring (Tempo Bridge No.1)	2	2	29-Apr-17	02-May-17				Installation of Socketted H-piles HPC
K-1A-SV3-7562	Installation of Socketted H-piles HPC73 coring (Tempo Bridge No.1)	2	2	04-May-17	05-May-17				■ Installation of Socketted H-piles
K-1A-SV3-7564	Installation of Socketted H-piles HPC71 coring (Tempo Bridge No.1)	2	2	06-May-17	08-May-17				Installation of Socketted H-
K-1A-SV3-7566	Installation of Socketted H-piles HPC69 coring (Tempo Bridge No.1)	2	2	09-May-17	10-May-17				■ Installation of Socketted
	A .m .					_		1	B Months Rolling Programme





3 MRP Mar 2017- May 2017

Project ID :15 3MPR Mar - May 17 Layout : KL201403 WP4 3MRP

Page	7	οf
1 agc	/	UΙ

3 Months Rolling Programme							
Date Revision Checked Approved							
28-Feb-17 Mar 17 - May 17							

土木工程拓展署 Civil Engineering and Development Department Hyder MEIN-ARDT KL/2014/03 Kai Tak Development - Stage 3 Infrastructure Works for Developments at the Southern Part of the Former Runway CEDD 九龍拓展處 Orig Dur Dur 09 K-1A-SV3-7570 Grouting works for HPC68 to 83 30 07-Apr-17 17-May-17 K-1A-SV3-7595 Setting Up for Pile Test (HPC138) 5 19-May-17 24-May-17 K-1A-SV3-7605 Loading Test for Pile HPC138 31-May-17 6 25-May-17 19-May-1 64 10-Jan-17 A W/B Construction of D-Wall in TTA Stage 1A Construction of D-wall Westbound (CH6+291 to CH6+344) WH42 10-Mar-17 K-1A-SV3-4250 Construction of D-wall Westbound (CH6+291 to CH6+344) WH42 12 10 23-Feb-17 A Construction of D-wall Westbound (CH6+291 to CH6+344) WM41 K-1A-SV3-4252 Construction of D-wall Westbound (CH6+291 to CH6+344) WM41 20-Mar-17 8 11-Mar-17 Construction of D-wall Westbound (CH6+291 to CH6+344) WM43 K-1A-SV3-4254 | Construction of D-wall Westbound (CH6+291 to CH6+344) WM43 8 21-Mar-17 29-Mar-17 Testing of D-wall (Sonic test and IC) K-1A-SV3-4270 Testing of D-wall (Sonic test and IC) 10 10-Jan-17 A 19-Apr-17 Drilling for Toe Grouting Works (WM20 to WM39A) K-1A-SV3-4280 Drilling for Toe Grouting Works (WM20 to WM39A) 11-Mar-17 11 14-Feb-17 A ■ Drilling for Toe Grouting Works (WM47) K-1A-SV3-4282 Drilling for Toe Grouting Works (WM47) 3 3 06-Mar-17 08-Mar-17 Drilling for Toe Grouting Works (WM41 to WM45) K-1A-SV3-4284 Drilling for Toe Grouting Works (WM41 to WM45) 31-Mar-17 11-Apr-17 Toe Grouting Works for WM20 to WM39A K-1A-SV3-4286 Toe Grouting Works for WM20 to WM39A 21-Mar-17 10 10 10-Mar-17 Toe Grouting Works for WM47 K-1A-SV3-4287 Toe Grouting Works for WM47 24-Mar-17 3 22-Mar-17 ■ Toe Grouting Works for WM41 to WM45 Toe Grouting Works for WM41 to WM45 K-1A-SV3-4288 21-Apr-17 6 12-Apr-17 Construction of remaining tempora K-1A-SV3-4290 Construction of remaining temporary cut-off wall at CH6+291 32 32 22-Mar-17 04-May-17 K-1A-SV3-4300 Construction of temporary cut-off wall at CH6+467 10-Mar-17 19-May-17 13-Mar-17 08-Jun-17 **Pumping Test** Installation of Dewatering Well (DW15-20) in Zone 3 K-1A-SV3-5100 Installation of Dewatering Well (DW15-20) in Zone 3 13-Mar-17 11-Apr-17 Installation of Dewatering Well (DW07-10) in Zone 3 K-1A-SV3-5102 Installation of Dewatering Well (DW07-10) in Zone 3 21 21 24-Mar-17 21-Apr-17 Installation of Dewatering V K-1A-SV3-5104 Installation of Dewatering Well (DW01-02) in Zone 3 08-May-17 6 6 29-Apr-17 15-May-17 K-1A-SV3-5106 Installation of Dewatering Well (DW21-22) in Zone 3 6 09-May-17 K-1A-SV3-5108 Installation of Dewatering Well (DW03-06) in Zone 3 12 12 18-May-17 31-May-17 K-1A-SV3-5115 Installation of Observation Well (OW03-06) in Zone 3 12 12 08-Apr-17 25-Apr-17 ■ Installation of Observation Well (OW08) in Z K-1A-SV3-5120 Installation of Observation Well (OW08) in Zone 3 2 26-Apr-17 27-Apr-17 Installation of Observation K-1A-SV3-5125 Installation of Observation Well (OW17-19) in Zone 3 9 28-Apr-17 10-May-17 Installation of Ob K-1A-SV3-5130 Installation of Observation Well (OW10-11) in Zone 3 4 11-May-17 15-May-17

中國路檔工程有限責任公司 CHINA ROAD AND BRIDGE CORPORATION	
---	--

E/B Construction of D-Wall

K-1A-SV3-5135 Installation of Observation Well (OW12-15) in Zone 3

K-1A-SV3-5140 Installation of Recharge Well (OW12-15) in Zone 3

K-1A-SV4-2120 Construction of Guide Wall (CH6+510 to CH6+555)

K-1A-SV4-2172 | Construction of D-wall Eastbound (CH6+480 to CH6+510)

K-1A-SV4-2175 | Construction of D-wall Eastbound (CH6+510 to CH6+555)

SUS Structure from CH6+467 to 6+568 in Zone 4



3 MRP Mar 2017- May 2017

31-May-17

08-Jun-17

20-May-1

22-Mar-17

09-May-17

25-Apr-17

12 18-May-17

16 22-May-17

20 21-Jan-17 A

45 14-Jan-17 A

06-Dec-16 A

14-Jan-17 A

17-Mar-17

Project ID :15 3MPR Mar - May 17 Layout : KL201403 WP4 3MRP Page 8 of 9

Construction of Guide Wall (CH6+510 to CH6+555)

3 Months Rolling Programme						
Date	Revision	Checked	Approved			
28-Feb-17	Mar 17 - May 17					
	•	•				

Construction of D-wall Eastbound (CH6+510 to C

Construction of D-wall Eas


土木工程拓展署 Civil Engineering and Development Department Hyder MEIN-ARDT KL/2014/03 Kai Tak Development - Stage 3 Infrastructure Works for Developments at the Southern Part of the Former Runway CEDD 九龍拓展處 Orig Dur Dur K-1A-SV4-2180 Construction of D-wall Eastbound (CH6+555 to CH6+560) EH02 2 23-Feb-17 A Construction of D-wall Eastbound (CH6+555 to CH6+560) EH02 12 01-Mar-17 K-1A-SV4-2430 Toe Grouting Works for CH6+467 to CH6+500 20 20 20-Apr-17 15-May-17 K-1A-SV4-2450 Testing of D-wall for CH6+467 to CH6+500 (Sonic test and IC) 20-May-17 20 26-Apr-17 W/B and End Construction of D-Wall in TTA Stage 1A 96 06-Dec-16 A K-1A-SV4-3996 Construction of Guide Wall (CH6+510 to CH6+555) 24 07-Apr-17 22 06-Dec-16 A K-1A-SV4-4040 Diversion of 132kV CLP cable across SUS at CH6+560 by CLP 24-May-17 K-1A-SV4-4050 Construction of Guide Wall (End Wall) 28 25-May-17 26-Jun-17 Construction of D-wall Westbound (Cl K-1A-SV4-4400 | Construction of D-wall Westbound (CH6+480 to CH6+510) 50 06-Feb-17 A 02-May-17 K-1A-SV4-4500 | Construction of D-wall Westbound (CH6+510 to CH6+555) 72 27-Feb-17 A 10-Jun-17 29-Mar-17 K-1A-SV4-4600 | Construction of D-wall Westbound (CH6+555 to CH6+560) 12 12 16-Mar-17 K-1A-SV4-4730 Toe Grouting Works for CH6+467 to CH6+500 15-May-17 20 20-Apr-17 K-1A-SV4-4950 Installation of Dewatering Well, Observation Well and Recharging Well at CH6+467 to 25 20-May-17 25 20-Apr-17 **Excavation and ELS Construction** 42 22-May-17 10-Jul-17 K-1A-SV4-5500 Construction of temporary vehicular access at CH6+482(approx.) 10-Jul-17 42 22-May-17 Section 3 of the Works- Construction of District Cooling System (Subject to Excision) 70 07-Feb-17 A 08-May-17 28-Feb-17 29-Mar-17 **Preparation Works** K-03-DCS-0830 Engineer's review and Approval 30 28-Feb-17 29-Mar-17 **Construction of District Cooling System** 54 07-Feb-17 A 08-May-17 Construction of DCS Works at Zone 1 K-03-DCS-1150 Excavation and Lateral Support works 2 07-Feb-17 A 01-Mar-17 K-03-DCS-1200 Laying chilled water pipes from CHR5-000 to CHR5-024 21-Mar-17 Laying chilled water pipes from CHR5-000 to CHR5-024 14 06-Mar-17 Backfilling at Zone 1 (CHR5 08-May-17

Section 4B of tl	he Works- Construction of Subway B (Subject to Excision)	31	31	28-Apr-17	30-May-17
Bay 1 & 2		0	0	28-Apr-17	28-Apr-17
K-4B-BAY-3100	Handover of Portion B	0	0		28-Apr-17*
Bay 3 & 4		0	0	30-May-17	30-May-17
K-4B-BAY-2480	Interface Connection Details for HKCN of subway B	0	0	30-May-17	
Section 5 of the	Works-Completion of All Landscape Softworks	90	90	28-Feb-17	28-May-17
K-05-LCS-1000	Procurement of plant species	90	90	28-Feb-17	28-May-17
Section 7 of the	Works-Preservation and Protection of Existing Trees	1200	826	04-Jan-16 A	03-Jun-19
K-07-001-1000	Section 7 of the Works-Preservation and Protection of Existing Trees	1200	826	04-Jan-16 A	03-Jun-19
Sections Comp	letion Date	0	0	28-Feb-17	28-Feb-17
K-PK-SCC-2100	Completion of Section 2-Demolition of Radar Tower and Guard House	0	0		28-Feb-17

35 22-Mar-17



K-03-DCS-1300 Backfilling at Zone 1 (CHR5-000 to CHR5-024)



3 MRP Mar 2017- May 2017 Page 9 of 9

Project ID:15 3MPR Mar - May 17 Layout: KL201403 WP4 3MRP

Page	9	of
1 agc	,	UI.

3 Months Rolling Programme					
Date	Revision	Checked	Approved		
28-Feb-17	Mar 17 - May 17				

Room 723 & 725, 7/F, Block B, Profit Industrial Building, 1-15 Kwai Fung Crescent, Kwai Fong, Hong Kong.. : (852)-24508238 : (852)-24508032 Fax : mcl@fugro.com Email



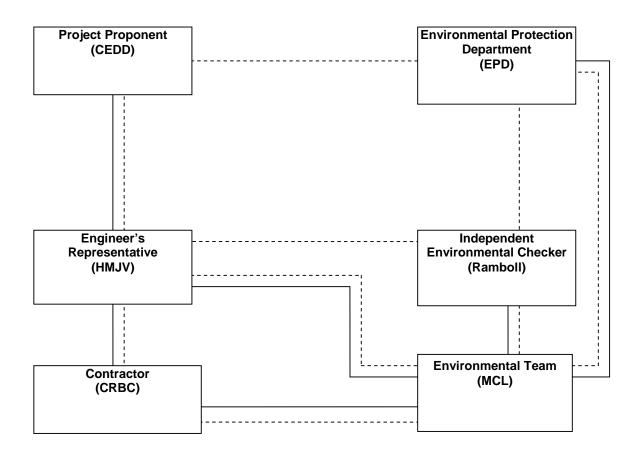
Appendix B


Project Organization Chart

Room 723 & 725, 7/F, Block B,

Profit Industrial Building, Tel (852)-24508238
1-15 Kwai Fung Crescent, Kwai Fong, Fax (852)-24508032
Hong Kong.. Email : mcl@fugro.com







Room 723 & 725, 7/F, Block B,

Profit Industrial Building, 1-15 Kwai Fung Crescent, Kwai Fong, Hong Kong.. : (852)-24508238 : (852)-24508032 Tel Fax : mcl@fugro.com Email



Appendix C

Action and Limit Levels for Air Quality and Noise

Room 723 & 725, 7/F, Block B,

Profit Industrial Building, Tel (852)-24508238
1-15 Kwai Fung Crescent, Kwai Fong, Fax (852)-24508032
Hong Kong.. Email : mcl@fugro.com



Action and Limit Levels for 24-hr TSP and 1-hr TSP

Parameter	Monitoring Station	Action Level (μg/m³)	Limit Level (µg/ m³)
24-hr TSP	KTD1a	177	
24-nr 15P (μg/m³)	KTD2a	157	260
	KER1b	172	
*1 br TCD	KTD1a	285	
*1-hr TSP (µg/m³)	KTD2a	279	500
	KER1b	295	

Note:

Action and Limit Levels for Construction Noise, Leq (30min), dB(A)

Time Period	Location	Action	Limit
0700-1900 hrs on normal weekdays	KTD1a KTD2a KER1b	When one documented complaint is received	75 dB(A)

¹⁻hr TSP monitoring should be required in case of complaints.

Room 723 & 725, 7/F, Block B, Profit Industrial Building, 1-15 Kwai Fung Crescent, Kwai Fong, Hong Kong.. : (852)-24508238 : (852)-24508032 Fax Email : mcl@fugro.com



Appendix D

Calibration Certificates of Monitoring Equipment



TISCH ENVIRONMENTAL, INC. 145 SOUTH MIAMI AVE VILLAGE OF CLEVES, OH 45002 513.467.9000 877.263.7610 TOLL FREE 513.467.9009 FAX

ORIFICE TRANSFER STANDARD CERTIFICATION WORKSHEET TE-5025A

Date - Ja Operator		Rootsmeter Orifice I.I	- /	438320 2456	Ta (K) - Pa (mm) -	292 748.03
PLATE OR Run #	VOLUME START (m3) NA NA	VOLUME STOP (m3) NA	DIFF VOLUME (m3) 1.00	DIFF TIME (min) 1.4420 1.0220 0.9130	METER DIFF Hg (mm) 3.2 6.4	ORFICE DIFF H2O (in.) 2.00 4.00 5.00
3 4 5	NA NA NA	NA NA NA	1.00 1.00 1.00	0.8670	8.8 12.7	5.50

DATA TABULATION

(x axis) Ostd	(y axis)		Va	(x axis) Qa	(y axis)
0.6936 0.9745 1.0885 1.1449 1.3771	1.4174 2.0045 2.2411 2.3504 2.8347		0.9957 0.9915 0.9893 0.9882 0.9830	0.6905 0.9701 1.0836 1.1398 1.3710	0.8836 1.2496 1.3971 1.4653 1.7672
pe (m) = (b) = ent (r) =	2.07173 -0.01761 0.99996) O N	intercep coeffici	t (b) = ent (r) =	1.29728 -0.01098 0.99996
	Qstd 0.6936 0.9745 1.0885 1.1449 1.3771 De (m) = (b) = ent (r) =	Qstd 0.6936	Qstd 0.6936	Qstd Va 0.6936 1.4174 0.9957 0.9745 2.0045 0.9915 1.0885 2.2411 0.9893 1.1449 2.3504 0.9882 1.3771 2.8347 0.9830 De (m) = 2.07173 Qa slop interceptoent (r) = 0.99996	Qstd 0.6936 0.9745 1.0885 2.2411 0.9893 1.0836 1.1449 2.3504 0.9882 1.3771 2.8347 Qa 0.9957 0.6905 0.9915 0.9701 0.9893 1.0836 0.9882 1.1398 0.9830 1.3710 Qa slope (m) = 2.07173 che (m) = 2.07173 che (m) = 0.99996 Qa slope (m) = coefficient (r) = coefficient

CALCULATIONS

Vstd = Diff. Vol[(Pa-Diff. Hg)/760](298/Ta)
Qstd = Vstd/Time

Va = Diff Vol [(Pa-Diff Hg)/Pa] Qa = Va/Time

For subsequent flow rate calculations:

Qstd = $1/m\{[SQRT(H2O(Pa/760)(298/Ta))] - b\}$ Qa = $1/m\{[SQRT H2O(Ta/Pa)] - b\}$

Room 723 & 725, 7/F, Block B, Profit Industrial Building,

1-15 Kwai Fung Crescent, Kwai Fong,

Hong Kong.

Tel : (852)-24508238 Fax : (852)-24508032 Email : mcl@fugro.com.hk



TSP SAMPLER CALIBRATION CALCULATION SPREADSHEET

Project: Environmantal Monitoring Works For Contract No. KLN/2015/07

Location : KER1b

Brand: Model: Tisch

TE-5170

S/N:

3482

Date of Calibration: 10-Jan-17

Next Calibration Date: 7-Apr-17

Technician: Jimmy Lui

CONDITIONS

Sea Level Pressure (hPa):

1018.1

Corrected Pressure (mm Hg):

764

Temperature (°C):

19

Temperature (K):

292

CALIBRATION ORIFICE

Make: Model:

H20 (R)

(in)

-11.60

-10.40

-9.40

-7.90

-7.40

Tisch

H20

(in)

11.000

8.600

6.600

3.700

2.700

TE-5025A

O25A Qstd Intercept:

40.00

35.00

2.07173

Calibration Date:

14-Jan-16

Expiry Date:

Qstd Slope:

-0.01761 14-Jan-17

S/N: 24

2456

0.949

0.812

CALIBR	RATIONS				
Qstd	I	IC		LINEAR	
(m³/min)	(chart)	(corrected)	F	REGRESSION	
1.630	59.00	59.76	Slope =	30.4307	
1.442	56.00	56.72	Intercept =	11.3049	
1.265	49.00	49.63	Corr. coeff.:	0.9952	

40.52

35.45

5 Calculations:

Plate No.

18

13

10

7

Qstd = 1/m[Sqrt(H2O(Pa/Pstd)(Tstd/Ta))-b]

H2O (L)

(in)

-0.60

-1.80

-2.80

-4.20

-4.70

IC = I[Sqrt(Pa/Pstd)(Tstd/Ta)]

Qstd = standard flow rate

IC = corrected chart response

I = actual chart response

m = calibrator Qstd slope

b = calibrator Qstd intercept

Ta = actual temperature during calibration (deg K)

Pa = actual pressure during calibration (mm Hg)

Tstd = 298 deg K

Pstd = 760 mm Hg

For subsequent calculation of sampler flow:

1/m((I)[Sqrt(298/Tav)(Pav/760)]-b)

m = sampler slope

b = sampler intercept

I = chart response

Tav = daily average temperature

Pav = daily average pressure

FLOW RATE CHART 70.00 60.00 50.00 Actual Chart Response (IC) 40.00 30.00 20.00 10.00 0.00 0.000 0.500 1.000 1.500 2.000 Standard Flow Rate (m3/min)

/\ \

CHOI KAM HO
Project Consultant

Report Date: 10th January, 2017

Room 723 & 725, 7/F, Block B. Profit Industrial Building,

1-15 Kwai Fung Crescent, Kwai Fong, Hong Kong.

Tel : (852)-24508238 Fax (852)-24508032 Email : mcl@fugro.com.hk



TSP SAMPLER CALIBRATION CALCULATION SPREADSHEET

Project: Environmantal Monitoring Works For Contract No. KLN/2015/07

4037

Location: KTD1a Brand:

Tisch

Model:

TE-5170

S/N:

Date of Calibration: 10-Jan-17

Next Calibration Date: 7-Apr-17

Technician: Jimmy Lui

CONDITIONS

Sea Level Pressure (hPa):

1018.1

Corrected Pressure (mm Hg):

764

Temperature (°C):

19

Temperature (K):

292

CALIBRATION ORIFICE

Make:

Tisch

Qstd Slope: Qstd Intercept: 2.07173

Model: Calibration Date: TE-5025A 14-Jan-16

Expiry Date:

-0.01761

S/N:

2456

14-Jan-17

		CAL	IBR/	ATION	S
-	 The second name of	The second liverage and the second			-

I									
Plate No.	H2O (L)	H2O (R)	H2O	Qstd	I	IC		LINEAR	
i late No.	(in)	(in)	(in)	(m³/min)	(chart)	(corrected)	R	EGRESSION	
18	0.40	-12.50	12.900	1.764	52.00	52.67	Slope =	33.2726	
13	-0.80	-11.40	10.600	1.600	48.00	48.62	Intercept =	-4.9783	
10	-2.20	-9.90	7.700	1.365	41.00	41.53	Corr. coeff.:	0.9963	
7	-3.50	-8.50	5.000	1.102	32.00	32.41			
5	-4.40	-7.60	3.200	0.883	23.00	23.30			

Calculations:

Qstd = 1/m[Sqrt(H2O(Pa/Pstd)(Tstd/Ta))-b]

IC = I[Sqrt(Pa/Pstd)(Tstd/Ta)]

Qstd = standard flow rate

IC = corrected chart response

I = actual chart response

m = calibrator Qstd slope

b = calibrator Qstd intercept

Ta = actual temperature during calibration (deg K)

Pa = actual pressure during calibration (mm Hg)

Tstd = 298 deg K

Pstd = 760 mm Hg

For subsequent calculation of sampler flow:

1/m((I)[Sqrt(298/Tav)(Pav/760)]-b)

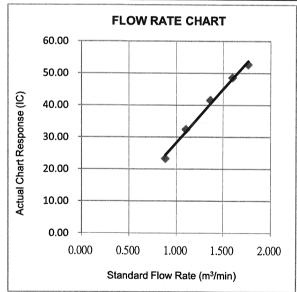
m = sampler slope

b = sampler intercept

I = chart response

Tav = daily average temperature

Pav = daily average pressure





CHOI KAM HO Project Consultant

Report Date: 10th January, 2017

Room 723 & 725, 7/F, Block B,

Profit Industrial Building,

1-15 Kwai Fung Crescent, Kwai Fong, Hong Kong. Tel : (852)-24508238 Fax : (852)-24508032 Email : mcl@fugro.com.hk



TSP SAMPLER CALIBRATION CALCULATION SPREADSHEET

Project : Environmantal Monitoring Works For Contract No. KLN/2015/07

Location: KTD2a

_ .

Brand: Model:

i:

Tisch

TE-5170

S/N:

3838

Date of Calibration: 10-Jan-17

Next Calibration Date: 7-Apr-17

Technician: Jimmy Lui

CONDITIONS

Sea Level Pressure (hPa):

1018.1

Corrected Pressure (mm Hg):

764

Temperature (°C):

19

Temperature (K):

292

CALIBRATION ORIFICE

Make:

Tisch

Qstd Slope:

2.07173

Model:

TE-5025A

Qstd Intercept:

-0.01761

Calibration Date: S/N:

14-Jan-16

Expiry Date:

14-Jan-17

24

2456

CALIBRATIONS

—					CALIBR	KATIONS				
	Plate No.	H2O (L)	H2O (R)	H2O	Qstd	1	IC		LINEAR	
L		(in)	(in)	(in)	(m³/min)	(chart)	(corrected)	F	REGRESSION	
1	18	0.80	-13.00	13.800	1.825	52.00	52.67	Slope =	28.2743	
	13	-0.80	-11.10	10.300	1.578	46.00	46.59	Intercept =	1.8309	
l	10	-2.30	-9.70	7.400	1.338	40.00	40.52	Corr. coeff.:	0.9964	
	7	-3.30	-8.50	5.200	1.123	34.00	34.44			
L	5	-4.40	-7.50	3.100	0.869	25.00	25.32			

Calculations:

Qstd = 1/m[Sqrt(H2O(Pa/Pstd)(Tstd/Ta))-b]

IC = I[Sqrt(Pa/Pstd)(Tstd/Ta)]

Qstd = standard flow rate

IC = corrected chart response

I = actual chart response

m = calibrator Qstd slope

b = calibrator Qstd intercept

Ta = actual temperature during calibration (deg K)

Pa = actual pressure during calibration (mm Hg)

Tstd = 298 deg K

Pstd = 760 mm Hg

For subsequent calculation of sampler flow:

1/m((I)[Sqrt(298/Tav)(Pav/760)]-b)

m = sampler slope

b = sampler intercept

I = chart response

Tav = daily average temperature

Pav = daily average pressure

FLOW RATE CHART

60.00

50.00

40.00

30.00

20.00

0.000

0.000

0.000

Standard Flow Rate (m³/min)

CHOI KAM HO
Project Consultant

Report Date:

10th January, 2017

Fugro Development Centre, 5 Lok Yi Street, Tai Lam, Tuen Mun, N.T., Hong Kong.

Tel : +852 2450 8233 Fax : +852 2450 6138 E-mail: matlab@fugro.com Website: www.materialab.com



Report No.: 161966CA161195

Page 1 of 1

CALIBRATION CERTIFICATE OF ANEMOMETER

Client Supplied Information

Client: Materialab Consultants Ltd.

Room 723 & 725, 7/F., Block B Profit Industrial Building, 1-15 Kwai Fung Crescent, Kwai Chung, N.T. Address:

Project: Calibration Services

Details of Unit Under Test, UUT

Description

Anemometer

Manufacturer:

Smart Sensor

Model No.

AR816+

Equipment ID.:

MC-A-001

Next Calibration Date:

05-Jun-2017

Laboratory Information

Details of Reference Equipment -

Description

Reference Anemometer

Equipment ID.:

R-101-4

Date of Calibration

06-Jun-2016

Ambient Temperature

21 °C

Calibration Location :

Calibration Laboratory of MateriaLab

Method Used: By direct Comparison

Calibration Results:

Reference Reading	UUT Reading	Error
(m/s)	(m/s)	(m/s)
0.00	0.0	0.00
0.99	1.0	+0.01
2.02	2.0	-0.02
5.00	5.0	0.00
9.98	9.9	-0.08

Remarks:

1. The equipment being used in this calibration is traceable to recognized National Standards.

CA-R-297 (22/07/2009)

Date: 7-6-2016 Certified by: _____ Chan Chun Wai (Manager)

** End of Report **

Fugro Development Centre. 5 Lok Yi Street, Tai Lam, Tuen Mun, N.T., Hong Kong.

: +852 2450 8233 : +852 2450 6138 Fax E-mail: matlab@fugro.com Website: www.materialab.com.hk



Report no.: 161966CA161737

Page 1 of 1

CALIBRATION CERTIFICATE OF SOUND LEVEL METER

Client: Materialab Consultants Ltd.

Project: Calibration Services **Client Supplied Information** Details of Unit Under Test, UUT

Description

Sound Level Meter

Manufacturer

Casella (Model no. CEL-63X(meter), CEL-251(microphone), CEL-495(Preamplifier))

Serial No.

2451083 (meter), 01361(microphone), 002845 (Preamplifier))

Next Calibration Date

23-Aug-2017

Specification Limit

EN 61672: 2003 Type 1

Laboratory Information

Description

B & K Acoustic Multifunction Calibrator 4226 (Traditional free field setting)

Equipment ID.

R-108-1

Date of Calibration:

24-Aug-2016

Ambient Temperature :

°C

Calibration Location:

Calibration Laboratory of MateriaLab

Method Used

By direct comparison

Calibration Results:

Parame	ters	Mean Value (dB)	Specific	cation	Limit(dB)
	4000Hz	0.6	2.6	to	-0.6
, *	2000Hz	0.5	2.8	to	-0.4
	1000Hz	0.0	1.1	to	-1.1
A-weighing frequency	500Hz	-3.0	-1.8	to	-4.6
response	250Hz	-8.3	-7.2	to	-10.0
	125Hz	-15.7	-14.6	to	-17.6
	63Hz	-25.7	-24.7	to	-27.7
	31.5Hz	-37.4	-37.4	to	-41.4
Differential level	94dB-104dB	0.0		± 0.6	3
linearity	104dB-114dB	0.0		± 0.6	3

Remarks:

- 1. The equipment used in this calibration is traceable to recognized National Standards.
- 2. The mean value is the average of four measurements.
- 3. For calibration: Reference SPL are 94, 104 & 114dB, range setting is 20-140dB & time weighing is fast
- 4. The equipment does comply with EN 61672: 2003 Type 1 sound level meter for the above measurement.

Checked by:

Date: 76.8.2016

CA-R-297 (22/07/2009)

Chan Chun Wai (Manager) /

Kwok Chi Wa (Assistant Manager)

** End of Report **

Fugro Development Centre. 5 Lok Yi Street, Tai Lam, Tuen Mun, N.T., Hong Kong.

Tel : +852 2450 8233 : +852 2450 6138 Fax E-mail: matlab@fugro.com Website: www.materialab.com.hk



Report no.: 161966CA162338

Page 1 of 1

CALIBRATION CERTIFICATE OF SOUND LEVEL METER

Client Supplied Information

Client: MateriaLab Consultants Ltd.

Address: Room 723 & 725, 7/F., Block B Profit Industrial Building, 1-15 Kwai Fung Crescent, Kwai Chung, N.T.

Project: Calibration Services Details of Unit Under Test, UUT

Description

Sound Level Meter

Manufacturer

Casella

Model No.

Casella (Model no. CEL-63X(meter), CEL-251(microphone), CEL-495(Preamplifier))

Serial No.

2451028 (meter), 01231(microphone), 002850 (Preamplifier))

Next Calibration Date

16-Nov-2017

Specification Limit

EN 61672: 2003 Type 1

Laboratory Information

Description

B & K Acoustic Multifunction Calibrator 4226 (Traditional free field setting)

Equipment ID.

R-108-1

Date of Calibration:

17-Nov-2016

Ambient Temperature: 22 °C

Calibration Location:

Calibration Laboratory of MateriaLab

Method Used

By direct comparison

Calibration Results:

Parameters		Mean Value (dB)	Specific	ation	Limit(dB)
	4000Hz	2.6	2.6	to	-0.6
, to	2000Hz	0.8	2.8	to	-0.4
	1000Hz	-1.0	1.1	to	-1.1
A-weighing frequency	500Hz	-4.5	-1.8	to	-4.6
response	250Hz	-9.9	-7.2	to	-10.0
	125Hz	-17.3	-14.6	to	-17.6
	63Hz	-27.3	-24.7	to	-27.7
	31.5Hz	-39.5	-37.4	to	-41.4
Differential level	94dB-104dB	0.0		± 0.6	;
linearity	104dB-114dB	0.0		± 0.6	3

Remarks:

- 1. The equipment used in this calibration is traceable to recognized National Standards.
- 2. The mean value is the average of four measurements.
- 3. For calibration: Reference SPL are 94, 104 & 114dB, range setting is 20-140dB & time weighing is fast
- 4. The equipment does comply with EN 61672: 2003 Type 1 sound level meter for the above measurement.

Checked by: CA-R-297 (22/07/2009) Date: WIF DOLG Certified by:

** End of Report



Certificate of Conformity and Calibration

Instrument Model:-

CEL-633A

Serial Number Firmware revision 3756072 V129-09

Microphone Type:-

CEL-251

Preamplifier Type:-Serial Number

CEL-495 003527

Serial Number

1361

Instrument Class/Type:-

Applicable standards:-

IEC 61672: 2002 / EN 60651 (Electroacoustics - Sound Level Meters)

IEC 60651 1979 (Sound Level Meters), ANSI S1.4: 1983 (Specifications For Sound Level Meters)


Note:- The test sequences performed in this report are in accordance with the current Sound level meter Standard - IEC61672 The combination of tests performed are considered to confirm the products electro-acoustic performance to all applicable standards including superceeded Sound Level Meter Standards - IEC60651 and IEC60804.

Test Conditions:-

25 °C

Test Engineer:-Date of Issue'-

52 %RH 1010 mBar May 13, 2016



This test certificate confirms that the instrument specified above has been successfully tested to comply with the manufacturer's published specifications. Tests are performed using equipment traceable to national standards in accordance with Casella's ISO 9001:2008 quality procedures. This product is certified as being compliant to the requirements of the CE Directive.

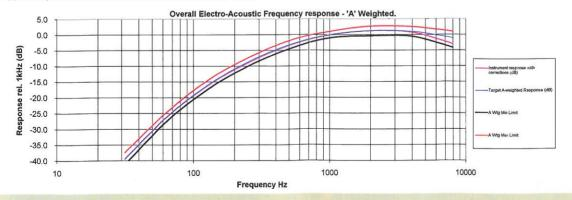
Test Summary:-

All Tests Pass Self Generated Noise Test All Tests Pass Electrical Signal Test Of Frequency Weightings All Tests Pass Frequency & Time Weightings At 1 kHz Level Linearity On The Reference Level Range **All Tests Pass All Tests Pass** Toneburst Response Test **All Tests Pass** C-peak Sound Levels **All Tests Pass** Overload Indication **All Tests Pass** Acoustic Tests

Combined Electro-Acoustic Frequency Response - A Weighted

Combined Flectro-Acoustic Frequency Response - A Weighted (IEC 61672-3:2006)

The following A-Weighted frequency response graph shows this instruments overall frequency response based upon the application of multi-frequency pressure field calibrations. The microphones Pressure to Free field correction coefficients are applied to pressure response. Reference level taken at 1kHz.



Casella CEL Regen House, Wolseley Road, Kempston, Bedford MK42 7JY

Phone: +44(0) 1234 844100 Fax: +44(0) 1234 841490 E-mail: info@casellameasurement.com www.casellameasurement.com Casella CEL. Inc. a subsidiary of IDEAL Industries, Inc.

415 Lawrence Bell Drive I Init 4

Buffalo. NY 14221

Toll Free. (800) 366-2966

(603) 672-0031 Fax: (603) 672-8053 E-mail: info@casellausa.com

www.casellausa.com

Fugro Development Centre, 5 Lok Yi Street, Tai Lam. Tuen Mun, N.T., Hong Kong.

Tel : +852 2450 8233 Fax : +852 2450 6138 E-mail: matlab@fugro.com Website: www.materialab.com



Report no.: 161966CA161645

Page 1 of 1

CALIBRATION CERTIFICATE OF SOUND CALIBRATOR

MateriaLab Consultants Ltd.

Address: Room 723 & 725, 7F., Block B Profit Industrial Building, 1-15 Kwai Fung Crescent, Kwai Chung, N.T.

Project: Calibration Services

Client Supplied Information

Details of Unit Under Test, UUT

Description

Sound calibrator

Manufacturer

Casella (Model no. CEL-120/1)

Serial No.

5230950

Next Calibration Date

09-Aug-2017

Specification Limit

±0.5dB

Laboratory Information

Description

1. Reference sound level meter

2. Multifunction acoustic calibrator

Equipment ID. :

1. R-119-1

2. R-108-1

Date of Calibration:

10-Aug-2016

Ambient Temperature :

°C 21

Calibration Location:

Calibration Laboratory of MateriaLab

Method Used

By direct comparison

Calibration Results:

Parameters (Setting of UUT)	Mean of measured value	Specification limit
94dB	93.8 dB	±0,5dB
114dB	114.0 dB	±0.00B

Remarks:

- 1. The equipment used in this calibration is traceable to recognized National Standards.
- 2. The mean value is the average of four measurements.
- 3. The equipment does comply with the specification limit.

Date: / 2-8-2016 Certified by:

16 AUG 2016

CA-R-297 (22/07/2009)

Kwok Chi Wa (Assistant Manager)

End of Report **



Certificate of Conformance and Calibration for

CEL-120 Acoustic Calibrator

Applicable Standards :-IEC 60942: 2003 & ANSI S1.40: 2006

CEL-120/1 Class 1

CEL-120/2 Class 2

Serial No: 4358251

Firmware: 03

Temperature: 22.0 °C Pressure: 999.5 mb %RH 55.0

Frequency = 1.00 kHz \pm 2Hz T.H.D. = $< 1\%$	Calibration Level
SPL @ 114.0dB Setting	113.99 dB
SPL @ 94.0dB Setting	93-92 dB/N.A

Engineer: - W- Durces Date: 12 MAY 2016

Company test equipment and acoustic working standards, used for conformance testing, are subject to periodic calibration, traceable to UK national standards, in accordance with the company's ISO9001 Quality System.

DECLARATION OF CONFORMITY

This certificate confirms that the instrument specified above has been produced and tested to comply with the manufacturer's published specifications and the relevant European Community CE directives.

Casella CEL (U.K.),
Regent House, Wolseley Road, Kempston, Bedford. MK42 7JY
Phone: +44 (0) 1234 844100 Fax: +44 (0) 1234 841490
E-mail: info@casellace.om
Web: www.casellameasurement.com

198032A-01

Fugro Development Centre, 5 Lok Yi Street, Tai Lam, Tuen Mun, N.T., Hong Kong.

: +852 2450 8233 : +852 2450 6138 E-mail: matlab@fugro.com Website: www.materialab.com.hk



Report no.:

161966CA162202(1)

Page 1 of 1

CALIBRATION CERTIFICATE OF SOUND CALIBRATOR

Client Supplied Information

Materialab Consultants Ltd.

Address: Room 723 & 725, 7/F., Block B Profit Industrial Building, 1-15 Kwai Fung Crescent, Kwai Chung, N.T.

Project: Calibration Services

Details of Unit Under Test, UUT

Description

Sound Calibrator

Manufacturer

Casella (Model no. CEL-120/1)

Serial No.

3321858

Next Calibration Date

31-Oct-2017

Specification Limit

 $\pm 0.5 dB$

Laboratory Information

Description

Reference Sound level meter

Equipment ID.

R-119-1

Date of Calibration:

01-Nov-2016

Ambient Temperature: 22

Calibration Location: Calibration Laboratory of MateriaLab

Method Used

By direct comparison

Calibration Results:

Parameters (Setting of UUT)	Mean Value (error of measurement)	Specification Limit(dB)
94dB	-0.3 dB	.0.5.10
114dB	-0.2 dB	±0.5dB

Remarks:

- 1. The equipment used in this calibration is traceable to recognized National Standards.
- 2. The mean value is the average of four measurements.
- 3. The equipment does comply with the specification limit.

Date: 3-11-2016 Certified by

CA-R-297 (22/07/2009)

Chan Chun Wai (Manager)

** End of Report **

Room 723 & 725, 7/F, Block B, Profit Industrial Building, 1-15 Kwai Fung Crescent, Kwai Fong, Hong Kong.. : (852)-24508238 : (852)-24508032 Fax Email : mcl@fugro.com



Appendix E

Environmental Monitoring Schedule

Room 723 & 725, 7/F, Block B,

Profit Industrial Building,

: (852)-24508238 1-15 Kwai Fung Crescent, Kwai Fong, : (852)-24508032 Fax Hong Kong. Email : mcl@fugro.com.hk



Project: KL/2014/03 - Kai Tak Development - Stage 3 Infrastructure Works for Developments at the **Southern Part of the Former Runway**

Impact Monitoring Schedule (March 2017)

Sun	Mon	Tue	Wed	Thur	Fri	Sat
			1 March	2	3 TSP Monitoring Noise Monitoring	4
5	6	7	8	9 TSP Monitoring Noise Monitoring	10	11
12	13	14	15 TSP Monitoring Noise Monitoring	16	17	18
19	20	21 TSP Monitoring Noise Monitoring	22	23	24	25
26	27 TSP Monitoring Noise Monitoring	28	29	30	31	

- 1. Monitoring Locations KTD1a: Centre of Excellence in Paediatric (Children's Hospital), KTD2a: G/IC Zone next to Kwun Tong Bypass (Future at Site 3C1), KER1b: Site Boundary at Cheung Yip Street, close to open space car park area
- 2. TSP Monitoring: 24-hours TSP Monitoring per 6 days, and 3 x 1-hour TSP Monitoring per 6 days (as required in case of complaints)
- 3. Noise Monitoring: Leg (30 min) between 0700 and 1900 hours.

Room 723 & 725, 7/F, Block B,

Profit Industrial Building, Tel : (8
1-15 Kwai Fung Crescent, Kwai Fong, Fax : (8
Hong Kong. Email : m

Tel : (852)-24508238 Fax : (852)-24508032 Email : mcl@fugro.com.hk



Project: KL/2014/03 - Kai Tak Development – Stage 3 Infrastructure Works for Developments at the Southern Part of the Former Runway

Impact Monitoring Schedule (April 2017)

Sun	Mon	Tue	Wed	Thur	Fri	Sat
						1 April TSP Monitoring Noise Monitoring
2	3	4	5	6	7 TSP Monitoring Noise Monitoring	8
9	10	11	12	13 TSP Monitoring Noise Monitoring	14	15
16	17	18	19 TSP Monitoring Noise Monitoring	20	21	22
23	24	25 TSP Monitoring Noise Monitoring	26	27	28	29 TSP Monitoring Noise Monitoring
30						

- 1. Actual monitoring may be subjected to change due to any safety concern or adverse weather condition
- 2. Monitoring Locations KTD1a: Centre of Excellence in Paediatric (Children's Hospital), KTD2a: G/IC Zone next to Kwun Tong Bypass (Future at Site 3C1), KER1b: Site Boundary at Cheung Yip Street
- 3. TSP Monitoring: 24-hours TSP Monitoring per 6 days, and 3 x 1-hour TSP Monitoring per 6 days (as required in case of complaints)
- 4. Noise Monitoring: Leq (30 min) between 0700 and 1900 hours.

Room 723 & 725, 7/F, Block B,

Profit Industrial Building, 1-15 Kwai Fung Crescent, Kwai Fong, Hong Kong. Tel : (852)-24508238 Fax : (852)-24508032 Email : mcl@fugro.com.hk



Project: KL/2014/03 - Kai Tak Development – Stage 3 Infrastructure Works for Developments at the Southern Part of the Former Runway

Impact Monitoring Schedule (May 2017)

Sun	Mon	Tue	Wed	Thur	Fri	Sat
	1 May	2	3	4	5 TSP Monitoring Noise Monitoring	6
7	8	9	10	11 TSP Monitoring Noise Monitoring	12	13
14	15	16	17 TSP Monitoring Noise Monitoring	18	19	20
21	22	23 TSP Monitoring Noise Monitoring	24	25	26	27
28	29 TSP Monitoring Noise Monitoring	30	31			

- 1. Actual monitoring may be subjected to change due to any safety concern or adverse weather condition
- 2. Monitoring Locations KTD1a: Centre of Excellence in Paediatric (Children's Hospital), KTD2a: G/IC Zone next to Kwun Tong Bypass (Future at Site 3C1), KER1b: Site Boundary at Cheung Yip Street
- 3. TSP Monitoring: 24-hours TSP Monitoring per 6 days, and 3 x 1-hour TSP Monitoring per 6 days (as required in case of complaints)
- 4. Noise Monitoring: Leq (30 min) between 0700 and 1900 hours.

Room 723 & 725, 7/F, Block B, Profit Industrial Building,

1-15 Kwai Fung Crescent, Kwai Fong, Fax
Hong Kong. Email

rai Fong, Fax : (852)-24508238 rai Fong, Fax : (852)-24508032 Email : mcl@fugro.com.hk



Project: <u>KL/2014/03 - Kai Tak Development – Stage 3 Infrastructure Works for Developments at the Southern Part of the Former Runway</u>

Impact Monitoring Schedule (June 2017)

Sun	Mon	Tue	Wed	Thur	Fri	Sat
				1 June	2	3 TSP Monitoring Noise Monitoring
4	5	6	7	8	9 TSP Monitoring Noise Monitoring	10
11	12	13	14	15 TSP Monitoring Noise Monitoring	16	17
18	19	20	21 TSP Monitoring Noise Monitoring	22	23	24
25	26	27 TSP Monitoring Noise Monitoring	28	29	30	

- 1. Actual monitoring may be subjected to change due to any safety concern or adverse weather condition
- 2. Monitoring Locations KTD1a: Centre of Excellence in Paediatric (Children's Hospital), KTD2a: G/IC Zone next to Kwun Tong Bypass (Future at Site 3C1), KER1b: Site Boundary at Cheung Yip Street
- 3. TSP Monitoring: 24-hours TSP Monitoring per 6 days, and 3 x 1-hour TSP Monitoring per 6 days (as required in case of complaints)
- 4. Noise Monitoring: Leq (30 min) between 0700 and 1900 hours.

Room 723 & 725, 7/F, Block B, Profit Industrial Building, 1-15 Kwai Fung Crescent, Kwai Fong, Hong Kong.. : (852)-24508238 : (852)-24508032 Fax : mcl@fugro.com Email



Appendix F

Air Quality Monitoring Data

24-hour TSP Monitoring Result for Kai Tak Development - Stage 3 Infrastructure Works for Developments at the Southern Part of the Former Runway

KTD1a - Centre of Excellence in Paediatrics (Children's Hospital)

Start Date	Weather	Air Temperature	Atmospheric Pressure, Pa	Filter We	eight (g)	Particulate weight (g)		/mº/r		Average flow	Total volume	Conc.	Action Level	Limit Level
	Condition	(K)	(mmHg)	Initial	Final	weight (g)	111116(1113)	Initial	Final	(m³/min.)	(m ³⁾	(ug/m ³)	(ug/m ³)	(ug/m ³)
3-Mar-17	Fine	290.4	762.8	2.8274	2.9982	0.1708	24	1.60	1.57	1.58	2279.9	75		
9-Mar-17	Fine	290.0	761.8	2.8398	3.0531	0.2133	24	1.66	1.64	1.65	2373.6	90		
15-Mar-17	Cloudy	289.8	763.7	2.7812	2.9463	0.1651	24	1.53	1.51	1.52	2188.1	75	177	260
21-Mar-17	Cloudy	295.9	761.3	2.8136	3.0769	0.2633	24	1.51	1.51	1.51	2536.3	104		
27-Mar-17	Cloudy	291.9	767.1	2.7432	3.1391	0.3959	24	1.69	1.67	1.68	2521.6	157		
											Min	75		
											Max	157	Ī	

KTD2a - G/IC Zone next to Kwun Tong Bypass (Future Hospital at Site 3C1)

KIDZa - G/	1D2a - G/IC Zone next to Kwun Tong Bypass (Future Hospital at Site 3CT)													
Start Date	Weather	Air Temperature	Atmospheric Pressure, Pa	Filter W	eight (g)	Particulate		/m ³ / ₂	Rate	Average flow	Total volume	Conc.	Action Level	Limit Level
	Condition		(mmHg)	Initial	Final	weight (g)	Time(hrs)	Initial	Final	(m³/min.)	(m ³⁾	(ug/m³)	(ug/m ³)	(ug/m ³)
3-Mar-17	Fine	290.4	762.8	2.8192	2.9003	0.0811	24	1.45	1.42	1.43	2064.8	39		
9-Mar-17	Fine	290.0	761.8	2.8319	3.0200	0.1881	24	1.60	1.57	1.58	2277.8	83	ĺ	
15-Mar-17	Cloudy	289.8	763.7	2.8127	2.9681	0.1554	24	1.67	1.64	1.66	2386.5	65	157	260
21-Mar-17	Cloudy	295.9	761.3	2.8365	2.9413	0.1048	24	1.50	1.49	1.50	2158.0	49	ĺ	
27-Mar-17	Cloudy	291.9	767.1	2.7722	2.8781	0.1059	24	1.67	1.57	1.62	2331.7	45	ĺ	
											Min	39		
											Max	83	ĺ	

KER1b - Site Boundary at Cheung Yip Street

		ry at oncarig in												
	Weather	Air	Atmospheric	Eiltor \//	eight (g)	Dortiouloto	Compling	Flow	Rate	Average	Total	Conc.	Action	Limit
Start Date		Temperature	Pressure, Pa	Filler W	eigrit (g)	Particulate weight (g)			min.)	flow	volume		Level	Level
	Condition	(K)	(mmHg)	Initial	Final	weight (g)	111110(1113)	Initial	Final	(m³/min.)	(m ³⁾	(ug/m ³)	(ug/m ³)	(ug/m ³)
3-Mar-17	Fine	290.4	762.8	2.8193	2.9318	0.1125	24	1.44	1.41	1.42	2049.5	55		
9-Mar-17	Fine	290.0	761.8	2.8274	3.0259	0.1985	24	1.50	1.47	1.49	2139.2	93		
15-Mar-17	Cloudy	289.8	763.7	2.8199	2.9663	0.1464	24	1.28	1.26	1.27	1827.2	80	172	260
21-Mar-17	Cloudy	295.9	761.3	2.8176	2.9593	0.1417	24	1.48	1.47	1.48	2126.1	67		
27-Mar-17	Cloudy	291.9	767.1	2.7588	2.9672	0.2084	24	1.40	1.32	1.36	1960.5	106		

 Min
 55

 Max
 106

 Average
 80

Average

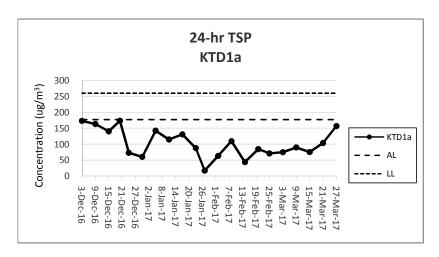
Average

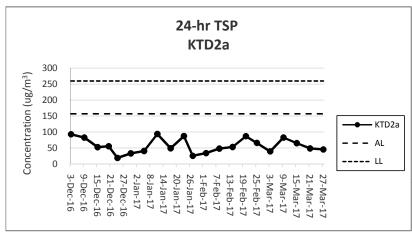
100

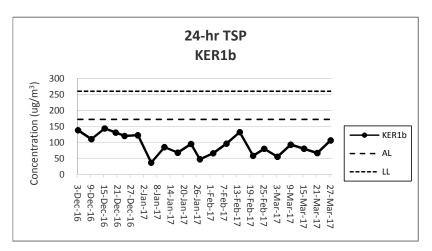
56

Note:

<u>Underline</u>: Exceedance of Action Level <u>Underline and Bold</u>: Exceedance of Limit Level







Note:

- 1) The major activities being carried out on site during the reporting period can be referred to Section 1.3.2.
- 2) The weather conditions during the reporting period can be referred to Appendix K.
- 3) Any other factors which might affect the monitoing results can be referred to Section 2.6.4.
- 4) QA/QC results, calibration results and detection limits can be referred to Appendix D.

Room 723 & 725, 7/F, Block B, Profit Industrial Building, 1-15 Kwai Fung Crescent, Kwai Fong, Hong Kong.. : (852)-24508238 : (852)-24508032 Fax : mcl@fugro.com Email



Appendix G

Noise Monitoring Data

Noise Impact Monitoring Result for Kai Tak Development - Stage 3 Infrastructure Works for **Developments at the Southern Part of the Former Runway**

KTD 1a: Centre of Excellence in Paediatrics (Children's Hospital)

Date	Start Time	Leq 30min dB(A)	L10 dB(A)	L90 dB(A)	Wind Speed (m/s)	Weather
3-Mar-17	10:44	70	72	68	1.3	Fine
9-Mar-17	9:36	69	72	66	0.6	Fine
15-Mar-17	10:36	68	70	66	1.6	Cloudy
21-Mar-17	11:16	71	72	69	0.7	Cloudy
27-Mar-17	10:45	66	69	60	0.9	Cloudy
	Max	71				
	Min	66				

KTD 2a: G/IC Zone next to Kwun Tong Bypass (Future Hospital at Site 3C1)

		Leq 30min	L10	L90	Wind Speed	
Date	Start Time	dB(A)	dB(A)	dB(A)	(m/s)	Weather
3-Mar-17	10:08	63	64	62	0.7	Fine
9-Mar-17	10:12	61	62	59	2.8	Fine
15-Mar-17	9:57	64	65	62	1.4	Cloudy
21-Mar-17	10:41	68	71	63	0.6	Cloudy
27-Mar-17	11:10	67	70	62	0.5	Cloudy
	Max	68				
	Min	61				

Limit Level

Limit Level

Limit Level

		Leq 30min	L10	L90	Wind Speed	
Date	Start Time	dB(A)	dB(A)	dB(A)	(m/s)	Weather
3-Mar-17	11:21	66	68	62	0.5	Fine
9-Mar-17	10:54	67	69	65	0.7	Fine
15-Mar-17	11:15	68	70	65	1.0	Cloudy
21-Mar-17	10:04	70	74	65	0.7	Cloudy
27-Mar-17	10:30	69	71	67	0.6	Cloudy
	Max	70				
	Min	66				

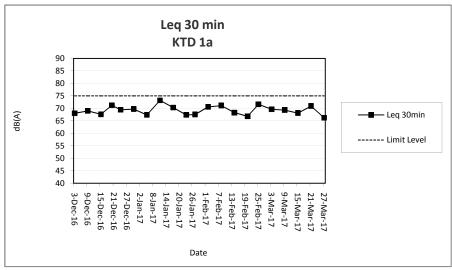
Note:

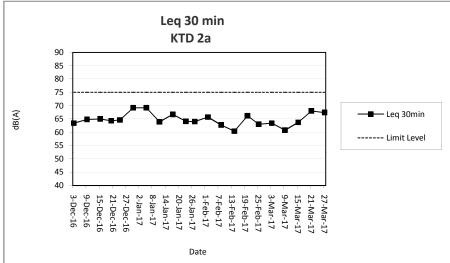
KTD1a: Façade Measurement

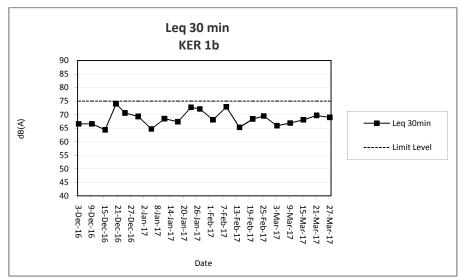
KTD2a & KER1b: Free-field measurement (+3dB(A) correction has been applied)

No raining or wind with speed over 5 m/s was observed during noise monitoring according to the onsite observation.

75







Note:

- 1) The major activities being carried out on site during the reporting period can be referred to Section 1.3.2.
- 2) The weather conditions during the reporting period can be referred to Appendix K.
- 3) Any other factors which might affect the monitoing results can be referred to Section 3.7.2.
- 4) QA/QC results, calibration results and detection limits can be referred to Appendix D.

Room 723 & 725, 7/F, Block B, Profit Industrial Building, 1-15 Kwai Fung Crescent, Kwai Fong, Hong Kong.. Tel : (852)-24508238 Fax : (852)-24508032 Email : mcl@fugro.com



Appendix H

Events and Action Plan

Room 723 & 725, 7/F, Block B,

: (852)-24508238 : (852)-24508032 Profit Industrial Building, 1-15 Kwai Fung Crescent, Kwai Fong, Hong Kong.. Tel Fax : mcl@fugro.com Email



	Plan for Constructi		TON	
EVENT	ET	IEC	ER	Contractor
Action Level			•	
Exceedance for one sample.	Identify sources, investigate the causes of complaint and propose remedial measures. Inform IEC and ER. Repeat measurement to confirm finding;. Increase monitoring frequency	Check monitoring data submitted by the ET. Check the Contractor's working methods.	Notify the Contractor.	Rectify any unacceptable practices. Amend working methods agreed with the ER as appropriate.
Exceedance for two or more consecutive samples.	1.Identify sources. 2.Inform the IEC and ER. 3.Advise the ER on the effectiveness of the proposed remedial measures; 4.Repeat measurements to confirm findings. 5.Increase monitoring frequency to daily. 6.Discuss with the IEC, ER and Contractor on remedial action required. 7.If exceedance continues, arrange meeting with the IEC, Contractor and ER. 8.If exceedance stops, cease additional monitoring.	Check monitoring data submitted by the ET. Check the Contractor's working methods. Discuss with the ET, ER and Contractor on possible remedial measures if required. Advise the ER on the effectiveness of proposed remedial measures if required.	Notify the Contractor. Ensure remedial measures properly implemented.	Submit proposals for remedial action to the ER within 3 working days of notification. Implement the agreed proposals. Amend proposal as appropriate
Limit Level	1			1
Exceedance for one sample.	1. Identify sources, investigate causes of exceedance and proposed remedial measures. 2. Inform the IEC, ER, and Contractor. 3. Repeat measurement to confirm finding. 4. 4. Increase monitoring frequency to daily. 5. Assess effectiveness of the Contractor's remedial action and keep the IEC and ER informed of the results.	1. Check monitoring data submitted by the ET. 2. Check the Contractor's working methods. 3. Discuss with the ET, ER and Contractor on possible remedial measures. 4. Advise the ER and ET on the effectiveness of the proposed remedial measures. 5. Supervise the implementation of remedial measures.	Confirm receipt of the notification of exceedance in writing. Notify the Contractor. Ensure remedial measures are properly implemented.	Take immediate action to avoid further exceedance. Submit proposals for remedial action to the ER and copy to the ET and IEC within 3 working days of notification. Implement the agreed proposals. Amend proposal as appropriate.
Exceedance for two or more consecutive samples	1. Notify the IEC, ER and Contractor. 2. Identify sources. 3. Repeat measurements to confirm findings. 4. Increase monitoring frequency to daily. 5. Carry out analysis of the Contractor's working procedures with the ER to determine the possible mitigation to be implemented. 6. Arrange meeting with the IEC and ER to	Discuss amongst the ER, ET and Contractor on the potential remedial action. Review the Contractor's remedial action whenever necessary to assure their effectiveness and advise the ER and ET accordingly. Supervise the implementation of remedial measures.	1. Confirm receipt of the notification of exceedance in writing. 2. Notify the Contractor. 3. In consultation with the IEC and ET, agree with the Contractor on the remedial measures to be implemented. 4. Ensure remedial measures are properly implemented. 5. If exceedance	Take immediate action to avoid further exceedance. Submit proposals for remedial action to the ER and copy to the IEC and ET within 3 working days of notification. Implement the agreed proposals. Resubmit proposals if problems still not under control. Stop the relevant portion of works as

Room 723 & 725, 7/F, Block B, Profit Industrial Building, 1-15 Kwai Fung Crescent, Kwai Fong, Hong Kong.. : (852)-24508238 : (852)-24508032 : mcl@fugro.com Tel Fax Email



EVENT	ACTION				
	ET	IEC	ER	Contractor	
	discuss the remedial action to be taken. 7. Assess the effectiveness of the Contractor's remedial action and keep the IEC, EPD and ER informed of the results. 8. If exceedance stops, cease additional monitoring		continues, consider what portion of works is responsible and instruct the Contractor to stop that portion of works until the exceedance is abated.	determined by the ER until the exceedance is abated.	

Room 723 & 725, 7/F, Block B,

Profit Industrial Building, Tel 1-15 Kwai Fung Crescent, Kwai Fong, Fax Hong Kong.. Ema

Tel : (852)-24508238 g, Fax : (852)-24508032 Email : mcl@fugro.com



Event and Action Plan for Noise Impact

Event and Action	ction Plan for Noise Impact					
EVENT	ACTION ED. Contractor					
Action Level	1.Notify the IEC, ER and Contractor. 2.Carry out investigation. 3.Report the results of investigation to the IEC and Contractor. 4.Discuss jointly with the	1. Review the monitoring data submitted by the ET. 2. Review the construction methods and proposed redial measures by the Contractor, and	1. Notify the Contractor. 2. Require the Contractor to propose remedial measures for implementation if required.	Contractor Submit noise mitigation proposals to the ER and copy to the IEC and ET. Implement noise mitigation proposals.		
	ER and Contractor and formulate remedial measures. 5.Increase the monitoring frequency to check the mitigation effectiveness	advise the ET and ER if the proposed remedial measures would be sufficient				
Limit Level	1.Notify the IEC, ER and Contractor. 2.Identify sources. 3.Repeat measurements to confirm findings. 4.Carry out analysis of the Contractor's working procedures with the ER and Contractor to determine possible mitigations to be implemented. 5.Record the causes and action taken for the exceedances. 6.Increase the monitoring frequency. 7.Assess the effectiveness of the Contractor's remedial action with the ER and keep the IEC informed of the results. 8.If exceedance stops, cease additional monitoring	1.Discuss amongst the ER, ET and Contractor on the potential remedial action. 2.Review the Contractor's remedial action whenever necessary to assure their effectiveness and advise the ER accordingly. 3.Supervise the implementation of remedial measures.	1.Confirm receipt of notification of exceedance in writing. 2.Notify the Contractor. 3.Require the Contractor to propose remedial measures for the analysed noise problems. 4.Ensure remedial measures are properly implemented. 5.If exceedance continues, consider what portion of work is responsible and instruct the Contractor to stop that portion of works until the exceedance is abated.	1.Take immediate action to avoid further exceedance. 2.Submit proposals for remedial action to the ER and copy to the ET and IEC within 3 working days of notification. 3.Implement the agreed proposals. 4.Resubmit proposals if problems still not under control. 5.Stop the relevant portion of works as determined by the ER until the exceedance is abated.		

Room 723 & 725, 7/F, Block B,

Profit Industrial Building, 1-15 Kwai Fung Crescent, Kwai Fong, Hong Kong.. : (852)-24508238 : (852)-24508032 Tel Fax Email: mcl@fugro.com



Event and Action Plan for Landscape and Visual Impact

EVENT	ACTION				
	ET	IEC	ER	Contractor	
Non-conformity on one occasion	1. Identify Source 2. Inform the IEC and the ER 3. Discuss remedial actions with the IEC, the ER and the Contractor 4. Monitor remedial actions until rectification has been completed	Check report Check the Contractor's working method Discuss with the ET and the Contractor on possible remedial measures Advise the ER on effectiveness of proposed remedial measures. Check implementation of remedial measures.	Notify Contractor Ensure remedial measures are properly implemented	Amend working methods Rectify damage and undertake any necessary replacement	
Repeated Non-conformity	1. Identify Source 2. Inform the IEC and the ER 3. Increase monitoring frequency 4. Discuss remedial actions with the IEC, the ER and the Contractor 5. Monitor remedial actions until rectification has been completed 6. If exceedance stops, cease additional monitoring	Check monitoring report Check the Contractor's working method Discuss with the ET and the Contractor on possible remedial measures Advise the ER on effectiveness of proposed remedial measures Supervise implementation of remedial measures.	Notify the Contractor Ensure remedial measures are properly implemented	Amend working methods Rectify damage and undertake any necessary replacement	

Room 723 & 725, 7/F, Block B, Profit Industrial Building, 1-15 Kwai Fung Crescent, Kwai Fong, Hong Kong.. Tel : (852)-24508238 Fax : (852)-24508032 Email : mcl@fugro.com



Appendix I

Waste Flow Table

Room 723 & 725, 7/F, Block B,

Profit Industrial Building, 1-15 Kwai Fung Crescent, Kwai Fong, Hong Kong. Tel : (852)-24508238 Fax : (852)-24508032 Email : mcl@fugro.com



Waste Flow	Table for Ye	ear 2016									
		Actual Quant	tities of Inert C&I	Materials Gene	erated Monthly		Actual	Quantities of Non-	inert C&D Wast	es Generated M	lonthly
Monthly Ending	Total Quantity Generated (Inert C&D)	Hard Rock and Large Broken Concrete	Reused in the Contract	Reused in other Projects	Disposed as Public Fill	Imported Fill	Metals	Paper/ cardboard packaging	Plastics (see Note 2)	Chemical Waste	Others, e.g. general refuse
	(in '000m ³)	(in '000m ³)	(in '000m ³)	(in '000m ³)	(in '000m ³)	(in '000m ³)	(in '000 kg)	(in '000kg)	(in '000kg)	(in '000kg)	(in '000m ³)
2016 Jan	0.159	0.101	0.058	Nil	Nil	Nil	Nil	0.023	0.00002	0.0158	0.0335
2016 Feb	0.291	0.050	0.241	Nil	Nil	Nil	1.34	0.023	0.00002	0.0158	0.0335
2016 Mar	2.7389	0.0407	0.0662	Nil	2.632	Nil	5.92	0.023	0.00002	0.0158	0.0571
2016 Apr	4.1718	0.0578	0.462	Nil	3.652	Nil	12.5	0.023	0.00002	0.0158	0.0426
2016 May	3.592	Nil	0.299	Nil	3.293	Nil	5.23	0.023	0.00002	0.0158	0.0621
2016 June	4.6035	Nil	0.8555	Nil	3.748	Nil	Nil	0.023	0.00002	0.0158	0.0619
2016 July	6.155	0.153	0.015	Nil	5.987	Nil	7.84	0.023	0.00002	0.0158	0.0433
2016 Aug	5.1155	Nil	Nil	Nil	5.1155	Nil	19.93	0.023	Nil	Nil	0.0147
2016 Sept	7.2267	Nil	Nil	Nil	7.2267	Nil	33.65	0.023	Nil	Nil	0.0103
2016 Oct	4.6448	Nil	Nil	Nil	4.6448	Nil	13.30	0.023	Nil	Nil	0.0385
2016 Nov	6.1626	Nil	Nil	Nil	6.1626	Nil	27.06	0.023	Nil	Nil	0.0192
2016 Dec	6.3522	Nil	Nil	Nil	6.3522	Nil	13.30	0.023	Nil	Nil	0.0121
Total	51.213	0.4025	1.9967	Nil	48.8138	Nil	140.07	0.276	0.00014	0.1106	0.4288

Note:

¹⁾ The waste flow table shall also include C&D materials that are specified in the Contract to be imported for use at the Site.

²⁾ Plastics refer to plastic bottles/containers, plastic sheets/foam from packaging materials.

Room 723 & 725, 7/F, Block B,

Hong Kong..

Profit Industrial Building, 1-15 Kwai Fung Crescent, Kwai Fong, Tel : (852)-24508238 Fax : (852)-24508032 Email : mcl@fugro.com



Waste Flow	/ Table for Ye	ear 2017									
		Actual Quant	tities of Inert C&I	O Materials Gene	erated Monthly		Actual Quantities of Non-inert C&D Wastes Generated Monthly				
Monthly Ending	Total Quantity Generated (Inert C&D)	Hard Rock and Large Broken Concrete	Reused in the Contract	Reused in other Projects	Disposed as Public Fill	Imported Fill	Metals	Paper/ cardboard packaging	Plastics (see Note 2)	Chemical Waste	Others, e.g. general refuse
	(in '000m ³)	(in '000m ³)	(in '000m ³)	(in '000m ³)	(in '000m ³)	(in '000m ³)	(in '000 kg)	(in '000kg)	(in '000kg)	(in '000kg)	(in '000m ³)
2017 Jan	4.2300	Nil	Nil	Nil	4.2300	Nil	0.015	0.023	Nil	Nil	0.0109
2017 Feb	3.2128	Nil	Nil	Nil	3.2128	Nil	0.015	0.023	Nil	Nil	0.0096
2017 Mar	9.4759	Nil	Nil	Nil	9.4759	Nil	0.034	0.023	Nil	Nil	0.0162
Total	16.9197	Nil	Nil	Nil	16.9197	Nil	0.064	0.069	Nil	Nil	0.0367

Note:

- 1) The waste flow table shall also include C&D materials that are specified in the Contract to be imported for use at the Site.
- 2) Plastics refer to plastic bottles/containers, plastic sheets/foam from packaging materials.

Room 723 & 725, 7/F, Block B,

Profit Industrial Building, Tel : (852)-24508238
1-15 Kwai Fung Crescent, Kwai Fong, Fax : (852)-24508032
Hong Kong.. Email : mcl@fugro.com



Appendix J

Environmental Mitigation Implementation Schedule (EMIS)

Room 723 & 725, 7/F, Block B, Profit Industrial Building,

1-15 Kwai Fung Crescent, Kwai Fong, Hong Kong..



EIA Ref	EM&A Ref	Environmental Protection Measures / Mitigation Measures	Who to implement the measure	Location / Timing	Construction Phase Implementation Status
Air Quality Measur	<u>es</u>				
New Distributor Ro	oads Serving the Pla	anned KTD			
AEIAR-130/2009 S3.2	AEIAR 130/2009 EM&A Manual S2.2	8 times daily watering of the work site with active dust emitting activities.	Contractor	All relevant worksites	Implemented
Decommissioning	of the Radar Station	n of the former Kai Tak Airport			1
AEIAR-130/2009 S5.2.19	AEIAR 130/2009 EM&A Manual S4.2.4	The excavation area should be limited to as small in size as possible and backfilled with clean and/or treated soil shortly after excavation work. The exposed excavated area should be covered by the tarpaulin during night time. The top layer soils should be sprayed with fine misting of water immediately before the excavation.	Contractor	All relevant worksites	Not Applicable
Trunk Road T2	l				1
AEIAR-174/2013 S4.9.2.1	AEIAR-174/2013 EM&A Manual S2.3.1.1	Watering of the construction areas 12 times per day to reduce dust emissions by 91.7%, with reference to the "Control of Open Fugitive Dust Sources" (USEPA AP-42). The amount of water to be applied would be 0.91L/m2 for the respective watering frequency.	Contractor	All relevant worksites	Implemented
		Dust enclosures with watering would be provided along the loading ramps and conveyor belts for unloading the C&D materials to the barge for dust suppression.	Contractor	All relevant worksites	Not Applicable
		8 km per hour is the recommended limit of the speed for vehicles on unpaved site roads.	Contractor	All relevant worksites	Implemented
		Good Site Practices			
AEIAR-130/2009	AEIAR 130/2009	Stockpiling site(s) should be lined with impermeable sheeting and bunded. Stockpiles should	Contractor	All relevant	Partially

Room 723 & 725, 7/F, Block B, Profit Industrial Building,

Tel : (852)-24508238 Fax : (852)-24508032 Email : mcl@fugro.com 1-15 Kwai Fung Crescent, Kwai Fong, Hong Kong..



EIA Ref	EM&A Ref	Environmental Protection Measures / Mitigation Measures	Who to implement the measure	Location / Timing	Construction Phase Implementation Status		
S3.2, S5.2.19, AEIAR-174/2013	EM&A Manual S2.2, S4.2, AEIAR-	be fully covered by impermeable sheeting to reduce dust emission.		worksites	Implemented		
\$4.9.2.2	174/2013 EM&A Manual S2.3.1.2	Use of regular watering to reduce dust emissions from exposed site surfaces and unpaved roads, particularly during dry weather. Use of frequent watering for particularly dusty construction areas and areas close to ASRs.	Contractor	All relevant worksites	Implemented		
			Misting for the dusty material should be carried out before being loaded into the vehicle. Any vehicle with an open load carrying area should have properly fitted side and tail boards.	Contractor	All relevant worksites	Implemented	
			Material having the potential to create dust should not be loaded from a level higher than the side and tail boards and should be dampened and covered by a clean tarpaulin.	Contractor	All relevant worksites	Implemented	
				Tarpaulin covering of all dusty vehicle loads transported to, from and between site locations; The tarpaulin should be properly secured and should extent at least 300 mm over the edges of the sides and tailboards. The material should also be dampened if necessary before transportation.	Contractor	All relevant worksites	Implemented
		The vehicles should be restricted to maximum speed of 10 km per hour. Confined haulage and delivery vehicle to designated roadways insider the site. Onsite unpaved roads should be compacted and kept free of lose materials.	Contractor	All relevant worksites	Implemented		
			Vehicle washing facilities should be provided at every vehicle exit point. Every vehicle should be washed to remove any dusty materials from its body and wheels before leaving the construction sites.	Contractor	All relevant worksites	Partially Implemented	
		The area where vehicle washing takes place and the section of the road between the washing facilities and the exit point should be paved with concrete, bituminous materials or hardcores.					
				Every main haul road should be scaled with concrete and kept clear of dusty materials or sprayed with water so as to maintain the entire road surface wet.	Contractor	All relevant worksites	Partially Implemented
		Every stock of more than 20 bags of cement or dry pulverised fuel ash (PFA) should be covered entirely by impervious sheeting or placed in an area sheltered on the top and the 3 sides.	Contractor	All relevant worksites	Implemented		

Room 723 & 725, 7/F, Block B, Profit Industrial Building,

Tel : (852)-24508238 Fax : (852)-24508032 Email : mcl@fugro.com 1-15 Kwai Fung Crescent, Kwai Fong, Hong Kong..



EIA Ref	EM&A Ref	Environmental Protection Measures / Mitigation Measures	Who to implement the measure	Location / Timing	Construction Phase Implementation Status
		Cement or dry PFA delivered in bulk should be stored in a closed silo fitted with an audible high level alarm which is interlocked with the material filling line and no overfilling is allowed.	Contractor	All relevant worksites	Implemented
		Loading, unloading, transfer, handling or storage of bulk cement or dry PFA should be carried out in a totally enclosed system or facility, and any vent or exhaust should be fitted with an effective fabric filter or equivalent air pollution control system.	Contractor	All relevant worksites	Implemented
		Side enclosure and covering of any aggregate or dusty material storage piles to reduce emissions. Where this is not practicable owing to frequent usage, watering shall be applied to aggregate fines.	Contractor	All relevant worksites	Partially Implemented
		Open stockpiles shall be avoided or covered. Prevent placing dusty material storage piles near ASRs.	Contractor	All relevant worksites	Partially Implemented
		Routing of vehicles and position of construction plant should be at the maximum possible distance from ASRs.	Contractor	All relevant worksites	Not Applicable
		<u>Dark smoke</u>			
		Dark smoke emission shall be control in accordance with the Air Pollution Control (Smoke) Regulation and ETWB TCW 19/2005.	Contractor	All relevant worksites	Partially Implemented
		Plant and equipment should be well maintained to prevent dark smoke emission.	Contractor	All relevant worksites	Partially Implemented
Noise Measures					
Trunk Road T2					
AEIAR-174/2013 \$5.9.2.1	AEIAR-174/2013 EM&A Manual S3.4.1.1	The use of quieter plant, including Quality Powered Mechanical Equipment (QPME) is specified for the list of equipment: • Concrete lorry mixer • Dump Truck, 5.5 tonne < gross vehicle weight <= 38 tonne • Generator, Super Silenced, 70 dB(A) at 7m	Contractor	All relevant worksites	Implemented

Room 723 & 725, 7/F, Block B, Profit Industrial Building,

1-15 Kwai Fung Crescent, Kwai Fong, Hong Kong..



EIA Ref	EM&A Ref	Environmental Protection Measures / Mitigation Measures	Who to implement the measure	Location / Timing	Construction Phase Implementation Status
		Poker, vibratory, Hand-held (electric) Water Pump, Submersible (Electric) Mobile Crane - KOBELCO CKS900 Excavator, wheeled/tracked - HYUNDAI R80CR-9			
		Use of temporary or fixed noise barriers with a surface density of at least 10kg/m² to screen noise from movable and stationary plant.	Contractor	All relevant worksites	Implemented
		Use of enclosures with covers at top and three sides and a surface density of at least 10kg/m ² to screen noise from generally static noisy plant such as air compressors.	Contractor	All relevant worksites	Implemented
		Use of acoustic fabric for the silent piling system, drill rigs, rock drills etc.	Contractor	All relevant worksites	Implemented
		Good Site Practices			
AEIAR-130/2009 S3.3, S5.3.10, AEIAR-174/2013	AEIAR 130/2009 EM&A Manual	Only well-maintained plant should be operated on-site and plant shall be serviced regularly during the construction/ decommissioning program.	Contractor	All relevant worksites	Implemented
S5.9.2.1	S2.3, S4.3.2, AEIAR-174/2013 EM&A Manual S3.4.1.1	Silencers or mufflers on construction equipment should be utilized and shall be properly maintained during the construction/ decommissioning program.	Contractor	All relevant worksites	Implemented
	33.4.1.1	Mobile plant, if any, should be sited as far away from NSRs as possible.	Contractor	All relevant worksites	Implemented
		Machines and plant (such as trucks) that may be in intermittent use shall be shut down between works periods or should be throttled down to a minimum.	Contractor	All relevant worksites	Implemented
		Plant known to emit noise strongly in one direction shall, wherever possible, be orientated so that the noise is directed away from the nearby NSRs.	Contractor	All relevant worksites	Implemented
		Material stockpiles and other structures should be effectively utilized, wherever practicable, in screening noise from on-site construction/ decommissioning activities.	Contractor	All relevant worksites	Implemented

Room 723 & 725, 7/F, Block B, Profit Industrial Building,

1-15 Kwai Fung Crescent, Kwai Fong, Hong Kong..



EIA Ref	EM&A Ref	Environmental Protection Measures / Mitigation Measures	Who to implement the measure	Location / Timing	Construction Phase Implementation Status
		Use of site hoarding as a noise barrier to screen noise at low level NSRs.	Contractor	All relevant worksites	Implemented
		For the use of hand held percussive breakers (with mass of above 10kg) and portable air compressors (supply air at 500 kPa or above), the noise level of such PME shall comply with a stringent noise emission standard and a noise emission label shall be obtained from the DEP before use at any time in construction site.	Contractor	All relevant worksites	Implemented
		Quiet powered mechanical equipment (PME) shall be used for the construction of the Project.	Contractor	All relevant worksites	Implemented
		Full enclosures shall be used to screen noise from relatively static PMEs (including air compressor, bar bender, concrete pump, generator and water pump) from sensitive receiver(s).	Contractor	All relevant worksites	Implemented
		Movable cantilevered noise barriers shall be used to screen noise from mobile PMEs (including asphalt paver, breaker, excavator and hand-held breaker) from sensitive receiver(s). These movable cantilevered noise barriers shall be located close to the mobile PMEs and shall be moved/adjusted iteratively in step with each movement of the corresponding mobile PMEs in order to maximize their noise reduction effects.	Contractor	All relevant worksites	Implemented
		Only approved or exempted Non-road Mobile Machineries (NRMMs) including regulated machines and non-road vechicles with proper labels are allowed to be used in specified activities on-site.	Contractor	All relevant worksites	Implemented
Water Quality Mea	asures_				
Trunk Road T2					
		Accidental Spillage			
AEIAR-174/2013 S6.4.8.5	AEIAR-174/2013 EM&A Manual S4.2.1.1	All bentonite slurry should be stored in a container that resistant to corrosion, maintained in good conditions and securely closed; The container should be labelled in English and Chinese and note that the container is for storage of bentonite slurry only.	Contractor	All relevant worksites	Implemented

Room 723 & 725, 7/F, Block B, Profit Industrial Building,

1-15 Kwai Fung Crescent, Kwai Fong, Hong Kong..



EIA Ref	EM&A Ref	Environmental Protection Measures / Mitigation Measures	Who to implement the measure	Location / Timing	Construction Phase Implementation Status
		The storage container should be placed on an area of impermeable flooring and bunded with capacity to accommodate 110% of the volume of the container size or 20% by volume stored in the area and enclosed with at least 3 sides.	Contractor	All relevant worksites	Implemented
		The storage container should be sufficiently covered to prevent rainfall entering the container or bunded area (water collected within the bund must be tested and disposed of as chemical waste, if necessary). An emergency clean up kit shall be readily available where bentonite fluid will be stored or used.	Contractor	All relevant worksites	Implemented
		The handling and disposal of bentonite slurries should be undertaken in accordance within ProPECC PN 1/94. Surplus bentonite slurries used in construction works shall be reconditioned and reused wherever practicable. Residual bentonite slurry shall be disposed of from the site as soon as possible as stipulated in Clause 8.56 of the General Specification for Civil Engineering Works. The Contractor should explore alternative disposal outlets for the residual bentonite slurry (dewatered bentonite slurry to be disposed to a public filling area and liquid bentonite slurry, if mixed with inert fill material, to be disposed to a public filling area) and disposal at landfill should be the last resort.	Contractor	All relevant worksites	Implemented
AEIAR-174/2013 S6.4.8.8	AEIAR-174/2013 EM&A Manual S4.2.1.1	In order to protect against impacts to the surrounding marine waters of the KTTS and Victoria Harbour in the event of an accidental spillage of fuel or oil, the Contractor will be required to prepare a spill response plan to the satisfaction of AFCD, EPD, FSD, Police, TD and WSD to define procedures for the control, containment and clean-up of any spillage that could occur on the construction site.	Contractor	All relevant worksites	Implemented
		Dredging, Reclamation and Filling			
		No dredging, reclamation or filling in the marine environment shall be carried out.	Contractor	All relevant worksites	Implemented
Decommissioning	of the Radar Station	n of the former Kai Tak Airport			
		Building Demolition			

Room 723 & 725, 7/F, Block B, Profit Industrial Building,

1-15 Kwai Fung Crescent, Kwai Fong, Hong Kong..



EIA Ref	EM&A Ref	Environmental Protection Measures / Mitigation Measures	Who to implement the measure	Location / Timing	Construction Phase Implementation Status
AEIAR-130/2009 S5.4	AEIAR 130/2009 EM&A Manual S4.4	The site practices outlined in ProPECC PN 1/94 "Construction Site Drainage" should be followed as far as practicable in order to minimise surface runoff and the chance of erosion.	Contractor	All relevant worksites	Implemented
	54.4	There is a need to apply to EPD for a discharge licence under the WPCO for discharging effluent from the construction site. The discharge quality is required to meet the requirements specified in the discharge licence. All the runoff, wastewater or extracted groundwater generated from the works areas should be treated so that it satisfies all the standards listed in the TM-DSS. It is anticipated that the wastewater generated from the works areas would be of small quantity. Monitoring of the treated effluent quality from the works areas should be carried out in accordance with the WPCO license which is under the ambit of regional office (RO) of EPD.	Contractor	All relevant worksites	Implemented
		General Construction Works			
		Construction Runoff			
AEIAR- 130/2009 S3.4, S5.4/ AEIAR- 174/2013 S6.4.8.1	AEIAR 130/2009 EM&A Manual S2.4, S4.4/ AEIAR- 174/2013 EM&A Manual S4.2.1.1	Exposed soil areas should be minimised to reduce the potential for increased siltation, contamination of runoff, and erosion. Construction runoff related impacts associated with the above ground construction activities can be readily controlled through the use of appropriate mitigation measures which include the use of sediment traps and adequate maintenance of drainage systems to prevent flooding and overflow.	Contractor	All relevant worksites	Implemented
		Construction site should be provided with adequately designed perimeter channel and pretreatment facilities and proper maintenance. The boundaries of critical areas of earthworks should be marked and surrounded by dykes or embankments for flood protection. Temporary ditches should be provided to facilitate runoff discharge into the appropriate watercourses, via a silt retention pond. Permanent drainage channels should incorporate sediment basins or traps and baffles to enhance deposition rates. The design of efficient silt removal facilities should be based on the guidelines in Appendix A1 of ProPECC PN 1/94.	Contractor	All relevant worksites	Implemented
		Ideally, construction works should be programmed to minimise surface excavation works during the rainy season (April to September). All exposed earth areas should be completed as soon as possible after earthworks have been completed, or alternatively, within 14 days of the cessation of earthworks where practicable. If excavation of soil cannot be avoided during the	Contractor	All relevant worksites	Implemented

Room 723 & 725, 7/F, Block B, Profit Industrial Building,

Tel : (852)-24508238 Fax : (852)-24508032 Email : mcl@fugro.com 1-15 Kwai Fung Crescent, Kwai Fong, Hong Kong..



EIA Ref	EM&A Ref	Environmental Protection Measures / Mitigation Measures	Who to implement the measure	Location / Timing	Construction Phase Implementation Status
		rainy season, or at any time of year when rainstorms are likely, exposed slope surfaces should be covered by tarpaulin or other means.			
		Sediment tanks of sufficient capacity, constructed from pre-formed individual cells of approximately 6 to 8 m3 capacity, are recommended as a general mitigation measure which can be used for settling surface runoff prior to disposal. The system capacity is flexible and able to handle multiple inputs from a variety of sources and particularly suited to applications where the influent is pumped.	Contractor	All relevant worksites	Implemented
		Open stockpiles of construction materials (for examples, aggregates, sand and fill material) of more than 50 m³ should be covered with tarpaulin or similar fabric during rainstorms. Measures should be taken to prevent the washing away of construction materials, soil, silt or debris into any drainage system.	Contractor	All relevant worksites	Implemented
		Manholes (including newly constructed ones) should always be adequately covered and temporarily sealed so as to prevent silt, construction materials or debris being washed into the drainage system and storm runoff being directed into foul sewers.	Contractor	All relevant worksites	Implemented
		Precautions to be taken at any time of year when rainstorms are likely, actions to be taken when a rainstorm is imminent or forecast, and actions to be taken during or after rainstorms are summarised in Appendix A2 of ProPECC PN 1/94. Particular attention should be paid to the control of silty surface runoff during storm events.	Contractor	All relevant worksites	Implemented
		Oil interceptors should be provided in the drainage system and regularly cleaned to prevent the release of oils and grease into the storm water drainage system after accidental spillages. The interceptor should have a bypass to prevent flushing during periods of heavy rain.	Contractor	All relevant worksites	Not Applicable
		An adequately designed and located wheel washing bay should be provided at every site exit, and wash-water should have sand and silt settled out and removed at least on a weekly basis to ensure the continued efficiency of the process. The section of access road leading to, and exiting from, the wheel-wash bay to the public road should be paved with sufficient backfall toward the wheel-wash bay to prevent vehicle tracking of soil and silty water to public roads and drains.	Contractor	All relevant worksites	Implemented

Room 723 & 725, 7/F, Block B, Profit Industrial Building,

1-15 Kwai Fung Crescent, Kwai Fong, Hong Kong..



EIA Ref	EM&A Ref	Environmental Protection Measures / Mitigation Measures	Who to implement the measure	Location / Timing	Construction Phase Implementation Status
		<u>Drainage</u>			
		It is recommended that on-site drainage system should be installed prior to the commencement of other construction activities. Sediment traps should be installed in order to minimise the sediment loading of the effluent prior to discharge into foul sewers. There should be no direct discharge of effluent from the site into the sea.	Contractor	All relevant worksites	Implemented
		All temporary and permanent drainage pipes and culverts provided to facilitate runoff discharge should be adequately designed for the controlled release of storm flows. All sediment control measures should be regularly inspected and maintained to ensure proper and efficient operation at all times and particularly following rain storms. The temporarily diverted drainage should be reinstated to its original condition when the construction work has finished or the temporary diversion is no longer required.	Contractor	All relevant worksites	Implemented
		Stormwater Discharges			
		Minimum distances of 100 m should be maintained between the existing or planned stormwater discharges and the existing or planned seawater intakes.	Contractor	All relevant worksites	Not Applicable
		Sewage Effluent			
		Construction work force sewage discharges on site are expected to be connected to the existing trunk sewer or sewage treatment facilities. The construction sewage may need to be handled by portable chemical toilets prior to the commission of the on-site sewer system. Appropriate numbers of portable toilets should be provided by a licensed contractor to serve the large number of construction workers over the construction site. The Contractor should also be responsible for waste disposal and maintenance practices.	Contractor	All relevant worksites	Implemented
		Debris and Litter			
		In order to maintain water quality in acceptable conditions with regard to aesthetic quality, contractors should be required, under conditions of contract, to ensure that site management is optimised and that disposal of any solid materials, litter or wastes to marine waters does not occur. Debris and refuse generated on-site should be collected, handled and disposed of	Contractor	All relevant worksites	Implemented

Room 723 & 725, 7/F, Block B, Profit Industrial Building,

1-15 Kwai Fung Crescent, Kwai Fong, Hong Kong..



EIA Ref	EM&A Ref	Environmental Protection Measures / Mitigation Measures	Who to implement the measure	Location / Timing	Construction Phase Implementation Status
		properly to avoid entering into the adjacent harbour waters. Stockpiles of cement and other construction materials should be kept covered when not being used.			
		Accidental Spillage			
		Oils and fuels should only be used and stored in designated areas which have pollution prevention facilities. To prevent spillage of fuels and solvents to the nearby harbour waters, all fuel tanks and storage areas should be provided with locks and be sited on sealed areas, within bunds of a capacity equal to 110% of the storage capacity of the largest tank, to prevent spilled fuel oils from reaching the coastal waters of the Victoria Harbour WCZ. The bund should be drained of rainwater after a rain event.	Contractor	All relevant worksites	Implemented
		Waste Management Measures			
		Waste Management Plan			
AEIAR-174/2013 S11.4.8.1	AEIAR-174/2013 EM&A Manual S9.2.1.2	Contractor should be requested to submit an outline Waste Management Plan (WMP) prior to the commencement of construction work, in accordance with the ETWB TC(W) No.19/2005 so as to provide an overall framework of waste management and reduction.	Contractor	All relevant worksites	Implemented
		Good Site Practices			
AEIAR-130/2009 S3.5, S5.5	AEIAR 130/2009 EM&A Manual S2.5, S4.5	Nomination of an approved person, such as a site manager, to be responsible for good site practices, arrangements for collection and effective disposal to an appropriate facility, of all wastes generated at the site.	Contractor	All relevant worksites	Implemented
		Training of site personnel in proper waste management and chemical waste handling procedures.	Contractor	All relevant worksites	Implemented
		Provision of sufficient waste disposal points and regular collection for disposal.	Contractor	All relevant worksites	Partially Implemented
		Appropriate measures to minimize windblown litter and dust during transportation of waste by either covering trucks or by transporting wastes in enclosed containers.	Contractor	All relevant worksites	Implemented

Room 723 & 725, 7/F, Block B, Profit Industrial Building,

1-15 Kwai Fung Crescent, Kwai Fong, Hong Kong..



EIA Ref	EM&A Ref	Environmental Protection Measures / Mitigation Measures	Who to implement the measure	Location / Timing	Construction Phase Implementation Status
		A recording system for the amount of wastes generated, recycled and disposed of (including the disposal sites).	Contractor	All relevant worksites	Implemented
		Waste Reduction Measures			
		Sort C&D waste from demolition of the remaining structures to recover recyclable portions such as metals.	Contractor	All relevant worksites	Implemented
		Segregation and storage of different types of waste in different containers, skips or stockpiles to enhance reuse or recycling of materials and their proper disposal.	Contractor	All relevant worksites	Implemented
		Encourage collection of aluminum cans, PET bottles and paper by providing separate labelled bins to enable these wastes to be segregated from other general refuse generated by the work force.	Contractor	All relevant worksites	Implemented
		Any unused chemicals or those with remaining functional capacity should be recycled.	Contractor	All relevant worksites	Implemented
		Proper storage and site practices to minimize the potential for damage or contamination of construction materials.	Contractor	All relevant worksites	Implemented
		Construction and Demolition Materials			
		Where it is unavoidable to have transient stockpiles of C&D material within the work site pending collection for disposal, the transient stockpiles shall be located away from waterfront or storm drains as far as possible.	Contractor	All relevant worksites	Implemented
		Open stockpiles of construction materials or construction wastes on-site should be covered with tarpaulin or similar fabric.	Contractor	All relevant worksites	Partially Implemented
		Skip hoist for material transport should be totally enclosed by impervious sheeting.	Contractor	All relevant worksites	Implemented

Room 723 & 725, 7/F, Block B, Profit Industrial Building,

1-15 Kwai Fung Crescent, Kwai Fong, Hong Kong..



EIA Ref	EM&A Ref	Environmental Protection Measures / Mitigation Measures	Who to implement the measure	Location / Timing	Construction Phase Implementation Status
		Every vehicle should be washed to remove any dusty materials from its body and wheels before leaving a construction site.	Contractor	All relevant worksites	Implemented
		The area where vehicle washing takes place and the section of the road between the washing facilities and the exit point should be paved with concrete, bituminous materials or hardcores.	Contractor	All relevant worksites	Implemented
		The load of dusty materials carried by vehicle leaving a construction site should be covered entirely by clean impervious sheeting to ensure dust materials do not leak from the vehicle.	Contractor	All relevant worksites	Implemented
		All dusty materials should be sprayed with water prior to any loading, unloading or transfer operation so as to maintain the dusty materials wet.	Contractor	All relevant worksites	Implemented
		The height from which excavated materials are dropped should be controlled to a minimum practical height to limit fugitive dust generation from unloading.	Contractor	All relevant worksites	Implemented
		When delivering inert C&D material to public fill reception facilities, the material should consist entirely of inert construction waste and of size less than 250mm or other sizes as agreed with the Secretary of the Public Fill Committee. In order to monitor the disposal of the surplus C&D material at the designed public fill reception facility and to control fly tipping, a trip-ticket system as stipulated in the ETWB TCW No. 31/2004 "Trip Ticket System for Disposal of Construction and Demolition Materials" should be included as one of the contractual requirements and implemented by an Environmental Team undertaking the Environmental Monitoring and Audit work. An Independent Environmental Checker should be responsible for auditing the results of the system.	Contractor	All relevant worksites	Implemented
		<u>Chemical Waste</u>			
		After use, chemical wastes (for example, cleaning fluids, solvents, lubrication oil and fuel) should be handled according to the Code of Practice on the Packaging, Labelling and Storage of Chemical Wastes. Spent chemicals should be collected by a licensed collector for disposal at the CWTF or other licensed facility, in accordance with the Waste Disposal (Chemical Waste) (General) Regulation.	Contractor	All relevant worksites	Partially Implemented

Room 723 & 725, 7/F, Block B, Profit Industrial Building,

1-15 Kwai Fung Crescent, Kwai Fong, Hong Kong..



EIA Ref	EM&A Ref	Environmental Protection Measures / Mitigation Measures		Location / Timing	Construction Phase Implementation Status
		General Refuse			
		General refuse should be stored in enclosed bins or compaction units separate from C&D material. A licensed waste collector should be employed by the contractor to remove general refuse from the site, separately from C&D material. Effective collection and storage methods (including enclosed and covered area) of site wastes would be required to prevent waste materials from being blown around by wind, wastewater discharge by flushing or leaching into the marine environment, or creating odour nuisance or pest and vermin problem.	Contractor	All relevant worksites	Implemented
Land Contamination	on Measures				
		For any excavation works conducted at Radar Station			
AEIAR-130/2009 S3.6.57	AEIAR 130/2009 EM&A Manual S4.6	As the risk due to dermal contact with groundwater by site workers is uncertain, it is recommended that personnel protective equipment (PPE) be used by site workers as a mitigation measure.	Contractor	All relevant worksites	Not Applicable
Landscape and Vis	sual Impact		1		1
New Distributor Ro	oads Serving the Pla	anned KTD			
		Construction Phase			
AEIAR-130/2009 S3.8.12	AEIAR 130/2009 EM&A Manual	All existing trees should be carefully protected during construction.	Contractor	All relevant worksites	Not Applicable
	S2.8	Trees unavoidably affected by the works should be transplanted where practical. Detailed transplanting proposal will be submitted to relevant government departments for approval in accordance with ETWBC 2/2004 and 3/2006. Final locations of transplanted trees should be agreed prior to commencement of the work.	Contractor	All relevant worksites	Not Applicable
		Control of night-time lighting.	Contractor	All relevant worksites	Not Applicable

Room 723 & 725, 7/F, Block B, Profit Industrial Building,

1-15 Kwai Fung Crescent, Kwai Fong, Hong Kong..



EIA Ref	EM&A Ref	Environmental Protection Measures / Mitigation Measures the		Location / Timing	Construction Phase Implementation Status
		Erection of decorative screen hoarding.	Contractor	All relevant worksites	Implemented
Trunk Road T2					
		Construction Phase			
AEIAR-174/2013 S9.9.1.1	AEIAR-174/2013 EM&A Manual S7.2.1.2	All works shall be carefully designed to minimize impacts on existing landscape resources and visually sensitive receivers. Existing trees within works area shall be retained and protected.	Contractor	All relevant worksites	Not Applicable
	37.2.1.2	Existing trees of good quality and condition that are unavoidably affected by the works should be transplanted.	Contractor	All relevant worksites	Not Applicable
		Large temporary stockpiles of excavated material shall be covered with unobtrusive sheeting to prevent dust and dirt spreading to adjacent landscape areas and vegetation, and to create a neat and tidy visual appearance.	Contractor	All relevant worksites	Partially Implemented
		Construction plant and building material shall be orderly and carefully stored in order to create a neat and tidy visual appearance.	Contractor	All relevant worksites	Implemented
		Erection of decorative screen hoarding should be designed to be compatible with the existing urban context.	Contractor	All relevant worksites	Implemented
		All lighting in construction site shall be carefully controlled to minimize light pollution and night-time glare to nearby residences and GIC user. The contractor shall consider other security measures, which shall minimize the visual impacts.	Contractor	All relevant worksites	Not Applicable
General Condition					
		The Permit Holder shall display conspicuously a copy of this Permit on the Project site(s) at all vehicular site entrances/exits or at a convenient location for public's information at all times. The Permit Holder shall ensure that the most updated information about the Permit, including any amended Permit, is displayed at such locations. If the Permit Holder surrenders a part or the whole of the Permit, the notice he sends to the Director shall also be displayed at the same	Contractor	All relevant worksites	Implemented

Room 723 & 725, 7/F, Block B,

Profit Industrial Building, 1-15 Kwai Fung Crescent, Kwai Fong, Hong Kong.. Tel : (852)-24508238 Fax : (852)-24508032 Email : mcl@fugro.com



EIA Ref	EM&A Ref	Environmental Protection Measures / Mitigation Measures	Who to implement the measure	Location / Timing	Construction Phase Implementation Status
		locations as the original Permit. The suspended, varied or cancelled Permit shall be removed from display at the Project site(s).			

Implementation status: Implemented / Partially Implemented / Not Implemented / Not Applicable

Room 723 & 725, 7/F, Block B,

Profit Industrial Building, 1-15 Kwai Fung Crescent, Kwai Fong, Hong Kong.. : (852)-24508238 : (852)-24508032 Tel Fax Email : mcl@fugro.com



Appendix K

Weather and Meteorological Conditions during Reporting Month

Room 723 & 725, 7/F, Block B, Profit Industrial Building, 1-15 Kwai Fung Crescent, Kwai Fong, Hong Kong.. : (852)-24508238 : (852)-24508032 : mcl@fugro.com Tel Fax Email



	Mean		Air Temperature)	Mean Relative	Total
Date	Pressure (hPa)	Maximum (deg. C)	Mean (deg. C)	Minimum (deg. C)	Humidity (%)	Rainfall (mm)
	-	-	March 2017		-	
01	1019.5	22.9	18.8	15.9	67	0.0
02	1019.2	23.9	19.4	17.2	45	0.0
03	1017.0	20.1	17.4	15.7	67	0.0
04	1014.1	21.8	18.7	16.8	73	0.0
05	1012.4	24.0	20.7	18.7	83	0.0
06	1013.7	23.5	20.3	17.9	80	Trace
07	1016.5	20.7	18.0	17.1	75	Trace
80	1017.5	17.3	16.3	15.0	86	2.8
09	1015.7	19.6	17.0	16.0	74	Trace
10	1012.5	19.2	17.8	16.4	90	Trace
11	1015.1	18.4	17.5	16.7	88	Trace
12	1014.3	19.5	18.4	17.0	90	1.0
13	1011.8	24.4	21.7	19.4	92	0.0
14	1015.8	22.0	19.1	16.8	94	8.5
15	1018.2	17.9	16.8	16.2	75	Trace
16	1016.4	19.0	17.8	16.8	78	Trace
17	1017.2	20.4	18.1	17.0	86	Trace
18	1017.8	20.1	18.9	17.4	90	0.3
19	1017.3	20.6	19.8	18.9	94	10.7
20	1015.1	27.1	21.9	18.6	86	Trace
21	1015.0	27.6	22.9	19.1	85	0.6
22	1014.1	19.7	18.8	17.6	88	0.9
23	1015.0	24.6	21.2	19.0	84	0.0
24	1016.3	22.4	20.8	18.9	83	Trace
25	1017.2	23.4	20.2	16.5	84	Trace
26	1022.0	16.9	15.8	13.8	76	1.0
27	1022.7	21.5	18.9	16.3	55	0.0
28	1019.2	24.9	20.6	18.1	70	0.0
29	1018.3	23.7	21.7	20.4	84	0.3
30	1017.3	23.1	21.9	21.0	89	Trace
31	1015.3	23.7	20.1	15.5	92	21.9

Source: Hong Kong Observatory – Hong Kong Observatory

Room 723 & 725, 7/F, Block B,

Profit Industrial Building, 1-15 Kwai Fung Crescent, Kwai Fong, : (852)-24508238 : (852)-24508032 Fax Hong Kong.. Email : mcl@fugro.com



Appendix L

Cumulative statistics on Environmental Complaints, Notifications of Summons and **Successful Prosecution**

Room 723 & 725, 7/F, Block B, Profit Industrial Building, 1-15 Kwai Fung Crescent, Kwai Fong, Hong Kong.. : (852)-24508238 : (852)-24508032 Tel Fax : mcl@fugro.com



Environmental Complaints Log

Complaint Log No.	Date of Notification	Received From and Received By	Nature of Complaint	Date of Investigation	Outcome	Date of Reply
1	15 December 2016	Andy Choy	Air	13 February 2017	Project- related	13 February 2017
2	21 February 2017	Andy Choy	Air	22 February 2017	Not Project- related	7 March 2017

Cumulative Statistics on Complaints

Environmental Parameters	Cumulative No. Brought Forward	No. of Complaints This Month	Cumulative Project- to-Date
Air	2	0	2
Noise	0	0	0
Water	0	0	0
Waste	0	0	0
Total	0	0	0

Cumulative Statistics on Notification of Summons and Successful Prosecutions

Environmental Parameters	Cumulative No. Brought Forward	No. of Notification of Summons and Prosecutions This Month	Cumulative Project- to-Date
Air	0	0	0
Noise	0	0	0
Water	0	0	0
Waste	0	0	0
Total	0	0	0

Room 723 & 725, 7/F, Block B,

Profit Industrial Building, 1-15 Kwai Fung Crescent, Kwai Fong, Hong Kong.. : (852)-24508238 : (852)-24508032 Fax Email : mcl@fugro.com



Appendix M

Summary of Site Audit in the Reporting Month

Room 723 & 725, 7/F, Block B, Profit Industrial Building, 1-15 Kwai Fung Crescent, Kwai Fong, Hong Kong.. : (852)-24508238 : (852)-24508032 : mcl@fugro.com Tel Fax Email



Summary of Site Audit in the Reporting Month

Parameters	Date	Observations and Recommendations	Follow-up
A. O. III	30 March 2017	Open stockpile shall be covered with impermeable sheeting to prevent dust emission. (Zone 3)	The item was rectified by the Contractor and inspected on 6 April 2017.
Air Quality	2 March 2017	Main haul road shall be kept clear of muddy or dusty materials or sprayed with water regularly. (Zone 1)	The item was rectified by the Contractor and inspected on 9 March 2017.
Noise	30 March 2017	The door of the air compressor shall be closed to reduce noise emission. (Zone 3)	The item was rectified by the Contractor and inspected on 6 April 2017.
Water Quality		NA	
Chemical and	23 March 2017	The skip containing general refuse should be stored properly. (Zone 1)	The item was rectified by the Contractor and inspected on 30 March 2017.
Waste Management	30 March 2017	The empty fuel bottle shall be handled properly (Zone 3).	The item was rectified by the Contractor and inspected on 6 April 2017.
Land Contamination		NA	
Landscape and Visual Impact	30 March 2017	Open stockpiles shall be covered by unobtrusive sheeting to prevent dust and dirt spreading to adjacent landscape areas and vegetation, and to create a neat and tidy visual appearance. (Zone 3)	The item was rectified by the Contractor and inspected on 6 April 2017.
General	2 March 2017	Proper wheel washing facilities in every vehicle exit point shall be provided or otherwise to ensure no vehicle would exit. (Zone 3)	The item was rectified by the Contractor and inspected on 9 March 2017.
Condition	9 March 2017	Contractor was reminded to prevent flooding occurred at the sink. (Zone 4)	The item was rectified by the Contractor and inspected on 15 March 2017.

Room 723 & 725, 7/F, Block B,

Profit Industrial Building, Tel : (852)-24508238
1-15 Kwai Fung Crescent, Kwai Fong, Fax : (852)-24508032
Hong Kong.. Fax : mci@fugro.com



Appendix N

Outstanding Issues and Deficiencies

Room 723 & 725, 7/F, Block B, Profit Industrial Building, 1-15 Kwai Fung Crescent, Kwai Fong, Hong Kong.. : (852)-24508238 : (852)-24508032 : mcl@fugro.com Tel Fax Email



Summary of Outstanding Issues and Deficiencies in the Reporting Month

Parameters	ding Issues and Deficiencies Outstanding Issues	Deficiencies
Air Quality	NA	
Noise	NA	
Water Quality	NA	
Chemical and Waste Management	NA	Any items of deficiencies can be referred to Appendix M .
Land Contamination	NA	
Landscape and Visual Impact	NA	
General Condition	NA	
Others	NA	