

Agreement No. CE 30/2018 (EP) Environmental Team for Kai Tak Sports Park – Design and Construction

Monthly EM&A Report for December 2019

January 2020

Home Affairs Bureau 1/F, Block A, Kai Tak Sports Park Site Office, Muk Tai Street, Kai Tak, Kowloon

Agreement No. CE 30/2018 (EP) Environmental Team for Kai Tak Sports Park – Design and Construction

Monthly EM&A Report for December 2019

January 2020





Environmental Permit No. EP-544/2017

Kai Tak Sports Park - Investigation

Independent Environmental Checker Verification

Reference Document/Plan

Document/Plan to be Certified/ Verified: Monthly EM&A Report No. 9 (December 2019)

Date of Report: January 2020

Date received by IEC: 13 January 2020

Reference EP Condition

Environmental Permit Condition: 3.4

Three hard copies and one electronic copy of the monthly EM&A Report shall be submitted to the Director within 10 working days after the end of each reporting month. The monthly EM&A Reports shall include a summary of all non-compliance with the recommendations in the approved EIA Report (Register No. AEIAR-204/2017) or this Permit. The submissions shall be certified by the ET Leader and verified by the IEC as complying with the requirements as set out in the EM&A Manual before submission to the Director. Additional copies of submission shall be provided upon request by the Director.

IEC Verification

I hereby verify that the above referenced document/plan complies with the above referenced condition of EP-544/2017.

Ms Mandy To

Mondy 20.

Date: 13 January 2020

Independent Environmental Checker

Our ref: 0500384_IEC Verification Cert_KTSP_Monthly EM&A Rpt No.9.docx





Environmental Permit No. EP-544/2017

Kai Tak Sports Park - Investigation

Environmental Team Leader Certification

Reference Document /Plan

Document/Plan to be Certified: Monthly EM&A Report for Dec 2019

Date of Report: January 2020

Date received by ETL: 13 January 2020

Reference EP Condition

Environmental Permit Condition: 3.4

Three hard copies and one electronic copy of the monthly EM&A Report shall be submitted to the Director within 10 working days after the end of each reporting month. The monthly EM&A Reports shall include a summary of all non-compliance with the recommendations in the approved EIA Report (Register No. AEIAR–204/2017) or this Permit. The submissions shall be certified by the ET Leader and verified by the IEC as complying with the requirements as set out in the EM&A Manual before submission to the Director. Additional copies of submission shall be provided upon request by the Director.

ETL Certification

I hereby certify that the above reference document complies with the above referenced condition of EP-544/2017.

Mr Sunny Chan

Sumy Chan

Environmental Team Leader Date: 14 January 2020

Contents

Exe	ecutive	e summary	1
1	Intro	oduction	3
	1.1	Background	3
	1.2	Project Organisation	3
	1.3	Works Area and Construction Programme	4
	1.4	Construction Works undertaken during the Reporting Period	4
2	Air (Quality Monitoring	5
	2.1	Introduction	5
	2.2	Monitoring Parameters, Frequency and Duration	5
	2.3	Monitoring Locations	5
	2.4	Monitoring Action and Limit Levels	5
	2.5	Monitoring Schedule for the Reporting Period	6
	2.6	Monitoring Equipment	6
	2.7	Monitoring Methodology	6
	2.8	Monitoring Results	7
	2.9	Wind Data	7
3	Nois	se Monitoring	8
	3.1	Introduction	8
	3.2	Monitoring Parameters, Frequency and Duration	8
	3.3	Monitoring Locations	8
	3.4	Action and Limit Levels	9
	3.5	Monitoring Schedule for the Reporting Period	9
	3.6	Monitoring Equipment	9
	3.7	Monitoring Methodology	9
	3.8	Monitoring Results	10
4	Env	ironmental Site and Audit	11
	4.1	Site Inspection	11
	4.2	Advice on the Solid and Liquid Waste Management Status	12
	4.3	Environmental Licenses and Permits	12
	4.4	Implementation Status of Environmental Mitigation Measures	12
	4.5	Summary of Exceedance of the Environmental Quality Performance Limit	12
	4.6	Summary of Complaints, Notification of Summons and Successful Prosecution	12
5	Futu	ıre Key Issues	14
	5.1	Construction Programme for the Coming Months	14

	5.2	Environmental Site Inspection and Monitoring Schedule for the Next Reporting Period	14
6	Conc	lusions	15
	6.1	Conclusions	15
Figu	<u>res</u>		
Figure	e 2.1: L	ocation of Air Quality Monitoring Stations	
Figure	e 3.1: L	ocation of Noise Monitoring Stations	
Appe	endice	es s	
Appe	ndix A.	Project Organization for Environmental Works	
	ndix B.		
		Construction Programme	
		Event and Action Plan	
		Environmental Site Inspection and Monitoring Schedule	
		Calibration Certificates	
	ndix G.	<u> </u>	
Appe	ndix H.		
Appe	ndix I.	Waste Flow Table	
Appe	ndix J.	Environmental Licences and Permits	
Appe	ndix K.	Environmental Mitigation Measures Implementation Status	
<u>Appe</u>	ndix L.	Statistics on Environmental Complaints, Notification of Summons and Successful Prosecutions	
Tabl	es		
Table	1.1: C	ontact Information of Key Personnel	4
Table	2.1: Ai	r Quality Monitoring Parameters, Frequency and Duration	5
Table	2.2: C	onstruction Dust Monitoring Locations	5
Table	2.3: A	ction and Limit Levels for 1-hour TSP	6
Table	2.4: 1-	hour TSP Monitoring Equipment	6
Table	2.5: St	ummary of 1-hour TSP Monitoring Results During the Reporting Period	7
Table	3.1: N	oise Monitoring Parameters, Frequency and Duration	8
Table	3.2: C	onstruction Noise Monitoring Locations	8
Table	3.3: A	ction and Limit Level for Construction Noise	9
Table	3.4: N	oise Monitoring Equipment	9
Table	3.5: S	ummary of Construction Noise Monitoring Results During the Reporting Period	10
Table	4.1: S	ummary of Site Inspections and Recommendations	11
Table	5.1: C	onstruction Activities for the Next Reporting Period	14
Table Table	D.2: E	vent and Action Plan for Construction Air Quality (Action Level) vent and Action Plan for Construction Air Quality (Limit Level) vent and Action Plan for Construction Noise ite Inspection and Monitoring Schedule for December 2019	

Mott MacDonald | Agreement No. CE 30/2018 (EP) Environmental Team for Kai Tak Sports Park – Design and Construction Monthly EM&A Report for December 2019

Table E.2: Tentative Site Inspection and Monitoring Schedule for January 2020

Table J.1: Summary of Environmental Licences and Permits Status

Table L.1: Statistics on Environmental Complaints, Notifications of Summons and Successful

Prosecutions

Executive summary

The Project – hereby meaning the Designated Project (Items O.6 and O.7 Part I, Schedule 2 of the Environmental Impact Assessment Ordinance (EIAO)), comprising the "Kai Tak Sports Park" (KTSP) project and the Hotel and Office (H/O) Development of NKIL 6607 adjoining the KTSP – is located in the Kai Tak Development (KTD) area in Kowloon.

An EIA Report for the Project (Register No. AEIAR-204/2017) was approved by the Environmental Protection Department (EPD) on 6 January 2017. The current Environmental Permit (EP) for the Project, namely No. EP-544/2017, was issued on 8 September 2017. These documents are available through the EIA Ordinance Register. The Project construction works commenced on 8 April 2019.

In February 2019, Mott MacDonald Hong Kong Limited was appointed by the Home Affairs Bureau (HAB) as the Environmental Team (ET) to implement the Environmental Monitoring & Audit (EM&A) programme for the construction phase and first year of operation of the Project in accordance with the approved EM&A Manual.

This is the 9th Monthly EM&A Report for the construction phase of the Project which summaries findings of the EM&A programme during the reporting period from 1 to 31 December 2019.

Key Construction Works in the Reporting Period

A summary of construction activities undertaken during the reporting period is presented below:

- Ground investigation works;
- Piling works (Percussive piling, Socket H piling and Bored piling);
- Setting up of temporary site office;
- Setting up of temporary site canteen;
- Mobilization; and
- Concreting and excavation

Environmental Monitoring and Audit Progress

The monthly EM&A programme was undertaken by ET in accordance with the approved EM&A Manual. A summary of the monitoring activities during the reporting period is presented below:

Activity	Monitoring Locations	Date
Air Quality Monitoring (1-hour TSP)	AMS1, AMS2	4, 10, 16, 21, 27 December 2019
Noise Monitoring (L _{eq (30 min)})	NMS1, NMS2	4, 10, 16, 27 December 2019
Weekly environmental site inspections	-	4, 11, 19, 24, 31 December 2019
Landscape and visual site inspections	-	11, 24 December 2019

Breaches of Action and Limit Levels

Air Quality

There was no breach of Action or Limit Levels for Air Quality (1-hr TSP) during the reporting month.

Noise

There was no breach of Action or Limit Levels for noise level during the reporting month.

Complaint Log

There were no complaints received during the reporting month.

Notifications of Summons and Successful Prosecutions

There were no notifications of summons or prosecutions received during this reporting period.

Reporting Changes

There was no reporting change during the reporting period.

Future Key Issues

The future key issues to be undertaken in the upcoming month are:

- Ground investigation works;
- Piling works (Percussive piling, Socket H piling and Bored piling);
- Setting up of temporary site canteen;
- Mobilization; and
- Concreting and excavation.

1 Introduction

1.1 Background

The Project – hereby meaning the Designated Project (Items O.6 and O.7 Part I, Schedule 2 of the Environmental Impact Assessment Ordinance (EIAO)), comprising the "Kai Tak Sports Park" (KTSP) project and the Hotel and Office (H/O) Development of NKIL 6607 adjoining the KTSP – is located in the Kai Tak Development (KTD) area in Kowloon.

The key construction works of the Project include:

(i) KTSP project

- a. a multi-purpose Main Stadium with a spectator capacity of around 50,000;
- b. a Public Sports Ground, with a spectator capacity of around 5,000;
- c. an Indoor Sports Centre with a multi-purpose main arena with a seating capacity of up to 10,000 and an ancillary sports hall with a seating capacity of 500;
- d. retail and dining outlets with a gross floor area (GFA) of about 57,000 square metres (m²), a bowling centre with 40 lanes and a health and wellness centre with about 2,500 m² GFA;
- e. more than 8 hectares of public open space including landscaped deck structures across Shing Kai Road, passive amenities and park features, outdoor ball courts; and
- f. ancillary facilities such as car parks, toilets, changing rooms, etc.

(ii) H/O Development

- g. an office development;
- h. a 300-room hotel with a GFA of about 16,000 m²; and
- i. ancillary facilities such as retails, car parks, etc.

In February 2019, Mott MacDonald Hong Kong Limited (MMHK) was commissioned by the Home Affairs Bureau (HAB) under Agreement No. CE 30/2018 (EP) to undertake the Environmental Team (ET) services for carrying out the Environmental Monitoring & Audit (EM&A) programme during the construction phase and first year of operation of the Project in accordance with the approved Environmental Impact Assessment (EIA) Report (Register No.: AEIAR-204/2017), EM&A Manual (including any subsequent amendments) and EP (including any subsequent variations of it and/or any further environmental permit issued under the EIAO). The current EP (No. EP-544/2017) was issued by EPD on 8 September 2017.

This is the 9th Monthly EM&A Report summarising the key findings of the construction phase EM&A programme from 1 to 31 December 2019 (the "reporting period") and is submitted to fulfil Condition 3.4 of the EP.

1.2 Project Organisation

The organisation chart and lines of communication with respect to the on-site environmental management structure of the key personnel are shown in **Appendix A**. The key personnel contact names and numbers are summarized in **Table 1.1**.

Table 1.1: Contact Information of Key Personnel

Party	Position	Name	Telephone	Fax
Project Proponent (Home Affairs Bureau)	Project Director (Sports Park)	Victor Tai	3586 3403	3586 0591
Supervising Officer's Representative (Home Affairs Bureau)	Senior Engineer	Keith Man	3586 3149	3586 0591
Environmental Team (Mott MacDonald Hong Kong Limited)	Environmental Team Leader	Sunny Chan	2828 5962	2827 1823
	Deputy Environmental Team Leader	Arthur Lo	2828 5994	2827 1823
Independent Environmental Checker (ERM Hong Kong Limited)	Independent Environmental Checker	Mandy To	2271 3000	2723 5660
Contracted Party (Kai Tak Sports Park Limited)	Senior Project Manager	Michael Wong	3552 5003	2845 9295
	Senior Environmental Engineer	Hiko Law	3552 5013	3552 5099
24-hour Community Liaison Hotline	-	-	5587 6112	-

1.3 Works Area and Construction Programme

The construction works commenced on 8 April 2019. The works area of the Project is shown in **Appendix B**. The Construction Works Programme of the Project is provided in **Appendix C**.

1.4 Construction Works undertaken during the Reporting Period

A summary of construction activities undertaken during this reporting period is presented below:

- Ground investigation works;
- Piling works (Percussive piling, Socket H piling and Bored piling);
- Setting up of temporary site office;
- Setting up of temporary site canteen;
- Mobilization; and
- Concreting and excavation

2 Air Quality Monitoring

2.1 Introduction

In accordance with the EM&A Manual of the Project, baseline 1-hour Total Suspended Particulates (TSP) levels at air quality monitoring stations AMS1 and AMS2 were established. Impact 1-hour TSP monitoring was conducted for at least three times every 6 days.

2.2 Monitoring Parameters, Frequency and Duration

Table 2.1 summarises the monitoring parameters, frequency and duration of impact noise monitoring.

Table 2.1: Air Quality Monitoring Parameters, Frequency and Duration

Parameter	Frequency and Duration
1-hour TSP	3 times every six-days

2.3 Monitoring Locations

According to the EM&A Manual, a total of five air quality monitoring stations are identified for impact monitoring. Of these, three air sensitive receivers are planned residential use and were not available for baseline monitoring; the same three are also currently not available for impact monitoring.

Table 2.2 describes the impact air quality monitoring stations and <u>Figure 2.1</u> shows their locations.

Table 2.2: Construction Dust Monitoring Locations

Monitoring Station	Location	Status
AMS1	Hong Kong Society for the Blind Workshop, Roof Floor	Existing Air Sensitive Receiver
AMS2	Sky Tower, Podium of Tower 7	Existing Air Sensitive Receiver
AMS3	Kai Tak Area 2B Site 4 (2B4) (residential use)	Planned Air Sensitive Receiver
AMS4	Kai Tak Area 1K Site 3 (1K3) (residential use)	Planned Air Sensitive Receiver
AMS5	Kai Tak Area 1L Site 3 (1L3) (residential use)	Planned Air Sensitive Receiver

During the reporting period, monitoring locations AMS1 and AMS2 were set up at the proposed locations for impact monitoring.

Permission on setting up and carrying out impact monitoring works at AMS3, AMS4 and AMS5 will be sought once each respective development is completed and occupied.

2.4 Monitoring Action and Limit Levels

The Action and Limit Levels for 1-hr TSP are provided in Table 2.3.

Table 2.3: Action and Limit Levels for 1-hour TSP

Monitoring Station	Action Level, µg/m³	Limit Level, µg/m³	
AMS1 – Hong Kong Society for the Blind Workshop, Roof Floor	283	500	
AMS2 – Sky Tower, Podium of Tower 7	280	500	
AMS3 - Kai Tak Area 2B Site 4 (2B4) (residential use)	287*	500	
AMS4 - Kai Tak Area 1K Site 3 (1K3) (residential use)	287*	500	
AMS5 - Kai Tak Area 1L Site 3 (1L3) (residential use)	287*	500	

^{*}Remarks: the Action Level for AMS3, AMS4 and AMS5 were derived from an alternative monitoring station AMS3-4-5 during the baseline monitoring.

The event and action plan is provided in **Appendix D**.

If exceedance(s) at these stations is/are recorded by the ET of the Project, it will carry out an investigation and findings will be reported in the monthly EM&A Report.

2.5 Monitoring Schedule for the Reporting Period

The schedule for air quality monitoring at AMS1 and AMS2 in the reporting period is presented in **Appendix E**.

2.6 Monitoring Equipment

Portable direct reading dust meters were used to carry out the 1-hour TSP monitoring. The brand(s) and model(s) of the equipment used for air quality monitoring stations AMS1 and AMS2 under this Project are given in **Table 2.4**.

Table 2.4: 1-hour TSP Monitoring Equipment

Equipment	Brand	Model No.
Portable direct reading dust meter	Sibata Digital Dust Monitor	LD-3B (S/N: 276019 & 456668)

2.7 Monitoring Methodology

Field Monitoring

The measuring procedures of the 1-hour TSP dust meter are in accordance with the Manufacturer's Instruction Manual as follows:

- Turn the power on.
- Close the air collecting opening cover.
- Push the "TIME SETTING" switch to [BG].
- Push "START/STOP" switch to perform background measurement for 6 seconds.
- Turn the knob at SENSI ADJ position to insert the light scattering plate.
- Leave the equipment for 1 minute upon "SPAN CHECK" is indicated in the display.
- Push "START/STOP" switch to perform automatic sensitivity adjustment. This measurement takes 1 minute.
- Pull out the knob and return it to MEASURE position.
- Setting time period of 1 hour for the 1-hour TSP measurement.

- Push "START/STOP" to start the 1-hour TSP measurement.
- Regular checking of the time period setting to ensure monitoring time of 1 hour.

Maintenance and Calibration

- The 1-hour dust meter would be checked at 3-month intervals and calibrated at 1-year intervals throughout all stages of the air quality monitoring.
- Calibration records for direct dust meters are given in Appendix F.

2.8 Monitoring Results

The monitoring results for 1-hour TSP at AMS1 and AMS2 are summarized in **Table 2.5**. Detailed impact air quality monitoring results are presented in **Appendix G**.

Table 2.5: Summary of 1-hour TSP Monitoring Results During the Reporting Period

Monitoring Station	Average, μg/m³	Min, μg/m³	Max, μg/m³	Action Level, μg/m³	Limit Level, μg/m³
AMS1	53	29	84	283	500
AMS2	53	26	82	280	500

There was no Action and Limit Level exceedance of 1-hr TSP level recorded at station AMS1 and AMS2 by the ET during the reporting period.

2.9 Wind Data

Wind data at Kai Tak automatic weather station collected from the Hong Kong Observatory (HKO) were used for the air quality monitoring and they are shown in **Appendix H**. It is considered that the wind data obtained at the existing Kai Tak wind station are representative of the Project area and could be used for undertaking the construction phase baseline and impact air quality monitoring programme for the Project.

The proposed use of the existing wind data from Kai Tak automatic weather station collected from HKO for wind data collection instead of setting up wind monitoring equipment near the monitoring stations was proposed by ET and agreed by IEC in accordance with the requirements as stated in Section 3.4.7 of the EM&A Manual of the Project.

3 Noise Monitoring

3.1 Introduction

In accordance with the EM&A Manual, impact noise monitoring was conducted at least once per week for each noise monitoring location during the construction phase of the Project.

3.2 Monitoring Parameters, Frequency and Duration

Table 3.1 summarises the monitoring parameters, frequency and duration of impact noise monitoring.

Table 3.1: Noise Monitoring Parameters, Frequency and Duration

Parameter	Frequency and Duration
30-minutes measurement at each monitoring station between 0700 and 1900 on normal weekdays (Monday to Saturday).	At least once per week
L_{eq} , L_{10} and L_{90} would be recorded.	

3.3 Monitoring Locations

According to the approved EM&A Manual, a total of seven noise monitoring stations were identified for the impact monitoring locations. Of these, five noise sensitive receivers are planned residential use (NMS1A, NMS2A, NMS3, NMS4 and NMS5) and were not available for baseline monitoring; the same five are also currently not available for impact monitoring.

Table 3.2 describes the details of the monitoring stations and <u>Figure 3.1</u> shows the locations of noise monitoring stations.

Table 3.2: Construction Noise Monitoring Locations

Monitoring Station	Location Description	Status
NMS1	Hong Kong Society for the Blind	Existing Noise Sensitive
	Workshop, Roof Floor	Receiver
NMS2	Sky Tower, Podium of Tower 7	Existing Noise Sensitive
	·	Receiver
NMS1A	Sung Wong Toi Road Public	Planned Noise Sensitive
	Housing Site	Receiver
NMS2A	Sung Wong Toi Road CDA Site	Planned Noise Sensitive
	(mixed use)	Receiver
NMS3	Kai Tak Area 2B Site 4 (2B4)	Planned Noise Sensitive
	(residential use)	Receiver
NMS4	Kai Tak Area 1K Site 3 (1K3)	Planned Noise Sensitive
	(residential use)	Receiver
NMS5	Kai Tak Area 1L Site 3 (1L3)	Planned Noise Sensitive
	(residential use)	Receiver

During the reporting period, monitoring locations NMS1 and NMS2 were set up at the proposed locations for impact monitoring.

Since NMS1A & NMS2A are planned (i.e. not existing) noise sensitive receivers, noise monitoring should be carried out initially at NMS1 and NMS2 respectively before the population intake of the planned developments. Once the planned developments are completed and occupied, NMS1A shall replace NMS1, while NMS2A shall replace NMS2. It is proposed that

the baseline noise level and Limit Level at NMS1A and NMS2A will be the same as those derived from the baseline monitoring data recorded at NMS1 and NMS2 respectively.

Permission on setting up and carrying out impact monitoring works at NMS3, NMS4 and NMS5 will be sought once each respective development is completed and occupied.

3.4 Action and Limit Levels

The Action and Limit Levels for construction noise are defined in **Table 3.3**.

Table 3.3: Action and Limit Level for Construction Noise

Monitoring Station	Time Period	Action Level	Limit Level
NMS1 NMS2	0700 – 1900 hours on normal weekdays	When one documented complaint is received	75 dB(A)

The event and action plan is provided in **Appendix D**.

If exceedance(s) at these stations is/are recorded by the ET of the Project, it will carry out an investigation and findings will be reported in the monthly EM&A Report.

3.5 Monitoring Schedule for the Reporting Period

The schedule for noise monitoring in the reporting period is presented in **Appendix E**.

3.6 Monitoring Equipment

Noise monitoring was performed using sound level meters at each designed monitoring station. The sound level meters deployed comply with the International Electrotechnical Commission Publications (IEC) 651:1979 (Type 1) and 804:1985 (Type 1) specifications. Acoustic calibrator was deployed to check the sound level meters at a known sound pressure level. Brand and model of the equipment used for noise monitoring under this Project is given in **Table 3.4**.

Table 3.4: Noise Monitoring Equipment

Equipment	Brand	Model No.
Integrated Sound Level Meter	Rion	NL-52 (serial no. 00175561)
Acoustic Calibrator	LARSON DAVIS	CAL200 (S/N 11333)

3.7 Monitoring Methodology

- Façade and Free Field measurements were made at the monitoring locations.
- For Façade measurement, the microphone hear of the head level meter was positioned 1m exterior of the noise sensitive façade and lowered sufficiently so that the building's external wall acts as a reflecting surface.
- For free field, the microphone of the Sound Level Meter was set at least 1.2 m above the ground.
- A correction of +3dB(A) was made for free field measurement.
- The battery condition was checked to ensure the correct functioning of the meter.
- Parameters such as frequency weighting, the time weighting and the measurement time were set as follows:
 - frequency weighting: A
 - time weighting: Fast

- time measurement: 30-minute intervals (between 0700-1900 on normal weekdays)
- Prior to and after each noise measurement, the meter was calibrated using a Calibrator for 94 dB at 1 kHz. If the difference in the calibration level before and after measurement was more than 1 dB, the measurement would be considered invalid and repeated after the recalibration or repair of the equipment.
- During the monitoring period, the L_{eq}, L₁₀ and L₉₀ were recorded. In addition, any site observations and noise sources were recorded on a standard record sheet.
- Noise measurements were not made in presence of fog, rain, wind with a steady speed exceeding 5m/s or wind with gusts exceeding 10m/s.

Maintenance and Calibration

- The microphone head of the sound level meter and calibrator is cleaned with soft cloth at quarterly intervals.
- The sound level meter and calibrator are sent to the supplier or HOKLAS laboratory to check and calibrate at yearly intervals.
- Calibration records are shown in Appendix F.

3.8 Monitoring Results

The monitoring results for construction noise are summarized in **Table 3.5**. Detailed impact noise monitoring results and relevant graphical plots are presented in **Appendix G**.

Table 3.5: Summary of Construction Noise Monitoring Results During the Reporting Period

		vicasureu Noise Le	Ver Leq (30 mins), GD(F	~)
Monitoring Station	Average	Min	Max	Limit Level
NMS1	69	68	70	75
NMS2	68	67	70	75

Moscured Noise Level L. (as . . . dR(A)

No noise exceedances were recorded at stations NMS1 and NMS2 by ET during the reporting period.

4 Environmental Site and Audit

4.1 Site Inspection

Site inspections were carried out by ET on a weekly basis to monitor the implementation of proper environmental pollution control mitigation measures for the Project. Key observations were recorded in the site inspection checklist and passed to the Contracted Party together with the appropriate recommended mitigation measures where necessary. During the reporting period, site inspections were carried out on 4, 11, 19, 24, 31 December 2019. Joint IEC site inspections were carried out on 11 and 19 December 2019.

Bi-weekly landscape and visual site audit was carried out on 11 and 24 December 2019. The landscape and visual audit have been audited by Registered Landscape Architect (RLA). No major observations of landscape and visual impact were identified. The result findings were summarised in **Appendix K.**

Key observations during the site inspections are described in **Table 4.1**.

Table 4.1: Summary of Site Inspections and Recommendations

Inspection Date	Key Observations	Recommendations / Actions	Close-Out Date / Status
4 December 2019	NRMM label with faded colour was observed on a generator at southern site area.	The Contractor was reminded to display a new NRMM label for the generator	11 December 2019
11 December 2019	Accumulation of stockpile without covering was observed at southern site area.	The Contractor was reminded to provide covering for the stockpile.	19 December 2019
11 December 2019	Some generators without NRMM label / with faded colour NRMM label was observed at southern site area.	The Contractor was reminded to provide new NRMM for the generators	19 December 2019
11 December 2019	A drip tray without plugging was observed at southern site area.	The Contractor was reminded to provide plugging for the drip tray.	19 December 2019
19 December 2019	Rubbish bin without cover was observed at northern site area.	The contractor was reminded to provide cover for the rubbish bin.	24 December 2019
19 December 2019	Chemical waste storage area with faded colour was observed at southern site area.	The contractor was reminded to provide clear colour for the indication of chemical waste storage area.	24 December 2019
19 December 2019	Drainage without sand bags near site exit at northern gate was observed	The contractor was reminded to provide sand bags for the drainage gully.	24 December 2019
24 December 2019	Oil/chemical containers near wastewater treatment plant N2 were observed without drip trays.	The Contractor should ensure provision of secondary containment for all oil/chemical containers on site.	31 December 2019
31 December 2019	Accumulation of site runoff was observed at	The contractor was reminded to provide sufficient pumping to	8 January 2020

Inspection Date	Key Observations	Recommendations / Actions	Close-Out Date / Status
	drainage channel near northern site Zone 5 area	prevent accumulation of site runoff at drainage channel.	
31 December 2019	A generator with worn NRMM label was observed near southern site area.	The contractor was reminded to display new NRMM label for the generator.	8 January 2020
31 December 2019	Accumulation of bubble was observed at the effluent tank near waste water treatment plant No. 2 at southern site area.	The contractor was reminded to clear the effluent tank to ensure proper usage of effluent tank.	8 January 2020

4.2 Advice on the Solid and Liquid Waste Management Status

The Contracted Party was registered as a chemical waste producer for the Project. Sufficient numbers of receptacles were available for general refuse collection and sorting.

The monthly summary of waste flow table is detailed in **Appendix I**.

The Contracted Party was reminded that chemical waste containers should be properly treated and stored temporarily in designated chemical waste storage area on site in accordance with the Code of Practice on the Packing, Labelling and Storage of Chemical Waste.

4.3 Environmental Licenses and Permits

The valid environmental licenses and permits for the Project during the reporting period are summarized in **Appendix J**.

4.4 Implementation Status of Environmental Mitigation Measures

In response to the site audit findings, the Contracted Party carried out corrective actions.

A summary of the environmental mitigation measures implementation status is presented in **Appendix K**. Most of the necessary mitigation measures were implemented properly.

4.5 Summary of Exceedance of the Environmental Quality Performance Limit

Air Quality

No Action and Limit Level exceedances of 1-hour TSP level was recorded at AMS1 and AMS2 during the reporting period.

Noise

No Action and Limit Level exceedances of noise level was recorded at NMS1 and NMS2 during the reporting period.

4.6 Summary of Complaints, Notification of Summons and Successful Prosecution

Complaints

There was no complaint received during the reporting month:

Notification of Summons and Successful Prosecution

No notification of summons or prosecutions was received during the reporting period.

Statistics on notifications of summons and successful prosecutions are summarized in ${\bf \underline{Appendix}\; \underline{L}}.$

5 Future Key Issues

5.1 Construction Programme for the Coming Months

As informed by the Contracted Party, the major construction activities for the next reporting period (January 2020) are summarized in **Table 5.1**.

Table 5.1: Construction Activities for the Next Reporting Period

Site Area	Description of Activities		
Kai Tak Sports Park	 Ground investigation works; 		
	 Piling works (Percussive piling, Socket H piling and Bored piling); 		
	 Setting up of temporary site canteen; 		
	 Mobilization; and 		
	 Concreting and excavation. 		

5.2 Environmental Site Inspection and Monitoring Schedule for the Next Reporting Period

The tentative schedule for weekly site inspection and monitoring for air quality and noise for the next reporting period is provided in **Appendix E**.

6 Conclusions

6.1 Conclusions

General

The construction works for the Project commenced on 8 April 2019.

The ET of the Project has implemented the air quality and noise environmental impact monitoring under the construction phase EM&A programme during the reporting period.

Breaches of Action and Limit Levels

Air Quality

No Action and Limit Level exceedances of 1-hour TSP level was recorded at AMS1 and AMS2 during the reporting period.

Noise

No Action and Limit Level exceedances of noise level was recorded at NMS1 and NMS2 during the reporting period.

Environmental Site Inspections

Environmental site inspections were carried out five times during the reporting period. Recommendations on remedial actions were given to the Contracted Party for the deficiencies identified during the site inspections.

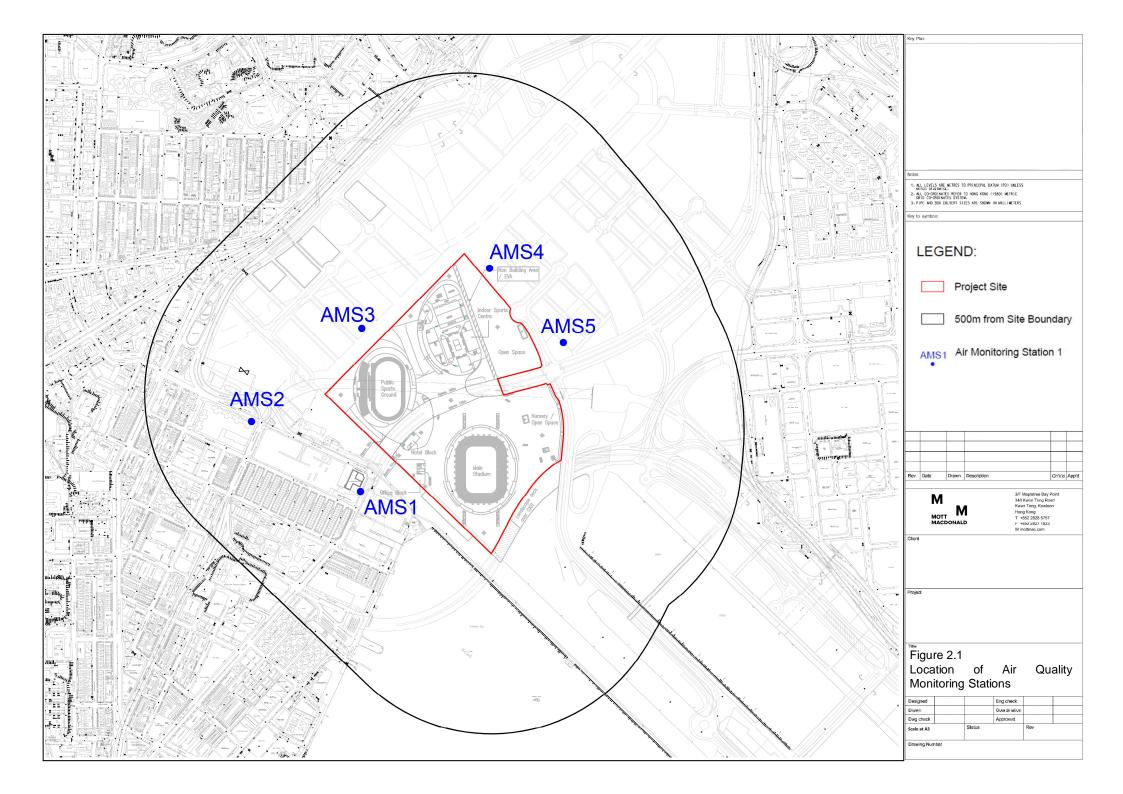
Complaints

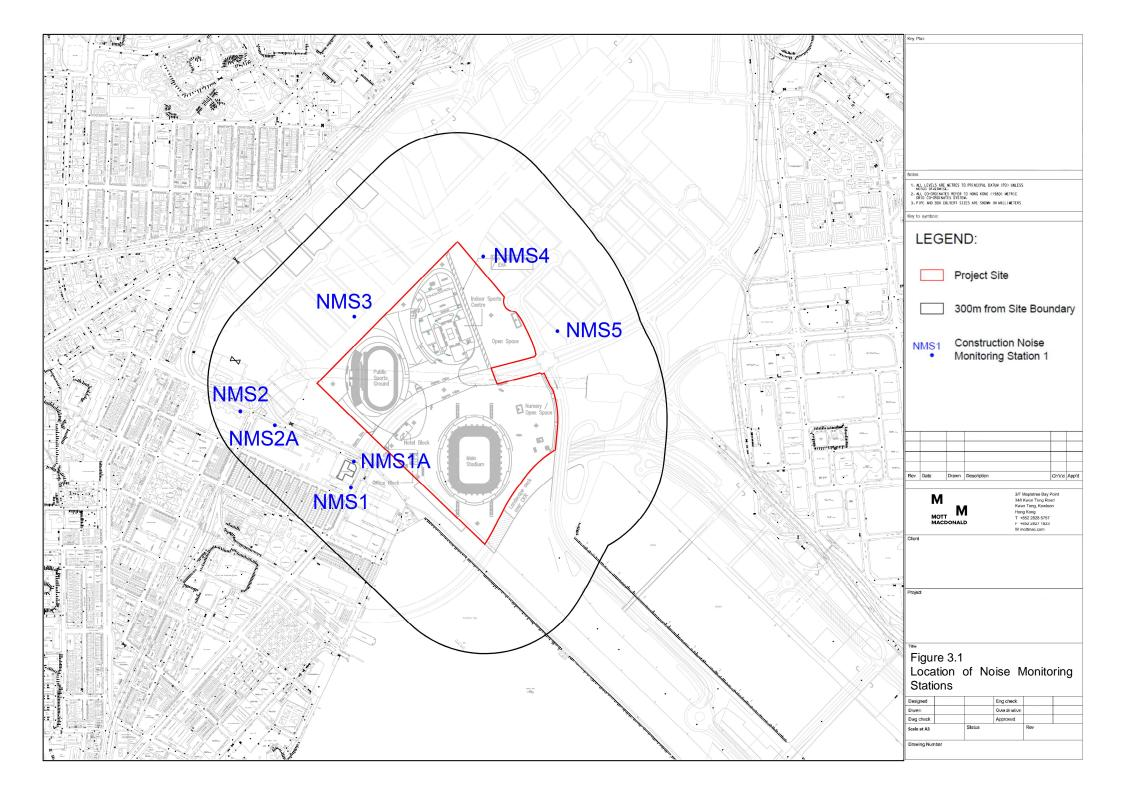
There were no complaints received in relation to the environmental impact during the reporting period.

Notifications of Summons and Successful Prosecutions

There were no notifications of summons or prosecutions received during the reporting period.

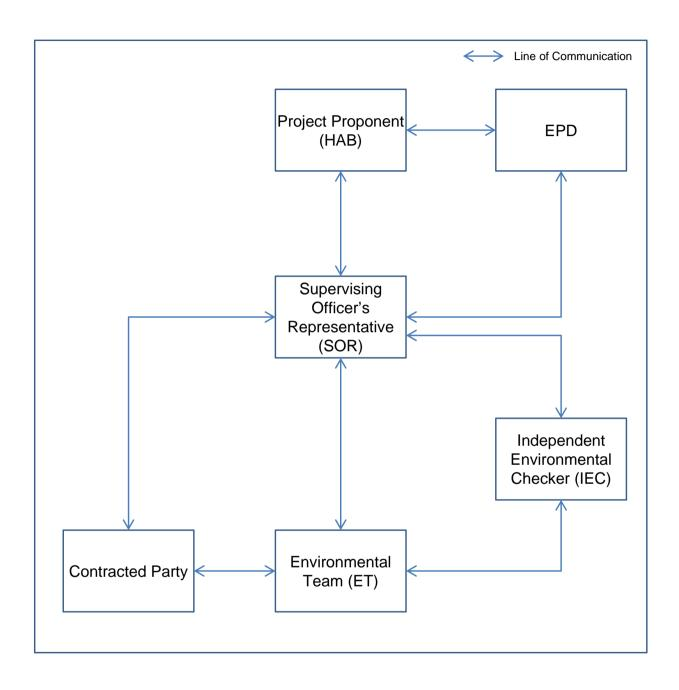
Figures



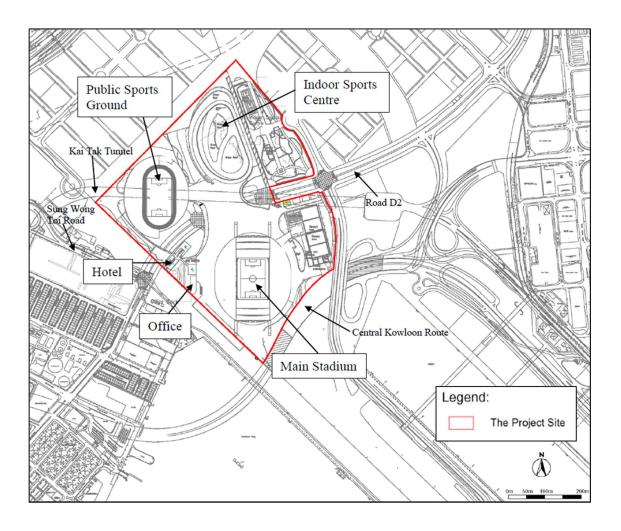


Appendix A. Project Organization for Environmental Works

Project Organisation for Environmental Works



Appendix B. Location of Works Areas



Appendix C. Construction Programme

Construction Programme (Dec 2019 to Mar 2020)

		140	a u	2019	100	440		19	440	2020	100	an-
Construction Activities	Jul	Aug	Sep	Oct	Nov	Dec	Jan	Feb	Mar	Apr	May	Jun
Plants Mobilization												
C&D Waste Disposal (By vessel)												
Loading/ Unloading of Materials									(A)			
Excavation												
Ground Investigation												
C&D Waste Disposal												
Setting up of Temporary Office												
Setting up of Temporary Site Canteen												
Piling (Percussive Piling)									Si.			
Piling (Socket H Piling)												
Piling (Bored Piling)												
Concreting												
Lifting									3			
C&D Materials Internal Transportation												

Appendix D. Event and Action Plan

Should non-compliance of the air quality criteria occur, actions in accordance with the Event and Action Plan in **Table D.1** and **Table D.2** shall be carried out.

Table D.1: Event and Action Plan for Construction Air Quality (Action Level)

Event	Action						
	ET	IEC	SOR	Contracted Party			
Action Level							
Exceedance for one sample	Inform IEC, SOR and Contracted Party; Identify source, investigate the causes of exceedance and propose remedial measures; Repeat measurement to confirm finding.	Check monitoring data submitted by ET; Check Contracted Party's working method.	Notify Contracted Party.	Rectify any unacceptable practice; Amend working methods if appropriate.			
Exceedance for two or more consecutive samples	1. Inform IEC, SOR and Contracted Party; 2. Identify source; 3. Advise the SOR on the effectiveness of the proposed remedial measures; 4. Repeat measurements to confirm findings; 5. Increase monitoring frequency to daily; 6. Discuss with IEC, SOR and Contracted Party on remedial actions required; 7. If exceedance continues, arrange meeting with IEC and SOR; 8. If exceedance stops, cease additional monitoring.	1. Check monitoring data submitted by ET; 2. Check Contracted Party's working method; 3. Discuss with ET and Contracted Party on possible remedial measures; 4. Advise the ET/SOR on the effectiveness of the proposed remedial measures; 5. Supervise Implementation of remedial measures.	1. Confirm receipt of notification of failure in writing; 2. Notify Contracted Party; 3. Ensure remedial measures properly implemented.	1. Submit proposals for remedial to SOR and IEC within 3 working days of notification; 2. Implement the agreed proposals; 3. Amend proposal if appropriate.			

Table D.2: Event and Action Plan for Construction Air Quality (Limit Level)

Event	Action					
	ET	IEC	ET	Contracted Party		
Limit Level						
Exceedance for one sample	1. Inform IEC, SOR, Contracted Party and EPD; 2. Identify source, investigate the causes of exceedance and propose remedial measures; 3. Repeat measurement to confirm finding; 4. Increase monitoring frequency to daily; 5. Assess effectiveness of Contracted Party's remedial actions and keep IEC, EPD and SOR informed of the results.	1. Check monitoring data submitted by ET; 2. Check Contracted Party's working method; 3. Discuss with ET and Contracted Party on possible remedial measures; 4. Advise the SOR on the effectiveness of the proposed remedial measures; 5. Supervise implementation of remedial measures.	1. Confirm receipt of notification of failure in writing; 2. Notify Contracted Party; 3. Ensure remedial measures properly implemented.	1. Take immediate action to avoid further exceedance; 2. Discuss with ET and IEC on remedial actions; 3. Submit proposals for remedial actions to IEC within 3 working days of notification; 4. Implement the agreed proposals; 5. Amend proposal if appropriate.		
Exceedance for two or more consecutive samples	1. Notify IEC, SOR, Contracted Party and EPD; 2. Identify source; 3. Repeat measurement to confirm findings; 4. Increase monitoring frequency to daily; 5. Carry out analysis of Contracted Party's working procedures to determine possible mitigation to be implemented; 6. Arrange meeting with IEC and SOR and Contracted Party to discuss the remedial actions to be taken; 7. Assess effectiveness of Contracted Party's remedial actions and keep IEC, EPD and SOR informed of the results; 8. If exceedance stops, cease additional monitoring.	1. Check monitoring data submitted by ET; 2. Check Contracted Party's working method; 3. Discuss amongst SOR, ET, and Contracted Party on the potential remedial actions; 4. Review Contracted Party's remedial actions whenever necessary to assure their effectiveness and advise the SOR accordingly; 5. Supervise the implementation of remedial measures.	1. Confirm receipt of notification of failure in writing; 2. Notify Contracted Party; 3. In consultation with the IEC, agree with the Contracted Party on the remedial measures to be implemented; 4. Ensure remedial measures properly implemented; 5. If exceedance continues, consider what portion of the work is responsible and instruct the Contracted Party to terminate that portion of work until the exceedance ceases.	1. Take immediate action to avoid further exceedance; 2. Discuss with ET and IEC on remedial actions; 3. Submit proposals for remedial actions to SOR and IEC within 3 working days of notification; 4. Implement the agreed proposals; 5. Resubmit proposals if problem still not under control; 6. Stop the relevant portion of works as determined by the SOR until the exceedance ceases.		

Should non-compliance of the noise criteria occur, actions in accordance with the Event and Action Plan in **Table D.3** shall be carried out.

Table D.3: Event and Action Plan for Construction Noise

Event	Action					
	ET	IEC	ET	Contracted Party		
Action Level	1. Notify IEC, SOR and Contracted Party of exceedance; 2. Identify source; 3. Investigate the causes of exceedance and propose remedial measures; 4. Report the results of investigation to the IEC, SOR and Contracted Party; 5. Discuss with the IEC, SOR and Contracted Party and formulate remedial measures; 6. Increase monitoring frequency to check mitigation effectiveness.	1. Review the analysed results submitted by the ET; 2. Review the proposed remedial measures by the Contracted Party and advise the SOR accordingly; 3. Supervise the implementation of remedial measures.	1. Confirm receipt of notification of failure in writing; 2. Notify Contracted Party; 3. Require Contracted Party to propose remedial measures for the analysed noise problem; 4. Ensure remedial measures are properly implemented	Submit noise mitigation proposals to SOR with copy to ET and IEC; Implement noise mitigation proposals.		
Limit Level	1. Inform IEC, SOR, EPD and Contracted Party; 2. Identify source; 3. Repeat measurements to confirm findings; 4. Increase monitoring frequency; 5. Carry out analysis of Contracted Party's working procedures to determine possible mitigation to be implemented; 6. Inform IEC, SOR and EPD the causes and actions taken for the exceedances; 7. Assess effectiveness of Contracted Party's remedial actions and keep IEC, EPD and SOR informed of the results; 8. If exceedance stops, cease additional monitoring.	1. Discuss amongst SOR, ET, and Contracted Party on the potential remedial actions; 2. Review Contracted Party's remedial actions whenever necessary to assure their effectiveness and advise the SOR accordingly; 3. Supervise the implementation of remedial measures.	1. Confirm receipt of notification of failure in writing; 2. Notify Contracted Party; 3. Require Contracted Party to propose remedial measures for the analysed noise problem; 4. Ensure remedial measures are properly implemented; 5. If exceedance continues, investigate what portion of the work is responsible and instruct the Contracted Party to terminate that portion of work until the exceedance ceases.	1. Take immediate action to avoid further exceedance; 2. Submit proposals for remedial actions to SOR with copy to ET and IEC within 3 working days of notification; 3. Implement the agreed proposals; 4. Resubmit proposals if problem still not under control; 5. Terminate the relevant portion of works as determined by the SOR until the exceedance ceases.		

Appendix E. Environmental Site Inspection and Monitoring Schedule

Table E.1: Site Inspection and Monitoring Schedule for December 2019



Air Quality/Noise Monitoring
Remark: Joint site walk with IEC on 11 and 19 December 2019

Table E.2: Tentative Site Inspection and Monitoring Schedule for January 2020

Tentative Impact Environmental Monitoring Schedule for January 2020

Sun	Mon	Tue	Wed	Thu	Fri	Sat
			1	2	3	4
			The first day	AMS1, NMS1		
			of January	AMS2, NMS2		
5	6	7	8	9	10	11
			AMS1, NMS1			
			AMS2, NMS2			
			site inspection			
			landscape and visual audit			
12	13	14	15	16	17	18
		AMS1, NMS1	site inspection			
		AMS2, NMS2				
19	20	21	22	23	24	25
13	AMS1, NMS1	21	site inspection	20	AMS1	Lunar New Year's
	AMS2, NMS2		landscape and visual audit		AMS2	Day
26	27	28	29	30	31	
	The third day of	The fourth day of	site inspection	AMS1, NMS1		
	Lunar New Year	Lunar New Year		AMS2, NMS2		

Air Quality/Noise Monitoring

Remark: The schedule is subject to change due to unforeseeable circumstances (e.g. adverse weather, etc)

Appendix F. Calibration Certificates

ALS Technichem (HK) Pty Ltd

ALS Laboratory Group

ANALYTICAL CHEMISTRY & TESTING SERVICES



SUB-CONTRACTING REPORT

HK1907875 WORK ORDER CONTACT : MR K.W. FAN

: ENVIROTECH SERVICES CO. **CLIENT**

ADDRESS : RM113, 1/F, MY LOFT, 9 HOI WING ROAD, TUEN MUN, N.T. HONG SUB-BATCH : 1

> : 22-FEB-2019 DATE RECEIVED **KONG**

DATE OF ISSUE : 7-MAR-2019

PROJECT NO. OF SAMPLES : 1

> CLIENT ORDER : ----

General Comments

Sample(s) were received in ambient condition.

Sample(s) analysed and reported on as received basis.

Calibration was subcontracted to and analysed by Action United Enviro Services.

Signatories

This document has been signed by those names that appear on this report and are the authorised signatories

Signatories **Position**

Richard Fung

General Manager

This is the Final Report and supersedes any preliminary report with this batch number.

Results apply to sample(s) as submitted. All pages of this report have been checked and approved for release.

: HK1907875 WORK ORDER

SUB-BATCH

: 1 : ENVIROTECH SERVICES CO. CLIENT

PROJECT



ALS Lab	Client's Sample ID	Sample	Sample Date	External Lab Report No.
ID		Туре		
HK1907875-001	S/N: 276019	Equipments	22-Feb-2019	S/N: 276019



RECALIBRATION DUE DATE:

February 13, 2019

Pertificate d alibration

Calibration Certification Information

Cal. Date: February 13, 2018

Calibration Model #: TE-5025A

Rootsmeter S/N: 438320

Ta: 293

°K

Operator: Jim Tisch

Calibrator S/N: 1612

Pa: 763.3 mm Hg

	Run	Vol. Init (m3)	Vol. Final (m3)	ΔVol. (m3)	ΔTime (min)	ΔP (mm Hg)	ΔH (in H2O)
Г	1	1	2	1	1.3970	3.2	2.00
Г	2	3	4	1	1.0000	6.3	4.00
Г	3	5	6	1	0.8900	7.9	5.00
Г	4	7	8	1	0.8440	8.7	5.50
Г	5	9	10	1	0.7010	12.6	8.00

	Data Tabulation					
Vstd	Qstd	$\sqrt{\Delta H \left(\frac{Pa}{Pstd}\right) \left(\frac{Tstd}{Ta}\right)}$		Qa	√∆H(Ta/Pa)	
(m3)	(x-axis)	(y-axis)	Va	(x-axis)	(y-axis)	
1.0172	0.7281	1.4293	0.9958	0.7128	0.8762	
1.0130	1.0130	2.0213	0.9917	0.9917	1.2392	
1.0109	1.1358	2.2599	0.9896	1.1120	1.3854	
1.0098	1.1964	2.3702	0.9886	1.1713	1.4530	
1.0046	1.4331	2.8586	0.9835	1.4030	1.7524	
	m=	2.02017		m=	1.26500	
QSTD	b=	-0.03691	QA	b=	-0.02263	
	r=	0.99988		r=	0.99988	

Calculations				
Vstd=	ΔVoI((Pa-ΔP)/Pstd)(Tstd/Ta)	Va=	ΔVol((Pa-ΔP)/Pa)	
Qstd=	Qstd= Vstd/ΔTime		Va/ΔTime	
For subsequent flow rate calculations:				
Qstd=	$1/m\left(\left(\sqrt{\Delta H\left(\frac{Pa}{Pstd}\right)\left(\frac{Tstd}{Ta}\right)}\right)-b\right)$	Qa=	$1/m\left(\left(\sqrt{\Delta H(Ta/Pa)}\right)-b\right)$	

	Standard Conditions				
Tstd:	298.15 °K				
Pstd:	760 mm Hg				
	Key				
ΔH: calibrator manometer reading (in H2O)					
ΔP: rootsmeter manometer reading (mm Hg)					
Ta: actual absolute temperature (°K)					
Pa: actual barometric pressure (mm Hg)					
b: intercept					
m: slope					

RECALIBRATION

US EPA recommends annual recalibration per 1998 40 Code of Federal Regulations Part 50 to 51, Appendix B to Part 50, Reference Method for the Determination of Suspended Particulate Matter in the Atmosphere, 9.2.17, page 30

Tisch Environmental, Inc. 145 South Miami Avenue Village of Cleves, OH 45002 www.tisch-env.cor

TOLL FREE: (877)263-7610

FAX: (513)467-900

ALS Technichem (HK) Pty Ltd

ALS Laboratory Group

ANALYTICAL CHEMISTRY & TESTING SERVICES



SUB-CONTRACTING REPORT

HK1907876 WORK ORDER CONTACT : MR K.W. FAN

: ENVIROTECH SERVICES CO. **CLIENT**

ADDRESS : RM113, 1/F, MY LOFT, 9 HOI WING ROAD, TUEN MUN, N.T. HONG SUB-BATCH : 1

> : 22-FEB-2019 DATE RECEIVED **KONG**

DATE OF ISSUE : 7-MAR-2019

PROJECT NO. OF SAMPLES : 1

> CLIENT ORDER : ----

General Comments

Sample(s) were received in ambient condition.

Sample(s) analysed and reported on as received basis.

Calibration was subcontracted to and analysed by Action United Enviro Services.

Signatories

This document has been signed by those names that appear on this report and are the authorised signatories

Signatories **Position**

Richard Fung General Manager

This is the Final Report and supersedes any preliminary report with this batch number.

Results apply to sample(s) as submitted. All pages of this report have been checked and approved for release.

: HK1907876 WORK ORDER

SUB-BATCH

: 1 : ENVIROTECH SERVICES CO. CLIENT

PROJECT



ALS Lab	Client's Sample ID	Sample	Sample Date	External Lab Report No.
ID		Туре		
HK1907876-001	S/N: 456668	Equipments	22-Feb-2019	S/N: 456668



RECALIBRATION DUE DATE:

February 13, 2019

Pertificate d alibration

Calibration Certification Information

Cal. Date: February 13, 2018

Calibration Model #: TE-5025A

Rootsmeter S/N: 438320

Ta: 293

°K

Operator: Jim Tisch

Calibrator S/N: 1612

Pa: 763.3 mm Hg

	Run	Vol. Init (m3)	Vol. Final (m3)	ΔVol. (m3)	ΔTime (min)	ΔP (mm Hg)	ΔH (in H2O)
Г	1	1	2	1	1.3970	3.2	2.00
Г	2	3	4	1	1.0000	6.3	4.00
Г	3	5	6	1	0.8900	7.9	5.00
Г	4	7	8	1	0.8440	8.7	5.50
Г	5	9	10	1	0.7010	12.6	8.00

	Data Tabulation					
Vstd	Qstd	$\sqrt{\Delta H \left(\frac{Pa}{Pstd}\right) \left(\frac{Tstd}{Ta}\right)}$		Qa	√∆H(Ta/Pa)	
(m3)	(x-axis)	(y-axis)	Va	(x-axis)	(y-axis)	
1.0172	0.7281	1.4293	0.9958	0.7128	0.8762	
1.0130	1.0130	2.0213	0.9917	0.9917	1.2392	
1.0109	1.1358	2.2599	0.9896	1.1120	1.3854	
1.0098	1.1964	2.3702	0.9886	1.1713	1.4530	
1.0046	1.4331	2.8586	0.9835	1.4030	1.7524	
	m=	2.02017		m=	1.26500	
QSTD	b=	-0.03691	QA	b=	-0.02263	
	r=	0.99988		r=	0.99988	

Calculations				
Vstd=	ΔVoI((Pa-ΔP)/Pstd)(Tstd/Ta)	Va=	ΔVol((Pa-ΔP)/Pa)	
Qstd=	Qstd= Vstd/ΔTime		Va/ΔTime	
For subsequent flow rate calculations:				
Qstd=	$1/m\left(\left(\sqrt{\Delta H\left(\frac{Pa}{Pstd}\right)\left(\frac{Tstd}{Ta}\right)}\right)-b\right)$	Qa=	$1/m\left(\left(\sqrt{\Delta H(Ta/Pa)}\right)-b\right)$	

	Standard Conditions				
Tstd:	298.15 °K				
Pstd:	760 mm Hg				
	Key				
ΔH: calibrator manometer reading (in H2O)					
ΔP: rootsmeter manometer reading (mm Hg)					
Ta: actual absolute temperature (°K)					
Pa: actual barometric pressure (mm Hg)					
b: intercept					
m: slope					

RECALIBRATION

US EPA recommends annual recalibration per 1998 40 Code of Federal Regulations Part 50 to 51, Appendix B to Part 50, Reference Method for the Determination of Suspended Particulate Matter in the Atmosphere, 9.2.17, page 30

Tisch Environmental, Inc. 145 South Miami Avenue Village of Cleves, OH 45002 www.tisch-env.cor

TOLL FREE: (877)263-7610

FAX: (513)467-900



輝創工程有限公司

Sun Creation Engineering Limited

Calibration & Testing Laboratory

Certificate of Calibration

校正證書

Certificate No.:

Date of Receipt / 收件日期: 17 May 2019

C192695

證書編號

ITEM TESTED / 送檢項目 (Job No. / 序引編號: IC19-0995)

Precision Acoustic Calibrator

100

Description / 儀器名稱 Manufacturer / 製造商

LARSON DAVIS

Model No. / 型號

LARSON DAV

Serial No. / 編號

CAL200 11333

Supplied By / 委託者

Envirotech Services Co.

Room 113, 1/F, My Loft, 9 Hoi Wing Road, Tuen Mun,

New Territories, Hong Kong

TEST CONDITIONS / 測試條件

Temperature / 温度 :

 $(23 \pm 2)^{\circ}$ C

Relative Humidity / 相對濕度 :

 $(50 \pm 25)\%$

Line Voltage / 電壓 :

`

TEST SPECIFICATIONS / 測試規範

Calibration check

DATE OF TEST / 測試日期

26 May 2019

TEST RESULTS / 測試結果

The results apply to the particular unit-under-test only.

The results do not exceed manufacturer's specification.

The results are detailed in the subsequent page(s).

The test equipment used for calibration are traceable to National Standards via:

- The Government of The Hong Kong Special Administrative Region Standard & Calibration Laboratory
- The Bruel & Kjaer Calibration Laboratory, Denmark
- Agilent Technologies / Keysight Technologies
- Fluke Everett Service Center, USA

Tested By 測試

H T Wong

Technical Officer

Certified By

K C Lee Engineer Date of Issue 簽發日期 29 May 2019

核證
KC

neer

The test equipment used for calibration are traceable to the Nation Standards as specified in this certificate. This certificate shall not be reproduced except in full, without the prior written approval of this laboratory.

本證書所載校正用之測試器材均可溯源至國際標準。局部複印本證書需先獲本實驗所書面批准。



輝創工程有限公司

Sun Creation Engineering Limited

Calibration & Testing Laboratory

Certificate of Calibration

校正證書

Certificate No.:

C192695

證書編號

The unit-under-test (UUT) was allowed to stabilize in the laboratory for over 12 hours before the commencement 1. of the test.

2. The results presented are the mean of 3 measurements at each calibration point.

3. Test equipment:

> Equipment ID CL130

CL281 TST150A Description

Universal Counter Multifunction Acoustic Calibrator

Measuring Amplifier

Certificate No.

C183775 CDK1806821 C181288

4. Test procedure: MA100N.

5. Results:

Sound Level Accuracy

UUT Naminal Valua	Measured Value	Mfr's Spec.	Uncertainty of Measured Value (dB)
Nominal Value 94 dB, 1 kHz	(dB) 93.8	± 0.2	± 0.2
114 dB, 1 kHz	113.8	- 4.2	

Frequency Accuracy

UUT Nominal Value (kHz)	Measured Value (kHz)	Mfr's Spec.	Uncertainty of Measured Value (Hz)
1	1.000	1 kHz ± 1 %	± 1

Remark: The uncertainties are for a confidence probability of not less than 95 %.

Note:

Only the original copy or the laboratory's certified true copy is valid.

The values given in this Certificate only relate to the values measured at the time of the test and any uncertainties quoted will not include allowance for the equipment long term drift, variations with environment changes, vibration and shock during transportation, overloading, mis-handling, or the capability of any other laboratory to repeat the measurement. Sun Creation Engineering Limited shall not be liable for any loss or damage resulting from the use of the equipment.

The test equipment used for calibration are traceable to the Nation Standards as specified in this certificate. This certificate shall not be reproduced except in full, without the prior written approval of this laboratory

本證書所載校正用之測試器材均可溯源至國際標準。局部複印本證書需先獲本實驗所書面批准。

Certificate of Calibration

for

Description:

Sound Level Meter

Manufacturer:

RION

Type No.:

NL-52 (Serial No.: 00175561)

Microphone:

UC-53A (Serial No.: 99995)

Preamplifier:

NH-25 (Serial No.:65663)

Submitted by:

Customer:

Envirotech Services Co.

Address:

Rm.113, 1/F., My Loft, 9 Hoi Wing Road,

Tuen Mun, N.T., Hong Kong.

Upon receipt for calibration, the instrument was found to be:

Within

Outside

the allowable tolerance.

The test equipment used for calibration are traceable to National Standards via:

The Government of The Hong Kong Special Administrative Region Standard & Calibration Laboratory

Date of receipt: 24 September 2019

Date of calibration: 26 September 2019

Calibrated by:

Certified by:

Mr. Ng Yan Wa Laboratory Manager

Date of issue: 26 September 2019

Page 1 of 4



1. Calibration Precaution:

- The unit-under-test (UUT) was allowed to stabilize in the laboratory for over 24 hours, and switched on to warm up for over 10 minutes before the commencement of the test.
- The results presented are the mean of 3 measurements at each calibration point.

2. Calibration Conditions:

Air Temperature:

24.1 °**C**

Air Pressure:

1006 hPa

Relative Humidity:

54.2 %

3. Calibration Equipment:

Type

Serial No.

Calibration Report Number

Traceable to

Multifunction Calibrator

B&K 4226

2288467

AV180064

HOKLAS

4. Calibration Results

Sound Pressure Level

Reference Sound Pressure Level

Setting of Unit-under-test (UUT)		Applied value		UUT Reading,	IEC 61672 Class 1		
Range, dB	Freq. \	Weighting	Time Weighting	Level, dB	Frequency, Hz	dB	Specification, dB
30-130	dBA	SPL	Fast	94	1000	94.0	±0.4

Linearity

Setting of Unit-under-test (UUT)			Applied value		UUT Reading,	IEC 61672 Class 1	
Range, dB	Freq. V	Veighting	Time Weighting	Level, dB	Frequency, Hz	dB	Specification, dB
				94		94.0	Ref
30-130	dBA	SPL	Fast	104	1000	104.0	±0.3
				114		114.1	±0.3

Time Weighting

Setting of Unit-under-test (UUT)		Applied value		UUT Reading,	IEC 61672 Class 1		
Range, dB	ge, dB Freq. Weighting Time Weighting		Level, dB	Frequency, Hz	dB	Specification, dB	
30-130	dBA	SPL	Fast	94	1000	94.0	Ref
30-130	uDA	SEL	Slow	94	1000	94.0	±0.3

Certificate No.: APJ19-095-CC001

Page 2 of 4

Room 422,Leader Industrial Centre,57-59 Au Pui Wan Street ,Fo Tan, Shatin,N.T.,Hong Kong
Tel: (852) 2668 3423 Fax:(852) 2668 6946
Homepage: http://www.aa-lab.com E-mail: inquiry@aa-lab.com



Frequency Response

Linear Response

Setting of Unit-under-test (UUT)			Applied value		UUT Reading,	IEC 61672 Class 1	
Range, dB	Freq. W	eighting	Time Weighting	Level, dB	Frequency, Hz	dB	Specification, dB
					31.5	94.3	±2.0
					63	94.2	±1.5
					125	94.1	±1.5
					250	94.0	±1.4
30-130	dB	SPL	Fast	94	500	94.0	±1.4
	11 12 1 1				1000	94.0	Ref
					2000	93.9	±1.6
				- 10 10 c	4000	93.7	±1.6
					8000	91.9	+2.1; -3.1

A-weighting

Setting of Unit-under-test (UUT)			Applied value		UUT Reading,	IEC 61672 Class 1	
Range, dB	Freq. W	eighting	Time Weighting	Level, dB Frequency, Hz		dB	Specification, dB
					31.5	55.2	-39.4 ±2.0
					63	68.0	-26.2 ±1.5
					125	78.0	-16.1±1.5
					250	85.4	-8.6±1.4
30-130	dBA	SPL	Fast	94	500	90.8	-3.2±1.4
					1000	94.0	Ref
					2000	95.1	+1.2±1.6
				4000	94.7	+1.0±1.6	
					8000	90.9	-1.1+2.1; -3.1

C-weighting

Setting of Unit-under-test (UUT)			Applied value		UUT Reading,	IEC 61672 Class 1	
Range, dB	Freq. V	Veighting	Time Weighting	Level, dB	Frequency, Hz	dB	Specification, dB
					31.5	91.3	-3.0±2.0
					63	93.4	-0.8±1.5
			N 11 2 2 2 2 2 2 2 2 2 2 2 2 2 2 2 2 2 2		125	93.9	-0.2 ±1.5
					250	94.0	-0.0 ±1.4
30-130	dBC	SPL	Fast	94	500	94.0	-0.0±1.4
					1000	94.0	Ref
					2000	93.8	-0.2±1.6
					4000	92.9	-0.8±1.6
					8000	89.0	-3.0 +2.1: -3.1

Certificate No.: APJ19-095-CC001



Page 3 of 4

Homepage: http://www.aa-lab.com

5. Calibration Results Applied

The results apply to the particular unit-under-test only. All calibration points are within manufacture's specification as IEC 61672 Class 1.

Uncertainties of Applied Value:

94 dB	31.5 Hz	± 0.15
	63 Hz	± 0.10
	125 Hz	± 0.10
	250 Hz	± 0.05
	500 Hz	± 0.10
	1000 Hz	± 0.05
	2000 Hz	± 0.05
	4000 Hz	± 0.10
	8000 Hz	± 0.10
104 dB	1000 Hz	± 0.05
114 dB	1000 Hz	± 0.05

The uncertainties are evaluated for a 95% confidence level.

Note:

The values given in this certification only related to the values measured at the time of the calibration and any uncertainties quoted will not allow for the equipment long-term drift, variations with environmental changes, vibration and shock during transportation, overloading, mis-handling, or the capability of any other laboratory to repeat the calibration. (A+A)*L shall not be liable for any loss or damage resulting from the use of the equipment.

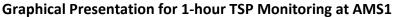
(A+A) *L

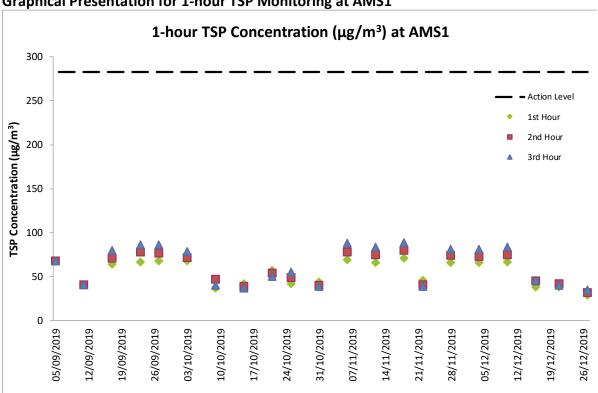
Page 4 of 4

Appendix G. Monitoring Data and Graphical Plots (Air Quality and Noise)

Data for 1-hour TSP Monitoring at Station AMS1

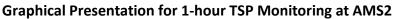
Date	Start Time	Finish Time	Weather	Wind Speed (m/s)	Wind Direction (deg)	1-hour TSP (μg/m³)
04-Dec-19	9:05	10:05	Sunny	2.7	43	66
04-Dec-19	10:05	11:05	Sunny	1.4	246	73
04-Dec-19	11:05	12:05	Sunny	2.3	15	81
10-Dec-19	8:56	9:56	Sunny	1.3	124	67
10-Dec-19	9:56	10:56	Sunny	3.5	103	75
10-Dec-19	10:56	11:56	Sunny	3.0	88	84
16-Dec-19	8:25	9:25	Cloudy	3.7	121	38
16-Dec-19	9:25	10:25	Cloudy	4.2	113	45
16-Dec-19	10:25	11:25	Cloudy	3.6	120	46
21-Dec-19	8:30	9:30	Cloudy	1.8	137	38
21-Dec-19	9:30	10:30	Cloudy	3.6	115	42
21-Dec-19	10:30	11:30	Cloudy	2.8	130	40
27-Dec-19	13:14	14:14	Sunny	2.8	53	29
27-Dec-19	14:14	15:14	Sunny	4.4	98	32
27-Dec-19	15:14	16:14	Sunny	3.3	104	35

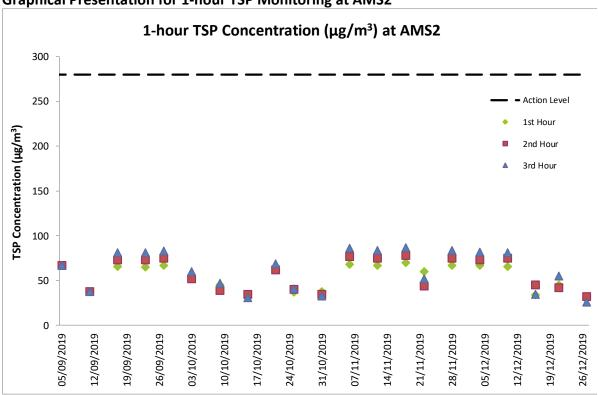




Data for 1-hour TSP Monitoring at Station AMS2

Date	Start Time	Finish Time	Weather	Wind Speed (m/s)	Wind Direction (deg)	1-hour TSP (μg/m³)
04-Dec-19	8:18	9:18	Sunny	1.2	243	67
04-Dec-19	9:18	10:18	Sunny	3.9	17	75
04-Dec-19	10:18	11:18	Sunny	1.6	356	82
10-Dec-19	8:12	9:12	Sunny	0.7	151	66
10-Dec-19	9:12	10:12	Sunny	4.4	108	73
10-Dec-19	10:12	11:12	Sunny	3.2	103	81
16-Dec-19	9:11	10:11	Cloudy	4.5	112	34
16-Dec-19	10:11	11:11	Cloudy	3.4	122	41
16-Dec-19	11:11	12:11	Cloudy	5.1	113	35
21-Dec-19	8:20	9:20	Cloudy	1.6	142	45
21-Dec-19	9:20	10:20	Cloudy	3.0	128	51
21-Dec-19	10:20	11:20	Cloudy	3.1	112	55
27-Dec-19	13:01	14:01	Sunny	2.5	29	32
27-Dec-19	14:01	15:01	Sunny	5.6	99	29
27-Dec-19	15:01	16:01	Sunny	4.2	105	26

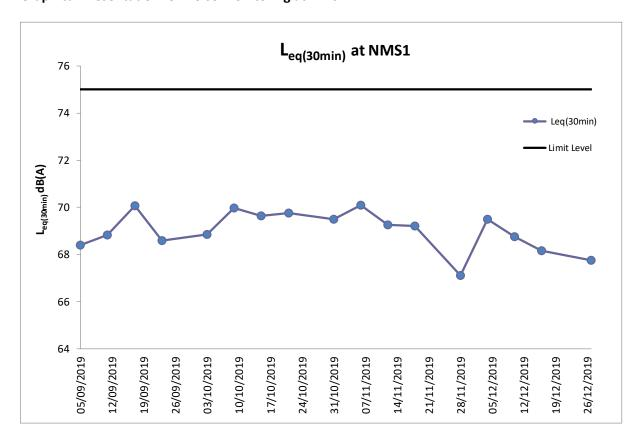




Data for Noise Monitoring at Station NMS1

Date	Time	Weather	L _{eq(5min)}	L ₁₀	L ₉₀	Measured L _{eq(30min)}
04-Dec-19	09:07	Sunny	68.2	70.6	64.1	
04-Dec-19	09:12	Sunny	69.2	71.4	65.8	
04-Dec-19	09:17	Sunny	69.7	71.9	65.9	69.5
04-Dec-19	09:22	Sunny	70.1	72.4	66.0	03.3
04-Dec-19	09:27	Sunny	69.4	71.7	65.7	
04-Dec-19	09:32	Sunny	70.1	72.6	66.2	
10-Dec-19	08:58	Sunny	68.2	70.0	65.8	
10-Dec-19	09:03	Sunny	69.0	71.4	66.2	
10-Dec-19	09:08	Sunny	68.4	70.5	65.7	60.7
10-Dec-19	09:13	Sunny	69.1	71.6	66.6	68.7
10-Dec-19	09:18	Sunny	69.0	71.7	65.9	
10-Dec-19	09:23	Sunny	68.7	70.6	65.7	
16-Dec-19	10:07	Cloudy	68.5	70.3	65.3	
16-Dec-19	10:12	Cloudy	69.5	71.5	65.7	
16-Dec-19	10:17	Cloudy	68.1	70.6	64.4	68.2
16-Dec-19	10:22	Cloudy	67.4	70.2	63.6	00.2
16-Dec-19	10:27	Cloudy	67.0	69.6	63.3	
16-Dec-19	10:32	Cloudy	68.0	70.5	63.9	
27-Dec-19	14:00	Sunny	67.6	68.0	64.7	
27-Dec-19	14:05	Sunny	67.6	68.2	65.2	
27-Dec-19	14:10	Sunny	67.4	69.1	65.3	67.9
27-Dec-19	14:15	Sunny	67.9	70.2	65.5	67.8
27-Dec-19	14:20	Sunny	68.5	70.3	64.7	
27-Dec-19	14:25	Sunny	67.4	69.3	64.5	

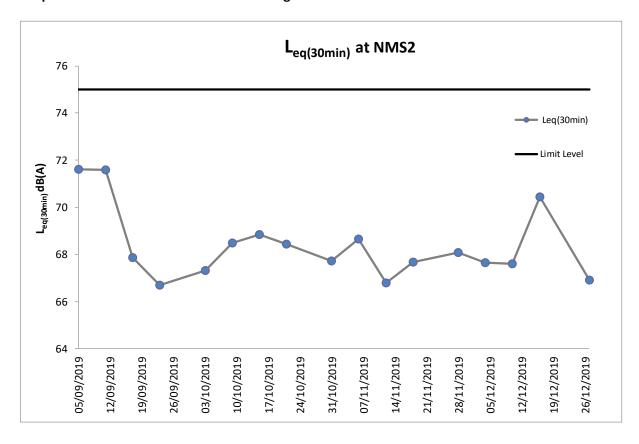
Graphical Presentation for Noise Monitoring at NMS1



Data for Noise Monitoring at Station NMS2

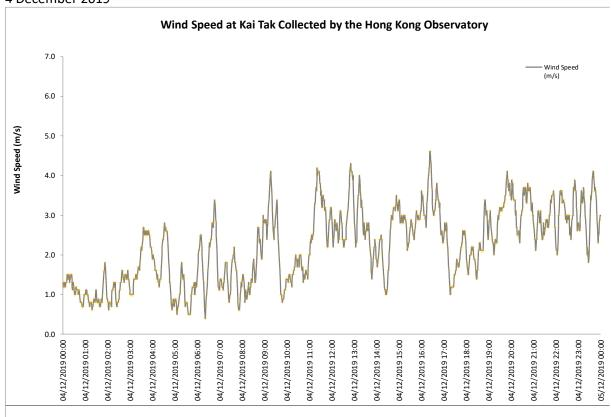
Date	Time	Weather	L _{eq(5min)}	L ₁₀	L ₉₀	Measured L _{eq(30min)}
04-Dec-19	08:22	Sunny	67.1	69.4	63.1	
04-Dec-19	08:27	Sunny	68.2	70.6	64.4	
04-Dec-19	08:32	Sunny	67.9	69.9	63.9	67.6
04-Dec-19	08:37	Sunny	66.9	68.2	63.2	07.0
04-Dec-19	08:42	Sunny	67.9	69.7	63.8	
04-Dec-19	08:47	Sunny	67.7	69.8	63.7	
10-Dec-19	08:16	Sunny	67.1	69.4	65.3	
10-Dec-19	08:21	Sunny	68.4	70.6	66.2	
10-Dec-19	08:26	Sunny	66.9	68.7	64.4	67.6
10-Dec-19	08:31	Sunny	67.2	69.4	65.3	67.6
10-Dec-19	08:36	Sunny	67.6	69.9	65.5	
10-Dec-19	08:41	Sunny	68.2	70.1	66.8	
16-Dec-19	09:16	Cloudy	70.6	72.7	67.4	
16-Dec-19	09:21	Cloudy	71.7	74.4	67.6	
16-Dec-19	09:26	Cloudy	70.2	72.5	66.4	70.4
16-Dec-19	09:31	Cloudy	69.5	72.0	65.2	70.4
16-Dec-19	09:36	Cloudy	70.2	73.4	65.3	
16-Dec-19	09:41	Cloudy	70.1	71.5	65.2	
27-Dec-19	13:10	Sunny	67.3	69.9	63.7	
27-Dec-19	13:15	Sunny	66.2	69.8	64.9	
27-Dec-19	13:20	Sunny	67.8	69.6	65.2	66.9
27-Dec-19	13:25	Sunny	66.4	68.7	64.8	6.00
27-Dec-19	13:30	Sunny	67.2	70.1	65.5	
27-Dec-19	13:35	Sunny	66.3	70.0	64.7	

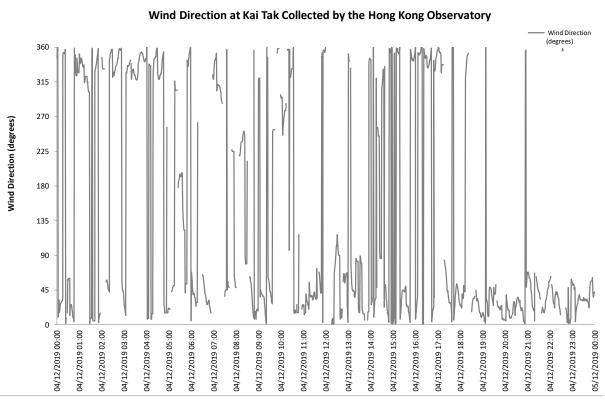
Graphical Presentation for Noise Monitoring at NMS2

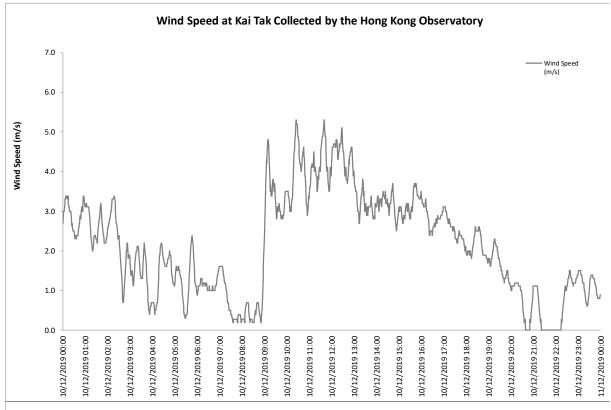


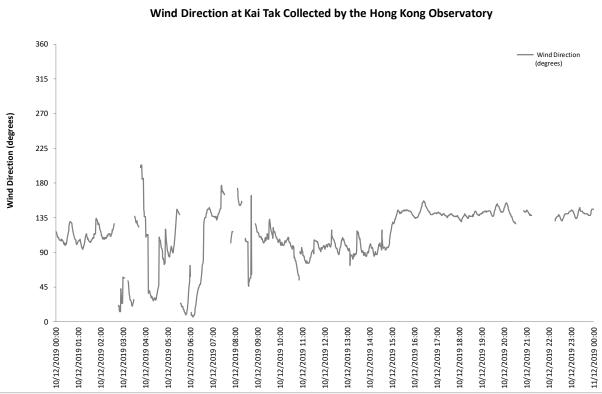
Appendix H. Wind Data

4 December 2019

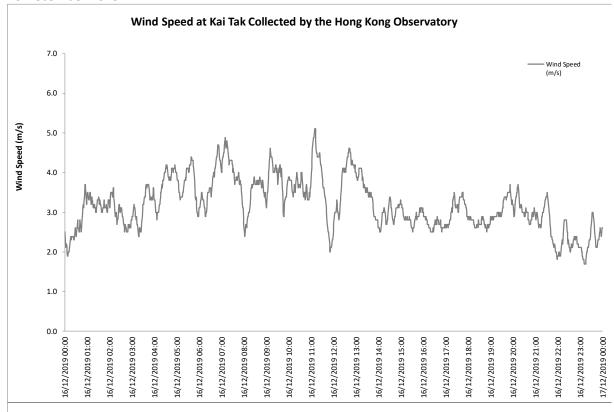


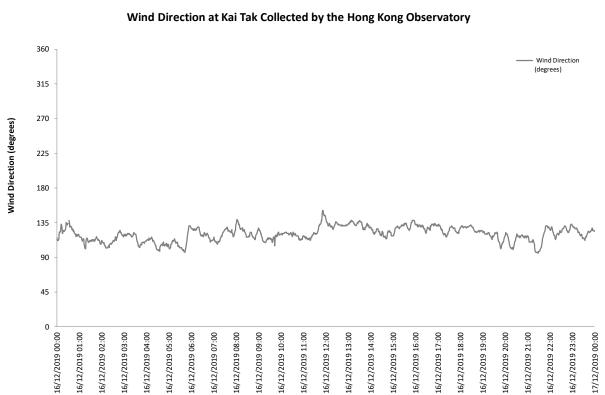


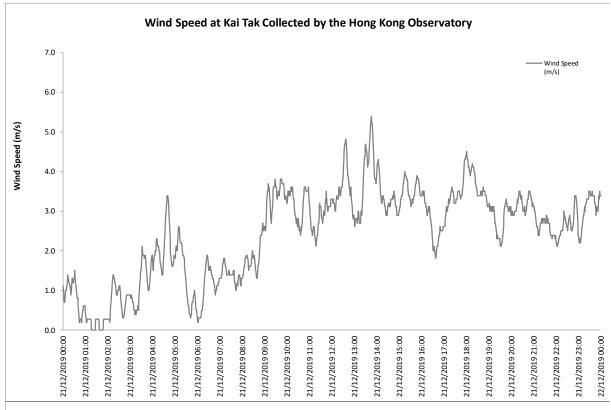


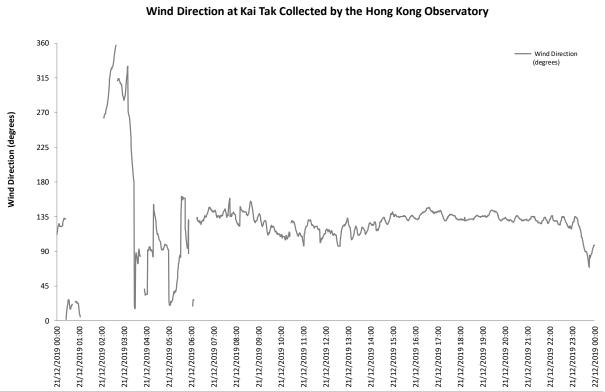


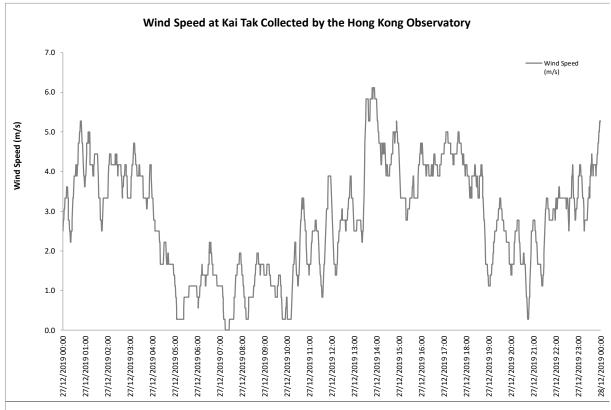
16 December 2019

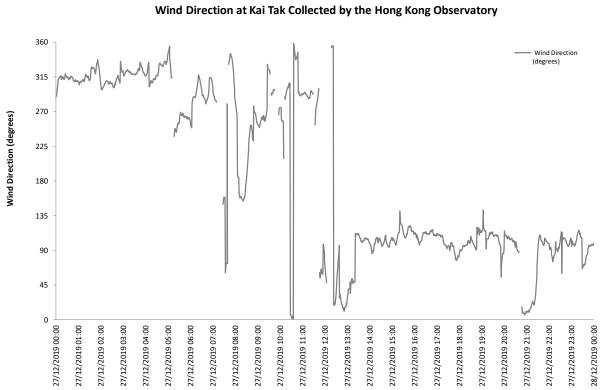












Appendix I. Waste Flow Table

Project: Kai Tak Sport Park Contract No.: HAB/ KTSP/ 01

Contract Title: Design, Construction and Operation of the Kai Tak Sports Park at Kai Tak, Kowloon City District, Hong Kong

Year of Record: 2019



Monthly Waste Flow Table

Month	Total Quantity	Total		A	ctual Quantitie	s of Inert C&D	Materials Ge	nerated Montl	hly		Actu	ual Quantitie	es of C&D M	aterials Ge	nerated Mor	nthly	Remarks
		, ,	· II · · · I	Exc	cavated Mate	rials		Non-e	excavated Mat	terials		Metals	Metals	Paper /	Plastics	Chemical	Other,
	Generated	Generated (Excluded Excavated Material)	Disposed in Public Fill	Disposed in Sorting Facilities	Others (e.g Reused in the Contract / Other Projects)	or Construction	Reused in the Contract	Reused in other Projects	Disposed in Public Fill	Disposed in Sorting Facilities	(steel bar / metal strip) ⁽¹⁾	(aluminum can) ⁽¹⁾	cardboard packaging ⁽¹⁾	(1) & (4)	waste (wasted lubricant oil/ oil container)	e.g. general refuse	
	(in '000kg)	(in '000kg)	(in '000kg)	(in '000kg)	(in '000kg)	(in '000kg)	(in '000kg)	(in '000kg)	(in '000kg)	(in '000kg)	(in '000kg)	(in '000kg)	(in '000kg)	(in '000kg)	(in '000kg)	(in '000kg)	
	a1	a2	b	b	b	С	d	е	f	g	h	i	j	k	I	m	
Jan-19																	
Feb-19	0.00	0.00	0.00	0	0	0	0	0	0	0	0	0	0	0	0	0	
Mar-19	4960.89	4741.39	219.50	0	0	0	0	0	0	0	11.84	0	0	0	0	4729.55	
Apr-19	1218.47	1211.81	6.66	0	0	0	0	0	0	0	0	0	0	0.06	0	1211.75	
May-19	87.29	87.29	0	0	0	0	0	0	0	0	0	0	0	0.01	0	87.28	
Jun-19	80.77	80.77	0	0	0	0	0	0	0	0	0.67	0	0.08	0.42	0	79.61	
Jul-19	2302.12	614.75	1687.37	0	0	0	0	0	0	0	0	0	0.26	0.95	0	613.54	
Aug-19	3619.81	280.59	3339.22	0	0	0	0	0	0	0	1.77	0	0	1.29	0.6	276.93	
Sep-19	9840.53	350.02	9490.51	0	0	0	0	0	0	0	0	0	0	1.41	0.6	348.01	
Oct-19	11504.49	543	10961.37	0	0	0	0	0	0	0	81.95	0	1.43	0.58	0	459.16	
Nov-19	4717.41	313.12	4404.29	0	0	0	0	0	0	0	69.84	0	0	0.89	0	242.39	
Dec-19	5185.04	102.38	5082.66	0.00	0	0	0	0	0	0	0	0	0.00	1.530	1	100.05	
Total	43516.82	8325.24	35191.58	0	0	0	0	0	0	0	166.07	0	1.77	7.14	2.0	8148.27	

Total C&D waste generated

Total C&D waste generated (excluding excavated materials)

Total recycled C&D waste

Notes:

% of recycled C&D waste for BEAM Plus MA10 or MA11

(1) Metal, paper & plastic were collected by recycler.

- (2) The performance target of waste recycling are specified in the Contract.
- (3) The waste flow table shall also include C&D materials that are specified in the Contract to be imported for use at the Site.
- (4) Plastics refer to plastic bottles/ containers, plastic/ foam from packaging material.
- (5) Broken concrete for recycling into aggregates.
- (6) Excavated materials/waste will NOT be considered as part of construction waste. It should be excluded in the calculation.
- (7) Disposal of inert waste to public fill or sorting facilities will NOT be considered as recycled waste.
- (8)Disposal record for Dec 2019 has been updated according to the latest information from contractor.

43516.82 tonne a1=b+c+d+e+f+g+h+i+j+k+l+m 8325.24 tonne a2=c+d+e+f+g+h+i+j+k+l+m 174.98 tonne a3=c+d+e+h+i+j+k

2.10 % a4=a3/a2 x 100%

Appendix J. Environmental Licences and Permits

Table J.1: Summary of Environmental Licences and Permits Status

Item No.	Type of Permit / Licence	Reference No.	Application Date	Valid from	Valid until	Remark
1	Environmental Permit under EIAO	EP-544/2017	21 Aug 2017	8 Sep 2017	N/A	Issued
2	Construction Dust Notification under APCO	441733	25 Jan 2019	29 Jan 2019	N/A	N/A
3	Construction Waste Disposal Account (Main)	7033182	12 Feb 2019	12 Feb 2019	N/A	N/A
4	Construction Waste Disposal Account (Vessel)	7033555	8 Oct 2019	7 Nov 2019	7 Feb 2020	N/A
5	Registration as a Chemical Waste Producer	WPN5213- 286-H3906- 02	29 Jan 2019	12 Feb 2019	N/A	N/A
6	Discharge Licence under WPCO	WT00034082 -2019	15 Feb 2019	26 Jun 2019	30 Jun 2024	Issued
7	Construction Noise Permit (Percussive Piling)	PP-RE0043- 19	12 Sep 2019	9 Oct 2019	8 Apr 2020	superseded by PP- RE0055-19 on 18 Dec 2019
8	Construction Noise Permit (Percussive Piling)	PP-RE0055- 19	2 Dec 2019	18 Dec 2019	15 Jun 2020	Issued
9	Construction Noise Permit (Construction Works)	GW-RE0654- 19	1 Aug 2019	19 Aug 2019	10 Feb 2020	Issued

Appendix K. Environmental Mitigation Measures Implementation Status

Air Quality - Recommended Mitigation Measures

Air Quality Mitigation Measures during construction	Implementation Status
Good housekeeping to minimize dust generation, e.g. by properly handling and storing dusty materials	√
 Store cement in shelter with 3 sides and the top covered by impervious materials if the stack exceeds 20 bags 	✓
 Cement delivered in bulk should be stored in a closed silo fitted with an audible high level alarm which is interlocked with the material filling line and no overfilling is allowed 	✓
 Loading, unloading, transfer, handling or storage of bulk cement should be carried out in a totally enclosed system or facility, and any vent or exhaust should be fitted with an effective fabric filter or equivalent air pollution control system 	✓
 Dusty materials (e.g. debris) should be wetted by misting / water-spraying before any loading, unloading, transfer or transport operation 	✓
Any skip hoist for material transport should be fully enclosed by impervious sheeting	✓
 Surfaces where any pneumatic or power-driven drilling, cutting, polishing or other mechanical breaking operation takes place should be sprayed with water or a dust suppression chemical continuously 	✓
 Any area that involves demolition activities should be sprayed with water or a dust suppression chemical immediately prior to, during and immediately after the activities to maintain the entire surface wet 	✓
Excavation area should be minimized as far as possible	✓
 Stockpile of dusty materials should not be extended beyond the pedestrian barriers, fencing or traffic cones 	✓
 Excavated or stockpile of dusty material should be covered entirely by impervious sheeting or sprayed with water to maintain the entire surface wet, and then removed, backfilled or reinstated where practicable within 24 hours of the excavation or unloading 	Р
 Dusty materials remaining after a stockpile is removed should be wetted with water and cleared from the surface of roads 	✓
Properly fitted side and tail boards are necessary for any vehicle with open load area	✓
 While transporting materials that potentially create dust (e.g. debris), materials should not be loaded higher than side and tail boards, and should be fully covered by tarpaulin or similar materials which extent at least 300 mm over the edges of the side and tail boards to prevent leakage. 	✓
Limit the maximum vehicle speed within the site to 10km/hr	✓
Haulage and delivery vehicles should be confined to designated roads	✓
 Every main haul road should either be 1.) paved with concrete and kept clear of dusty materials, or 2.) sprayed or watered to maintain the entire road surface wet 	✓
All on-site unpaved roads should be compacted and kept free of lose materials as possible	✓
 Provide vehicle washing (e.g. wheel washing bay & high pressure water jet where practicable) at every vehicle exit point for cleaning vehicle body and wheels 	✓
The vehicle washing area and the road between washing area and site exit should be paved with concrete, bituminous or other hardcores	√
• The portion of any road leading only to construction site that is within 30m of a vehicle entrance or exit should be kept clear of dusty materials.	√
Dusty materials on every vehicle's body and wheels should be removed in washing area before leaving the site	✓

Air Quality Mitigation Measures during construction	Implementation Status
Regular maintenance of all plant equipment	✓
Throttle down or switch off unused machines or machine in intermittent use	✓
 If the site is adjacent to area where accessible to the public (e.g. road and service lane etc.), hoarding of not less than 2.4 m high from ground level should be erected along the adjoining the entire length of that portion of the site boundary, except for a site entrance or exit. The hoarding should be well maintained throughout the construction period. 	√
 Where a scaffolding is erected around the perimeter of a building under construction, effective dust screens, sheeting or netting should be provided to enclose the scaffolding from the ground floor level of the building, or a canopy should be provided from the first floor level up to the highest level of the scaffolding 	N/A
 Exposed earth should be properly treated by compaction, turfing, hydroseeding, vegetation planting or sealing with latex, vinyl, bitumen, shortcrete or other suitable surface stabiliser within six months after the last construction activity on the construction site or part of the construction site where the exposed earth lies 	~
Carry out air quality monitoring throughout the construction period	✓
Carry out weekly site inspection to audit the implementation of mitigation measures	✓
 Regular watering once per hour on exposed worksites and haul road with an equivalent intensity of not less than 1.3L/m3 to achieve 91.7% dust removal efficiency. 	✓
 Provision of electrical vehicle (EV) charging facilities in at least one-third of the car parking spaces for private cars. Provision of EV charging enabling facilities in all car parking spaces provided for private cars. 	✓
Non-Road Mobile Machinery (NRMMs)	
 All NRMMs operated on-site are approved or exempted (as the case may be) and affixed with the requisite approval/exemption labels under the Air Pollution Control (Non-road Mobile Machinery) (Emission) Regulation or are in the process of application for such approval/exemption during the relevant grace period. 	Р

Noise - Recommended Mitigation Measures

Noise Mitigation Measures during construction	Implementation Status
 Adopt good site practice, such as throttle down or switch off equipment unused or intermittently used between works 	✓
Regular maintenance of equipment to prevent noise emission due to impair	✓
 Position mobile noisy equipment in locations away from NSRs and point the noise sources to directions away from NSRs 	✓
Use silencer or muffler for equipment	✓
Make good use structures for noise screening	✓
Use Quality Powered Mechanical Equipment (QPME) and quiet equipment which produces lower noise level.	✓
Erect movable noise barrier of 3m height to shed large plant equipment (e.g. breaker, backhoe & mobile crane) or hand-held items (e.g. poker, wood saw, power rammer & compactor) near low-rise NSR. Where necessary, special design (e.g. with noise absorbing material or bend top) should be adopted. The barrier's length should be at least five times greater than its height, and the minimum surface density is 10 kg/m2. Alternatively, acoustic shed, enclosure or silencer (for generator, air compressor and concrete pump) or acoustic mat (for piling) can be adopted.	√
Carry out regular site inspection to audit the implementation of mitigation measures	✓
Carry out noise monitoring throughout the construction period	✓

Water Quality - Recommended Mitigation Measures

Water Quality Mitigation Measures during construction	Implementation Status
Practices outlined in ProPECC PN 1/94 Construction Site Drainage should be adopted.	Р
 Install perimeter channels in the works areas to intercept runoff from boundary prior to the commencement of any earthwork 	✓
 To prevent storm runoff from washing across exposed soil surfaces, intercepting channels should be provided. 	✓
 Drainage channels are required to convey site runoff to sand/silt traps and oil interceptors. Provision of regular cleaning and maintenance to ensure the normal operation of these facilities throughout the construction period. 	✓
 Any practical options for the diversion and realignment of drainage should comply with both engineering and environmental requirements 	✓
 Minimum distances of 100 m should be maintained between the discharge points of construction site runoff and the existing WSD saltwater intake and EMSD cooling water intake. 	✓
 The following good site measures should be adopted for the use of the existing barging facilities being operated by the MTR SCL Project: - All vessels should be sized so that adequate clearance is maintained between vessels and the seabed in all tide conditions, to ensure that undue turbidity is not generated by turbulence from vessel movement or propeller wash. - All hopper barges should be fitted with tight fitting seals to their bottom openings to prevent leakage of material. - Construction activities should not cause foam, oil, grease, scum, litter or other objectionable matter to be present on the water within the site. 	N/A
 Loading of barges and hoppers should be controlled to prevent splashing of material into the surrounding water. Barges or hoppers should not be filled to a level that will cause the overflow of materials or polluted water during loading or transportation. Whole construction site Contractor P WPCO, EIAO-TM Page 	
 The runoff and wastewater generated from the works areas should be treated so that it satisfies all the standards listed in the TM-DSS. 	Р
Reuse and recycling of the treated effluent from construction site runoff.	✓
 Weekly site audit should be carried out to check the implementation status of the recommended water quality impact mitigation measures throughout construction period. 	✓
 The construction programme should be properly planned to minimise soil excavation, if any, in rainy seasons. 	✓
Any exposed soil surfaces should be properly protected to minimise dust emission.	✓
 In areas where a large amount of exposed soils exist, earth bunds or sand bags should be provided. 	✓
 Exposed stockpiles should be covered with tarpaulin or impervious sheets at all times. 	✓
 The stockpiles of materials should be placed at locations away from any stream courses so as to avoid releasing materials into the water bodies. 	✓
 Final surfaces of earthworks should be compacted and protected by permanent work. 	✓
 Haul roads should be paved with concrete and the temporary access roads protected using crushed stone or gravel, wherever practicable. 	✓
 Wheel washing facilities should be provided at all site exits to ensure that earth, mud and debris would not be carried out of the works areas by vehicles. 	✓
Good site practices should be adopted to keep the site dry and tidy, such as clean the rubbish and litter on the construction sites.	√
Adequate temporary site drainage and pumping should be provided, if necessary.	Р
 Provide sufficient temporary toilets in the works areas. The toilet facilities should be more than 30 m from any watercourse. A licensed waste collector should be deployed to clean the temporary toilets on a regular basis. 	✓
 Notices should be posted at conspicuous locations to remind the workers not to discharge any sewage or wastewater into the nearby environment during the construction phase of the Project. 	✓

Water Quality Mitigation Measures during construction	Implementation Status
 Contractor must register as a chemical waste producer if chemical wastes would be produced from the construction activities. The Waste Disposal Ordinance (Cap 354) and its subsidiary regulations in particular the Waste Disposal (Chemical Waste) (General) Regulation should be observed and complied with for control of chemical wastes. 	√
 Any service shop and maintenance facilities should be located on hard standings within a bunded area, and sumps and oil interceptors should be provided. Maintenance of vehicles and equipment involving activities with potential for leakage and spillage should only be undertaken within the areas appropriately equipped to control these discharges. 	Р
Clean the construction sites on a regular basis.	✓
 Oil interceptor in car parking area shall be designed and constructed according to Practice Note for Authorized Persons, Registered Structural Engineers and Registered Geotechnical Engineers, APP-46 (PNAP 124) 	N/A
 Provide two sequential storage tanks to contain surface water with residual fertilizers and pesticides and third holding tank for incidental rainstorm 	N/A
Sewerage and Sewage Treatment Implications	
 Implementation of Sewer No. 1 and Sewer No.2 as proposed in Sections 7.2.2 - 7.2.3 of the EIA Report 	✓

Waste Management – Recommended Mitigation Measures

Waste Management Mitigation Measures during construction	Implementation Status
 Inert C&D materials (or public fills) will be used to form the ramps and other filling area as far as civil engineering design permits. 	✓
 The contractor should formulate waste management measures on waste minimization, storage, handling and disposal in a Waste Management Plan as part of Environmental Management Plan. 	√
 Adopt good site practice as follows: Provide training to workers on site cleanliness, waste management (waste reduction, reuse and recycle) and chemical handling procedures Provide sufficient waste collection points and regular removal Cover waste materials with tarpaulin or in enclosure during transportation Maintain drainage systems, sumps and oil interceptors Sort out chemical waste for proper handling and treatment onsite or offsite 	Р
 Adopt waste reduction measures as follows: Allocate area/containers for sorting, recovering and storing waste for reuse, recycle or disposal (e.g. demolition debris and excavated materials, general refuse like aluminium cans.) Remove waste from the Site for sorting once generated if no suitable space can be identified. Allocate area for proper storage of construction materials to prevent contamination Minimize wastage through careful planning and avoiding over-purchase of construction materials 	✓
 Store waste materials properly as follows: Avoid contamination by proper handling and storing waste Prevent erosion by covering waste Apply water spray on excavated materials Maintain and clean storage area regularly Sort and stockpile different materials at designated location to enhance reuse 	✓
 Apply for relevant waste disposal permits in accordance with the Waste Disposal Ordinance (Cap. 354), Waste Disposal (Charges for Disposal of Construction Waste) Regulation (Cap. 345) and the Land (Miscellaneous Provisions) Ordinance (Cap. 28), Dumping at Sea Ordinance (Cap. 466). 	✓
 Hire licensed waste disposal contractors for waste collection and removal. Dispose waste at licensed waste disposal facilities. 	✓
 Implement trip-ticket system for recording the amount of waste generated, recycled and disposed, including chemical wastes 	✓

Waste Management Mitigation Measures during construction	Implementation Status
 Reduce water content in wet spoil generated from piling work by mixing with dry materials. Only dispose treated spoil with less than 25% dry density to Public Fill Reception Facilities 	✓
Dispose dry waste or waste with less than 70% water content by weight to landfill	✓
 Follow the Code of Practice on the Packaging, Labelling and Storage of Chemical Waste as follows: 	✓
- Store chemical wastes with suitable containers. Seal and maintain the container to avoid leakage or spillage during storage, handling and transport	
 Label chemical waste containers in both English and Chinese with instructions in accordance to Schedule 2 of the Waste Disposal (Chemical Waste) (General) Regulation 	
- The container capacity should be smaller than 450 litres unless agreed by the EPD	
Comply with the requirement of the chemical storage area:	Р
- Store only chemical waste and label clearly the chemical characters of the waste	
Have at least 3 sides enclosed and protected from rainfall with cover Provide sufficient ventilation	
- Have impermeable floor and has bunds to contain 110% of the capacity of the largest container or 20% of the total volume of the stored waste in the area, whichever is larger - Adequately spaced incompatible materials	
Transfer used lubricants, waste oils and other chemicals to oil recycling companies, if possible, and empty oil drums for reuse or refill. No direct or indirect discharge is permitted	✓
 Hire licensed chemical waste disposal contractors for waste collection and removal. Dispose chemical waste at the approved Chemical Waste Treatment Centre at Tsing Yi or other licensed facility 	√
Hire reputable waste collector to separately collect and dispose general refuse from other wastes. Cover the waste to prevent being blown away	✓
 The hauling of C&D materials shall follow established environmental mitigation measures as stated in Practice Note for Registered Contractors No. 17 "Control of Environmental Nuisance from Construction Sites" issued by the Buildings Department 	✓
 Provide recycling bins for sorting out recyclables for collection by recycling companies. Non- recyclables should be removed to designated landfills every day by licensed collectors to prevent environmental and health nuisance. 	✓
 Organize training and reminders to site staff on waste minimization through avoidance and reduction, reusing and recycling 	✓
 Bentonite slurry which will not be reused shall be disposed of from the Site as soon as possible. Residual used dewatered bentonite slurry should be disposed to a public filling area and liquid bentonite slurry if mixed with inert fill material should be disposed to a public filling area. 	N/A
If chemical wastes were to be produced at the construction site, the Contractor would be required to register with the EPD as a Chemical Waste Producer, and to follow the guidelines stated in the Code of Practice on the Packaging, Labelling and Storage of Chemical Wastes. Good quality containers compatible with the chemical wastes should be used, and incompatible chemicals should be stored separately. Appropriate labels should be securely attached on each chemical waste container indicating the corresponding chemical characteristics of the waste such as explosive, flammable, oxidizing, irritant, toxic, harmful, corrosive, etc. The Contractor shall use a licensed collector to transport the chemical wastes.	~
 The licensed collector shall deliver the waste to the Chemical Waste Treatment Centre at Tsing Yi, or other licensed facility, in accordance with the Waste Disposal (Chemical Waste) (General) Regulation 	
 Carry out weekly site inspection to check the implementation status of the recommended waste management measures. 	✓
 The barging of C&DM for this Project shall use the existing Kai Tak Barging Facility (KTBF), or otherwise approved by the Director. 	N/A

Ecology – Recommended Mitigation Measures

Ecology Mitigation Measures during construction	Implementation Status
Erection of hoarding, fencing or provision of clear demarcation of work zone	✓

Ecology Mitigation Measures during construction	Implementation Status
 Designate areas for placement of equipment, building materials and wastes away from drainage channels 	✓
 Carry out weekly site inspection to check the implementation status and the effectiveness of the proposed mitigation measures 	✓
andscape and Visual – Recommended Mitigation Measures	
Landscape and Visual Mitigation Measures during construction	Implementation Status
Construction Lighting Control All security floodlights for construction sites should be equipped with adjustable shields, frosted diffusers and reflective covers, and be controlled to minimize light pollution and night-time glare to the visual sensitive receivers (VSRs).	√
 Temporary Landscape Treatments Including vertical greening, pot planting and application of green roofing to site offices, Hydroseeding of site formation areas and short term greening of site boundaries and land not immediately developed. 	√
 Decoration of Hoarding Erection of screen hoardings should be designed appropriately to be compatible with the existing urban context, either brightly and imaginatively or with visually unobtrusive design and colours where more appropriate. 	√
All security floodlights for construction sites shall be equipped with adjustable shield, frosted diffusers and reflective covers, and be carefully controlled to minimize light pollution and night-time glare to nearby receivers	✓
Site inspection should be undertaken once every two weeks.	✓
 Compensatory Tree Planting A new parkland area is created in the project development to be used for the implementation of compensatory tree planting to offset the net loss of key landscape resources. It is recommended that 340 trees be planted in this regard and a compensatory tree planting proposal outlining the locations of tree compensation will be submitted separately in seeking relevant government department's approval in accordance with DEVB TC No.7/2015. 	N/A
Other – Recommended Mitigation Measures	
Relevant environmental permits/licences should be posted at all vehicle entrances/exits.	✓

Legend: ✓

Implemented Not implemented Partially implemented Not applicable × P N/A

Appendix L. Statistics on Environmental Complaints, Notification of Summons and Successful Prosecutions

Table L.1: Statistics on Environmental Complaints, Notifications of Summons and Successful Prosecutions

Reporting Period	Complaints	Notifications of Summons	Successful Prosecutions
This reporting period (December 2019)	0	0	0
From commencement data of construction to end of reporting month	4	0	0