MateriaLab Division, Fugro Development Centre, 5 Lok Yi Street. 17 M.S. Castle Peak Road.

5 Lok Yi Street, 17 M.S. Castle Peak Road, Tai Lam, Tuen Mun, N.T., Hong Kong. Tel : +852-2450 8233 Fax : +852-2450 6138 F-mail : mattab@fugro.com

E-mail: matlab@fugro.com.hk Website: www.materialab.com.hk



Contract No. EP/SP/58/08

Sludge Treatment Facilities

Quarterly Environmental Monitoring and Audit Report for December 2010 to February 2011

Report No.: 100440EN110260

Certified by

John K.M. Ho

(Environmental Team Leader)

Date

03 March 2011

MateriaLab Division, Fugro Development Centre, 5 Lok Yi Street, 17 M.S. Castle Peak Road, Tai Lam, Tuen Mun, N.T., Hong Kong. Telephone : +852-2450 8233
Telefax : +852-2450 6138
E-mail : matlab@fugro.com.hk
Website : www.fugro.com



CONTENTS

- 1. Executive Summary
- 2. Introduction
- 3. General Review
- 4. Construction Phase Environmental Monitoring and Audit
- 5. Summary of Complaints, Summons and Successful Prosecutions
- 6. Comments and Conclusions for December 2010 to February 2011

APPENDICES

Appendix 1:	Environmental Mitigation	Implementation Schedule
Appendix I.	Liviloiiiichtai wiitigation	implementation ochedule

Appendix 2: Graphical Presentation of Water Quality Monitoring Data

Appendix 3: Summary of Ecology Monitoring

Appendix 4: Summary of Landscape and Visual Impact Survey

Appendix 5: Summary of Waste Flow

Appendix 6: Event Action Plan for Water Quality

Appendix 7: Figures

Appendix 8: Work Program

TABLES

Table 3.1	Summary of Monitored Parameters
Table 3.2	Action and Limit Level for Water Quality
Table 3.3	Action Level for Landfill Gas Measurement
Table 4.1	Summary of Environmental Monitoring from December 2010 to February 2011
Table 4.2	Construction activity undertaken during December 2010 to February 2011
Table 4.3	Summary of Monitoring Non-Compliances

FIGURES

WENT Landfill Control Zone
Location of Project Site
Project Organisation Structure
Water Quality Monitoring Location

MateriaLab Division, Fugro Development Centre, 5 Lok Yi Street, 17 M.S. Castle Peak Road, Tai Lam, Tuen Mun, N.T., Hong Kong. Telephone : +852-2450 8233
Telefax : +852-2450 6138
E-mail : matlab@fugro.com.hk
Website : www.fugro.com



1. Executive Summary

The requisite construction works for the Environmental Protection Department Contract No. SP/EP/58/08 Sludge Treatment has commenced construction activity on 22nd December 2010. The requisite impact environmental monitoring comprising of water quality, ecology, landscape and visual impact was conducted throughout this review quarter period.

Air Quality and Noise Level

Accordance to EIA study, there is no sensitive receiver for air and noise located nears the construction area and hence dust and noise monitoring is not required.

Stream Water Quality

Fifteen non-compliance events regarding suspended solids and turbidity were recorded in the past three months.

Marine Water Quality

Piling work was commenced on 21st February 2011. Full compliance was achieved in the reporting quarter.

Landfill Gas Monitoring

No earth excavation works or works in confined space within the WENT Landfill Consultation Zone (See Figure 1.1) in the reporting quarter, there was no monitoring of landfill gas conducted.

Ecology

Routine ecology monitoring was carried out throughout the reporting quarter

Landscape and Visual Impact

Monitoring of landscape and visual impact was conducted to ensure compliance with the intended aims of the measures and the effectiveness of the mitigation measures.

Complaints

As far as the complaint on the construction work in respect of environmental protection and pollution control was concerned, there was no complaints received during this review quarter period.

MateriaLab Division, Fugro Development Centre, 5 Lok Yi Street, 17 M.S. Castle Peak Road, Tai Lam, Tuen Mun, N.T., Hong Kong. Telephone : +852-2450 8233
Telefax : +852-2450 6138
E-mail : matlab@fugro.com.hk
Website : www.fugro.com



2. Introduction

This quarterly report reviews the progress of the environmental monitoring and audit work associated with Contract No. SP/EP/58/08 Sludge Treatment Facilities in Nim Wan for the first quarter of construction activity from December 2010 to 24th February 2011.

The graphical plots of the monitoring data are presented in Appendix 2. Results of all heavy metals content were less than detection limit, no graphical presentation for marine water quality results included.

Summary of ecology monitoring, landscape and visual impact monitoring are attached in Appendix 3 and 4 respectively. Comments and conclusions for this review quarter are included.

MateriaLab Division,
Fugro Development Centre,
5 Lok Yi Street, 17 M.S. Castle Peak Road,
Tai Lam, Tuen Mun, N.T., Hong Kong.

Telephone : +852-2450 8233
Telefax : +852-2450 6138
E-mail : matlab@fugro.com.hk
Website : www.fugro.com



3. General Review

3.1 Background

The Contractor, VW-VES (HK) Limited, has been awarded a contract by the Environmental Protection Department of the Government of the Hong Kong Special Administrative Region for the Sludge Treatment Facilities. The location of the site is shown in Figure 3.1.

The program commenced in November 2010 and is anticipated to complete in 2013.

The construction schedule will be based on the major works associated with the project. The major works under this contract include:

Incineration Plant

- a) Sludge receiving, storage and feeding system
- b) Fluidized bed incinerators
- c) Waste heat recovery and power generation system
- d) Flue gas treatment system
- e) Ash storage and handling system
- f) Residue storage and handling system
- g) Fluidized bed sand storage and handing system
- h) Reagent reception and storage system
- i) Process control and monitoring system

Ancillary and supporting Facilities

- a) Weighbridge
- b) Site security
- c) Administration building
- d) Vehicle washing facilities
- e) Maintenance workshop and utility yard
- f) Drainage system
- g) Sewerage system
- h) Sewage treatment works
- j) Water supply system
- k) Deodorization system

The project organisation with respect to environmental protection works is shown in Figure 3.2, which indicates responsibilities and lines of communication of the various parties concerned.

MateriaLab Division, Fugro Development Centre, 5 Lok Yi Street, 17 M.S. Castle Peak Road, Tai Lam, Tuen Mun, N.T., Hong Kong. Telephone : +852-2450 8233
Telefax : +852-2450 6138
E-mail : matlab@fugro.com.hk
Website : www.fugro.com



3.2 Summary of Environmental Monitoring and Audit (EM&A) Requirements

The EM&A program requires the monitoring of water quality prior to the commencement of and during the construction. A baseline report was prepared in December 2010 for the contract based on monitoring data acquired before the commencement of construction works.

Impact monitoring of water quality is to be undertaken at the designated monitoring stations. The monitored parameters are summarized in Table 3.1.

Action and Limit (AL) levels are established based on the data from the baseline report. Should the monitoring results indicate any non-compliance of AL levels, actions according to the Event / Action Plan in Appendix 7 are to be followed and appropriate environmental mitigation measures as in Appendix 3 are to be implemented to rectify the situation. The implementation status of mitigation measures is also shown in Appendix 1.

Impact ecology and visual survey monitoring are to be conducted at the construction area on regular basis. Monitoring parameters are tabulated in Table 3.1.

Landfill gas monitoring is required whenever there is excavation deeper than 300 mm or works conducted in confined space within the WENT Landfill Consultation Zone (see Figure 1.1)

The Contractors (VW-VES (HK) Limited) is responsible for waste control within the construction site, removal of the waste material produced from the site and to implement any mitigation measures to minimize waste or redress problems arising from the waste from the site. The waste material may include any sewage, waste water or effluent containing sand, cement, silt or any other suspended or dissolved material to flow from the site onto any adjoining land, storm sewer, sanitary water, or any waste matter or refuse to be deposited anywhere within the site or onto any adjoining land.

The Contractor shall also pay attention to the Waste Disposal Ordinance, the Dumping at Sea Ordinance, the Public Health and Municipal Services Ordinance and the Water Pollution Control Ordinance, and carry out the appropriate waste management work. The relevant licence/permit, such as the effluent discharge licence, the chemical waste producer registration, etc. shall be obtained. The Contractor shall refer to the relevant booklets issued by EPD when applying for the licence/permit.

The environmental mitigation measures and status for waste management are summarized in Appendix 1.

Table 3.1 Summary of Monitored Parameters

Parameters	Monitored Items	Number of Stations	Frequency	Requirement
Marine water	CadmiumChromiumAluminium	2 monitoring stations and 1 control station	Three days per week for mid-ebb and mid-flood tides during foundation piling of the STF.	Sampling is taken at three water depths, namely, 1m below water surface, mid-depth and 1m above sea

MateriaLab Division, Fugro Development Centre, 5 Lok Yi Street, 17 M.S. Castle Peak Road, Tai Lam, Tuen Mun, N.T., Hong Kong.

 Telephone
 : +852-2450 8233

 Telefax
 : +852-2450 6138

 E-mail
 : matlab@fugro.com.hk

 Website
 : www.fugro.com



Stream water	 pH Turbidity Suspended solids Dissolved oxygen 	3 monitoring stations and 2 control stations	Three days per week for mid-ebb and mid-flood tides during site formation and foundation piling of the STF and construction of the access road.	bed, except where the water depth be less than 6m, in which case the middepth station may be omitted. Shall the water depth be less than 3m, only the mid-depth station will be monitored. Two consecutive measurements of DO concentration, DO saturation, turbidity and pH are taken at mid-depth at each location. Water samples for SS measurement is collected at the
Ecology	Site condition and Bird Monitoring	Whole Middle Lagoon and 20 m from the boundary of the Lagoon	 Monthly monitoring for avifauna. Habitat monitoring at least twice per month. Monthly Vegetation monitoring. 	same depth at each location. Avifauna and their behavior. All birds seen and heard should be identified and counted. Signs of breeding of birds. Coverage of water and PFA filling activities in Middle Lagoon.
Landscape and Visual Impact	All measures, including compensat ory planting, undertaken by both the Contractor and the specialist Landscape Sub-Contractor.	East Lagoon	Biweekly	Ensure compliance with the intended aims of the measures and the effectiveness of the mitigation measures.
Landfill gas	Oxygen Methane Carbon dioxide	Excavation, operation in chamber and confined space within the WENT Landfill	During the operation	Excavation between 300mm to 1 m deep: Directly after the excavation has been

MateriaLab Division, Fugro Development Centre, 5 Lok Yi Street, 17 M.S. Castle Peak Road, Tai Lam, Tuen Mun, N.T., Hong Kong. Telephone : +852-2450 8233
Telefax : +852-2450 6138
E-mail : matlab@fugro.com.hk
Website : www.fugro.com



Control Zono	o o more lo to d
Control Zone.	completed.
(See Figure	 Periodically
1.1)	whilst the
<i>'</i>	excavation
	remains open.
	Excavation deeper
	than 1m:
	 At ground
	surface before
	excavations
	commences.
	- Immediately
	before any
	worker enters
	the excavation
	 At the
	beginning of
	each working
	day for the
	entire period
	the excavation
	remains open
	 Periodically
	whilst the
	excavation
	remains open
	remains open

3.3 Action and Limit Levels

Water Quality Limit

Environmental auditing on the monitoring data is to be undertaken based on the Action and Limit (AL) levels for water quality to check against any non-compliances.

The AL levels for monitored parameters are formulated from the baseline monitoring data. The AL levels for marine and stream water quality are tabulated in Table 3.2.

Table 3.2 Action and Limit Levels for Marine and Stream Water Quality

Parameter	Action Level	Limit Level		
DO in mg/L	≤ 5.16	≤ 4		
(mid-depth)				
SS in mg/L	≥ 41 or 120% of control	≥ 85 or 130% of control		
(mid-depth)	station's SS on the same day	station's SS on the same day		
	of measurement	of measurement		
Turbidity in NTU	≥ 36.4 or 120% of control	≥ 78.9 or 130% of control		
(mid-depth)	station's turbidity on the same	station's turbidity on the		
	day of measurement	same day of measurement		
рН	pH ≤7.55 or pH ≥ 8.11	pH ≤ 6 or pH ≥ 9		
Cadmium in µg/L	≥ 0.5	≥ 0.5		
Chromium in µg/L	≥ 1	≥ 1		
Aluminium in µg/L	≥ 20	≥ 20		

Notes:

- 1. For DO, non-compliance of the water quality limits occurs when monitoring result is lower than the limits.
- 2. For SS and turbidity, non-compliance of the water quality limits occurs when monitoring result is higher than the limits.

MateriaLab Division, Fugro Development Centre, 5 Lok Yi Street, 17 M.S. Castle Peak Road, Tai Lam, Tuen Mun, N.T., Hong Kong.

 Telephone
 : +852-2450 8233

 Telefax
 : +852-2450 6138

 E-mail
 : matlab@fugro.com.hk

 Website
 : www.fugro.com



Landfill Gas Limit

Depending on the results of the measurements, actions required will be vary and should be set down by the Safety Officer or other appropriately qualified person. The actions shown in Table 3.3 should be referred as the minimum requirements to be encompassed.

Table 3.3 Action Level for Landfill Gas measurement

Parameter	Measurement	Action				
Oxygen	<19 %	 Ventilate to restore oxygen to >19 % 				
	<18 %	 Stop works Evacuate personnel/prohibit entry Increase ventilation to restore oxygeto >19 % 				
Methane	>10 % LEL (i.e. >0.5 % by volume)	 Prohibit hot works Ventilate to restore methane to <10 % LEL 				
	>20 % LEL (i.e. >1 % by volume)	 Stop works Evacuate personnel/prohibit entry Increase ventilation to restore methane to <10 % LEL 				
Carbon dioxide	>0.5 %	 Ventilate to restore carbon dioxide to <0.5 % 				
	>1.5 %	 Stop works Evacuate personnel/prohibit entry Increase ventilation to restore carbon dioxide to <0.5 % 				

MateriaLab Division, Fugro Development Centre, 5 Lok Yi Street, 17 M.S. Castle Peak Road, Tai Lam, Tuen Mun, N.T., Hong Kong. Telephone : +852-2450 8233
Telefax : +852-2450 6138
E-mail : matlab@fugro.com.hk
Website : www.fugro.com



4. Construction Phase Environmental Monitoring and Audit

- 4.1. Review of the construction phase environmental monitoring
- 4.1.1 Impact water quality monitoring was performed at three locations with two control stations at Tsang Kok Stream; and two marine locations with one control station in Deep Bay Zone. Ecology and Visual Impact monitoring was carried out at the East and the Middle Lagoon. The locations of the water monitoring station selected as the nearest water sensitive receivers are shown in Figure 4.1 and 4.2 of Appendix 8.

Table 4.1 Summary of Environmental Monitoring from December 2010 to 24th February 2011

Monitored Parameter		December 2010	January 2011	February 2011	
	DO, DOS, pH,				
Stream water	SS, Temp and	3	13	10	
	Turbidity				
Marine water	Cd, Cr and Al	0	0	4	
	Avifauna	1	1	1	
Ecology	Habitat	2	2	2	
	Vegetation	1	1	1	
	Compliance of				
Landscape	mitigation	1	2	2	
	measures				

- 4.1.1.2 There was no excavation or works carried out in confined space within the WENT Landfill Consultation Zone, no landfill gas monitoring was conducted in the reporting quarter.
- 4.2 Synopsis of work undertaken during this quarter

During this quarter in review, construction activity undertaken by the contractor is listed in Table 4.2.

Table 4.2 Construction activity undertaken during December 2010 to February 2011

Month	Construction task item		
December 2010 to	Site clearance, site office/facilities establishment, ground		
February 2011 investigation, top layer PFA compaction, backfill at a few			
	areas and trial piling works.		

MateriaLab Division, Fugro Development Centre, 5 Lok Yi Street, 17 M.S. Castle Peak Road, Tai Lam, Tuen Mun, N.T., Hong Kong.

Telephone +852-2450 8233 : +852-2450 6138 Telefax E-mail : matlab@fugro.com.hk Website : www.fugro.com



4.3 Audit summary of non-compliances of the environmental quality performance limits from December 2010 to February 2011

Water Quality

The summary of non-compliance is shown in Table 4.3.

Table 4.3 Summary of Monitoring Non-Compliance

Monitored		December 2010		January 2011		February 2011	
Parameter		Action	Limit	Action	Limit	Action	Limit
	Turbidity	0	0	0	0	1	5
Stream water	Suspended Solid	0	0	0	0	0	9
	рН	0	0	0	0	0	0
	Dissolved oxygen	0	0	0	0	0	0
Marina	Cadmium	-	-	-	-	0	0
Marine water	Chromium	-	-	-	-	0	0
	Aluminium	-	-	-	-	0	0

Remark:

Ecology Monitoring

No non-compliance was recorded in the reporting quarter.

Landscape and Visual Monitoring

No non-compliance was recorded in the reporting quarter.

Landfill Gas Monitoring

No monitoring was performed in the reporting quarter since no excavation and work inside confined space in progress within the WENT Landfill Consultation Zone.

^{1.} The number of non-compliances is shown

^{2.} Impact marine monitoring was commenced on 17th February 2011

MateriaLab Division, Fugro Development Centre, 5 Lok Yi Street, 17 M.S. Castle Peak Road, Tai Lam, Tuen Mun, N.T., Hong Kong.

 Telephone
 : +852-2450 8233

 Telefax
 : +852-2450 6138

 E-mail
 : matlab@fugro.com.hk

 Website
 : www.fugro.com



4.4 Review of the events of non-compliance

Stream Water Quality

Exceedance events of turbidity and suspended solids were recorded at various monitoring stations. The scenario was deemed to low turbidity and suspended solids of control station, C2. The level of both turbidity and suspended solids at all three monitoring locations, i.e. W1, W2 and W3, are at similar level as that before the piling work commenced. The exceedances are not related to the construction activities.

4.5 Action taken in the event of non-compliance

Stream Water Quality

In this reporting quarter, there were fifteen events of reported exceedances based on the pre-established levels which are not related to the construction activities.

MateriaLab Division, Fugro Development Centre, 5 Lok Yi Street, 17 M.S. Castle Peak Road, Tai Lam, Tuen Mun, N.T., Hong Kong.

 Telephone
 : +852-2450 8233

 Telefax
 : +852-2450 6138

 E-mail
 : matlab@fugro.com.hk

 Website
 : www.fugro.com



5. Summary of Complaints, Summons and Successful Prosecutions

No documented correspondence regarding complaints, summons and successful prosecutions in association with the construction activities was received in this three months period under review.

MateriaLab Division, Fugro Development Centre, 5 Lok Yi Street, 17 M.S. Castle Peak Road, Tai Lam, Tuen Mun, N.T., Hong Kong. Telephone : +852-2450 8233
Telefax : +852-2450 6138
E-mail : matlab@fugro.com.hk
Website : www.fugro.com



6. Comments and Conclusions for December 2010 to February 2011

Air Quality

There is no nearby sensitive receiver identified by EIA study hence dust monitoring is not required. The site activities performed in the reporting quarter including vegetation removal, top layer PFA compaction and trial piling works, did not cause significant dust impact. However, the Contractor should deploy necessary dust mitigation measures to reduce potential impacts from construction works to a minimum, which include frequent water spraying at dust generation areas.

Noise Level

Same as air quality, no sensitive receiver is close to the construction site. In the past three months deterioration of the environment noise level is noted.

After commencement of piling works, contractor should deploy necessary noise mitigation measures to minimize the influence to the wildlife in the Middle Lagoon. Close monitoring of any impact to the habitat will be in place

Water Quality

Stream water

During this reviewed month, non-compliance of turbidity and suspended solids was recorded according to the established levels. The causes were substantially attributable to (1) Influent of the Deep Bay Zone and (2) The low turbidity and suspended solids content at control station, C2. Impact monitoring data indicates the water quality is similar to that of baseline level. The construction activities were located in the North part of the Lagoon and far apart from the Tsang Kok Stream. Hence, the exceedance recorded is not related to the construction activities.

Marine water

Monitoring of marine water was started on 17th February 2011. As far as concern, full compliance of heavy metal content is achieved that indicates the piling work did not cause leaching of PFA leachate into the nearby Deep Bay Zone.

Ecology monitoring

Contractor has followed the mitigation measures to prevent any disturbance to the wildlife in the Middle Lagoon. After commencement of the piling work on 21st February 2011, no significant impact to the wildlife was observed. However, the impact of the piling work will be monitored closely.

Summary of ecology survey is presented in Appendix 3.

MateriaLab Division,
Fugro Development Centre,
5 Lok Yi Street, 17 M.S. Castle Peak Road,
Tai Lam, Tuen Mun, N.T., Hong Kong.

 Telephone
 : +852-2450 8233

 Telefax
 : +852-2450 6138

 E-mail
 : matlab@fugro.com.hk

 Website
 : www.fugro.com



Landscape and Visual Impact Monitoring

In general, the implementation of the proposed measures in construction phase were followed and no non-compliance was observed in the review quarter. Summary of observation during the reporting quarter is enclosed in Appendix 4.

Waste Management Status

C&D Waste No C&D waste was generated during the reporting quarter.

General refuse General refuse including paper/cardboard, metal, plastic and other

refuse were collected by registered collector and sent to WENT

landfill.

Chemical waste Mainly used paint containers with residual paint that were

collected by registered collector.

Wastewater No construction waste water was generated and discharged

during this quarter.

Waste flow summary for the previous months is attached in Appendix 5.

MateriaLab Division, Fugro Development Centre, 5 Lok Yi Street, 17 M.S. Castle Peak Road, Tai Lam, Tuen Mun, N.T., Hong Kong.

 Telephone
 : +852-2450 8233

 Telefax
 : +852-2450 6138

 E-mail
 : matlab@fugro.com.hk

 Website
 : www.fugro.com



Appendix 1

Environmental Mitigation Implementation Schedule

MateriaLab Division,Tel: +852-2450 8233Fugro Development Centre,Fax: +852-2450 61385 Lok Yi Street, 17 M.S. Castle Peak Road,E-mail: matlab@fugro.com.hkTai Lam, Tuen Mun, N.T., Hong Kong.Website: www.materialab.com.hk



Table 1. Implementation Schedule and Status of Proposed Air Quality Mitigation Measures

Environmental Protection Measures / Mitigation Measures	Location / Timing	Implementatio n Agent					Relevant Legislation and Guidelines
			De	С	0	De	
Implementation of the Air Pollution Control (Construction Dust) Regulation and good site practices: • Use of regular watering, with complete coverage, to reduce dust emissions from exposed site surfaces and upproved reads, particularly during dry weather.	Work site / During the construction period	Contractor	S	√		С	Air Pollution Control (Construction Dust) Regulation
 Use of frequent watering for particularly dusty construction areas and areas close to ASRs. 				V			
Side enclosure and covering of any aggregate or dusty material storage piles to reduce emissions. Where this is not practicable owing to frequent usage, watering shall be applied to aggregate fines.				√ √			
Open stockpiles shall be avoided or covered. Where possible, prevent placing dusty material storage piles near ASRs.				V			
Tarpaulin covering of all dusty vehicle loads transported to, from and between site locations.				√			
Establishment and use of vehicle wheel and body washing facilities at the exit points of the site.							
Provision of wind shield and dust extraction units or similar dust mitigation measures at the loading points, and use of water sprinklers at the loading area where dust generation is likely during the loading process of loose material, particularly in dry seasons/ periods.				√ √			
	 Implementation of the Air Pollution Control (Construction Dust) Regulation and good site practices: Use of regular watering, with complete coverage, to reduce dust emissions from exposed site surfaces and unpaved roads, particularly during dry weather. Use of frequent watering for particularly dusty construction areas and areas close to ASRs. Side enclosure and covering of any aggregate or dusty material storage piles to reduce emissions. Where this is not practicable owing to frequent usage, watering shall be applied to aggregate fines. Open stockpiles shall be avoided or covered. Where possible, prevent placing dusty material storage piles near ASRs. Tarpaulin covering of all dusty vehicle loads transported to, from and between site locations. Establishment and use of vehicle wheel and body washing facilities at the exit points of the site. Provision of wind shield and dust extraction units or similar dust mitigation measures at the loading points, and use of water sprinklers at the loading area where dust generation is likely during the loading process of loose material, particularly in dry 	Implementation of the Air Pollution Control (Construction Dust) Regulation and good site practices: • Use of regular watering, with complete coverage, to reduce dust emissions from exposed site surfaces and unpaved roads, particularly during dry weather. • Use of frequent watering for particularly dusty construction areas and areas close to ASRs. • Side enclosure and covering of any aggregate or dusty material storage piles to reduce emissions. Where this is not practicable owing to frequent usage, watering shall be applied to aggregate fines. • Open stockpiles shall be avoided or covered. Where possible, prevent placing dusty material storage piles near ASRs. • Tarpaulin covering of all dusty vehicle loads transported to, from and between site locations. • Establishment and use of vehicle wheel and body washing facilities at the exit points of the site. • Provision of wind shield and dust extraction units or similar dust mitigation measures at the loading points, and use of water sprinklers at the loading area where dust generation is likely during the loading process of loose material, particularly in dry	Implementation of the Air Pollution Control (Construction Dust) Regulation and good site practices: • Use of regular watering, with complete coverage, to reduce dust emissions from exposed site surfaces and unpaved roads, particularly during dry weather. • Use of frequent watering for particularly dusty construction areas and areas close to ASRs. • Side enclosure and covering of any aggregate or dusty material storage piles to reduce emissions. Where this is not practicable owing to frequent usage, watering shall be applied to aggregate fines. • Open stockpiles shall be avoided or covered. Where possible, prevent placing dusty material storage piles near ASRs. • Tarpaulin covering of all dusty vehicle loads transported to, from and between site locations. • Establishment and use of vehicle wheel and body washing facilities at the exit points of the site. • Provision of wind shield and dust extraction units or similar dust mitigation measures at the loading points, and use of water sprinklers at the loading area where dust generation is likely during the loading process of loose material, particularly in dry	Implementation Agent Agent	Measures Coation / Timing Implementation Agent Agent De s	Location / Timing	Location / Himing



EIA Ref#	Environmental Protection Measures / Mitigation Measures	Location / Timing	Implementation Agent	Implementation Stages*				Relevant Legislation and Guidelines
				Des	С	0	Dec	
	 Imposition of speed controls for vehicles on unpaved site roads. Ten kilometers per hour is the recommended limit. 				√			
	 Where possible, routing of vehicles and positioning of construction plant should be at the maximum possible distance from ASRs. 				√			
	 Instigation of an environmental monitoring and auditing program to monitor the construction process in order to enforce controls and modify method of work if dusty conditions arise. 				√			

[#] All recommendations and requirements resulted during the course of EIA/EA Process, including ACE and / or accepted public comment to the proposed project.

- Des Design, C Construction, O Operation, and Dec Decommissioning
- N/A The associated activities are not in progress during the monitoring month, √ The proposed mitigation measures is implemented

MateriaLab Division,Tel: +852-2450 8233Fugro Development Centre,Fax: +852-2450 61385 Lok Yi Street, 17 M.S. Castle Peak Road,E-mail: matlab@fugro.com.hkTai Lam, Tuen Mun, N.T., Hong Kong.Website: www.materialab.com.hk



Table 2. Implementation Schedule of Proposed Human Health Risk Mitigation Measures

EIA Ref#	Environmental Protection Measures / Mitigation Measures	Location / Timing	Implementation Agent	Imple Stage	ement es*	ation		Relevant Legislation and Guidelines
				Des	С	0	Dec	
	Human Health Risk Associated with Radon							
	Prevention of radon influx from the PFA to the STF buildings A soil cover can be provided beneath the buildings on top of ash lagoon prior to construction works because it reduces the level of radon influx significantly	STF buildings / During the design, construction and operation of the STF.	Contractor / STF Operator	√	√ N/A	V		EPD's ProPECC Note PN 1/99 Control of Radon Concentration in New Buildings Appendix 2
	Slab-on-grade can be an option on foundation design				N/A N/A			
	 Soil suction can also prevent radon from entering the building by drawing the radon from below the building and venting it through a pipe, or pipes, to the air above the building. 							
	 Provision of Sufficient ventilation of the interior of the STF buildings Forced and natural ventilation should be introduced properly to enhance air exchange rate 				N/A			
	 in the STF buildings. Basement areas should be pressurized by using a fan to blow air into the basement areas from outdoors is suggested. This would create enough pressure at the lowest level indoors to prevent radon from entering into the STF buildings. 				N/A			
	Regular maintenance for the floor slabs and walls Cracks and other openings in the foundation should be properly sealed to reduce radon ingress. Sealing the cracks limits the flow of radon into the				N/A			

The copyright of this document is owned by Fugro Technical Services Limited. It may not be reproduced except with prior written approval from the Company.



building thereby making other radon reduction				
techniques more effective and cost-efficient. It also				
reduces the loss of conditioned air.				

- # All recommendations and requirements resulted during the course of EIA/EA Process, including ACE and / or accepted public comment to the proposed project.
- Des Design, C Construction, O Operation, and Dec Decommissioning
- N/A The associated activities are not in progress during the monitoring month, √ The proposed mitigation measures is implemented

MateriaLab Division,Tel: +852-2450 8233Fugro Development Centre,Fax: +852-2450 61385 Lok Yi Street, 17 M.S. Castle Peak Road,E-mail: matlab@fugro.com.hkTai Lam, Tuen Mun, N.T., Hong Kong.Website: www.materialab.com.hk



Table 3. Implementation Schedule of Proposed Waste Management Measures

EIA Ref#	Environmental Protection Measures / Mitigation Measures	Location / Timing	ocation / Timing Implementatio n Agent Implementatio		n	Relevant Legislation and Guidelines		
			_	De s	С	0	Dec	
S5.5.1	Good Site Practices Recommendations for good site practices during the construction activities include:	Work site / During the construction period	Contractor					Waste Disposal Ordinance (Cap.354)
	Nomination of an approved person, such as a site manager, to be responsible for good site practices, arrangements for collection and effective disposal to an appropriate facility, of all wastes generated at the site				√			ETWB TCW No. 19/2005
	Training of site personnel in proper waste management and chemical handling procedures							
	Provision of sufficient waste disposal points and regular collection of waste				√			
	Appropriate measures to minimize windblown litter and dust during transportation of waste by either covering trucks or by transporting wastes in enclosed containers				1			
	Regular cleaning and maintenance programme for drainage systems, sumps and oil interceptors.				1			
					$\sqrt{}$			
S5.5.1	Waste Reduction Measures	Work site / During planning & design	Contractor					
	Waste reduction is best achieved at the planning and design stage, as well as by ensuring the implementation of good site practices. Recommendations to achieve waste reduction include:	stage, and construction stage			V			



EIA Ref#	Environmental Protection Measures / Mitigation Measures	Location / Timing	Implementatio n Agent	In	nplem Sta	entati ges*	on	Relevant Legislation and Guidelines
				De s	С	0	De c	
	The design of the foundation works should minimize the amount of excavated material to be generated.				N/A			
	Excavated soil should be reused on site as far as possible, e.g. for landscape works, in order to minimize the amount of public fill to be disposed off-site.				√			
	 Segregation and storage of different types of waste in different containers, skips or stockpiles to enhance reuse or recycling of materials and their proper disposal. 				√			
	Encourage collection of aluminium cans by individual collectors by providing separate labelled bins to enable this waste to be segregated from other general refuse generated by the work force				√			
	 Proper storage and site practices to minimize the potential for damage or contamination of construction materials. 				√			
	 Plan and stock construction materials carefully to minimize amount of waste generated and avoid unnecessary generation of waste. 				√			
S5.5.1	General Refuse General refuse should be stored in enclosed bins or compaction units separate from C&D material. A reputable waste collector should be employed by the contractor to remove general refuse from the site, separately from C&D material. Preferably an enclosed and covered area should be provided to reduce the occurrence of 'wind blown' light material.	Work site / During the construction period	Contractor		V			Public Health and Municipal Services Ordinance (Cap. 132)



EIA Ref#	Environmental Protection Measures / Mitigation	Location / Timing	Implementation	lm	•	c		Relevant
EIA Rei #	Measures	_	Agent	Des	С	0	_	Legislation and Guidelines
S5.5.1	Construction and Demolition Material							
	In order to minimize the impact resulting from collection and transportation of C&D material for off-site disposal, the excavated material arising from site formation and foundation works should be reused on-site as backfilling material and for landscaping works as far as practicable. Other mitigation requirements are listed below:	Work site / During design stage & construction period	Contractor	√	√			ETWB TCW No. 33/2002 ETWB TCW No. 19/2005 ETWB TCW No. 31/2004
	A Waste Management Plan, which becomes part of the Environmental Management Plan, should be prepared in accordance with ETWB TCW No.19/2005. A recording system for the amount of wastes.				√ √			
	 A recording system for the amount of wastes generated, recycled and disposed (including the disposal sites) should be proposed. In order to monitor the disposal of C&D material at public filling facilities and landfills and to control flytipping, a trip-ticket system should be included. One may make reference to ETWB TCW No. 31/2004 for details. 				1			
S5.5.1	Chemical Waste If chemical wastes are produced at the construction site, the Contractor would be required to register with the EPD as a Chemical Waste Producer and to follow the guidelines stated in the Code of Practice on the Packaging, Labelling and Storage of Chemical Wastes. Good quality containers compatible with the chemical wastes should be used, and incompatible	Work site / During the construction period	Contractor		√			Waste Disposal (Chemical Waste)(General) Regulation)

MateriaLab Division, Tel : +852-2450 8233
Fugro Development Centre, Fax : +852-2450 6138
5 Lok Yi Street, 17 M.S. Castle Peak Road, Tai Lam, Tuen Mun, N.T., Hong Kong. Website : www.materialab.com.hk



EIA Ref#	Environmental Protection Measures / Mitigation	Location / Timing	Implementation	lm	pleme Stag		n	Relevant Legislation and
	Measures	3	Agent	Des	С	0	De c	Guidelines
	chemicals should be stored separately. Appropriate labels should be securely attached on each chemical waste container indicating the corresponding chemical characteristics of the chemical waste, such as explosive, flammable, oxidizing, irritant, toxic, harmful, corrosive, etc. The Contractor shall use a licensed collector to transport and dispose of the chemical wastes, to either the Chemical Waste Treatment Centre at Tsing Yi, or another licensed facility, in accordance with the Waste Disposal (Chemical Waste) (General) Regulation.							

All recommendations and requirements resulted during the course of EIA/EA Process, including ACE and / or accepted public comment to the proposed project.

- Des Design, C Construction, O Operation, and Dec Decommissioning
- N/A The associated activities are not in progress during the monitoring month, √ The proposed mitigation measures is implemented

MateriaLab Division,Tel: +852-2450 8233Fugro Development Centre,Fax: +852-2450 61385 Lok Yi Street, 17 M.S. Castle Peak Road,E-mail: matlab@fugro.com.hkTai Lam, Tuen Mun, N.T., Hong Kong.Website: www.materialab.com.hk



Table 4. Implementation Schedule of Proposed Land Contamination Preventive Measures

EIA Ref#	Environmental Protection Measures / Mitigation Measures	Location / Timing	Implementation Agent	Imple Stage	menta es*	tion		Relevant Legislation and Guidelines
				Des	С	0	Dec	
S5.6.3	 Fuel Oil Tank Construction and Test The fuel tank to be installed should be of specified durability Double skin tanks are preferable Underground fuel storage tank to be installed should be placed within a concrete pit The concrete pit shall be accessible to allow regular tank integrity tests to be carried out at regular intervals The tank integrity tests should be conducted by an independentqualified surveyor or structural engineer Any potential problems identified in the test should be rectified as soon as possible 	Fuel Oil Storage Tank /Design, Construction and Operation Phase	Contractor/ STF Operator	V	√	1		
S5.6.3	 Fuel Oil Pipeline Construction and Test Installation of aboveground fuel oil pipelines is preferable; if underground pipelines are unavoidable, concrete lined trenches should be constructed to contain the pipelines Double skin pipelines are preferable Distance between the fuel oil refuelling points and the fuel oil storage tank shall be minimized The integrity tests for the pipelines should be conducted by an independent qualified surveyor or structural engineer at regular intervals Any potential problems identified in the test should be rectified as soon as possible 	Fuel Oil Pipelines/ Design, Construction and Operation Phase	Contractor/ STF Operator	V	\ \ \ \	V		
S5.6.3	Fuel Oil Leakage Detection Installation of leak detection device at storage tank and pipelines	Fuel Oil Storage Tank and Pipelines/ Design, Construction and	Contractor/ STF Operator	V	V	V		

MateriaLab Division, Tel : +852-2450 8233
Fugro Development Centre, Fax : +852-2450 6138
5 Lok Yi Street, 17 M.S. Castle Peak Road, E-mail : matlab@fugro.com.hk
Tai Lam, Tuen Mun, N.T., Hong Kong. Website : www.materialab.com.hk



All recommendations and requirements resulted during the course of EIA/EA Process, including ACE and / or accepted public comment to the proposed project.

- Des Design, C Construction, O Operation, and Dec Decommissioning
- N/A The associated activities are not in progress during the monitoring month, √ The proposed mitigation measures is implemented

MateriaLab Division, Tel :+852-2450 8233
Fugro Development Centre, Fax :+852-2450 6138
5 Lok Yi Street, 17 M.S. Castle Peak Road, Tai Lam, Tuen Mun, N.T., Hong Kong. Website : www.materialab.com.hk



Table 5. Implementation Schedule of Proposed Water Pollution Control Measures

EIA Ref#	Environmental Protection Measures / Mitigation Measures	Location / Timing	Implementation Agent	Implementation Stages*		Relevant Legislation and		
				Des	С	0	Dec	Guidelines
S6.7.2	Construction Runoff and Drainage	Work site / During the construction period	Contractor		V			ProPECC PN 1/94; WPCO
	 Site practices outlined in ProPECC PN 1/94 "Construction Site Drainage" shall be followed as far as practicable in order to minimize surface runoff and the chance of erosion: At the start of site establishment, internal drainage works and erosion and sedimentation control facilities shall be implemented. Channels, earth bunds or sand bag barriers shall be provided on site to direct stormwater to silt removal facilities. The detailed design and 				N/A			
	installation of the temporary on-site drainage system shall be undertaken by the contractor prior to the commencement of construction. • Before commencing any site formation work, all sewer and drainage connections shall be sealed				√			
	to prevent debris, soil, sand etc. from entering public sewers/drains.				√			
	Boundaries of earthworks shall be surrounded by dykes or embankments for flood protection, as necessary.				√			
	Sand/silt removal facilities such as sand traps, silt traps and sediment basins shall be provided to remove sand/silt particles from runoff to meet the standards of the Technical							



EIA Ref#	Environmental Protection Measures / Mitigation Measures	Location / Timing	Implementation Agent	Imple Stage	ement es*	ation		Relevant Legislation and
				Des	С	0	Dec	Guidelines
	Memorandum under the Water Pollution Control Ordinance. The design of silt removal facilities shall be based on the guidelines provided in ProPECC PN 1/94. All drainage facilities and erosion and sediment control structures shall be inspected monthly and maintained to ensure proper and efficient operation at all times and							
	 particularly during rainstorms. Water pumped out from foundation piles shall be discharged into silt removal facilities. 				N/A			
	During rainstorms, exposed slope/soil surfaces shall be covered by a tarpaulin or other means, as far as practicable. Other measures that need to be implemented before, during and after rainstorms are summarized in ProPECC PN 1/94.				N/A			
	Exposed soil areas shall be minimized to reduce potential for increased siltation and contamination of runoff.							
	Earthwork final surfaces shall be well compacted and subsequent permanent work or surface protection shall be immediately performed. Open stockpiles of construction materials or construction wastes on- site of more than 50m3 shall be covered with tarpaulin or similar fabric during rainstorms.				V			
	All vehicles shall be cleaned before leaving the works area to ensure no earth, mud and debris is deposited on roads. An adequately designed and				'			



EIA Ref#	Environmental Protection Measures / Mitigation Measures	Location / Timing	Implementation Agent	Imple Stage	menta es*	tion		Relevant Legislation and
				Des	С	0	Dec	Guidelines
	sited wheel washing bay shall be provided at every site exit. The wheel washing facility shall be designed to minimize the intake of surface water (rainwater). Wash-water shall have sand and silt settled out and removed at least on a weekly basis to ensure the continued efficiency of the process.							
S6.7.2	 Debris and refuse generated on-site shall be collected, handled and disposed of properly to avoid entering the nearby water bodies and public drainage system. Stockpiles of cement and other construction materials shall be kept covered when not being used. Oils and fuels shall only be used and stored in designated areas which have pollution prevention facilities. To prevent spillage of fuels and solvents to nearby water bodies and public drains, all fuel tanks and storage areas shall be provided with locks and be sited on sealed areas, within bunds of a capacity equal to 110% of the storage capacity of the largest tank. The bund shall be drained of rainwater after a rain event. 	Work site / During the construction period	Contractor		√ √			ProPECC PN 1/94;
S6.7.2	Temporary sanitary facilities, such as portable chemical toilets, shall be employed on-site where necessary to handle sewage from the workforce. A licensed contractor would be responsible for appropriate disposal and maintenance of these facilities.	Work site / During the construction period	Contractor		√			ProPECC PN 1/94; WPCO



EIA Ref#	Environmental Protection Measures / Mitigation Measures	Location / Timing Implementation Agent	Imple Stage	menta es*	tion	Relevant Legislation and		
				Des	С	0	Dec	Guidelines
S6.7.2	Release of PFA Leachate from Ash Lagoon into the Aquatic Environment	Deep Bay	Contractor					WPCO
	Environmental monitoring and audit (EM&A) should be included to ensure that the foundation construction would not cause an unacceptable release of PFA leachate into the Deep Bay waters. The parameters to be measured should include the heavy metals such as cadmium, chromium and aluminium, which have the greatest tendency to leach from the lagooned PFA into the seawater. Details of the measurement requirements are presented in the EM&A manual	Ash Lagoon / During the construction period			٧			

[#] All recommendations and requirements resulted during the course of EIA/EA Process, including ACE and/or accepted public comment to the proposed project.

- Des Design, C Construction, O Operation, and Dec Decommissioning
- N/A The associated activities are not in progress during the monitoring month, √ The proposed mitigation measures is implemented

MateriaLab Division,Tel: +852-2450 8233Fugro Development Centre,Fax: +852-2450 61385 Lok Yi Street, 17 M.S. Castle Peak Road,E-mail: matlab@fugro.com.hkTai Lam, Tuen Mun, N.T., Hong Kong.Website: www.materialab.com.hk



Table 6. Implementation Schedule of Proposed Ecological Mitigation Measures

EIA Ref#	Environmental Protection Measures / Mitigation Measures	Location / Timing	Implementation Agent	Implementation Stages*			Relevant Legislation and Guidelines	
				Des	С	0	Dec	
S7.8.2	Measures to Minimize Disturbance Impact to Wildlife							
	 Hoarding of 3m high shall be set up along the boundary of the works areas and associated site access to shield the fauna and breeding population of Little Grebe in the Middle Lagoon from the disturbance impact of machinery. 		Contractor		√			
	The works boundaries shall not go beyond the proposed Project Area. All work crews, equipment and human activities shall be confined within the designated works area only. No personnel should encroach or wilfully disturb any wild animals and their habitats. Traffic and human access from the western side of the Project Area should be avoided.		Contractor		√			
	 Fencing with climbers or plantation shall be provided, where appropriate, along the STF site boundary and the two sides of access road to screen the surrounding habitats from the STF works areas. 	Boundary of works areas/ Operation Phase	Contractor		V	√		



Environmental Protection Measures / Mitigation Measures	I I ACSTIAN / LIMINA I I	Implementation Agent	Imple Stage	menta es*	tion	Relevant Legislation and Guidelines	
			Des	С	0	Dec	
Measures to Minimize Impact to natural habitats							
 Where practicable, all proposed works shall be conducted in existing built up area to minimize impact to natural habitats. 	Works areas/ Design and Construction Phase	STF Designer/ Contractor	√	V			
 The abutment (permanent structure) for the vehicular bridge shall avoid streambed. The number and size of the temporary supporting structures to be installed over the streambed during construction shall be minimized as far as practicable. 	Vehicular bridge/ Design and Construction Phase	STF Designer/ Contractor	√	√			ETWB TC (Works) No. 5/2005
 The temporarily affected natural habitats, including streambed, shall be reinstated after the completion of works. For affected natural stream section, placement of substrates of similar size and composition to those of original streambed shall be considered. 	Works Area/ Operation Phase Works Area/ Operation Phase	Contractor		N/A N/A			Protection of natural streams/ rivers from adverse impacts arising from construction works
to encourage colonization.							
 Minimise sedimentation/water quality impacts to waterbodies Measures to control potential sedimentation/water quality impacts during the construction phase shall be implemented. To minimize the potential water quality impacts from the construction works located at any river channels, natural 	Whole Site/ Construction Phase	Contractor		√ √			ETWB TC (Works) No. 5/2005 Protection of natural streams/ rivers from adverse impacts arising from construction works
	 Measures to Minimize Impact to natural habitats Where practicable, all proposed works shall be conducted in existing built up area to minimize impact to natural habitats. The abutment (permanent structure) for the vehicular bridge shall avoid streambed. The number and size of the temporary supporting structures to be installed over the streambed during construction shall be minimized as far as practicable. The temporarily affected natural habitats, including streambed, shall be reinstated after the completion of works. For affected natural stream section, placement of substrates of similar size and composition to those of original streambed shall be considered to encourage colonization. Minimise sedimentation/water quality impacts to waterbodies Measures to control potential sedimentation/water quality impacts during the construction phase shall be implemented. To minimize the potential water quality impacts from the construction 	Measures to Minimize Impact to natural habitats Where practicable, all proposed works shall be conducted in existing built up area to minimize impact to natural habitats. The abutment (permanent structure) for the vehicular bridge shall avoid streambed. The number and size of the temporary supporting structures to be installed over the streambed during construction shall be minimized as far as practicable. The temporarily affected natural habitats, including streambed, shall be reinstated after the completion of works. For affected natural stream section, placement of substrates of similar size and composition to those of original streambed shall be considered to encourage colonization. Minimise sedimentation/water quality impacts to waterbodies Measures to control potential sedimentation/ water quality impacts during the construction phase shall be implemented. To minimize the potential water quality impacts from the construction works located at any river channels, natural	Measures to Minimize Impact to natural habitats Where practicable, all proposed works shall be conducted in existing built up area to minimize impact to natural habitats. The abutment (permanent structure) for the vehicular bridge shall avoid streambed. The number and size of the temporary supporting structures to be installed over the streambed during construction shall be minimized as far as practicable. The temporarily affected natural habitats, including streambed, shall be reinstated after the completion of works. For affected natural stream section, placement of substrates of similar size and composition to those of original streambed shall be considered to encourage colonization. Minimise sedimentation/water quality impacts to waterbodies Measures to control potential sedimentation/ water quality impacts during the construction phase shall be implemented. To minimize the potential water quality impacts from the construction works located at any river channels, natural	Measures to Minimize Impact to natural habitats • Where practicable, all proposed works shall be conducted in existing built up area to minimize impact to natural habitats. • The abutment (permanent structure) for the vehicular bridge shall avoid streambed. The number and size of the temporary supporting structures to be installed over the streambed during construction shall be minimized as far as practicable. • The temporarily affected natural habitats, including streambed, shall be reinstated after the completion of works. • For affected natural stream section, placement of substrates of similar size and composition to those of original streambed shall be considered to encourage colonization. Minimise sedimentation/water quality impacts to waterbodies • Measures to control potential sedimentation/ water quality impacts during the construction phase shall be implemented. • To minimize the potential water quality impacts from the construction works located at any river channels, natural	Measures to Minimize Impact to natural habitats Mere practicable, all proposed works shall be conducted in existing built up area to minimize impact to natural habitats. The abutment (permanent structure) for the vehicular bridge shall avoid streambed. The number and size of the temporary supporting structures to be installed over the streambed during construction shall be minimized as far as practicable. The temporarily affected natural habitats, including streambed, shall be reinstated after the completion of works. For affected natural stream section, placement of substrates of similar size and composition to those of original streambed shall be considered to encourage colonization. Minimise sedimentation/water quality impacts to waterbodies Measures to control potential sedimentation/ water quality impacts during the construction phase shall be implemented. To minimize the potential water quality impacts from the construction works located at any river channels, natural	Measures to Minimize Impact to natural habitats • Where practicable, all proposed works shall be conducted in existing built up area to minimize impact to natural habitats. • The abutment (permanent structure) for the vehicular bridge shall avoid streambed. The number and size of the temporary supporting structures to be installed over the streambed during construction shall be minimized as far as practicable. • The temporarily affected natural habitats, including streambed, shall be reinstated after the completion of works. • For affected natural stream section, placement of substrates of similar size and composition to those of original streambed shall be considered to encourage colonization. Minimise sedimentation/water quality impacts to waterbodies • Measures to control potential sedimentation/ water quality impacts during the construction phase shall be implemented. • To minimize the potential water quality impacts from the construction works located at any river channels, natural	Measures to Minimize Impact to natural habitats • Where practicable, all proposed works shall be conducted in existing built up area to minimize impact to natural habitats. • The abutment (permanent structure) for the vehicular bridge shall avoid streambed. The number and size of the temporary supporting structures to be installed over the streambed during construction shall be minimized as far as practicable. • The temporarily affected natural habitats, including streambed, shall be reinstated after the completion of works. • For affected natural stream section, placement of substrates of similar size and composition to those of original streambed shall be considered to encourage colonization. Minimise sedimentation/water quality impacts to waterbodies • Measures to control potential sedimentation/ water quality impacts during the construction phase shall be implemented. • To minimize the potential water quality impacts from the construction works located at any river channels, natural



EIA Ref#	Environmental Protection Measures / Mitigation Measures	Location / Timing	Implementation Agent	Implementation Stages*				Relevant Legislation and Guidelines
				Des	С	0	Dec	
	ETWB TC (Works) No. 5/2005 "Protection of natural streams/rivers from adverse impacts arising from construction works" shall be adopted where applicable.							
S7.8.2	 Minimize noise disturbance Noise mitigation measures including the use of quieter piling machinery and construction plants shall be implemented to lower the noise level due to construction works. Only well-maintained plant shall be operated onsite and plant shall be serviced regularly during the construction programme. Machines and plant which may be in intermittent use shall be shut down to a minimum. Plant known to emit noise strongly in one direction, shall be oriented so that the noise is directed away from the Middle Lagoon, where possible. Silencers or mufflers on construction equipment shall be utilized and shall be properly maintained during the construction period. Mobile plant (such as generator) shall be sited as far away from the Middle Lagoon as possible. Material stockpiles and other structures shall be effectively utilized, where practicable, to screen noise from on-site construction activities. 	Whole Site/ Construction Phase	Contractor		√			ETWB TC (Works) No. 5/2005 Protection of natural streams/ rivers from adverse impacts arising from construction works



EIA Ref#	Environmental Protection Measures / Mitigation Measures	Location / Timing	Implementation Agent	Imple Stag	ement es*	ation	Relevant Legislation and Guidelines	
				Des	С	0	Dec	
S7.8.3	 Measures to Mitigate the Loss of Vegetation All vegetation located within the work areas shall be preserved as far as practicable. To compensate for the loss of the vegetation and habitats, tree planting shall be provided in the site area where possible. Species chosen for planting shall be similar to the species identified in the survey and be native to Hong Kong or the Southern China. 	Whole Site / Design, Construction and Operation Phase	Contractor / STF Operator	V	√ √			
S7.8.4	 Enhancement Measures to Create Additional Habitat for Little Grebe An additional habitat for Little Grebe shall be created in a less disturbed area located at the northeastern part of the proposed STF. The created habitat shall be provided in form of shallow pond(s) incorporating suitable habitat characteristics for Little Grebe. The water level of the created pond shall be kept between 1.5 m to 2 m. 	Within Project Area/ Design Phase, Construction and Operation Phase	Contractor / STF Operator	V	N/A N/A			
	 Emergent vegetation shall be planted and fish population shall be controlled to allow development of aquatic invertebrate populations as prey of Little Grebe. 				N/A			
	To screen the created habitat from disturbance due to nearby landfill traffic, planting of native plants shall be provided on the boundary of the pond(s) as appropriate.				N/A			
	 Prior to construction of the pond(s), detailed Habitat Creation and Management Plan (HCMP) of the created habitat prepared by experienced ecologist(s) with over seven year experience in relevant field shall be circulated to relevant departments including 				N/A			

MateriaLab Division, Tel : +852-2450 8233
Fugro Development Centre, Fax : +852-2450 6138
5 Lok Yi Street, 17 M.S. Castle Peak Road, E-mail : matlab@fugro.com.hk
Tai Lam, Tuen Mun, N.T., Hong Kong. Website : www.materialab.com.hk



AFCD for comment.

- # All recommendations and requirements resulted during the course of EIA Process, including ACE and / or accepted public comment to the proposed project.
- Des Design, C Construction, O Operation and Dec Decommissioning
- N/A The associated activities are not in progress during the monitoring month, √ The proposed mitigation measures is implemented

MateriaLab Division, Tel :+852-2450 8233
Fugro Development Centre, Fax :+852-2450 6138
5 Lok Yi Street, 17 M.S. Castle Peak Road, Tai Lam, Tuen Mun, N.T., Hong Kong. Website : www.materialab.com.hk



Table 7. Implementation Schedule for Landscape and Visual Impact

EIA Ref#	Environmental Protection Measures / Mitigation Measures	Location / Timing	Implementation Agent	Implementation Stages*				Relevant Legislation and Guidelines
				Des	С	0	Dec	
T able9.4 CM-01	<u>Contaminant/ Sediment Control</u> – Suitable temporary barriers, covers and drainage provisions shall be provided around construction works to avoid discharge of contaminants (such as bleeding from insitu concrete works) and sediments into sensitive water-based habitats, especially the tidal streams and the mangrove.	Work site / During the construction period	Contractor		V			
T able9.4 CM-02	<u>Early Planting of Tall Trees</u> – Tall trees proposed under mitigation measure OM-02 shall be planted early, providing visual effect also during construction.	Work site / During the construction period	Contractor		N/A			
T able9.4 CM-03	Good Site Practice – Construction activities should be restricted to works areas and should be clearly demarcated onsite. Piling of construction materials onsite shall be carefully considered for possible impacts before carrying out.	Work site / During the construction period	Contractor		V			
T able9.4 CM-04	Existing Trees within Works Areas – All existing trees within work sites shall be properly maintained and protected for their crowns, trunks and roots.	Work site / During the construction period	Contractor	V	V			
T able9.4 OM-01	Sensitive Bridge Design – The bridge of the proposed access road shall be sensitively designed to minimize impact to the tidal stream and mangrove. It shall be constructed with minimal use of in-situ concreting and with maximum use of precast or prefabricated elements. No pile or support shall be erected within the stream channel.	Bridge of access road / During the design & construction phases	Contractor	V	N/A			

MateriaLab Division, Tel :+852-2450 8233
Fugro Development Centre, Fax :+852-2450 6138
5 Lok Yi Street, 17 M.S. Castle Peak Road, Tai Lam, Tuen Mun, N.T., Hong Kong. Website : www.materialab.com.hk



EIA Ref#	Environmental Protection Measures / Mitigation Measures	Location / Timing	Implementation Agent		Implementation Stages*			Relevant Legislation and Guidelines
				Des	С	0	Dec	
T able 9.4 OM-02	Tall trees for Chimney – Fast-growing tall trees shall be planted along the east side of the ash-lagoon to counterbalance possible exotic silhouettes, such as from the chimney, of the proposed sludge treatment facilities for sensitive viewers in Pak Nai. The trees shall be planted during the early stage of the construction to ensure effectiveness during operation. They will also help to lessen the visual impact during construction, as already suggested in mitigation measure CM-02.	East side of ash lagoon / During the design & construction phases	Contractor	٧	N/A			
Table 9.4 OM-03	Suitable Reinstatement at Ash-lagoon — Affected perimeter of the proposed works area within the ash-lagoon shall be reinstated with suitable planting materials. Traditional reinstatement planting approach for construction projects may not work well for this project. Certain existing grasses and small shrubs have self-seeded the ash-lagoon, demonstrating their tolerance to salts, alkalinity and possible trace metals in the ash. Therefore the same or similar species of vegetation shall be used.	area / During the design & construction	Contractor	V	N/A			
Table 9.4 OM-04	Existing Tree Transplanting – The proposed access roadworks may affect few existing trees, which shall be transplanted as far as practical. A comprehensive tree survey is recommended to locate these trees.	Access road / During the design & operation phases	Contractor	V	N/A			
Table 9.4 OM-05	Planting at Road Intersection – Suitable planting of woodland trees and shrubs shall be provided for the proposed access roadworks at the junction with Nim Wan Road.		Contractor	V	N/A			

[#] All recommendations and requirements resulted during the course of EIA Process, including ACE and / or accepted public comment to the proposed project

- Des Design, C Construction, O Operation and Dec Decommissioning
- N/A The associated activities are not in progress during the monitoring month, $\sqrt{\ }$ The proposed mitigation measures is implemented

MateriaLab Division, Tel :+852-2450 8233
Fugro Development Centre, Fax :+852-2450 6138
5 Lok Yi Street, 17 M.S. Castle Peak Road, Tai Lam, Tuen Mun, N.T., Hong Kong. Website : www.materialab.com.hk



Table 8. Implementation Schedule of Proposed Landfill Gas Hazard Protection Measures

EIA Ref#	Environmental Protection Measures / Mitigation Measures	Location / Timing	Implementation Agent	Imple Stage	ement es*	ation		Relevant Legislation and Guidelines
				Des	С	0	Dec	
S10.7.2	Appointment of Safety Officer Appoint a properly trained safety officer and provide with appropriate equipment to measure and monitor LFG hazard.	Work Site / During the construction phase	Contractor		V			
S10.7.2	Safety Measures - Excavation Staff should receive appropriate training on working in areas susceptible to landfill gas, fire and explosion hazards. Excavation procedures and code of practice should be implemented.	Work Site / During the construction phase	Contractor		V			
S10.7.2	Safety Measures – Welding, Flame-Cutting and Hot works Hot works should be confined to open areas away from any trench or excavation. Should hot works must be carried out in trenches or confined space, "permit to work" procedures should be followed.	Work Site / During the construction phase	Contractor		V			
S10.7.2	Safety Measures – Enclosed Spaces Site offices or buildings located within WENT Landfill Consultation Zone which have the capacity to accumulate landfill gas, then they should either be located in an area which has been proven to be free of landfill gas; or be raised clear of the ground by a minimum of 500mm.	Enclosed Spaces within WENT Consultant Zone / During the construction phase	Contractor		N/A			
S10.7.2	Safety Measures – Electrical Equipment Any electrical equipment, such as motors and extension cords, should be intrinsically safe.	Work Site / During the construction phase	Contractor		N/A			

MateriaLab Division, Tel : +852-2450 8233
Fugro Development Centre, Fax : +852-2450 6138
5 Lok Yi Street, 17 M.S. Castle Peak Road, Tai Lam, Tuen Mun, N.T., Hong Kong. Website : www.materialab.com.hk



EIA Ref#	Environmental Protection Measures / Mitigation Measures	Location / Timing	Implementation Agent	Implementation Stages*				Relevant Legislation and Guidelines
			Des	С	0	Dec		
S10.7.2	Safety Measures – Piping During piping assembly or conduiting construction, all valves/seals should be closed immediately after installation. As construction progresses, all valves/seals should be closed as installed to prevent the migration of gases through the pipeline/conduit. All piping/conduiting should be capped at the end of each working day.	Work Site / During the construction phase	Contractor		N/A			
S10.7.2	Safety Measures – Fire Safety Adequate fire safety equipments should be provided on site. Workers and visitors should be notified of the potential fire hazards. Safety notices should be posted around the site warning the anger and potential hazards.	Work Site / During the construction phase	Contractor		V			
S10.7.2	Safety Measures – Confined Spaces Precautionary measures should include ensuring that staff members are aware of the potential hazards of working in confined spaces, and that appropriate monitoring procedures are in place to prevent hazards in confined spaces.	Confined Spaces at Work Site / During the construction phase	Contractor		N/A			
S10.7.2	Monitoring Periodically during ground-works within the Consultation Zone, the works area should be monitored for methane, carbon dioxide and oxygen using appropriately calibrated portable gas detection equipment. The monitoring frequency and areas to be monitored shall be set down prior to commencement of ground-works. Depending on the	Work Site / During the construction phase	Contractor		N/A			

MateriaLab Division, Tel : +852-2450 8233
Fugro Development Centre, Fax : +852-2450 6138
5 Lok Yi Street, 17 M.S. Castle Peak Road, Tai Lam, Tuen Mun, N.T., Hong Kong. Website : www.materialab.com.hk



results of the measurements, actions required will				
vary. As a minimum these should encompass those				
actions specified in Table 10.6 of the EIA Report.				

- # All recommendations and requirements resulted during the course of EIA Process, including ACE and / or accepted public comment to the proposed project.
- Des Design, C Construction, O Operation and Dec Decommissioning
- N/A The associated activities are not in progress during the monitoring month, √ The proposed mitigation measures is implemented

MateriaLab Division,
Fugro Development Centre,
5 Lok Yi Street, 17 M.S. Castle Peak Road,
Tai Lam, Tuen Mun, N.T., Hong Kong.

 Telephone
 : +852-2450 8233

 Telefax
 : +852-2450 6138

 E-mail
 : matlab@fugro.com.hk

 Website
 : www.fugro.com



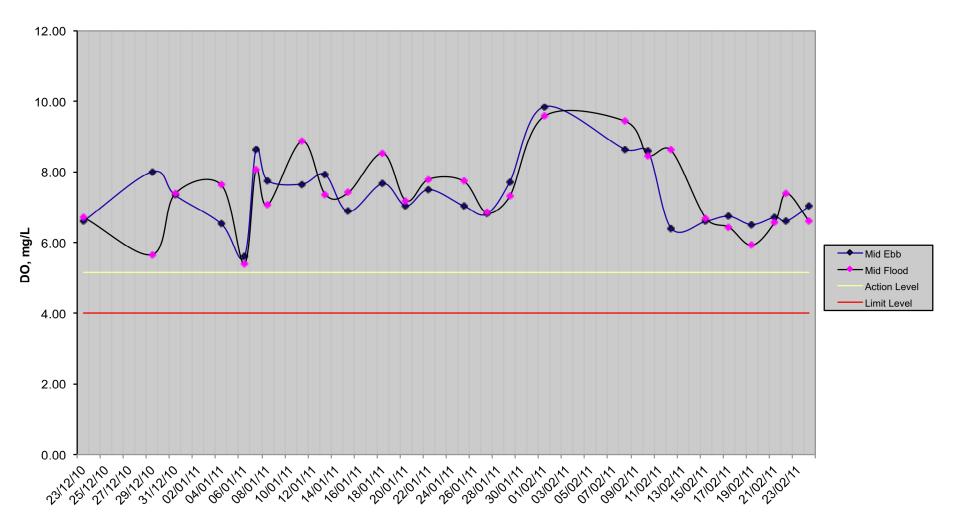
Appendix 2

Graphical Presentation of Water Quality Monitoring Data

MateriaLab Division, Fugro Development Centre, 5 Lok Yi Street, 17 M.S. Castle Peak Road, Tai Lam, Tuen Mun, N.T., Hong Kong. Tel : +852-2450 8233
Fax : +852-2450 6138
E-mail : matlab@fugro.com.hk
Website : www.materialab.com.hk



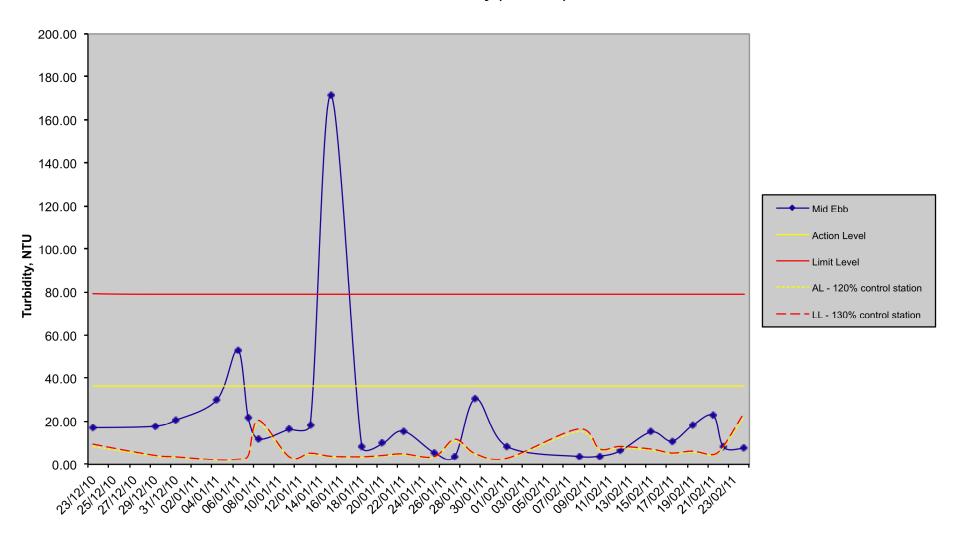
W1 - Dissolved Oxygen Content



MateriaLab Division, Fugro Development Centre, 5 Lok Yi Street, 17 M.S. Castle Peak Road, Tai Lam, Tuen Mun, N.T., Hong Kong. Tel : +852-2450 8233
Fax : +852-2450 6138
E-mail : matlab@fugro.com.hk
Website : www.materialab.com.hk



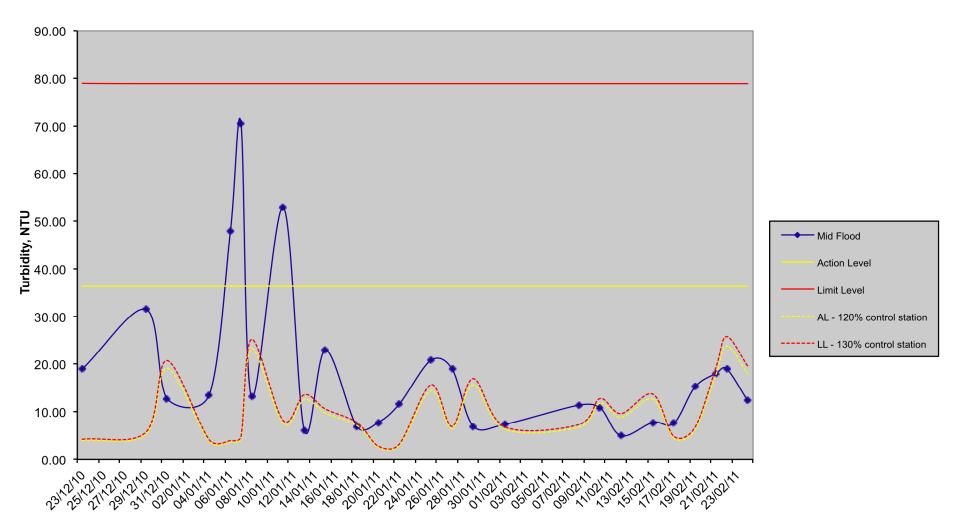
W1 - Turbidity (Mid-Ebb)



MateriaLab Division, Fugro Development Centre, 5 Lok Yi Street, 17 M.S. Castle Peak Road, Tai Lam, Tuen Mun, N.T., Hong Kong. Tel : +852-2450 8233
Fax : +852-2450 6138
E-mail : matlab@fugro.com.hk
Website : www.materialab.com.hk



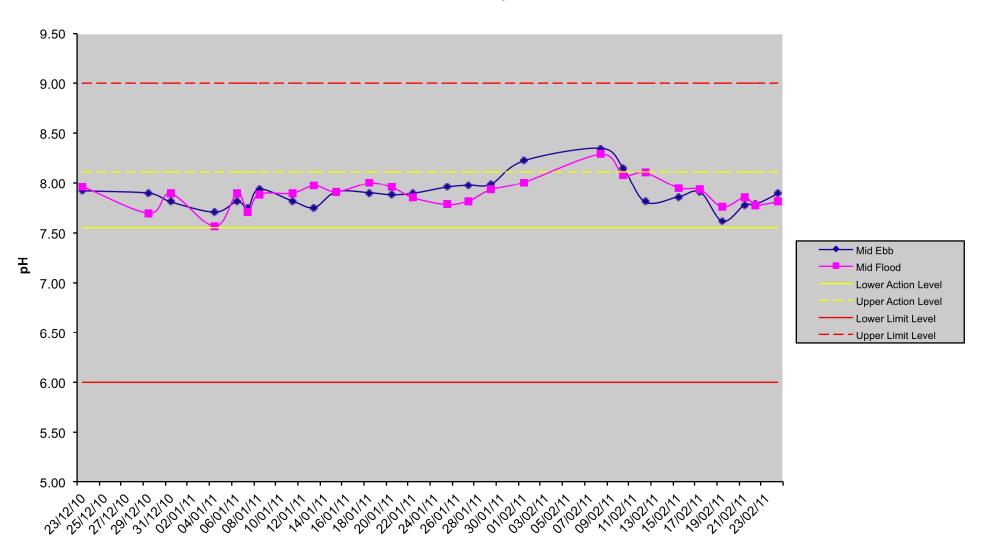
W1 - Turbidity (Mid-Flood)



MateriaLab Division, Fugro Development Centre, 5 Lok Yi Street, 17 M.S. Castle Peak Road, Tai Lam, Tuen Mun, N.T., Hong Kong. Tel : +852-2450 8233
Fax : +852-2450 6138
E-mail : matlab@fugro.com.hk
Website : www.materialab.com.hk



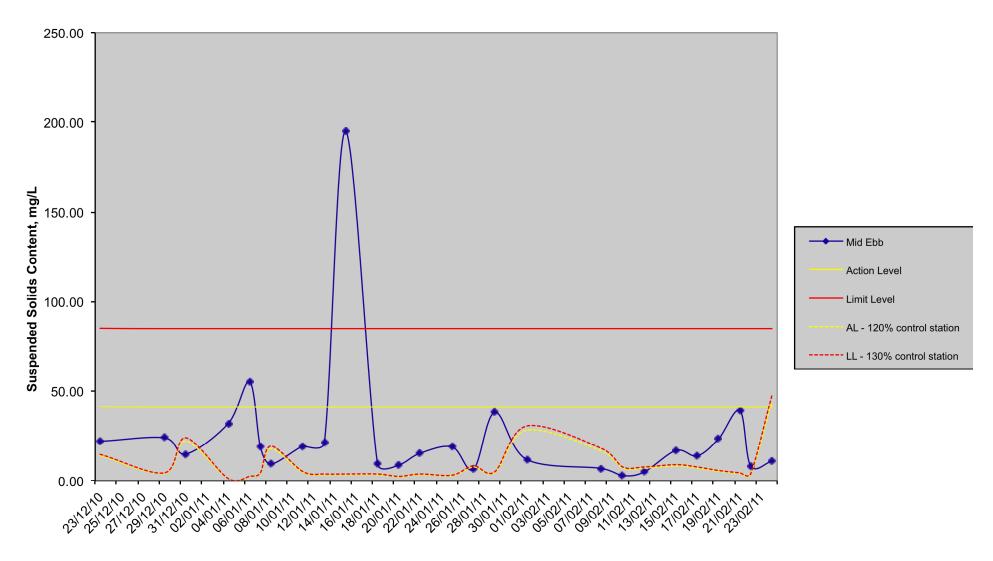
W1 - pH



MateriaLab Division, Fugro Development Centre, 5 Lok Yi Street, 17 M.S. Castle Peak Road, Tai Lam, Tuen Mun, N.T., Hong Kong. Tel : +852-2450 8233
Fax : +852-2450 6138
E-mail : matlab@fugro.com.hk
Website : www.materialab.com.hk



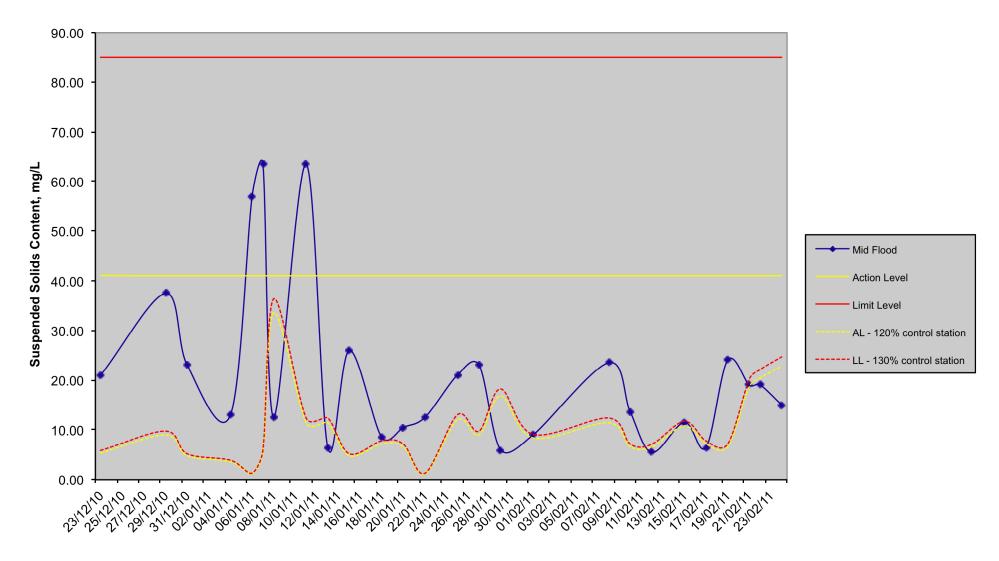
W1 - Suspended Solid Content (Mid-Ebb)



MateriaLab Division, Fugro Development Centre, 5 Lok Yi Street, 17 M.S. Castle Peak Road, Tai Lam, Tuen Mun, N.T., Hong Kong. Tel : +852-2450 8233
Fax : +852-2450 6138
E-mail : matlab@fugro.com.hk
Website : www.materialab.com.hk



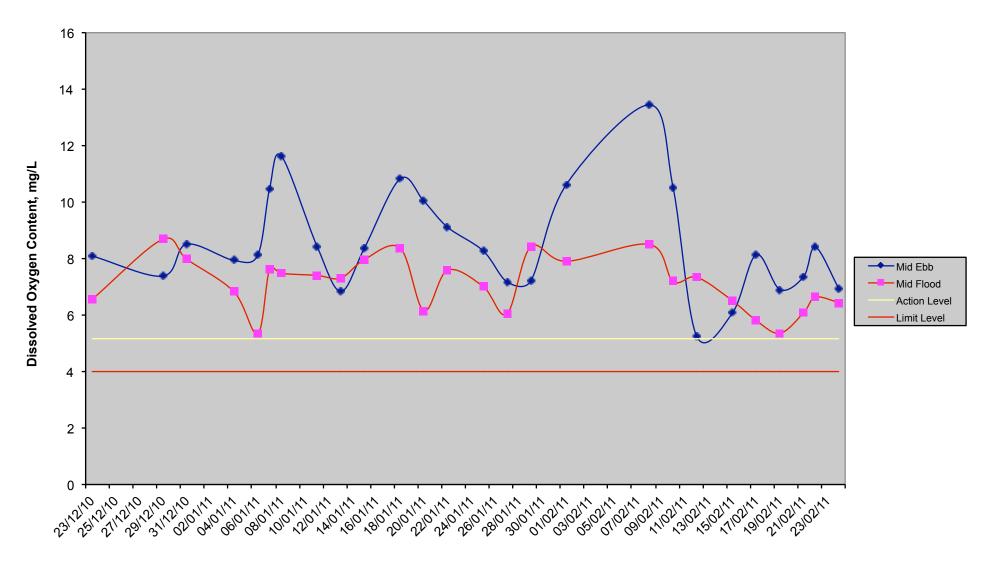
W1 - Suspended Solids Content (Mid-Flood)



MateriaLab Division, Fugro Development Centre, 5 Lok Yi Street, 17 M.S. Castle Peak Road, Tai Lam, Tuen Mun, N.T., Hong Kong. Tel : +852-2450 8233
Fax : +852-2450 6138
E-mail : matlab@fugro.com.hk
Website : www.materialab.com.hk



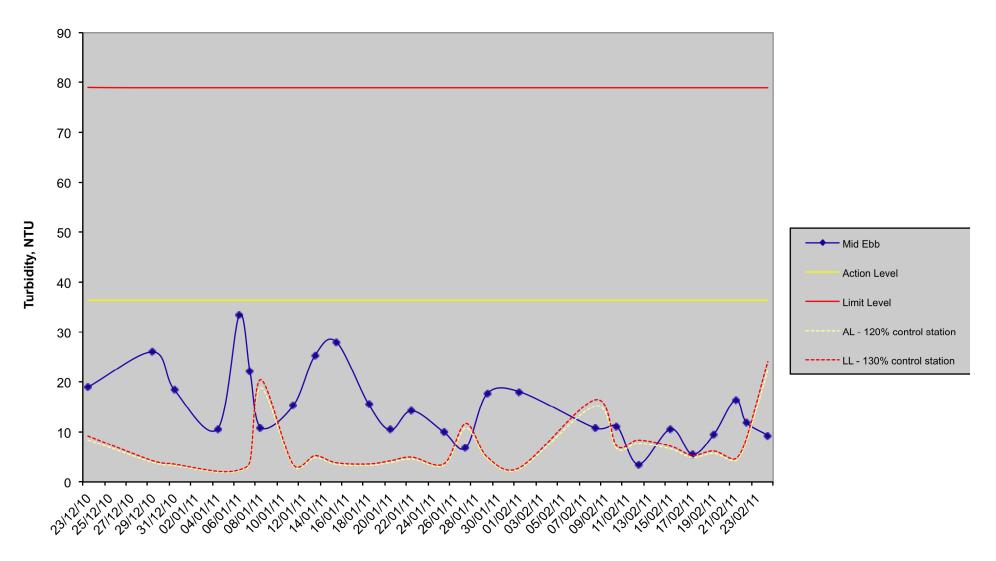
W2 - Dissolved Oxygen Content



MateriaLab Division, Fugro Development Centre, 5 Lok Yi Street, 17 M.S. Castle Peak Road, Tai Lam, Tuen Mun, N.T., Hong Kong. Tel : +852-2450 8233
Fax : +852-2450 6138
E-mail : matlab@fugro.com.hk
Website : www.materialab.com.hk



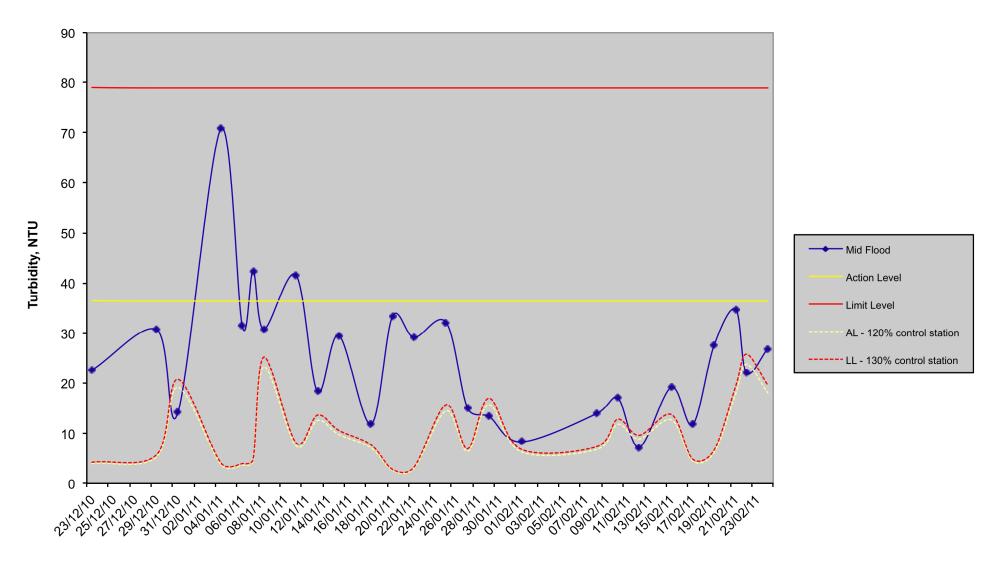
W2 - Turbidity (Mid-Ebb)



MateriaLab Division, Fugro Development Centre, 5 Lok Yi Street, 17 M.S. Castle Peak Road, Tai Lam, Tuen Mun, N.T., Hong Kong. Tel : +852-2450 8233
Fax : +852-2450 6138
E-mail : matlab@fugro.com.hk
Website : www.materialab.com.hk



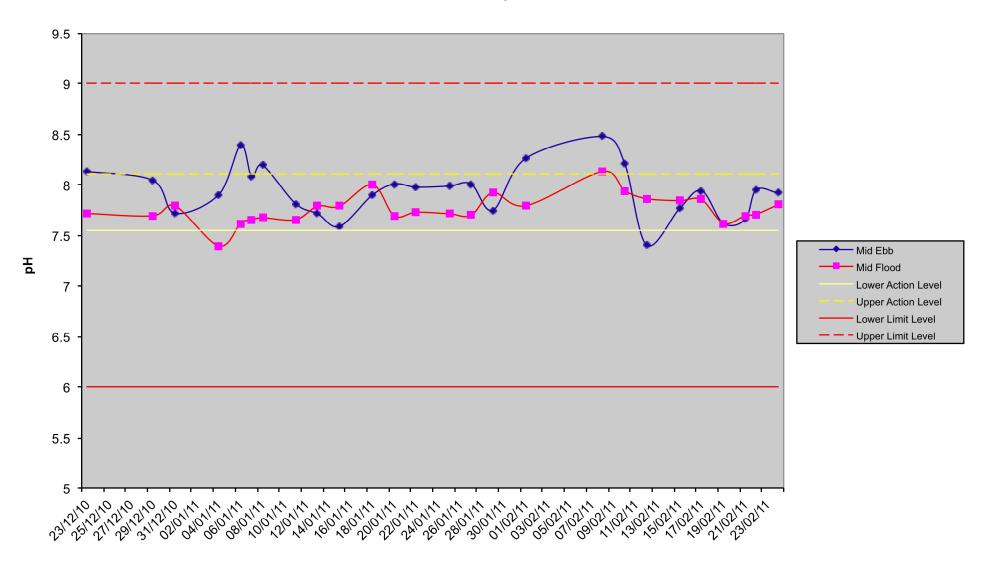
W2 - Turbidity (Mid-Flood)



MateriaLab Division, Fugro Development Centre, 5 Lok Yi Street, 17 M.S. Castle Peak Road, Tai Lam, Tuen Mun, N.T., Hong Kong. Tel : +852-2450 8233
Fax : +852-2450 6138
E-mail : matlab@fugro.com.hk
Website : www.materialab.com.hk



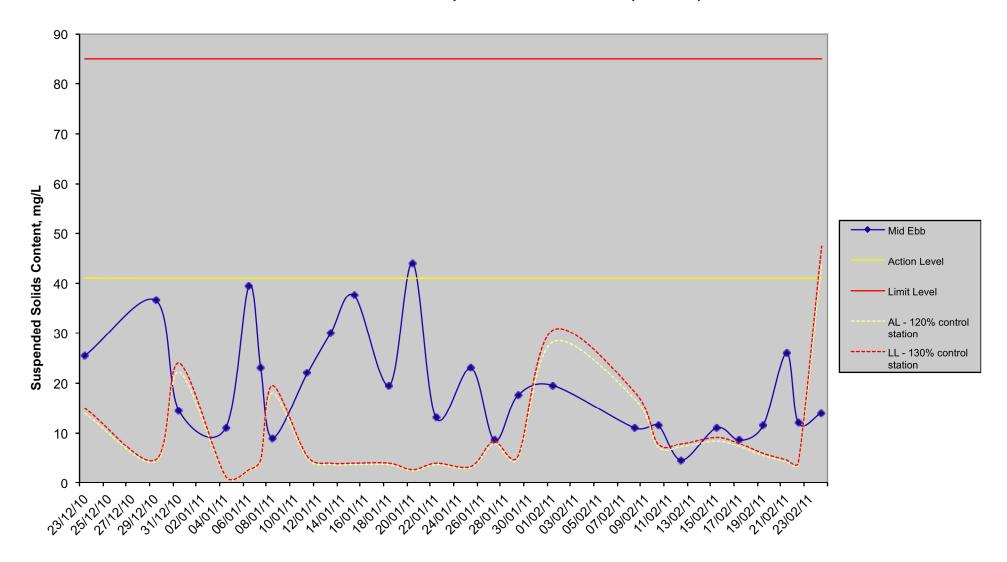
W2 - pH



MateriaLab Division, Fugro Development Centre, 5 Lok Yi Street, 17 M.S. Castle Peak Road, Tai Lam, Tuen Mun, N.T., Hong Kong. Tel : +852-2450 8233
Fax : +852-2450 6138
E-mail : matlab@fugro.com.hk
Website : www.materialab.com.hk



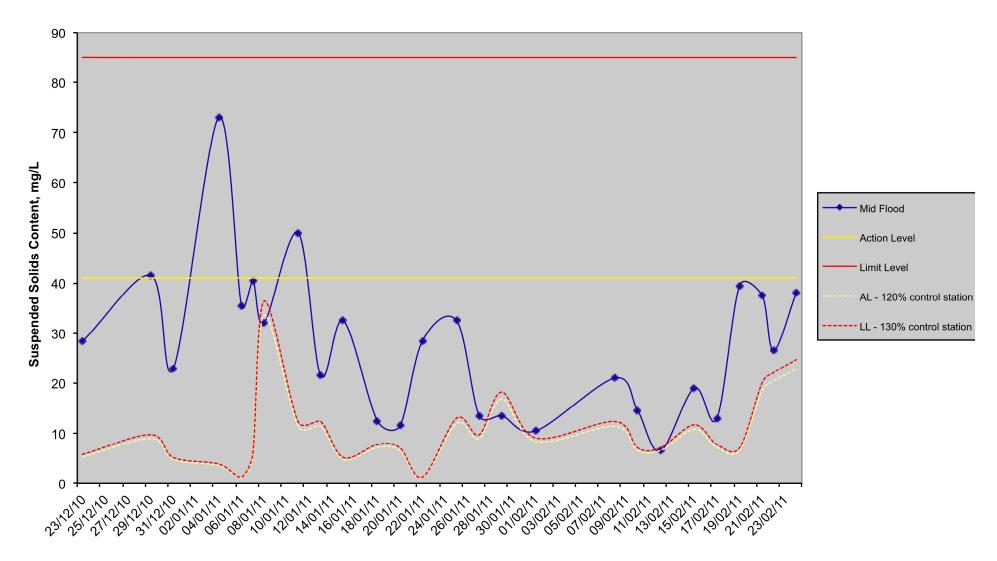
W2 - Suspended Solids Content (Mid-Ebb)



MateriaLab Division, Fugro Development Centre, 5 Lok Yi Street, 17 M.S. Castle Peak Road, Tai Lam, Tuen Mun, N.T., Hong Kong. Tel : +852-2450 8233
Fax : +852-2450 6138
E-mail : matlab@fugro.com.hk
Website : www.materialab.com.hk



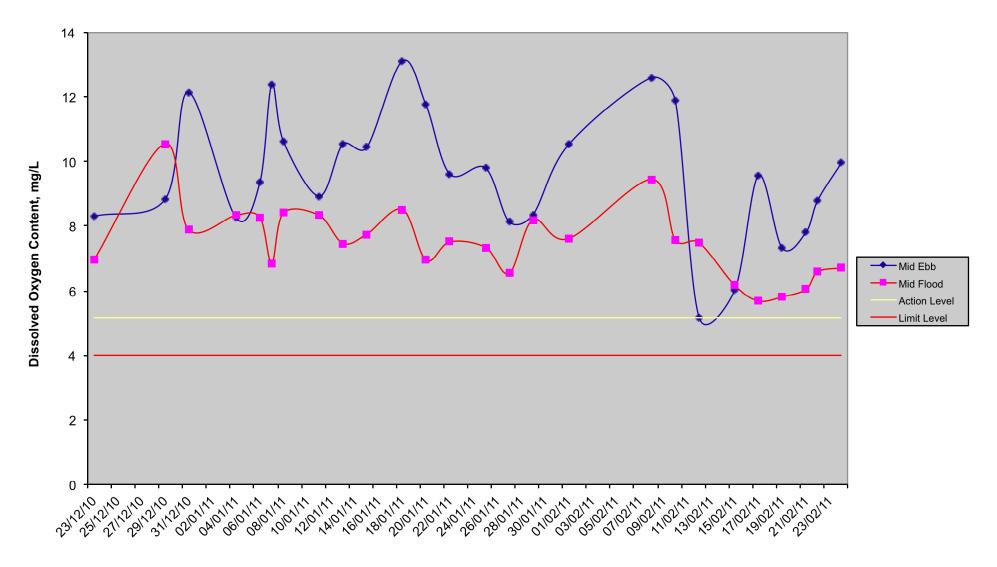
W2 - Suspended Solids Content (Mid-Flood)



MateriaLab Division, Fugro Development Centre, 5 Lok Yi Street, 17 M.S. Castle Peak Road, Tai Lam, Tuen Mun, N.T., Hong Kong. Tel : +852-2450 8233
Fax : +852-2450 6138
E-mail : matlab@fugro.com.hk
Website : www.materialab.com.hk



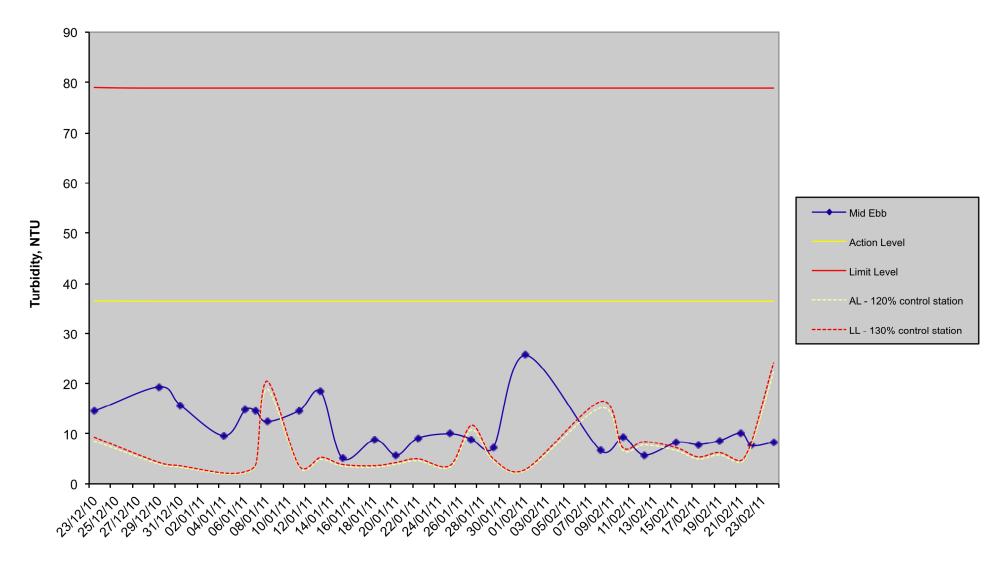
W3 - Dissolved Oxygen Content



MateriaLab Division, Fugro Development Centre, 5 Lok Yi Street, 17 M.S. Castle Peak Road, Tai Lam, Tuen Mun, N.T., Hong Kong. Tel : +852-2450 8233
Fax : +852-2450 6138
E-mail : matlab@fugro.com.hk
Website : www.materialab.com.hk



W3 - Turbidity (Mid-Ebb)

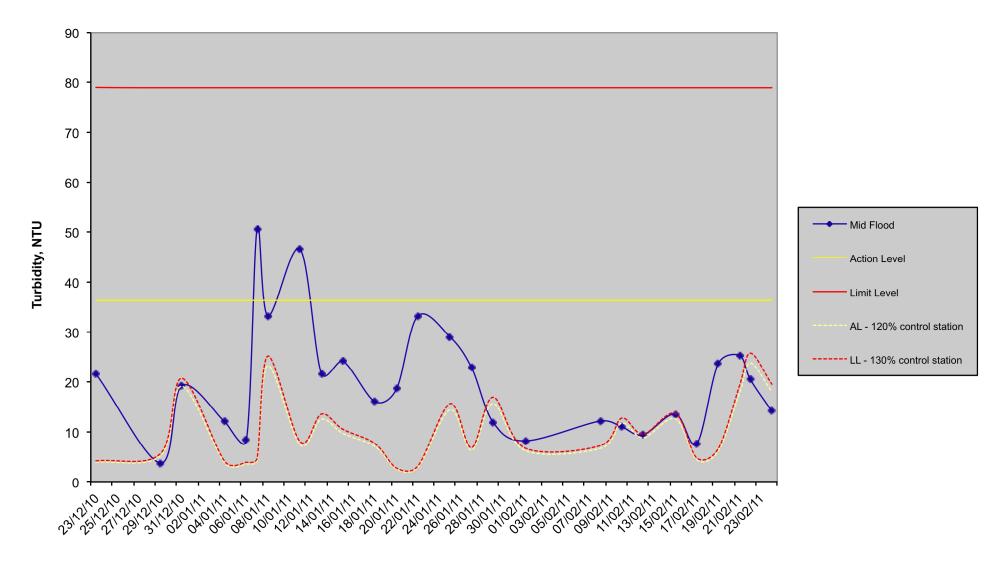


MateriaLab Division, Fugro Development Centre, 5 Lok Yi Street, 17 M.S. Castle Peak Road, Tai Lam, Tuen Mun, N.T., Hong Kong.

Tel : +852-2450 8233
Fax : +852-2450 6138
E-mail : matlab@fugro.com.hk
Website : www.materialab.com.hk



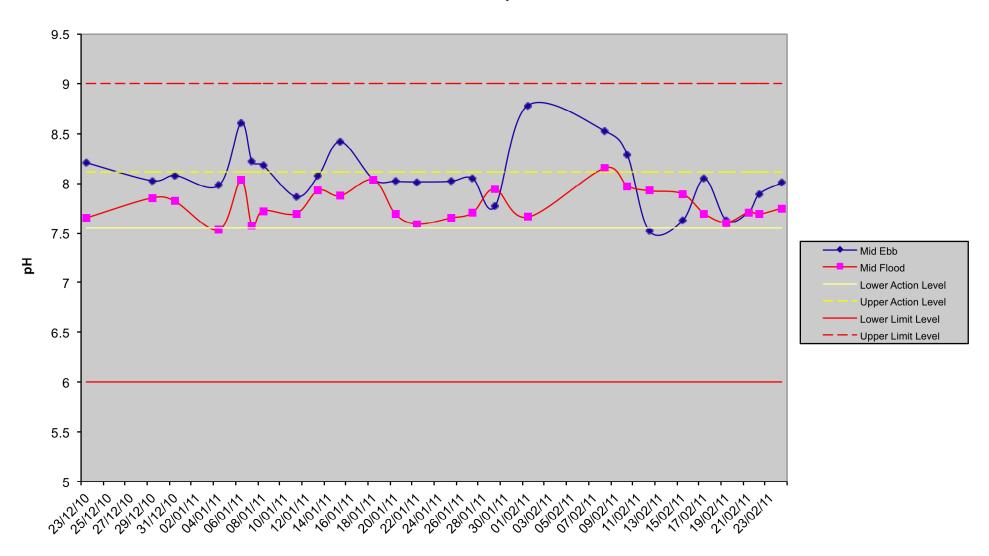
W3 - Turbidity (Mid-Flood)



MateriaLab Division, Fugro Development Centre, 5 Lok Yi Street, 17 M.S. Castle Peak Road, Tai Lam, Tuen Mun, N.T., Hong Kong. Tel : +852-2450 8233
Fax : +852-2450 6138
E-mail : matlab@fugro.com.hk
Website : www.materialab.com.hk



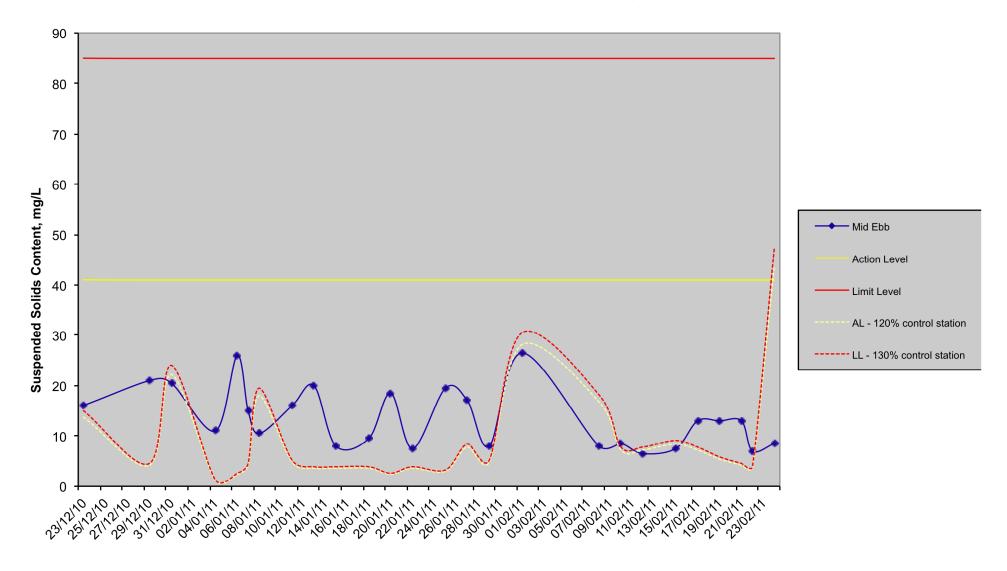
W3 - pH



MateriaLab Division, Fugro Development Centre, 5 Lok Yi Street, 17 M.S. Castle Peak Road, Tai Lam, Tuen Mun, N.T., Hong Kong. Tel : +852-2450 8233
Fax : +852-2450 6138
E-mail : matlab@fugro.com.hk
Website : www.materialab.com.hk



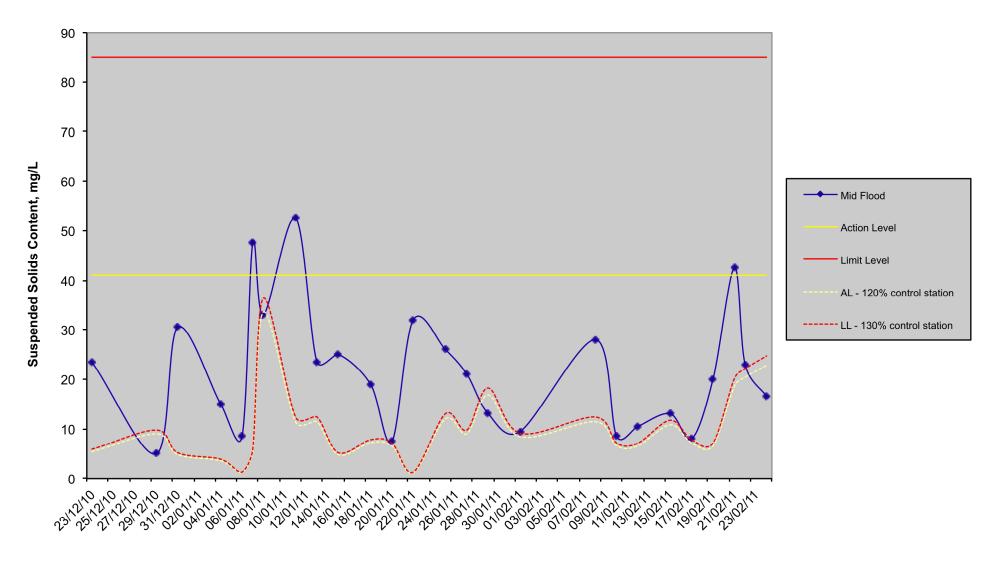
W3 - Suspended Solids Content (Mid-Ebb)



MateriaLab Division, Fugro Development Centre, 5 Lok Yi Street, 17 M.S. Castle Peak Road, Tai Lam, Tuen Mun, N.T., Hong Kong. Tel : +852-2450 8233
Fax : +852-2450 6138
E-mail : matlab@fugro.com.hk
Website : www.materialab.com.hk



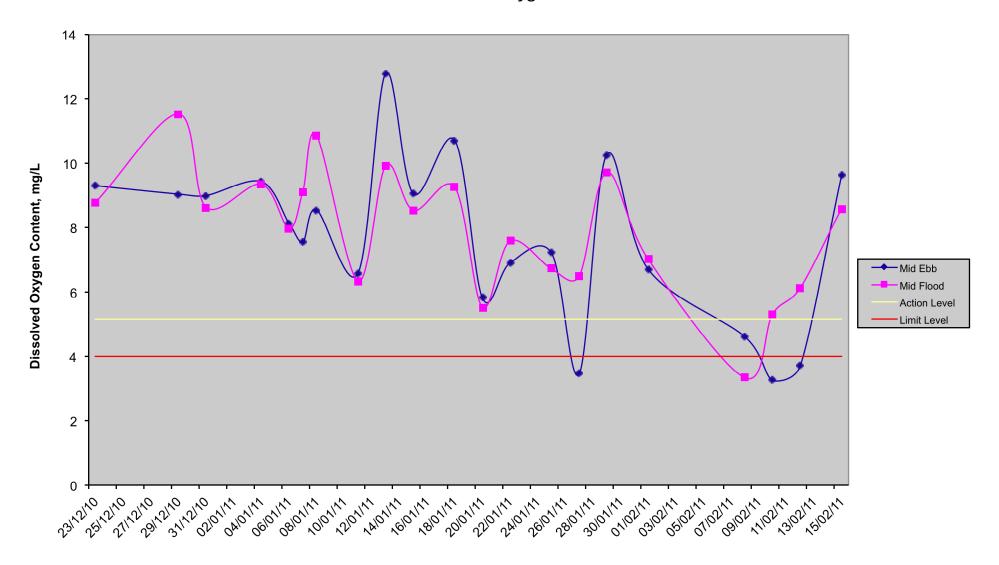
W3 - Suspended Solids Content (Mid-Flood)



MateriaLab Division, Fugro Development Centre, 5 Lok Yi Street, 17 M.S. Castle Peak Road, Tai Lam, Tuen Mun, N.T., Hong Kong. Tel : +852-2450 8233
Fax : +852-2450 6138
E-mail : matlab@fugro.com.hk
Website : www.materialab.com.hk



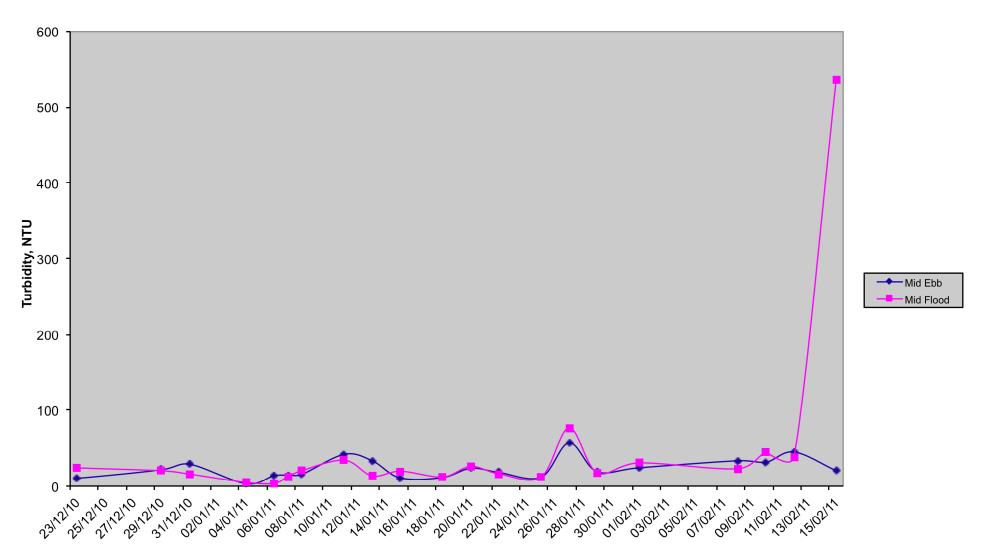
C1 - Dissolved Oxygen Content



MateriaLab Division, Fugro Development Centre, 5 Lok Yi Street, 17 M.S. Castle Peak Road, Tai Lam, Tuen Mun, N.T., Hong Kong. Tel : +852-2450 8233
Fax : +852-2450 6138
E-mail : matlab@fugro.com.hk
Website : www.materialab.com.hk



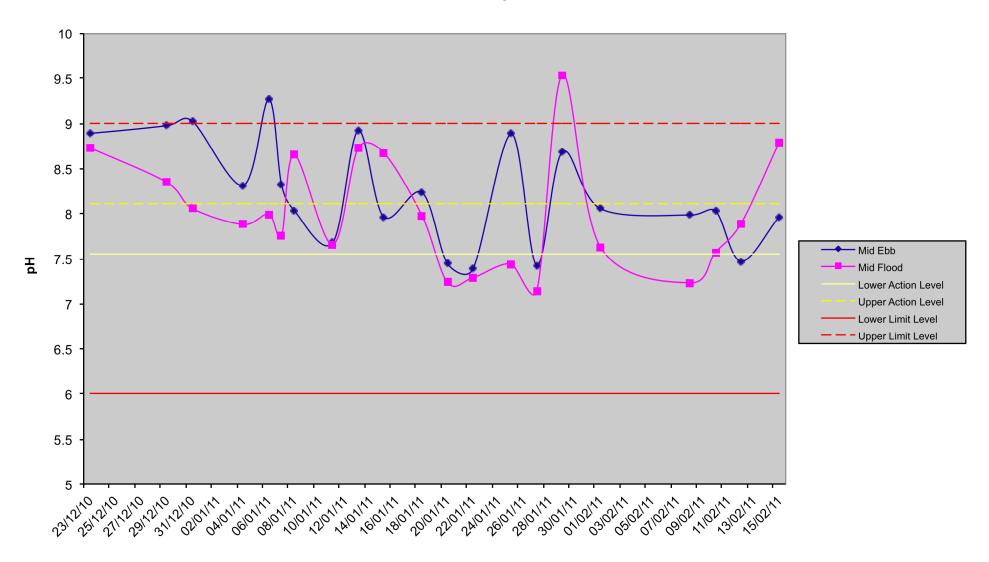
C1 - Turbidity



MateriaLab Division, Fugro Development Centre, 5 Lok Yi Street, 17 M.S. Castle Peak Road, Tai Lam, Tuen Mun, N.T., Hong Kong. Tel : +852-2450 8233
Fax : +852-2450 6138
E-mail : matlab@fugro.com.hk
Website : www.materialab.com.hk



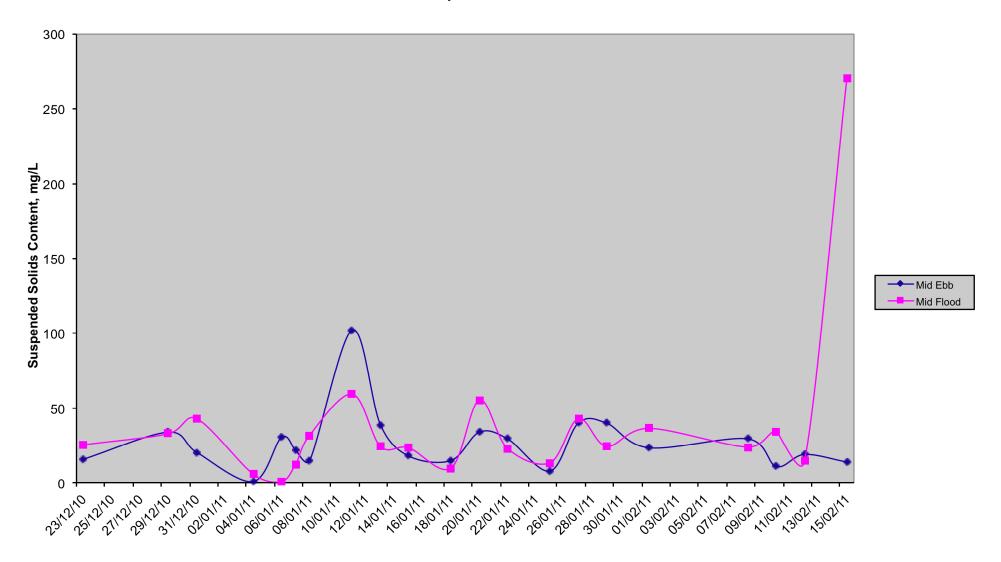
C1 - pH



MateriaLab Division, Fugro Development Centre, 5 Lok Yi Street, 17 M.S. Castle Peak Road, Tai Lam, Tuen Mun, N.T., Hong Kong. Tel : +852-2450 8233
Fax : +852-2450 6138
E-mail : matlab@fugro.com.hk
Website : www.materialab.com.hk



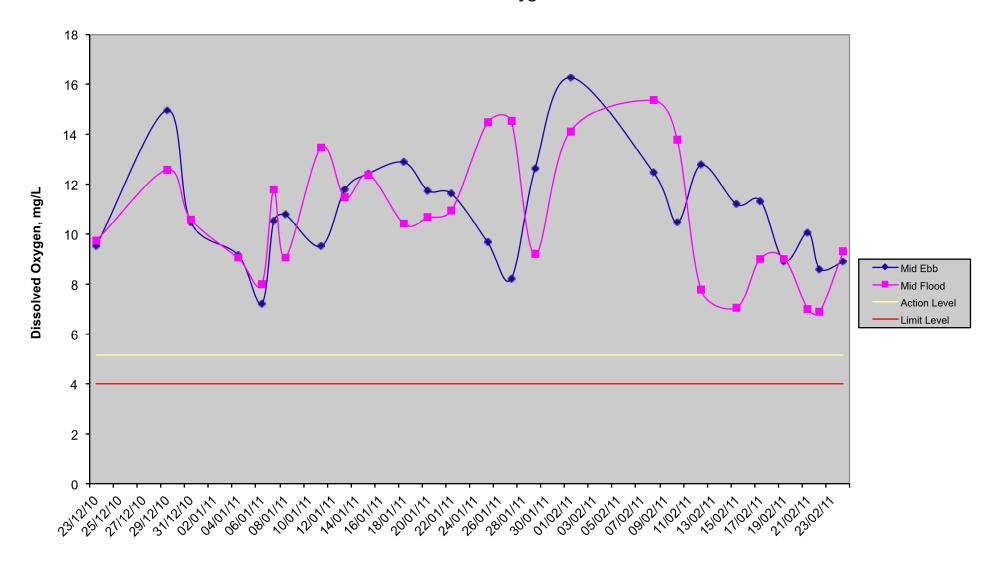
C1 - Suspended Solids Content



MateriaLab Division, Fugro Development Centre, 5 Lok Yi Street, 17 M.S. Castle Peak Road, Tai Lam, Tuen Mun, N.T., Hong Kong. Tel : +852-2450 8233
Fax : +852-2450 6138
E-mail : matlab@fugro.com.hk
Website : www.materialab.com.hk



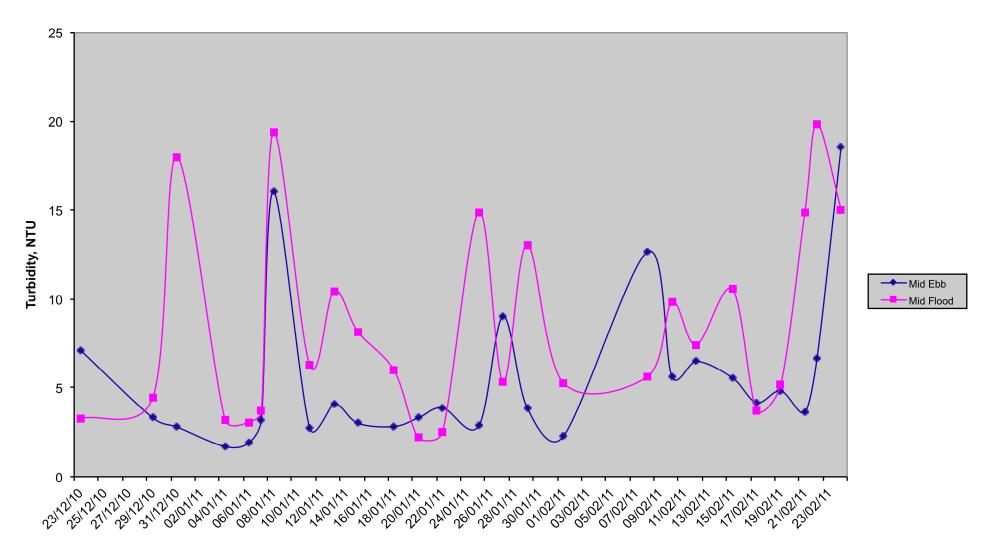
C2 - Dissolved Oxygen Content



MateriaLab Division, Fugro Development Centre, 5 Lok Yi Street, 17 M.S. Castle Peak Road, Tai Lam, Tuen Mun, N.T., Hong Kong. Tel : +852-2450 8233
Fax : +852-2450 6138
E-mail : matlab@fugro.com.hk
Website : www.materialab.com.hk



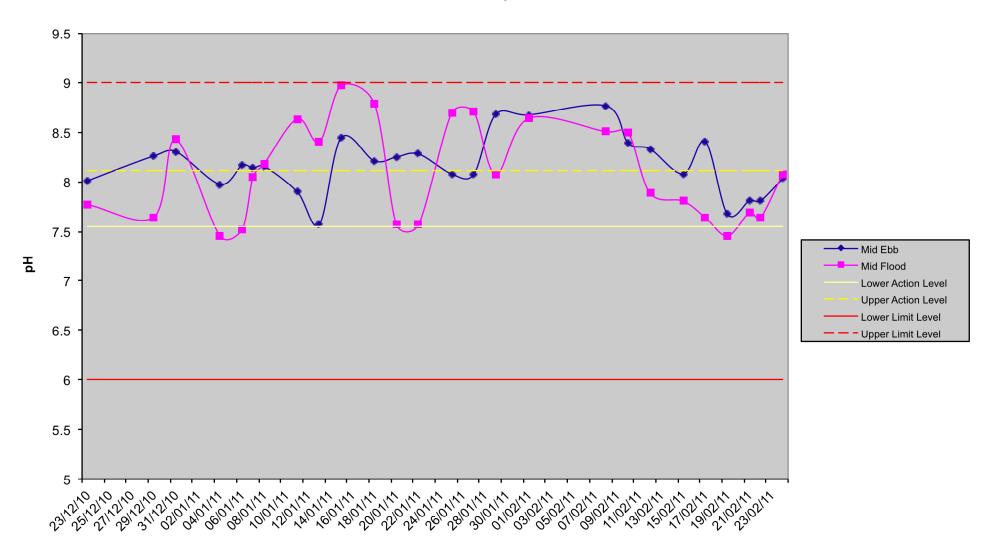
C2 - Turbidity



MateriaLab Division, Fugro Development Centre, 5 Lok Yi Street, 17 M.S. Castle Peak Road, Tai Lam, Tuen Mun, N.T., Hong Kong. Tel : +852-2450 8233
Fax : +852-2450 6138
E-mail : matlab@fugro.com.hk
Website : www.materialab.com.hk



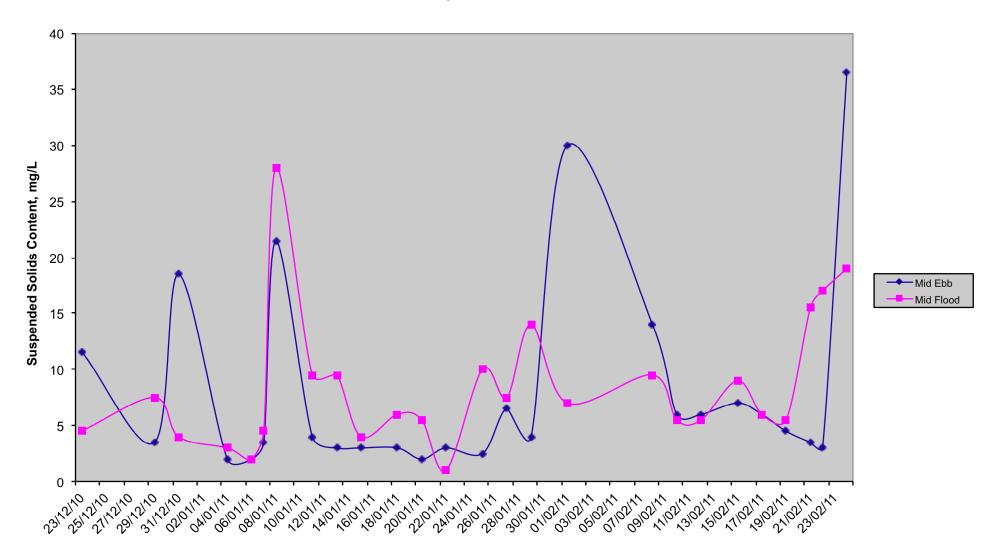
C2 - pH



MateriaLab Division, Fugro Development Centre, 5 Lok Yi Street, 17 M.S. Castle Peak Road, Tai Lam, Tuen Mun, N.T., Hong Kong. Tel : +852-2450 8233
Fax : +852-2450 6138
E-mail : matlab@fugro.com.hk
Website : www.materialab.com.hk



C2 - Suspended Solids Content



MateriaLab Division, Fugro Development Centre, 5 Lok Yi Street, 17 M.S. Castle Peak Road, Tai Lam, Tuen Mun, N.T., Hong Kong.

 Telephone
 : +852-2450 8233

 Telefax
 : +852-2450 6138

 E-mail
 : matlab@fugro.com.hk

 Website
 : www.fugro.com



Appendix 3

Summary of Ecology Monitoring

MateriaLab Division,Telephone: +852-2450 8233Fugro Development Centre,Telefax: +852-2450 61385 Lok Yi Street, 17 M.S. Castle Peak Road,E-mail: matlab@fugro.com.hkTai Lam, Tuen Mun, N.T., Hong Kong.Website: www.fugro.com



		Jan	2011	Feb	Feb 2011		
Species Name	Scientific Name	Middle	Notable/	Middle	Notable/		
•		Lagoon	Breeding	Lagoon	Breeding		
			Activity		Activity		
Barn Swallow	Hirundo rustica	1	NO	2	NO		
Black Kite	Milvus migrans	1	NO	0	-		
Black-collared Starling	Sturnus nigricollis	2	NO	0	-		
Chinese Bulbul	Pycnonotus sinensis	7	NO	5	-		
Common Buzzard	Buteo buteo	0	-	1	NO		
Common Kingfisher	Alcedo atthis	0	-	1	NO		
Common Magpie	Pica pica	0	-	2	NO		
Common Moorhen	Gallinula chloropus	0	-	2	NO		
Common Sandpiper	Actitis hypoleucos	1	NO	5	NO		
Common Snipe	Gallinago gallinago	1	NO	0	-		
Common Stonechat	Saxicola torquata	3	NO	2	-		
Common Tailorbird	Orthotomus sutorius	1	NO	0	-		
Crested Myna	Acridotheres	37	NO	6	-		
•	cristatellus						
Daurian Redstart	Phoenicurus	0	-	1	-		
	auroreus						
Dusky Warbler	Phylloscopus	2	NO	8	-		
	fuscatus						
Great Egret	Egretta alba	0	-	1	NO		
Green Sandpiper	Tringa ochropus	4	NO	1	-		
Little Grebe	Tachybaptus	0	-	7	NO		
	ruficollis						
Little Ringed Plover	Charadrius dubius	1	NO	4	NO		
Long-tailed Shrike	Lanius schach	2	NO	0	-		
Olive-backed Pipit	Anthus hodgsoni	2	NO	2	NO		
Plain Prinia	Prinia inornata	3	NO	0	-		
Red Turtle Dove	Streptopelia	0	-	1	NO		
	tranquebarica						
Scaly-breasted Munia	Lonchura punctulata	0	-	40	-		
Temminck's Stint	Calidris temminckii	0	-	2	NO		
White Wagtail	Motacilla alba	57	NO	26	NO		
White-throated	Halcyon smyrnensis	2	NO	0	-		
Kingfisher							
Yellow-browed	Phylloscopus	0	-	2	-		
Warbler	inornatus						
Yellow-bellied Prinia	Prinia flaviventris	3	NO	0	-		
Yellow-breasted	Emberiza aureola	1	NO	0	-		
Bunting							
Total Numbers		131	1	121	_		
Total Species		19]	21]		

Note: NO - None observed

MateriaLab Division, Fugro Development Centre, 5 Lok Yi Street, 17 M.S. Castle Peak Road, Tai Lam, Tuen Mun, N.T., Hong Kong.

 Telephone
 : +852-2450 8233

 Telefax
 : +852-2450 6138

 E-mail
 : matlab@fugro.com.hk

 Website
 : www.fugro.com



Appendix 4

Summary of Landscape and Visual Impact Survey

MateriaLab Division, Tel : +852-2450 8233
Fugro Development Centre, Fax : +852-2450 6138
5 Lok Yi Street, 17 M.S. Castle Peak Road, Tai Lam, Tuen Mun, N.T., Hong Kong. Website : www.materialab.com.hk



			Dec	2010	Jan 2011		Feb 2011
ID No.	Nature / Type	Landscape and Visual Mitigation Measures	Status	Remarks	Status	Status	Remarks
CM1	Design/ Construction Planning	Topsoil, where identified, should be stripped and stored for reuse in the construction of the soft landscape works, where practical.		The topsoil was PFA which is not suitable for re-use in the soft landscape works. Suitable topsoil will be imported for planting during landscape planting phase.	Not applicable.	Not applicable.	The topsoil was PFA which is not suitable for re-use in the soft landscape works. Suitable topsoil will be imported for planting during landscape planting phase.
CM2	Site Practice	Existing trees to be retained on site should be carefully protected during construction.	In general the existing trees have been fenced off. Only a few trees were found with wound on the tree bark or branches.	Mitigation measures have been proposed for proactive protection of existing trees.	In general the existing trees have been fenced off. A few trees were found with minor hanging and broken branches on the crown.	In general the existing trees have been fenced off. A few trees were found with minor hanging and broken branches on the crown. Over-pruning is observed in some of existing trees.	Mitigation measures have been proposed for proactive protection of existing trees.

MateriaLab Division, Tel : +852-2450 8233
Fugro Development Centre, Fax : +852-2450 6138
5 Lok Yi Street, 17 M.S. Castle Peak Road, Tai Lam, Tuen Mun, N.T., Hong Kong. Website : www.materialab.com.hk



			Dec	2010	Jan 2011		Feb 2011
ID No.	Nature / Type	Landscape and Visual Mitigation Measures	Status	Remarks	Status	Status	Remarks
СМЗ	Design/Construction Planning	Trees unavoidably affected by the works should be transplanted where practical.	In progress.	Trees to be transplanted are proposed in the tree felling application to be submitted to DLO.	In progress.	In progress.	Trees to be transplanted are proposed in the tree felling application to be submitted to DLO.
CM4	Design/Construction Planning	Compensatory tree planting should be provided to compensate for felled trees	In progress.	Compensatory tree planting is proposed for any trees to be felled in the in the tree felling application.	In progress.	In progress.	Compensatory tree planting is proposed for any trees to be felled in the tree felling application.
CM5	Site Practice	Control of night-time lighting	Not applicable.	No night time work was implemented in December 2010.	Not applicable.	Not applicable.	No night time work was implemented in February 2011.
CM6	Design/Construction Planning	Erection of decorative screen hoarding compatible with the surrounding setting	Completed.	Erection of decorative screen hoarding is being set up along the site boundary.	Completed	In progress	Erection of decorative screen hoarding has been set up along the site boundary.

MateriaLab Division, Fugro Development Centre, 5 Lok Yi Street, 17 M.S. Castle Peak Road, Tai Lam, Tuen Mun, N.T., Hong Kong.

 Telephone
 : +852-2450 8233

 Telefax
 : +852-2450 6138

 E-mail
 : matlab@fugro.com.hk

 Website
 : www.fugro.com



Appendix 5

Summary of Waste Flow

MateriaLab Division,Telephone: +852-2450 8233Fugro Development Centre,Telefax: +852-2450 61385 Lok Yi Street, 17 M.S. Castle Peak Road,E-mail: matlab@fugro.com.hkTai Lam, Tuen Mun, N.T., Hong Kong.Website: www.fugro.com



Summary of Waste Flow

Type of Waste	Quantity Generated	Quantity Generated in	Quantity Generated in
	in December 2010	January 2011	February 2011
Chemical waste	200L or 350 kg	0 kg	0 kg
Metal	0 kg	1 kg	2 kg
Paper/cardboard	0 kg	50 kg	120 kg
Packaging			
Plastic	0 kg	1 kg	3 kg
Others, e.g. general	36 m ³	333,794 m ³	760 m ³
refuse			

MateriaLab Division, Fugro Development Centre, 5 Lok Yi Street, 17 M.S. Castle Peak Road, Tai Lam, Tuen Mun, N.T., Hong Kong.

 Telephone
 : +852-2450 8233

 Telefax
 : +852-2450 6138

 E-mail
 : matlab@fugro.com.hk

 Website
 : www.fugro.com



Appendix 6

Event Action Plan for Water Quality Monitoring

MateriaLab Division,TelephoneFugro Development Centre,Telefax5 Lok Yi Street, 17 M.S. Castle Peak Road,E-mailTai Lam, Tuen Mun, N.T., Hong Kong.Website

Telefax : +852-2450 6138
E-mail : matlab@fugro.com.hk
Website : www.fugro.com

: +852-2450 8233



Event/Action Plan for Water Quality

Event	ET Leader	IEC	SOR	Contractor
Action level being exceeded by one sampling day	Repeat in situ measurement to confirm findings; Identify reasons for non-compliance and source(s) of impact; Inform IEC and Contractor; Check monitoring data, all plant, equipment and Contractor's working methods; Discuss mitigation measures with IEC and Contractor; Repeat measurement on next day of exceedance.	Discuss with ET and Contractor on the mitigation measures; Review proposals on mitigation measures submitted by Contractor and advise the SOR accordingly; Assess the effectiveness of the implemented mitigation measures.	Discuss with IEC on the proposed mitigation measures; Make agreement on the mitigation measures to be implemented. Assess the effectiveness of the implemented mitigation measures.	Inform the SOR and confirm notification of the non-compliance in writing; Rectify unacceptable practice; Check all plant and equipment; Consider changes of working methods; Discuss with ET and IEC and propose mitigation measures to IEC and SOR; Implement the agreed mitigation measures.
Action level being exceeded by more than one consecutive sampling day	Repeat in situ measurement to confirm findings; Identify reasons for non-compliance and source(s) of impact; Inform IEC and Contractor; Check monitoring data, all plant, equipment and Contractor's working methods; Discuss mitigation measures with IEC and Contractor;	Discuss with ET and Contractor on the mitigation measures; Review proposals on mitigation measures submitted by Contractor and advise the SOR accordingly; Assess the effectiveness of the implemented mitigation measures.	Discuss with IEC on the Proposed mitigation measures; Make agreement on the mitigation measures to be implemented; ◆ Assess the effectiveness of the implemented mitigation measures.	Inform the SOR and confirm notification of the non-compliance in writing; Rectify unacceptable practice; Check all plant and equipment; Consider changes of working methods; Discuss with ET and IEC and propose mitigation measures to IEC and SOR within three working days;

MateriaLab Division, Fugro Development Centre, 5 Lok Yi Street, 17 M.S. Castle Peak Road, Tai Lam, Tuen Mun, N.T., Hong Kong.

 Telephone
 : +852-2450 8233

 Telefax
 : +852-2450 6138

 E-mail
 : matlab@fugro.com.hk

 Website
 : www.fugro.com



Event	ET Leader	IEC	SOR	Contractor
Limit level being exceeded by one	Ensure mitigation measures are implemented; Prepare to increase the monitoring frequency to daily; Repeat measurement on next day of exceedance. Repeat in situ measurement	Discuss with ET and	Discuss with IEC, ET and	Implement the agreed mitigation measures. Inform the SOR and
sampling day	to confirm findings; Identify reasons for non-compliance and source(s) of impact; Inform IEC Contractor and EPD; Check monitoring data, all plant, equipment and Contractor's working methods; Discuss mitigation measures with IEC, SOR and Contractor; Ensure mitigation measures are implemented; Increase the monitoring frequency to daily until no exceedance of Limit level.	Contractor on the mitigation measures; Review proposals on mitigation measures submitted by Contractor and advise the SOR accordingly; Assess the effectiveness of the implemented mitigation measures.	Contractor on the proposed mitigation measures; Request Contractor to critically review the working methods; Make agreement on the mitigation measures to be implemented; Assess the effectiveness of the implemented mitigation measures.	confirm notification of the non- compliance in writing; Rectify unacceptable practice; Check all plant and equipment; Consider changes of working methods; Discuss with ET, IEC and SOR and propose mitigation measures to IEC and SOR within three working days; Implement the agreed mitigation measures.
Limit level being exceeded by more than one	Repeat in situ measurement to confirm	Discuss with ET and Contractor on	Discuss with IEC, ET and Contractor on	Inform the SOR and confirm
consecutive sampling day	findings; • Identify reasons for non- compliance	the mitigation measures; • Review proposals on mitigation	the proposed mitigation measures; Request Contractor to	notification of the non-compliance in writing; • Rectify

The copyright of this document is owned by Fugro Technical Services Limited. It may not be reproduced exceop with prior written approval from the Compay.

MateriaLab Division, Fugro Development Centre, 5 Lok Yi Street, 17 M.S. Castle Peak Road, Tai Lam, Tuen Mun, N.T., Hong Kong.

 Telephone
 : +852-2450 8233

 Telefax
 : +852-2450 6138

 E-mail
 : matlab@fugro.com.hk

 Website
 : www.fugro.com



Event	ET Leader	IEC	SOR	Contractor
	and source(s) of impact; Inform IEC Contractor and EPD; Check monitoring data, all plant, equipment and Contractor's working methods; Discuss mitigation measures with IEC, SOR and Contractor; Ensure mitigation measures are implemented; Increase the monitoring frequency to daily until no exceedance of Limit level for two consecutive days.	measures submitted by Contractor and advise the SOR accordingly; Assess the effectiveness of the implemented mitigation measures.	critically review the working methods; Make agreement on the mitigation measures to be implemented; Assess the effectiveness of the implemented mitigation measures; Consider and instruct, if necessary, the Contractor to slow down or to stop all or part of the construction activities until no exceedance of Limit level.	unacceptable practice; Check all plant and equipment; Consider changes of working methods; Discuss with ET, IEC and SOR and propose mitigation measures to IEC and SOR within three working days; Implement the agreed mitigation measures; As directed by the SOR, to slow down or to stop all or part of the construction activities.

MateriaLab Division, Fugro Development Centre, 5 Lok Yi Street, 17 M.S. Castle Peak Road, Tai Lam, Tuen Mun, N.T., Hong Kong.

 Telephone
 : +852-2450 8233

 Telefax
 : +852-2450 6138

 E-mail
 : matlab@fugro.com.hk

 Website
 : www.fugro.com



Appendix 7

Figures

MateriaLab Division, Fugro Development Centre, 5 Lok Yi Street, 17 M.S. Castle Peak Road, Tai Lam, Tuen Mun, N.T., Hong Kong.

 Telephone
 : +852-2450 8233

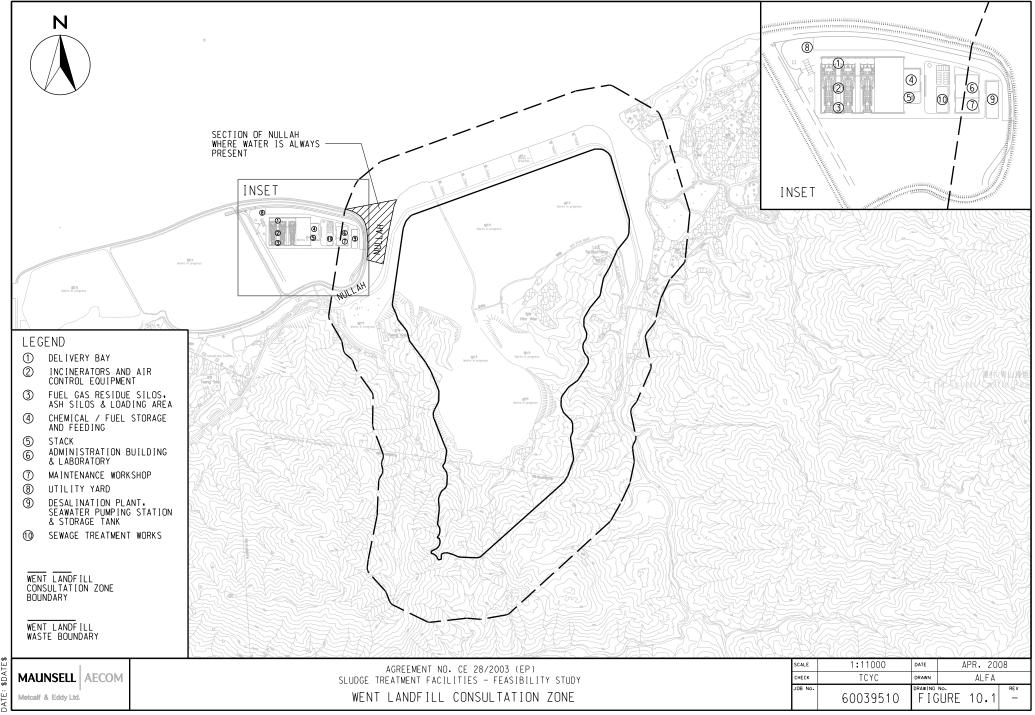
 Telefax
 : +852-2450 6138

 E-mail
 : matlab@fugro.com.hk

 Website
 : www.fugro.com



Figure 1.1 WENT Landfill Consultation Zone



MateriaLab Division, Fugro Development Centre, 5 Lok Yi Street, 17 M.S. Castle Peak Road, Tai Lam, Tuen Mun, N.T., Hong Kong.

 Telephone
 : +852-2450 8233

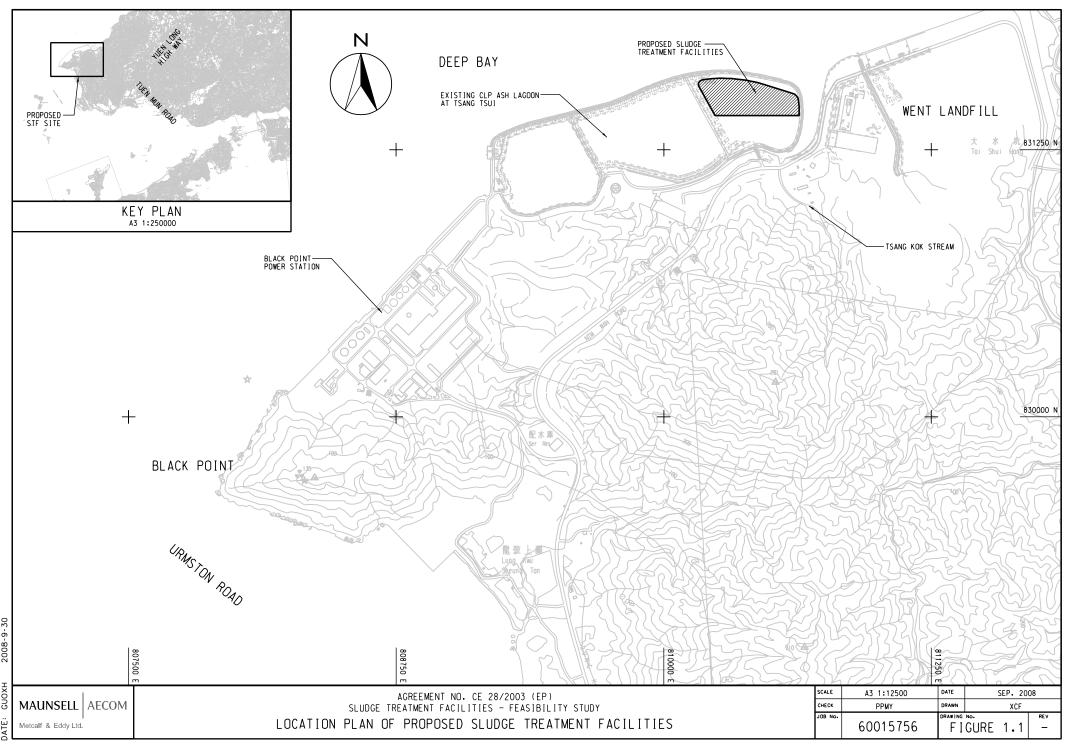
 Telefax
 : +852-2450 6138

 E-mail
 : matlab@fugro.com.hk

 Website
 : www.fugro.com



Figure 3.1 Location of Project Site



MateriaLab Division, Fugro Development Centre, 5 Lok Yi Street, 17 M.S. Castle Peak Road, Tai Lam, Tuen Mun, N.T., Hong Kong.

 Telephone
 : +852-2450 8233

 Telefax
 : +852-2450 6138

 E-mail
 : matlab@fugro.com.hk

 Website
 : www.fugro.com

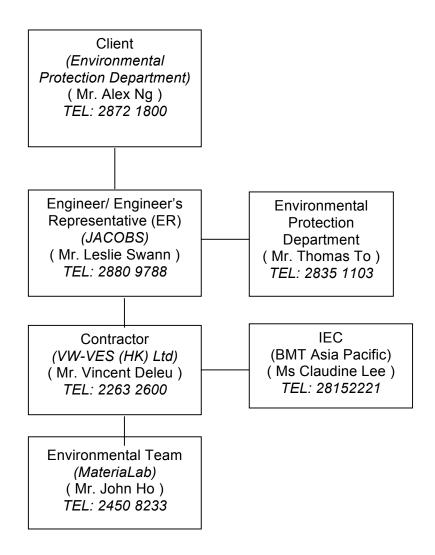


Figure 3.2 Project Organisation Structure

MateriaLab Division, Fugro Development Centre, 5 Lok Yi Street, 17 M.S. Castle Peak Road, Tai Lam, Tuen Mun, N.T., Hong Kong. Telephone : +852-2450 8233
Telefax : +852-2450 6138
E-mail : matlab@fugro.com.hk
Website : www.fugro.com



Figure 3.2 Project Organisation Structure



MateriaLab Division, Fugro Development Centre, 5 Lok Yi Street, 17 M.S. Castle Peak Road, Tai Lam, Tuen Mun, N.T., Hong Kong.

 Telephone
 : +852-2450 8233

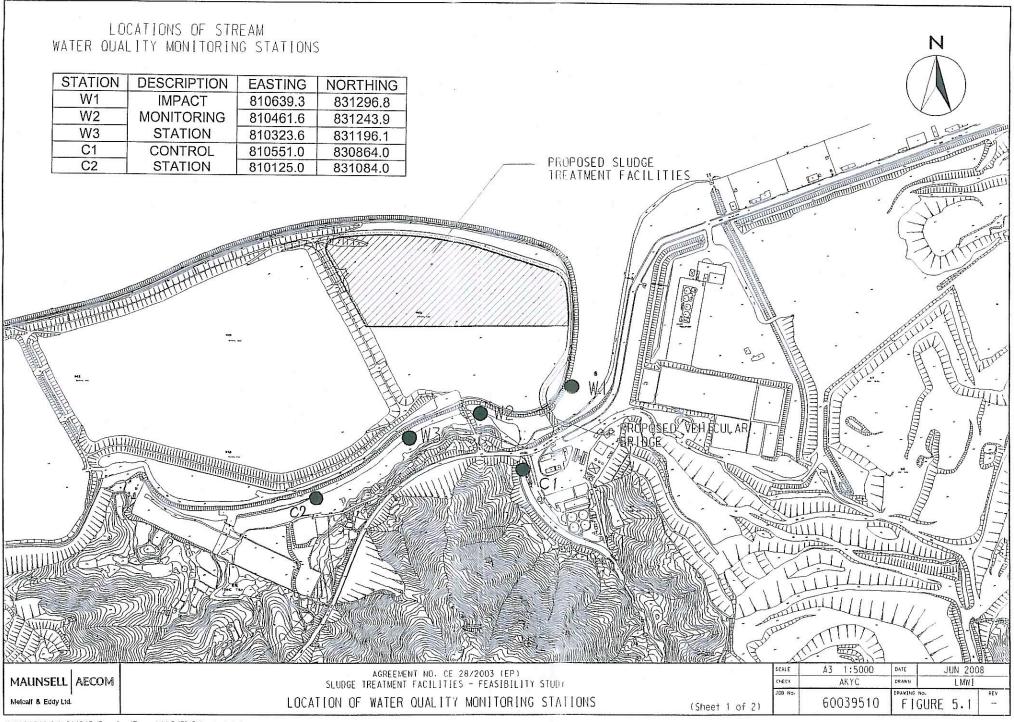
 Telefax
 : +852-2450 6138

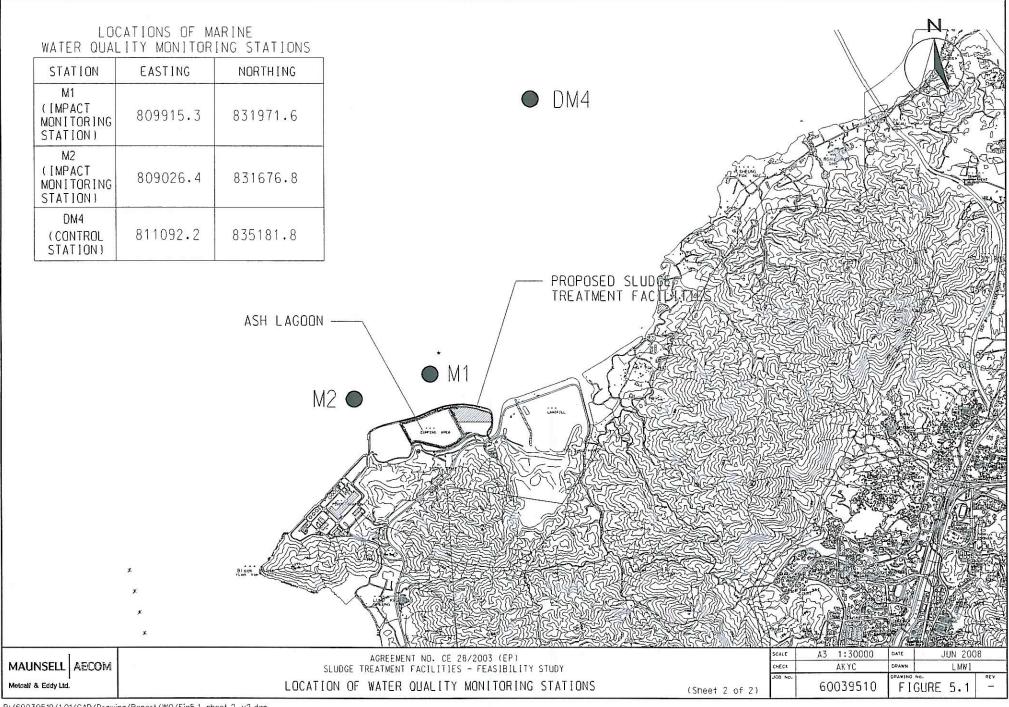
 E-mail
 : matlab@fugro.com.hk

 Website
 : www.fugro.com



Figure 4.1 - 4.2 Water Quality Monitoring Location





MateriaLab Division, Fugro Development Centre, 5 Lok Yi Street, 17 M.S. Castle Peak Road, Tai Lam, Tuen Mun, N.T., Hong Kong.

 Telephone
 : +852-2450 8233

 Telefax
 : +852-2450 6138

 E-mail
 : matlab@fugro.com.hk

 Website
 : www.fugro.com



Appendix 8

Work Program

