香港電燈有限公司 The Hongkong Electric Co., Ltd.



Lamma Power Station Extension Construction Phase Monthly Environmental Monitoring & Audit Report

September 2016

香港電燈有限公司 The Hongkong Electric Co., Ltd.



ENVIRONMENTAL IMPACT ASSESSMENT (EIA) ORDINANCE, CAP. 499

ENVIRONMENTAL PERMIT NO. EP-071/2000/C

LAMMA POWER STATION EXTENSION ENVIRONMENTAL MONITORING & AUDIT PROGRAMME AT CONSTRUCTION PHASE

Lamma Power Station Extension – Unit L10 Monthly EM&A Report (September 2016)
11 October 2016
(Mr. IP Tat-Yan, Environmental Team Leader)
Mr. Y T Tang (AECOM Asia Company Limited, Independent Environmental Checker)

TABLE OF CONTENT

EXECUTIVE SUMMARY

1.	INTRODUCTION	1
1.1 1.2 1.3	Background Project Organisation Construction Works undertaken during the Reporting Month	1 1 2
1.4	Summary of EM&A Requirements	3
2.	AIR QUALITY	6
2.1	Monitoring Requirements	6
2.2	Monitoring Locations	6
2.3 2.4	Monitoring Equipment Manitoring Parameters Fraguency and Duration	6 7
2.4	Monitoring Parameters, Frequency and Duration Monitoring Procedures and Calibration Details	7
2.6	Results and Observations	8
3.	NOISE	10
3.1	Monitoring Requirements	10
3.2	Monitoring Locations	10
3.3	Monitoring Equipment	10
3.4	Monitoring Parameters, Frequency and Duration	10
3.5	Monitoring Procedures and Calibration Details	11
3.6	Results and Observations	12
4.	ENVIRONMENTAL AUDIT	14
4.1	Review of Environmental Monitoring Procedures	14
4.2	Assessment of Environmental Monitoring Results	14
4.3	Waste Management	14
4.4 4.5	Site Environmental Audit Status of Environmental Licensing and Permitting	15 15
4.6	Implementation Status of Environmental Mitigation Measures	16
4.7	Implementation Status of Event/Action Plans	16
4.8	Implementation Status of Environmental Complaint Handling Procedures	16
5.	FUTURE KEY ISSUES	18
5.1	Key Issues for the Coming Month	18
5.2	Monitoring Schedules for the Next 3 Months	18
5.3	Construction Program for the Next 3 Months	19
6	CONCLUSION	20

LIST OF TABLES

Table 1.1	Construction Activities and Their Corresponding Environmental Mitigation
	Measures
Table 2.1	Air Quality Monitoring Locations
Table 2.2	Air Quality Monitoring Equipment
Table 2.3	Air Quality Monitoring Parameter, Duration and Frequency
Table 3.1	Noise Monitoring Equipment
Table 3.2	Noise Monitoring Duration and Parameter
Table 4.1	Summary of AL Level Exceedances on Monitoring Parameters
Table 4.2	Estimated Amounts of Waste in September 2016
Table 4.3	Summary of Environmental Licensing and Permit Status
Table 4.4	Environmental Complaints Received in September 2016
Table 4.5	Outstanding Environmental Complaints Carried Over

LIST OF FIGURES

Figure 1.1	Layout of Work Site
Figure 2.1	Location of Air Quality Monitoring Stations
Figure 3.1	Location of Noise Monitoring Stations

APPENDICES

Appendix A	Organization Chart
Appendix B	Action and Limit Levels for Air Quality and Noise
Appendix C	Environmental Monitoring Schedule
Appendix D	Air Quality Monitoring Results for September 2016
Appendix E	Noise Monitoring Results for September 2016
Appendix F	The QA/QC Procedures and Results
Appendix G	Event/Action Plans
Appendix H	Site Audit Summary
Appendix I	Summary of EMIS
Appendix J	Tentative Construction Programme
Appendix K	Monthly Waste Flow Table for September 2016

EXECUTIVE SUMMARY

This is the 78th monthly Environmental Monitoring and Audit (EM&A) report for the Project "Construction of Lamma Power Station Extension" prepared by the Environmental Team (ET). This report presents the results of impact monitoring on air quality and noise for the said project in September 2016.

The reclamation and submarine pipeline works were completed with the first gas-fired combined cycle unit (viz. Unit L9) commissioned in October 2006, working currently on base load operation. To cope with the scheduled retirement of the existing units at Lamma Power Station, the second gas-fired combined cycle unit (viz. Unit L10) is planned for commercial operation in early 2020 and the associated construction work commenced in January 2016.

Air and noise monitoring were performed. The results were checked against the established Action/Limit (AL) levels. An on-site audit was conducted once per week. The implementation status of the environmental mitigation measures, Event/Action Plan and environmental complaint handling procedures were also checked.

Construction Activities Undertaken

Construction activities for Lamma Extension during the reporting month are tabulated as follows:

Item	Construction Activities
Unit L10 Piling Works	Interface core, grab excavation and bored pile construction works
Unit L10 Ground Treatment	Band drain construction work
Unit L10 Excavation and Lateral Support	Sheet pile work

Environmental Monitoring Works

All monitoring work at designated stations was performed as scheduled satisfactorily.

Air Quality

No exceedance of Action/Limit levels on 1-hour TSP and 24-hour TSP for air quality was recorded in the month.

Noise

Construction work for Lamma Extension was carried out during the restricted hours including evening-time, holidays and night-time under valid Construction Noise Permit. No exceedance of Action and Limit levels for noise arising from the construction of Lamma Extension was recorded in the month.

Site Environmental Audit

EPD officials from Regional Office (South) visited Lamma Power Station on 23/09/2016. EPD inspected the Lamma Extension Construction Site. There was no adverse comment from EPD regarding the construction site.

Site audits were carried out on a weekly basis to monitor environmental issues on the construction site. The site conditions were generally satisfactory. All required mitigation measures were implemented.

Environmental Licensing and Permitting

Description	Permit No.	Valid Period		Issued To	Date of
_		From	To		Issuance
Varied Environmental Permit	EP-071/2000/C	18/05/05	-	HEC	18/05/05
Construction Noise Permit	GW-RS0379-16	19/04/16	18/10/16	Contractor	19/04/16
Construction Noise Permit	PP-RS0019-16	26/07/16	19/01/17	Contractor	25/07/16
WPCO Discharge Licence	WT00023765-2016	07/03/16	31/03/21	Contractor	09/03/16
Registration of Chemical Waste Producer	WPN5113-912- S3180-19	21/01/16	-	Contractor	21/01/16
Waste Disposal Billing Account	Account No.: 7024247	03/02/16	-	Contractor	03/02/16

Implementation Status of Environmental Mitigation Measures

Environmental mitigation measures for the construction activities as recommended in the EM&A manual were implemented in the reporting month.

Environmental Complaints

No complaint against the construction activities was received in the reporting month.

Future Key Issues

The future key issues to be considered in the coming month are as follows:

Unit L10 Piling Works

- to continue monitoring the noise level during construction and to ensure compliance with the CNP's already obtained;
- to continue executing the preventive measures for avoiding noise exceedance and keep monitoring/ reviewing the performance;
- to monitor and review the sufficiency of the dust suppression measures provided and increase the resources accordingly if necessary;
- to recycle and reuse wastewater from bored pipe construction work and to ensure compliance with the WPCO discharge licence already obtained.

Unit L10 Ground Treatment Works

- to continue monitoring the noise level during construction and to ensure compliance with the CNP's already obtained;
- to continue executing the preventive measures for avoiding noise exceedance and keep monitoring/ reviewing the performance;
- to monitor and review the sufficiency of the dust suppression measures provided and increase the resources accordingly if necessary.

Unit L10 Excavation and Lateral Support

- to continue monitoring the noise level during construction and to ensure compliance with the CNP's already obtained.
- to continue executing the preventive measures for avoiding noise exceedance and keep monitoring/ reviewing the performance;

Concluding Remarks

The environmental performance of the project was generally satisfactory.

1. INTRODUCTION

1.1 Background

The Environmental Team (hereinafter called the "ET") was formed within the Hongkong Electric Co. Ltd (HEC) to undertake Environmental Monitoring and Audit for "Construction of Lamma Power Station Extension" (hereinafter called the "Project"). Under the requirements of Section 6 of Environmental Permit EP-071/2000/C, an EM&A programme for impact environmental monitoring set out in the EM&A Manual (Construction Phase) is required to be implemented. In accordance with the EM&A Manual, environmental monitoring of air quality, noise and water quality and regular environmental audits are required for the Project. With the completion of reclamation and submarine pipeline works, no further marine water quality monitoring would be required.

The Project involves the construction of a gas-fired power station employing combined cycled gas turbine technology, forming an extension to the existing Lamma Power Station. The key elements of the Project including the construction activities associated with the transmission system and submarine gas pipeline are outlined as follows.

- dredging and reclamation to form approximately 22 hectares of usable area;
- construction of six 300MW class gas-fired combined cycle units;
- construction of a gas receiving station;
- construction of a transmission system linking the Lamma Extension to load centres on Hong Kong Island;
- laying of a gas pipeline for the supply of natural gas to the new power station

This report summarizes the environmental monitoring and audit work for the Project for the month of September 2016.

1.2 Project Organisation

An Environmental Management Committee (EMC) has been set up in HEC to oversee the Project. The management structure includes the following:

- Environmental Protection Department (The Authority);
- Environmental Manager (The Chairman of the Environmental Management Committee);
- Engineer;
- Independent Environmental Checker (IEC);
- Environmental Team (ET);
- Contractor.

The project organisation chart for the construction EM&A programme is shown in Appendix A.

1.3 Construction Works undertaken during the Reporting Month

Construction activities for Unit L10 piling works were interface core, grab excavation and bored pile construction works. Construction activity for Unit L10 ground treatment works was band drain construction work. Construction activity for Unit L10 excavation and lateral support was sheet pile work. Layout plan for construction site is shown in Figure 1.1.

The main construction activities carried out during the reporting month and the corresponding environmental mitigation measures are summarized in Table 1.1. The implementation of major mitigation measures in the month is provided in Appendix I.

Table 1.1 Construction Activities and Their Corresponding Environmental Mitigation Measures

Item	Construction Activities	Environmental Mitigation Measures	
Unit L1	0 Piling Works		
1.	Interface core	Noise - General noise mitigation measures employed at all work sites throughout the construction phase.	
		Waste Management - Waste Management Plan submitted and implemented.	
2.	Grab excavation works	Air - Dust suppression measures implemented.	
		Noise - General noise mitigation measures employed at all work sites throughout the construction phase.	
		Waste Management - Waste Management Plan submitted and implemented.	

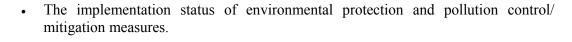
Item	Construction Activities	Environmental Mitigation Measures			
3.	Bored pile construction	 Water All wastewater will be pumped to the sedimentation ponds for desilting process. After that, wastewater will be re-used for construction activities or pumped for storage. Discharging to communal storm drain is the last priority. 			
		Noise - General noise mitigation measures employed at all work sites throughout the construction phase.			
Unit L1	Unit L10 Ground Treatment Works				
4.	Band drain construction	Air – Dust suppression measures implemented.			
		Noise - General noise mitigation measures employed at all work sites throughout the construction phase.			
		Waste Management - Waste Management Plan submitted and implemented.			
Unit L1	Unit L10 Excavation and Lateral Support				
5.	Sheet Pile Work	Noise - General noise mitigation measures employed at all work sites throughout the construction phase.			

1.4 Summary of EM&A Requirements

The detailed EM&A monitoring work for air quality and noise are described in Sections 2 and 3 respectively. Regular environmental site audits for air quality, noise, water quality and waste management were carried out.

The following environmental audits are summarized in Section 4 of this report:

- Environmental monitoring results;
- Waste Management Records;
- Weekly site audit results;
- The status of environmental licensing and permits for the Project;



Future key issues will be reported in Section 5 of this report.

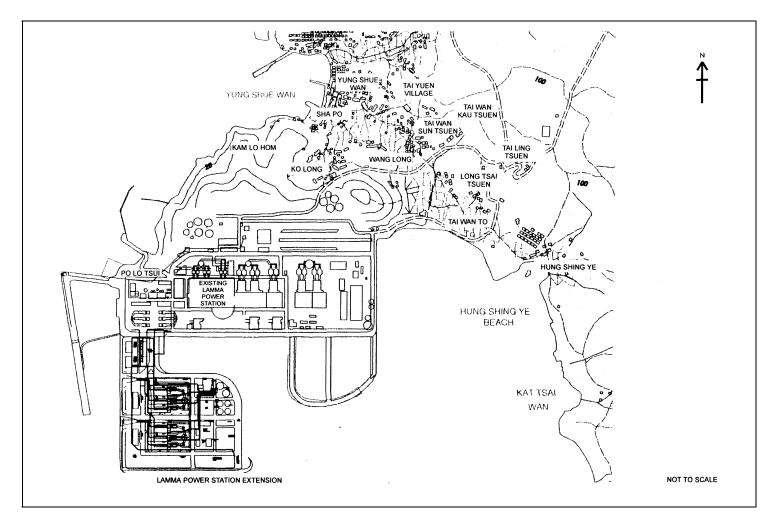


Figure 1.1 Layout of Work Site

2. AIR QUALITY

2.1 Monitoring Requirements

1-hour and 24-hour TSP monitoring at agreed frequencies were conducted to monitor air quality. The impact monitoring data were checked against the Action/Limit Levels as determined in the Baseline Monitoring Report (Construction Phase). Appendix B shows the established Action/Limit Levels for Air Quality.

2.2 Monitoring Locations

Three dust monitoring locations were selected for 1-hour TSP sampling (AM1, AM2 & AM3) while four monitoring locations were selected for 24-hour TSP sampling (AM1, AM2, AM3 and AM4). Table 2.1 tabulates the monitoring stations. The locations of the monitoring stations are shown in Figure 2.1.

Table 2.1 Air Quality Monitoring Locations

Location I.D.	Description
AM1	Reservoir
AM2	East Gate
AM3	Ash Lagoon
AM4	Tai Yuen Village

2.3 Monitoring Equipment

Continuous 24-hour TSP air quality monitoring was performed using the High Volume Air Samplers (HVAS), TEOM continuous dust monitor and the MINIVOL Portable Sampler at AM1&2, AM3 and AM4 respectively. TEOM continuous dust monitors were used to carry out 1-hour TSP monitoring at AM1, AM2 and AM3. Table 2.2 summarises the equipment used in dust monitoring.

Table 2.2 Air Quality Monitoring Equipment

Equipment	Model and Make
24-hour sampling:	
HVAS Sampler	Model TE5170x
	Tisch Environmental Inc.
Continuous TSP Dust Meter	TEOM continuous dust monitor Thermo Scientific
MINIVOL Portable Sampler	AIRMETRICS
1-hour sampling:	
Continuous TSP Dust Meter	TEOM continuous dust monitor
	Thermo Scientific

2.4 Monitoring Parameters, Frequency and Duration

Table 2.3 summarises the monitoring parameters, duration and frequency of air quality monitoring. The monitoring schedule for the reporting month is shown in Appendix C.

Table 2.3 Air Quality Monitoring Parameter, Duration and Frequency

Monitoring Stations	Parameter	Duration	Frequency
AM1	1-hour TSP	1	3 hourly samples every 6 days
Alvii	24-hour TSP	24	Once every 6 days
4342	1-hour TSP	1	3 hourly samples every 6 days
AM2	24-hour TSP	24	Once every 6 days
AM3	1-hour TSP	1	3 hourly samples every 6 days
Alvi5	24-hour TSP	24	Once every 6 days
AM4	24-hour TSP	24	Once every 6 days

2.5 Monitoring Procedures and Calibration Details

HVAS and MINIVOL (24- hour TSP Monitoring):

Preparation of Filter Papers

- Visual inspection of filter papers was carried out to ensure that there were no pinholes, tears and creases;
- The filter papers were then labeled before sampling.
- The filter papers were equilibrated at room temperature and relative humidity < 50% for at least 24 hours before weighing.

Field Monitoring

- During collection of the sampled filter paper, the information on the elapse timer was logged. Site observations around the monitoring stations, which might have affected the monitoring results, were also recorded. Major pollution sources, if any, would be identified and reported. The flow record chart for the previous sampling was checked to see if there was any abnormality.
- The post-sampling filter papers were removed carefully from the filter holder and folded to avoid loss of fibres or dust particles from the filter papers;
- The filter holder and its surrounding were cleaned;
- A pre-weighed blank filter paper for the next sampling was put in place and aligned carefully. The filter holder was then tightened firmly to avoid leakage;
- A new flow record chart was loaded into the flow recorder;
- The programmable timer was set for the next 24 hrs sampling period;
- The post-sampling filter papers were equilibrated at room temperature and relative humidity < 50% for at least 24 hours before weighing.

TEOM continuous dust monitor (24- hour TSP and 1- hour TSP Monitoring):

- The following parameters of the TEOM model dust meters are regularly checked to ensure proper functionality:
 - o Operation Mode;
 - o Frequency of the tapered element;
 - o Main flow;
 - o Bypass flow.

Maintenance & Calibration

- The monitoring equipment and their accessories are maintained in good working conditions.
- Monitoring equipment is calibrated at monthly intervals. Calibration details are shown in Appendix F.

2.6 Results and Observations

All dust monitoring works were conducted on schedule. All monitoring data and graphical presentation of the monitoring results are provided in Appendix D. Key findings and observations are provided below:

1-hour TSP

No exceedance of 1-hour TSP Action/Limit Level was recorded in the month.

24-hour TSP

No exceedance of 24-hour TSP Action/Limit Level was recorded in the month.

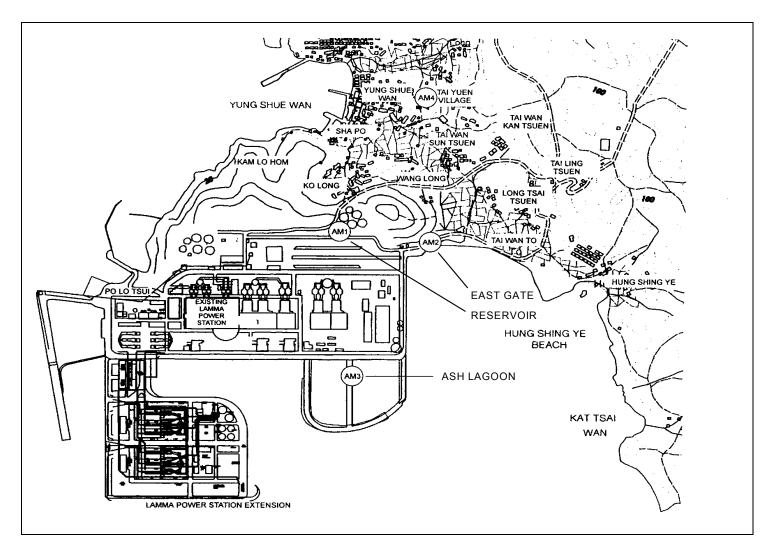


Figure 2.1 Location of Air Quality Monitoring Stations

3. NOISE

3.1 Monitoring Requirements

Continuous noise alarm monitoring at Ash Lagoon/Ching Lam were carried out to calculate the noise contributed by the construction activities at the two critical NSR's, viz. Long Tsai Tsuen/Hung Shing Ye and the school within the village of Tai Wan San Tsuen. The impact monitoring data for construction noise were checked against the limit levels specified in the EM&A Manual. With the availability of the construction noise permits, impact monitoring for the construction work during the restricted hours was also carried out. Section 4 presents the details of the construction noise permits.

The impact noise monitoring data were checked against the limit levels specified in the EM&A Manual. Appendix B shows the established Action/Limit Levels for noise.

3.2 Monitoring Locations

In accordance with the EM&A manual, the identified noise monitoring locations of Ash Lagoon and Ching Lam are shown in Figure 3.1.

3.3 Monitoring Equipment

The sound level meters used for noise monitoring complied with International Electrotechnical Commission Publications 651:1979 (Type 1) and 804:1985 (Type 1). The noise monitoring equipment used is shown in Table 3.1.

Table 3.1 Noise Monitoring Equipment

Equipment	Model
Sound level meters	B&K 2250
Sound level calibrator	B&K 4231

3.4 Monitoring Parameters, Frequency and Duration

Continuous alarm monitoring was carried out at Ash Lagoon and Ching Lam. The measurement duration and parameter of noise monitoring were presented in Table 3.2 as follows:

Table 3.2 Noise Monitoring Duration and Parameter

Location	Time Period	Frequency	Parameter
	Daytime: 0700-1900 hrs on normal weekdays	Daytime: 30 minutes	30-min L _{Aeq}
Ash Lagoon	, and the second		
Ching Lam	Evening-time & holidays: 0700-2300 hrs on holidays; and 1900-2300 hrs on all other days	Evening-time & holidays: 5 minutes	5-min L _{Aeq}
	Night-time: 2300-0700 hrs of next day	Night-time: 5 minutes	5-min L _{Aeq}

3.5 Monitoring Procedures and Calibration Details

Monitoring Procedures

Continuous Noise Monitoring for Lamma Extension Construction

The measured noise levels (MNL's) were collected at the noise alarm monitoring stations at Ash Lagoon and Ching Lam. The notional background noise levels (viz. baseline noise data at Ash Lagoon and Ching Lam) were applied to correct the corresponding MNL's in 30-min/5-min L_{Aeq} .

A wind speed sensor was installed at Station Building Rooftop. The wind speed signal was used to determine whether the data from Ash Lagoon and Ching Lam noise alarm monitoring stations were affected. The instantaneous data was discarded in case the instantaneous wind speed exceeded 10 m/s. The 30-min/5-min L_{Aeq} was considered valid only if the amount of valid data was equal to or above 70%.

Equipment Calibration

The sound level meters and calibrators have been verified by the manufacturer or accredited laboratory. Equipment for continuous noise monitoring was calibrated at least once per month.

3.6 Results and Observations

Continuous noise monitoring was conducted at the two monitoring stations at Ash Lagoon and Ching Lam.

All monitoring results and their graphical presentations are provided in Appendix E. No exceedance of noise Action/Limit Level was recorded in the month.

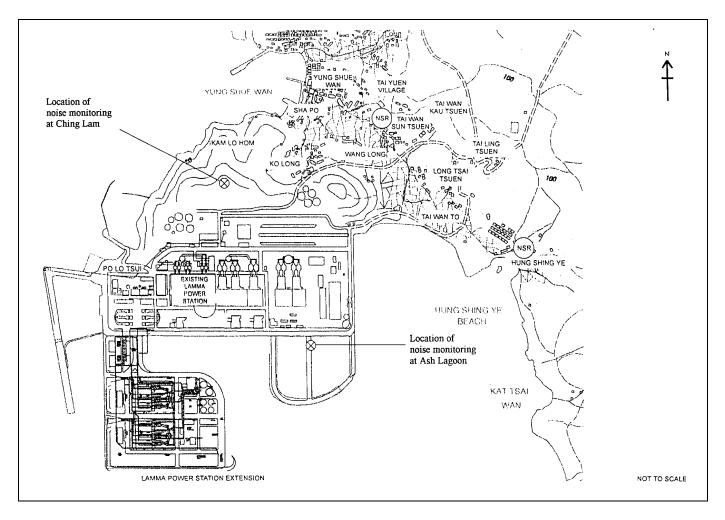


Figure 3.1 Location of Noise Monitoring Stations

4. ENVIRONMENTAL AUDIT

4.1 Review of Environmental Monitoring Procedures

The environmental monitoring procedures were regularly reviewed by the Environmental Team. No modification to the existing monitoring procedures was recommended.

4.2 Assessment of Environmental Monitoring Results

Monitoring results for Air Quality and Noise

The environmental monitoring results for Air Quality and Noise in the reporting month presented in sections 2, 3 and 4 respectively are summarized in Table 4.1.

Table 4.1 Summary of AL Level Exceedances on Monitoring Parameters

Item Parameter Monitored		Monitoring Period	0		Event/Action Plan Implementation Status
			Action Level	Limit Level	and Results
Air					
1	Ambient TSP (24-hour)	01/09/16- 30/09/16	0	0	
2	Ambient TSP (1-hour)	01/09/16- 30/09/16	0	0	
Noise					
1	Noise level at the critical NSR's predicted by the noise alarm monitoring system	01/09/16- 30/09/16	0	0	

4.3 Waste Management

Wastes generated from this Project include inert construction and demolition (C&D) materials and non-inert C&D materials. Inert C&D materials comprise excavated materials and broken concrete. Non-inert C&D materials comprise general refuse, metals and paper/ cardboard packaging, plastics, chemical waste, etc.

No inert C&D material nor non-inert C&D material were disposed of in September 2016 as shown in Table 4.2.

Table 4.2 Estimated Amounts of Waste in September 2016

	Non-inert C&D Materials		
Total Inert C&D Waste Materials	C&D Materials Recycled	C&D Waste Disposed of at Landfill	Chemical Waste
7871.79 Tonnes	0 Tonnes	4.26 Tonnes	0 Tonnes

The monthly waste flow table prepared by the contractor is attached in Appendix K.

4.4 Site Environmental Audit

EPD officials from Regional Office (South) visited Lamma Power Station on 23/09/2016. EPD inspected the Lamma Extension Construction Site. There was no adverse comment from EPD regarding the construction site.

Site audits were carried out by ET on a weekly basis to monitor environmental issues at the construction sites to ensure that all mitigation measures were implemented timely and properly. The site audit findings for the reporting month are summarized in Appendix H. The site conditions were generally satisfactory. All required mitigation measures were implemented.

4.5 Status of Environmental Licensing and Permitting

All permits/licenses obtained for the project are summarised in Table 4.3.

Table 4.3 Summary of Environmental Licensing and Permit Status

Description	Permit No.	Valid 1	Period	Highlights	Status
		From	To		
Varied Environmental Permit	EP-071/2000/C	18/05/05	-	The whole construction work site	Valid
Construction Noise Permit	GW-RS0379-16	19/04/16	18/10/16	Operation of PME during restricted hours (0000-2400 hrs. on general holidays (including Sundays), 0000-0700 hrs. and 1900-2400 hrs on any day not being a general holiday).	Valid
Construction Noise Permit	PP-RS0019-16	26/07/16	19/01/17	Percussive piling for Unit L10 piling foundation	Valid

Description	Permit No.	Valid Period		Highlights	Status
		From	To		
WPCO	WT00023765-	07/03/16	31/03/21	Foundation works	Valid
Discharge	2016			for Unit L10	
Licence*					
Registration	WPN5113-912-	21/01/16	-	Foundation works	Valid
of Chemical	S3180-19			for Unit L10	
Waste					
Producer					
Waste	Account No.:	03/02/16	-	Foundation works	Valid
Disposal	7024247			for Unit L10	
Billing					
Account					

Note: *- The last water quality monitoring results were reported under a separate cover by the contractor in August 2016, and the results were within the allowable limit.

4.6 Implementation Status of Environmental Mitigation Measures

Mitigation measures detailed in the permits and the EM&A Manual (Construction Phase) are required to be implemented. An updated summary of the Environmental Mitigation Implementation Schedule (EMIS) is presented in Appendix I.

4.7 Implementation Status of Event/Action Plans

The Event/Action Plans extracted from the EM&A Manual (Construction Phase) are presented in Appendix G.

4.8 Implementation Status of Environmental Complaint Handling Procedures

In September 2016, no complaint against the construction activities was received.

Table 4.4 Environmental Complaints Received in September 2016

Case Reference / Date, Time Received / Date, Time Concerned	Descriptions /Actions Taken	Conclusion / Status
Nil	N/A	N/A

Table 4.5 Outstanding Environmental Complaints Carried Over

Case Reference /	Descriptions /Actions Taken	Conclusion /
Date, Time Received /	_	Status
Date, Time Concerned		

Nil	N/A	N/A

5. FUTURE KEY ISSUES

5.1 Key Issues for the Coming Month

Key issues to be considered in the coming month include:

Unit L10 Piling Works

Noise Impact

- To continue monitoring the noise level during construction and to ensure compliance with the CNP's already obtained.
- To continue executing the preventive measures for avoiding noise exceedance and keep monitoring/ reviewing the noise performance.

Air Impact

• To monitor and review the sufficiency of the dust suppression measures provided and increase the resources accordingly if necessary.

Water Impact

• To recycle and reuse wastewater from bored pipe construction work and to ensure compliance in accordance with the WPCO discharge licence already obtained.

Unit L10 Ground Treatment Works

Noise Impact

- To continue monitoring the noise level during construction and to ensure compliance with the CNP's already obtained.
- To continue executing the preventive measures for avoiding noise exceedance and keep monitoring/ reviewing the noise performance.

Air Impact

• To monitor and review the sufficiency of the dust suppression measures provided and increase the resources accordingly if necessary.

Unit L10 Excavation and Lateral Support

Noise Impact

- To continue monitoring the noise level during construction and to ensure compliance with the CNP's already obtained.
- To continue executing the preventive measures for avoiding noise exceedance and keep monitoring/ reviewing the noise performance.

5.2 Monitoring Schedules for the Next 3 Months

The tentative environmental monitoring schedules for the next 3 months are shown in Appendix C.

5.3 Construction Program for the Next 3 Months

The tentative construction programs for the next 3 months are shown in Appendix J.

6. CONCLUSION

All monitoring work at designated stations was performed as scheduled satisfactorily. The environmental monitoring works and site inspection were performed as scheduled in the reporting month. All monitoring results were checked and reviewed.

No Action/Limit level exceedance on 1-hour and 24-hour TSP level was recorded in the reporting month.

No Action/Limit level exceedance on noise was recorded in the reporting month.

Environmental mitigation measures recommended in the EM&A manual for the construction activities were implemented in the reporting month. No complaint against the construction activities was received in the reporting month. No prosecution was received for this Project in the reporting period.

The environmental performance of the Project was generally satisfactory.

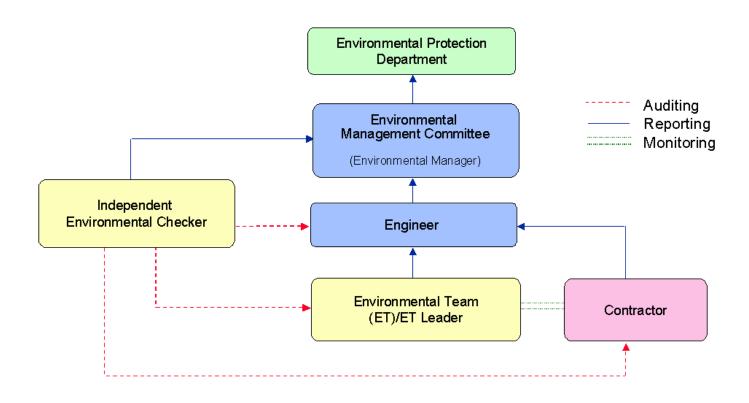


Figure A.1 Organisation of EM&A Programme at Construction Phase

Appendix B Action and Limit Levels for Air Quality and Noise Monitoring

B.1. Air

Table B.1 Action and Limit Levels for 1-hour and 24-hour TSP

	Action Level, μg/m ³	Limit Level, μg/m ³
1-hour TSP*	340	500
24-hour TSP	190	260

* No Action/Limit Level for 1-hour TSP is applied to AM4 where no real time dust monitor is installed.

B.2. Noise

Table B.2 AL Levels for Construction Noise (Other than Percussive Piling)

Parameters	Action	Limit
Noise Levels at the NSR's at Long Tsai Tsuen/Hung Shing Ye and school within the village of Tai Wan San Tsuen predicted by the noise alarm monitoring system Manual noise monitoring at the nearest Pak Kok Tsui residences to cable landing points N4 and N5	When one or more documented complaints are received	 a. 75 dB(A) in L_{Aeq,30 min} (07:00-19:00 hrs on normal weekdays) (Note 1) b. subject to statutory control under the Noise Control Ordinance (07:00-23:00 hrs or holidays and 19:00-23:00 hrs on all other days). Set to 60 dB(A) in L_{Aeq,5 min} c. subject to statutory control under the Noise Control Ordinance (23:00-07:00 hrs of next day). Set to 45 dB(A) in L_{Aeq,5 min}
		,

Note:

1. For educational institution, the limit level shall be 70 dB(A), reduced to 65 dB(A) during examination periods.

Appendix C Environmental Monitoring Schedule

Table C.1 Monitoring schedule for 24hr and 1hr TSP monitoring for Lamma Extension Construction (September 2016 to December 2016)

24hr TSP Monitoring	1hr TSP Monitoring
06/Sep/2016	06/Sep/2016 1500hr to 1800hr
12/Sep/2016	12/Sep/2016 1500hr to 1800hr
18/Sep/2016	18/Sep/2016 1500hr to 1800hr
24/Sep/2016	24/Sep/2016 1500hr to 1800hr
30/Sep/2016	30/Sep/2016 1500hr to 1800hr
06/Oct/2016	06/Oct/2016 1500hr to 1800hr
12/Oct/2016	12/Oct/2016 1500hr to 1800hr
18/Oct/2016	18/Oct/2016 1500hr to 1800hr
24/Oct/2016	24/Oct/2016 1500hr to 1800hr
30/Oct/2016	30/Oct/2016 1500hr to 1800hr
05/Nov/2016	05/Nov/2016 1500hr to 1800hr
11/Nov/2016	11/Nov/2016 1500hr to 1800hr
17/Nov/2016	17/Nov/2016 1500hr to 1800hr
23/Nov/2016	23/Nov/2016 1500hr to 1800hr
29/Nov/2016	29/Nov/2016 1500hr to 1800hr
05/Dec/2016	05/Dec/2016 1500hr to 1800hr
11/Dec/2016	11/Dec/2016 1500hr to 1800hr
17/Dec/2016	17/Dec/2016 1500hr to 1800hr
23/Dec/2016	23/Dec/2016 1500hr to 1800hr
29/Dec/2016	29/Dec/2016 1500hr to 1800hr

APPENDIX D AIR QUALITY MONITORING RESULTS

Site: Lamma Power Station Extension

Month: September 2016

24 hour TSP Measurement:-

		TSP concentr	ation (µg/m³)	Weather Information (From Hong Kong Observatory)			
Date	Reservoir (AM1)	East Gate (AM2)	Ash Lagoon (AM3)	Tai Yuen Village (AM4)	Mean Wind Speed (km/hr)	Prevailing Wind Dir. (°)	Mean R.H.
6/9/2016	15	17	10	13	7.3	050	90
12/9/2016	28	29	27	28	15.2	030	83
18/9/2016	42	42	40	29	12.7	010	66
24/9/2016	43	46	39	22	27.6	080	78
30/9/2016	103	108	70	71	7.5	010	78

1 hour TSP Measurement:-

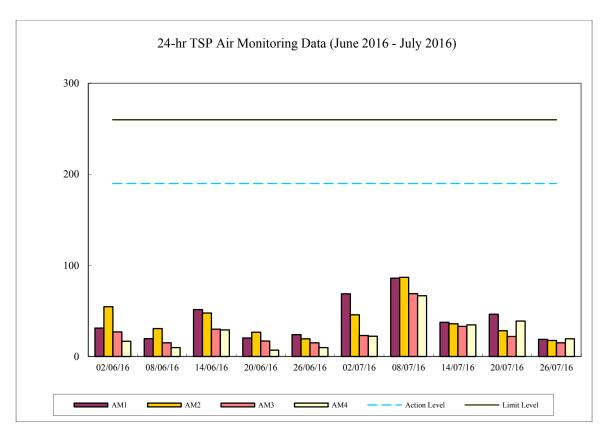
		TSP concentration (μg/m³)					
Date	Time	Reservoir (AM1)	East Gate (AM2)	Ash Lagoon (AM3)			
	15:00-15:59	0	11	0			
06/09/2016	16:00-16:59	1	16	3			
	17:00-17:59	6	19	5			
	15:00-15:59	16	12	16			
12/09/2016	16:00-16:59	13	7	15			
	17:00-17:59	15	31	26			
	15:00-15:59	35	37	30			
18/09/2016	16:00-16:59	37	46	34			
	17:00-17:59	44	56	35			
	15:00-15:59	41	47	41			
24/09/2016	16:00-16:59	39	89	44			
	17:00-17:59	48	72	45			
	15:00-15:59	72	90	84			
30/09/2016	16:00-16:59	79	87	87			
	17:00-17:59	69	84	78			

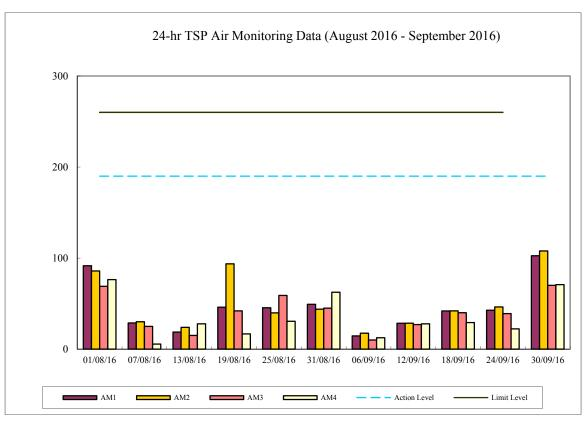
 $\begin{array}{cccc} & & & 1\text{-hr TSP} & 24\text{-hr TSP} \\ & & (\mu g/m^3) & (\mu g/m^3) \\ \text{Action Level} & 340 & 190 \\ \text{Limit Level} & 500 & 260 \\ \end{array}$

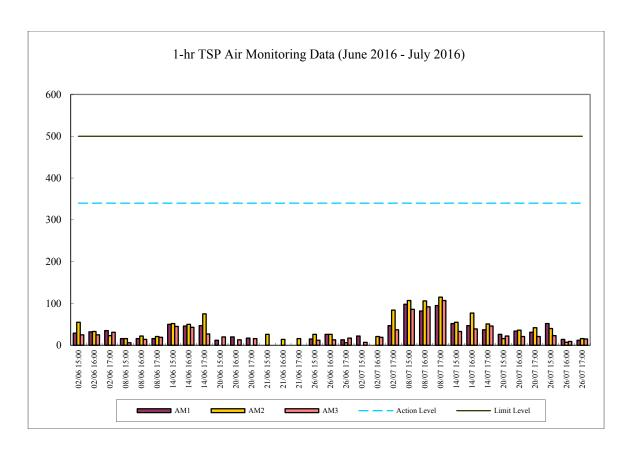
Calibration: Calibration details are shown in appendix F.

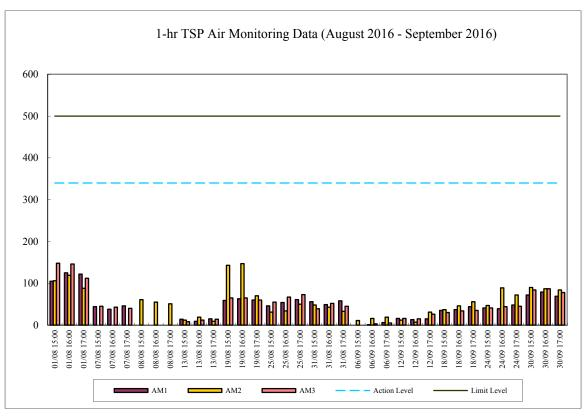
Equipment used:

Location	1-hr TSP	24-hr TSP			
Reservoir and East Gate	TEOM	High Volume Air Sampler			
Ash Lagoon	TEOM	TEOM			
Tai Yuen Village	-	MINIVOL Portable Sampler			









Appendix E Continuous Noise Monitoring Results for September 2016

Site: Lamma Power Station Extension Construction

Measurement Location: Ash Lagoon and Ching Lam

Measurement Parameter: 30-min Leq (07:00-19:00 hrs on normal weekdays)

5-min Leq (07:00-23:00 hrs on holidays and 19:00-23:00 hrs on all other days, and 23:00-

07:00 hrs of next day)

Noise Equipment Used: B&K 2250 sound level meters and B&K 4231 sound

level calibrator

Last Calibration Date: B&K 2250 sound level meters - 09/11/2015

B&K 4231 calibrator - 07/04/2016

Date	Time	Calculated Noise Level at NSR at Long Tsai Tsuen/Hung Shing Ye (dB(A))		Limit Noise Level (dB(A))	Calculated Noise Level at NSR at the school within Tai Wan San Tsuen (dB(A))		Limit Noise Level (dB(A))
		Max	Avg		Max	Avg	
01/09/2016	07:00-19:00	46	46	75	41	41	70
01/09/2016	19:00-23:00	30	25	60	26	20	60
01/09/2016	23:00-07:00	33	29	45	28	24	45
02/09/2016	07:00-19:00			75			70
02/09/2016	19:00-23:00	38	38	60			60
02/09/2016	23:00-07:00	39	33	45	35	29	45
03/09/2016	07:00-19:00	40	40	75	35	35	70
03/09/2016	19:00-23:00			60			60
03/09/2016	23:00-07:00	32	28	45	28	23	45
04/09/2016	07:00-23:00	28	28	60	23	23	60
04/09/2016	23:00-07:00			45			45
05/09/2016	07:00-19:00			75			70
05/09/2016	19:00-23:00	38	38	60	33	33	60
05/09/2016	23:00-07:00			45			45

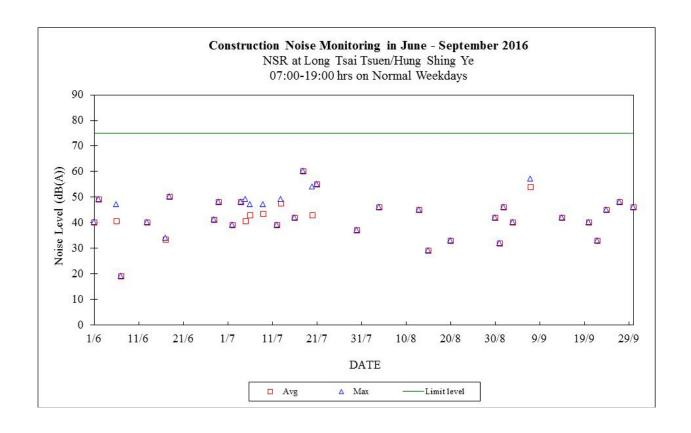
06/09/2016	07:00-19:00			75			70
06/09/2016	19:00-23:00			60			60
06/09/2016	23:00-07:00	45	39	45	40	34	45
07/09/2016	07:00-19:00	57	54	75	52	46	75
07/09/2016	19:00-23:00			60			60
07/09/2016	23:00-07:00			45			45
08/09/2016	07:00-19:00			75			70
08/09/2016	19:00-23:00			60			60
08/09/2016	23:00-07:00	37	29	45	33	24	45
09/09/2016	07:00-19:00			75			70
09/09/2016	19:00-23:00			60			60
09/09/2016	23:00-07:00	32	20	45	27	16	45
10/09/2016	07:00-19:00			75			70
10/09/2016	19:00-23:00			60			60
10/09/2016	23:00-07:00	31	24	45	27	20	45
11/09/2016	07:00-23:00	36	22	60	31	31	60
11/09/2016	23:00-07:00	44	37	45	39	31	45
12/09/2016	07:00-19:00			75			70
12/09/2016	19:00-23:00			60			60
12/09/2016	23:00-07:00			45			45
13/09/2016	07:00-19:00			75			70
13/09/2016	19:00-23:00	20	20	60	15	15	60
13/09/2016	23:00-07:00	42	26	45	37	21	45
14/09/2016	07:00-19:00	42	42	75	37	37	70
14/09/2016	19:00-23:00			60			60

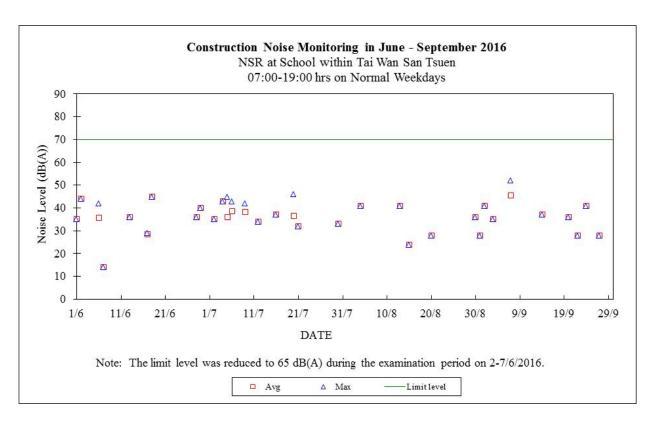
14/09/2016	23:00-07:00	33	25	45	28	20	45
15/09/2016	07:00-19:00			75			70
15/09/2016	19:00-23:00	30	28	60	26	23	60
15/09/2016	23:00-07:00	33	26	45	28	22	45
16/09/2016	07:00-23:00	28	26	60	24	22	60
16/09/2016	23:00-07:00	44	31	45	39	26	45
17/09/2016	07:00-19:00			75			70
17/09/2016	19:00-23:00	31	25	60	27	20	60
17/09/2016	23:00-07:00	37	33	45	32	29	45
18/09/2016	07:00-23:00	54	41	60	35	35	60
18/09/2016	23:00-07:00	44	37	45	38	32	45
19/09/2016	07:00-19:00			75			70
19/09/2016	19:00-23:00	39	39	60	34	34	60
19/09/2016	23:00-07:00	30	25	45	25	20	45
20/09/2016	07:00-19:00	40	40	75	36	36	70
20/09/2016	19:00-23:00			60			60
20/09/2016	23:00-07:00	43	30	45	37	25	45
21/09/2016	07:00-19:00			75			70
21/09/2016	19:00-23:00			60			60
21/09/2016	23:00-07:00	41	28	45	36	23	45
22/09/2016	07:00-19:00	33	33	75	28	28	70
22/09/2016	19:00-23:00			60			60
22/09/2016	23:00-07:00			45	41	37	45
23/09/2016	07:00-19:00			75			70
23/09/2016	19:00-23:00	40	37	60	26	26	60
23/09/2016	23:00-07:00	39	35	45	33	29	45

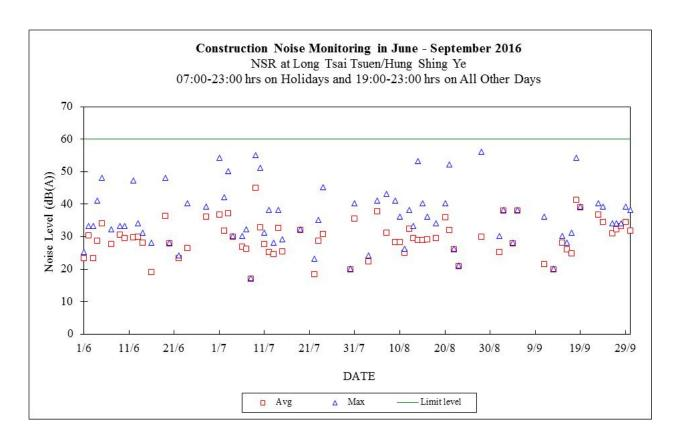
24/09/2016	07:00-19:00	45	45	75	41	41	70
24/09/2016	19:00-23:00	39	35	60	34	31	60
24/09/2016	23:00-07:00	37	29	45	32	24	45
25/09/2016	07:00-23:00			60			60
25/09/2016	23:00-07:00	40	32	45	35	27	45
26/09/2016	07:00-19:00			75			70
26/09/2016	19:00-23:00	34	31	60	29	27	60
26/09/2016	23:00-07:00	42	32	45	31	26	45
27/09/2016	07:00-19:00	48	48	75	28	28	70
27/09/2016	19:00-23:00	34	32	60	30	26	60
27/09/2016	23:00-07:00	39	30	45	34	26	45
28/09/2016	07:00-19:00			75			70
28/09/2016	19:00-23:00	34	33	60			60
28/09/2016	23:00-07:00	39	36	45	34	31	45
29/09/2016	07:00-19:00			75			70
29/09/2016	19:00-23:00	39	35	60	29	29	60
29/09/2016	23:00-07:00	42	31	45	34	27	45
30/09/2016	07:00-19:00	46	46	75			70
30/09/2016	19:00-23:00	38	32	60	32	28	60
30/09/2016	23:00-07:00	43	35	45	38	30	45

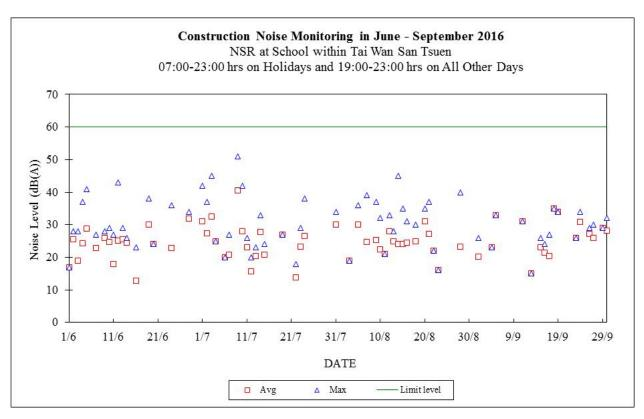
Note:

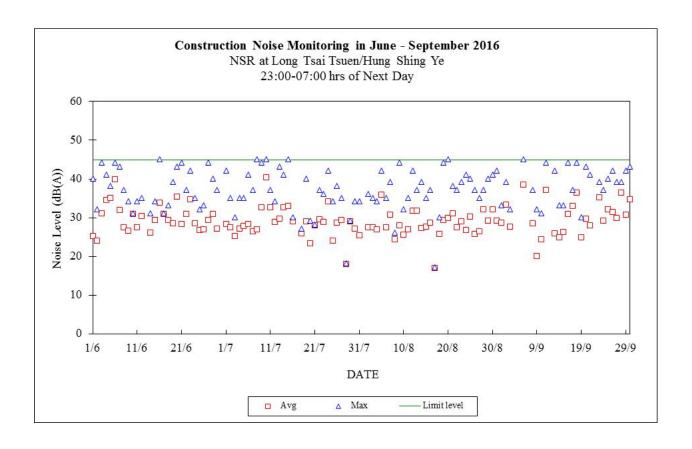
- a. "---" represents the measured noise monitoring data lower than the established notional background level/discarded under strong wind.
- b. Continuous noise monitoring was carried out at holidays & evening-time (07:00-23:00 hrs on holidays and 19:00-23:00 hrs on all other days) and night-time (23:00-07:00 hrs of next day) under construction noise permit.

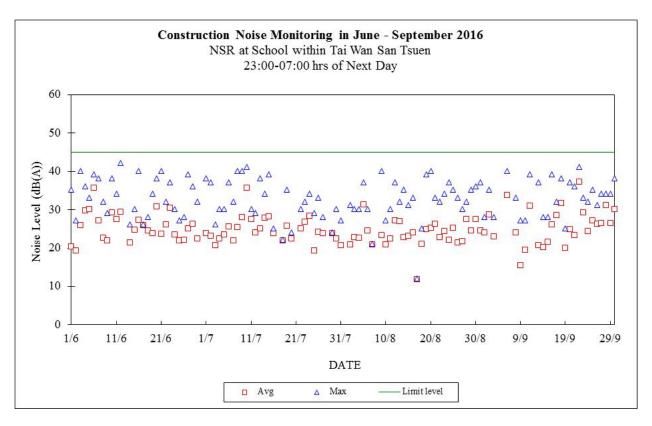












Appendix F

The QA/QC Procedures and Results

THE HONGKONG ELECTRIC CO., LTD. LAMMA POWER STATION EXTENSION TEOM CONTINUOUS DUST MONITOR DATA QUALITY ASSURANCE LOG SHEET

Month: September

Year: 2016

	Reservoir (AM1)						
Date	Frequency (Hz) (240 – 275)	Operation Mode (Mode 4)	Main Flow (l/min) (2.70 – 3.30)	Bypass Flow (l/min) (12.30 – 15.04)			
6/9/2016	258-499	4	2-98	13.57			
12/9/2016	258.320	4	2-94	13.41			
18/9/2016	257-866	Y	2.94	13-39			
24/9/2016	272.493	4	2-94	13.38			
30/9/2016	271-475	4	2.95	13-46			

	East Gate (AM2)						
Date	Frequency (Hz) (240 – 275)	Operation Mode (Mode 4)	Main Flow (l/min) (2.70 – 3.30)	Bypass Flow (I/min) (12.30 – 15.04)			
6/9/2016	257.476	4	2.99	13.64			
12/9/2016	257-175	4	2.96	13-46			
18/9/2016	256-491	4	2-95	13.43			
24/9/2016	255-931	4	2-97	13.54			
30/9/2016	2\$6.416	4	2.99	13.62			

	Ash Lagoon (AM3)							
Date	Frequency (Hz)	Operation Mode	Main Flow (l/min)	Bypass Flow (l/min)				
	(240 – 275)	(Mode 4)	(0.90 - 1.10)	(14.10 – 17.20)				
6/9/2016	263.488	4	1.00	15.69				
12/9/2016	263-426	4	1.00	15-69				
18/9/2016	263.251	4	1,00	15-69				
24/9/2016	256-253	4	1.00	15-69				
30/9/2016	25-5-940	4	1.00	15-69				

	Maintenance Re	ecord	
	Reservoir	East Gate	Ash Lagoon
TEOM Filter Exchange	V	/	V
Clean TSP Inlet	/	V	
Replace flow in-line filter			
Pump Repair			
Leak Check	V	V	
Flow Audit	✓	./	
Flow Controller Calibration			
A/C filter cleaning			

Remarks:				
Prepared by :	Der.			
	$\mathcal{H}.\mathcal{A}$			

D:\alex\teomchk.doc

Checked by: ____

HIGH VOLUME AIR SAMPLER SITE VISIT LOG SHEET

Site N	ame:	RE	Site No.:	AMI		
Date o	of visit:	19-9-2016	Hour of Visit:	10:00		
Staff	name: W. d	1. TAM /W.H. MAN	=	0131		
Used 1	filter paper no.:	MH 26	New filter paper no.:	MH 28		
Туре	of filter:	Glass-fibre	_	2		
I.	Ambient Conditions	S				
	Temperature, $T_a =$	305-9 K P	Pressure, $P_a = \int \mathcal{O}$	01-8 mb		
II.	Correction of mano	meter reading				
	Calibration orifice	No.	Manometer reading at sit corresponds to $Q_{STD} = 0$ (inch H_2O)			
	1535(10/2015) $-H_a = 17.93(T_a/P_a) = 5 \cdot 47$					
	Manometer reading before calibration: 5.50 Adjustment of flow controller (Y/N): Nanometer reading after calibration: N/A Note: Tolerance Limit of HVAS flow: "1.0 ft³/min. Corresponding limits for manometer: "0.2 inch H ₂ O					
III.	General Conditions	of HVAS				
IV.	Remarks					
	ucted by: W. M. TAM me: HVASCAL_1535_20		Checked by:	Uleo.		

HIGH VOLUME AIR SAMPLER SITE VISIT LOG SHEET

Site N	ame:	E G		Site No.:		AMZ	
Date o	of visit:	19-9-	- 2016	Site No.: Hour of Visit:		14:30	
Staff n	name:	V.M. TAM/W.	.H MAN	HVAS S/N:		0132	
Used f	filter paper no.:	MH27		New filter paper no	.:	MH 29	
Туре	of filter:	Glass-fibre					
I.	Ambient Condition						
	Temperature, T _a	= 306.5	K Pr	essure, $P_a =$	<u>[0</u>	<u>οψ-}</u> mb	
II.	Correction of man	ometer readin	ıg				
	Calibration orific	ce No.		Manometer reac corresponds to (in			
	1535(10/20	15)		$-H_a = 17.93(7)$	$\Gamma_a/P_a) =$	5.47	
	Manometer reading Adjustment of flow Manometer reading Note: Tolerance Limit	g after calibra	ition:	5.50	 mits for n	nanometer: " 0.2 inch H ₂ O	
III.	I. General Conditions of HVAS						
IV.	IV. Remarks <u>Carbon brush replaced</u> .						
Condu	icted by: W.M. 7 Am	1/W.H N	10~	Checked by:		Alo.	
File Nar	File Name: HVASCAL_1535_2015.Doc						

MINI VOLUME AIR SAMPLER SITE VISIT LOG SHEET

Site	e Name:		TYV	Site No.:	AM4
Dat	te of visit	:	19-9-201	hour of Visit:	15 = 30
Sta	ff name:		W-M. 7AM/W-H. M	MINIVOL S/N:	3393
Use	ed filter p	aper no.:	M051	New filter paper no.:	M052
Type of filter: Cellulose / Glass-fibre (Delete as appropriate)					
I.				yeal DC-2 Flow Calibrator	
	5 Sl/m	-	is recommended		
		5.02	Before	5.02 Afte	r
II.	General 1. 2.	Clean Rot	Mini Vol Air Sample ameter: place Pump Valves:	<u> </u>	
	3.	Clean / rej	place Pump Diaphra	ngms: X	
	4.	Clean Imp	paction Inlet:		
	5.	Replace T	imer Battery Every	6 months: X	
	6.	Replace Ir	ılet Filter:		
III.	Remark	s 			
Con	ducted by	1: W.M. TAN	1/W. H MAN	Checked by:	Alex.

f:\den\exchange\air\form\minilogs.doc

THE HONGKONG ELECTRIC CO., LTD. LAMMA POWER STATION AND LAMMA EXTENSION NOISE MONITORING STATIONS SITE VISIT LOG SHEET

Loca	Location <u>Station Building Rooftop/Reservoir Area/Ching Lam/</u>						
	Ash Lagoon/ No.2 Limest	one Silo	Roof/	Hung Shing Ye*			
Date	21-9-2016	Time		10:30 MB			
Equ:	pment <u>Bak 2250</u>	Seria	al No.	3008903			
Sta:	f Attended W.M.TAM	W.H.M	lan				
1.	Calibration						
	Acoustic calibrator:		BOK	1231 (SM= 2:7301419			
	Noise level measured in calib	ration:	93.9	(94±1.0 dBA)			
2.	Weather Conditions						
	a. Sunny/fine/cloudy/showery	/heavy r	ain*				
	b. Strong wind/breeze/calm*						
3.	Beacon						
	Function normally (Yes/No):						
4.	Remark/Observation						
Note	Note: * - Please delete where inappropriate.						
Con	ducted By: WWWWHMAN	Checked	Ву:	Terence Chu			

June 2016

THE HONGKONG ELECTRIC CO., LTD. LAMMA POWER STATION AND LAMMA EXTENSION NOISE MONITORING STATIONS SITE VISIT LOG SHEET

Location <u>Station Building Rooft</u>	op/Reservoir Area/Ching Lam/
-Ash Lagoon/No.2 Limest	one Silo Roof/Hung Shing Ye*
Date 22-9-2016	Time (0140 lws
Equipment Bak 2250	Serial No. <u>3008621</u>
Staff Attended W.M.TAM	W.H. MAN
1. Calibration	
Acoustic calibrator:	BUK 4231 (SIM 9780419)
Noise level measured in calib	oration: <u>938</u> (94±1.0 dBA
2. Weather Conditions	
a. Sunny/fine/cloudy/showery	/heavy_rain*
b. Strong_wind/breeze/calm*	
3. <u>Beacon</u>	
Function normally (Yes/ No) : _	
4. Remark/Observation	
Note: * - Please delete where inappro	priate.
Conducted By: WM am WH MAN	Checked By: Tholma Chin

June 2016

Appendix G Event/Action Plans

Table G.1 Event and Action Plans for Air Quality

Event	Monitoring		Action		
	ET Leader	IEC	Engineer	Contractor	
Action Level					
Exceedance of one sample	Identify source Inform Engineer and IEC verbally Repeat measurement to confirm finding	Check monitoring data submitted by ET and advise Engineer.	Notify Contractor Checking monitoring data and contractor's working methods	Rectify any unacceptable practice amend any working methods if appropriate	
Exceedance of two or more consecutive samples	Identify source Inform Engineer and IEC verbally Repeat measurement to confirm finding Increase monitoring frequency Discuss with Engineer and Contractor on remedial actions required If exceedance continues, arrange meeting with Engineer If exceedance stops, discontinue additional monitoring	Check monitoring data submitted by ET and advise Engineer. Provide feedback to the Engineer on the remedial actions proposed by the ET / Contractor Advise Engineer on the effectiveness of the proposed remedial measures Verify the implementation of the remedial measures	Confirm receipt of notification of failure in writing Notify contractor Checking monitoring data and contractor's working methods Discuss proposed remedial actions with the ET and Contractor Ensure remedial actions properly implemented	Submit proposals for remedial actions to Engineer within 3 working days of notifications Implement the agreed proposals Amend proposal if appropriate	
Limit level					
Exceedance of one sample	Repeat measurement to confirm finding. Identify the source(s) of the impact. If the exceedance is found to be valid and due to the Construction works, verbally advise the Contractor, Engineer and IEC, and inform the EPD of the exceedance, as soon as practicable. Increase monitoring frequency to daily Assess the effectiveness of the contractor's remedial actions and keep Engineer, IEC and EPD informed of the results	Check monitoring data submitted by ET and advise Engineer Provide feedback to the Engineer on the remedial actions proposed by the ET / Contractor Advise Engineer on the effectiveness of the proposed remedial measures Verify the implementation of the remedial measures	Confirm receipt of notification of failure in writing Notify Contractor Checking monitoring data and Contractor's working method Discuss with ET and Contractor on remedial actions to be provided Ensure remedial measures properly implemented	Take immediate action to avoid further exceedance Submit proposals for remedial actions to Engineer within 3 working days of notifications Implement the agreed proposals Amend proposal if appropriate	
Exceedance of two or more	Identify source	Provide feedback to the Engineer on the remedial actions proposed by the	Confirm receipt of notification of	Take immediate action to	

Event	Monitoring		Action	1	
	ET Leader	IEC	Engineer	Contractor	
consecutive	If the exceedance is found to be valid	ET / Contractor	failure in writing	avoid further exceedance	
samples	and due to the construction works, verbally advise the Contractor, Engineer	Advise Engineer on the effectiveness of the proposed remedial measures	Checking monitoring data and Contractor's working methods	Submit proposals for remediactions to Engineer within 3	
	and IEC, and inform the EPD of the exceedance as soon as practicable.	Verify the implementation of the	Notify Contractor	working days of notifications	
	Repeat measurement to confirm finding	remedial measures	Discuss proposed remedial actions with ET and Contractor	Implement the agreed proposals	
	Increase monitoring frequency to daily Carry out analysis of Contractor's		Ensure remedial measures properly implemented	Resubmit proposals if problestill not under control	
	working procedures to determine possible mitigation to be implemented		If exceedance continues, consider what portion of the work is	Stop the relevant portion of works as determined by the	
	Arrange meeting with Engineer and Contractor to discuss the remedial actions to be taken		responsible and instruct the Contractor to stop the portion of work until the exceedance is abated	Engineer until the exceedan is abated	
	If exceedance stops, discontinue additional monitoring				

Table G.2 Event and Action Plans for Construction Noise

Exceedance	ET Leader	IEC	Engineer	Contractor
Action Level	Undertake noise measurement/check monitoring data to establish validity of complaint.	Review the analysed results submitted by the ET.	Notify Contractor of the complaint if proven.	Submit proposals for remedial actions to Engineer.
	If the complaint is valid, inform Engineer and IEC verbally.	Review the remedial measures proposed by the Contractor and advise the Engineer and ET accordingly.	Check Contractor's working methods and advise IEC and ET accordingly.	Amend proposals if required by the Engineer.
	Identify the source(s) of the noise.	Verify the implementation of the remedial measures.	Remind the Contractor of his contractual obligations and discuss remedial actions.	Implement the remedial actions immediately upon instruction from the Engineer.
	Discuss remedial actions required with Contractor and Engineer.		Keep the Contractor informed of the efficacy of remedial actions.	Liaise with the Engineer to optimise the effectiveness of the agreed mitigation.
	Increase manual monitoring frequency to assess efficacy of remedial measures.			
	If exceedance continues, review implementation of appropriate mitigation measures.			
Limit Level	Repeat manual measurement/check monitoring data to confirm findings.	Agree potential remedial actions with Engineer, ET and Contractor.	Notify Contractor of exceedance.	Take immediate action to avoid further exceedance.
	Identify the source(s) of the impact. If the exceedance is found to be valid and due to	Review Contractor's remedial actions / measures to ensure their effectiveness	Check Contractor's working methods and advise IEC and ET accordingly.	Submit proposals for remedial actions to Engineer.
	the Construction works, verbally advise the Contractor, Engineer and IEC, and inform the EPD of the exceedance, as soon as practicable.	and advise the Engineer and ET accordingly.	Discuss with Contractor the remedial actions to be implemented.	Amend proposals if required by the Engineer.
		Verify the implementation of the remedial measures	Keep the Contractor informed of the efficacy of remedial actions.	Implement remedial actions immediately
	Discuss remedial actions required with Engineer.		If the exceedance continues, consider	upon instruction from the Engineer.
	Increase manual monitoring frequency to assess efficacy of remedial measures.		what portion of the work is responsible and instruct the Contractor to stop the portion of work until the exceedance is abated	If the exceedance continues, consider what portion of the work is responsible and, as instructed by the Engineer, stop the portion of work until the exceedance is abated

Table G.3 Event and Action Plans for Water Quality

Exceedance	ET Leader	IEC	Engineer	Contractor
Action level exceeded on one sampling day Action level exceeded on more than one consecutive sampling day	Verbally inform the Contractor, and IEC. Repeat in-situ measurement to confirm findings; Identify source(s) of impact; Check monitoring data, all plant, equipment and Contractor's working methods; Discuss mitigation measures with Engineer and Contractor; Repeat measurement on next day of exceedance. Repeat in-situ measurements to confirm findings; Identify source(s) of impact; Inform Contractor and IEC; Check monitoring data, all plant, equipment and Contractor's working methods; Discuss mitigation measure with Engineer and Contractor; Ensure mitigation measures are implemented; Prepare to increase the monitoring frequency to daily; Repeat measurement on next day	Provide feedback to the Engineer on the remedial actions proposed by the ET / Contractor Advise Engineer on the effectiveness of the proposed remedial measures Verify the implementation of the remedial measures Provide feedback to the Engineer on the remedial actions proposed by the ET / Contractor Advise Engineer on the effectiveness of the proposed remedial measures Verify the implementation of the remedial measures	Discuss with Contractor the proposed mitigation measures; Make agreement on the mitigation measures to be implemented; Assess the effectiveness of the implemented mitigation measures. Discuss with ET and Contractor on the proposed mitigation measures; Make agreement on the mitigation measures to be implemented; Assess the effectiveness of the implemented mitigation measures.	Inform the Engineer and confirm notification of the non-compliance in writing; Rectify unacceptable practice; Check all plant and equipment; Consider changes of working methods; Propose and discuss mitigation measures with Engineer; Implement the agreed mitigation measures. Inform the Engineer and confirm notification of the non-compliance in writing; Rectify unacceptable practice; Check all plant and equipment; Consider changes of working methods; Propose mitigation measures to Engineer within 3 working days and discuss with ET and Engineer; Implement the agreed mitigation measures.
Limit level exceeded on one sampling day	of exceedance. Verbally inform the Contractor, IEC and the EPD of the exceedance; Repeat in-situ measurement to confirm findings; Identify source(s) of impact; Check monitoring data, all plant,	Provide feedback to the Engineer on the remedial actions proposed by the ET / Contractor Advise Engineer on the effectiveness of the proposed remedial measures Verify the implementation of the remedial measures	Discuss with Contractor on the proposed mitigation measures; Request Contractor to critically review the working methods; Make agreement on the mitigation measures to be implemented; Assess the effectiveness of the	Inform the Engineer and confirm notification of the non-compliance in writing; Rectify unacceptable practice; Check all plant and equipment; Consider changes of working methods; Propose mitigation measures to Engineer

Exceedance	ET Leader	IEC	Engineer	Contractor	
	equipment and Contractor's working methods;		implemented mitigation measures.	within 3 working days and discuss with Engineer;	
	Discuss mitigation measure with Engineer and Contractor;			Implement the agreed mitigation measures.	
	Ensure mitigation measures are implemented;				
	Increase the monitoring frequency to daily until no exceedance of Limit level.				
Limit level exceeded by more than one	Repeat in-situ measurement to confirm findings; Identify source(s) of impact;	Provide feedback to the Engineer on the remedial actions proposed by the ET / Contractor	Discuss with Contractor on the proposed mitigation measures; Request Contractor to critically	Inform the Engineer and confirm notification of the non-compliance in writing:	
consecutive	Inform Contractor, IEC and EPD;	Advise Engineer on the effectiveness of the	review the working methods;	Rectify unacceptable practice;	
sampling day	Check monitoring data, all plant, equipment and Contractor's	proposed remedial measures Verify the implementation of the remedial measures	Make agreement on the mitigation measures to be implemented;	Check all plant and equipment; Consider changes of working methods;	
	working methods;		Assess the effectiveness of the	Propose mitigation measures to Engineer	
	Discuss mitigation measure with Engineer and Contractor;		implemented mitigation measures; Consider and instruct, if necessary,	within 3 working days and discuss with Engineer;	
	Ensure mitigation measures are implemented;		the Contractor to slow down or to stop all or part of the marine works	Implement the agreed mitigation measures	
	Increase the monitoring frequency to daily until no exceedance of Limit level for two consecutive days.		until no exceedance of the Limit Level.	As directed by the Engineer, to slow down or to stop all or part of the marine work	

Appendix H Summary of Site Audit Findings

Dates of Inspection
02/09/2016, 09/09/2016, 17/09/2016, 23/09/2016 and 28/09/2016.
Summary of Findings
General
- No environmental deficiency identified.
Air Quality
- No environmental deficiency identified.
Noise
- No environmental deficiency identified.
Water Quality
- No environmental deficiency identified.
Waste Management

No environmental deficiency identified.

Summary of EMIS

Power Station – (Part B of EIA Report)

Construction Phase Mitigation Measures and their Implementation

EM&A Log Ref.	Mitigation Measures	Implementation Status
	AIR QUALITY	
A1	For general construction works, the dust control measures stipulated under the Air Pollution Control (Construction Dust) Regulation shall be complied with, such as:	
	the haul roads shall be sprayed with water to keep the entire road surface wet.	С
	the load carried by vehicle shall be covered by impervious sheeting to ensure no leakage of dusty materials from the vehicle.	С
	the heights from which fill materials are dropped shall be controlled to a practical level to minimise the fugitive dust arising from unloading.	С
A2	For the concrete batching plant, the following control measures are recommended:	
	• loading, unloading, handling, transfer or storage or any dusty materials shall be carried out in a totally enclosed system.	С
	The materials which may generate airborne dust emissions shall be wetted by water spray system.	С
	All receiving hoppers shall be enclosed on three sides up to 3m above unloading point.	С
	All conveyor transfer points shall be totally enclosed.	С
	WATER QUALITY	
B1	Silt curtains shall be installed on the eastern, southern and north western sides of the reclamation site during dredging for the reclamation construction. This is a required mitigation measure for the construction works and shall be implemented prior to the commencement of bulk dredging. **	N/A
В3	As a necessary operational constraint combined bulk dredging and sand filling for site formation shall not be permitted at any time. In addition, sand filling for site platform shall take place behind constructed sea walls which pierce the water surface. **	N/A
B4	HEC shall ensure design to divert all storm drains away from Hung Shing Ye Bay.	N/A
B5	Sand fill for the rubble mound seawalls shall be placed by controlled pumping down the trailer arm. **	N/A
В6	EM&A shall confirm the acceptability of any impacts during construction and should any unacceptable impacts be found then one or more of the following mitigation measures shall be implemented: **	N/A
	 reducing the number of dredgers working at any one time; reducing the rate of working of the dredgers; temporary suspension of operations; phasing of the works so that dredging / filling is only undertaken at certain stages of the tidal cycle. 	

EM&A Log Ref.	Mitigation Measures	Implementation Status
В7	In addition to the above specific measures the following general working procedures shall be adopted. **	
	• fully-enclosed or watertight grabs shall be used to minimise loss of sediment during the raising of loaded grabs through the water column;	N/A
	the descent speed of grabs shall be controlled to minimise the seabed impact speed and to reduce the volume of over dredging;	N/A
	barges shall be loaded carefully to avoid splashing of material;	N/A
	all barges used for the transport of dredged materials shall be fitted with tight bottom seals in order to prevent leakage of material during loading and transport;	N/A
	 all barges shall be filled to a level which ensures that material does not spill over during loading and transport to the disposal site and that adequate freeboard is maintained to ensure that the decks are not washed by wave action; 	N/A
	• the speed of trailer dredgers shall be controlled to prevent propeller wash from stirring up the sea bed sediments;	N/A
	"rainbowing" sand fill from trailer dredgers shall not be permitted; and	N/A
	the works shall cause no visible foam, oil, grease or litter or other objectionable matter to be present in the water within and adjacent to the dredging site and along the route to the disposal site.	N/A
B8	Cumulative impacts shall be assessed through EM&A. Co-ordination with the EM&A consultants for other projects to determine if any exceedances are caused by the other projects or by HEC's activities. Should monitoring results indicate exceedances at sensitive receivers due to HEC's activities, then the above described mitigation measures shall be implemented until impacts reduce to acceptable levels.	N/A
	NOISE	<u> </u>
C1	General noise mitigation measures shall be employed at all work sites throughout the construction phase.	С
C2	Mitigate against general construction noise during Sunday's and public holidays, either at source with portable noise barriers, or by rescheduling of some PMEs to less sensitive time periods.	С
C3	Mitigate against night time noise from dredging equipment, with silencers or mufflers. **	N/A
D.1	LANDSCAPE & VISUAL IMPACTS	
D1	The following mitigation measures shall be allowed for landscape and visual improvement:	
	 Use rubble mound seawall along south and west edges of the reclamation to provide a more natural look. 	N/A
	Break the mass of main buildings by varying the height/division into smaller units.	N/A
	Plant trees and vegetation for screening.	N/A

EM&A Log Ref.	Mitigation Measures	Implementation Status
	WASTE MANAGEMENT	
E1	HEC to submit a Waste Management Plan for the construction phase to EPD. The Plan shall be verified by the IEC and shall describe the arrangements for avoidance, reuse, recovery and recycling, storage, collection, treatment and disposal of different categories of waste to be generated from the construction activities and shall take into account the recommendations of the EIA report.	С
	Dredging Waste	
E2	All vessels for marine transportation of dredged sediment shall be fitted with tight fitting seals to their bottom openings to prevent leakage of materials. In addition, loading of barges and hoppers shall be controlled to prevent splashing of dredged material into the surrounding water, and barges or hoppers should under no circumstances be filled to a level which shall cause the overflowing of materials or polluted water during loading or transportation**	N/A
	Storage, Collection and Transport of Waste	
Е3	Minimise windblown litter and dust during transportation by either covering trucks or transporting wastes in enclosed containers.	С
	Obtain the necessary waste disposal permits from the appropriate authorities, if they are required, in accordance with the Waste Disposal Ordinance (Cap.354), Waste Disposal (Chemical Waste) (General) Regulation (Cap.354), the Crown Land Ordinance (Cap 28), Dumping at Sea Ordinance (Cap 466) and Work Branch Technical Circular No. 22/92, Marine Disposal of Dredged Mud.	С
	Disposal of waste at Licensed sites;	С
	Develop procedures such as a ticketing system to facilitate tracking of marine mud and chemical waste, and to ensure that illegal disposal does not occur;	С
	 Segregate and sort the waste materials into 3 categories: public fill (e.g. concrete and rubble) for re-use on-site or disposal at a public filling area; re-use and/or recycling waste (e.g. steel and other metals); 	С
	 waste which cannot be re-used and/or recycled (e.g. wood, glass and plastic) for landfill disposal. 	
	 The sorting process shall be carefully monitored to avoid missing of the 3 categories. Different types of wastes shall be stockpiled and stored in different containers or skips to enhance re-use or recycling of materials and their proper disposal. 	
	Maintain records of the quantities of wastes generated and disposed off-site for each category of waste.	С
E4	Chemical waste that is produced, as defined by Schedule 1 of the Waste Disposal (Chemical Waste) (General) Regulation, shall be handled in accordance with the Code of Practice on the Packaging, Handling and Storage of Chemical Wastes	С
	LAND CONTAMINATION	
F1	No land Contamination mitigation measures are required during the construction phase.	N/A
	MARINE ECOLOGY	

EM&A Log Ref.	Mitigation Measures	Implementation Status				
G1	All percussive piling works shall be conducted on reclaimed land to avoid noise impact to marine mammals**	N/A				
G2	All construction related vessels shall approach the extension site from the north and via the East Lamma Channel to avoid disturbance to the finless porpoise**	N/A				
G3	Rubble mound seawall to the south and west edges of the reclamation to enhance recolonisation of marine organisms**	N/A				
G4	Artificial Reefs of a volume not less than 400 m ³ shall be deployed in a location to be decided upon consultation with the Director of Agriculture and Fisheries to serve the purpose of an Additional Habitat Enhancement Measure.**					
	FISHERIES					
H1	No Fisheries-specific mitigation measures are required during the construction phase.	N/A				
	RISK ASSESSMENT					
I1	No risk mitigation measures are required during the construction phase.	N/A				

Remarks:

No dredging and reclamation work would be involved for L10 construction Compliance with mitigation measure Non-compliance with mitigation measure Not Applicable **

C

NC

N/A

1 Key Date			Master Programm	e Revision 1		
National	Item	Task Name	Duration	Start	Finish	
New Joseph					E	M10 M11 M
1.1 Commonweared risks 485 days 2019/17 2017/40 1	1	Sev Date	486 days	2016/1/1	2017/4/30	10月 11月 12
1.1.1 Possession date 1.2 2011/11 20		·				
1-1	1.2	Duration of works	486 days	2016/1/1	2017/4/30	
2 Total Contract Period						
2-1	1.4	Completion of the Contract	0 days	2017/4/30	2017/4/30	
2.1.1 Confident with utility companies 14 days 2016/11 2016/17 2	2	Fotal Contract Period	486 days	2016/1/1	2017/5/1	
2.1.1 Confident with utility companies 14 days 2016/11 2016/17 2						
2.1.2 Condition survey			37 days			
2.1.1 Notification of commencement of works to Labour Digisament 7 days 2016/11 2016/17 2.1.1 2016/1		· · ·				
2.1.4 Notification of air pollution control for commonoment of works to EPD		•	-			
2.1.5 Application of water discharge licence from EPD 7 days 2016/17 2016/17 2.1.6 Application for brilling account for disposed construction waste from EPD 7 days 2016/17 2016						
2.1.6 Application for billing account for disposal of construction waste from EPD 7 days 2016/17		·				
2.17 COTV for existing underground drainage pipe around site boundary 2.18 Usiliy decication to existing underground cables 2.10 Site decision to existing underground cables 2.11 (10 Emedian of contractor's also office 2.11 (11 Emedian of contractor's also office 2.11 (12 Emedian of contractor's also office 2.11 (13 Emedian of contractor's also office 2.11 (14 Emedian of contractor's also office 2.11 (15 Emedian of Emit office) 2.11 (17 Emedian office) 2.11 (18 Emedian of BA10 for ELS & foundation works 3.05 days 2.016/1/1 (2016/1/3) 2.11 (18 Emedian of Hostiding) 3.05 days 2.016/1/1 (2016/1/3) 2.11 (18 Emedian of Hostiding) 3.05 days 2.016/1/1 (2016/1/3) 2.12 (18 Emedian of Hostiding) 3.05 days 2.016/1/1 (2016/1/3) 2.12 (19 Emedian of Hostiding) 3.05 days 2.016/1/1 (2016/1/3) 3.05 days 3.016/1/1 (2016/1/3) 3.05 days 3.05		···				
2.18						
2.1 standard 2.1 days 2016/17 2016/12						
2.1.11	2.1.9	· · · · · · · · · · · · · · · · · · ·		2016/1/1	2016/1/21	
2.12 Submission of BA10 for ELS & foundation works 0 days 2016/1/1 2016/10/1 2						
2.2 Section A 305 days 2016/1/1 2016/031 2.2.1 Hoarding 90 days 2016/1/1 2016/030 2.2.1 Erection of Hoarting 90 days 2016/1/1 2016/030 2.2.2 Foundation Works at Unit L10 295 days 2016/1/1 2016/030 2.2.2 Bord File - Temporary Steel Casing 90 days 2016/1/2 2016/0/31 2.2.2.1 Duration for delivery temporary steel casing 95 days 2016/1/2 2016/0/31 2.2.2.2 Bord File - Fernament Casing & Double Wall Liner 172 days 2016/1/2 2016/0/37 2.2.2.2 Bord File - Permanent Casing & Double Wall Liner 172 days 2016/0/24 2016/0/37 2.2.2.2 Duration for delivery permanent casing & double wall liner 0 days 2016/0/24 2016/0/37 2.2.2.2 Duration for delivery permanent casing & double wall liner 160 days 2016/0/37 2016/0/37 2.2.2.3 Gray File - Plant Mobilistation 56 days 2016/0/37 2016/0/37 2.2.2.3.1 Grawler Grane 53 days 2016/1/15 2016/0/38 2.2.2.3.1 1 st & 2nd set 0 days 2016/0/4 2016/0/4 2.2.2.3.1 3 da & 6 st 0 days 2016/0/4 2016/0/4 2.2.2.3.1 6 st set 0 days 2016/0/4 2016/0/4 2.2.2.3.1 6 st set 0 days 2016/0/8 2016/0/8 2.2.2.3.1 1 st & 2nd set 0 days 2016/0/8 2016/0/8 2.2.2.3.1 1 st & 2nd set 0 days 2016/0/8 2016/0/8 2.2.2.3.2 5 st set 0 days 2016/0/4 2016/0/4 2.2.2.3.3 5 st set 0 days 2016/0/4 2016/0/4 2.2.2.3.3 6 st set 0 days 2016/0/4 2016/0/4 2.2.2.3.3 7 st set 0 days 2016/0/4 2016/0/4 2.2.2.3.3 1 st & 2nd set 0 days 2016/0/4 2016/0/4 2.2.2.3.3 7 st set 0 days 2016/0/4 2016/0/4 2.2.2.3.3 6 st set 0 days 2016/0/4 2016/0/4 2.2.2.3.3 6 st set 0 days 2016/0/4 2016/0/4 2.2.2.3.3 7 st set 0 st set		•				
2.2.1 Hoarding	2.1.12	Submission of BA10 for ELS & foundation works	0 days	2016/1/1	2016/1/1	
2.2.1 Erection of Hoarding						
2.2.2 Foundation Works at Unit L10 295 days 2016/1/11 2016/1021 2.2.2.1 Bored Pile - Temporary Steel Casing 56 days 2016/122 2016/3/7 2.2.2.2 Bored Pile - Permanent Casing & Double Wall Liner 172 days 2016/2/24 2016/2/24 2016/2/24 2.2.2.2.1 Testing for double wall liner 0 days 2016/2/24 2016/2/24 2016/2/24 2.2.2.2.2 Duration for delivery permanent casing & double wall liner 160 days 2016/3/7 2016/8/13 2.2.2.3.1 Bored Pile - Plant Mobilization 66 days 2016/1/5 2016/3/13 2.2.2.3.1 Crawler Crane 53 days 2016/1/15 2016/3/14 2.2.2.3.1.1 1st & 2nd set 0 days 2016/2/14 2016/2/4 2.2.2.3.3.3 4th & 5th set 0 days 2016/2/19 2016/2/9 2.2.2.3.1.2 Oscillator 35 days 2016/1/29 2016/3/8 2.2.2.3.2.2 Oscillator 35 days 2016/2/19 2016/3/8 2.2.2.3.3.1 1st & 2nd set 0 days 2016/1/29 2016						
2.2.1 Bord Pile - Temporary Steel Casing 56 days 2016/1/22 2016/3/17 2.2.2.1.1 Duration for delivery temporary steel casing 56 days 2016/1/22 2016/3/14 2.2.2.2 Bord Pile - Permanent Casing & Double Wall Liner 172 days 2016/2/24 2016/2/24 2.2.2.2.1 Testing for double wall liner 160 days 2016/3/7 2016/2/24 2.2.2.2.3 Bord Pile - Plant Mobilization 56 days 2016/1/15 2016/3/1 2.2.2.3.1 Crawler Crane 53 days 2016/1/15 2016/3/1 2.2.2.3.1.2 3rd set 0 days 2016/2/19 2016/2/4 2.2.2.3.1.3 4th & 6th set 0 days 2016/2/19 2016/2/4 2.2.2.3.1.4 6th set 0 days 2016/2/19 2016/2/4 2.2.2.3.2.1 0 Scillator 35 days 2016/2/9 2016/2/9 2.2.2.3.1.4 6th set 0 days 2016/2/9 2016/3/8 2.2.2.3.2.2 3rd days 2016/1/29 2016/3/2 2016/3/9 2.2.2.3.1 1st & 2nd set 0 da		<u> </u>				
2.2.2.1 Duration for delivery temporary steel casing			-			
2.2.2.2 Bored Pile - Permanent Casing & Double Wall Liner 0 days 2016/2/24 2016/2/3 2016/2/4		<u> </u>				
2.2.2.1 Testing for double wall liner 2.2.2.2 Duration for delivery permanent casing & double wall liner 3.6 days 3.016/274 2.2.2.2 Duration for delivery permanent casing & double wall liner 3.6 days 3.016/3/15 3.016/3/11 3.2.2.3.1 Crawler Crane 3.5 days 3.016/1/15 3.016/3/18 3.2.2.3.1 1 1 st & 2nd set 3.0 days 3.016/3/15 3.016/3/16 3.0 days 3.016/3/16 3.0 days 3.016/3/19 3.0 days 3.016/3/19 3.0 days 3.0		-	-			
2.2.2.2 Duration for delivery permanent casing & double wall liner 2.2.2.3 Bored Pile - Plant Mobilization 5.5 days 2016/1/15 2016/3/1 2.2.2.3.1 Crawler Crane 5.3 days 2016/1/15 2016/3/8 2.2.2.3.1.1 1st & 2nd set 0. days 2016/1/15 2016/2/4 2.2.2.3.1.2 3rd set 0. days 2016/2/4 2016/2/4 2.2.2.3.1.3 4th & 5th set 0. days 2016/2/9 2016/2/9 2.2.2.3.1.4 6th set 0. days 2016/3/8 2.2.2.3.1.5 Oscillator 3.5 days 2016/1/29 2016/3/8 2.2.2.3.2 Oscillator 3.5 days 2016/1/29 2016/3/8 2.2.2.3.2 1 1st & 2nd set 0. days 2016/1/29 2016/1/29 2.2.2.3.2 3rd & 4th set 0. days 2016/2/24 2016/2/24 2.2.2.3.2 5th set 0. days 2016/3/4 2016/3/4 2.2.2.3.3 RCD 7. days 2016/3/4 2016/3/4 2.2.2.3.3 1 1st & 2nd set 0. days 2016/3/4 2016/3/4 2.2.2.3.3 3rd, 4th & 5th set 0. days 2016/3/4 2016/3/4 2.2.2.3.3 3rd, 4th & 5th set 0. days 2016/3/4 2016/3/4 2.2.2.3.3 3rd, 4th & 5th set 0. days 2016/3/4 2016/3/4 2.2.2.3.3 3rd, 4th & 5th set 0. days 2016/3/4 2016/3/4 2.2.2.3.1 1st & 2nd set 0. days 2016/3/4 2016/3/4 2.2.2.3.3 3rd, 4th & 5th set 0. days 2016/3/4 2016/3/4 2.2.2.3.3 5rd, 4th & 5th set 0. days 2016/3/4 2016/3/4 2.2.2.4 Predrilling works (38 nos.) 60 days 2016/1/11 2016/3/10 2.2.2.4 Predrilling works (38 nos.) 60 days 2016/1/11 2016/3/10 2.2.2.5 Bored Pile Construction 2.2.2.5 Bored Pile Construction (38 piles) 1. day 2016/8/25 2016/9/23 2.2.2.5 Perpare & submit as-built record plan 7. days 2016/9/23 2016/9/23		<u> </u>				
2.2.2.3 Bored Pile - Plant Mobilization 56 days 2016/1/15 2016/3/11 2.2.2.3.1 Crawler Crane 53 days 2016/1/15 2016/3/8 2.2.2.3.1.2 1 st & 2nd set 0 days 2016/1/15 2016/2/4 2.2.2.3.1.3 4th & 5th set 0 days 2016/2/4 2016/2/4 2.2.2.3.1.4 6th set 0 days 2016/3/8 2016/3/8 2.2.2.3.2 Oscillator 35 days 2016/1/29 2016/3/4 2.2.2.3.2.1 1 st & 2nd set 0 days 2016/1/29 2016/3/4 2.2.2.3.2.2 3rd & 4th set 0 days 2016/3/4 2016/3/4 2.2.2.3.2.3 5th set 0 days 2016/3/4 2016/3/4 2.2.2.3.3 RCD 7 days 2016/3/4 2016/3/4 2.2.2.3.3 1 st & 2nd set 0 days 2016/3/4 2016/3/4 2.2.2.3.3 3rd, 4th & 5th set 0 days 2016/3/4 2016/3/4 2.2.2.3.1 1 st & 2nd set 0 days 2016/3/4 2016/3/4 2.2.2.3.1 2 st And set 0 days 2016/3/4 2016/3/4 2.2.2.3.1 1 st & 2nd set 0 days 2016/3/4 2016/3/4 2.2.2.3.1 1 st & 2nd set 0 days 20		•				
2.2.3.1 Crawler Crane						
2.2.2.3.1.2 3rd set 0 days 2016/2/4 2016/2/4 2.2.2.3.1.3 4th & 5th set 0 days 2016/2/19 2016/2/18 2.2.2.3.1.4 6th set 0 days 2016/3/8 2016/3/8 2.2.2.3.2 Oscillator 35 days 2016/1/29 2016/1/29 2.2.2.3.2.1 1st & 2nd set 0 days 2016/1/29 2016/1/29 2.2.2.3.2.2 3rd & 4th set 0 days 2016/2/4 2016/2/4 2.2.2.3.3 5th set 0 days 2016/3/4 2016/3/4 2.2.2.3.3 RCD 7 days 2016/3/4 2016/3/4 2.2.2.3.3.2 3rd, 4th & 5th set 0 days 2016/3/4 2016/3/4 2.2.2.3.3.2 3rd, 4th & 5th set 0 days 2016/3/4 2016/3/1 2.2.2.3.3.2 3rd, 4th & 5th set 0 days 2016/3/1 2016/3/1 2.2.2.3.4 Predrilling 60 days 2016/1/11 2016/3/1 2.2.2.4 Predrilling works (38 nos.) 60 days 2016/1/11 2016/3/10 2.2.2.5.1 Bored pile construction 263 days 2016/2/12 2016/1/0/31		Crawler Crane	53 days			
2.2.2.3.1.3 4th & 5th set 0 days 2016/2/19 2016/2/19 2.2.2.3.1.4 6th set 0 days 2016/3/8 2016/3/8 2.2.2.3.2 Oscillator 35 days 2016/1/29 2016/1/29 2.2.2.3.1 1st & 2nd set 0 days 2016/1/29 2016/1/29 2.2.2.3.2.3 3rd & 4th set 0 days 2016/3/4 2016/3/4 2.2.2.3.3 5th set 0 days 2016/3/4 2016/3/4 2.2.2.3.1 1st & 2nd set 0 days 2016/3/4 2016/3/4 2.2.2.3.2 3rd, 4th & 5th set 0 days 2016/3/1 2016/3/1 2.2.2.3.3 Predrilling 60 days 2016/3/1 2016/3/1 2.2.2.3.1 1st & 2nd set 0 days 2016/3/1 2016/3/1 2.2.2.3.2 3rd, 4th & 5th set 0 days 2016/3/1 2016/3/1 2.2.2.4 Predrilling works (38 nos.) 60 days 2016/1/1 2016/3/10 2.2.2.5.1 Bored Pile Construction 263 days 2016/2/12 2016/1031 2.2.2.5.2 Interface & sonic test 30 days 2016/8/25 2016/9/23<	2.2.2.3.1.1					
2.2.2.3.1.4 6th set 0 days 2016/3/8 2016/3/8 2.2.2.3.2 Oscillator 35 days 2016/1/29 2016/1/29 2.2.2.3.2.1 1 st & 2nd set 0 days 2016/1/29 2016/1/29 2.2.2.3.2.2 3rd & 4th set 0 days 2016/3/4 2016/3/4 2.2.2.3.3 5th set 0 days 2016/3/4 2016/3/4 2.2.2.3.3.1 1 st & 2nd set 0 days 2016/3/4 2016/3/4 2.2.2.3.2.2 3rd, 4th & 5th set 0 days 2016/3/4 2016/3/1 2.2.2.3.3.1 1 st & 2nd set 0 days 2016/3/4 2016/3/4 2.2.2.3.2.2 3rd, 4th & 5th set 0 days 2016/3/1 2016/3/1 2.2.2.4.1 Predrilling 60 days 2016/1/11 2016/3/10 2.2.2.4.1 Predrilling works (38 nos.) 60 days 2016/1/11 2016/3/10 2.2.2.5.1 Bored Pile Construction 263 days 2016/2/12 2016/10/31 2.2.2.5.1 Bored pile construction (38 piles) 215 days 2016/2/12 2016/9/13 2.2.2.5.2 Interface & sonic test 30 days	2.2.2.3.1.2					
2.2.2.3.2 Oscillator 35 days 2016/1/29 2016/3/4 2.2.2.3.2.1 1st & 2nd set 0 days 2016/1/29 2016/1/29 2.2.2.3.2.2 3rd & 4th set 0 days 2016/2/24 2016/2/24 2.2.2.3.3 5th set 0 days 2016/3/4 2016/3/4 2.2.2.3.3.1 1st & 2nd set 0 days 2016/3/4 2016/3/1 2.2.2.3.2.2 3rd, 4th & 5th set 0 days 2016/3/4 2016/3/1 2.2.2.3.3.2 3rd, 4th & 5th set 0 days 2016/3/1 2016/3/1 2.2.2.4 Predrilling 60 days 2016/1/1 2016/3/10 2.2.2.4.1 Predrilling works (38 nos.) 60 days 2016/1/1 2016/3/10 2.2.2.5.1 Bored Pile Construction 263 days 2016/2/12 2016/10/31 2.2.2.5.1 Bored pile construction (38 piles) 215 days 2016/2/12 2016/9/13 2.2.2.5.2 Interface & sonic test 30 days 2016/2/12 2016/9/23 2.2.2.5.3 Prepare & submit as-built record plan 7 days 2016/9/23 2016/9/23 2.2.2.5.4 Submission of BA14 <td></td> <td></td> <td></td> <td></td> <td></td> <td></td>						
2.2.2.3.2.1 1st & 2nd set 0 days 2016/1/29 2016/1/29 2.2.2.3.2.2 3rd & 4th set 0 days 2016/2/24 2016/2/24 2.2.2.3.2.3 5th set 0 days 2016/3/4 2016/3/4 2.2.2.3.3.1 RCD 7 days 2016/3/4 2016/3/11 2.2.2.3.3.2 3rd, 4th & 5th set 0 days 2016/3/11 2016/3/11 2.2.2.3.2 3rd, 4th & 5th set 0 days 2016/3/11 2016/3/11 2.2.2.4.1 Predrilling 60 days 2016/1/11 2016/3/10 2.2.2.4.1 Predrilling works (38 nos.) 60 days 2016/1/11 2016/3/10 2.2.2.5.1 Bored Pile Construction (38 piles) 215 days 2016/2/12 2016/9/13 2.2.2.5.2 Interface & sonic test 30 days 2016/2/12 2016/9/13 2.2.2.5.3 Prepare & submit as-built record plan 7 days 2016/9/17 2016/9/23 2.2.2.5.4 Submission of BA14 1 day 2016/9/23 2016/9/23						
2.2.2.3.2.2 3rd & 4th set 0 days 2016/2/24 2016/2/24 2.2.2.3.2.3 5th set 0 days 2016/3/4 2016/3/4 2.2.2.3.3 RCD 7 days 2016/3/4 2016/3/11 2.2.2.3.1 1st & 2nd set 0 days 2016/3/1 2016/3/1 2.2.2.3.2 3rd, 4th & 5th set 0 days 2016/3/1 2016/3/1 2.2.2.4 Predrilling 60 days 2016/1/11 2016/3/10 2.2.2.4.1 Predrilling works (38 nos.) 60 days 2016/1/11 2016/3/10 2.2.2.5 Bored Pile Construction (38 piles) 263 days 2016/2/12 2016/9/13 2.2.2.5.1 Bored pile construction (38 piles) 215 days 2016/2/12 2016/9/13 2.2.2.5.2 Interface & sonic test 30 days 2016/8/25 2016/9/23 2.2.2.5.3 Prepare & submit as-built record plan 7 days 2016/9/17 2016/9/23 2.2.2.5.4 Submission of BA14 1 day 2016/9/23 2016/9/23			-			
2.2.2.3.2.3 5th set 0 days 2016/3/4 2016/3/4 2.2.2.3.3 RCD 7 days 2016/3/4 2016/3/1 2.2.2.3.3.1 1st & 2nd set 0 days 2016/3/1 2016/3/1 2.2.2.3.2.2 3rd, 4th & 5th set 0 days 2016/3/11 2016/3/10 2.2.2.4 Predrilling 60 days 2016/1/11 2016/3/10 2.2.2.5.1 Bored Pile Construction 263 days 2016/2/12 2016/1031 2.2.2.5.1 Bored pile construction (38 piles) 215 days 2016/2/12 2016/9/13 2.2.2.5.2 Interface & sonic test 30 days 2016/8/25 2016/9/23 2.2.2.5.3 Prepare & submit as-built record plan 7 days 2016/9/17 2016/9/23 2.2.2.5.4 Submission of BA14 1 day 2016/9/23 2016/9/23						
2.2.2.3.3 RCD 7 days 2016/3/4 2016/3/1 2.2.2.3.3.1 1st & 2nd set 0 days 2016/3/4 2016/3/4 2.2.2.3.3.2 3rd, 4th & 5th set 0 days 2016/3/11 2016/3/11 2.2.2.4 Predrilling works (38 nos.) 60 days 2016/1/11 2016/3/10 2.2.2.5 Bored Pile Construction 263 days 2016/2/12 2016/10/31 2.2.2.5.1 Bored pile construction (38 piles) 215 days 2016/2/12 2016/9/13 2.2.2.5.2 Interface & sonic test 30 days 2016/8/25 2016/9/23 2.2.2.5.3 Prepare & submit as-built record plan 7 days 2016/9/23 2016/9/23 2.2.2.5.4 Submission of BA14 1 day 2016/9/23 2016/9/23						
2.2.2.3.3.1 1st & 2nd set 0 days 2016/3/4 2016/3/4 2.2.2.3.2.2 3rd, 4th & 5th set 0 days 2016/3/11 2016/3/11 2.2.2.4 Predrilling 60 days 2016/1/11 2016/3/10 2.2.2.4.1 Predrilling works (38 nos.) 60 days 2016/1/11 2016/3/10 2.2.2.5 Bored Pile Construction 263 days 2016/2/12 2016/10/31 2.2.2.5.1 Bored pile construction (38 piles) 215 days 2016/2/12 2016/9/13 2.2.2.5.2 Interface & sonic test 30 days 2016/8/25 2016/9/23 2.2.2.5.3 Prepare & submit as-built record plan 7 days 2016/9/23 2016/9/23 2.2.2.5.4 Submission of BA14 1 day 2016/9/23 2016/9/23						
2.2.2.3.3.2 3rd, 4th & 5th set 0 days 2016/3/11 2016/3/11 2.2.2.4 Predrilling 60 days 2016/1/11 2016/3/10 2.2.2.4.1 Predrilling works (38 nos.) 60 days 2016/1/11 2016/3/10 2.2.2.5 Bored Pile Construction 263 days 2016/2/12 2016/10/31 2.2.2.5.1 Bored pile construction (38 piles) 215 days 2016/2/12 2016/9/13 2.2.2.5.2 Interface & sonic test 30 days 2016/8/25 2016/9/23 2.2.2.5.3 Prepare & submit as-built record plan 7 days 2016/9/17 2016/9/23 2.2.2.5.4 Submission of BA14 1 day 2016/9/23 2016/9/23	2.2.2.3.3.1					
2.2.2.4.1 Predrilling works (38 nos.) 60 days 2016/1/11 2016/3/10 2.2.2.5 Bored Pile Construction 263 days 2016/2/12 2016/10/31 2.2.2.5.1 Bored pile construction (38 piles) 215 days 2016/2/12 2016/9/13 2.2.2.5.2 Interface & sonic test 30 days 2016/8/25 2016/9/23 2.2.2.5.3 Prepare & submit as-built record plan 7 days 2016/9/17 2016/9/23 2.2.2.5.4 Submission of BA14 1 day 2016/9/23 2016/9/23	2.2.2.3.3.2	3rd, 4th & 5th set				
2.2.2.5 Bored Pile Construction 263 days 2016/2/12 2016/10/31 2.2.2.5.1 Bored pile construction (38 piles) 215 days 2016/2/12 2016/9/13 2.2.2.5.2 Interface & sonic test 30 days 2016/8/25 2016/9/23 2.2.2.5.3 Prepare & submit as-built record plan 7 days 2016/9/17 2016/9/23 2.2.2.5.4 Submission of BA14 1 day 2016/9/23 2016/9/23		<u> </u>	-			
2.2.2.5.1 Bored pile construction (38 piles) 215 days 2016/2/12 2016/9/13 2.2.2.5.2 Interface & sonic test 30 days 2016/8/25 2016/9/23 2.2.2.5.3 Prepare & submit as-built record plan 7 days 2016/9/17 2016/9/23 2.2.2.5.4 Submission of BA14 1 day 2016/9/23 2016/9/23			-			
2.2.2.5.2 Interface & sonic test 30 days 2016/8/25 2016/9/23 2.2.2.5.3 Prepare & submit as-built record plan 7 days 2016/9/17 2016/9/23 2.2.2.5.4 Submission of BA14 1 day 2016/9/23 2016/9/23			-			
2.2.2.5.3 Prepare & submit as-built record plan 7 days 2016/9/17 2016/9/23 2.2.2.5.4 Submission of BA14 1 day 2016/9/23 2016/9/23			-			
2.2.2.5.4 Submission of BA14 1 day 2016/9/23 2016/9/23			-			
2010/10/1 2010/10/1 2010/10/10 2010/10						П
Programme Task Critical Task (IIIIIIIIIIIIIIIIIIIIIIIIIIIIIIIIIIII	2.2.2.3.3		14 uays	2010/3/24	2010/10/1	

Appendix J SUNLEY ENGINEERING & CONSTRUCTION CO., LTD. Contract No. 15/8009 - Lamma Power Station Extension Foundation Works for Unit L10 **Master Programme Revision 1** Duration ID Item Task Name Finish M10 M11 M12 10月 | 11月 | 12月 2.2.2.5.6 2016/10/8 53 Concrete full core test 14 days 2016/10/21 7 days 2016/10/22 54 2.2.2.5.7 2016/10/28 Compression test for concrete core 55 2016/10/28 2.2.2.5.8 Submission of log report & compression test report 4 days 2016/10/31 56 2.2.2.6 Sheet Pile 92 days 2016/7/22 2016/10/21 57 2.2.2.6.1 Plant mobilization 0 days 2016/7/31 2016/7/31 58 2.2.2.6.2 Delivery sheet pile material 0 days 2016/7/22 2016/7/22 59 2.2.2.6.3 Installation of sheet pile - Type A (approx. 212 piles) 50 days 2016/8/1 2016/9/19 60 2.2.2.6.4 Installation of sheet pile - Type B (approx. 100 piles) 24 days 2016/9/20 2016/10/13 61 2.2.2.6.5 2016/10/14 2016/10/20 Prepare & submit as-built record plan 7 days 62 2.2.2.6.6 Submission of BA14 1 day 2016/10/21 2016/10/21 63 2.2.2.7 Completion of foundation works at Unit L10 2016/10/31 2016/10/31 0 days 64 2.2.3 **New Site Facilities** 2016/1/1 2016/7/16 198 days 65 2.2.3.1 Submission for design of site office A 90 days 2016/1/1 2016/3/30 66 2.2.3.2 Approval for design of site office A 28 days 2016/3/31 2016/4/27 67 2.2.3.3 2016/4/28 2016/6/16 Erection of site office A 50 days 2016/5/28 68 2.2.3.4 Erection of wasing facilities with shelter & container shower facilities 20 days 2016/6/16 69 2.2.3.5 Installation of earthing 30 days 2016/6/7 2016/7/6 70 2.2.3.6 Installation of portable water pipes 30 days 2016/6/17 2016/7/16 71 2.2.3.7 Installation of sewage drain pipes 30 days 2016/6/17 2016/7/16 72 2.2.3.8 Completion of new site facilities 2016/7/16 0 days 2016/7/16 73 2016/10/31 2.2.4 Completion of section A 0 days 2016/10/31 74 2.2.5 Demobilization of plants 0 days 2016/10/21 2016/10/21 75 2.3 Handover of site works area for Section A 0 days 2016/11/1 2016/11/1 76 77 2.4 121 days 2016/1/1 2016/4/30 Section B 78 2.4.1 **Ground Treatment Works** 121 days 2016/1/1 2016/4/30 2016/2/20 79 2.4.1.1 Verification GI works (approx. 20 nos.) 14 days 2016/3/4 80 2.4.1.2 Plant mobilization 55 days 2016/1/1 2016/2/24 81 2.4.1.3 Trial installation of band drain 5 days 2016/2/25 2016/2/29 82 2.4.1.4 Installation of band drain (approx. 2477 nos.) 45 days 2016/3/1 2016/4/14 83 2.4.1.5 Installation of steel plate & geotextile on existing U-channel 20 days 2016/3/28 2016/4/16 84 2.4.1.6 Filling of surcharge (approx. 21000 m3) 20 days 2016/4/7 2016/4/26 85 2.4.1.7 Installation of ground settlement markers 2016/4/21 2016/4/30 10 days 86 2.4.2 Completion of section B 0 days 2016/4/30 2016/4/30 87 229 days 88 Section C 2016/9/14 2017/4/30 2.5 89 2016/11/1 2016/12/15 2.5.1 Hoarding 45 days 90 2.5.1.1 Erection of Hoarding 45 days 2016/11/1 2016/12/15 91 2.5.2 Foundation Works at 275kV Substation Building 229 days 2016/9/14 2017/4/30 92 2.5.2.1 2016/10/6 2016/10/6 Early start milestone 0 days 93 2.5.2.2 **Bored Pile - Temporary Steel Casing** 7 days 2016/9/14 2016/9/20 94 2016/9/14 2.5.2.2.1 Duration for delivery temporary steel casing 2016/9/20 7 days 95 2016/9/26 2.5.2.3 **Bored Pile - Permanent Casing & Double Wall Liner** 120 days 2017/1/23 96 2.5.2.3.1 Duration for delivery permanent casing & double wall liner 120 days 2016/9/26 2017/1/23 97 2.5.2.4 **Bored Pile - Plant Mobilization** 2016/10/1 2016/10/15 14 days 98 2.5.2.4.1 2016/10/1 Crawler Crane 0 days 2016/10/1 99 2.5.2.4.1.1 1st & 2nd set 0 days 2016/10/1 2016/10/1 100 2.5.2.4.2 2016/10/5 Oscillator 0 days 2016/10/5 101 2.5.2.4.2.1 1st & 2nd set 0 days 2016/10/5 2016/10/5 102 2.5.2.4.3 0 days 2016/10/15 2016/10/15 103 2.5.2.4.3.1 2016/10/15 2016/10/15 1st & 2nd set 0 days 104 2.5.2.5 Predrilling 2016/11/1 2016/11/21 21 days Task Critical Task

Summary

Page 2

Master Programme

Revision 1

SUNLEY ENGINEERING & CONSTRUCTION CO., LTD.

Contract No. 15/8009 - Lamma Power Station Extension Foundation Works for Unit L10

Master Programme Revision 1

Master Programme Revision 1										
ID	Item Ta	ask Name	Duration	Start	Finish					
					-	M10 M11 M12				
					7.	10月 11月 12月				
105	2.5.2.5.1	Predrilling works (10 nos.)	21 days	2016/11/1	2016/11/21					
106	2.5.2.6	Bored Pile	181 days	2016/11/1	2017/4/30					
107	2.5.2.6.1	Installation of monitoring checkpoints	7 days	2016/11/1	2016/11/7					
108	2.5.2.6.2	Bored pile construction (10 piles)	125 days	2016/11/10	2017/3/14					
109	2.5.2.6.3	Interface & sonic test	20 days	2017/3/9	2017/3/28					
110	2.5.2.6.4	Prepare & submit as-built record plan	7 days	2017/3/22	2017/3/28					
111	2.5.2.6.5	Submission of BA14	1 day	2017/3/28	2017/3/28					
112	2.5.2.6.6	Allow 14 days for selection of pile for concrete full core test	14 days	2017/3/29	2017/4/11					
113	2.5.2.6.7	Concrete full core test	10 days	2017/4/12	2017/4/21					
114	2.5.2.6.8	Compression test for concrete core	7 days	2017/4/21	2017/4/27					
115	2.5.2.6.9	Submission of log report & compression test report	4 days	2017/4/27	2017/4/30					
116	2.5.2.7	Completion of foundation works at 275kV substation building	0 days	2017/4/30	2017/4/30					
117	2.5.3	Trial Pile	212 days	2016/10/1	2017/4/30					
118	2.5.3.1	Early start milestone	0 days	2016/10/1	2016/10/1	•				
119	2.5.3.2	Submission of BA10 for trial pile	7 days	2016/11/1	2016/11/7					
120	2.5.3.3	Predrilling	28 days	2016/11/8	2016/12/5					
121	2.5.3.3.1	Predrilling works (3 nos.)	28 days	2016/11/8	2016/12/5					
122	2.5.3.4	Ground Instrumentation	24 days	2016/11/22	2016/12/15					
123	2.5.3.4.1	Installation of magnetic extensometer in predrilled hole (3 nos.)	16 days	2016/11/22	2016/12/7					
124	2.5.3.4.2	Installation of settlement plate	10 days	2016/12/6	2016/12/15					
125	2.5.3.5	Construction of Trial Pile	136 days	2016/12/16	2017/4/30	▽				
126	2.5.3.5.1	Installation of trial pile (6 piles)	84 days	2016/12/16	2017/3/9					
127	2.5.3.5.2	Dynamic pile test	72 days	2016/12/29	2017/3/10	Ċ				
128	2.5.3.5.3	Static load test	42 days	2017/3/11	2017/4/21					
129	2.5.3.5.4	Prepare & submit as-built record plan	7 days	2017/4/17	2017/4/23					
130	2.5.3.5.5	Submission of BA14	1 day	2017/4/23	2017/4/23					
131	2.5.3.5.6	Cut off the piles to level +3.0mPD	7 days	2017/4/24	2017/4/30					
132	2.5.3.6	Completion of trial pile	0 days	2017/4/30	2017/4/30					
133	2.5.4	Completion of section C	0 days	2017/4/30	2017/4/30					
134	2.5.5	Demobilization of plants	0 days	2017/4/30	2017/4/30					
135	2.6	Handover of site works area for Section C	0 days	2017/5/1	2017/5/1					
136										
137	2.7	Section D	383 days	2016/1/15	2017/1/31					
138	2.7.1	General Site Works	36 days	2016/3/1	2016/4/5					
139	2.7.1.1	Cable duct & draw pit	21 days	2016/3/1	2016/3/21					
140	2.7.1.2	Reloaction of lamp pole (5 poles)	20 days	2016/3/17	2016/4/5					
141	2.7.2	G.I. Works	99 days	2016/3/4	2016/6/10					
142	2.7.2.1	Submission of BA10 for G.I. works	7 days	2016/3/4	2016/3/10					
143	2.7.2.2	Carry out G.I. works (11 nos.)	85 days	2016/3/11	2016/6/3					
144	2.7.2.3	Prepare & submit as-built record plan	7 days	2016/6/4	2016/6/10					
145	2.7.2.4	Submission of BA14	1 day	2016/6/10	2016/6/10					
146	2.7.3	Ground Treatment Time	276 days	2016/5/1	2017/1/31					
147	2.7.3.1	9 months for monitoring settlement after completion of ground treatment	276 days	2016/5/1	2017/1/31					
148	2.7.4	External Works	227 days	2016/1/15	2016/8/28					
149	2.7.4.1	Repair & make good site office B & existing latrines	90 days	2016/3/1	2016/5/29					
150	2.7.4.2	Removal of the employer's materials stored in E6 area as instructed by the Engineer	90 days	2016/1/15	2016/4/13					
151	2.7.4.3	Installation of bund wall of sandbags	60 days	2016/5/1	2016/6/29					
152	2.7.4.4	Construction of new type 3 road	60 days	2016/6/30	2016/8/28					
153	2.7.5	Completion of section D	0 days	2017/1/31	2017/1/31					
154										
155	2.8	Contract completion	0 days	2017/4/30	2017/4/30					
										
	r Programn	ne Task Critical Task Mileston	e ♦ Sur	nmary 🔻						
Revisi	on 1									
			Page 3							

Monthly Waste Flow Table for September 2016 Project: Foundation Works for Lamma Power Station Extension Unit L10

Contractor: Sunley Engineering & Construction Co Ltd

Record by: Andy Fan Year of Record: 2016

MM.YYYY		Actual Quantities of Inert C&D Materials Generated Monthly							Actual Quantities of Non-inert C&D Materials Generated Monthly				Monthly	
	Exc	Excavated Materials			Non-excavated Materials									
	Disposed in Public Fill	Disposed in Sorting Facilities	Others (e.g Reused in the Contract / Other Projects)	Broken Concrete or Construction Waste Collected by Recycled Company	Reused in the Contract	Reused in other Projects	Disposed in Public Fill	Disposed in Sorting Facilities	Metals (steel bar / metal strip) (1)	Metals (aluminum can) ⁽¹⁾	Paper / cardboard packaging (1)	Plastics (1) & (4)	Chemical waste (wasted lubricant oil/oil container)	Other, e.g. general refuse
	(in '000kg)	(in '000kg)	(in '000kg)	(in '000kg)	(in '000kg)	(in '000kg)	(in '000kg)	(in '000kg)	(in '000kg)	(in '000kg)	(in '000kg)	(in '000kg)	(in '000kg)	(in '000kg)
Jan 2016	0.00	0.00	0.00	0.00	0.00	0.00	0.00	0.00	0.00	0.00	0.00	0.00	0.00	0.00
Feb 2016	0.00	0.00	0.00	0.00	0.00	0.00	0.00	0.00	0.00	0.00	0.00	0.00	0.00	2.86
Mar-2016	2382.07	0.00	0.00	0.00	0.00	0.00	0.00	0.00	0.00	0.00	0.00	0.00	0.00	2.50
Apr-16	3888.21	0.00	0.00	0.00	0.00	0.00	0.00	0.00	0.00	0.00	0.00	0.00	0.00	2.70
May-16	7139.92	0.00	0.00	0.00	0.00	0.00	0.00	0.00	0.00	0.00	0.00	0.00	0.00	2.90
Jun-16	6095.78	0.00	0.00	0.00	0.00	0.00	0.00	0.00	0.00	0.00	0.00	0.00	0.00	4.00
Jul-16	6122.01	0.00	0.00	0.00	0.00	0.00	0.00	0.00	0.00	0.00	0.00	0.00	0.00	6.00
Aug-16	7009.95	0.00	0.00	0.00	0.00	0.00	0.00	0.00	0.00	0.00	0.00	0.00	0.00	2.76
Sep-16	7871.97	0.00	0.00	0.00	0.00	0.00	0.00	0.00	0.00	0.00	0.00	0.00	0.00	4.26
	1													
		ļ									ļ			
-	10500.01		0.00	0.00	0.00	0.00	0.00	0.00	0.00	0.00	0.00	0.00	0.00	07.00
Total	40509.91	0.00	0.00	0.00	0.00	0.00	0.00	0.00	0.00	0.00	0.00	0.00	0.00	27.98

I	Total Inert C&D Waste Materials Generated	Non-inert C&D Materials		
		C&D Materials Recycled	C&D Waste Disposed of at Landfill	Chemical Waste
	40509.91 tonnes	0 tonnes	27.98 tonnes	0 tonnes

Where	(A)	Inert C&D materials include bricks, concrete, building debris, rubble and excavated spoil. In total, 40509.91 tonnes of inert C&D material were generated from the Project, of which 0 tonnes were reused in this and other contracts, and the remaining 40509.91 tonnes were disposed as public fill to Fill Banks.			
	(b)	Non-inert C&D materials (construction wastes) include metals, paper / cardboard packaging waste, plastics and other wastes such as general refuse. Metals generated from the Project were grouped into construction wastes as the materials were not disposed of with others at the public fill			
	(c)	0 kg of metals, 0 kg of papers/ cardboard packing and 0 kg of plastics were sent to recyclers for recycling during the reporting period.			
	(d)	(d) Construction wastes other than metals, paper/cardboard packaging, plastics and chemicals were disposed of at Landfill.			
otes:		(1) metal, paper & plastic were collected by recycler(2) The performance target of waste recycling are specified in the Contractt.(3) The waste flow table shall also include C&D materials that are specified in the Contract to be imported for use at the Site.			

- (4) Plastics refer to plastic bottles/ containers, plastic/ foam from packaging material.
- (6) Disposal of inert waste to public fill or sorting facilities will NOT be considered as recycled waste.