

AECOM

Ocean Park Master Redevelopment Project

Monthly Environmental Monitoring & Audit Report – October 2009





Table of Content

		_
Part 1	Proiect	Overview

1.	Introduction	3
2.	Project Organisation	4
3.	Construction Works Undertaken during the Reporting Month	4
4.	Permits and License Status	5
4.1. 4.2.	ENVIRONMENTAL PERMIT	5
4.3.	Other Permits & Licenses	7
5.	EP Submissions Status	8
6.	Materials Management	9
7.	Environmental Monitoring and Results	
7.1. 7.2. 7.3. 7.4.	REQUIREMENTS	10
8.	Site Audit	12
8.1. 8.2.	IEC SITE AUDIT	
9.	Implementation Status of Environmental Mitigation Measures	12
10.	Summary of Complaint, Summon or Prosecution	12
11.	Future Issues	13
12.	Conclusion and Recommendation	14
12.1. 12.2.	ConclusionRecommendation	

Appendix A IEC's Site Inspection Records

Part 2	CI-07 EM&A Monthly Report
Part 3	CW-02 EM&A Monthly Report
Part 4	CS-02 EM&A Monthly Report



Part 1 Project Overview

Executive Summary

This is the combined monthly EM&A Report for Ocean Park Master Redevelopment Project, which includes Cl07 "Entry Plaza, Aqua City and Grand Aquarium", CW02 "The Astounding Asia" and CS02 "Rainforest". This report presents the results of EM&A works conducted in the reporting month of October 2009 (from 26 September 2009 to 25 October 2009).

A summary of monitoring and audit activities conducted in the reporting period is listed below:

1-hour TSP monitoring 16 sessions for all air quality monitoring stations,

24-hour TSP monitoring 5 sessions for air quality monitoring stations,

Daytime noise monitoring 4 sessions for all noise monitoring stations,

Evening or night time noise monitoring 0 sessions for all noise monitoring stations,

Holiday time noise monitoring 0 session,

Coral monitoring 0 session, and

Environmental Site Inspection 5 sessions (including IEC audit)

No exceedance was recorded on the 1-hour TSP monitoring, 24-hour TSP monitoring and Day-time noise monitoring.

No complaint, non-compliance from IEC, summons or prosecution related to environmental issues was made against the Ocean Park Master Redevelopment Project in the reporting period of October 2009.



1. Introduction

The "Master Redevelopment Project of Ocean Park" (hereinafter known as the "Project") is implemented by the Ocean Park Corporation at its existing site of Ocean Park and Nam Long Shan, Aberdeen. The Project involves both reconstruction/modification of existing facilities and expansion of the Park, and therefore under Environmental Permit, EP-249/2006/A.

The construction works of the project consists of various contracts. Details of the contracts, which are required to perform the EM&A programme, are shown below.

Contract No.	Contract Title	Contractor	Construction Commencement
CI-05	Site Formation, Funicular	Dragages-	12 March 2007
	Tunnel and Miscellaneous	Bouygues JV	and Construction
	Works		phase has ceased
			in early June 2009
CS-01	Back of House for Marine	Kaden – ATAL	26 March 2007
	Mammal Veterinary Hospital	JV	and Construction
			phase has ceased
			in mid-October
			2008.
CW-02	Astounding Asia	W. Hing	1 August 2007
		Construction	
		Co. Ltd.	
CI-07	Entry Plaza, Aqua City and	Leighton	15 August 2008
	Grand Aquarium	Contractors	
		(Asia) Ltd.	
CS-02	Rainforest	W. Hing	11 May 2009
		Construction	
		Co. Ltd.	

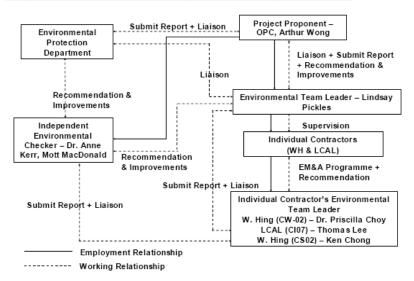
The Contractors will conduct environmental monitoring and audits during the construction stage and produce contract specific monthly EM&A reports. The RSS will prepare a combined monthly EM&A report for the project. This is the combined monthly EM&A Report including the IEC audit findings, Cl07, CW02 and CS02 Monthly EM&A Report. This report presents the results of EM&A works conducted in the reporting month of October 2009 (from 26 September 2009 to 25 October 2009).



2. Project Organisation

The structure of the environmental management team is shown in below figure.

Figure 1.1 Management Organization



3. Construction Works Undertaken during the Reporting Month

In the reporting month, the construction activities summarise as follows.

CI-05

• Construction phase has ceased in early June 2009.

CW-02

- Excavation works at Main (Emerald) Aviary.
- RC works for footings & superstructure at Main (Emerald) Aviary.
- Underground & surface drainage works at Main (Emerald) Aviary.

CS-01

 Construction phase has ceased in mid-October 2008.

CI-07

- Footing and column construction, pipe works, gas ducting, U/G drainage, E&M works, block works and plastering at Entry Plaza;
- Column, wall, beam, slab construction, plastering, screeding and E&M works for East & West Building at Aqua City;
- Footing, ducting and U/G drainage work at Carousel Plaza;
- Slab and wall construction, retaining wall at Lagoon;
- Parapet wall, Backwash tank and E&M room construction at Grand Aquarium; and
- Excavation, beam and slab construction at Grand Aquarium Transformer Room.

CS-02

- Defects rectification works at Funicular Plaza.
- RC Structure, U/G utilities installation, Erection of Tower Crane at the Exhibition House.
- Drainage works, Retaining wall construction, Draw-pit construction, Duct laying and Preparation of demolition of Footbridge.



4. Permits and License Status

4.1. Environmental Permit

The Environmental Impact Assessment (EIA) Report of the Project has been approved by the Environmental Protection Department (EPD) (Register No.: AEIAR-101/2006) on 12 July 2006. Subsequently, EPD issued Environmental Permit (EP) for the construction and operation of the project. Table below is a full list of the EPs.

EP No.	Issue Date	Key Variation
EP-249/2006	28 July 2006	First EP
EP-249/2006/A	25 September 2006	 Enhance the roosting habitat for freshwater birds by enlarging Pond 35 and its surrounds with a total area of no less than 120 squares meters and no construction works and discharge from construction sites shall be allowed within Pond 35 after enhancement. Filling of Pond 37 at the Lowland Area. Submission of the as-built drawings showing the enhancement works of Pond 35.



4.2. CNP

Table below shows a list of CNP within the reporting month.

Permit No.	Starting Date	Expired Date	Valid Time	Location	Contract No.	Status
CI-07 (Leighton)						
GW-RS0245-09	10-Apr-09	9-Oct-09	For water pumps, generator and wastewater treatment plant operation from 19:00-23:00 (general holiday including Sunday	Ocean Park Road	CI-07	Expired
GW-RS0422-09	15-Jun-09	14-Dec-09	For water pump and wastewater treatment plant operation for any day 23:00 to 07:00 on next day	Ocean Park Road	CI-07	Valid
GW-RS0764-09	14-Oct-09	13-Apr-10	For water pumps, generator and wastewater treatment plant operation from 19:00-23:00 (general holiday including Sunday	Ocean Park Road	CI-07	Valid
CW-02 (W. Hing)						
GW-RS0163-08	1-Mar-09	31-Aug-09	Crane, tower (electric), hand-held drill (electric), super silenced generator (70 dBA at 7m) and submersible water pump (electric)	Wong Chuk Hang Road	CW-02	Expired
CS-02 (W. Hing)						
GW-RS-756-09	10-Oct-09	13-Mar-10	Crane, tower (electric), hand-held drill (electric) and super silenced generator (70 dBA at 7m)	Top of Nam Long Shan Road	CS02	Valid



4.3. Other Permits & Licenses

Tables below show lists of other permits & license for individual contracts.

<u>CI-07</u>

Permit/Ref/No	Valid F	Period Section		Status	
Notification of Construction Work under APCO					
001032366	15-Aug-08	-	Entry Plaza, Aqua City &	Notified	
	-		Grand Aquarium		
Effluent Discharge I	icense				
EP820/W2/XW246	05-Sep-2008	30-Sep-13	Entry Plaza, Aqua City &	Valid	
			Grand Aquarium		
Registration as Che	mical Waste Pro	ducer			
5213-199-L2174-	22-Sep-09	N/A	Entry Plaza, Aqua City &	Registered	
28			Grand Aquarium	-	
Construction Waste Disposal Charging Scheme					
7007576	-	-	Entry Plaza, Aqua City & Grand Aquarium	Issued	

CW-02

Permit/Ref/No	Valid Period		Section	Status	
Notification of Construction Work under APCO					
001022480	11-July-07	-	Astounding Asia	Notified	
Effluent Discharge I	_icense				
EP820/W9/XW240	12-Oct-07	31-Oct-12	Astounding Asia	Valid	
Registration as Che	mical Waste Pro	ducer			
5213-199-W2894- 18	20-Aug-07	-	Form Oil, Lubricant oil, paint, solvent and diesel.	Registered	
Construction Waste Disposal Charging Scheme					
7005864	-	-	Astounding Asia	Issued	

CS-02

Permit/Ref/No	Valid Period		Section	Status	
Notification of Cons					
305349	N/A	N/A	Rainforest	Notified	
Water Discharge Lic	ense				
WT00004136-2009	19-Jun-09	30-Jun-14	Discharge of industrial trade effluent arising from the Sedimentation tank to communal storm water drain	Valid	
Registration as Che	mical Waste Pro	ducer			
WPN5214-176- W1150-03	13-May-09	N/A	Form Oil, Lubricant oil, paint, solvent and diesel.	Registered	
Construction Waste Disposal Billing Account with EPD					
WFG07578	N/A	N/A	Rainforest	Issued	



5. EP Submissions Status

Environmental submissions to EPD since the commencement of construction works at Ocean Park, i.e. from 12 March 2007 to 25 October 2009 are as below.

Contract	Submissions
CI-05	 Notification of Commencement Date Management Organisation Chart Construction Programme Drainage Proposal Silt Curtain Proposal Waste Management Plan Baseline Air Quality and Noise Monitoring Report Transplantation Proposal for Uncommon Species Baseline Coral Survey Report As-built Drawings of Pond 35 Detailed Compensatory Planting As-built Drawing
CW-02, CI07 and CS02	 Combined Monthly EM&A Report (September 2009) Quarterly EM&A Report (July to September 2009)
City Bus Limited	 Written Notice on Completion of TPH Contaminated Soil Disposal Written Notice on Completion of Solidification Treatment of Heavy Metals Contaminated As-built Remediation Plan
Hong Kong School of Motoring Ltd.	 Confirmation Letter to confirm that Land Contamination remediation Works within HKSM has been completed



6. Materials Management

Section 6.17 in the EIA report specified the disposal of materials to the public fill reception facilities should be considered as last resorts with the preferred approach to reuse the material within the project and/or other projects.

The amounts of different types of materials generated by the activities of the Project in the month are shown in following table. The total materials quantities of the project showed that the reuse of materials was maximized and the disposal to the public filling facilities was minimized. Mitigation measures under the Waste Management Plan (WMP) revision D have been implemented during the reporting period.

Materials	Disposal	CW-02	<u>CI-07</u>	CS-02	Total
Туре	Locations				
C&D Waste	SENT	8.11	247.4	20.55	276.06
		tonnes	tonnes	tonnes	tonnes
	TKOSF	11.55			11.55 tonne
		tonnes			
	TMSF	-			0.00 tonne
C&D	QBBP/	469.31	6,125.00	256.09	6,850.4
Material	CWPFBP	tonnes	tonnes	tonnes	tonnes
	TKOFB	12.10			12.10 tonne
		tonnes			
Chemical	Collected by				0.00 litre
Waste	licensed				
	collector				
General	Collected by				0.00 tonne
Waste	licensed				
	collector				

7. Environmental Monitoring and Results

7.1. Requirements

Under EP-249/2006/A condition 3.2, impact environmental monitoring including sampling, measurements and necessary remedial action should be conducted in accordance with the requirements of the EM&A Manual. The environmental monitoring including air quality and noise were conducted by the Contract of CI-07 within the reporting period.

The items below would not be described in Part 1 report and would be described in CI-07 monthly EM&A report.

- Methodology and Criteria
- Action and Limit Levels
- Event and Action Plan



7.2. Monitoring Locations

Air Quality (TSP)

The locations of the air monitoring stations are presented in the table below. The figure was shown in the CI-07 Monthly EM&A Report.

Air Quality Monitoring Stations	Identity/Description
AM1	Whisker's Theatre, Ocean Park
AM2	San Wai Village, Wong Chuk Hang
АМЗА	Open Area of PMR & OPC temporary Site Offices (from 14 September 2007)

Construction Noise

The locations of the noise monitoring stations are presented in the table below. The figure was shown in the CI-07 Monthly EM&A Report.

Noise Monitoring Stations	Identity/Description					
CN1	Open Area adjacent to Police Training School					
CN2	Project Development Office, Ocean Park					
CN3	Rinniped House, Ocean Park					
CN4	Manly Villa					

Terrestrial Ecology

Monitoring of the health and condition of the transplanted plant species of conservation interest should be conducted at least once a month during the first 12 month after transplantation. Proposed monitoring location would be next to the Contract CI-05 site office.

Coral

The locations of the coral monitoring stations are presented in the table below. The figure was shown in the Coral Survey Report (Part 5 of this report).

Coral Impact Monitoring Stations	Identity/Description
Site 1	Seaside near the Lowland
Site2 to Site 5	Around Headland
Control Station	Between Near Round Island and Chung Hom Kok



7.3. Monitoring Results

Air Quality (TSP)

The monitoring data reported below was provided by the CI-07 Contractor's Environmental Team Coordinator.

Monitoring Period	1-hr TSP (μg/m³)				
	AM1	AM2	AM3A		
26 September 09 to 25 October 09	43-152	54-175	60-311		

Monitoring Period	24-hr TSP (μg/m³)				
	AM1	AM2	AM3A		
26 September 09 to 25 October 09	30-89	23-130	85-151		

Construction Noise

The monitoring data reported below was provided by the CI-07 Contractor's Environmental Team Coordinator.

Monitoring Period	Daytime Noise Level, Leq (30min), dB(A)						
	CN1 CN2 CN3 CN4						
26 September 09 to 25 October 09	62.9-65.9	58.5-63.0	58.9-62.4	57.9-61.4			

Monitoring Period	Evening time Noise Level, Leq (15min), dB(A)					
	CN1	CN2	CN3	CN4		
26 September 09 to 25 October 09	N/A	N/A	N/A	N/A		

Terrestrial Ecology

According to the requirement in the EM&A Manual, the monitoring of transplanted plants at the receptor has been completed in August 2008. No further monitoring is recommended and regular inspection would be carried out.



Coral

No impact subtidal ecology monitoring was conducted in the reporting period of October 2009 since there was no exceedance recorded at all monitoring stations and control site and the monitoring frequency has been revised to once in every quarter until the end of construction period. The next scheduled monitoring would be in November 2009.

7.4. Exceedances

No exceedance was recorded on the 1-hour TSP monitoring, 24-hour TSP monitoring and Day-time noise monitoring.

8. Site Audit

8.1. IEC Site Audit

IEC conducted monthly site audit on CW-02, CI-07 and CS02 on 30 October 2009. Audit checklists are attached in Appendix A of Part 1.

CW-02 Observations:

Stockpile of idle excavated materials were not covered.

CI-07 Observations:

 Stagnant water and general refuse were accumulated on the deck. The Contractor shall remove them as soon as possible.

CS-02 Observations:

- A few oil drums were placed on bare-ground. Drip tray should be provided to avoid oil spillage.
- A stockpile of excavated material was not covered. Tarpaulin sheet should be provided to suppress dust.

8.2. Non-Compliance

No non-compliances were recorded in October 2009.

9. Implementation status of Environmental Mitigation Measures

Please see Part 2, Part 3 and Part 4 of the individual contractual reports for the details of the implementation of environmental mitigation measures.

10. Summary of Complaint, Summon or Prosecution

No complaint, summon or prosecution in the reporting month.



11. Future Issues

Key Issues to be considered in the coming month include:

CI-05

 Construction phase had ceased in early June 2009.

CW-02

- Dust generation from stockpiles.
- Noise generated from operation equipment and machinery on-site.
- Storage of chemicals / fuel and chemical waste / waste oil on site.
- Sorting of C&D materials at source.
- Ensure proper collection and disposal of rubbish generated on • site.
- Larviciding against mosquito breeding in stagnant water should be carried out at least on a weekly basis.

CS-02

- Dust generation from stockpiles.
- Noise generated from operation equipment and machinery on-site.
- Storage of chemicals / fuel and chemical waste / waste oil on site.
- Sorting of C&D materials at source.
- Ensure proper collection and disposal of rubbish generated on site.
- Larviciding against mosquito breeding in stagnant water should be carried out at least on a weekly basis.
- Treatment of wastewater before discharge.
- Carryout wheel wash for all vehicles leaving the site.

CS-01

 Construction phase had ceased in mid-October 2008.

CI-07

- Dust generating from breaking existing concrete / bitumen paving and excavation work
- Dust generating from temporary stockpile, unpaved areas, loading / unloading dusty materials and haul road
- Noise generating form operation of construction plants and sheet piling by drop hammer
- Water generating from wheel washing, underground water and surface run-off
- Storage of diesel drums on site
- Sorting C&D materials on site.



12. Conclusion and Recommendation

12.1. Conclusion

Environmental impact monitoring was performed in October 2009. All monitoring results in the reporting month were checked and reviewed.

No exceedance was recorded on the 1-hour TSP monitoring, 24-hour TSP monitoring and Day-time noise monitoring.

No complaint non-compliance from IEC, summons or prosecution related to environmental issues was made against the Ocean Park Master Redevelopment Project in the reporting period of October 2009.

12.2. Recommendation

According to the environmental audit performed in the reporting month, the following recommendations are made:

Air Quality Impact

- To prohibit any open burning on site.
- To regular maintain the machinery and vehicles on site.
- To follow up any exceedance caused by the construction works.
- To implement dust suppression measures on dry surfaces.

Noise Impact

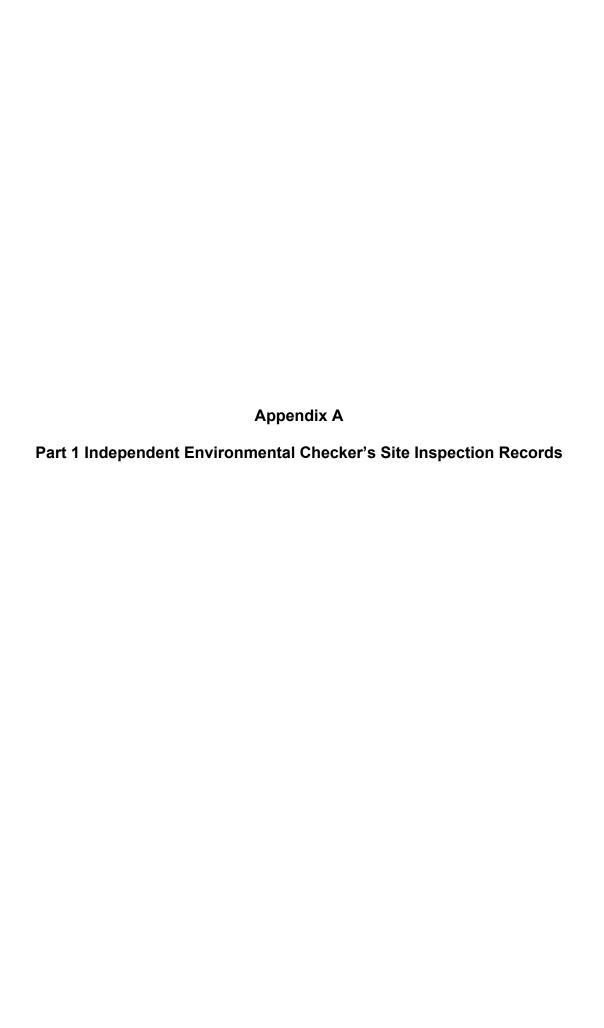
- To inspect the noise sources from inside and outside of the site.
- To follow up any exceedance caused by the construction works.
- To space out noisy equipment and position as far away as possible from sensitive receivers.
- To have regular maintenance of vessels and equipment used.

Water Quality Impact

- To minimize water discharge runoff into nearby water body.
- To treat site surface runoffs and wastewater generated from various construction activities with wastewater treatment system (comprised of chemical coagulation, sedimentation and pH control)
- To review and implement temporary site drainage management plan.
- Silt removal facilities, channels, manholes and wastewater treatment system should be frequently cleaned the deposited silt and grit to maintain in proper condition.
- To review the adequacy of the desilting facilities' capacity.

Waste/Chemical Management

- To check for any accumulation of waste materials or rubbish on site.
- To avoid any discharge of chemical waste or oil directly from the site.
- To regularly and properly collect, store and dispose of all waste types, including floating refuses around the silt curtain.



Ocean Park Master Redevelopment Project Contract P007 Independent Environmental Checker

MONTHLY SITE INSPECTION CHECKLIST

Inspection	n Date	30/10/2009	Time	09:30		Inspecte	d By	ем: А	leung
		CW02							ence Yuen
Site Locat	tion	CI07						Contract	or: KKwoK
		CS02						CI07:	
								CS02:	K Yip K Chong
								0302.	Kinong
									
Weather									
Condition	Sur	nny Fine	Overcast	D	rizzle	Rain		Storm	Hazy
Temperatu	re 28°	c	Humidity	H	igh	Moderat	е	Low	
Wind	Calr	n Light	Breeze	Si	trong	Direction	י 🖳		
					Close-c		Yes	No	Photo/Remarks
					on last comme				
	Construction	on Noise			Y/N	obs			
S2.18		cted hours?	ermit (CNP) obtained	for works			V		
\$2.26	Good Site P	ractices:							
	 Are the regularly 		well-maintained and	serviced			<u>/</u>		
		cers or mufflers utilize properly maintained?	zed on construction ed	quipment?			V		
	•	• • •					۱ د		
		obile plant sited far er	_						
		rmittently used mad work periods?	chines and plants s	hut down			1		
	Is the plants any, orie	ant known to emit no nted to direct noise a	oise strongly in one d way from the NSRs?	lirection, if		V			
			structures utilized e	offootivoly			1		
			ening noise from the w			1			
S2.27	Are suitable	quiet plants adopted	?						
S2.28	Are movable PME?	e barriers used for bo	th movable PME and	stationary		V			
S2.29		eening materials use	ed achieve the predic	ted noise					
	reduction?				L		j		
S2.30	Are the nois	sy works avoided du ool?	ıring examination per	iod of the					
	Blasting No	oise							
S2.32	Are the N	ISRs informed of the	blasting work in advar	nce?		1			

	 Is sufficient time allowed for alerting all the potential NSRs prior to every blasting work? 		V				
	Are present precedures but in place to slort and minimise only						
	 Are proper procedures put in place to alert and minimise any startling effect on the staff working in Ocean Park? 		1				
	Is the optimal amount of charge used evaluated for noise reduction?		V				
	Landscape and Visual						
S3.10	Consideration on existing surrounding vegetation:						
	Are temporary tree nurseries set up?				 		
	Is "no-intrusion zones" implemented?		<u>; </u>				
	Is the existing vegetation protected from damage?			<i>i</i>			
	Are hill fire prevention measures taken?			<u></u>			
	Is dust and erosion controlled for exposed soil?			<u></u>			
	Are the irrigation networks set up throughout the Establishment Period?		/				
	Is Quarterly Report on existing trees to be retained or transplanted prepared by the Contractor?		~				
S3.11	Consideration on appearance and view:						
	Is the appearance of hoardings suitable?			1/			
	 Is the appearance of construction workers, plants/machines suitable? 			1			
	Are the screening and alignment of the temporary barging point and conveyor system suitable?		<u>/</u>				
	Are the selected security floodlights suitable		<u>i</u>				
	Ecology						
S4.5	Transplantation:						
04.0	Is the transplantation work supervised by a qualified botanist/horticulturalist in the ET?			_			
	Are the transplanted plant species of conservation interest monitored during the first 12 months after transplantation?			<i>V</i>			
S4.7	Construction:						
	 Is the runoff entering watercourses avoided by control measure, especially during heavy rain? 			i/			_
	 Is the site runoff directed to regularly cleaned and maintained silt traps (or oil separators)? 			<i></i>			
	Are sediment traps included in drainage to collect and control construction run-off?			V			
	Is suitable size silt traps or oil interceptor used?			1			
	 Is vegetation survey carried out to determine the feasibility and suitability of individual plants for transplantation? 			~			
	Are the trees located within the works area preserved suitably?			レ			
	Are individual plants of conservation interest transplanted	· · · · · · · · · · · · · · · · · · ·			 		
	prior to the construction phase?						

	 Are the equipments and stockpiles placed in designated works areas and access routes selected on existing disturbed land to minimise disturbance to natural habitats? 		
	 Are construction activities restricted to the work areas demarcated? 		
	 Are waste skips provided to collect general refuse and construction wastes? 		
	Are the wastes disposed of timely and properly off-site?		
	Is open burning on works sites prohibited?		
	 Are native plant species made use of as far as possible on newly formed land? 		
	Construction Waste		
S5.4	Good Site Practices		
	 Are arrangements made for collection and effective disposal of all wastes generated? 		
	 Are the waste management and chemical handling procedures followed? 		cso2() P/080/29
	Are sufficient waste disposal points provided?		'
	· · ·		
	 Are the wastes disposed of regularly? 		
	 Are appropriate measures taken to minimise windblown litter and dust during transportation of waste by either covering trucks or transporting wastes in enclosed containers? 		
	 Are the drainage systems, sumps and oil interceptors regularly cleaned and maintained? 		
S5.5	Waste Reduction Measures:		V
	 Is the C&D waste from demolition and decommissioning of existing facilities sorted to recover recyclable materials? 		
	 Are different types of wastes segregated and stored in different containers, skips or stockpiles to enhance reuse or recycling and the proper disposal? 		
	 Are aluminium cans segregated in labelled bins and collected by individual collectors for recycling? 		
	 Are proper storage and site practices maintained to minimise the potential for damage or contamination of construction material? 		
	 Are the construction materials planned and stocked carefully to avoid unnecessary generation of waste? 	V	
S5.7	General Refuse		
	 Is the general refuse stored in enclosed bins or compaction units separate from C&D material? 		<u>CIOT OP1080124</u>
	Is the general refuse removed regularly by a waste collector?		· · · · · · · · · · · · · · · · · · ·
S5.8	C&D Material		
	 Are the excavated materials from site formation of the expansion areas and tunnel construction for the funicular system reused on-site as backfilling material and for landscape works? 		
	 Are the surplus rock and other inert C&D material disposed of at the public fill sites? 	V	
	Is a waste management plan prepared?		

	 Is a recording system present for the record of amount of wastes generated, recycled and disposed? 		
	 Is the trip-ticket system required in ETWB TCW No.31/2004 followed on site? 		
S5.9	Chemical Wastes Is chemical wastes generated from the works? And if yes,		
	Is the Contractor registered as a Chemical Waste Producer?		
	 Are good quality containers used for separating and storing chemical wastes? 		
	 Are appropriate labels securely attached on each chemical waste container to indicate their corresponding chemical characteristics? 		
	 Is the Contractor licensed to transport and dispose of the chemical wastes? 		
	Land Contamination		
S6.11	 Is the contact of construction workers with contaminated materials minimised by using bulk earth-moving excavator equipment? 	i	
	 Are appropriate cloth, personal protective equipment, hygiene and washing facilities provided to minimise exposure to any contaminated material? 		
	• Is stockpilling of contaminated excavated materials avoided?		
	 Is the use of contaminated soil for landscaping without proper treatment prohibited? 		
	 Are vehicles containing excavated materials covered properly to limit potential dust emissions or contaminated wastewater runoff? 		
	 Is the speed of the trucks carrying contaminated materials controlled? 		
	 Are the necessary waste disposal permits obtained from appropriate authorities in according with Waste Disposal (Chemical Waste) (General) Regulation? 		
	 Are silt removal facilities provided with retention time for silt/sand traps of 5 minutes under maximum flow conditions? 		
	 Are the records maintained for quantity of wastes generated and disposal of? 		
S6.12	Remediation Process Is biopile covered by tarpaulin or low permeable sheet to avoid dust emission?		
	 Is vented air from biopile treated by blower and carbon adsorption system before released to the atmosphere? 		
	 Are the materials which may generate airborne dust emissions adequately wetted prior to and during the loading, unloading and handling operations? 		
	 Are silencers installed at biopile blower to minimise noise impact? 		
	Are quiet plants such as generator and blower used for biopile?		

	 Are the mixing process and other associated material handling activities properly scheduled to minimise potential noise impact? 	V			
	Are impermeable liners placed at the bottom of biopile?]
	Is leachate collection sump construction along the perimeter of biopile?]
	 Is the lachate recycled back to the biopile or truck away to Chemical Waste Treatment Centre for disposal? 	V]
	 Is the mixing of contaminated soils and cement/water/other additive(s) undertaken at a solidification plant to minimise the potential for leaching? 	V			
	 Is a concrete bund construction along the perimeter of the solidification/stabilisation area to prevent runoff? 	\\\\\\\\\\\\\\\\\\\\\\\\\\\\\\\\\\\\\\]
	 Are the loading, unloading, handling, transfer and storage of cement carried out in an enclose system? 				
	 Are the contaminated soils transported by roll-off trucks (contrainerisation)? 	V			
	 Is temporary hoarding provided around the treatment area to minimise the visual impact? 	V			
	Air Quality				
\$7.23	Good Site Practices Is watering carried out regularly with complete coverage to reduce dust emissions from exposed site surfaces and unpaved roads, particularly during dry weather?		<i>i</i>		
	 Is watering frequently carried out for particularly dusty construction areas, temporary stockpiles and areas close to ASRs? 		i/		
	 Are the aggregate or dusty material storage piles covered with their side enclosed to reduce emissions? Or if this is not practicable, is watering applied to aggregate fines? 			V	CW020P1080116
	 Is open stockpiles avoided or covered and placed far enough from the ASRs? 			V	<u>CW02@P108</u> 0116 <u>CS02@P108</u> 0130
	 Is the dropping height of material restricted to minimise the fugitive dust from unloading/loading? 				
	 Is tarpaulin used to cover all dusty vehicle loads transported to, from and within the site? 		i/		
	 Are vehicle wheel and body washing facilities available at the exit points of the site? 				
	 Are wind shield and dust extraction units or similar dust mitigation measures provided at the loading points? If dust generation is likely during the process, particularly in dry seasons, is water sprinklers provided at the loading site? 		V		
	 Do the vehicles comply with the recommended speed limit of 10 km/h on unpaved roads? 		<u></u>		
	Are dusty activities rescheduled during high-wind conditions?]
	 Are the routing of vehicles and positioning of construction plants at maximum possible distance from the ASRs? 		1		
	 Is suitable buffer zone provided and work areas fenced off with hoarding (not less than 2.4m from ground level)? 		/		
S7.24	Drilling & Blasting				_

	Is watering carried out on the exposed area after blasting?		
	Is vacuum extraction drilling method used?		
	Is the blasting process carefully sequenced?		
	 Is the firing of explosive carried out in the morning prior to opening of the Park? 	V	
S7.25	Crushing Plant Is water sprayed on the crusher?		
	Are fabric filters installed for the crushing plant?		
	Is chute or dust curtain used for controlling dust when transferring materials from crusher to the conveyors?		
S7.26	Barging Point & Conveyor Belt System • Are the conveyors placed within enclosed structures?		
	 Is profiled steel cladding provided at two sides of loading point? 		
	Are dust suppression sprays installed and operated at the feeding inlet and outlet?		
	 Is the barging point placed within an enclosed structure incorporating an enclosed chute for material transfer to the barge? 	V	
	 Is a flexible curtain hanged on the enclosed chute to prevent dust emission when excavated materials/rocks transported into the barge? 		
	Water Quality		
S8.3	Site Run-off and Drainage		
	 Are all sewer and drainage connections sealed to prevent debris, soil, sand etc. from entering public sewer before commencing any site formation work? 		
	 Are temporary ditches provided to facilitate runoff discharge into appropriate watercourses, via appropriate sized silt retention pond? 		
	 Are cut-off ditches provided for all major site clearance/excavation works where soils would be exposed to control runoff from the areas? 		
	Are channels, earth/concrete bunds and sand bags deployed to direct surface runoff?		
	 Are catchpits and perimeter channels constructed in advance of relevant site formation works? 		
	 Are the boundaries of earthworks marked and surrounded by dykes or embankments for flood protection? 		
	 Are sand/silt traps and sediment basins provided to remove sand/silt particles from runoff? 		
	 Are silt removal facilities, channels and manholes maintained and deposited silt/grit removed regularly to ensure that these facilities are functioning properly at all times? 		
	Are exposed soil surfaces covered?		
	 Is the water pumped out from foundation excavations discharged into silt removal facilities? 		
	 Are exposed soil areas minimised to reduce potential for increased siltation and contamination of runoff? 		

	 Are earthwork final surfaces well compacted and is subsequent permanent work or surface protection performed immediately? 			<i>i</i> ⁄			
	Is the rainwater pumped out from trenches or excavation directed to silt removal facilities before discharge?	V					
	 Are open stockpiles of construction materials or construction wastes of more than 50m³ covered with tarpaulin during rainstorm? 			V			
	In case of an excavation in rainy seasons: Is temporary exposed slope/soil surfaces covered by tarpaulin as far as practicable?		/				
	 Are intercepting channels provided to prevent storm runoff from washing across exposed soil surfaces? 		i/	·			
	Are surface protection measures and arrangements implemented to prepare for arrival of a rainstorm?		/				
S8.4	Coral Sites						
30.4	 Are enhanced (with the use of flocculants added) sand/silt removal facilities employed for treatment of runoff from the major excavation at the Summit? 			V			
	• Is a silt curtain system used to enclose the construction phase discharge point at Tai Shue Wan?			<i>i</i> ⁄			
	 Are debris and refuse collected, handled and disposed of properly to avoid entering any nearby water bodies and public drainage system? 			1			
	Are stockpiles of cement and other construction materials kept covered when not being used?			/			
	 Are oils and fuels used and stored in designated areas which have pollution prevention facilities (Fuel tanks and storage areas provided with locks and sited on sealed areas, within bunds of a capacity equality to 110% of the storage capacity of the largest tank)? 			V			
	 Are temporary sanitary facilities, such as portable chemical toilets, employed on-site where necessary to hand sewage from the workforce? Is a licensed contractor employed for disposal of waste matter and maintenance of these facilities? 			V			
	 Is a reputable waste collector should be employed by the Contractor to remove general refuse from the site, separately from construction and chemical wastes, on a daily basis to minimize odour, pest and litter impacts. Burning of refuse on construction sites is prohibited by law? 						
	Are aluminium cans recovered from the waste stream and collected separate labelled bins?			i			
	Are office wastes reduced through the recycling of paper?		1		• 1		
	Are training provided to workers on site cleanliness & waste		1				
	management procedure?			V			
	Cultural Heritage						
S10.6	If there is any work planned within one metre of the grave, is a one metre buffer zone provided around the grave and is the grave demarcated by temporary fence?			V		 -	
	Hazard to Life						
S11.3	Good Site Practices: Is the area around the magazine free of vegetation?		, / T	1			
	- 15 are area around the mayazine free ULVEYELALIUIT;	1	· /		- 1		

•	Is the control of (small) fires planned and provided through the following?	
	- Weekly checking of fire fighting equipment and the on-site fire water tank level.	
	 Daily checking of all critical safety equipment on vehicle, including the fire extinguishers. 	
	- Maintaining back-up means of fighting fire on the explosive vehicles.	<u> </u>
	 Providing safety training for drivers and other personnel present during explosive delivery with regard to operating fire hydrants and fighting of explosive fires. 	
•	Is the magazine secured against unauthorised entry and theft of explosive through the following?	
	- Maintaining a list of persons authorised to enter the magazine and ensuring the list is available to the magazine security guard.	
	 Activating an alarm system that limits times at which explosive can be removed from the magazine and connecting the system to central security station. 	
	- Incorporating "Duress code" function in the alarm system.	
	- Maintaining alarm system in good condition.	
•	Is the magazine security guard located separately from the magazine complex?	
•	Is the communication maintained in emergency with the following measures?	
	 Providing non-hazardous electronic equipment for persons working within 60 m of detonators. 	
	- Ensuring availability of phone numbers for all key personnel.	
•	If there is a typhoon signal no. 3 or above, or black rainstorm signal, are all operations at magazine and transport ceased?	
•	is the risk of detonators explosion on vehicle reduced during transit through the following?	
	- Ensuring that magazine within vehicle is lined.	
	- Limiting off-site transport to 5 to 6 a.m. each day.	
	 Escorting vehicles with separate security vehicle when using the public road. 	
	 Ensuring that UN 1.4B packaging of detonators remains intact until handed over at blasting site. 	
•	Is the fuel isolation switch available on vehicle to prevent fire spreading in case a fire breaks out?	
•	Is an experienced driver with accident-free record employed for explosive vehicle and security escort?	<u> </u>
•	Are the drivers checked for health before employing?	
•	Are the vehicles regularly checked to maintain in good condition to reduce chance of accident due to breaking down?	
•	Is the truck fuel fire escalating to cause explosion avoided through the following means?	
	- Ensuring that the Contractor is aware of the potential hazards to site.	

	- Maintaining appropriate fire fighting equipment.		
	- Requiring the Contractor to plan and make emergency arrangements.	<u> </u>	
•	Is spare/redundant fire fighting equipment provided?		
•	Can communications be maintained between two vehicles (drivers and security) during the trip to prevent collision of two explosive vehicles in case of an accident?		
•	Are the processes of checking of condition of drivers to suspend any driver of concern carried out?		-
	roject specific measures: Is the speed of vehicle limited along the Ocean Park portion of Nam Long Shan Road within 100 m of the explosives magazine to 25 km/hr?		
•	Is other contractors' use of the Ocean Park Internal service road restricted during delivery of explosives, i.e. 6 to 7 a.m?		
•	Is the Ocean Park guard required to call to the magazine guard on an hourly basis when explosives are stored in magazines?		
•	Is the evacuation of part or all of Ocean Park Headland Area arranged in case of the explosive magazine being engulfed in fire?		
•	Is the risk to the public from accidental initation during charging and blasting limited by the following means?		
	- Closing the Ocean Park from commencement of charging holes until completion of blasting each day.		
	 Arranging for relevant authorities to post notices to mariners warning them of blasting operations and advising them to stay away from a strip 100m wide immediately to the east of Headland from commencement of charge holes until completion of blasting each day (i.e. 9 a.m). 		
	 Not operating amusement rides in the event of accidental explosion until confirmed free of critical damage. 	L .	
•	If unexploded explosives are found in blasthole(s), is the opening of Ocean Park delayed or is part of the Ocean Park delayed when there are unspent explosives?		
•	Is the opportunity for arson/deliberate initiation of explosive reduced with the following means?		
	- Paying attention to the security alert status from the Government.		
	- Developing a security plan to address high alert level.		
•	Is an emergency plan developed to address uncontrolled fire in magazine area?		
•	Is the transfer of explosives between 5 to 6 a.m agreed by Mines Division?		
•	Is the road surface along the explosive transportation route maintained?		
•	Are the contractor's driver and security escort tested in respect of safety plan? Is the route driven before the driver undertakes the first delivery of explosives?		
•	Is adequate space provided for the explosive vehicle to manoeuvre without reversing close to the magazine to limit		

		the likelihood of vehicle accident?
	•	Is lighting for explosive vehicles provided on temporary road(s)?
S11.4	•	Is ammonium nitrate emulsion (ANE) delivered outside of Park opening times?
		Observation for this month
()	D	Stockfule of idle excavated naterial were not covered.

IEC Representative Environmental Manager Contractor's Representative CW02

Observation for this month

B) Stagnant water and general refuse were accumulated on the deck. The Contractor shall remove them as soon as possible.

IEC Representative

Jes one of the

(Florence Yuen)

Environmental Manager

30 AUNA ((E.) (

Contractor's

Representative

CI07

Kelven "Yip

Observations for this month

- 1 A few oil drums were placed on bareground. Drips tray should be provided to avoid oil spillage
- 2 A stochpile of encavaled material was not covered. Tarparlin sheets should be provided to suppress dust

IEC Representative

Environmental Manager

Contractor's Representative

CS02

Florence Yuen

Anoy (couly)

Ken Chot





Ocean Park Redevelopment Project Contract No. Cl07 – Entry Plaza, Aqua City and Grand Aquarium Monthly EM&A Report – October 2009

OCEAN PARK REDEVELOPMENT PROJECT

CONTRACT NO. CI07

ENTRY PLAZA, AQUA CITY AND GRAND AQUARIUM

Monthly EM&A Report - October 2009

Prepared by:

Reviewed by:

Authorised by:

Thomas Lee
Project Environmental
Coordinator

Jerry Wong Construction Manager Darren Beasley Project Director



Ocean Park Redevelopment Project Contract No. Cl07 – Entry Plaza, Aqua City and Grand Aquarium Monthly EM&A Report – October 2009

TABLE OF CONTENTS

EXE	CUTIVE SUMMARY	1
1	INTRODUCTION	
1.1	Background	4
1.2	Project Organizations	8
1.3	Construction Programme	8
1.4	Summary of EM&A Requirements	9
2	AIR QUALITY MONITORING	
2.1	Monitoring Requirements	10
2.2	Monitoring Equipment	10
2.3	Monitoring Parameters, Frequency and Duration	10
2.4	Monitoring Locations	10
2.5	Monitoring Methodology	11
2.6	Results and Observations	12
3	NOISE MONITORING	
3.1	Monitoring Requirements	14
3.2	Monitoring Equipment	14
3.3	Monitoring Parameters, Frequency and Duration	14
3.4	Monitoring Locations	15
3.5	Monitoring Methodology	15
3.6	Results and Observations	16
4	ENVIRONMENTAL AUDIT	
4.1	Environmental Site Audit	17
4.2	Status of Environmental Licensing and Permitting	17
4.3	Status of Waste Management	18
4.4	Implementation Status of Environmental Mitigation Measures	19
4.5	Summary of Exceedances	19
4.6	Implementation Status of Event Action Plans	19
4.7	Summary of Complaints and Prosecutions	19



Ocean Park Redevelopment Project Contract No. Cl07 – Entry Plaza, Aqua City and Grand Aquarium **Monthly EM&A Report – October 2009**

E	EUTU	RE KEY ISSUES	
5			4.0
5.1	Key Is	sues for the Coming Month	19
5.2	Constr	ruction Programme for the Next Month	20
6	CONC	CLUSIONS AND RECOMMENDATIONS	
6.1	Conclu	usions	20
6.2	Recon	nmendations	20
LIST	OF TAE	BLES	
Table	2.1 2.2 2.3 2.4 2.5 3.1 3.2 3.3 3.4 4.1	Key Project Contacts TSP Monitoring Equipment Air Quality Monitoring Parameters and Frequency Location of Air Quality Monitoring Stations Monitoring Results of 1-hr TSP Monitoring Results of 24-hr TSP Noise Monitoring Equipment Noise Monitoring Parameters, Period and Frequency Noise Monitoring Locations Monitoring Results of Daytime Noise Observations and Recommendations of Site Audits Summary of Environmental Licensing and Permit Status	
LIST	OF FIG	URES	
_		Site Layout Plan Locations of Air Quality and Noise Monitoring Stations	
LIST	OF APF	PENDICES	
A B C D E F G H I	Enviro Air Qu Noise Calibra Enviro Event Compl	and Limit Levels Inmental Monitoring Schedules Itality Monitoring Results Monitoring Results Itality Details Itality Monitoring Results Itality Monitoring Schedules Itality Monitoring Results It	

Site Audit Summary

Summary of Waste Generated

Κ



Ocean Park Redevelopment Project Contract No. Cl07 – Entry Plaza, Aqua City and Grand Aquarium Monthly EM&A Report – October 2009

EXECUTIVE SUMMARY

Introduction

This is the fifteenth Monthly Environmental Monitoring and Audit (EM&A) Report prepared by Leighton Contractors (Asia) Limited for the Ocean Park Redevelopment Project Contract No. Cl07 – Entry Plaza, Aqua City and Grand Aquarium (hereinafter called the Project). The Project was commenced on 15 August 2008. Leighton Contractors (Asia) Limited was instructed by the Project Manager Representative to takeover the contract Cl05 noise and air quality monitoring works at the Waterfront effective from 1 March 2009. This document reports the results of the EM&A works conducted in Oct 2009 (26 Sept 2009 to 25 Oct 2009).

The major site activities undertaken in the reporting month included:

- Footing and column construction, pipeworks, gas ducting, U/G drainage, E&M works, blockworks and plastering at Entry Plaza;
- Column, wall, beam, slab construction, plastering, screeding and E&M works for East & West Building at Aqua City;
- Footing, ducting and U/G drainage work at Carousel Plaza;
- Slab and wall construction, retaining wall at Lagoon;
- Parapet wall, Backwash tank and E&M room construction at Grand Aquarium; and
- Excavation, beam and slab construction at Grand Aquarium Transformer Room.

Environmental Audit and Monitoring Works

Environmental monitoring and audit works for the Project was performed as stipulated in the Contractor's EM&A Manual. Site audits were conducted once per week. The implementation of the environmental mitigation measures, Event Action Plans and environmental complaint handling procedures were also checked. No non-compliance was observed during the site audits.

Monitoring of 1-hour & 24-hour Total Suspended Particulates (TSP) and noise were performed and the results were checked and reviewed. No exceedance was recorded. Summary of monitoring and audit activities conducted and the events and action taken in the reporting month are tabulated in the below tables.

A summary of monitoring and audit activities conducted in the reporting period

Parameter	Frequency
1-hour TSP monitoring	15 sessions for all air quality monitoring stations
24-hour TSP monitoring	5 sessions for all air quality monitoring stations
Daytime noise monitoring	4 sessions for all noise monitoring stations



Ocean Park Redevelopment Project Contract No. Cl07 – Entry Plaza, Aqua City and Grand Aquarium Monthly EM&A Report – October 2009

Parameter	Frequency	
Evening and night time noise monitoring	0 sessions for all noise monitoring stations	
Holiday time noise monitoring	0 session for all noise monitoring stations	
Joint environmental site inspection	5 sessions (including IEC audit)	

Summary table for events recorded in the reporting period

Parameter	No. of	Events	No. of Events Due	Action Taken
Parameter	Action Level	Limit Level	to the Project	Action raken
1-hr TSP	0	0	0	N.A.
24-hr TSP	0	0	0	N.A.
Noise	0	0	0	N.A.

Environmental Licenses and Permits

Construction Waste Disposal Billing Account was opened and total 22063 Chits were obtained for construction waste disposal.

Site Effluent Discharge Licence was issued for site effluent via sedimentation tank discharged into communal storm water drain.

A notification pursuant to Section 3(1) of the Air Pollution Control (Construction Dust) Regulation was made to EPD prior the commencement of the Project.

Chemical Waste Producer Registration was issued for chemical waste disposal by the licenced collector.

Construction Noise Permits for water pumps, generator and wastewater treatment plant operation during restricted hours were issued.

Complaints and Prosecutions

No complaint or prosecution related to the project was received during the reporting month.

Future Key Issues

Key issues to be considered in November or coming months include:

- Footing and column, slab construction, staircase construction at Entry Plaza;
- Lift pit and shaft builder works, paving, gas ducting, U/G drainage, E&M works, blockworks, plastering, screeding and tiling at Entry Plaza;
- Roofing, lift pit and shaft builder works, blockworks, plastering and E&M works at Aqua City;



Ocean Park Redevelopment Project Contract No. Cl07 – Entry Plaza, Aqua City and Grand Aquarium Monthly EM&A Report – October 2009

- Column and wall construction at Carousel Plaza;
- Slab, wall and spillway construction, and waterproofing works at Lagoon;
- Wall, beam and slab (Roof), lift shaft and E&M room construction at Grand Aquarium; and
- T20 acrylic panel installation, waterproofing work at Grand Aquarium; and
- Wall, beam and slab construction, plastering and painting at Grand Aquarium Transformer Room.



Ocean Park Redevelopment Project Contract No. Cl07 – Entry Plaza, Aqua City and Grand Aquarium Monthly EM&A Report – October 2009

1. INTRODUCTION

1.1 Background

The "Repositioning and Long Term Operation Plan of Ocean Park" is being implemented by the Ocean Park Corporation at the existing site of Ocean Park and Nam Long Shan, Aberdeen. The purpose of this project is to upgrade and expand the existing Ocean Park to meet anticipated visitor demands and to position Ocean Park as a premium tourist attraction and a regional leader in themed recreational and educational park experience. The site layout plan is illustrated in Figure 1.1.

An environmental impact assessment (EIA) report for "Repositioning and Long Term Operation Plan of Ocean Park" (Report No. 121/2006 and Register No. AEIAR-101/2006) has been prepared in 2006 and the Environmental Monitoring and Audit Manual (EM&A Manual) was also included as part of the EIA report in the register. An Environmental Permit (EP) No. EP-249/2006 was issued on 28 July 2006 for the above project to Ocean Park Corporation as Permit Holder and a varied EP No. EP-249/2006/A was subsequently issued on 23 October 2006 for the above project to Ocean Park Corporation as Permit Holder.

Leighton Contractors (Asia) Limited (the Contractor) was commissioned by the Ocean Park Corporation to undertake the construction of the Ocean Park Redevelopment Project Contract No. Cl07 – Entry Plaza, Aqua City and Grand Aquarium (hereinafter call the Project).

The works to be executed under Contract Cl07 include the following major items:

• Entry Plaza Phase 1 and Aqua City

- demolition of existing structures, site formation and slope works for roadwork new building structures and car park;
- construction of the Entry Plaza and Aqua City building structures and foundation, and installation of builders' works and architectural finishes;
- construction of one- to three-storey buildings on the Entry Plaza podium, including animal habitats and back of house, ticketing, turnstiles, guest relations, security, banking and other offices, back of house, food and beverage and retail functions;
- construction of back-of-house facilities on the ground floor and mezzanine floor of the Entry Plaza;
- construction of at-grade drop-off and pick-up for cars, taxis, coaches and buses, parking for coaches and private cars, including meter-gate system, shelters, street furniture and amenities;



Ocean Park Redevelopment Project Contract No. Cl07 – Entry Plaza, Aqua City and Grand Aquarium Monthly EM&A Report – October 2009

- installation of building services, including mechanical ventilation and air-conditioning installation, electrical installation, extra low-voltage installation (such as closed-circuit television, security alarm and public address system), control and monitoring installation, plumbing and drainage installation, fire-services installation, irrigation system installation, gas-supply installation, lift and escalator installation and miscellaneous works:
- construction of a section of Ocean Park Road and associated footpaths; provision of road drainage, utilities, street furniture, street lightings, and soft and hard landscape works:
- light-emitting-diode screen and its support to be integrated with the tensile-membrane long-span metallic structure;
- construction of Aqua City Lagoon and associated site formation, hardscape, waterproofing and water circulation facilities, including pipe works, pump system, filtration and aeration system;
- construction of guest-route paving and railing, utilities and services works and associated civil-engineering works;
- soft and hard landscape works (including water features, fountains, external seating, on-grade as well as podium planter areas, artificial rockworks, street appurtenances, lighting, irrigation, themed elements, including statues, murals and other objects);
- balustrade, skylight, glass wall, window, louver, cladding and canopy, retail/food carts and kiosks, timber trellis and structures; facilitating works for the special features, including power supply, foundation works, civil and structural works, electrical and mechanical works, architectural finishes works and miscellaneous works;
- provision of new and diversion/decommissioning of existing drainage, sewerage, water mains and underground utilities necessary for the operation of Ocean Park;
- provision of temporary toilet facilities and relocation of the Guest Relations Office in Portion EP2, the temporary toilet and Guest Relation Office must be operational prior to removal of the existing facilities;
- construction of all ancillary works, including civil, geotechnical and utilities works;
- installation of the Carousel ride, and
- coordination of the works with the installation of 13 sculptures to be supplied and



Ocean Park Redevelopment Project Contract No. Cl07 – Entry Plaza, Aqua City and Grand Aquarium Monthly EM&A Report – October 2009

installed by other contractors; provision of all attendance, labour, plant and equipment necessary in relation to the installation of the sculptures;

- maintenance of a fixed number of temporary car-park spaces for guests' use during different construction stages;
- construction of ramp structures connecting from Wong Chuk Hang Road to the Entry Plaza building structure and to the Cable Car Plaza, and
- soft and hard landscape works (including on-grade planter areas, street appurtenances, lighting, irrigation and themed elements).

• Grand Aquarium:

- construction of the Grand Aquarium, including life support systems, building structures and foundation, installation of builders' works and architectural finishes;
- fitting-out packages, including finishes, fixed furniture, decorations, lighting, audio/visual equipment, artworks and building services;
- coordination of the works with the installation and joint sealing of the acrylic viewing panels to be supplied and installed by other contractors; provision of all attendance, labour, plant and equipment necessary in relation to the installation of the acrylic viewing panels, and
- construction of the Transformer Room Building, including coordination works with Hong Kong Electric Company Limited for installation.

• Entry Plaza Phase 2:

- demolition of the temporary entrance, transformer building, existing staff canteen and associated structures and road works within Portion EP3;
- modification of the existing car park, access road and roundabout to the temporary entrance to form a new coach parking and car park within Portions EP3;

General

- erection of hoardings with graphics;
- tree transplanting and felling and protection to remaining trees;
- management and maintenance of temporary holding nursery;



Ocean Park Redevelopment Project Contract No. Cl07 – Entry Plaza, Aqua City and Grand Aquarium Monthly EM&A Report – October 2009

- installation of civil provisions for parkwide information-technology systems and all operational equipment, such as background music system, public-address system, closed-circuit television, management information system, building information system, security and turnstiles;
- construction of parkwide irrigation and drainage system for planting area;
- supply and installation of all escalators and elevators;
- design and built all temporary works with necessary statutory submissions, including:
 - temporary support to excavations greater than 2 metres in depth;
 - temporary cut or fill slopes greater than 2 metres high;
 - falsework and temporary platforms, structures and the like required;
 - temporary platforms, structures and the like required for supporting drilling equipment and construction plant; and
 - excavation and lateral supports for all Entry Plaza Phase 2 and Aqua City Phase 2 works; and
- design and built works as specified in Contract Cl07, with necessary statutory submissions, including:
 - artificial rockwork, including concrete foundations, internal structural supporting systems and fixing details for the lagoon and Otter Exhibit;
 - glass-reinforced concrete/glass-reinforced gypsum/glass-reinforced plastic/shotcrete works and associated supporting structures;
 - tensile-membrane long-span metallic canopy structure, including the metal frame, marquee supporting light-emitting-diode screen and walkway at the Entry Plaza;
 - Ocean Park super logo and associated support structure over the tensile-membrane canopy and lift L-1 cone structure;
 - themed metalwork, entrance gates and balustrades:
 - exhibit glazing at the River Otter viewing;
 - glass canopy, metal canopy over escalators;
 - vertical green-wall system;
 - water features circulations, filtration, control and water dynamic;
 - lagoon and waterfall filtration and circulation systems;
 - metal modular shelving and associated stairway and platforms;
 - glass curtain wall for the Grand Aguarium shell;
 - Grand Aquarium fibre-glass tank and working platform;
 - Grand Aquarium movable gantry and hoisting system;
 - Grand Aquarium hydraulic platform;
 - queue display indicating system for the Ticketing Office; and
 - other items as specified in the Particular Specification and/or Drawings.



1.2 Project Organizations

Different parties with different levels of involvement in the project organization include:

- The Project Manager and Project Environmental Team AECOM Asia Co. Ltd.
- Contractor Leighton Contractors (Asia) Ltd.
- Contractor's Environmental Team (CET)
- Independent Environmental Checker (IEC) Mott MacDonald HK Ltd.

The responsibilities of respective parties are provided in the Contractor's EM&A Manual.

The key contacts of the Project are shown in Table 1.1.

Table 1.1 Key Project Contacts

Party	Name	Role	Phone No.	Fax No.
Project ET	Mr. S K Lo	Project Manager	2871 5888	2552 1256
		Representative (PMR)		
	Mr. K C Chan	RSS (Safety &	2910 3155	2552 1256
		Environment)		
Contractor	Darren Beasley	Project Director	3665 2688	2580 6600
	Jerry Wong	Construction Manager	3665 2638	2580 6600
Contractor's ET	Contractor's ET Thomas Lee Project Enviro		3665 2609	2580 6600
		Coordinator		
	Kelven Yip	Environmental Engineer	3665 2620	2580 6600
IEC	Miss Florence	Independent	2828 5757	2827 1823
	Yuen	Environmental Checker		
		(IEC) Representative		

1.3 Construction Programme

The site activities undertaken in the reporting month were:

- Footing and column construction, pipeworks, gas ducting, U/G drainage, E&M works, blockworks and plastering at Entry Plaza;
- Column, wall, beam, slab construction and E&M works for East & West Building at Aqua City;
- Plumbing and drainage work at Carousel Plaza;
- Slab and wall construction, retaining wall at Lagoon;
- Parapet wall, Backwash tank and E&M room construction at Grand Aguarium; and
- Excavation, beam and slab construction at Grand Aquarium Transformer Room.



Ocean Park Redevelopment Project Contract No. Cl07 – Entry Plaza, Aqua City and Grand Aquarium Monthly EM&A Report – October 2009

1.4 Summary of EM&A Requirements

The EM&A programme requires construction phase environmental site audit. The duties and responsibilities comprise the following:

- monitor various environmental parameters, if necessary, as specified in the EM&A Manual;
- analyze the environmental monitoring and audit data;
- review the EM&A programme to confirm the adequacy of mitigation measures implemented and the validity of the EIA predictions and to identify any adverse environmental impacts arising;
- carry out site inspection to investigate and audit the Contractor's site practice, equipment and work methodologies with respect to pollution control and environmental mitigation, and effect proactive action to pre-empt problems;
- audit and prepare EM&A reports on the site environmental conditions;
- report the environmental audit results to the Contractor;
- recommend appropriate mitigation measures to the Contractor in case of exceedance of Action and Limit Levels in accordance with the Event and Action Plans; and
- adhere to the procedures for carrying out complaint investigation in accordance with the EM&A Manual.

This report presents the environmental monitoring and audit works for the Project in October 2009.



2. AIR QUALITY MONITORING

2.1 Monitoring Requirements

24-hour & 1-hour TSP monitoring was conducted to monitor the air quality. Appendix A shows the established Action/Limit Levels for the air quality monitoring works.

2.2 Monitoring Equipment

High volume samplers (HVS - Model GMWS-2310 Accu-Vol) complete with the appropriate sampling inlets were installed for 24-hour and 1-hour TSP sampling. The HVS composed of a motor, a filter holder, a flow controller and a sampling inlet and its performance specification complies with USEPA Standard Title 40, Code of Federation Regulations Chapter 1 (Part 50 Appendix B). Table 2.1 summarises the equipment that was used in the dust-monitoring programme.

Table 2.1 TSP Monitoring Equipment

Equipment	Model	
HVS	GMWS 2310 c/w of TSP sampling inlet	
Calibration Kit	Tisch TE-5025 A	
Dust Trak	TSI-8250	

2.3 Monitoring Parameters, Frequency and Duration

The monitoring parameters and frequency are summarised in Table 2.2. The monitoring schedule for the coming month is shown in Appendix B.

Table 2.2 Air Quality Monitoring Parameters and Frequency

Location	Parameter	Duration	Frequency
AM1	1-hour TSP	1 hour	3 times every 6 days*
	24-hour TSP	24 hours	Once every six days
AM2	1-hour TSP	1 hour	3 times every 6 days*
	24-hour TSP	24 hours	Once every six days
AM3A	1-hour TSP	1 hour	3 times every 6 days*
	24-hour TSP	24 hours	Once every six days

Notes: * denotes three 1-hr TSP monitoring in three days.

2.4 Monitoring Locations

In accordance with the EM&A Manual, three air quality monitoring stations, as shown in Figure 1.2, were selected for 1-hour and 24-hour TSP sampling. Table 2.3 describes the



location of the air quality monitoring stations.

Table 2.3 Location of Air Quality Monitoring Stations

Air Quality Monitoring Stations	Identity / Description
AM1	Whisker's Theatre, Ocean Park
AM2	San Wai Village, Wong Chuk Hang
AM3A	Open areas of PMR & OPC temporary site offices

2.5 Monitoring Methodology

24-hour / 1-hour TSP Monitoring

Installation

The HVSs were installed in the vicinity of the air sensitive receivers. The following criteria were considered in the installation of the HVS.

- A horizontal platform with appropriate support to secure the samplers against gusty wind was provided.
- No two HVSs were placed less than 2 meters apart.
- The distance between the HVS and any obstacles, such as buildings, was at least twice the height that the obstacle protrudes above the HVS.
- A minimum of 2 meters separation from walls, parapets and penthouses was required for rooftop samplers.
- No furnace or incinerator flues were nearby.
- Airflow around the sampler was unrestricted.
- Permission was obtained to set up the samplers and to obtain access to the monitoring stations.

Preparation of Filter Papers by ETS-Testconsult Limited.

- Glass fibre filters, G810 were labeled and sufficient filters that were clean and without pinholes were selected.
- All filters were equilibrated in the conditioning environment for 24 hours before weighing.
 The conditioning environment temperature was around 25 °C and not variable by more
 than ±3 °C; the relative humidity (RH) was < 50% and not variable by more than ±5%. A
 convenient working RH was 40%.

Field Monitoring

- The power supply was checked to ensure the HVS works properly.
- The filter holder and the area surrounding the filter were cleaned.



Ocean Park Redevelopment Project Contract No. Cl07 – Entry Plaza, Aqua City and Grand Aquarium Monthly EM&A Report – October 2009

- The filter holder was removed by loosening the four bolts and a new filter, with stamped number upward, on a supporting screen was aligned carefully.
- The filter was properly aligned on the screen so that the gasket formed an airtight seal on the outer edges of the filter.
- The swing bolts were fastened to hold the filter holder down to the frame. The pressure applied should be sufficient to avoid air leakage at the edges.
- Then the shelter lid was closed and was secured with the aluminum strip.
- The HVS was warmed-up for about 5 minutes to establish run-temperature conditions.
- A new flow rate record sheet was set into the flow recorder.
- The flow rate of the HVS was checked and adjusted at around 1.1 m³/min. The range specified in the EM&A Manual was between 0.6-1.7 m³/min.
- The programmable timer was set for a sampling period of 24 hrs <u>+</u> 1 hr or 1 hr + 0.25 hr, and the starting time, weather condition and the filter number were recorded.
- The initial elapsed time was recorded.
- At the end of sampling, the sampled filter was removed carefully and folded in half-length so that only surfaces with collected particulate matter were in contact.
- It was then placed in a clean plastic envelope and sealed.
- All monitoring information was recorded on a standard data sheet.
- Filters were sent to ETS-Testconsult Ltd. for analysis.

Maintenance & Calibration

- The HVSs and their accessories are maintained in good working condition, such as replacing motor brushes routinely and checking electrical wiring to ensure a continuous power supply.
- HVSs are calibrated at bi-monthly intervals using GMW-25 Calibration Kit throughout all stages of the air quality monitoring. Calibration details are provided in Appendix E.

2.6 Results and Observations

The air quality monitoring results of 1-hr TSP and 24-hr TSP of the reporting month are summarized in Tables 2.4 and 2.5. All monitoring data and graphical presentation of the monitoring results are provided in Appendix C.

All measured 1-hour & 24-hour TSP concentrations were below the Action and Limit (AL) Levels in the reporting month.



Table 2.4 Monitoring Results of 1-hr TSP

Date of 1-hr TSP (μg.		-hr TSP (μg/r	n³)
Monitoring	AM1	AM2	AM3A
28-Sep-09	79	144	243
29-Sep-09	140	146	154
30-Sep-09	53	59	60
2-Oct-09	141	171	193
5-Oct-09	99	158	231
7-Oct-09	76	143	147
9-Oct-09	97	135	284
10-Oct-09	107	128	228
12-Oct-09	43	54	84
14-Oct-09	115	125	175
16-Oct-09	152	156	207
19-Oct-09	123	159	311
21-Oct-09	93	175	216
22-Oct-09	53	105	176
23-Oct-09	110	135	147

Notes: * Exceedance of Limit Level

Exceedance of Action Level

- No Monitoring Due to Power Shortage

Table 2.5 Monitoring Results of 24-hr TSP

Date of	24-hr TSP (μg/m³)			
Monitoring	AM1	AM2	AM3A	
29-Sep-09	47	53	85	
5-Oct-09	30	23	106	
10-Oct-09	61	70	105	
16-Oct-09	37	74	90	
22-Oct-09	89	130	151	

Notes: * Exceedance of Limit Level

Exceedance of Action Level

- No Monitoring Due to Power Shortage



3. NOISE MONITORING

3.1 Monitoring Requirements

Noise monitoring was conducted at four monitoring stations as specified in the EM&A Manual. Appendix A shows the established Action and Limit Levels for noise.

3.2 Monitoring Equipment

Integrating Sound Level Meters were employed for noise monitoring. They were Type 1 sound level meters capable of giving a continuous readout of the noise level readings including equivalent continuous sound pressure level (L_{eq}) and percentile sound pressure level (L_{x}). They comply with International Electrotechnical Commission Publications 651:1979 (Type 1) and 804:1985 (Type 1). Portable electronic wind speed indicator capable of measuring the wind speed in m/s was employed to check the wind speed. Table 3.1 details the noise monitoring equipment used.

Table 3.1 Noise Monitoring Equipment

Equipment	Model
Integrating Sound Level Meter	Rion NL 31
Calibrator	Rion NC-73
Portable Wind Speed Indicator	TSI Model 8340-M Air Velocity Meter

3.3 Monitoring Parameters, Frequency and Duration

Noise monitoring was conducted per monitoring day during the daytime. Monitoring to be conducted in the evening and/or night-time only when construction works is in progress. The monitoring period, duration, parameters and frequency of noise measurement are presented in Table 3.2. The monitoring schedule for the coming month is provided in Appendix B.

Table 3.2 Noise Monitoring Parameters, Period and Frequency

Time Period	Duration (min)	Parameters	Frequency
Daytime (0700 to 1900)	30		
*Evening (1900 to 2300)	5	ī	Once a week
*Night-time (2300 to 0700 of next day)	5	∟eq	Once a week

Notes: * denotes Noise monitoring to be conducted only when construction work is in progress.

Starting from September 26 2009, no construction activities involving powered mechanical equipment (PME) or prescribed construction works will be expected during evening and/or night-time. The contractor has reached consent with RSS and IEC that no evening noise



monitoring will be required. Hence evening monitoring will be suspended beginning September 26, 2009.

3.4 Monitoring Locations

In accordance with the EM&A Manual, noise monitoring was conducted at four designated monitoring stations as shown in Figure 1.2. Table 3.3 describes the locations of these monitoring stations.

Table 3.3 Noise Monitoring Locations

Noise Monitoring Stations	Identity / Description
CN1	Open Area adjacent to Police Training School
CN2	Project Development Office, Ocean Park
CN3	Rinniped House, Ocean Park
CN4	Manly Villa

3.5 Monitoring Methodology

Field Monitoring

- The Sound Level Meter was set on a tripod at a height of 1.2 m above the ground.
- For free field measurement, the meter was positioned away from any nearby reflective surfaces. For reference, a correction of +3dB(A) was made to the free field measurements.
- The battery condition was checked to ensure the correct functioning of the meter.
- Parameters such as frequency weighting, the time weighting and the measurement time were set as follows:
 - frequency weighting : A
 - time weighting : Fast
 - time measurement : 30 minutes / 5 minutes
- Prior to and after each noise measurement, the meter was calibrated using a Calibrator for 94 dB at 1000 Hz. If the difference in the calibration level before and after measurement was more than 1 dB(A), the measurement would be considered invalid and repeat of noise measurement would be required after re-calibration or repair of the equipment.
- The wind speed was frequently checked with a portable wind meter.
- During the monitoring period, the L_{eq} was recorded. In addition, site conditions and noise sources were recorded on a standard record sheet.
- Noise measurement was paused during periods of high intrusive noise (e.g. dog barking, helicopter noise) if possible. Observations were recorded when intrusive noise was unavoidable.
- Noise monitoring was cancelled in the presence of fog, rain, wind with a steady speed exceeding 5 m/s, or wind with gusts exceeding 10 m/s.



Maintenance and Calibration

- The microphone head of the sound level meter and calibrator is cleaned with soft cloth at quarterly intervals.
- The meters and calibrators are sent to Hong Kong Calibration Ltd to check and calibrate at yearly intervals. Calibration details are provided in Appendix E.

3.6 Results and Observations

Noise monitoring was conducted at the 4 designated monitoring stations during daytime and evening in the reporting month. The monitoring was carried out as scheduled in the reporting month and the monitoring results are summarized in Table 3.4 and 3.5. All monitoring data and graphical presentation of the monitoring results are provided in Appendix D.

No exceedance of limit level during daytime and evening recorded in the reporting month.

Table 3.4 Monitoring Results of Daytime Noise

Date of	Noise Level, L _{eq} (30-min), dB(A)				
Monitoring	CN1	CN2	CN3	CN4	
28-Sep-09	62.9	58.5	58.9	57.9	
5-Oct-09	64.7	60.3	58.9	61.2	
12-Oct-09	64.9	60.2	61.2	61.2	
19-Oct-09	65.9	63.0	62.4	61.4	

Notes: * Exceedance of Limit Level

Exceedance of Action Level



4 ENVIRONMENTAL AUDIT

4.1 Environmental Site Audit

Environmental site audits were carried out on weekly basis to monitor the timely implementation of proper environmental management practices and mitigation measures in the Project site.

Site audits for the Project in the reporting month were conducted on 2, 9, 16, 23 & 30 October 2009. No non-compliance was observed during the site audits. The summaries of site audits are attached in Appendix J.

During site inspections in the reporting month, no non-conformance was identified. The observations and recommendations are summarized in Table 4.1.

Table 4.1 Observations and Recommendations of Site Audits

Parameter	Date	Observations/Recommendations	Remediation / Follow up
Air	09/10/09	Dust generated during concrete surface grinding with no implementation of dust control	Wet the surface when grinding (completed)
Waste	30/10/09	General refuses were accumulated on the entry plaza deck.	Remove the refuses (completed)
Water	02/10/09	Stagnant water was present on the recess on concrete block.	Fill it up with sand (completed)
	30/10/09	Stagnant water was accumulated on the entry plaza deck.	Remove the stagnant water (completed)
Land Contamination	02/10/09	An oil drum was placed on the ground without provision of drip tray underneath.	Provide drip tray and cover (completed)
	09/10/09	Oil leakage was observed underneath concrete residue skip.	Clean up the leakage (completed)

4.2 Status of Environmental Licensing and Permitting

All valid permits/licenses obtained for the Project are summarized in Table 4.2.

Table 4.2 Summary of Environmental Licensing and Permit Status

Pormit No	Valid Period		Details	Status
Permit No, From		То	Details	
Environmental Permi	t			
EP-249/2006/A	23/10/2006	N.A.	Expansion of the existing Ocean Park and reconstruction /	Valid



Permit No,	Valid	Period	Details	Status
remit No,	From	То	Details	Status
			modification of its existing facilities.	
Site Effluent Discharg	ge Licence	1		
EP820/W2/XW246	05/09/2008	30/09/2013	Discharge of site effluent arising from construction site (Contract Cl07) at sedimentation tank into communal storm water drain	Valid
Chemical Waste Pro	ducer Registrat	ion		•
5213-199-L2174-28	22/09/2008	N.A.	Waste Disposal (Chemical Waste) (General) Regulation – Registration of Waste Producer	Valid
Construction Noise P	ermit			
GW-RS0245-09	10/4/2009	09/10/2009	For water pumps, generator and wastewater treatment plant operation from 19:00 to 23:00 (any day not being a general holiday) and 07:00 to 23:00 (general holiday including Sunday)	Expired
GW-RS0764-09	14/10/2009	13/04/2010	For water pumps, generator and wastewater treatment plant operation from 19:00 to 23:00 (any day not being a general holiday) and 07:00 to 23:00 (general holiday including Sunday)	Valid
GW-RS0422-09	15/06/2009	14/12/2009	For water pump and wastewater treatment plant operation for any day 23:00 to 07:00 on next day	Valid
Other				
Ref. no. 001032366	N.A.	N.A.	Notification Pursuant to Section 3(1) of the Air Pollution Control (Construction Dust) Regulation	Valid
Account No. 7007576	N.A.	N.A.	Construction Waste Disposal Billing Account with EPD	Valid

4.3 Status of Waste Management

The amount of waste generated by the construction activities of the Project in the reporting month is attached in Appendix K.

The following materials are recycled/reused on site:

 Existing steel parapets at carpark area are modified and reused as safety fencing for excavation work;



Ocean Park Redevelopment Project Contract No. Cl07 – Entry Plaza, Aqua City and Grand Aquarium Monthly EM&A Report – October 2009

- Broken concrete and bitumen are reused for hard paving for temporary access road;
- Reinforcement in the broken concrete are cut and recycled, and
- Treated waste waster/underground/stream water is reused for watering dry area/wetting rockfill material to minimize discharge.

4.4 Implementation Status of Environmental Mitigation Measures

According to the Environmental Permit and the EM&A Manual, the mitigation measures detailed in the documents are required to be implemented. An updated summary of the EMIS is provided in Appendix F.

4.5 Summary of Exceedances

No Action/Limit Level exceedance was reported in the reporting month.

4.6 Implementation Status of Event Action Plans

The Event Action Plans for air quality and construction noise are presented in Appendix G.

4.7 Summary of Complaints and Prosecutions

No complaint or prosecution related to the project was received during the reporting month.

The environmental complaint flow diagram and complaint log of the project are presented in Appendix H.

5 FUTURE KEY ISSUES

5.1 Key Issues for the Coming Month

Key issues to be considered in the coming month include:

- Footing and column, slab construction, staircase construction at Entry Plaza;
- Lift pit and shaft builder works, paving, gas ducting, U/G drainage, E&M works, blockworks, plastering, screeding and tiling at Entry Plaza;
- Roofing, lift pit and shaft builder works, blockworks, plastering and E&M works at Aqua City;
- Column and wall construction at Carousel Plaza;
- Slab, wall and spillway construction, and waterproofing works at Lagoon;
- Wall, beam and slab (Roof), lift shaft and E&M room construction at Grand Aquarium;
 and



Ocean Park Redevelopment Project Contract No. Cl07 – Entry Plaza, Aqua City and Grand Aquarium Monthly EM&A Report – October 2009

- T20 acrylic panel installation, waterproofing work at Grand Aquarium; and
- Wall, beam and slab construction, plastering and painting at Grand Aquarium Transformer Room.

5.2 Construction Programme for the Next Month

The tentative construction programme for the Project is provided in Appendix I.

6 CONCLUSIONS AND RECOMMENDATIONS

6.1 Conclusions

Five environmental site audits were performed in October 2009. No non-compliance was observed during the site audits.

No exceedance of environmental monitoring was reported in the reporting month.

No complaint or no prosecution related to the project was received in the reporting month.

6.2 Recommendations

According to the environmental audits performed in the reporting month, the following recommendations are made:

- Ensure dust control will be implemented during mixing cement and sand and concrete surface grinding;
- Improve general housekeeping and maintain aesthetic quality;
- Remove stagnant water and spray larvacide regularly to avoid mosquito breeding; and
- Implement measures regarding oil drum storage and leakage problem in addition to strictly adhere to providing drip tray underneath.



Ocean Park Redevelopment Project Contract No. Cl07 – Entry Plaza, Aqua City and Grand Aquarium Monthly EM&A Report – October 2009

Figure 1.1 – Site Layout Plan

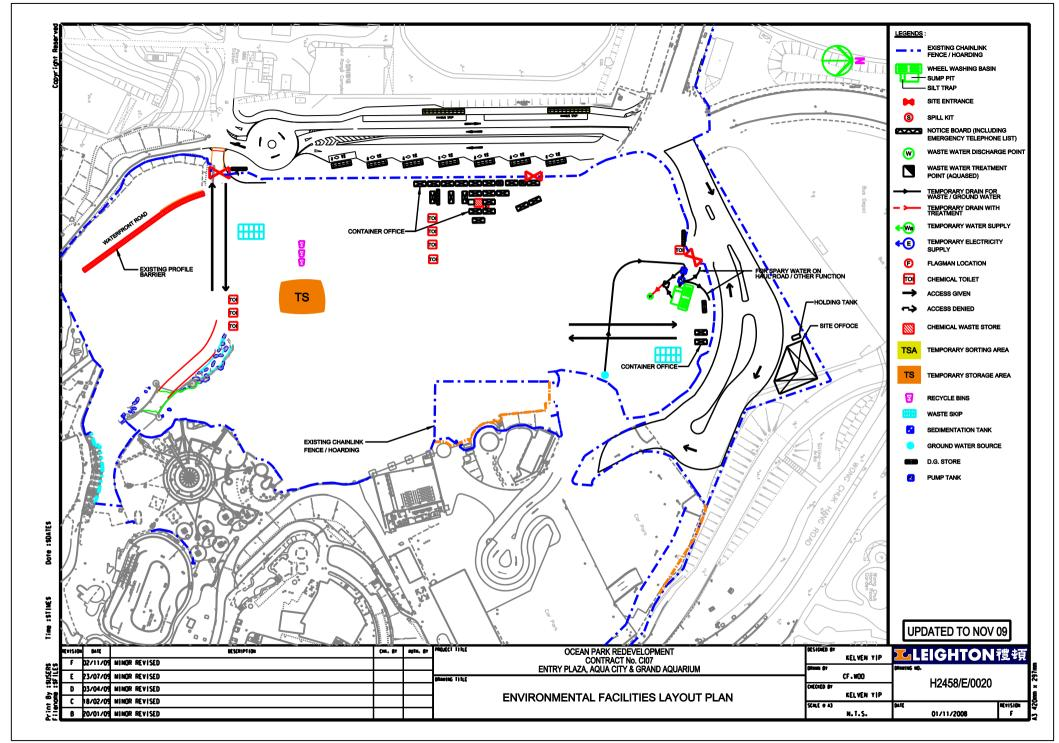
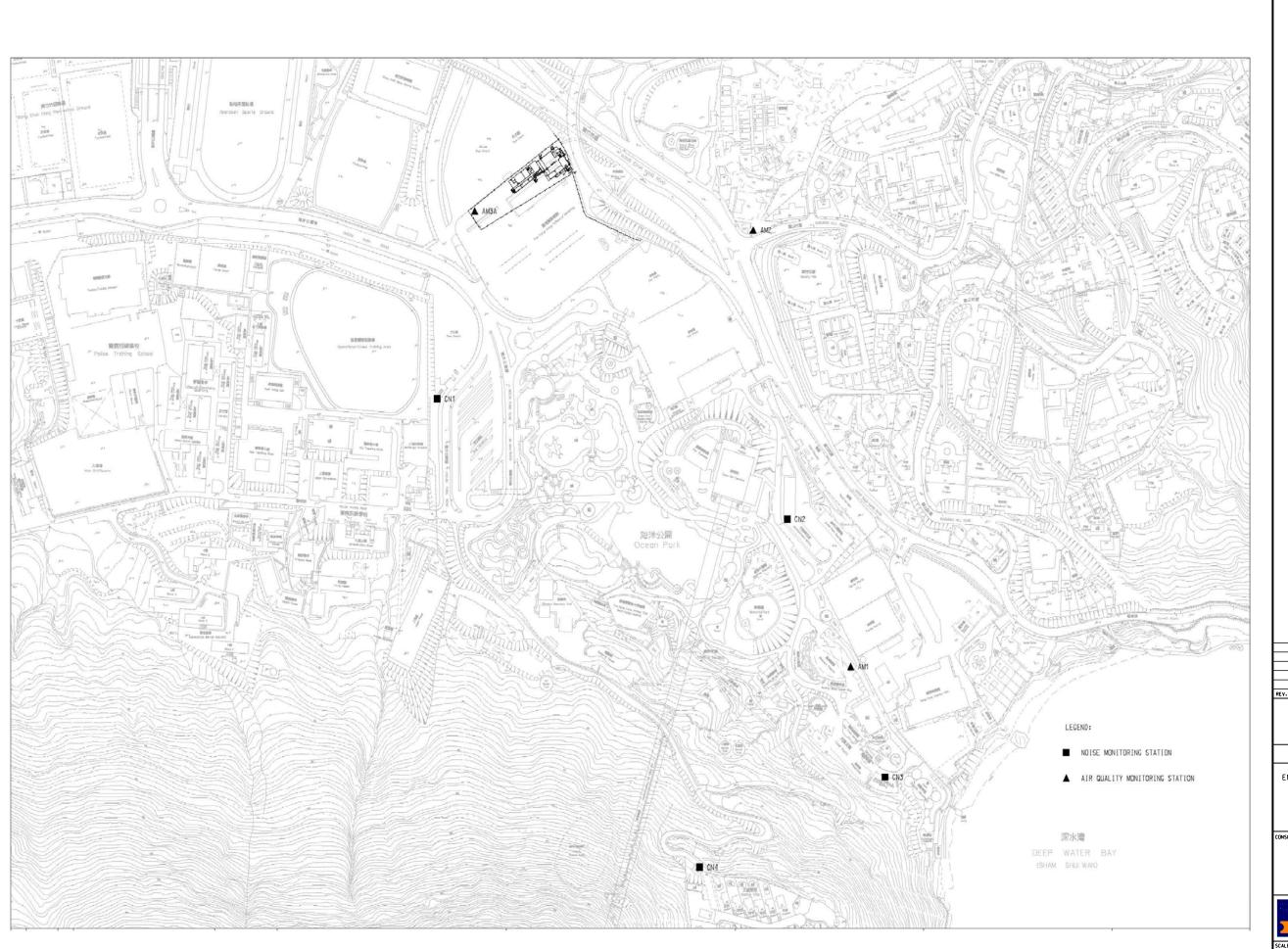




Figure 1.2 – Locations of Air Quality and Noise Monitoring Stations



DESCRIPTION

OCEAN PARK REDEVELOPMENT

CONTRACT NO.CIO7 ENTRY PLAZA.AQUA CITY & GRAND AQUARIUM

AIR QUALITY AND NOISE MONITORING STATIONS LOCATION PLAN

MAUNSELL AECOM

Maunsell Consultants Asia Ltd. 茂盛(亞洲)工程顧問有限公司 In association with: AEDAS EDAW LEVETT & BAILEY



LEIGHTON CONTRACTORS (ASIA) LTD.

SCALE		DATE		
	N.T.S.		27/03/2	009
DRAWN BY		CHECKED BY		
	F. LO		T. LEE	
DWG NO.	U2/150 /E /01	70		REV.



Ocean Park Redevelopment Project Contract No. Cl07 – Entry Plaza, Aqua City and Grand Aquarium Monthly EM&A Report – October 2009

Appendix A – Action and Limit Levels



Table B.1 Action and Limit Levels for 1-hour average TSP and 24-hour average TSP Monitoring

Monitoring	24-hr T	SP (μg/m³)	1-hr TS	P (μg/m³)
Location	Action Level	Limit Level	Action Level	Limit Level
AM1	183	260	440	500
AM2	181	260	500	500
AM3/AM3A	194	260	500	500

Table B.2 Action and Limit Levels for Daytime, Evening & Night-time Noise Monitoring

Time Period	Action	Limit
0700-1900 hrs on normal weekdays	When one documented	75 dB(A) *
1900-2300 hrs on normal weekdays; and 0700-1900 hrs on holidays	complaint is received from any one of the sensitive receivers	60/65/70 dB(A) **
2300-0700 hrs of next day		45/50/55 dB(A) **

^{*} reduce to 70dB(A) for school and 65dB(A) during school examination periods, if applicable

to be selected based on the Area Sensitivity Rating of A/B/C, and the conditions of the CNP(s) must be followed



Ocean Park Redevelopment Project Contract No. Cl07 – Entry Plaza, Aqua City and Grand Aquarium Monthly EM&A Report – October 2009

Appendix B – Environmental Monitoring Schedules



Contract No.: C107 Ocean Park Redevelopment Project – Entry Plaza, Aqua City & Grand Aquarium – Environmental Monitoring

Time Schedule for Impact 1-hour TSP Monitoring (1-TSP), Impact 24-hour TSP Monitoring (24-TSP) and Impact Daytime Noise Monitoring (NM-Daytime)

October 2009

Sun	Mon	Tue	Wed	Thu	Fri	Sat
	÷			1	2	3
		7		Holiday	1-TSP	Holiday
4	5	6	7	8	9	10
	1-TSP 24-TSP NM - Daytime		1-TSP		1-TSP	1-TSP 24-TSP
11	12	13	14	15	16	17
	1-TSP NM - Daytime		1-TSP		1-TSP 24-TSP	
18	19	20	21	22	23	24
	1-TSP NM - Daytime		1-TSP	1-TSP 24-TSP	1-TSP	
25	26	27	28	29	30	31
	Holiday	1-TSP NM - Daytime	1-TSP 24-TSP	23	1-TSP	31



Ocean Park Redevelopment Project Contract No. Cl07 – Entry Plaza, Aqua City and Grand Aquarium Monthly EM&A Report – October 2009

Appendix C – Air Quality Monitoring Results

Annex E1 Air Quality Monitoring Data (1-hr TSP)

1-hr TSP Monitoring Results at Station AM1

	Monitori	ng Period		Filter \	Weight	Flow	Rate	Elaps	e Time	Sampling			Particulate	Average	Total
Fro	m	To)	(9	9)	(m ³ /	min)	(ho	our)	Time	Concentration (µg/m³)	Weather Condition	weight	flow	volume
Date	Time	Date	Time	Initial	Final	Initial	Final	Initial	Final	(hours)	(µg/III)	Condition	(g)	(m³/min)	(m³)
28-Sep-09	9:00	28-Sep-09	10:00	2.8214	2.8266	0.8	0.8	13542.29	13543.59	1	79	rainy	0.0052	0.8	66
29-Sep-09	9:00	29-Sep-09	10:00	2.8308	2.8379	0.8	0.8	13542.59	13543.59	1	140	rainy	0.0071	0.8	51
30-Sep-09	11:04	30-Sep-09	12:04	2.8359	2.8389	0.9	0.9	13567.59	13568.59	1	53	cloudy	0.0030	0.9	57
2-Oct-09	9:00	2-Oct-09	10:00	2.8235	2.8315	0.9	0.9	13568.59	13569.59	1	141	sunny	0.0080	0.9	57
5-Oct-09	9:00	5-Oct-09	10:00	2.8311	2.8367	0.9	0.9	13569.59	13570.59	1	99	sunny	0.0056	0.9	57
7-Oct-09	11:00	7-Oct-09	12:00	2.8062	2.8099	0.8	0.8	13594.59	13595.59	1	76	cloudy	0.0037	0.8	49
9-Oct-09	9:00	9-Oct-09	10:00	2.8523	2.8570	0.8	0.8	13595.59	13596.59	1	97	sunny	0.0047	0.8	49
10-Oct-09	9:00	10-Oct-09	10:00	2.8638	2.8690	0.8	0.8	13596.59	13597.59	1	107	sunny	0.0052	0.8	49
12-Oct-09	13:00	12-Oct-09	14:01	2.8185	2.8207	0.8	0.8	13621.59	13622.61	1	43	cloudy	0.0022	0.8	52
14-Oct-09	9:00	14-Oct-09	10:00	2.8293	2.8349	0.8	0.8	13622.61	13623.61	1	115	cloudy	0.0056	0.8	49
16-Oct-09	9:00	16-Oct-09	10:00	2.8291	2.8396	1.2	1.2	13623.61	13624.61	1	152	sunny	0.0105	1.2	69
19-Oct-09	9:05	19-Oct-09	10:05	2.8487	2.8552	0.9	0.9	13648.60	13649.60	1	123	cloudy	0.0065	0.9	53
21-Oct-09	11:00	21-Oct-09	12:00	2.8495	2.8544	0.9	0.9	13649.60	13650.60	1	93	cloudy	0.0049	0.9	53
22-Oct-09	9:00	22-Oct-09	10:00	2.8033	2.8059	0.8	0.8	13650.60	13651.60	1	53	sunny	0.0026	0.8	49
23-Oct-09	13:05	23-Oct-09	14:05	2.8371	2.8429	0.9	0.9	13675.60	13676.60	1	110	sunny	0.0058	0.9	53
	•	0-Jan-00	1:00							0			0.0000		

1-hr TSP Monitoring Results at Station AM2

	Monitori	ng Period		Filter \	Veight	Flow	Rate	Elaps	e Time	Sampling	0		Particulate	Average	Total
Fro	m	То)	(9	3)	(m ³ /	min)	(ho	our)	Time	Concentration (µg/m³)	Weather Condition	weight	flow	volume
Date	Time	Date	Time	Initial	Final	Initial	Final	Initial	Final	(hours)	(µg/III)	Condition	(g)	(m³/min)	(m³)
28-Sep-09	9:00	28-Sep-09	10:00	2.8373	2.8466	1.1	1.1	13351.06	13352.06	1	144	rainy	0.0093	1.1	64
29-Sep-09	9:00	29-Sep-09	10:00	2.8412	2.8506	1.1	1.1	13352.06	13353.06	1	146	rainy	0.0094	1.1	64
30-Sep-09	11:00	30-Sep-09	12:00	2.8401	2.8439	1.1	1.1	13377.05	13378.05	1	59	cloudy	0.0038	1.1	64
2-Oct-09	9:00	2-Oct-09	10:00	2.8315	2.8425	1.1	1.1	13378.05	13379.05	1	171	sunny	0.0110	1.1	64
5-Oct-09	9:00	5-Oct-09	10:00	2.8385	2.8487	1.1	1.1	13379.05	13380.05	1	158	sunny	0.0102	1.1	64
7-Oct-09	11:00	7-Oct-09	12:00	2.8606	2.8693	1.0	1.0	13404.05	13405.05	1	143	cloudy	0.0087	1.0	61
9-Oct-09	9:00	9-Oct-09	10:00	2.8283	2.8365	1.0	1.0	13405.05	13406.05	1	135	sunny	0.0082	1.0	61
10-Oct-09	9:00	10-Oct-09	10:00	2.8003	2.8081	1.0	1.0	13406.05	13407.05	1	128	sunny	0.0078	1.0	61
12-Oct-09	11:00	12-Oct-09	12:00	2.7696	2.7731	1.1	1.1	13431.05	13432.05	1	54	cloudy	0.0035	1.1	64
14-Oct-09	9:00	14-Oct-09	10:00	2.8424	2.85	1.0	1.0	13432.05	13433.05	1	125	cloudy	0.0076	1.0	61
16-Oct-09	9:00	16-Oct-09	10:00	2.8037	2.8132	1.0	1.0	13433.05	13434.05	1	156	sunny	0.0095	1.0	61
19-Oct-09	9:00	19-Oct-09	10:00	2.8728	2.8825	1.0	1.0	13458.05	13459.05	1	159	cloudy	0.0097	1.0	61

Remarks: 1. Bold value indicated an Action Level exceedance

2. Bold & Italic value indicated an Limit Level exceedance

3. x - denotes no measurement due to power supply failure

4. * - denotes measurement by using Dust Trak

Annex E1 Air Quality Monitoring Data (1-hr TSP)

1-hr TSP Monitoring Results at Station AM2

	Monitori	ng Period		Filter \	Neight	Flow	Rate	Elaps	e Time	Sampling	Concentration		Particulate	Average	Total
Fro	m	To)	(9	g)	(m³/	min)	(ho	our)		(µg/m³)	Weather Condition	weight	flow	volume
Date	Time	Date	Time	Initial	Final	Initial	Final	Initial	Final	(hours)	(µg/ /	00.14.11.01.	(g)	(m³/min)	(m³)
21-Oct-09	11:00	21-Oct-09	12:00	2.7870	2.7983	1.1	1.1	13459.05	13460.05	1	175	cloudy	0.0113	1.1	64
22-Oct-09	8:30	22-Oct-09	9:30	2.7940	2.8008	1.1	1.1	13460.05	13461.05	1	105	cloudy	0.0068	1.1	64
23-Oct-09	13:00	23-Oct-09	14:00	2.8275	2.8362	1.1	1.1	13485.05	13486.05	1	135	sunny	0.0087	1.1	64
		0-Jan-00	1:00							0			0.0000		
		0-Jan-00	1:00							0			0.0000		
		0-Jan-00	1:00							0			0.0000		
		0-Jan-00	1:00							0			0.0000		
		0-Jan-00	1:00							0			0.0000		
		0-Jan-00	1:00							0			0.0000		

1-hr TSP Monitoring Results at Station AM3A

	Monitori	ng Period		Filter \	Weight	Flow	Rate	Elaps	e Time	Sampling	0		Particulate	Average	Total
Fro	m	To)	(9	9)	(m ³ /	min)	(ho	our)	Time	Concentration (µg/m³)	Weather Condition	weight	flow	volume
Date	Time	Date	Time	Initial	Final	Initial	Final	Initial	Final	(hours)	(µg/III)	Condition	(g)	(m³/min)	(m³)
28-Sep-09	9:00	28-Sep-09	10:00	2.8099	2.8268	1.2	1.2	15677.26	15678.26	1	243	rainy	0.0169	1.2	70
29-Sep-09	9:00	29-Sep-09	10:00	2.8298	2.8405	1.2	1.2	15678.26	15679.26	1	154	rainy	0.0107	1.2	70
30-Sep-09	11:15	30-Sep-09	12:15	2.8356	2.8399	1.2	1.2	15703.26	15704.26	1	60	cloudy	0.0043	1.2	72
2-Oct-09	9:00	2-Oct-09	10:00	2.8349	2.8487	1.2	1.2	15704.26	15705.26	1	193	sunny	0.0138	1.2	72
5-Oct-09	9:00	5-Oct-09	10:00	2.8321	2.8486	1.2	1.2	15705.26	15706.26	1	231	sunny	0.0165	1.2	72
7-Oct-09	11:00	7-Oct-09	12:00	2.8492	2.8580	1.0	1.0	15730.26	15731.26	1	147	cloudy	0.0088	1.0	60
9-Oct-09	9:00	9-Oct-09	10:00	2.8055	2.8225	1.0	1.0	15731.26	15732.26	1	284	sunny	0.0170	1.0	60
10-Oct-09	9:00	10-Oct-09	10:00	2.8614	2.8764	1.1	1.1	15732.26	15733.26	1	228	sunny	0.0150	1.1	66
12-Oct-09	13:30	12-Oct-09	14:30	2.8571	2.8633	1.2	1.2	15757.26	15758.26	1	84	cloudy	0.0062	1.2	73
14-Oct-09	9:00	14-Oct-09	10:00	2.8470	2.8592	1.2	1.2	15758.26	15759.26	1	175	cloudy	0.0122	1.2	70
16-Oct-09	9:00	16-Oct-09	10:00	2.7957	2.8097	1.1	1.1	15759.26	15760.26	1	207	sunny	0.0140	1.1	68
19-Oct-09	9:10	19-Oct-09	10:10	2.8277	2.8493	1.2	1.2	15784.26	15785.26	1	311	cloudy	0.0216	1.2	70
21-Oct-09	11:00	21-Oct-09	12:00	2.8138	2.8297	1.2	1.2	15785.26	15786.26	1	216	cloudy	0.0159	1.2	73
22-Oct-09	9:00	22-Oct-09	10:00	2.8206	2.8342	1.3	1.3	15786.26	15787.26	1	176	cloudy	0.0136	1.3	77
23-Oct-09	13:10	23-Oct-09	14:10	2.8089	2.8197	1.2	1.2	15811.26	15812.26	1	147	sunny	0.0108	1.2	73
		0-Jan-00	1:00							0			0.0000		
		0-Jan-00	1:00							0			0.0000		
		0-Jan-00	1:00							0			0.0000		
	_		•						_						

Remarks: 1. Bold value indicated an Action Level exceedance

^{2.} Bold & Italic value indicated an Limit Level exceedance

^{3.} x - denotes no measurement due to power supply failure

^{4. * -} denotes measurement by using Dust Trak

Figure C.1 1-hr TSP monitoring results of Monitoring Station AM1

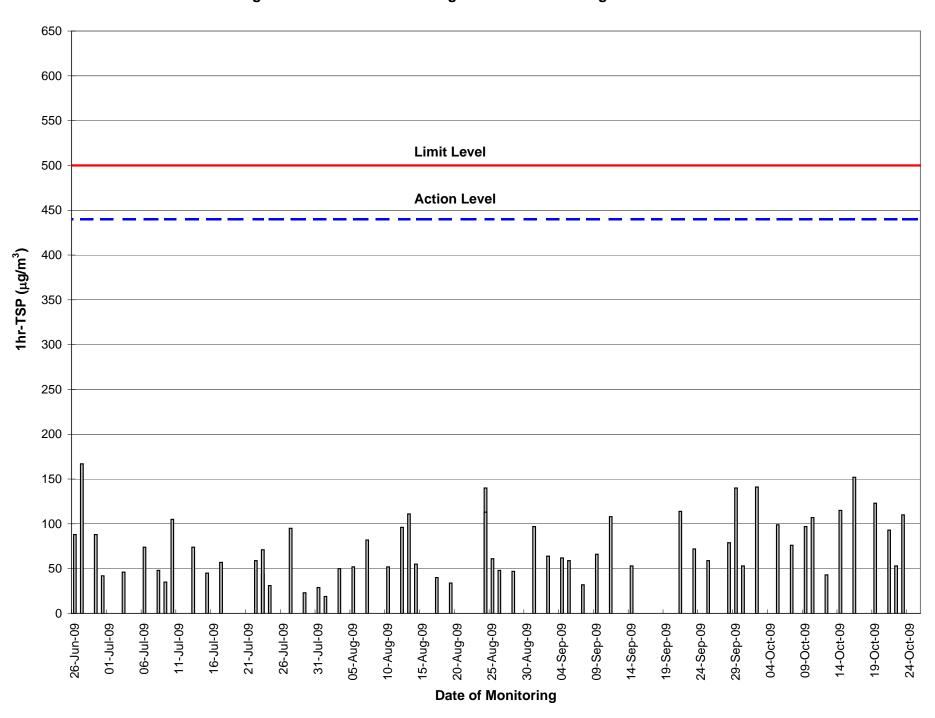


Figure C.2 1-hr TSP monitoring results of Monitoring Station AM2

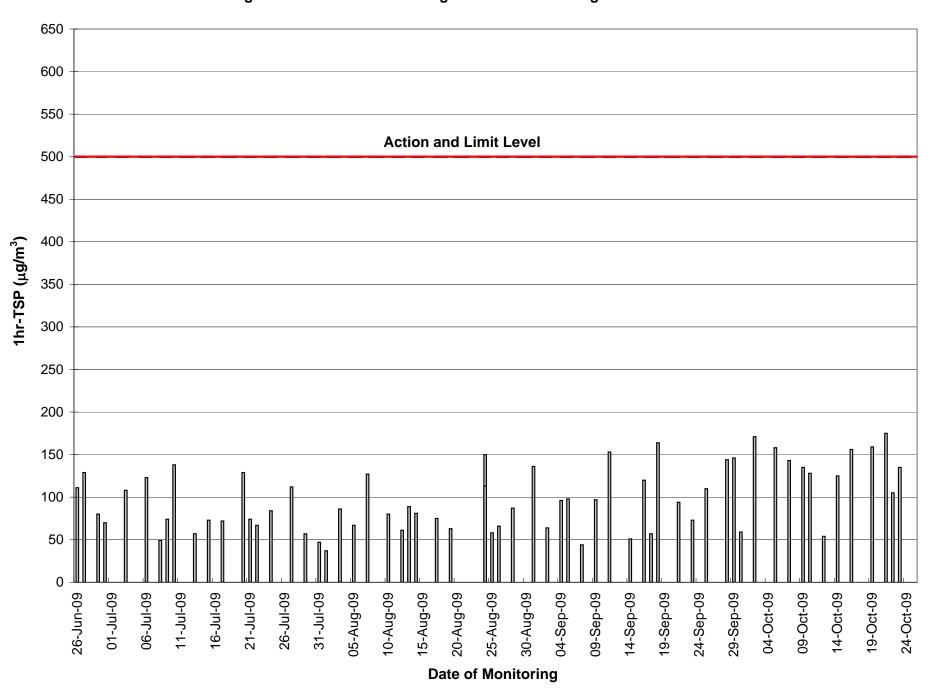
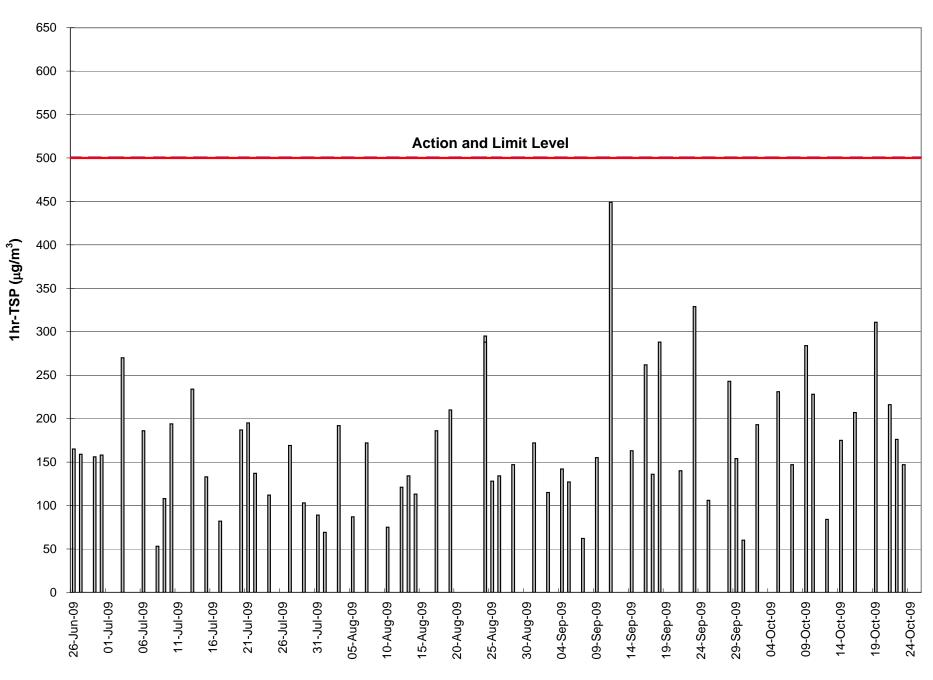


Figure C.3 1-hr TSP monitoring results of Monitoring Station AM3A



Annex D2 Air Quality Monitoring Data (24-hr TSP)

24-hr TSP Monitoring Results at Station AM1

	Monitori	ng Period		Filter V	Veight	Flow	Rate	Elaps	e Time	Sampling	Concentration	M	Particulate	Average	Total
Fro	m	To	0	(g)	(m³/	min)	(ho	our)	111116	(µg/m³)	Weather Condition	weight	flow	volume
Date	Time	Date	Time	Initial	Final	Initial	Final	Initial	Final	(hours)	(11,64)		(g)	(m³/min)	(m³)
29-Sep-09	10:40	30-Sep-09	10:40	2.8058	2.8694	0.9	0.9	13543.59	13567.59	24	47	rainy	0.0636	0.9	1363
5-Oct-09	12:25	6-Oct-09	12:25	2.8023	2.8369	0.8	0.8	13570.59	13594.59	24	30	sunny	0.0346	0.8	1168
10-Oct-09	11:35	11-Oct-09	11:35	2.8645	2.9354	0.8	0.8	13597.59	13621.59	24	61	sunny	0.0709	0.8	1168
16-Oct-09	12:30	17-Oct-09	12:29	2.8493	2.8925	0.8	0.8	13624.61	13648.60	24	37	sunny	0.0432	0.8	1167
22-Oct-09	12:00	23-Oct-09	12:00	2.8613	2.9740	0.9	0.9	13651.60	13675.60	24	89	sunny	0.1127	0.9	1265
		1-Jan-00	0:00										0.0000		

24-hr TSP Monitoring Results at Station AM2

	Monitori	ng Period		Filter V	Veight	Flow	Rate	Elaps	e Time	Sampling	Concentration	M/	Particulate	Average	Total
Fro	m	To	0	(g	(g)		min)	(h	our)	Time	(µg/m³)	Weather Condition	weight	flow	volume
Date	Time	Date	Time	Initial	Final	Initial	Final	Initial	Final	(hours)	(μg/111)	Condition	(g)	(m³/min)	(m³)
29-Sep-09	10:30	30-Sep-09	10:29	2.8095	2.8897	1.0	1.0	13353.06	13377.05	24	53	rainy	0.0802	1.0	1504
5-Oct-09	12:05	6-Oct-09	12:05	2.7982	2.8318	1.1	1.0	13380.05	13404.05	24	23	sunny	0.0336	1.0	1462
10-Oct-09	11:46	11-Oct-09	11:46	2.8752	2.9776	1.0	1.0	13407.05	13431.05	24	70	sunny	0.1024	1.0	1462
16-Oct-09	12:00	17-Oct-09	12:00	2.8301	2.9452	1.1	1.1	13434.05	13458.05	24	74	sunny	0.1151	1.1	1547
22-Oct-09	11:45	23-Oct-09	11:45	2.8221	3.0120	1.0	1.0	13461.05	13485.05	24	130	sunny	0.1899	1.0	1462
		1-Jan-00	0:00										0.0000		

24-hr TSP Monitoring Results at Station AM3A

	Monitori	ng Period		Filter V	•	Flow	Rate		e Time	Sampling	Concentration	Weather	Particulate	Average	Total
Fro	m	To)	(g)	(m ³ /	min)	(h	our)	Time	(µg/m³)	Condition	weight	flow	volume
Date	Time	Date	Time	Initial	Final	Initial	Final	Initial	Final	(hours)	(μg/111)	Condition	(g)	(m³/min)	(m ³)
29-Sep-09	10:50	30-Sep-09	10:50	2.8481	2.9987	1.2	1.2	15679.26	15703.26	24	85	rainy	0.1506	1.2	1763
5-Oct-09	12:00	6-Oct-09	12:00	2.8339	3.0165	1.2	1.2	15706.26	15730.26	24	106	sunny	0.1826	1.2	1716
10-Oct-09	11:57	11-Oct-09	11:57	2.8461	3.0314	1.2	1.2	15733.26	15757.26	24	105	sunny	0.1853	1.2	1763
16-Oct-09	12:10	17-Oct-09	12:10	2.8474	3.0151	1.3	1.3	15760.26	15784.26	24	90	sunny	0.1677	1.3	1856
22-Oct-09	12:15	23-Oct-09	12:15	2.8577	3.1230	1.2	1.2	15787.26	15811.26	24	151	sunny	0.2653	1.2	1763
		1-Jan-00	0:00										0.0000		

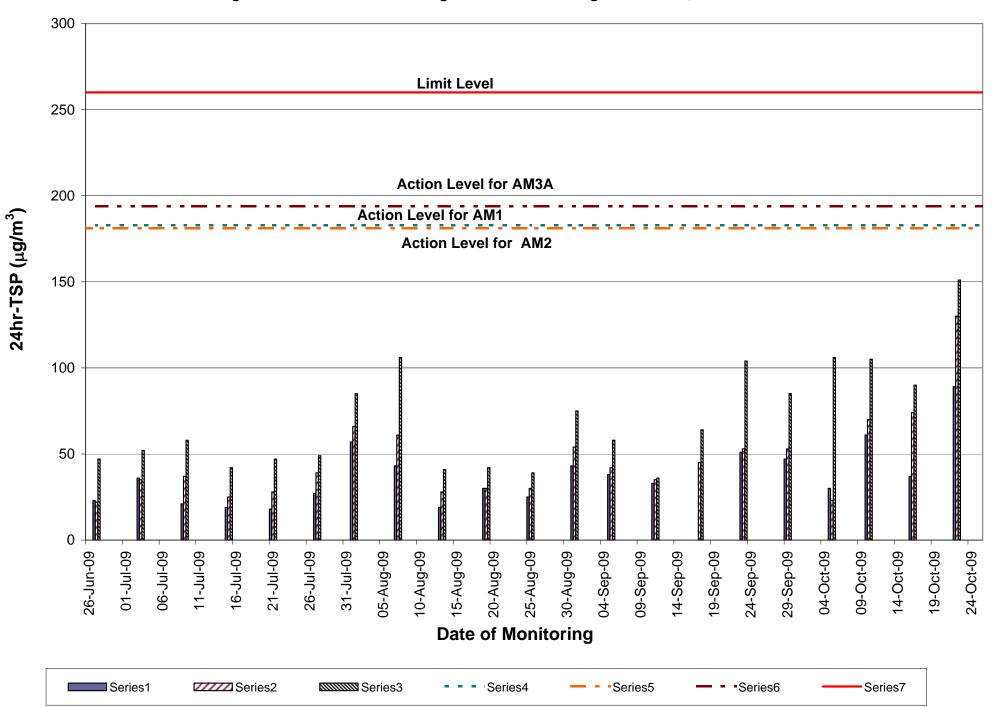
Remarks: 1. Bold value indicated an Action Level exceedance

2. Bold & Italic value indicated an Limit Level exceedance

3. x - denotes no measurement due to power supply failure

4. * - not 24 hrs due to power supply failure

Figure C.4 24-hr TSP monitoring results of Monitoring Station AM1, AM2 & AM3A





Ocean Park Redevelopment Project Contract No. Cl07 – Entry Plaza, Aqua City and Grand Aquarium Monthly EM&A Report – October 2009

Appendix D – Noise Monitoring Results

Annex F1 Noise Monitoring Data (Daytime Noise)

Daytime Noise Monitoring Results at Station CN1

Date	Weather Condition	Measured Noise Level for 30 mins., dB(A)				Baseline Noise	Limit Level,	Exceedance
		Time	Leq	L10	L90	Level, dB(A)	dB(A)	(Y/N)
28-Sep-09	Cloudy	13:10	62.9	68.2	60.2	60.2	70	N
5-Oct-09	Sunny	16:05	64.7	67.9	61.3	60.2	70	N
12-Oct-09	Cloudy	13:05	64.9	71.2	61.3	60.2	70	N
19-Oct-09	Fine	9:15	65.9	69.0	62.2	60.2	70	N

Daytime Noise Monitoring Results at Station CN2

Date	Weather Condition	Measured Noise Level for 30 mins., dB(A)				Baseline Noise	Limit Level,	Exceedance
		Time	Leq	L10	L90	Level, dB(A)	dB(A)	(Y/N)
28-Sep-09	Cloudy	14:43	58.5	62.4	57.1	61.0	75	N
5-Oct-09	Sunny	14:00	60.3	63.9	58.8	61.0	75	N
12-Oct-09	Cloudy	14:33	60.2	65.4	58.5	61.0	75	N
19-Oct-09	Fine	10:35	63.0	66.2	59.8	61.0	75	N

Daytime Noise Monitoring Results at Station CN3

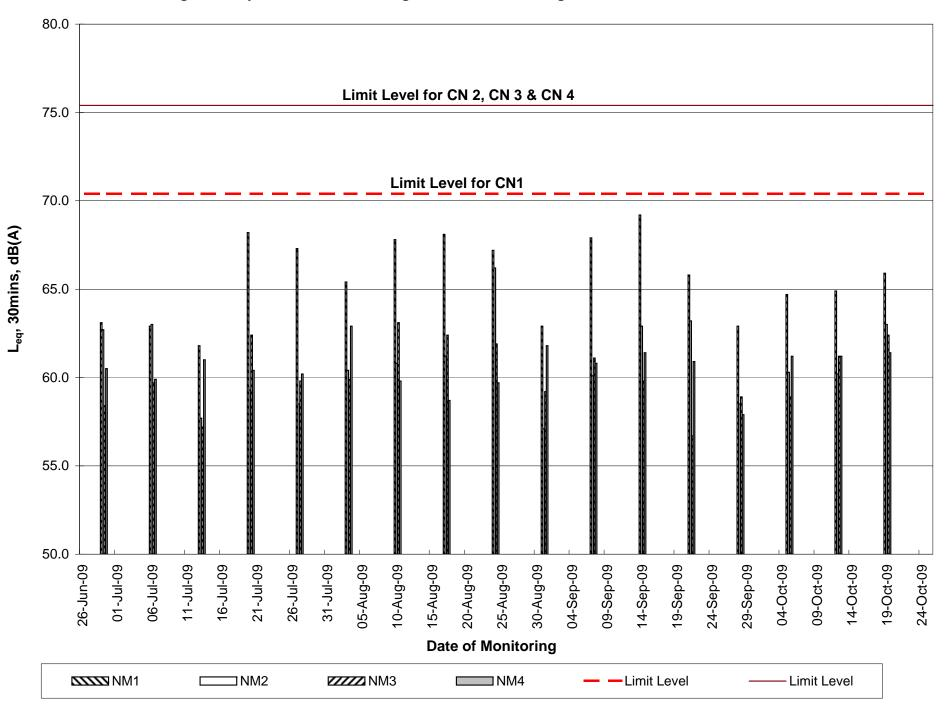
Date	Weather Condition	Measured Noise Level for 30 mins., dB(A)				Baseline Noise	Limit Level,	Exceedance
		Time	Leq	L10	L90	Level, dB(A)	dB(A)	(Y/N)
28-Sep-09	Cloudy	15:29	58.9	63.8	57.8	56.3	75	N
5-Oct-09	Sunny	14:40	58.9	62.7	56.4	56.3	75	N
12-Oct-09	Cloudy	15:18	61.2	65.9	59.2	56.3	75	N
19-Oct-09	Fine	11:15	62.4	65.6	59.3	56.3	75	N

Daytime Noise Monitoring Results at Station CN4

Date	Weather Condition	Measured Noise Level for 30 mins., dB(A)				Baseline Noise	Limit Level,	Exceedance
		Time	Leq	L10	L90	Level, dB(A)	dB(A)	(Y/N)
28-Sep-09	Cloudy	13:38	57.9	62.8	56.1	56.9	75	N
5-Oct-09	Sunny	15:25	61.2	64.4	58.3	56.9	75	N
12-Oct-09	Cloudy	13:48	61.2	65.3	58.2	56.9	75	N
19-Oct-09	Fine	9:55	61.4	64.3	58.8	56.9	75	N

Remarks: Bold & Italic value indicated an Limit Level exceedance

Fig D.1 - Daytime Noise Monitoring Results of Monitoring Stations CN1, CN2, CN3 & CN4





Ocean Park Redevelopment Project Contract No. Cl07 – Entry Plaza, Aqua City and Grand Aquarium Monthly EM&A Report – October 2009

Appendix E – Calibration Details



Ocean Park Redevelopment Project Contract No. Cl07 – Entry Plaza, Aqua City and Grand Aquarium Monthly EM&A Report – October 2009

CALIBRATION DETAILS

Air Quality Monitoring Equipments

Monitoring Location	AM1	AM2	AM3A	
High Volume Sample/Dust Trak Serial No.	1174	1177	9998	
Sampler Identification	ET/EA/003/08	ET / EA / 003 / 07	ET/EA/003/12	
Date of Calibration	05 Sept 2009	05 Sept 2009	05 Sept 2009	
Calibration Due Date	04 Nov 2009	04 Nov 2009	04 Nov 2009	
Result	Good	Good	Good	

Noise Monitoring Equipments

Monitoring Location	CN1, CN2, CN3 & CN4
Sound Level Meter Brand Name and Model	Rion NL-31
Serial No.	00773032
Date of Calibration	26 November 2007
Calibration Due Date	25 November 2009
Result	Good



東業德勤測試顧問有限公司 ETS-TESTCONSULT LIMITED

8/F., Block B, Veristrong Industrial Centre, 34-36 Au Pui Wan Street, Fotan, Hong Kong

Tel: 2695 8318 Fax: 2695 3944 E-mail : etl@ets-testconsult.com Web site : www.ets-testconsult.com

TEST REPORT

Calibration Report of High Volume Air Sampler

Manufacturer

Graseby GMW

Date of Calibration

05 September 2009

Serial No.

1174 (ET / EA / 003 / 08)

Calibration Due Date

04 November 2009

Method

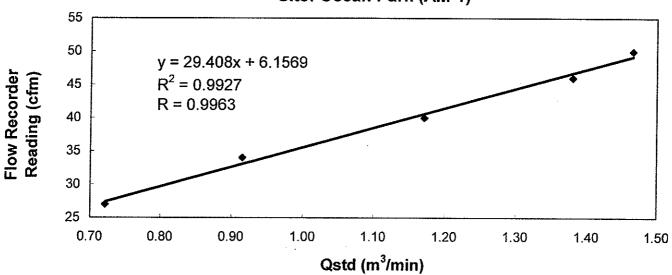
Five-point calibration by using standard calibration kit Tisch TE-5025A refer to the Operations

Manual

Results

Flow recorder reading (cfm)		50	46	40	34	27
Qstd (Actual flow rate, m³/min)		1.46	1.38	1.17	0.91	0.72
Pressure :	754 mm Hg		Temp. :	305	K	

Sampler 1174 Calibration Curve Site: Ocean Park (AM-1)



Acceptance Criteria: Correlation coefficient (r) of the calibration curve greater than 0.990 after a 5-point calibration.

The high volume sampler complies* / does-not comply* with the specified requirements and is deemed acceptable* / unacceptable* for use.

Calibrated by:

LI, Wan Lung (Technician)

Approved by :

CHOW. Hoi Tat

(Asst. Environmental Officer)



東 業 德 勤 測 試 顧 問 有 限 公 司 ETS-TESTCONSULT LIMITED

3/F., Block B, Veristrong Industrial Centre, 34-36 Au Pui Wan Street, Fotan, Hong Kong

Tel: 2695 8318 Fax: 2695 3944 E-mail : etl@ets-testconsult.com
Web site : www.ets-testconsult.com

TEST REPORT

Calibration Report of High Volume Air Sampler

Manufacturer

Graseby GMW

Date of Calibration

05 September 2009

Serial No.

1177 (ET/EA/003/07)

Calibration Due Date

04 November 2009

Method *

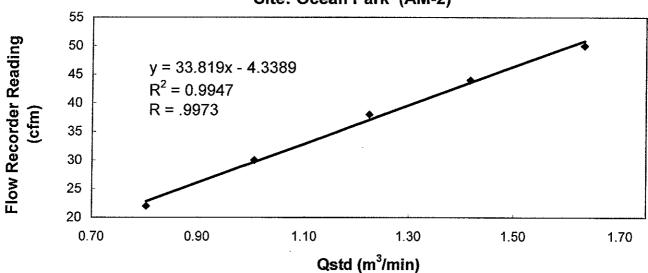
Five-point calibration by using standard calibration kit Tisch TE-5025A refer to the Operations

Manual

Results

Flow recorder reading (cfm)		50	44	38	30	22
Qstd (Actual flow rate, m³/min)		1.63	1.42	1.22	1.01	0.80
Pressure :	757 mm Hg		Temp. :	305	K	

Sampler 1177 Calibration Curve Site: Ocean Park (AM-2)



Acceptance Criteria: Correlation coefficient (r) of the calibration curve greater than 0.990 after a 5-point calibration.

The high volume sampler complies* / does not comply* with the specified requirements and is deemed acceptable*/ unacceptable* for use.

Calibrated by:

LI, Wan Lung (Technician) Approved by :

CHOW, Hoi Tat

(Asst. Environmental Officer)



東業德勤測試顧問有限公司 ETS-TESTCONSULT LIMITED

8/F., Block B, Veristrong Industrial Centre, 34-36 Au Pui Wan Street, Fotan, Hong Kong

Tel: 2695 8318 Fax: 2695 3944 E-mail

: etl@ets-testconsult.com

Web site : www.ets-testconsult.com

TEST REPORT

Calibration Report of High Volume Air Sampler

Manufacturer

Graseby GMW

Date of Calibration

05 September 2009

Serial No.

9998 (ET/EA/003/12)

Calibration Due Date

04 November 2009

Method

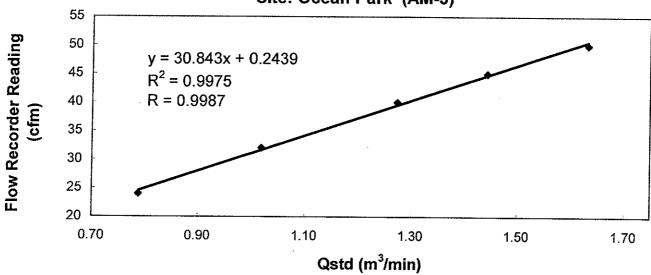
Five-point calibration by using standard calibration kit Tisch TE-5025A refer to the Operations

Manual

Results

Flow recorder reading (cfm)		50	45	40	32	24
Qstd (Actual flow rate, m³/min)		1.63	1.44	1.27	1.02	0.79
Pressure :	757 mm Hg		Temp. :	305	K	

Sampler 9998 Calibration Curve Site: Ocean Park (AM-3)



Acceptance Criteria: Correlation coefficient (r) of the calibration curve greater than 0.990 after a 5-point calibration.

The high volume sampler complies* / does not comply* with the specified requirements and is deemed acceptable* / unacceptable* for use.

Calibrated by :

LI, Wan Lung (Technician) Approved by

CHOW, Hoi Tat

(Asst. Environmental Officer)



Certificate No. 85826

Page 1 of 4 Pages

Customer: ETS-Testconsult Limited

Address: 8/F., Block B, Veristrong Industrial Centre, 34-36 Au Pui Wan St., Fotan, Hong Kong.

Order No.: Q82237

Date of receipt

21-Nov-08

Item Tested

Description: Precision Integrating Sound Level Meter (ET/EN/003/12)

Manufacturer: Rion

Model: NL-31

Serial No.

: 00773032

Test Conditions

Date of Test: 26-Nov-08

Supply Voltage : --

Ambient Temperature:

 $(23 \pm 3)^{\circ}C$

Relative Humidity: (50 ± 25) %

Test Specifications

Calibration check.

Calibration procedure:

Z01.

Test Results

All results were within the IEC 651 Type 1 & IEC 804 Type 1 specification.

The results are shown in the attached page(s).

Main Test equipment used:

Equipment No. Description

Cert. No.

Due Date

Traceable to

S017A

Multi-Function Generator

75932

6-Dec-08

SCL-HKSAR

S024

Sound Level Calibrator

82926

16-Jul-09

NIM-PRC & SCL-HKSAR

The values given in this Calibration Certificate only relate to the values measured at the time of the test and any uncertainties quoted will not include allowance for the equipment long term drift, variations with environmental changes, vibration and shock during transportation, overloading, mis-handling, or the capability of any other laboratory to repeat the measurement. Hong Kong Calibration Ltd. shall not be liable for any loss or damage resulting from the use of the equipment.

The test equipment used for calibration are traceable to International System of Units (SI). The test results apply to the above Unit-Under-Test only

Calibrated by

P F Wong

Approved by:

Dorothy Cheuk

This Certificate is issued by:

Hong Kong Calibration Ltd.

Date:

28-Nov-08

Unit 8B, 24/F., Well Fung Industrial Centre, No. 58-76, Ta Chuen Ping Street, Kwai Chung, NT, Hong Kong. Tel: 2425 8801 Fax: 2425 8646



Certificate No. 85826

Page 2 of 4 Pages

Results:

1. SPL Accuracy

U	UT Setting			a a
Level Range (dB)	Level Range (dB) Weight		Applied Value (dB)	UUT Reading (dB)
20 - 100	L_{A}	Fast	94.03	94.0
	4. 9	Slow	es W	94.0
	$L_{\rm C}$	Fast		94.0
_ 8	Lp	Fast		94.0
30 – 120	L_{A}	Fast	94.03	93.9
		Slow		93.9
	$L_{\rm C}$	Fast		93.9
	Lp	Fast		93.9
30 – 120	L_{A}	Fast	113.97	113.7
	v	Slow		113.7
	$L_{\rm C}$	Fast		113.7
	Lp	Fast		113.7

IEC Type 1 Spec. : \pm 0.7 dB Uncertainty : \pm 0.1 dB

2. Level Stability: 0.0 dB

IEC 651 Type 1 Spec. : ± 0.3 dB

Uncertainty: ± 0.01 dB



Certificate No. 85826

Page 3 of 4 Pages

3. Linearity

3.1 Level Linearity

5.1 Bever Emieuro								
UUT Range	Applied	UUT Reading	Variation	IEC 651 Type 1 Spec.				
(dB)	Value (dB)	(dB)	(dB)	(Primary Indicator Range)				
130	114.0	114.0	- 0.1	± 0.7 dB				
130	104.0	103.9	0.0					
120	94.0	93.9 (Ref.)						
110	84.0	84.0	- 0.1					
100	74.0	74.1	- 0.2					
90	64.0	64.1	- 0.2					
80	54.0	54.2	- 0.3					

Uncertainty: ± 0.1 dB

3.2 Differential level linearity

UUT Range	Applied	UUT Reading		
(dB)	Value (dB)	(dB)	Variation (dB)	IEC 651 Type 1 Spec.
120	84.0	83.9	0.0	$\pm 0.4 \text{ dB}$
	94.0	93.9 (Ref.)		
	95.0	94.9	0.0	± 0.2 dB
	104.0	103.8	+ 0.1	± 0.3 dB
	105.0	104.8	+ 0.1	± 1.0 dB

Uncertainty: ± 0.1 dB

4. Frequency Weighting

A weighting

A weigning				
Frequency	Attenuation (dB)	IEC 651 Type 1 Spec.		
31.5 Hz	- 40.2	- 39.4 dB, ± 1.5 dB		
63 Hz	- 26.8	- 26.2 dB, ± 1.5 dB		
125 Hz	- 16.7	- 16.1 dB, ± 1 dB		
250 Hz	- 9.2	- 8.6 dB, ± 1 dB		
500 Hz	- 3.5	- 3.2 dB, ± 1 dB		
1 kHz	0.0 (Ref.)	$0 \text{ dB}, \pm 1 \text{ dB}$		
2 kHz	+ 1.5	+ 1.2 dB, \pm 1 dB		
4 kHz	+ 1.4	+ 1.0 dB ,± 1 dB		
8 kHz	- 0.7	- 1.1 dB, + 1.5 dB \sim - 3 dB		
16 kHz	- 6.3	- 6.6 dB, + 3 dB \sim - ∞		

Uncertainty: $\pm 0.1 \text{ dB}$



Certificate No. 85826

Page 4 of 4 Pages

4. Time Averaging

Applied Burst duty Factor	Applied Leq Value (dB)	UUT Reading (dB)	IEC 804 Type 1 Spec.
continuous	40.0	40.0	
1/10	40.0	40.1	± 0.5 dB
$1/10^{2}$	40.0	40.2	
$1/10^3$	40.0	40.4	± 1.0 dB
$1/10^4$	40.0	40.5	

Uncertainty: ± 0.1 dB

Remark: 1. UUT: Unit-Under-Test

2. The uncertainty claimed is for a confidence probability of not less than 95%.

3. Atmospheric Pressure: 1 010 hPa.

----- END -----



Ocean Park Redevelopment Project Contract No. Cl07 – Entry Plaza, Aqua City and Grand Aquarium Monthly EM&A Report – October 2009

Appendix F – Environmental Mitigation Implementation Schedule



Environmental Mitigation Implementation Schedule - Air Emission

Н							
ID	Environmental Aspect (not required for actions specifically recommended in Environmental Impact lo Assessment)	Specifically Recommeded in Environmental Impact Assessment?	Actions Required These actions can be amended if necessary to suit particular needs unless they are in response to a specified legal requirements	Action party(s)	Additional Control/monitoring and measurement procedures/ methods (if necessary)	Scheduled months	Status
		yes	Use of regular watering, with complete coverage, to reduce dust emissions from exposed site surfaces and unpaved roads, particularly during dry weather.	Superintendent/ Supervisor/Foremen	Weekly Environmental Inspection Checklist	08/08 - 11/10	OK
-		yes	Side enclosure and covering of any aggregate or dusty material storage piles to reduce emissions. Where this is not practicable owing to frequent usage, watering shall be applied to aggregate fines.	Superintendent/ Supervisor/Foremen	Weekly Environmental Inspection Checklist	08/08 - 11/10	OK
,		yes	Use of frequent watering for particularly dusty construction areas, temporary stockpiles and areas close to ASRs.	Superintendent/ Supervisor/Foremen	Weekly Environmental Inspection Checklist	08/08 - 11/10	OK
		yes	Open stockpiles shall be avoided or covered. Where possible, prevent placing dusty material storage piles near ASRs.	Superintendent/ Supervisor/Foremen Subcontractor	Weekly Environmental Inspection Checklist	08/08 - 11/10	OK
		yes	Restricting heights from which materials are dropped, as far as practicable to minimise the fugitive dust arising from unloading/loading.	Superintendent/ Supervisor/Foremen Subcontractor		08/08 - 11/10	OK
(yes	Tarpaulin covering of all dusty vehicle loads transported to, from and between site locations.	Superintendent/ Supervisor/Foremen Subcontractor	Weekly Environmental Inspection Checklist	08/08 - 11/10	OK
		yes	Use of vehicle wheel and body washing facilities at the exit points of the site.	Superintendent/ Supervisor/Foremen Project Environmental Co-ordinator Subcontractor	Weekly Environmental Inspection Checklist	08/08 - 11/10	OK
8		yes	Imposition of speed controls for vehicles on unpaved site roads. Ten kilometers per hour is the recommended limit.	Superintendent/ Supervisor/Foremen Project Environmental Co-ordinator		08/08 - 11/10	OK



Environmental Mitigation Implementation Schedule - Air Emission

ID No	Environmental Aspect (not required for actions specifically recommended in Environmental Impact Assessment)	Specifically Recommeded in Environmental Impact Assessment?	Actions Required These actions can be amended if necessary to suit particular needs unless they are in response to a specified legal requirements	Action party(s)	Additional Control/monitoring and measurement procedures/ methods (if necessary)	Scheduled months	Status
9		yes	Dusty activities should be re-scheduled if high-wind conditions are encountered.	Superintendent/ Supervisor/Foremen Project Environmental Co-ordinator		08/08 - 11/10	OK
10		yes		Superintendent/ Supervisor/Foremen Project Environmental Co-ordinator		08/08 - 11/10	OK
11		yes	Implementation of an environmental monitoring and auditing program to monitor the construction process in order to enforce controls and modify method of work if dusty conditions arise.	Project Environmental Co-ordinator		08/08 - 11/10	N.A.
12		yes	The works areas shall be fenced off with hoarding. The height of hoarding should not be less than 2.4 m from ground level	Superintendent/ Supervisor/Foremen	Weekly Environmental Inspection Checklist	08/08 - 11/10	OK



Environmental Mitigation Implementation Schedule - Noise

	T		T		1		
ID N	Environmental Aspect (not required for actions specifically recommended in Environmental Impact Assessment)	Specifically Recommeded in Environmental Impact Assessment?	Actions Required These actions can be amended if necessary to suit particular needs unless they are in response to a specified legal requirements	Action party(s)	Additional Control/monitoring and measurement procedures/ methods (if necessary)	Scheduled months	Status
1		yes	Only well-maintained plant should be operated on-site and plant should be serviced regularly during the construction program	Superintendent/ Supervisor/Foremen Project Environmental Coordinator Subcontractor	Weekly Environmental Inspection Checklist	08/08-11/10	OK
2		yes	properly maintained during the construction program Su		Weekly Environmental Inspection Checklist	08/08-11/10	N.A.
3		yes	Mobile plant, if any, should be sited as far from NSRs as possible	Superintendent/ Supervisor/Foremen Subcontractor	Weekly Environmental Inspection Checklist	08/08-11/10	OK
4		yes	Machines and plant (such as trucks) that may be in intermittent use should be shut down between work periods or should be throttled down to a minimum	Superintendent/ Supervisor/Foremen Subcontractor	Weekly Environmental Inspection Checklist	08/08-11/10	OK
5		yes	Plant known to emit noise strongly in one direction should, wherever possible, be orientated so that the noise is directed away from the nearby NSRs	Superintendent/ Supervisor/Foremen Subcontractor	Weekly Environmental Inspection Checklist	08/08-11/10	OK
6		yes	Quiet Plant considered for at Entry Plaza construction for Site Clearance, Demolition, Realignment of Ocean Park Road, Drainage Diversion, Sewerage Diversion, Site Formation & Excavation, Piling Works and Superstructure Construction where calculated noise levels exceed limits	Superintendent/ Supervisor/Foremen Subcontractor	Weekly Environmental Inspection Checklist	08/08-11/10	OK
7		yes	Quiet Plant considered for Aqua City construction during - Site Clearance, Demolition, Slopeworks, Site Formation & Excavation, Piling Works and Superstructure Construction where calculated noise levels exceed limits	Superintendent/ Supervisor/Foremen Subcontractor	Weekly Environmental Inspection Checklist	08/08-11/10	OK
8		yes	Moveable noise barriers considered for at Entry Plaza construction for Site Clearance, Demolition, Realignment of Ocean Park Road, Drainage Diversion, Sewerage Diversion, Site Formation & Excavation, Piling Works and Superstructure Construction where calculated noise levels exceed limits	Superintendent/ Supervisor/Foremen Subcontractor	Weekly Environmental Inspection Checklist	08/08-11/10	N.A.
9		yes	Moveable barriers considered for Aqua City construction during - Site Clearance, Demolition, Slopeworks, Site Formation & Excavation, Piling Works and Superstructure Construction where calculated noise levels exceed limits	Superintendent/ Supervisor/Foremen Subcontractor	Weekly Environmental Inspection Checklist	08/08-11/10	N.A.



Environmental Mitigation Implementation Schedule - Water

_		ı	T			1	
ID No	Environmental Aspect (not required for actions specifically recommended in Environmental Impact Assessment)	Specifically Recommeded in Environmental Impact Assessment?	Actions Required These actions can be amended if necessary to suit particular needs unless they are in response to a specified legal requirements	Action party(s)	Additional Control/monitoring and measurement procedures/ methods (if necessary)	Scheduled months	Status
1		Yes	Before commencing any site formation work, all sewer and drainage connections should be sealed to prevent debris, soil, sand etc. from entering public sewers/drains.	Superintendent/ Supervisor/Foremen Subcontractor	Weekly Environmental Inspection Checklist	08/08 to 09/08	OK
2		Yes	Temporary ditches should be provided to facilitate run-off discharge into appropriate watercourses, via appropriately sized/ designed silt retention pond or similar structure. No site run-off should enter artificial ponds. Cut-off ditches should be provided for all major site clearance/ excavation works where soils would be exposed so that instances of uncontrolled run-off from exposed areas would be minimized. As well as channels, earth/ concrete bunds and/ or sand bags, as appropriate, should be deployed to direct surface run-off towards channels. Catchpits and perimeter channels should be constructed in advance of relevant site formation works.	Superintendent/ Supervisor/Foremen Subcontractor	Weekly Environmental Inspection Checklist	08/08 to 11/10	OK
3		Yes	Boundaries of earthworks should be marked and surrounded by dykes or embankments for flood protection, as necessary.	Superintendent/ Supervisor/Foremen land surveyor		08/08 to 11/10	OK
4		Yes	Sand/silt removal facilities such as sand/silt traps and sediment basins should be provided to remove sand/silt particles from runoff to meet the requirements of the Technical Memorandum standard under the Water Pollution Control Ordinance. The design of silt removal facilities should be based on the guidelines provided in ProPECC PN 1/94. All drainage facilities and erosion and sediment control structures should be inspected monthly and maintained to ensure proper and efficient operation at all times and particularly during rainstorms.	Superintendent/ Supervisor/Foremen project environmental co-ordinator	Weekly Environmental Inspection Checklist	08/08 to 11/10	OK
5		Yes	Silt removal facilities, channels and manholes should be maintained and the deposited silt and grit should be regularly removed, at the onset of and after each rainstorm to ensure that these facilities are functioning properly at all times.	Superintendent/ Supervisor/Foremen Subcontractor	Weekly Environmental Inspection Checklist	08/08 to 11/10	OK
6		Yes	Exposed soil surfaces should be covered,	Superintendent/ Supervisor/Foremen Subcontractor	Weekly Environmental Inspection Checklist	08/08 to 11/10	OK
7		Yes	Water pumped out from foundation excavations should be discharged into silt removal facilities.	Superintendent/ Supervisor/Foremen Subcontractor	Weekly Environmental Inspection Checklist	08/08 to 11/10	OK



Environmental Mitigation Implementation Schedule - Water

ID No	Environmental Aspect (not required for actions specifically recommended in Environmental Impact Assessment)	Specifically Recommeded in Environmental Impact Assessment? Yes		Action party(s) Superintendent/	Additional Control/monitoring and measurement procedures/ methods (if necessary)	Scheduled months 08/08 to 11/10	Status N.A.
			slope/soil surfaces should be covered by a tarpaulin or other means, as far as practicable, and temporary access roads should be protected by crushed stone or gravel, as excavation proceeds. Interceptiong channels should be provided (e.g. along the crest/ edge of the excavation) to prevent storm runoff from washing across exposed soil surfaces. Arrangements should always be inplace to ensure that adequate surface protection measures can be safely carried out well before the arrival of a rainstorm. Other measures that need to be implemented before, during and after rainstorms are summarized in ProPECC PN 1/94.	Supervisor/Foremen project environmental co-ordiantor Subcontractor	Environmental Inspection Checklist		
9		Yes	Exposed soil areas should be minimized to reduce potential for increased siltation and contamination of runoff.	Superintendent/ Supervisor/Foremen Subcontractor	Weekly Environmental Inspection Checklist	08/08 to 11/10	OK
10		Yes	Earthwork final surfaces should be well compacted and subsequent permanent work or surface protection should be immediately performed. Appropriate intercepting channels should be provided where necessary. Rainwater pumped out from trenches or excavations should be directed to silt removal facilities before discharge.	Superintendent/ Supervisor/Foremen Subcontractor	Weekly Environmental Inspection Checklist	08/08 to 11/10	OK
11		Yes	Open stockpiles of construction materials or construction wastes on-site of more than 50m³ should be covered with tarpaulin or similar fabric during rainstorms	Superintendent/ Supervisor/Foremen Subcontractor		08/08 to 11/10	OK
12		Yes	Debris and refuse generated on-site should be collected, handled and disposed of properly to avoid entering any nearby water bodies and public drainage system. Stockpiles of cement and other construction materials should be kept covered when not being used.	Superintendent/ Supervisor/Foremen Subcontractor	Weekly Environmental Inspection Checklist	08/08 to 11/10	OK
13		Yes	Temporary sanitary facilities, such as portable chemical toilets, should be employed on-site where necessary to handle sewage from the workforce. A licensed contractor would be responsible for appropriate disposal of waste matter and maintenance of these facilities.	Superintendent/ Supervisor/Foremen project environmental co-ordinator Subcontractor	Weekly Environmental Inspection Checklist	08/08 to 11/10	OK



Environmental Mitigation Implementation Schedule - Ecological Resources

	1	1	T	<u> </u>		1	
ID No	Environmental Aspect (not required for actions specifically recommended in Environmental Impact Assessment)	Specifically Recommeded in Environmental Impact Assessment?	Actions Required These actions can be amended if necessary to suit particular needs unless they are in	Action party(s)	Additional Control/monitoring and measurement procedures/ methods (if necessary)	Scheduled months	Status
1		Yes	All excavation works carried out close to water bodies shall be carefully controlled to avoid runoff entering watercourses, especially during periods of heavy rain.	Superintendent/ Supervisor/Foremen Subcontractor	Weekly Environmental Inspection Checklist	08/08-11/10	N.A.
2		Yes	Site runoff shall be directed towards regularly cleaned and maintained silt traps and where appropriate, oil/grease separators to minimise risk of sedimentation and pollution.	Superintendent/ Supervisor/Foremen Subcontractor	Weekly Environmental Inspection Checklist	08/08-11/10	OK
3		Yes	Suitable size / capacity silt traps and oil/grease interceptors shall be used.	Superintendent/ Supervisor/Foremen Subcontractor	Weekly Environmental Inspection Checklist	08/08-11/10	N.A.
4		Yes	Coral monitoring shall be implemented (by others)	Project Environmental Coordinator		08/08-11/10	N.A.
5		Yes	Noise mitigation measures including the use of quiet excavation methods, quiet construction plant and temporary noise barriers shall be implemented to minimise disturbance to habitats adjacent to the works areas	Superintendent/ Supervisor/Foremen Project Environmental Coordinator/ Engineer Subcontractor	Weekly Environmental Inspection Checklist	08/08-11/10	OK
6		Yes	Vegetation survey and subsequent transplantation of locally uncommon or restricted species (i.e. Long Tentacle Orchid, Sword-leaved Orchid, Greenflowered Rattlesnake-Plantain, Cycad-fern Balloon Flower and Chinese Lily) shall be carried out to determine the feasibility and suitability of individual plants for transplantation to protect plant species of conservation interest	Project Environmental Coordinator/ Engineer		08/08-11/10	OK
7		Yes	Receptor sites shall be identified.	Superintendent/ Supervisor/Foremen Project Environmental Coordinator		08/08-11/10	OK
8		Yes	Transplantation shall be supervised by a suitably qualified botanist/ horticulturist to protect plant species of conservation interest	Project Environmental Coordinator		08/08-11/10	OK
9		Yes	A detailed transplantation methodology shall be formulated during the detailed design stage based on the information collected during the detailed vegetation survey to protect plant species of conservation interest				N.A.



Environmental Mitigation Implementation Schedule - Ecological Resources

ID Ma	Environmental Aspect (not required for actions specifically recommended in Environmental Impact	Specifically Recommeded in Environmental	Actions Required These actions can be amended if necessary to suit particular needs unless they are in	A-41-1 4-(-)	Additional Control/monitoring and measurement procedures/ methods	Scheduled	Chahara
ID No	Assessment)	Assessment? Yes	response to a specified legal requirements Equipment or stockpile shall only be in designated works areas wherever practicable.	Action party(s) Superintendent/ Supervisor/Foremen	(if necessary)	months 08/08-11/10	Status OK
11		Yes	Access routes shall be selected as far as practicable on existing disturbed land.	Superintendent/ Supervisor/Foremen Project Environmental Coordinator Subcontractor		08/08-11/10	N.A.
12		Yes	Construction activities shall be restricted to designated works areas.	Superintendent/ Supervisor/Foremen	Weekly Environmental Inspection Checklist	08/08-11/10	OK
13		Yes	The works areas shall be reinstated immediately after completion of works.	Superintendent/ Supervisor/Foremen Subcontractor		08/08-11/10	OK
14		Yes	Waste skips shall be provided to collect general refuse and construction wastes.	Superintendent/ Supervisor/Foremen Project Environmental Coordinator	Weekly Environmental Inspection Checklist	08/08-11/10	OK
15		Yes	The wastes shall be disposed of timely and properly off-site.	Superintendent/ Supervisor/Foremen Subcontractor	Weekly Environmental Inspection Checklist	08/08-11/10	OK
16		Yes	Drainage arrangements shall include sediment traps to collect and control construction run-off	Superintendent/ Supervisor/Foremen Engineer	Weekly Environmental Inspection Checklist	08/08-11/10	OK
17		Yes	Open burning on works sites is illegal, and shall be strictly enforced.	Superintendent/ Supervisor/Foremen Subcontractor	Weekly Environmental Inspection Checklist	08/08-11/10	OK



Environmental Mitigation Implementation Schedule - Archaeological and Historical Resources

ID No	Environmental Aspect (not required for actions specifically recommended in Environmental Impact Assessment)	Specifically Recommeded in Environmental Impact Assessment?		Action party(s)	Additional Control/monitoring and measurement procedures/ methods (if necessary)	Scheduled months	Status
1			, , ,	Superintendent/ Supervisor/Foremen		08/08-11/10	N.A.



Environmental Mitigation Implementation Schedule - Waste Management

ID No	Environmental Aspect (not required for actions specifically recommended in Environmental Impact Assessment)	Specifically Recommeded in Environmental Impact Assessment?	Actions Required These actions can be amended if necessary to suit particular needs unless they are in	Action party(s)	Additional Control/monitoring and measurement procedures/ methods (if necessary)	Scheduled months	Status
1		Yes	Nomination of an approved person, such as a site manager, to be responsible for good site practices, arrangements for collection and effective disposal to an appropriate facility, of all wastes generated at the site (Good site practices)	Superintendent/ project environmental coordinator		08/08-11/10	OK
2		Yes	Training of site personnel in proper waste management and chemical handling procedures	project environmental coordinator		08/08-11/10	OK
3		Yes	Provision of sufficient waste disposal points and regular collection of waste	Site supervisor	Weekly Environmental Inspection Checklist	08/08-11/10	OK
4		Yes	Appropriate measures to minimise windblown litter and dust during transportation of waste by either covering trucks or by transporting wastes in enclosed containers	Superintendent/ Supervisor/Foremen Subcontractor	Weekly Environmental Inspection Checklist	08/08-11/10	OK
5		Yes	Regular cleaning and maintenance programme for drainage systems, sumps and oil interceptors.	project environmental coordinator	EMP	08/08-11/10	OK
6		Yes	Waste reduction measures: Sort C&D waste from demolition and decommissioning of the existing facilities to recover recyclable portions such as metals	Superintendent/ Supervisor/Foremen project environmental coordinator Subcontractor	Weekly Environmental Inspection Checklist	08/08-11/10	OK
7		Yes	Segregation and storage of different types of waste in different containers, skips or stockpiles to enhance reuse or recycling of materials and their proper disposal	Supervisor/Foremen Subcontractor	Weekly Environmental Inspection Checklist	08/08-11/10	OK
8		Yes	Encourage collection of aluminium cans by providing separate labelled bins to enable this waste to be segregated from other general refuse generated by the work force	Superintendent/ Supervisor/Foremen project environmental coordinator Subcontractor		08/08-11/10	OK
9		Yes	Proper storage and site practices to minimise the potential for damage or contamination of construction materials	Superintendent/ Supervisor/Foremen Subcontractor	Weekly Environmental Inspection Checklist	08/08-11/10	OK
10		Yes	Plan and stock construction materials carefully to minimise amount of waste generated and avoid unnecessary generation of waste.	Superintendent/ Supervisor/Foremen Subcontractor		08/08-11/10	OK



Environmental Mitigation Implementation Schedule - Waste Management

ID No	Environmental Aspect (not required for actions specifically recommended in Environmental Impact Assessment)	Specifically Recommeded in Environmental Impact Assessment?		Action party(s)	Additional Control/monitoring and measurement procedures/ methods (if necessary)	Scheduled months	Status
11		Yes	General refuse should be stored in enclosed bins or compaction units separate from C&D material. A reputable waste collector should be employed by the contractor to remove general refuse from the site, separately from C&D material. Preferably an enclosed and covered area should be provided to reduce the occurrence of 'wind blown' light material	Superintendent/ Supervisor/Foremen project environmental coordinator Subcontractor		08/08-11/10	OK
12		Yes	In order to minimise impacts resulting from collection and transportation of C&D material for off-site disposal, the excavated materials arising from site formation should be reused on-site as backfilling material and for landscaping works as far as practicable. In addition, volcanic rock generated from the tunnelling works should be subject to beneficial re-use. Other mitigation requirements are listed below: - A Waste Management Plan should be prepared - A recording system for the amount of wastes generated, recycled and disposed (including the disposal sites) should be used - In order to monitor the disposal of C&D and solid wastes at public filling facilities and landfills, and to control fly-tipping, trip ticket systems will be adopted.	Engineer project environmental coordinator	Weekly Environmental Inspection Checklist	08/08-11/10	OK
13		Yes	Chemical waste: Contractor would be required to register with the EPD as a chemical waste producer and to follow the guidelines stated in the Code of Practice on the Packaging, Labelling and Storage of Chemical Wastes.	project environmental coordinator	Weekly Environmental Inspection Checklist	08/08-11/10	OK
14		Yes	Chemical waste: Good quality containers compatible with the chemical wastes should be used, and incompatible chemicals should be stored separately. Appropriate labels should be securely attached on each chemical waste container indicating the corresponding chemical characteristics of the waste, such as explosive, flammable, oxidizing, irritant, toxic, harmful, corrosive, etc.	Superintendent/ Supervisor/Foremen Subcontractor	Weekly Environmental Inspection Checklist	08/08-11/10	OK
15		Yes	Chemical waste:The Contractor shall use a licensed collector to transport and dispose of the chemical wastes, either to the approved Chemical Waste Treatment Centre, or another licensed facility, in accordance with the Waste Disposal (Chemical Waste) (General) Regulation	Superintendent/ Supervisor/Foremen		08/08-11/10	OK



Ocean Park Redevelopment Project Contract No. Cl07 – Entry Plaza, Aqua City and Grand Aquarium Monthly EM&A Report – October 2009

Appendix G – Event and Action Plans



Ocean Park Redevelopment Project Contract No. Cl07 – Entry Plaza, Aqua City and Grand Aquarium Monthly EM&A Report – October 2009

Event/Action Plan for Air Quality Monitoring

Event		Action		
Action Level	CET	Contractor	PMR	IEC
Exceedance for one sample	 Identify source. Notify IEC, PMR and Contractor. Conduct additional monitoring to investigate the causes. Report the investigation results and if exceedance is due to contractor's construction works to the IEC, PMR and Contractor. Increase monitoring frequency to once per 2 days for 24-hour TSP and daily for 1-hour TSP until exceedance stops if exceedances are considered related to contractor's construction works and report the results to IEC, PMR and Contractor. 	 Take immediate action to avoid further exceedance and rectify any unacceptable practice. Submit air mitigation proposal to IEC and PMR for agreement if CET indicated that exceedance is related to the construction works. Implement agreed proposal within a time scale agreed with PMR and IEC. 	 Confirm receipt of notification of failure in writing. Notify Contractor. Require Contractor to submit air mitigation proposal. Ensure remedial measures are properly implemented. 	 Review monitoring data and investigation report submitted by CET. Review Contractor's air mitigation proposal and advise the PMR accordingly. Supervise and confirm in writing the implementation of remedial measures.
Exceedance for two or more consecutive samples	 Identify source. Notify EPD, IEC, PMR and Contractor. Conduct additional monitoring to investigate the causes. Report the investigation results and if exceedances are due to contractor's construction works to EPD, IEC, PMR and Contractor within 3 working days after additional monitoring. Increase monitoring frequency to daily for 24-hour TSP and 1-hour TSP if exceedances are considered related to contractor's construction works until exceedance stops, and report the results to EPD, IEC, PMR and Contractor. If exceedances continue after 1-week monitoring events, request PMR to arrange meeting with PMR, IEC and contractor to discuss remedial actions. 	 Take immediate action to avoid further exceedance and rectify any unacceptable practice. In consultation with the IEC, submit air mitigation proposal to IEC and PMR for agreement within 3 working days of notification if ET indicated that exceedances are related to construction works. Implement agreed proposal within a time scale agreed with PMR and IEC. Amend working methods if appropriate. 	 Confirm receipt of notification of failure in writing. Notify Contractor. Require Contractor to submit air mitigation proposal. Ensure remedial measures are properly implemented. 	 Review monitoring data and investigation report submitted by CET. Discuss amongst PMR, CET and Contractor in order to formulate air mitigation proposal. Review Contractor's air mitigation proposal and advise the PMR accordingly. Supervise and confirm in writing the implementation of remedial measures.



Ocean Park Redevelopment Project Contract No. Cl07 – Entry Plaza, Aqua City and Grand Aquarium Monthly EM&A Report – October 2009

Event/Action Plan for Air Quality Monitoring

Event		Action										
Limit Level	CET	Contractor	PMR	IEC								
Exceedance for one sample	 Identify source. Notify EPD, IEC, PMR and Contractor. Conduct additional monitoring to investigate the causes. Report the investigation results and if exceedances are due to contractor's construction works to EPD, IEC, PMR and Contractor within 3 working days after additional monitoring. Increase monitoring frequency to daily if exceedances are considered related to contractor's construction works until exceedance stops, and report the results to EPD, IEC, PMR and Contractor. 	1. Take immediate action to avoid further exceedance and rectify any unacceptable practice 2. In consultation with the IEC, submit air mitigation proposal to IEC and PMR for agreement within 3 working days of notification if CET indicated that exceedances are related to construction works 3. Implement agreed proposal within a time scale agreed with PMR and IEC. 4. Amend working methods if appropriate.	 Confirm receipt of notification of failure in writing. Notify Contractor. Require Contractor to submit air mitigation proposal. Ensure remedial measures are properly implemented. 	 Review monitoring data and investigation report submitted by CET. Discuss amongst PMR, CET and Contractor in order to formulate air mitigation proposal. Review Contractor's air mitigation proposal and advise the PMR accordingly. Supervise and confirm in writing the implementation of remedial measures. 								
Exceedance for two or more consecutive samples	 Identify source. Notify EPD, IEC, PMR and Contractor. Conduct additional monitoring to investigate the causes. Report the investigation results and if exceedances are due to contractor's construction works to EPD, IEC, PMR and Contractor within 3 working days after additional monitoring. Increase monitoring frequency to daily if exceedances are considered related to contractor's construction works until exceedance stops, and report the results to EPD, IEC, PMR and Contractor. If exceedances continue after 2 consecutive monitoring events, request PMR to arrange meeting with IEC and contractor to discuss remedial actions. 	 Take immediate action to avoid further exceedance and rectify any unacceptable practice. In consultation with the IEC, submit air mitigation proposal to IEC and PMR for agreement within 3 working days of notification if CET indicated that exceedances are related to construction works. Implement agreed proposal within a time scale agreed with PMR and IEC. Amend working methods and proposal if appropriate. Stop relevant portion(s) of works as required by PMR, CET and IEC. 	 Confirm receipt of notification of failure in writing. Notify Contractor. Require Contractor to submit air mitigation proposal. Ensure remedial measures are properly implemented. If exceedances continue arrange meeting with Contractor, IEC and CET and to consider what portion(s) of works should be further mitigated or have to stop. 	 Review monitoring data and investigation report submitted by CET. Discuss amongst PMR, CET and Contractor in order to formulate air mitigation proposal. Review Contractor's air mitigation proposal and advise the PMR accordingly. Supervise and confirm in writing the implementation of remedial measures. 								



Ocean Park Redevelopment Project Contract No. Cl07 – Entry Plaza, Aqua City and Grand Aquarium Monthly EM&A Report – October 2009

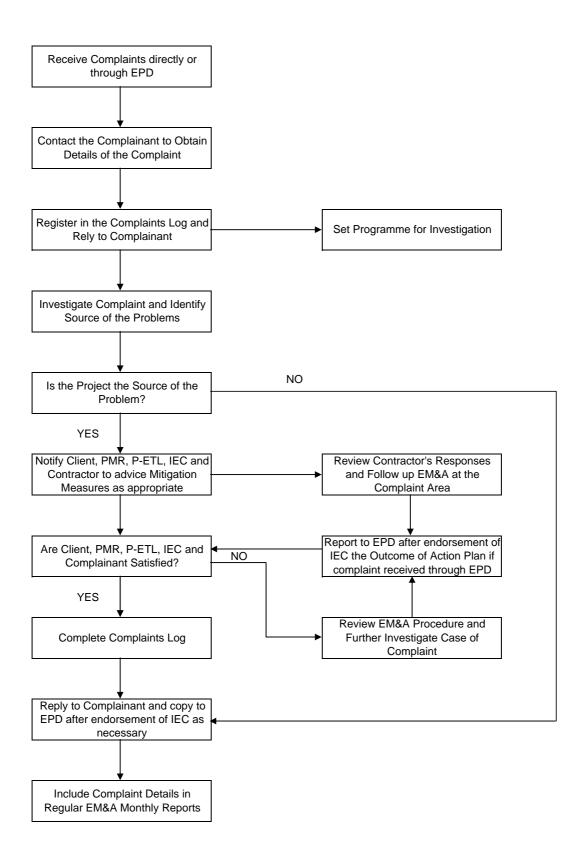
Event/Action Plan for Regular Construction Noise Monitoring

Event		Act	ion	
	CET	Contractor	PMR	IEC
Action Level Exceedance	 Identify source. Notify IEC, PMR and Contractor. Conduct additional noise monitoring to investigate the causes. Report the investigation results to the IEC, PMR and Contractor. Discuss with Contractor for their formulation of remedial measures if the exceedance is related to construction works. Conduct additional monitoring to check mitigation effectiveness. 	 Take immediate action to avoid further exceedance. Submit noise mitigation proposals to ET, PMR and IEC. Implement noise mitigation proposals. 	 Confirm receipt of notification of failure in writing. Notify Contractor. Require Contractor to propose remedial measures for the analysed noise problem. Ensure remedial measures are properly implemented. 	 Review the analysed results submitted by the CET. Review the proposed remedial measures by the Contractor and advise the PMR accordingly. Supervise and confirm in writing the implementation of remedial measures
Limit Level Exceedance	 Identify source. Notify EPD, IEC, PMR and Contractor. Conduct additional noise monitoring and analyse Contractor's working procedures to determine possible cause of exceedance. Provide interim report to EPD, IEC and PMR on the causes and proposed actions to be taken for the exceedances if exceedance is related to construction works. Assess effectiveness by additional monitoring and report to EPD, IEC, PMR and Contractor the results. If exceedance stops, cease additional monitoring. 	Take immediate action to avoid further exceedance. Submit proposals for remedial actions to CET, PMR and IEC within 3 working days of notification. Implement the agreed proposals. Resubmit proposals if problem still not under control. Stop the relevant portion of works as determined by the PMR until the exceedance is abated.	Confirm receipt of notification of failure in writing. Notify Contractor. Require Contractor to propose remedial measures for the analysed noise problem. Ensure remedial measures are properly implemented. If exceedance continues, consider what portion of the work is responsible and instruct the Contractor to stop that portion of work until the exceedance is abated.	Discuss amongst PMR, CET and Contractor on the potential remedial actions. Review Contractor's remedial actions whenever necessary to assure their effectiveness and advise the PMR accordingly. Supervise and confirm in writing the implementation of remedial measures.



Ocean Park Redevelopment Project Contract No. Cl07 – Entry Plaza, Aqua City and Grand Aquarium Monthly EM&A Report – October 2009

Appendix H – Compliant Flow Diagram and Complaint Log





Ocean Park Redevelopment Project Contract No. Cl07 – Entry Plaza, Aqua City and Grand Aquarium Monthly EM&A Report – October 2009

Complaint Record Register

	Record ID	Data Received	Type (PMR / EPD / Public / Others)	Description	Project	Justified compliant?	Status (Open / Closed)
E	EC/CI07/001	17-Jun-09	Public thru EPD	Police Training School claimed that noise nuisance from Cl07	CI07	N/A	The inspector of EPD came to the site and no significant observation was made, hence the complaint was closed.



Ocean Park Redevelopment Project Contract No. Cl07 – Entry Plaza, Aqua City and Grand Aquarium Monthly EM&A Report – October 2009

Appendix I – Tentative Work Programme

CONTRACT CI07 - Entry Plaza, Aqua City & Grand Aquarium Outline Programme Updated to: 01-Sep-2008

	Aug-08	Sep-08	Oct-08	Nov-08	Dec-08	Jan-09	Feb-09	Mar-09	Apr-09	May-09	Jun-09	Jul-09	Aug-09	Sep-09	Oct-09	Nov-09	Dec-09	Jan-10	Feb-10	Mar-10	Apr-10	May-10	Jun-10	Jul-10	Aug-10	Sep-10	Oct-10	Nov-10
ENTRY PLAZA																												
Substructure / Structure																												
Builders Works										1							_											
Building Services																												
AQUA CITY																												
Substructure / Structure										_																		
Builders Works																				•								
Building Services																												
GRAND AQUARIUM																												
Substructure / Structure																			•									
Builders Works																				-								
Building Services															_		_											
AREA DEVELOPMENT																												
Entry Plaza (Carpark / Road)																	 											ı
Aqua City (Funicular Plaza)																												
Aqua City (Carousel Plaza)																												
Aqua City (Lagoon)																												
Grand Aquarium (Transformer Room)																												
Grand Aquarium (Irrigation Building)																 												
Grand Aquarium (DG Store)																	 											
CABLE CAR TRANSFORMER BUILDING &																												
AREA CONTROL BUILDING																												
Substructure / Structure																												
Builders Works																												
Building Services						_																						



Ocean Park Redevelopment Project Contract No. Cl07 – Entry Plaza, Aqua City and Grand Aquarium Monthly EM&A Report – October 2009

Appendix J – Site Audit Summary

Location - EP

- 1. Stagnant water was present on the recess. The contractor was reminded to fill it up with sand.
- 2. An oil drum was observed without the provision of drip tray underneath. The contractor was reminded to provide drip tray and cover for oil drum.

Inspected by :		
RSS's Representative	Contractor's Representative	IEC Representative
Signatures:	Signatures:	Signatures:
Name: LEUNG KA YW	Name: Kelven Yip	Name:
Date: 2/16/69	Date: 02 October 2009	Date:


Inspection / Follow up Report No 050.

Date of Inspection:

2 Oct 09

Time of Inspection:


10:00

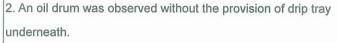




1. Stagnant water was present on the recess.

1. The contractor was reminded to fill it up with sand.







2. The contractor was reminded to provide drip tray and cover for oil drum.

Inspected By:

Yip K. F., Kelven

Position:

Envm. Engineer

Date:

02 Oct 2009

Signature:

Approved By: ANDY LETWA

Position:

Date:

Signature:

Location - EP

- No dust control was implemented during concrete surface grinding. The contractor was reminded to wet the surface when grinding.
- 2. Oil leakage was observed. The contractor was reminded to clean up the leakage.

inspected by .		
RSS's Representative	Contractor's Representative	IEC Representative
Signatures:	Signatures:	Signatures:
W ?	Chor	
Name: Awal leady	Name: Kelven Yip	Name:
Date: 9/colof	Date: 09 October 2009	Date:


Inspection / Follow up Report No 051.

Date of Inspection:

09 Oct 09

Time of Inspection:

10:00





1. No dust control was implemented during concrete surface grinding.

1. The contractor was reminded to wet the surface when grinding.





2. Oil leakage was observed

2. The contractor was reminded to clean up the leakage.

Inspected By:

Yip K. F., Kelven

Position: Envm. Engineer

Date: 09 Oct 2009 Signature:

Approved By:

Position:

Date:

Signature:

Inspection / Follow up Checklist

Remarks

Location - EP

No major observation was found.

Inspected by:

RSS's Representative

Contractor's Representative

Signatures:

Signatures:

Name ANN LEGAG

Name: Kelven Yip

Date: 16/10

Date: 16 October 2009

Remarks

Location - EP

No major observation was found.

Inspected by:

RSS's Representative

Contractor's Representative

IEC Representative

Signatures:

Signatures:

Signatures:

Name:

Date:

Date: 23 October 2009

Date:

Name:

Observation for this month

B) Stagnant water and general refuse were accumulated on the deck. The Contractor shall remove them as soon as possible.

IEC Representative

from your

(Florence Yuen)

Environmental Manager

Aval Visus

Contractor's Representative

CI07

(Kelven "Yip

Leighton Contractors (Asia) Limited



Ocean Park Redevelopment Project Contract No. Cl07 – Entry Plaza, Aqua City and Grand Aquarium Monthly EM&A Report – October 2009

Appendix K – Summary of Amount of Waste Generated

Leighton Contractors (Asia) Limited



Monthly Waste Flow Table

Contract: Entry Plaza, Aqua City and Grand Aquarium Contract No: Cl07 (H2458) Year: 2009

	Actual Quantities of Inert Construction Waste Reused/Recycled			Actual Quantities of Construction Waste Recycled ¹						Actual Quantities of Disposed Material			
Month	Broken Concrete ² Recycled	Re-used in Project	Re-used in Other Projects ³	Metals Recycled	Paper Recycled	Cardboard Packaging Recycled	Plastic⁴ Recycled	Timber	Toner Cartridge	Chemical Waste ⁶ to Licensed Facilities			Construction Waste to Landfill
	-					-				Liquid	Solid	Fill	
	(tonnes)	(tonnes)	(tonnes)	(tonnnes)	(kg)	(kg)	(kg)	(Kg)	(Box)	(litres)	(kg)	(tonnes)	(tonnes)
Jan	0	0	0	27.94	0	0	0	0	0	0	0	30680	23.88
Feb	0	0	0	21.72	180	0	0	0	0	0	0	7885	27.29
Mar	0	0	0	13.82	240	0	0	0	0	0	0	26778	76.22
Q1 total	0	0	0	63.48	420	0	0	0	0	0	0	65343	127.39
Apr	0	0	0	74.84	126	0	0	0	0	0	0	48628	44.17
May	0	0	0	23.81	80	0	0	0	42	0	0	13195	51.5
Jun	0	0	0	18.31	158	0	0	0	0	0	0	14178	84.25
Q2 total	0	0	0	116.96	364	0	0	0	42	0	0	76001	179.92
Jul	0	0	0	39.75	163	0	0	0	0	962	100	5887	171.9
Aug	0	0	0	21.06	210	0	0	0	0	0	0	4025	208.31
Sep	0	0	0	49.86	151.5	0	0	0	0	0	0	7000	312.49
Q3 total	0	0	0	110.67	524.5	0	0	0	0	962	100	16912	692.7
Oct	0	0	0	15.82	62.5	0	0	0	0	0	0	6125	247.4
Nov													
Dec													
Q4 total	0	0	0	15.82	62.5	0	0	0	0	0	0	6125	247.4
Grand total	0	0	0	306.93	1371	0	0	0	42	962	100	164381	1247.41

Note / Definition:

Copyright © Leighton. 2008 H2458-ENV-FRM-503-00; 15 Aug 2008

^{1.} Provide further breakdown in Part D2 of Monthly Environmental Report.

^{2.} Broken concrete for recycling into aggregates (eg Tuen Mun Area 38).

^{3.} Other projects include third-parties (eg quarries).

^{4.} Plastic refers to plastic bottles/containers, plastic sheets/foam from packaging material.

^{5.} Examples of other waste recycled may include tyres and computer equipment

^{6.} Chemical waste is split into 2 components: liquid waste (eg spent lubricating oil) and solid waste (eg spent batteries). Provide further breakdown in Part D1 of Monthly Environmental Report.

^{7.} Inert construction waste is also known as public fill. It includes, for example, concrete, rubble, earth, boulder, sand, tile, masonry and used bentonite.



Contract No. CW02

Ocean Park Redevelopment Project - Astounding Asia

Monthly EM&A Report

(Version 1.0)

October 2009

Certified By

(Environmental Team Leader)

REMARKS:

The information supplied and contained within this report is, to the best of our knowledge, correct at the time of printing.

CINOTECH accepts no responsibility for changes made to this report by third parties.

CINOTECH CONSULTANTS LTD

Room 1710, Technology Park, 18 On Lai Street, Shatin, NT, Hong Kong

Tel: (852) 2151 2083 Fax: (852) 3107 1388 Email: <u>info@cinotech.com.hk</u>

TABLE OF CONTENTS

P	age
EXECUTIVE SUMMARY	1
1. INTRODUCTION	2
Background	2
Project Organizations	3
Construction Programme	4
Summary of EM&A Requirements	4
2. ENVIRONMENTAL AUDIT	5
Environmental Site Audits	5
Status of Environmental Licensing and Permitting	5
Status of Waste Management	5
Implementation Status of Environmental Mitigation Measures	6
Summary of Exceedances	6
Implementation Status of Event Action Plans	6
Summary of Complaints and Prosecutions	6
3. CONCLUSIONS AND RECOMMENDATIONS	7
Conclusions	7
Recommendations	7

LIST OF FIGURE

Figure 1.1 Site Layout Plan

LIST OF APPENDICES

- A Summary of Waste Generated
 B Environmental Mitigation Implementation Schedule (EMIS)
- C Event Action Plans
- D Tentative Works Programme

LIST OF TABLES

Table I	Summary Table for Events Recorded in the Reporting Month
Table 1.1	Key Project Contacts

Table 2.1 Summary of Environmental Licensing and Permit Status

EXECUTIVE SUMMARY

Introduction

This is the 27th monthly Environmental Monitoring and Audit (EM&A) Report prepared by Cinotech Consultants Limited (Cinotech) for the Contract No. CW02 "Ocean Park Redevelopment Project – Astounding Asia" (hereinafter called "the Project"). This document reports the findings of the environmental auditing works conducted in October 2009.

The major site activities undertaken in the reporting month included:

- Excavation Works at Main (Emerald) Aviary;
- RC works for footings & superstructure at Main (Emerald) Aviary; and
- Underground & surface drainage works at Main (Emerald) Aviary

Environmental Monitoring and Audit Works

Environmental monitoring and audit works for the Project was performed as stipulated in the updated EM&A Manual. No environmental site audits were conducted in reporting month.

The implementation of the environmental mitigation measures, Event Action Plans and environmental complaint handling procedures were also checked.

No notification of exceedance was received from the Project Environmental Team Leader (ETL) in the reporting month. Summary of the events and action taken in the reporting month is tabulated in **Table I**.

Table I Summary Table for Events Recorded in the Reporting Month

Parameter	No. of 1	Events	No. of Events	Action Taken
Tarameter	Action Level	Limit Level	Due to the Project	Action Taken
1-hr TSP	0	0	0	N/A
24-hr TSP	0	0	0	N/A
Noise	0	0	0	N/A

Environmental Licenses and Permits

Licenses/Permits granted to the Project include the Environmental Permit (EP) for the Redevelopment Project, Registration of Waste Producer, Water Discharge License and one Construction Noise Permit (CNP).

A notification pursuant to Section 3(1) of the Air Pollution Control (Construction Dust) Regulation was received prior the commencement of the Project.

Complaints and Prosecutions

No environmental complaint and prosecution was received in the reporting month.

1. INTRODUCTION

Background

- 1.1 The "Repositioning and Long Term Operation Plan of Ocean Park" has been implementing by the Ocean Park Corporation at its existing site of Ocean Park and Nam Long Shan, Aberdeen. The purpose of this project is to upgrade and expand the existing Ocean Park to meet anticipated visitor demands and to position Ocean Park as a premium tourist attraction and a regional leader in themed recreational and educational park experience. The site layout plan is illustrated in Figure 1.1.
- 1.2 An environmental impact assessment (EIA) report for "Repositioning and Long Term Operation Plan of Ocean Park" (Report No. 121/2006 and Register No. AEIAR-101/2006) has been prepared in 2006 and the Environmental Monitoring and Audit Manual (Project's EM&A Manual) was also included as part of the EIA report in the register. An Environmental Permit (EP) No. EP-249/2006 was issued on 28 July 2006 for the above project to Ocean Park Corporation as Permit Holder and a varied EP No. EP-249/2006/A was subsequently issued on 23 October 2006 for the above project to Ocean Park Corporation as Permit Holder.
- 1.3 W. Hing Construction Co., Ltd. (the Contractor) was commissioned by the Employer to undertake the design and construction of the Contract No. CW02 "Ocean Park Redevelopment Project Astounding Asia" (hereinafter call "the Project").
- 1.4 The Project includes design and construction of:
 - (a) ETFE roof membrane system including the membrane, mullion, supporting frame, fixing to main structure, openings and all associated elements
 - (b) Aviary netting including mesh and supporting wire and fixing to main structures
 - (c) Artificial Rockwork including concrete foundations, internal structural supporting systems and fixing details
 - (d) All GRC works
 - (e) Skylight at back of house of Panda Habitat
 - (f) Nest box of Red Panda
 - (g) E&M supporting structures
 - (h) Balustrade
 - (i) Mural
 - (j) Exhibit glazing at the alligator, panda mountain viewing shelter, otter viewing, and goldfish exhibit
 - (k) Bamboo Rail including foundation
 - (l) Bamboo and Reed Barriers including foundation
 - (m) Planter Wall
 - (n) Fog system within Panda Habitat
 - (o) Glass Guard Rails
 - (p) Snow Production System
 - (q) Chilled rock system
 - (r) Fire Services
 - (s) "Rock Delta" Stone Wool Intensive Medium for the rice paddy wall
 - (t) Woven willow cladding for fence wall/gate

- (u) Foundation for shelter support pole for panda mountain viewing shelter
- (v) Kid's climbing tree & giant panda climbing structure
- 1.5 Cinotech Consultants Ltd. (Cinotech) was commissioned by the Contractor to undertake the Environmental Team (ET) services for the Project. This is the 27th monthly EM&A Report summarizing the EM&A works for the Project in October 2009.

Project Organizations

- 1.6 Different parties with different levels of involvement in the project organization include:
 - The Engineer and Project Environmental Team Leader (ETL) Maunsell Consultants Asia Ltd.
 - Contractor W. Hing Construction Co. Ltd.
 - Contractor Environmental Team (CET) Cinotech Consultants Ltd.
 - Independent Environmental Checker (IEC) Mott MacDonald HK Ltd.
- 1.7 The responsibilities of respective parties are provided in Section the Contractor's EM&A Manual of the Project.
- 1.8 The key contacts of the Project are shown in **Table 1.1**.

Table 1.1 Key Project Contacts

Party	Name	Role	Phone No.	Fax No.	
Project ET	Mr. Benny Chan	Safety Manager	2910 3155	2552 1256	
Floject E1	Mr. Andy Leung	Assistant Inspector of Works	2910 3156	2332 1230	
	Mr. Billy Lee	Project Manager	6193 4096		
Contractor	Mr. Eddie Chiu	Environmental & Safety Manager	6105 4075	8343 9188	
	Dr. Priscilla Choy	Contractor's Environmental Team Leader (CETL)	2151 2089		
Contractor's ET	Ms. Cherry Mak	ET Coordinator & Audit Team Leader	2151 2097	3107 1388	
	Mr. Henry Leung	Monitoring Team Leader	9779 7340		
IEC	Miss Florence Yuen	Independent Environmental Checker (IEC) Representative	2828 5757	28271823	

Construction Programme

- 1.9 Tentative Works Programme is shown in **Appendix D**. The site activities undertaken in the reporting month were:
 - Excavation Works at Main (Emerald) Aviary;
 - RC works for footings & superstructure at Main (Emerald) Aviary; and
 - Underground & surface drainage works at Main (Emerald) Aviary

Summary of EM&A Requirements

- 1.10 The EM&A programme requires construction phase environmental site audit. The duties and responsibilities comprise the following:
 - monitor various environmental parameters, if necessary, as specified in the Contractor's EM&A Manual;
 - > analyze the environmental monitoring and audit data;
 - review the EM&A programme to confirm the adequacy of mitigation measures implemented and the validity of the EIA predictions and to identify and adverse environmental impacts arising;
 - > carry out site inspection to investigate and audit the Contractor's site practice, equipment and work methodologies with respect to pollution control and environmental mitigation, and effect proactive action to pre-empt problems;
 - ➤ audit and prepare EM&A reports on the site environmental conditions;
 - report the environmental audit results to the Contractor;
 - recommend appropriate mitigation measures to the Contractor in case of exceedance of Action and Limit Levels in accordance with the Event and Action Plans; and
 - ➤ adhere to the procedures for carrying out complaint investigation in accordance with Sections 7.11 to 7.14 of the Contractor's EM&A Manual.
- 1.11 This report presents the environmental monitoring and audit works for the Project in October 2009.

2. ENVIRONMENTAL AUDIT

Environmental Site Audits

- 2.1 Environmental site audits were carried out on weekly basis to monitor the timely implementation of proper environmental management practices and mitigation measures in the Project site.
- 2.2 No site audits for the Project were conducted in the reporting month.

Status of Environmental Licensing and Permitting

2.3 All valid permits/licenses obtained for the Project are summarized in **Table 2.1**.

Table 2.1 Summary of Environmental Licensing and Permit Status

Table 2.1 Summary of Environmental Licensing and Fermit Status					
Permit No.	Valid	Period	Details	Status	
i cimit ivo.	From	To	Details	Status	
Environmental Pern	nit				
EP-249/2006/A	23/10/2006	N/A	Expansion of the existing Ocean Park and reconstruction / modification of its existing facilities.	Valid	
Registration of Cher	nical Waste Pr	oducer			
WPN5213-199- W2894-18	20/08/2007	N/A	Waste Disposal (Chemical Waste) (General) Regulation Registration of Waste Producer	Valid	
Construction Noise 1	Permit				
GW-RS0163-09	01/03/2009	31/08/2009	Construction Noise Permit for Ocean Park, Wong Chuk Hang, Hong Kong	Expired	
Water Discharge Lic	ense				
EP820/W9/XW240	12/10/2007	31/10/2012	Discharge of industrial trade effluent arising from the Sedimentation tank at the construction site (CW02 Astounding Asia, Ocean Park Redevelopment Project) to communal storm water drain.	Valid	
Others					
001022180	N/A	N/A	Notification Pursuant to Section 3(1) of the Air Pollution Control (Construction Dust) Regulation	Valid	
7005864	N/A	N/A	Construction Waste Disposal Billing Account with EPD	Valid	

Status of Waste Management

2.4 The amount of waste generated by the construction activities of the Project in the reporting month is attached in **Appendix A**.

Implementation Status of Environmental Mitigation Measures

2.5 According to the Environmental Permit and the Contractor's EM&A Manual, the mitigation measures detailed in the documents are required to be implemented. An updated summary of the EMIS is provided in **Appendix B**.

Summary of Exceedances

2.6 No Action/Limit Level exceedance was reported in the reporting month.

Implementation Status of Event Action Plans

2.7 The Event Action Plans for air quality and construction noise are presented in **Appendix C**.

Summary of Complaints and Prosecutions

2.8 No environmental complaint and prosecution related to the Project works was received during the reporting month.

3. CONCLUSIONS AND RECOMMENDATIONS

Conclusions

- 3.1 No environmental site audits were performed in October 2009.
- 3.2 No execeedance of environmental monitoring was reported in the reporting month.
- 3.3 No environmental complaint and prosecution related to the project was received in the reporting month.

Recommendations

3.4 According to the environmental audits performed in the reporting month, the following recommendations are suggested:

Dust Impact

- To cover cement bags (more than 20 bags) by impervious sheeting or placed in an area sheltered on the top and the three sided.
- Frequency spraying water on the dusty haul road.

Water Quality Impact

• To avoid water from accumulation on site and carry out larviciding against mosquito breeding for stagnant water when mosquito larvae are observed.

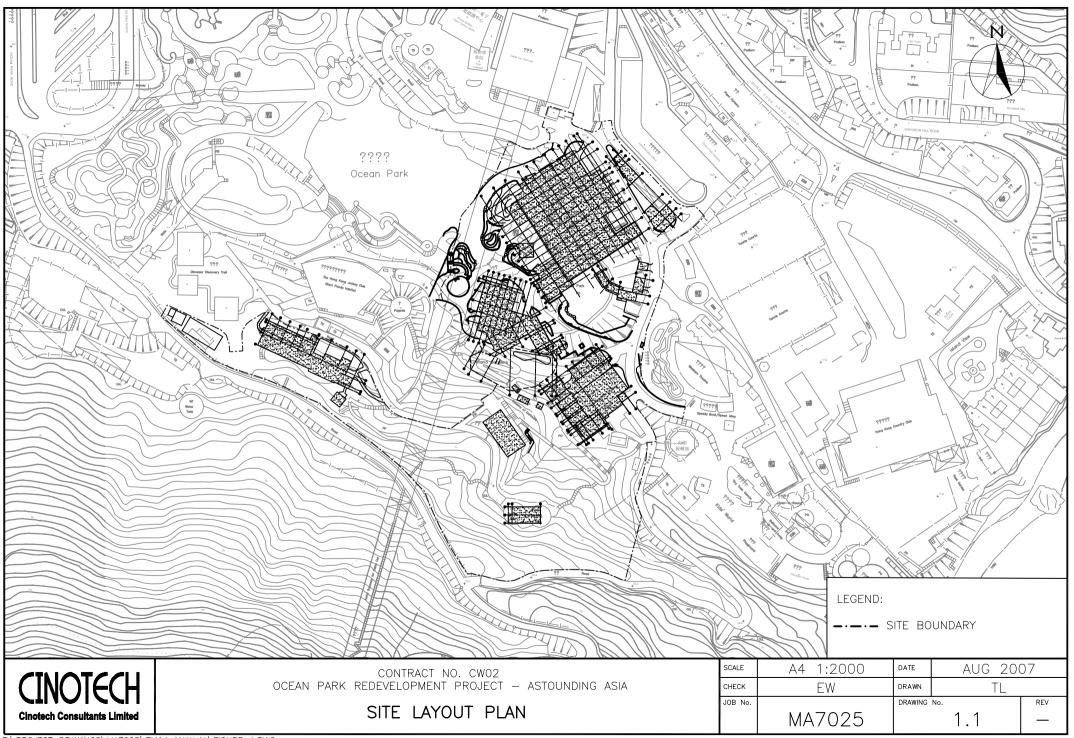
Waste/Chemical Management

- To check for any accumulation of waste materials or refuse on site.
- To dispose the waste regularly and properly.

Noise Impact

• To post an updated label on the compressor

FIGURE



APPENDIX A SUMMARY OF WASTE GENERATED

Name of Department: W. Hing Construction Co., Ltd

Contract No.: CW-02

Monthly Summary Waste Flow Table For October <u>2009</u>

	Actual Quantities of Inert	C&D Materials Generated			Chemical Waste disposed		
Month	Disposed to Public filling area at Tseung Kwan O	Disposed to Public Barging area at Quarry Bay / Chai Wan *	Non-inert C&D Waste disposed to Tseung Kwan O Sorting Facility	Non-inert C&D Waste disposed to SENT Landfill	to Chemical Waste Treatment Facility at Tsing Yi	Recycle Metals	Packaging (e.g. Plastic, paper wrapping etc.) and other general refuse
	(in tonnes)	(in tonnes)	(in tonnes)	(in tonnes)	(in litres)	(in tonnes)	(in tonnes)
Sep-07	100.49	28.75	8.61	1.94	N/A	N/A	N/A
Oct-07	16.42	19.61	8.47	16.06	N/A	N/A	N/A
Nov-07	N/A	95.29	N/A	4.95	N/A	N/A	N/A
Dec-07	N/A	15.63	10.68	3.83	N/A	N/A	N/A
Jan-08	N/A	158.91	13.18	16.37	N/A	N/A	N/A
Feb-08	N/A	708.19	4.58	15.01	N/A	N/A	N/A
Sub-total	116.91	1026.38	45.52	58.16	0.00	0.00	0.00
Mar-08	N/A	857.78	25.17	36.22	N/A	N/A	N/A
Apr-08	N/A	1,309.35	N/A	52.10	N/A	N/A	N/A
May-08	N/A	334.03	11.44	40.86	N/A	N/A	N/A
Jun-08	N/A	528.74	18.19	9.15	N/A	N/A	N/A
Jul-08	9.87	832.48	24.00	26.89	N/A	N/A	N/A
Aug-08	37.88	1682.03	60.62	76.08	N/A	N/A	N/A
Sep-08	N/A	101.29	40.47	58.92	N/A	N/A	N/A
Oct-08	N/A	2230.36	18.22	98.98	N/A	N/A	N/A
Nov-08	N/A	732.82	20.61	91.11	N/A	N/A	N/A
Dec-08	54.24	7.62	11.78	92.82	N/A	N/A	N/A
Jan-09	N/A	2019.85	29.99	142.90	N/A	N/A	N/A
Feb-09	N/A	1898.85	21.41	62.12	N/A	N/A	N/A
Mar-09	33.54	535.70	249.55	98.87	N/A	N/A	N/A
Apr-09	92.38	232.51	328.14	110.54	N/A	N/A	N/A
May-09	53.10	304.10	71.57	23.98	N/A	N/A	N/A
Jun-09	554.47	341.72	93.42	36.72	N/A	N/A	N/A
Jul-09	395.55	870.41	49.52	23.71	N/A	N/A	N/A
Aug-09	N/A	34.37	18.75	9.29	N/A	N/A	N/A
Sep-09	N/A	37.61	N/A	16.40	N/A	N/A	N/A
Oct-09	12.10	469.31	11.55	8.11	N/A	N/A	N/A
Total	1360.04	16387.31	1149.92	1173.93	0.00	0.00	0.00

APPENDIX B ENVIRONMENTAL MITIGATION IMPLEMENTATION SCHEDULE (EMIS)

Appendix B - Summary of Environmental Mitigation Implementation Schedule

Types of Impacts	Mitigation Measures	Status
Construction Dust	 Use of regular watering, with complete coverage, to reduce dust emissions from exposed site surfaces and unpaved roads, particularly during dry weather. 	٨
	Use of frequent watering for particularly dusty construction areas, temporary stockpiles and areas close to ASRs.	٨
	• Side enclosure and covering of any aggregate or dusty material storage piles to reduce emissions. Where this is not practicable owing to frequent usage, watering shall be applied to aggregate fines.	N/A
	 Open stockpiles shall be avoided or covered. Where possible, prevent placing dusty material storage piles near ASRs. 	*
	• Restricting heights from which materials are dropped, as far as practicable to minimise the fugitive dust arising from unloading/ loading.	٨
	Tarpaulin covering of all dusty vehicle loads transported to, from and between site locations.	٨
	Use of vehicle wheel and body washing facilities at the exit points of the site.	٨
	 Provision of wind shield and dust extraction units or similar dust mitigation measures at the loading points, and use of water sprinklers at the loading area where dust generation is likely during the loading process of loose material, particularly in dry seasons/ periods. 	N/A
	 Imposition of speed controls for vehicles on unpaved site roads. Ten kilometers per hour is the recommended limit. 	٨
	Dusty activities should be re-scheduled if high-wind conditions are encountered.	N/A
	 Where possible, routing of vehicles and positioning of construction plant should be at the maximum possible distance from ASRs. 	N/A
	• Suitable buffer zone should be provided and the works areas should be fenced off with hoarding. The height of hoarding should not be less than 2.4m from ground level.	N/A
	Crushing Plant	
	Water sprays on the crusher.	N/A
	Fabric filters installed for the crushing plant.	N/A
	When transferring materials from crusher to the conveyors, chutes or dust curtains would be used for controlling dust.	N/A

Types of Impacts	Mitigation Measures	Status
1	Barging Point & Conveyor Belt System	
	 The conveyors would be placed within a totally enclosed structure Profiled steel cladding would be provided at two sides of loading point. 	N/A N/A
	 Dust suppression sprays would be installed and operated in strategic locations at the feeding inlet and outlet. The barging point would be placed within a totally enclosed structure incorporating an enclosed chute for material 	N/A
	transfer to the barge. Flexible curtain would be hanged on the enclosed chute prevent dust emission when excavated materials/rocks transported into the barge.	N/A
	• Some areas of the Park would remain open for visitors during the construction period. Therefore, suitable buffer zones from major construction activities should be provided where practical and the works areas should be fenced off with hoarding during the construction phase. It is recommended to erect hoarding of a height not less than 2.4m from ground level.	۸
Construction	Construction Phase	
Noise	• Only well-maintained plant should be operated on-site and plant should be serviced regularly during the construction programme	^
	Silencers or mufflers on construction equipment should be utilized and should be properly maintained during the construction programme	N/A
	Mobile plant, if any, should be sited as far from NSRs as possible.	N/A
	Machines and plant (such as trucks) that may be in intermittent use should be shut down between work periods or should be throttled down to a minimum	^
	• Plant known to emit noise strongly in one direction should, wherever possible, be orientated so that the noise is directed away from the nearby NSRs	۸
	Material stockpiles and other structures should be effectively utilized, wherever practicable, in screening noise from on-site construction activities	N/A
	Adoption of Quieter Plant	
	• In order to reduce the excessive noise impacts at the affected NSRs at the Waterfront during normal daytime working hours, quieter plants are recommended. The Contractors do not have to use specific items of quiet plant adopted in this assessment. The Contractors may use other type of quiet plant, which have the same total SWL, to meet their needs	^

Types of Impacts	Mitigation Measures	Status
	Use of Movable Noise Barrier	
	• The use of movable barrier for certain PME could further alleviate the construction noise impacts. In general, 5dB (A) reduction for movable PME and 10dB (A) for stationary PME can be achieved depending on the actual design of movable noise barrier.	N/A
	• The Contractor should be responsible for designing of the movable noise barrier with due consideration given to the size of the PME and the requirement of intercepting the line of sight between the NSRs and PME. Barrier material of surface mass in excess of 7kg/m2 is recommended to achieve the predicted screening effect.	N/A
	• Exceedance of up to 5dB (A) would be predicted at the Police Training School (NSR PTS) during the examination periods. Early liaison with the principal of this impacted school is recommended to plan for the construction programme. Noisy construction activities should be avoided during the examination period as far as practicable so as to reduce the potential noise impact at the school to comply with the noise criterion of 65dB(A).	N/A
	Construction Phase	
	• All excavation works carried out close to water bodies shall be carefully controlled to avoid runoff entering watercourses, especially during periods of heavy rain.	^
	• Site runoff shall be directed towards regularly cleaned and maintained silt traps and where appropriate, oil/grease separators to minimize risk of sedimentation and pollution.	N/A
	 Suitable size / capacity silt traps and oil/grease interceptors shall be used. 	N/A
	• Noise mitigation measures including the use of quiet construction plant and movable noise barriers shall be implemented to minimize disturbance to habitats adjacent to the work areas.	N/A
	 Trees located within the works areas shall be preserved as far as practicable. 	٨
Ecology	• Placement of equipment or stockpile in designated works areas and access routes selected on existing disturbed land to minimise disturbance to natural habitats	^
	 Construction activities shall be restricted to the work areas that would be clearly demarcated 	^
	The work areas shall be reinstated immediately after completion of the works	^
	• Waste skips shall be provided to collect general refuse and construction wastes. The wastes would be disposed of timely and properly off-site.	N/A
	Drainage arrangements shall include sediment traps to collect and control construction run-off	^
	 Open burning on works sites is illegal, and shall be strictly enforced 	^
	 Landscaping works on newly formed land shall as far as possible make use of native plant species 	٨

Types of Impacts	Mitigation Measures	Status
Water Quality	 Construction Runoff and Drainage Before commencing any site formation work, all sewer and drainage connections should be sealed to prevent debris, soil, sand etc. from entering public sewers/drains. 	^
	• Temporary ditches should be provided to facilitate run-off discharge into appropriate watercourses, via appropriately sized/ designed silt retention pond or similar structure. No site run-off should enter artificial ponds. Cut-off ditches should be provided for all major site clearance/ excavation works where soils would be exposed so that instances of uncontrolled run-off from exposed areas would be minimized. As well as channels, earth/ concrete bunds and/ or sand bags, as appropriate, should be deployed to direct surface run-off towards channels.	۸
	 Catchpits and perimeter channels should be constructed in advance of relevant site formation works. Boundaries of earthworks should be marked and surrounded by dykes or embankments for flood protection, as necessary. 	^
	 Sand/silt removal facilities such as sand/silt traps and sediment basins should be provided to remove sand/silt particles from runoff to meet the requirements of the Technical Memorandum standard under the Water Pollution Control Ordinance. The design of silt removal facilities should be based on the guidelines provided in ProPECC PN 1/94. All drainage facilities and erosion and sediment control structures should be inspected monthly and maintained to ensure proper and efficient operation at all times and particularly during rainstorms. 	^
	• Silt removal facilities, channels and manholes should be maintained and the deposited silt and grit should be regularly removed, at the onset of and after each rainstorm to ensure that these facilities are functioning properly at all times.	٨
	Exposed soil surfaces should be covered.	٨
	Water pumped out from foundation excavations should be discharged into silt removal facilities.	٨
	• If excavation cannot be avoided during rainy seasons, temporarily exposed slope/soil surfaces should be covered by a tarpaulin or other means, as far as practicable, and temporary access roads should be protected by crushed stone or gravel, as excavation proceeds. Interceptiong channels should be provided (e.g. along the crest/ edge of the excavation) to prevent storm runoff from washing across exposed soil surfaces. Arrangements should always be in place to ensure that adequate surface protection measures can be safely carried out well before the arrival of a rainstorm. Other measures that need to be implemented before, during and after rainstorms are summarized in ProPECC PN 1/94.	۸
	 Exposed soil areas should be minimized to reduce potential for increased siltation and contamination of runoff. 	^
	• Earthwork final surfaces should be well compacted and subsequent permanent work or surface protection should	
	be immediately performed. Appropriate intercepting channels should be provided where necessary. Rainwater pumped out from trenches or excavations should be directed to silt removal facilities before discharge.	^

Types of Impacts	Mitigation Measures	Status
	• Open stockpiles of construction materials or construction wastes on-site of more than 50m³ should be covered with tarpaulin or similar fabric during rainstorms	^
	General Construction Activities	
	 Debris and refuse generated on-site should be collected 	*
	• Oils and fuels should only be used and stored in designated areas which have pollution prevention facilities. To prevent spillage of fuels and solvents to nearby water bodies and public drains	^
	Sewage from Construction Workforce	
	• Temporary sanitary facilities, such as portable chemical toilets, should be employed on-site where necessary to handle sewage from the workforce. A licensed contractor would be responsible for appropriate disposal of waste matter and maintenance of these facilities	۸
Waste /	Good Site Practice	
Chemical	• nomination of an approved personnel, such as a site manager, to be responsible for good site practices, arrangements for collection and effective disposal to an appropriate facility, of all wastes generated at the site	۸
	 regular cleaning and maintenance programme for drainage systems, sumps and oil interceptors 	N/A
	training of site personnel in proper waste management and chemical handling procedures	۸
	 provision of sufficient waste disposal points and regular collection for disposal 	*
	• appropriate measures to minimise windblown litter and dust during transportation of waste by either covering trucks or by transporting wastes in enclosed containers	۸
	Waste Reduction Measures	
	• sort C&D waste from demolition and decommissioning of the existing facilities to recover recyclable portions such as metals	۸
	• segregation and storage of different types of waste in different containers, skips or stockpiles to enhance reuse or recycling of materials and their proper disposal.	۸
	 proper storage and site practices to minimise the potential for damage or contamination of construction materials 	۸
	• to encourage collection of aluminium cans by individual collectors, separate labelled bins shall be provided to segregate this waste from other general refuse generated by the work force.	^
	 plan and stock construction materials carefully to minimise amount of waste generated and avoid unnecessary generation of waste. 	^

Types of Impacts	Mitigation Measures	Status					
	 General Refuse General refuse should be stored in enclosed bins or compaction units separate from C&D material. A reputable waste collector should be employed by the contractor to remove general refuse from the site, separately from C&D material. Preferably an enclosed and covered area should be provided to reduce the occurrence of 'wind blown' light material. 	*					
	Construction and Demolition Material • A Waste Management Plan should be prepared.						
	 In order to monitor the disposal of C&D and solid wastes at public filling facilities and landfills and to control fly-tipping, a trip-ticket system should be included. One may make reference to ETWB TCW No.31/2004 for details. 	۸					
	 A recording system for the amount of wastes generated, recycled and disposed (including the disposal sites) should be proposed. 						
• If chemical wastes are produced at the construction site, the Contractor would be required to register with the EPE as a Chemical Waste Producer and to follow the guidelines stated in the Code of Practice on the Packaging, Labelling and Storage of Chemical Wastes. Good quality containers compatible with the chemical wastes should be used, and incompatible chemicals should be stored separately. Appropriate labels should be securely attached on each chemical waste container indicating the corresponding chemical characteristics of the chemical waste, such a explosive, flammable, oxidizing, irritant, toxic, harmful, corrosive, etc. The Contractor shall use a licensed collect to transport and dispose of the chemical wastes, to either the Chemical Waste Treatment Centre at Tsing Yi, or another licensed facility, in accordance with the Waste Disposal (Chemical Waste) (General) Regulation							
Remarks:	^ Compliance of mitigation measure; X Non-compliance of mitigation measure; N/A Not Applicable; • Non-compliance but rectified by the contractor; * Recommendation was made during site audit but improved/rectified by the contractor.						

APPENDIX C EVENT ACTION PLANS

Appendix C: Event and Action Plan for Construction Noise

Event		Action							
		Contractor's ET		Contractor		PM			
Action	1.	Identify source	1.	Take immediate action to avoid	1.	Confirm receipt of notification of failure in			
Level	2.	Notify Contractor and PM		further exceedance		writing			
	3.	Conduct additional noise monitoring to investigate the	2.	Submit noise mitigation	2.	Notify Contractor			
		causes, if necessary		proposals to Contractor's ET and	3.	Require Contractor to propose remedial			
	4.	Report the investigation results to Contractor and PM		PM		measures for the analysed noise problem			
	5.	Discuss with Contractor for their formulation of	3.	Implement noise mitigation	4.	Ensure remedial measures are properly			
		remedial measures if the exceedance is related to		proposals		implemented			
		construction works							
	6.	Conduct additional monitoring to check mitigation							
		effectiveness, if necessary							
Limit	1.	Identify source	1.	Take immediate action to avoid	1.	Confirm receipt of notification of failure in			
Level	2.	Notify Contractor and PM		further exceedance		writing			
	3.	Conduct additional noise monitoring and analyse	2.	Submit proposals for remedial	2.	Notify Contractor			
		Contractor's working procedures to determine possible		actions to Contractr's ET, and Pm	3.	Require Contractor to propose remedial			
		cause of exceedance, if necessary		within 3 working days of		measures for the analysed noise problem			
	4.	Provide interim report to Contractor and PM on the		notification	4.	Ensure remedial measures are properly			
		causes and proposed action to be taken for the	3.	Implement the agreed proposals		implemented			
		exceedances if exceedance is related to construction	4.	Resubmit proposals if problem	5.	If exceedance continues, consider what			
		works		still not under control		protion of the work is responsible and instruc			
	5.	Assess effectiveness by additional monitoring and	5.	Stop the relevant portion of		the Contractor to stop that portion of work			
		report Contractor and PM, if necessary		works as determined by the PM		until the exceedance is abated			
	6.	If exceedance stops, cease additional monitoring, if		until the exceedance is abated					
		any							

Appendix C: Event and Action Plan for Air Quality

Event		Action								
		Contractor's ET	T	Contractor		PM				
Action	1.	. Identify source	1.	Take immediate action to avoid further	1.	Confirm receipt of notification of failure in				
Level	2.	. Notify Contractor and PM		exceedance and rectify any		writing				
	3.	. Conduct additional monitoring to		unacceptable practice.	2.	Notify Contractor				
		investigate the causes, if necessary	2.	Submit air mitigation proposal and PM	3.	Require Contractor to submit air mitigation				
	4.	. Report the investigation results and if		for agreement if Contractor's ET		proposal				
		exceedance to Contractor and PM		indicated that exceedance is related to	4.	Ensure remedial measures are properly				
				the construction works		implemented				
			3.	Implement agreed proposal within a						
				time scale agreed with PM						
Limit Level	1.	. Identify source	1.	Take immediate action to avoid further	1.	Confirm receipt of notification of failure in				
	2.	. Notify Contractor and PM		exceedance and rectify any		writing				
	3.	. Conduct additional monitoring and		unacceptable practice	2.	Notify Contractor				
		investigate the causes, if necessary	2.	In consultation with the PM, submit air	3.	Require Contractor to submit air mitigation				
				mitigation proposal to PM for		proposal				
				agreement within 3 working days of	4.	Ensure remedial measures are properly				
				notification if Contractor's ET indicated		implemented				
				that exceedances are related to						
				construction works						
			3.	Implement agreed proposal within a						
				time scale agreed with PM						
			4.	Amend working methods if appropriate.						

APPENDIX D TENTATIVE WORKS PROGRAMME

CONTRACT CW02 - ASTOUNDING ASIA OUTLINE PROGRAMME

	Aug-09	Sep-09	Oct-09	Nov-09	Dec-09	Jan-10
EMERALD AVIARY (Mini Aviary)						
Substructure / Structure						
Builders Works						
Building Services						
External Finishing Works						



Ocean Park Redevelopment Project Contract No. CS02 - Rainforest

Monthly EM&A Report

(Version 1.0)

October 2009

Approved By:	
	Tony Lai Construction Manager

REMARKS:

The information supplied and contained within this report is, to the best of our knowledge, correct at the time of printing.

TABLE OF CONTENTS

EX	ECUTIVE SUMMARY	Page 1-2
1.	INTRODUCTION	
1.1	Background	3
1.2	-	
1.3	Construction Programme	5
1.4	Summary of EM&A Requirements	6
2.	ENVIRONMENTAL AUDIT	7
2.1	Environmental Site Audits	7
2.2	Status of Environmental Licensing and Permitting	8
2.3	Status of Waste Management	8
2.4	Implementation Status of Environmental Mitigation Measures	8
2.5	Summary of Exceedances	9
2.6	Implementation Status of Event Action Plan	9
2.7	Summary of Complaints and Prosecutions	9
3.	FUTURE KEY ISSUES	9
3.1	Key Issues for the Coming Month	9
3.2	Construction Program for the Next Month	9
4.	CONCLUSIONS AND RECOMMENDATIONS	10
4.1	Conclusions	10
4.2	Recommendations	10
LIS	ST OF TABLES	
Tab	ble I Summary Table for Events Recorded in the Reporting Month	
Tab	ble 1.1 Key Project Contacts	
Tab	ole 2.1 Observations and Recommendations of Site Audits	
Tab	ble 2.2 Summary of Environmental Licensing and Permit Status	
LIS	ST OF APPENDICES	
A.	Site Layout Plan	
B.	Site Audit Summary	
C.	Summary of Waste Generated	
D.	Environmental Mitigation Implementation Schedule (EMIS)	
E.	Event Action Plans	
F.	Tentative Works Program	

EXECUTIVE SUMMARY

Introduction

This is the 5th monthly Environmental Monitoring and Audit (EM&A) Report prepared by W. Hing Construction Co., Ltd. for the Contract No. CS02 "Ocean Park Redevelopment Project – Rainforest" (hereinafter called "the Project"). The Project was commenced on 11th May 2009. This document reports the findings of the environmental auditing works conducted in October 2009.

- Defects Rectification works at Funicular Plaza
- R.C. Structure, U/G Utilities Installation at Exhibition House
- Drainage Works, Retaining Wall Construction, Drawpit Construction, Duct Laying and Preparation of Demolition of Footbridge at the External Area

Environmental Monitoring and Audit Works

Environmental monitoring and audit works for the Project was performed as stipulated in the updated EM&A Manual. Weekly Environmental site audits were conducted on 6th, 13th, 20th, 27th October 2009. No non-compliance was observed during the site audits. Monthly Environmental Audit was conducted on 23rd October 2009 by Independent Environmental Checker (IEC). No non-compliance was observed during the site audits.

The implementation of the environmental mitigation measures, Event Action Plans and environmental complaint handling procedures were also checked.

No notification of exceedance was received from the Project Environmental Team Leader (ETL) in the reporting month. Summary of the events and action taken in the reporting month is tabulated in **Table I**.

Table I Summary Table for Events Recorded in the Reporting Month

Parameter	No. of 1	Events	No. of Events	Action Taken	
1 at afficiet	Action Level	Limit Level	Due to the Project	Action Taken	
1-hr TSP	0	0	0	N/A	
24-hr TSP	0	0	0	N/A	
Noise	0	0	0	N/A	

Environmental Licenses and Permits

Licenses/Permits granted to the Project include the Environmental Permit (EP) for the Redevelopment Project, Registration of Waste Producer, Registration of Chemical Waste Producer and Water Discharge License.

A notification pursuant to Section 3(1) of the Air Pollution Control (Construction Dust) Regulation was received prior the commencement of the Project.

Complaints and Prosecutions

No environmental complaint and prosecution was received in the reporting month.

Future Key Issues

Key issues to be considered in the coming month include:

- Defects Rectification works at Funicular Plaza
- R.C. Structure at Exhibition House
- Drainage Works, Retaining Wall Construction, Drawpit Construction, Duct Laying Tower Crane Jib Extension, Guest Diversion, Footbridge Demolition and Rapid Ride Trough Construction at the External Area

1. INTRODUCTION

1.1 Background

- 1.11 The "Repositioning and Long Term Operation Plan of Ocean Park" has been implementing by the Ocean Park Corporation at its existing site of Ocean Park and Nam Long Shan, Aberdeen. The purpose of this project is to upgrade and expand the existing Ocean Park to meet anticipated visitor demands and to position Ocean Park as a premium tourist attraction and a regional leader in themed recreational and educational park experience. The site layout plan is illustrated in APPENDIX A.
- 1.12 An environmental impact assessment (EIA) report for "Repositioning and Long Term Operation Plan of Ocean Park" (Report No. 121/2006 and Register No. AEIAR-101/2006) has been prepared in 2006 and the Environmental Monitoring and Audit Manual (Project's EM&A Manual) was also included as part of the EIA report in the register. An Environmental Permit (EP) No. EP-249/2006 was issued on 28 July 2006 for the above project to Ocean Park Corporation as Permit Holder and a varied EP No. EP-249/2006/A was subsequently issued on 23 October 2006 for the above project to Ocean Park Corporation as Permit Holder.
- W. Hing Construction Co., Ltd. (the Contractor) was commissioned by the Employer to undertake the design and construction of the Contract No. CS02 "Ocean Park Redevelopment Project –Rainforest" (hereinafter call "the Project").
- 1.14 The Project includes design and construction of:

Rainforest Land (may also be referred to as Expedition River).

- 1. New roadwork and infrastructure support;
- 2. Open seatin;
- 3. Construction of elevated walkway;
- 4. Construction of one to three storey buildings (exhibit building);
- 5. Construction of back of house facilities;
- 6. Installation of building services;
- 7. Construction of associated footpaths;
- 8. Construction of ride lagoon;
- 9. Construction of guest route paving and railing, utilities & services works and associated civil engineering works;
- 10. Soft and hard landscape works;
- 11. Balustrade, skylight, window, lourve, cladding and canopy, retail/food carts and kiosks, vertical green walls and structure;
- 12. Provision of new and diversion/decommissioning of existing drainage, sewerage, water mains and underground utilities as necessary for the operation of the Ocean Park;
- 13. Construction of all ancillary works;
- 14. Installation of the water rapids ride (also known as raft ride) and associated services;
- 15. Co-ordination of the works with the Works for the installation of props to be supplied and installed by OTHER Contractors;

- 16. Construction of underground utilities and services;
- 17. Construction of earth retaining structures;
- 18. Take over the completed filtration plant room structure by previous contractor and complete all outstanding works, finishes, waterproofing, E&M installations, etc.
- 19. Take over and verify completed foundation by previous contractor for the Rainforest Exhibition Building and Rapids Ride elevated structure;

General

- 20. Take over of existing hoardings with graphics;
- 21. Tree transplanting and protection to remaining trees if any;
- 22. Installation of civil provisions for IT system and all operational equipment;
- 23. Construction of irrigation and drainage system for planting area;
- 24. Supply and installation of all elevator(s);
- 25. Design and build all temporary works with necessary statutory submissions including, but not limited to:
 - (a) Temporary support to excavations greater than 2m in depth;
 - (b) Temporary cut or fill slopes greater than 2m high;
 - (c) Falsework and temporary platforms, structures and the like required;
 - (d) Temporary platforms, structures and the like required for supporting construction plant; and
 - (e) Excavation and lateral supports for all Rainforest works; and
- 26. Design and build works as specified in the Contract, but not necessary limited to, with necessary statutory submissions, including the following:
 - (a) Artificial Rockwork.
 - (b) GRC/GRG/GRP/shotcrete works and associated supporting structures.
 - (c) Artificial trees and plants.
 - (d) Mesh long span cover structure for Rainforest Exhibit building (also known as exhibition building or Rainforest box) including the metal structural frame.
 - (e) Animal exhibits:

Building Services as further specified in Sections 30 to 37 and Sections 45 to 49

- (g) Water features
- (h) Interpretives, interactive interpretives, and building marquee signs.
- (i) Life support systems.
- (j) Maintenance and delivery machinery including hoist(s).
- (k) Special Effects including lighting and sound effects.
- (l) Rope suspension cross bridge at exhibit exit (cargo crawl bridge).
- 1.15 This is the 5th monthly EM&A Report summarizing the EM&A works for the Project in October 2009.

1.2 Project Organizations

- 1.2.1 Different parties with different levels of involvement in the project organization include:
 - The Engineer and Project Environmental Team Leader (ETL) Aecom Asia Consultant Ltd. (AACL)
 - Contractor Environmental Team W. Hing Construction Co. Ltd.
 - Independent Environmental Checker (IEC) Mott MacDonald HK Ltd.
- 1.2.2 The responsibilities of respective parties are provided in Section the Contractor's EM&A Manual of the Project.
- 1.2.3 The key contacts of the Project are shown in Table 1.1.

Table 1.1 Key Project Contacts

Party	Name	Role	Phone No.	Fax No.
Droingt ET	Mr. Benny Chan	Safety Manager	2910 3155	2552 1256
Project ET	Mr. Andy Leung	Assistant Inspector of Works	2910 3156	2332 1230
	Mr. Tony Lai	Project Manager	6105 4080	
Contractor	Mr. Eddie Chiu Environmental & Safety Manager		6105 4075	2518 4883
ET	Mr. Ken Chong	Environmental Officer	6276 1192	
	Mr. Kan Kwok	ET member (Safety Officer)	6277 1747	
IEC	Miss Florence Yuen	Independent Environmental Checker (IEC) Representative	2828 5757	28271823

1.3 Construction Programme

- 1.3.1 The site activities undertaken in the reporting month were:
 - Defects Rectification works at Funicular Plaza
 - R.C. Structure, U/G Utilities Installation at Exhibition House
 - Drainage Works, Retaining Wall Construction, Drawpit Construction, Duct Laying and Preparation of Demolition of Footbridge at the External Area

1.4 **Summary of EM&A Requirements**

- 1.4.1 The EM&A program requires construction phase environmental site audit. The duties and responsibilities comprise the following:
 - ➤ monitor various environmental parameters, if necessary, as specified in the Contractor's EM&A Manual;
 - > analyze the environmental monitoring and audit data;
 - review the EM&A programme to confirm the adequacy of mitigation measures implemented and the validity of the EIA predictions and to identify and adverse environmental impacts arising;
 - ➤ carry out site inspection to investigate and audit the Contractor's site practice, equipment and work methodologies with respect to pollution control and environmental mitigation, and effect proactive action to preempt problems;
 - ➤ audit and prepare EM&A reports on the site environmental conditions;
 - > report the environmental audit results to the Contractor;
 - ➤ recommend appropriate mitigation measures to the Contractor in case of exceedance of Action and Limit Levels in accordance with the Event and Action Plans; and
 - ➤ adhere to the procedures for carrying out complaint investigation
- 1.4.2 This report presents the environmental monitoring and audit works for the Project in October 2009.

2. ENVIRONMENTAL AUDIT

2.1 Environmental Site Audits

- 2.1.1 Environmental site audits were carried out on weekly basis to monitor the timely implementation of proper environmental management practices and mitigation measures in the Project site.
- 2.1.2 Site audits for the Project in the reporting month were conducted on 6th, 13th, 20th, 27th October 2009. No non-compliance was observed during the site audits. The monthly site audits conducted by the IEC conducted on 23rd Oct. 2009 are attached in APPENDIX B.
- 2.1.3 During site inspections in the reporting month, no non-conformance was identified. The observations and recommendations are summarized in Table 2.1.

Table 2.1 Observations and Recommendations of Site Audits

Parameters	Date	Observations / Recommendations	Remediation/ Follow up
Water Quality	20/10/09	Pond water observed at the structure footing area. The Contractor was reminded to remove it.	This item was rectified on 21/10/09.
	23/10/09	Stockpile of dusty construction material was observed not covered.	This item was rectified on 23/10/09.
Waste/ Chemical	06/10/09	Chemical drums were placed on bare ground. Contractor was reminded to provide drip tray to avoid oil spillage.	This item was rectified on 07/10/09.
Management	13/10/09	Stockpile of dusty construction material was observed not covered. Construction material should be compacted, water sprayed or covered with tarpaulin.	This item was rectified on 14/10/09.
Air	27/10/09	Site haul road should be water sprayed regularly to avoid dust dispersion.	This item was rectified on 27/10/09.

2.2 Status of Environmental Licensing and Permitting

2.2.1 All valid permits/licenses obtained for the Project are summarized in Table 2.2.

 Table 2.2
 Summary of Environmental Licensing and Permit Status

Permit No.	Valid	Period	- Details	Status
remit No.	From To		Details	Status
Environmental Pe	rmit			
EP-249/2006/A	23/10/2006	N/A	Expansion of the existing Ocean Park and reconstruction / modification of its existing facilities.	Valid
Registration of Ch	emical Waste	Producer		
WPN5214-176- W1150-03	13/05/2009	N/A	Waste Disposal (Chemical Waste) (General) Regulation Registration of Waste Producer	Valid
Construction Nois	e Permit			
GW-RS0756-09	10/10/2009	13/03/2010	Notice of Issue of Construction Noise Permit Pursuant to Section 8(6) of the Noise Control Ordinance	Valid
Water Discharge I	License			
WT00004136- 2009	19/06/2009	30/06/2014	Discharge of industrial trade effluent arising from the Sedimentation tank at the construction site (CS02 Rainforest, Ocean Park Redevelopment Project) to communal storm water drain.	Valid
Others				
305349	N/A	N/A	Notification Pursuant to Section 3(1) of the Air Pollution Control (Construction Dust) Regulation	Valid
WFG07578	N/A	N/A	Construction Waste Disposal Billing Account with EPD	Valid

2.3 Status of Waste Management

2.3.1 The amount of waste generated by the construction activities of the Project in the reporting month is attached in APPENDIX C.

2.4 Implementation Status of Environmental Mitigation Measures

2.4.1 According to the Environmental Permit and the Contractor's EM&A Manual, the mitigation measures detailed in the documents are required to be implemented. An updated summary of the EMIS is provided in APPENDIX D.

2.5 Summary of Exceedances

2.5.1 No Action/Limit Level exceedance was reported in the reporting month.

2.6 Implementation Status of Event Action Plan

2.6.1 The Event Action Plans for air quality and construction noise are presented in APPENDIX E.

2.7 **Summary of Complaints and Prosecutions**

2.7.1 No environmental complaint and prosecution related to the Project works was received during the reporting month.

3. FUTURE KEY ISSUES

3.1 Key Issues for the Coming Month

- 3.1.1 Key issues to be considered in the coming month include:
 - Defects Rectification works at Funicular Plaza
 - R.C. Structure at Exhibition House
 - Drainage Works, Retaining Wall Construction, Drawpit Construction, Duct Laying Tower Crane Jib Extension, Guest Diversion, Footbridge Demolition and Rapid Ride Trough Construction at the External Area

3.2 Construction Program for the Next Month

3.2.1 The tentative construction program for the Project is provided in APPENDIX F.

4. CONCLUSIONS AND RECOMMENDATIONS

4.1 Conclusions

- 4.1.1 Four environmental site audits were performed in Oct. 2009. No non-compliance was observed during the site audits.
- 4.1.2 No exceedance of environmental monitoring was reported in the reporting month.
- 4.1.3 No environmental complaint and prosecution related to the project was received in the reporting month.

4.2 Recommendations

4.2.1 According to the environmental audits performed in the reporting month, the following recommendations are suggested:

Dust Impact

• Stockpile of dusty construction material was observed not covered. Construction material should be compacted, water sprayed or covered with tarpaulin.

Water Quality Impact

 Ponding water observed at the excavation trench and footing. Waste water shall only be discharged in accordance with requirement of the permit.

Air Impact

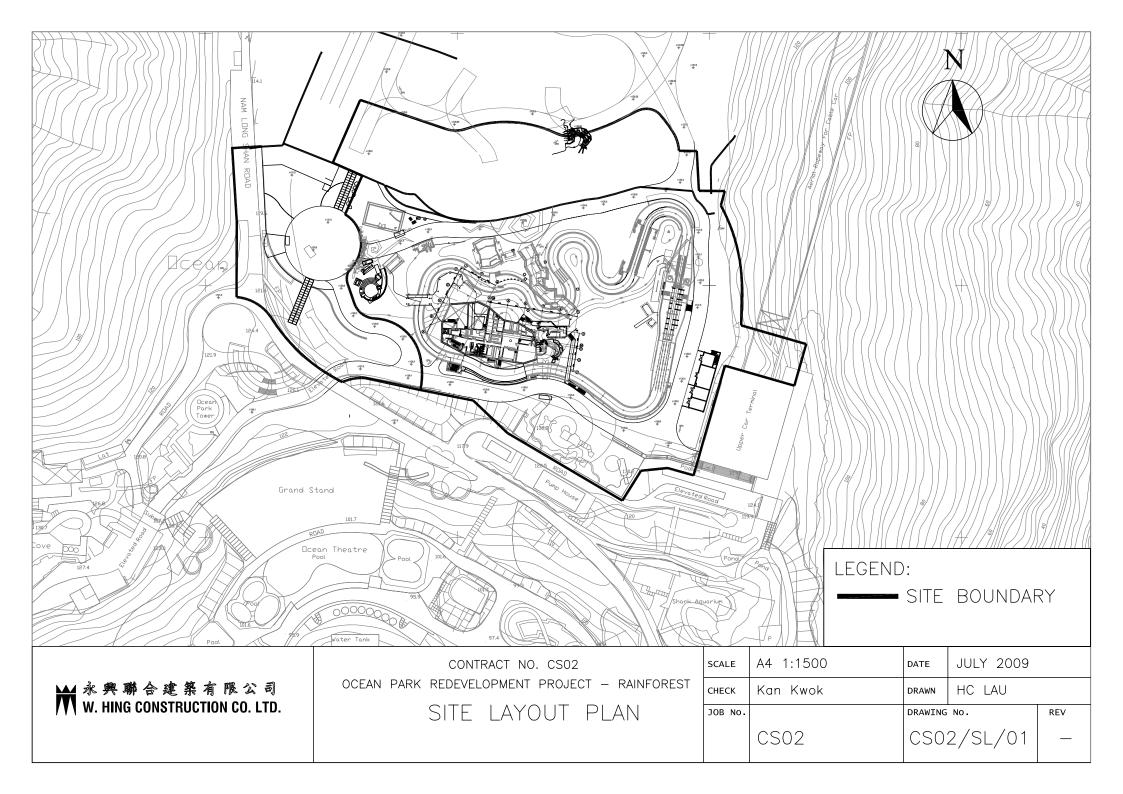
• Site haul road should be water sprayed regularly to avoid dust dispersion.

Chemical Management

• Chemical drums and chemical waste shall be stored in the drip tray to avoid oil spillage.

APPENDIX A

SITE LAYOUT PLAN



APPENDIX B SITE AUDIT SUMMARY

Ocean Park Master Redevelopment Project Contract P007 Independent Environmental Checker

MONTHLY SITE INSPECTION CHECKLIST

Inspection	n Date	30/10/2009	Time	09:30		Inspecte	d By	ем: А	leung
		CW02							ence Yuen
Site Locat	tion	CI07						Contract	or: KKwoK
		CS02						CI07:	
								CS02:	K Yip K Chong
								0302.	Kinong
									
Weather									
Condition	Sur	nny Fine	Overcast	D	rizzle	Rain		Storm	Hazy
Temperatu	re 28°	c	Humidity	H	igh	Moderat	е	Low	
Wind	Calr	n Light	Breeze	Si	trong	Direction	י 🖳		
					Close-c		Yes	No	Photo/Remarks
					on last comme				
	Construction	on Noise			Y/N	obs			
S2.18		cted hours?	ermit (CNP) obtained	for works			V		
\$2.26	Good Site P	ractices:							
	 Are the regularly 		well-maintained and	serviced			<u>/</u>		
		cers or mufflers utilize properly maintained?	zed on construction ed	quipment?			V		
	•	• • •					۱ د		
		obile plant sited far er	_						
		rmittently used mad work periods?	chines and plants s	hut down			1		
	Is the plants any, orie	ant known to emit no nted to direct noise a	oise strongly in one d way from the NSRs?	lirection, if		V			
			structures utilized e	offootivoly			1		
			ening noise from the w			1			
S2.27	Are suitable	quiet plants adopted	?		•				
S2.28	Are movable PME?	e barriers used for bo	th movable PME and	stationary		V			
S2.29		eening materials use	ed achieve the predic	ted noise					
	reduction?				L		j		
S2.30	Are the nois	sy works avoided du ool?	ıring examination per	iod of the					
	Blasting No	oise							
S2.32	Are the N	ISRs informed of the	blasting work in advar	nce?		1			

	 Is sufficient time allowed for alerting all the potential NSRs prior to every blasting work? 		V				
	Are present precedures but in place to slort and minimise only						
	 Are proper procedures put in place to alert and minimise any startling effect on the staff working in Ocean Park? 		1				
	Is the optimal amount of charge used evaluated for noise reduction?		V				
	Landscape and Visual						
S3.10	Consideration on existing surrounding vegetation:						
	Are temporary tree nurseries set up?				 		
	Is "no-intrusion zones" implemented?		<u>; </u>				
	Is the existing vegetation protected from damage?			<i>i</i>			
	Are hill fire prevention measures taken?			<u></u>			
	Is dust and erosion controlled for exposed soil?			<u></u>			
	Are the irrigation networks set up throughout the Establishment Period?		/				
	Is Quarterly Report on existing trees to be retained or transplanted prepared by the Contractor?		~				
S3.11	Consideration on appearance and view:						
	Is the appearance of hoardings suitable?			1/			
	 Is the appearance of construction workers, plants/machines suitable? 			1			
	Are the screening and alignment of the temporary barging point and conveyor system suitable?		<u>/</u>				
	Are the selected security floodlights suitable		<u>i</u>				
	Ecology						
S4.5	Transplantation:						
04.0	Is the transplantation work supervised by a qualified botanist/horticulturalist in the ET?			_			
	Are the transplanted plant species of conservation interest monitored during the first 12 months after transplantation?			<i>V</i>			
S4.7	Construction:						
	 Is the runoff entering watercourses avoided by control measure, especially during heavy rain? 			i/			_
	 Is the site runoff directed to regularly cleaned and maintained silt traps (or oil separators)? 			<i></i>			
	Are sediment traps included in drainage to collect and control construction run-off?			V			
	Is suitable size silt traps or oil interceptor used?			1			
	 Is vegetation survey carried out to determine the feasibility and suitability of individual plants for transplantation? 			~			
	Are the trees located within the works area preserved suitably?			レ			
	Are individual plants of conservation interest transplanted	· · · · · · · · · · · · · · · · · · ·			 		
	prior to the construction phase?						

	 Are the equipments and stockpiles placed in designated works areas and access routes selected on existing disturbed land to minimise disturbance to natural habitats? 		
•	 Are construction activities restricted to the work areas demarcated? 		
	 Are waste skips provided to collect general refuse and construction wastes? 		
	Are the wastes disposed of timely and properly off-site?		
	Is open burning on works sites prohibited?		
	 Are native plant species made use of as far as possible on newly formed land? 		
	Construction Waste		
S5.4	Good Site Practices • Are arrangements made for collection and effective disposal of all wastes generated?		
	 Are the waste management and chemical handling procedures followed? 		CS02()P1080129
	Are sufficient waste disposal points provided?		
	Are the wastes disposed of regularly?		
	 Are appropriate measures taken to minimise windblown litter and dust during transportation of waste by either covering trucks or transporting wastes in enclosed containers? 		
	 Are the drainage systems, sumps and oil interceptors regularly cleaned and maintained? 		
S5.5	Waste Reduction Measures:		**************************************
	 Is the C&D waste from demolition and decommissioning of existing facilities sorted to recover recyclable materials? 		
	 Are different types of wastes segregated and stored in different containers, skips or stockpiles to enhance reuse or recycling and the proper disposal? 		
	 Are aluminium cans segregated in labelled bins and collected by individual collectors for recycling? 	V	
	 Are proper storage and site practices maintained to minimise the potential for damage or contamination of construction material? 		
	 Are the construction materials planned and stocked carefully to avoid unnecessary generation of waste? 	V	
S5.7	General Refuse Is the general refuse stored in enclosed bins or compaction units separate from C&D material?		<u>CI07 GP108</u> 0124
	Is the general refuse removed regularly by a waste collector?		
S5.8	C&D Material	•	
	 Are the excavated materials from site formation of the expansion areas and tunnel construction for the funicular system reused on-site as backfilling material and for landscape works? 		
	 Are the surplus rock and other inert C&D material disposed of at the public fill sites? 		
	Is a waste management plan prepared?		

	 Is a recording system present for the record of amount of wastes generated, recycled and disposed? 		
	 Is the trip-ticket system required in ETWB TCW No.31/2004 followed on site? 		
S5.9	Chemical Wastes Is chemical wastes generated from the works? And if yes,		
	Is the Contractor registered as a Chemical Waste Producer?		
	 Are good quality containers used for separating and storing chemical wastes? 		
	 Are appropriate labels securely attached on each chemical waste container to indicate their corresponding chemical characteristics? 		
	 Is the Contractor licensed to transport and dispose of the chemical wastes? 		
	Land Contamination		
S6.11	 Is the contact of construction workers with contaminated materials minimised by using bulk earth-moving excavator equipment? 	i	
	 Are appropriate cloth, personal protective equipment, hygiene and washing facilities provided to minimise exposure to any contaminated material? 		
	• Is stockpilling of contaminated excavated materials avoided?		
	 Is the use of contaminated soil for landscaping without proper treatment prohibited? 		
	 Are vehicles containing excavated materials covered properly to limit potential dust emissions or contaminated wastewater runoff? 		
	 Is the speed of the trucks carrying contaminated materials controlled? 		
	 Are the necessary waste disposal permits obtained from appropriate authorities in according with Waste Disposal (Chemical Waste) (General) Regulation? 		
	 Are silt removal facilities provided with retention time for silt/sand traps of 5 minutes under maximum flow conditions? 		
	 Are the records maintained for quantity of wastes generated and disposal of? 		
S6.12	Remediation Process Is biopile covered by tarpaulin or low permeable sheet to avoid dust emission?		
	 Is vented air from biopile treated by blower and carbon adsorption system before released to the atmosphere? 		
	 Are the materials which may generate airborne dust emissions adequately wetted prior to and during the loading, unloading and handling operations? 		
	 Are silencers installed at biopile blower to minimise noise impact? 		
	Are quiet plants such as generator and blower used for biopile?		

	 Are the mixing process and other associated material handling activities properly scheduled to minimise potential noise impact? 	V			
	Are impermeable liners placed at the bottom of biopile?]
	Is leachate collection sump construction along the perimeter of biopile?]
	 Is the lachate recycled back to the biopile or truck away to Chemical Waste Treatment Centre for disposal? 	V]
	 Is the mixing of contaminated soils and cement/water/other additive(s) undertaken at a solidification plant to minimise the potential for leaching? 	V			
	 Is a concrete bund construction along the perimeter of the solidification/stabilisation area to prevent runoff? 	\\\\\\\\\\\\\\\\\\\\\\\\\\\\\\\\\\\\\\]
	 Are the loading, unloading, handling, transfer and storage of cement carried out in an enclose system? 				
	 Are the contaminated soils transported by roll-off trucks (contrainerisation)? 	V			
	 Is temporary hoarding provided around the treatment area to minimise the visual impact? 	V			
	Air Quality				
\$7.23	Good Site Practices Is watering carried out regularly with complete coverage to reduce dust emissions from exposed site surfaces and unpaved roads, particularly during dry weather?		<i>i</i>		
	 Is watering frequently carried out for particularly dusty construction areas, temporary stockpiles and areas close to ASRs? 		i/		
	 Are the aggregate or dusty material storage piles covered with their side enclosed to reduce emissions? Or if this is not practicable, is watering applied to aggregate fines? 			V	CW020P1080116
	 Is open stockpiles avoided or covered and placed far enough from the ASRs? 			V	<u> (CW02@P108</u> 0116 <u> CS02@P108</u> 0130
	 Is the dropping height of material restricted to minimise the fugitive dust from unloading/loading? 				
	 Is tarpaulin used to cover all dusty vehicle loads transported to, from and within the site? 		i/		
	 Are vehicle wheel and body washing facilities available at the exit points of the site? 				
	 Are wind shield and dust extraction units or similar dust mitigation measures provided at the loading points? If dust generation is likely during the process, particularly in dry seasons, is water sprinklers provided at the loading site? 		V		
	 Do the vehicles comply with the recommended speed limit of 10 km/h on unpaved roads? 		<u></u>		
	Are dusty activities rescheduled during high-wind conditions?]
	 Are the routing of vehicles and positioning of construction plants at maximum possible distance from the ASRs? 		1		
	 Is suitable buffer zone provided and work areas fenced off with hoarding (not less than 2.4m from ground level)? 		/		
S7.24	Drilling & Blasting				_

	Is watering carried out on the exposed area after blasting?		
	Is vacuum extraction drilling method used?		
	Is the blasting process carefully sequenced?		
	 Is the firing of explosive carried out in the morning prior to opening of the Park? 	V	
S7.25	Crushing Plant Is water sprayed on the crusher?		
	Are fabric filters installed for the crushing plant?		
	Is chute or dust curtain used for controlling dust when transferring materials from crusher to the conveyors?		
S7.26	Barging Point & Conveyor Belt System • Are the conveyors placed within enclosed structures?		
	 Is profiled steel cladding provided at two sides of loading point? 		
	 Are dust suppression sprays installed and operated at the feeding inlet and outlet? 		
	 Is the barging point placed within an enclosed structure incorporating an enclosed chute for material transfer to the barge? 	V	
	 Is a flexible curtain hanged on the enclosed chute to prevent dust emission when excavated materials/rocks transported into the barge? 		
	Water Quality		
S8.3	Site Run-off and Drainage		
	 Are all sewer and drainage connections sealed to prevent debris, soil, sand etc. from entering public sewer before commencing any site formation work? 		
	 Are temporary ditches provided to facilitate runoff discharge into appropriate watercourses, via appropriate sized silt retention pond? 		
	 Are cut-off ditches provided for all major site clearance/excavation works where soils would be exposed to control runoff from the areas? 		
	Are channels, earth/concrete bunds and sand bags deployed to direct surface runoff?		
	 Are catchpits and perimeter channels constructed in advance of relevant site formation works? 		
	 Are the boundaries of earthworks marked and surrounded by dykes or embankments for flood protection? 		
	 Are sand/silt traps and sediment basins provided to remove sand/silt particles from runoff? 		
	 Are silt removal facilities, channels and manholes maintained and deposited silt/grit removed regularly to ensure that these facilities are functioning properly at all times? 		
	Are exposed soil surfaces covered?		
	 Is the water pumped out from foundation excavations discharged into silt removal facilities? 		
	 Are exposed soil areas minimised to reduce potential for increased siltation and contamination of runoff? 		

	 Are earthwork final surfaces well compacted and is subsequent permanent work or surface protection performed immediately? 			<i>i</i> ⁄		
	Is the rainwater pumped out from trenches or excavation directed to silt removal facilities before discharge?	V				
	 Are open stockpiles of construction materials or construction wastes of more than 50m³ covered with tarpaulin during rainstorm? 			V		
	In case of an excavation in rainy seasons: Is temporary exposed slope/soil surfaces covered by tarpaulin as far as practicable?		/			
	 Are intercepting channels provided to prevent storm runoff from washing across exposed soil surfaces? 		i/	·		
	Are surface protection measures and arrangements implemented to prepare for arrival of a rainstorm?		/			
S8.4	Coral Sites					
30.4	 Are enhanced (with the use of flocculants added) sand/silt removal facilities employed for treatment of runoff from the major excavation at the Summit? 			V	ļ	
	• Is a silt curtain system used to enclose the construction phase discharge point at Tai Shue Wan?			<i>i</i> ⁄		
	 Are debris and refuse collected, handled and disposed of properly to avoid entering any nearby water bodies and public drainage system? 			W		
	Are stockpiles of cement and other construction materials kept covered when not being used?			/		
	 Are oils and fuels used and stored in designated areas which have pollution prevention facilities (Fuel tanks and storage areas provided with locks and sited on sealed areas, within bunds of a capacity equality to 110% of the storage capacity of the largest tank)? 		1	~		
	 Are temporary sanitary facilities, such as portable chemical toilets, employed on-site where necessary to hand sewage from the workforce? Is a licensed contractor employed for disposal of waste matter and maintenance of these facilities? 			V		
	 Is a reputable waste collector should be employed by the Contractor to remove general refuse from the site, separately from construction and chemical wastes, on a daily basis to minimize odour, pest and litter impacts. Burning of refuse on construction sites is prohibited by law? 					
	Are aluminium cans recovered from the waste stream and collected separate labelled bins?			i		
	Are office wastes reduced through the recycling of paper?		1	اسرر		
	Are training provided to workers on site cleanliness & waste		- 1	ار		
	management procedure?			V		
	Cultural Heritage					
S10.6	If there is any work planned within one metre of the grave, is a one metre buffer zone provided around the grave and is the grave demarcated by temporary fence?			/		
	Hazard to Life					
S11.3	Good Site Practices:		· / ·			
	Is the area around the magazine free of vegetation?	1	. /			

•	Is the control of (small) fires planned and provided through the following?		
	- Weekly checking of fire fighting equipment and the on-site fire water tank level.		
	 Daily checking of all critical safety equipment on vehicle, including the fire extinguishers. 	<i>i</i>	
	- Maintaining back-up means of fighting fire on the explosive vehicles.	<u> </u>	
	 Providing safety training for drivers and other personnel present during explosive delivery with regard to operating fire hydrants and fighting of explosive fires. 		
•	Is the magazine secured against unauthorised entry and theft of explosive through the following?		
	- Maintaining a list of persons authorised to enter the magazine and ensuring the list is available to the magazine security guard.		
	 Activating an alarm system that limits times at which explosive can be removed from the magazine and connecting the system to central security station. 		
	- Incorporating "Duress code" function in the alarm system.		
	- Maintaining alarm system in good condition.		
•	Is the magazine security guard located separately from the magazine complex?		
•	Is the communication maintained in emergency with the following measures?		
	 Providing non-hazardous electronic equipment for persons working within 60 m of detonators. 		
	- Ensuring availability of phone numbers for all key personnel.		
•	If there is a typhoon signal no. 3 or above, or black rainstorm signal, are all operations at magazine and transport ceased?		
•	is the risk of detonators explosion on vehicle reduced during transit through the following?		
	- Ensuring that magazine within vehicle is lined.		
	- Limiting off-site transport to 5 to 6 a.m. each day.		
	- Escorting vehicles with separate security vehicle when using the public road.		
	 Ensuring that UN 1.4B packaging of detonators remains intact until handed over at blasting site. 		
•	Is the fuel isolation switch available on vehicle to prevent fire spreading in case a fire breaks out?		
•	Is an experienced driver with accident-free record employed for explosive vehicle and security escort?	<u> </u>	
•	Are the drivers checked for health before employing?		
•	Are the vehicles regularly checked to maintain in good condition to reduce chance of accident due to breaking down?		
•	Is the truck fuel fire escalating to cause explosion avoided through the following means?		
	- Ensuring that the Contractor is aware of the potential hazards to site.		

	- Maintaining appropriate fire fighting equipment.		
	- Requiring the Contractor to plan and make emergency arrangements.		
•	Is spare/redundant fire fighting equipment provided?		
•	Can communications be maintained between two vehicles (drivers and security) during the trip to prevent collision of two explosive vehicles in case of an accident?		
•	Are the processes of checking of condition of drivers to suspend any driver of concern carried out?		
	roject specific measures: Is the speed of vehicle limited along the Ocean Park portion of Nam Long Shan Road within 100 m of the explosives magazine to 25 km/hr?		
•	Is other contractors' use of the Ocean Park Internal service road restricted during delivery of explosives, i.e. 6 to 7 a.m?		
•	Is the Ocean Park guard required to call to the magazine guard on an hourly basis when explosives are stored in magazines?		
•	Is the evacuation of part or all of Ocean Park Headland Area arranged in case of the explosive magazine being engulfed in fire?		
•	Is the risk to the public from accidental initation during charging and blasting limited by the following means?		
	- Closing the Ocean Park from commencement of charging holes until completion of blasting each day.		
	 Arranging for relevant authorities to post notices to mariners warning them of blasting operations and advising them to stay away from a strip 100m wide immediately to the east of Headland from commencement of charge holes until completion of blasting each day (i.e. 9 a.m). 		
	 Not operating amusement rides in the event of accidental explosion until confirmed free of critical damage. 	L	
•	If unexploded explosives are found in blasthole(s), is the opening of Ocean Park delayed or is part of the Ocean Park delayed when there are unspent explosives?		
•	Is the opportunity for arson/deliberate initiation of explosive reduced with the following means?		
	- Paying attention to the security alert status from the Government.		
	- Developing a security plan to address high alert level.		
•	Is an emergency plan developed to address uncontrolled fire in magazine area?		
•	Is the transfer of explosives between 5 to 6 a.m agreed by Mines Division?		
•	Is the road surface along the explosive transportation route maintained?		
•	Are the contractor's driver and security escort tested in respect of safety plan? Is the route driven before the driver undertakes the first delivery of explosives?		
•	Is adequate space provided for the explosive vehicle to manoeuvre without reversing close to the magazine to limit		

		the likelihood of vehicle accident?
	•	Is lighting for explosive vehicles provided on temporary road(s)?
S11.4	•	Is ammonium nitrate emulsion (ANE) delivered outside of Park opening times?
		Observation for this month
()	D	Stockfule of idle excavated naterial were not covered.

IEC Representative Environmental Manager Contractor's Representative CW02

Observation for this month

B) Stagnant water and general refuse were accumulated on the deck. The Contractor shall remove them as soon as possible.

IEC Representative

Jes one of the

(Florence Yuen)

Environmental Manager

30 AUNA ((E.) (

Contractor's

Representative

CI07

Kelven "Yip

Observations for this month

- 1 A few oil drums were placed on bareground. Drips tray should be provided to avoid oil spillage
- 2 A stochpile of encavaled material was not covered. Tarparlin sheets should be provided to suppress dust

IEC Representative

Environmental Manager

Contractor's Representative

CS02

Florence Yuen

Andy (could)

Ken Chot

APPENDIX C

SUMMARY OF WASTE GENERATED

W. Hing Construction Co., Ltd. Ocean Park Redevelopment Project Contract No. CS02 - Rainforest

Monthly Summary Waste Flow Table

	Actual Quantities of Inert	t C&D Materials Generated	N		Chemical Waste		B 1 : 1 : 1
Month	Disposed to Fill Bank at Tseung Kwan O	Disposed to Public Fill Barging Point at Quarry Bay / Chai Wan *	Sorting Facilities at	Non-inert C&D Waste disposed to SENT Landfill	disposed to Chemical Waste Treatment Facility at Tsing Yi	Recycle Metals	Packaging and other general refuse (e.g. Plastic, paper wrapping etc.)
	(in tonnes)	(in tonnes)	(in tonnes)	(in tonnes)	(in tonnes)	(in tonnes)	(in tonnes)
May-09	N/A	N/A	N/A	N/A	N/A	N/A	N/A
Jun-09	N/A	N/A	N/A	N/A	N/A	N/A	N/A
Jul-09	N/A	N/A	N/A	N/A	N/A	N/A	N/A
Aug-09	N/A	10.1	N/A	23.74	N/A	N/A	N/A
Sep-09	N/A	152.3	N/A	9.27	N/A	N/A	N/A
Oct-09	N/A	256.09	N/A	20.55	N/A	N/A	N/A
Nov-09							
Dec-09							
Sub-total:	0	418.49	0	53.56	0	0	0

APPENDIX D

ENVIRONMENTAL MITIGATION IMPLEMENTATION SCHEDULE (EMIS)

Mitigation Measures		
egular watering, with complete coverage, to reduce dust emissions from exposed site surfaces and unpaved roads, ly during dry weather.	С	
equent watering for particularly dusty construction areas, temporary stockpiles and areas close to ASRs.	C	
osure and covering of any aggregate or dusty material storage piles to reduce emissions. Where this is not practicable frequent usage, watering shall be applied to aggregate fines.	N/A	
ckpiles shall be avoided or covered. Where possible, prevent placing dusty material storage piles near ASRs.	R	
ng heights from which materials are dropped, as far as practicable to minimize the fugitive dust arising from unloading/	С	
covering of all dusty vehicle loads transported to, from and between site locations.	C	
chicle wheel and body washing facilities at the exit points of the site.	C	
of wind shield and dust extraction units or similar dust mitigation measures at the loading points, and use of water s at the loading area where dust generation is likely during the loading process of loose material, particularly in dry periods.	R	
	C	
ossible, routing of vehicles and positioning of construction plant should be at the maximum possible distance from	N/A N/A	
buffer zone should be provided and the works areas should be fenced off with hoarding. The height of hoarding should as than 2.4m from ground level.	N/A	
t		
rays on the crusher. •	N/A	
ters installed for the crushing plant. •	N/A	
nsferring materials from crusher to the conveyors, chutes or dust curtains would be used for controlling dust.	N/A	
	Equent watering for particularly dusty construction areas, temporary stockpiles and areas close to ASRs. Sosure and covering of any aggregate or dusty material storage piles to reduce emissions. Where this is not practicable frequent usage, watering shall be applied to aggregate fines. Expiles shall be avoided or covered. Where possible, prevent placing dusty material storage piles near ASRs. In the property of all dusty vehicle loads transported to, from and between site locations. In covering of all dusty vehicle loads transported to, from and between site locations. In thicle wheel and body washing facilities at the exit points of the site. In of wind shield and dust extraction units or similar dust mitigation measures at the loading points, and use of water at the loading area where dust generation is likely during the loading process of loose material, particularly in dry periods. In of speed controls for vehicles on unpaved site roads. Ten kilometers per hour is the recommended limit. In ivities should be re-scheduled if high-wind conditions are encountered. In operations are should be provided and the works areas should be fenced off with hoarding. The height of hoarding should as than 2.4m from ground level. It is a specific to the crushing plant. The height of hoarding should be the crusher.	

C Compliance of mitigation measure

NC Non-compliance of mitigation measure

N/A Not Applicable

* Non-compliance but rectified by the contractor

R Recommendation was made during site audit but improved/rectified by the contractor.

APPENDIX D - Summary of Environmental Mitigation Implementation Schedule

Types of Impacts	Mitigation Measures	Status
Construction Dust	ction Barging Point & Conveyor Belt System	
	 The conveyors would be placed within a totally enclosed structure • Profiled steel cladding would be provided at two sides of loading point. • Dust suppression sprays would be installed and operated in strategic locations at the feeding inlet and outlet. The barging point would be placed within a totally enclosed structure incorporating an enclosed chute for material transfer to the barge. Flexible curtain would be hanged on the enclosed chute prevent dust emission when excavated materials/rocks transported into the barge. Some areas of the Park would remain open for visitors during the construction period. Therefore, suitable buffer zones from major construction activities should be provided where practical and the works areas should be fenced off with hoarding during the construction phase. It is recommended to erect hoarding of a height not less than 2.4m from ground level. 	N/A N/A N/A N/A
Construction Noise	Construction Phase	
TVOISE	 Only well-maintained plant should be operated on-site and plant should be serviced regularly during the construction programme Silencers or mufflers on construction equipment should be utilized and should be properly maintained during the construction programme Mobile plant, if any, should be sited as far from NSRs as possible. Machines and plant (such as trucks) that may be in intermittent use should be shut down between work periods or should be 	C C C
	 throttled down to a minimum Plant known to emit noise strongly in one direction should, wherever possible, be orientated so that the noise is directed away from the nearby NSRs Material stockpiles and other structures should be effectively utilized, wherever practicable, in screening noise from on-site construction activities 	C N/A

Remarks:

C Compliance of mitigation measure

NC Non-compliance of mitigation measure

N/A Not Applicable

* Non-compliance but rectified by the contractor

R Recommendation was made during site audit but improved/rectified by the contractor.

APPENDIX D - Summary of Environmental Mitigation Implementation Schedule

Types of Impacts	Mitigation Measures	
Construction Noise	 ◆ In order to reduce the excessive noise impacts at the affected NSRs at the Waterfront during normal daytime working hours, quieter plants are recommended. The Contractors do not have to use specific items of quiet plant adopted in this assessment. The Contractors may use other type of quiet plant, which have the same total SWL, to meet their needs 	С
	 Use of Movable Noise Barrier The use of movable barrier for certain PME could further alleviate the construction noise impacts. In general, 5dB (A) reduction for movable PME and 10dB (A) for stationary PME can be achieved depending on the actual design of movable noise barrier. The Contractor should be responsible for designing of the movable noise barrier with due consideration given to the size of the PME and the requirement of intercepting the line of sight between the NSRs and PME. Barrier material of surface mass in excess of 7kg/m2 is recommended to achieve the predicted screening effect. Exceedance of up to 5dB (A) would be predicted at the OPC Guest Route during the examination periods. Early liaison with the OPC of this impacted area is recommended to plan for the construction programme. Noisy construction activities should be avoided during the examination period as far as practicable so as to reduce the potential noise impact at the area to comply with the noise criterion of 65dB(A). 	C C N/A

Remarks:

C Compliance of mitigation measure

* Non-compliance but rectified by the contractor

NC Non-compliance of mitigation measure

R Recommendation was made during site audit but improved/rectified by the contractor.

APPENDIX D - Summary of Environmental Mitigation Implementation Schedule

Types of Impacts	Mitigation Measures	Status
Ecology	Construction Phase	
	♦ All excavation works carried out close to water bodies shall be carefully controlled to avoid runoff entering watercourses, especially during periods of heavy rain.	C
	• Site runoff shall be directed towards regularly cleaned and maintained silt traps and where appropriate, oil/grease separators to minimize risk of sedimentation and pollution.	N/A
	• Suitable size / capacity silt traps and oil/grease interceptors shall be used.	N/A
	• Noise mitigation measures including the use of quiet construction plant and movable noise barriers shall be implemented to minimize disturbance to habitats adjacent to the work areas.	N/A
	◆ Trees located within the works areas shall be preserved as far as practicable.	C
	Placement of equipment or stockpile in designated works areas and access routes selected on existing disturbed land to minimise disturbance to natural habitats	C
	♦ Construction activities shall be restricted to the work areas that would be clearly demarcated	C
	♦ The work areas shall be reinstated immediately after completion of the works	C
	♦ Waste skips shall be provided to collect general refuse and construction wastes. The wastes would be disposed of timely and properly off-site.	N/A C
	◆ Drainage arrangements shall include sediment traps to collect and control construction run-off	
	♦ Open burning on works sites is illegal, and shall be strictly enforced	C
	♦ Landscaping works on newly formed land shall as far as possible make use of native plant species	C

C Compliance of mitigation measure

* Non-compliance but rectified by the contractor

NC Non-compliance of mitigation measure

R Recommendation was made during site audit but improved/rectified by the contractor.

APPENDIX D - Summary of Environmental Mitigation Implementation Schedule

Types of Impacts	Mitigation Measures	
Water Quality	Quality Construction Runoff and Drainage	
	♦ Before commencing any site formation work, all sewer and drainage connections should be sealed to prevent debris, soil, sand etc. from entering public sewers/drains	С
	Temporary ditches should be provided to facilitate run-off discharge into appropriate watercourses, via appropriately sized/ designed silt retention pond or similar structure. No site run-off should enter artificial ponds. Cut-off ditches should be provided for all major site clearance/ excavation works where soils would be exposed so that instances of uncontrolled run-off from exposed areas would be minimized. As well as channels, earth/ concrete bunds and/ or sand bags, as appropriate, should be deployed to direct surface run-off towards channels. Catchpits and perimeter channels should be constructed in advance of relevant site formation works.	С
	♦ Boundaries of earthworks should be marked and surrounded by dykes or embankments for flood protection, as necessary.	C
	♦ Sand/silt removal facilities such as sand/silt traps and sediment basins should be provided to remove sand/silt particles from runoff to meet the requirements of the Technical Memorandum standard under the Water Pollution Control Ordinance. The design of silt removal facilities should be based on the guidelines provided in ProPECC PN 1/94. All drainage facilities and erosion and sediment control structures should be inspected monthly and maintained to ensure proper and efficient operation at all times and particularly during rainstorms.	С
	• Silt removal facilities, channels and manholes should be maintained and the deposited silt and grit should be regularly removed, at the onset of and after each rainstorm to ensure that these facilities are functioning properly at all times.	С
	◆ Exposed soil surfaces should be covered.	C

- C Compliance of mitigation measure
- * Non-compliance but rectified by the contractor
- NC Non-compliance of mitigation measure
- R Recommendation was made during site audit but improved/rectified by the contractor.

APPENDIX D - Summary of Environmental Mitigation Implementation Schedule

Types of Impacts	VIIIOAIION VIERGII PE	
Water Quality		C C
	◆ Exposed soil areas should be minimized to reduce potential for increased siltation and contamination of runoff.	C C
	• Open stockpiles of construction materials or construction wastes on-site of more than 50m3 should be covered with tarpaulin or similar fabric during rainstorms	С
		R C
	 ◆ Temporary sanitary facilities, such as portable chemical toilets, should be employed on-site where necessary to handle sewage from the workforce. A licensed contractor would be responsible for appropriate disposal of waste matter and maintenance of these facilities 	С

C Compliance of mitigation measure

Non-compliance but rectified by the contractor

NC Non-compliance of mitigation measure

R Recommendation was made during site audit but improved/rectified by the contractor.

APPENDIX D - Summary of Environmental Mitigation Implementation Schedule

Types of Impacts	Mitigation Measures	Status
Waste / Chemical	Good Site Practice	
	• nomination of an approved personnel, such as a site manager, to be responsible for good site practices, arrangements for collection and effective disposal to an appropriate facility, of all wastes generated at the site	С
	 regular cleaning and maintenance programme for drainage systems, sumps and oil interceptors training of site personnel in proper waste management and chemical handling procedures 	N/A
	 training of site personner in proper waste management and chemical mandring procedures provision of sufficient waste disposal points and regular collection for disposal 	R
	appropriate measures to minimise windblown litter and dust during transportation of waste by either covering trucks or by transporting wastes in enclosed containers	С
	Waste Reduction Measures	
	 sort C&D waste from demolition and decommissioning of the existing facilities to recover recyclable portions such as metals segregation and storage of different types of waste in different containers, skips or stockpiles to enhance reuse or recycling of materials and their proper disposal. 	C C
	proper storage and site practices to minimise the potential for damage or contamination of construction materials	C
	• to encourage collection of aluminium cans by individual collectors, separate labelled bins shall be provided to segregate this waste from other general refuse generated by the work force.	С
	plan and stock construction materials carefully to minimise amount of waste generated and avoid unnecessary generation of waste.	С

C Compliance of mitigation measure

* Non-compliance but rectified by the contractor

NC Non-compliance of mitigation measure

R Recommendation was made during site audit but improved/rectified by the contractor.

APPENDIX D - Summary of Environmental Mitigation Implementation Schedule

Types of Impacts	Mitigation Measures	
Waste / Chemical	 General Refuse ◆ General refuse should be stored in enclosed bins or compaction units separate from C&D material. A reputable waste collector should be employed by the contractor to remove general refuse from the site, separately from C&D material. Preferably an enclosed and covered area should be provided to reduce the occurrence of 'wind blown' light material. 	R
	Construction and Demolition Material	
	 ◆ A Waste Management Plan should be prepared. ◆ In order to monitor the disposal of C&D and solid wastes at public filling facilities and landfills and to control fly-tipping, a trip-ticket system should be included. One may make reference to ETWB TCW No.31/2004 for details. ◆ A recording system for the amount of wastes generated, recycled and disposed (including the disposal sites) should be proposed. 	C C
	♦ If chemical wastes are produced at the construction site, the Contractor would be required to register with the EPD as a Chemical Waste Producer and to follow the guidelines stated in the Code of Practice on the Packaging, Labelling and Storage of Chemical Wastes. Good quality containers compatible with the chemical wastes should be used, and incompatible chemicals should be stored separately. Appropriate labels should be securely attached on each chemical waste container indicating the corresponding chemical characteristics of the chemical waste, such as explosive, flammable, oxidizing, irritant, toxic, harmful, corrosive, etc. The Contractor shall use a licensed collector to transport and dispose of the chemical wastes, to either the Chemical Waste Treatment Centre at Tsing Yi, or another licensed facility, in accordance with the Waste Disposal (Chemical Waste) (General) Regulation	С

- C Compliance of mitigation measure
- * Non-compliance but rectified by the contractor
- NC Non-compliance of mitigation measure
- R Recommendation was made during site audit but improved/rectified by the contractor.

APPENDIX E

EVENT ACTION PLANS

APPENDIX E - Event and Action Plan for Construction Noise

Event	Action				
	Contractor's ET	Contractor	PM		
Action Level	 Identify source Notify Contractor and PM Conduct additional noise monitoring to investigate the causes, if necessary Report the investigation results to Contractor and PM Discuss with Contractor for their formulation of remedial measures if the exceedance is related to construction works Conduct additional monitoring to check mitigation effectiveness, if necessary 	 Take immediate action to avoid further exceedance Submit noise mitigation proposals to Contractor's ET and PM. Implement noise mitigation proposals 	 Confirm receipt of notification of failure in writing Notify Contractor Require Contractor to propose remedial measures for the analysed noise problem Ensure remedial measures are properly implemented 		
Limit Level	 Identify source Notify Contractor and PM Conduct additional noise monitoring and analyse Contractor's working procedures to determine possible cause of exceedance, if necessary Provide interim report to Contractor and PM on the causes and proposed action to be taken for the exceedances if exceedance is related to construction works Assess effectiveness by additional monitoring and report Contractor and PM, if necessary If exceedance stops, cease additional monitoring, if any 	 Take immediate action to avoid further exceedance Submit proposals for remedial actions to Contractr's ET, and Pm within 3 working days of notification Implement the agreed proposals Resubmit proposals if problem still not under control. Stop the relevant portion of works as determined by the PM until the exceedance is abated 	 Confirm receipt of notification of failure in writing Notify Contractor Require Contractor to propose remedial measures for the analysed noise problem Ensure remedial measures are properly implemented If exceedance continues, consider what protion of the work is responsible and instruct the Contractor to stop that portion of work until the exceedance is abated. 		

APPENDIX E - Event and Action Plan for Air Quality

Event	Event Action			
	Contractor's ET	Contractor	PM	
Action Level	 Identify source Notify Contractor and PM Conduct additional monitoring to investigate the causes, if necessary Report the investigation results and if exceedance to Contractor and PM 	 Take immediate action to avoid further exceedance and rectify any unacceptable practice. Submit air mitigation proposal and PM for agreement if Contractor's ET indicated that exceedance is related to the construction works Implement agreed proposal within a time scale agreed with PM 	 Confirm receipt of notification of failure in writing Notify Contractor Require Contractor to submit air mitigation proposal Ensure remedial measures are properly implemented 	
Limit Level	 Identify source Notify Contractor and PM Conduct additional monitoring and investigate the causes, if necessary 	 Take immediate action to avoid further exceedance and rectify any unacceptable practice In consultation with the PM, submit air mitigation proposal to PM for agreement within 3 working days of notification if Contractor's ET indicated that exceedances are related to construction works Implement agreed proposal within a time scale agreed with PM Amend working methods if appropriate. 	 Confirm receipt of notification of failure in writing Notify Contractor Require Contractor to submit air mitigation proposal Ensure remedial measures are properly implemented 	

APPENDIX F

TENTATIVE WORKS PROGRAMME

W. Hing Construction Co., Ltd.

Ocean Park Redevelopment Project Contract No.: CS02 – Rainforest

<u>Outline Program</u>

	2009							
	May	Jun	Jul	Aug	Sept	Oct	Nov	Dec
Funicular Plaza						T	T	
Defect Rectification Works								
		T	1	1	T	T	T	
Exhibition House								
Substructure								
Superstructure								
E&M works								
Finishing Works								
External Area								
Substructure								
E&M works								
External Finishing works								