MONTHLY ENVIRONMENTAL MONITORING & AUDIT REPORT

Gammon Construction Limited

Reprovisioning and Upgrading of Salt Water Service Reservoirs in Western District for Water Supplies Department: Twenty-sixth Monthly Environmental Monitoring and Audit Report

October 2009

Environmental Resources Management

21/F Lincoln House 979 King's Road Taikoo Place Island East, Hong Kong Telephone: (852) 2271 3000 Facsimile: (852) 2723 5660 E-mail: post.hk@erm.com http://www.erm.com

MONTHLY ENVIRONMENTAL MONITORING & AUDIT REPORT

Gammon Construction Limited

Reprovisioning and Upgrading of Salt Water Service Reservoirs in Western District for Water Supplies Department: Twenty-sixth Monthly Environmental Monitoring and Audit Report

October 2009

Reference 0067560

For and on behalf of	
ERM – Hong Kong, Limited	l
, 11 T	1 717
Approved by: Fra	nk Wan
Signed: Man	dist
Position:I	Partner
Certified by:	mes /2
(Environmenta	l Team Leader – Marcus Ip)
	/
Date:2	1 October 2 009

This report has been prepared by ERM Hong-Kong, Limited, with all reasonable skill, care and diligence within the terms of the Contract with the client, incorporating our General Terms and Conditions of Business and taking account of the resources devoted to it by agreement with the client.

We disclaim any responsibility to the client and others in respect of any matters outside the scope of the above.

This report is confidential to the client and we accept no responsibility of whatsoever nature to third parties to whom this report, or any part thereof, is made known. Any such party relies on the report at their own risk.

CONTENTS

	EXECUTIVE SUMMARY	I
1	INTRODUCTION	1
1.1	PURPOSE OF THE REPORT	1
1.2	STRUCTURE OF THE REPORT	1
2	PROJECT INFORMATION	3
_		J
2.1	BACKGROUND	3
2.2	CONSTRUCTION ACTIVITIES	3
2.3	STATUS OF ENVIRONMENTAL APPROVAL DOCUMENTS	4
3	ENVIRONMENTAL MONITORING REQUIREMENTS	6
3.1	AIR QUALITY MONITORING	6
3.2	NOISE MONITORING	8
3.3	CULTURAL HERITAGE	10
4	IMPLEMENTATION STATUS OF ENVIRONMENTAL PROTECTION REQUIREMENTS	11
5	MONITORING RESULTS	12
5.1	AIR QUALITY	12
5.2	NOISE	12
5.3	CULTURAL HERITAGE	12
5.4	WASTE MANAGEMENT	12
6	ENVIRONMENTAL SITE AUDITING	14
7	ENVIRONMENTAL NON-CONFORMANCE	15
7.1	SUMMARY OF MONITORING EXCEEDANCE	15
7.2	SUMMARY OF ENVIRONMENTAL NON-COMPLIANCE	15
7.3	SUMMARY OF ENVIRONMENTAL COMPLAINT	15
7.4	SUMMARY OF ENVIRONMENTAL SUMMON AND SUCCESSFUL PROSECUTION	15
8	FUTURE KEY ISSUES	16
8.1	KEY ISSUES FOR THE COMING MONTH	16
8.2	MONITORING SCHEDULE FOR THE COMING MONTHS	16
9	CONCLUSION	17

LIST OF TABLES

Table 2.1	Summary of Construction Activities Undertaken during the
	Reporting Period
Table 2.2	Summary of Current Environmental Licensing, Notification
	and Permit Status
Table 3.1	Air Monitoring Station
Table 3.2	Action and Limit Levels for Air Quality
Table 3.3	TSP Monitoring Equipment
Table 3.4	Noise Monitoring Station
Table 3.5	Action and Limit Level for Construction Noise Monitoring
Table 3.6	Noise Monitoring Equipment
Table 3.7	Monitoring Frequency
Table 3.8	Alert, Action and Alarm Levels
Table 4.1	Status of Required Submission
Table 5.1	Quantities of Different Waste
Table 8.1	Construction Works to be undertaken in the Coming Month

LIST OF ANNEXES

Annex A	Location of Works Areas and Construction Activities during the Reporting period, and Construction Programme
Annex B	Location of Monitoring Stations and Photographs showing Monitoring Stations
Annex C	Monitoring Schedule during the reporting period and coming period
Annex D	Calibration Reports for HVSs and Sound Level Meters
Annex E	Summary of Implementation Status
Annex F	24-hour TSP Monitoring Results
Annex G	Construction Noise Monitoring Results
Annex H	Cultural Heritage Monitoring Results
Annex I	Waste Flow Table

EXECUTIVE SUMMARY

The construction works for Reprovisioning and Upgrading of Salt Water Service Reservoirs in Western District for Water Supplies Department commenced on 21 July 2007. This is the twenty-sixth monthly Environmental Monitoring and Audit (EM&A) report presenting the EM&A work carried out during the period from 21 August 2009 to 20 September 2009 in accordance with the EM&A Manual.

Summary of construction works undertaken during reporting period

The major construction works undertaken during this reporting period were water test for SWSR Nos.1 and 2; and permanent works (wall) for access tunnel.

Environmental Monitoring and Audit Progress

A summary of the monitoring activities in this reporting period is listed below:

24-hour TSP monitoring4 timesConstruction noise monitoring4 timesJoint environmental site auditing4 times

Building settlement monitoring every day except Sundays

and general holidays

Building tilt monitoring at least once every day

Air Quality

Four sets of 24-hour TSP measurements were carried out at the designated monitoring station AM1 during the reporting period. No exceedance was recorded during this reporting period.

Noise

Four sets of 30-minute noise measurements were carried out at the designated monitoring stations NM1 & NM2 during the reporting period. No exceedance was recorded during the reporting period.

Cultural Heritage

Monitoring of potential building movements of the Elliot Treatment Works (ETW) during construction of the Designated Project was conducted during the reporting period. No exceedance of Alarm, Action and Alert Levels in this respect was recorded during this reporting period.

Construction Waste Management

Wastes from this Project include inert construction and demolition (C&D) materials, non-inert C&D wastes and chemical wastes. A total of 18 tonnes non-inert C&D waste, no chemical wastes and no inert C&D materials were generated during the reporting period. The non-inert C&D wastes after segregation were disposed of at SENT Landfill.

Environmental Non-compliance

No non-compliance event was recorded during the reporting period.

No environmental complaint and summons was received in this reporting period.

Future Key Issues

Works to be undertaken in the coming monitoring period are permanent works (wall) for the access tunnel and invert slab and elevated road.

Potential environmental impacts arising from the construction activities in the coming month are expected to be mainly associated with dust, site runoff, waste management and construction noise.

1 INTRODUCTION

ERM-Hong Kong, Limited (ERM) was appointed by Gammon Construction Limited (the Contractor) as the Environmental Team (ET) to implement the Environmental Monitoring and Audit (EM&A) programme for the Reprovisioning and Upgrading of Salt Water Service Reservoirs in Western District for Water Supplies Department (the Project).

1.1 PURPOSE OF THE REPORT

This is the twenty-sixth EM&A report which summarizes the impact monitoring results and audit findings for the EM&A programme during the reporting period from **21 August 2009** to **20 September 2009**.

1.2 STRUCTURE OF THE REPORT

The structure of the report is as follows:

Section 1: **Introduction**

Details the scope and structure of the report.

Section 2: **Project Information**

Summarizes background and scope of the project, site description, construction programme, the construction works undertaken and the status of Environmental Permits/Licenses during the reporting period.

Section 3: Environmental Monitoring Requirement

Summarizes the monitoring parameters, monitoring programmes, monitoring methodologies, monitoring frequency, monitoring locations, Action and Limit Levels, environmental mitigation measures as recommended in the EIA report and relevant environmental requirements.

Section 4: Implementation Status on Environmental Mitigation Measures

Summarizes the implementation of environmental protection measures during the reporting period.

Section 5: **Monitoring Results**

Summarizes the monitoring results obtained in the reporting period.

Section 6: Environmental Site Auditing

Summarizes the audit findings of the weekly site inspections undertaken within the reporting period.

Section 7: Environmental Non-conformance

Summarizes any monitoring exceedance, environmental complaints and environmental summons within the reporting period.

Section 8: Future Key Issues

Summarizes the impact forecast and monitoring schedule for the next three months.

Section 9: Conclusion

2 PROJECT INFORMATION

2.1 BACKGROUND

Project background, associated construction works, organization chart and contact details are all detailed in *Section 2* of the first Monthly EM&A Report.

The potential environmental impacts of the Project have been presented in the Project Profile (PP) "Reprovisioning and Upgrading of Salt Water Service Reservoirs in Western District for Water Supplies Department" (Application No. DIR-150/2007), and an Environmental Permit (EP-279/2007) (EP) for the Project was granted on 4 June 2007. Under the requirements of Condition 3.2 of Environmental Permit EP-279/2007, an EM&A programme as set out in the EM&A Manual is required to be implemented. In accordance with the EM&A Manual, baseline monitoring of air quality and noise is required for the Project.

The construction works commenced on 21 July 2007 and are scheduled to be completed by September 2009. An updated construction programme is shown in *Annex A*.

A Further Environmental Permit (FEP-01/279/2007) (FEP) for the construction phase of the Project was granted to Gammon Construction Limited on 23 October 2007.

The EP and FEP were amended and replaced by EP-279/2007/A and FEP-01/279/2007/A, respectively, on 24 December 2008.

2.2 CONSTRUCTION ACTIVITIES

A summary of the major construction activities undertaken in this reporting period is shown in *Table 2.1*. The locations of the construction activities are shown in *Annex A*.

Table 2.1 Summary of Construction Activities Undertaken during the Reporting Period

Construction Activities Undertaken

- Construction of the Frontwall Roof slab & Staircase;
- Construction of the Overflow Trough;
- Pre-cast concrete panels laying on the Maintenance Walkway;
- Construction to the Water Level Scale;
- Cat Ladder, and Electrode Mounting Plate Installation;
- Pipes Connection to the DN600S.W. In/Out, DN600 O/F, DN300 TMF, DN250 RW, and DN150 W/O;
- E&M works; and
- Shotcreting to the crown of the access tunnel.

2.3 STATUS OF ENVIRONMENTAL APPROVAL DOCUMENTS

A summary of the relevant permits, licences, and/or notifications on environmental protection for this Project is presented in *Table 2.2*.

Table 2.2 Summary of Current Environmental Licensing, Notification and Permit Status

Permit/ Licences/ Notification	Reference	Validity Period	Remarks
Environmental Permit	EP-279/2007	Throughout the construction and operation of the Project	Permit granted on 4 June 2007– superseded by EP- 279/2007/A on 24 December 2008 (see below)
Notification of Construction Works under Air Pollution Control (Construction Dust) Regulation			Reference Number for Notification Pursuant to APC (Construction Dust) Regulation: 001019768
Effluent Discharge Licence	EP880/W10/XX0275	N/A	Discharge of industrial trade effluent into communal storm water drain
Chemical Waste Producer Registration	5919-141-G2336-17	N/A	Chemical waste types: spent paint, acid, alkaline, adhesive, diesel fuel, lubricating oil and bitumen.
Further Environmental Permit	FEP-01/279/2007	Throughout the construction of the Project	Permit granted on 23 October 2007 – superseded by FEP- 01/279/2007/A on 24 December 2008 (see below)
Amended Environmental Permit	EP-279/2007/A	Throughout the construction and operation of the Project	Permit granted on 24 December 2008
Amended Further Environmental Permit	FEP-01/279/2007/A	Throughout the construction of the Project	Permit granted on 24 December 2008
Construction Noise Permit	GW-RS0512-09	18 August 2009 (19:00 hour) to 10 October 2009 (0700 hour)	Permit granted on 14 July 2009
	GW-RS0514-09	14 August 2009 (19:00 hour) to 30 September 2009 (0700 hour)	Permit granted on 14 July 2009

Permit/ Licences/	Reference	Validity Period	Remarks
Notification			
	GW-RS0622-09	19 August 2009	Permit granted on 19
		(19:00 hour) to 5	August 2009
		October 2009	
		(0700 hour)	

ENVIRONMENTAL MONITORING REQUIREMENTS

3.1 AIR QUALITY MONITORING

3.1.1 Monitoring Location

3

In accordance with the EM&A Manual, monitoring of ambient 24-hour Total Suspended Particulates (TSP) level was conducted at the monitoring station listed in *Table 3.1*. A map and a photograph showing the monitoring station are presented in *Annex B*.

Table 3.1 Air Monitoring Station

Monitoring Station	Description
AM1	Chow Yei Ching Building, HKU

3.1.2 Monitoring Parameter, Frequency and Programme

Weekly 24-hour TSP monitoring was conducted in accordance with the requirements stipulated in the EM&A Manual. The monitoring programme for this and the next reporting period is shown in *Annex C*.

3.1.3 Action and Limit Levels

The Action and Limit levels have been established in accordance with the EM&A Manual and are presented in *Table 3.2*.

Table 3.2 Action and Limit Levels for Air Quality

Parameter	Air Monitoring Station	Action Level, μgm ⁻³	Limit Level, μgm ⁻³
24-hour TSP	AM1	173	260

3.1.4 Monitoring Equipment

Continuous 24-hour TSP monitoring was performed using High Volume Samplers (HVS) with appropriate sampling inlets installed, located at the designated monitoring station. The performance specification of HVS complies with the standard method "Determination of Suspended Particulate Matter in the Atmosphere (High Volume Method)" as stipulated in US EPA Standard Title 40, Code of Federation Regulations Chapter 1 (Part 50 Appendix B). Table 3.3 summarizes the equipment that was used in the 24-hour TSP monitoring.

Table 3.3 TSP Monitoring Equipment

Monitoring Station	Equipment	Model (HVS, Calibration Kit)
AM1	HVS, Calibration Kit	GMWS-2310, CM-AIR-43

3.1.5 *Monitoring Methodology*

Installation

The HVS at AM1 were placed at the rooftop of Chow Yei Ching Building at about 33 m above local ground level. The HVS was free-standing with no obstruction.

The following criteria were considered in the installation of the HVS:

- appropriate support to secure the samplers against gusty wind was provided at AM1;
- a minimum of 2-metre separation from walls, parapets and penthouses was required for rooftop samplers;
- no furnace or incinerator flues were nearby;
- airflow around the sampler was unrestricted; and
- permission was obtained to set up the samplers and to gain access to the monitoring stations.

Preparation of Filter Papers by SGS Hong Kong Ltd

- glass fibre filters were labelled and sufficient filters that were clean and without pinholes were selected;
- all filters were equilibrated in the conditioning environment for 24 hours before weighing. The conditioning environment temperature was around 25 °C and not variable by more than \pm 3 °C; the relative humidity (RH) was 40%; and
- SGS Hong Kong Ltd, a HOKLAS accredited laboratory, implements comprehensive quality assurance and quality control programmes.

Field Monitoring

- the power supply was checked to ensure that the HVS was working properly;
- the filter holder and the area surrounding the filter were cleaned;
- the filter holder was removed by loosening the foul bolts and a new filter, with stamped number upward, on a supporting screen was aligned carefully;
- the filter was properly aligned on the screen so that the gasket formed an airtight seal on the outer edges of the filter;
- the swing bolts were fastened to hold the filter holder down to the frame. The pressure applied should be sufficient to avoid air leakage at the edges;

- then the shelter lid was closed and secured with the aluminium strip;
- the HVS was warmed-up for about 5 minutes to establish run-temperature conditions;
- a new flow rate record sheet was set into the flow recorder;
- the flow rate of the HVS was checked and adjusted at around 1.21 m³/min. The range specified in the EM&A Manual was between 0.6 1.7 m³/min;
- the programmable timer was set for a sampling period of 24 hours \pm 1 hour, and the starting time, weather condition and the filter number were recorded;
- the initial elapsed time was recorded;
- at the end of sampling, the sampled filter was removed carefully and folder in half length so that only surfaces with collected particulate matter were in contact;
- it was then placed in a clean plastic envelope and sealed;
- all monitoring information was recorded on a standard data sheet; and
- filters were sent to SGS Hong Kong Ltd for analysis.

Maintenance and Calibration

- the HVS and its accessories were maintained in good working condition, such as replacing motor brushes routinely and checking electrical wiring to ensure a continuous power supply; and
- the flow rate of HVS with mass flow controller were calibrated using an orifice calibrator. Initial calibrations of the dust monitoring equipments were conducted upon installation and prior to commissioning. Five-point calibration was carried out for HVS using Tisch TE-5025 A Calibration Kit. The calibration records for the HVS are given in *Annex D*.

3.2 Noise Monitoring

3.2.1 Monitoring Location

In accordance with the EM&A Manual, monitoring of construction noise impact was conducted at the monitoring stations listed in *Table 3.4*. A map and photographs showing the monitoring stations are presented in *Annex B*.

Table 3.4 Noise Monitoring Station

Monitoring Station	Description
NM1	Tower 3 of The Belcher's
NM2	Starr Hall, HKU

3.2.2 Action and Limit Levels

Action and Limit (A/L) Levels provide an appropriate framework for the interpretation of monitoring results. Interpretation of monitoring results is undertaken through checking them against the Action and Limit (A/L) Levels defined in $Table \ 3.5$.

Table 3.5 Action and Limit Level for Construction Noise Monitoring

Time Period	Action Level	Limit Level
0700 – 1900 hours on normal weekdays	When one documented complaint is received from any one of the sensitive receivers	75 dB(A) (Note)

Acceptable Noise Levels for Area Sensitivity Rating of A/B/C. Limit Level is reduced to 70dB(A) for schools and 65dB(A) during school examination periods.

3.2.3 Monitoring Parameters, Frequency and Programme

Weekly construction noise monitoring was conducted in accordance with the requirements stipulated in the EM&A Manual. The monitoring programme for this and the next reporting period is shown in *Annex C*.

The construction noise levels were measured in terms of A-weighted equivalent continuous sound pressure level (L_{eq}) in decibels dB(A). Supplementary information for data auditing, two statistical sound levels L_{10} and L_{90} ; the levels exceeded for 10 and 90 percent of the time respectively, were also recorded during the monitoring for reference.

3.2.4 Monitoring Equipment and Methodology

Noise measurements were conducted in accordance with the calibration and measurement procedures as stated in *Annex – General Calibration and Measurement Procedures* of *Technical Memorandum on Noise from Construction Work other than Percussive Piling (GW-TM)* issued under the *Noise Control Ordinance (NCO)* (Cap.400).

The sound level meters and calibrator used for the noise measurement, as listed in *Table 3.6*, complies with IEC 651: 1979 and 804:1985 (Type 1) specification. The calibration certificates of the sound level meters are given in *Annex D*.

Table 3.6 Noise Monitoring Equipment

Monitoring Station	Monitoring Equipment
NM1	Rion NL-31
NM2	Rion NL-31

Immediately prior to and following the noise measurements, the accuracy of the measurement equipment was checked using an acoustic calibrator generating a known sound pressure level at a known frequency. Measurements were accepted as the calibration level from before and after the noise measurement agree to within 1.0 dB.

3.3 CULTURAL HERITAGE

3.3.1 Monitoring Location and Methodology

Building settlement markers and building tiltmeters were installed at the monitoring locations which have been agreed with Antiquities and Monuments Office (AMO) of Leisure and Cultural Services Department (LCSD) (*Annex H*). Building settlement marker BS10 was moved for a small distance of about 2m to BS10a due to difficulties in accessing BS10 after the provision of a security office. The tiltmeter at TM10 was replaced by a new piece of equipment with the designation of TM10R on 21 July 2008 subsequent to damages sustained by the original TM10 equipment during a storm. The monitoring frequency during the reporting period is summarized in *Table 3.7*.

Demolition of the former SWSR1 was completed on 25 August 2008 and there is no longer a need to monitor the potential effects of works nearby on the settlement of the structure of the former SWSR1. A building settlement marker, BS14, installed on the former SWSR1 and designated for the monitoring of the movements of this structure was also removed. As BS14 has served its intended purpose and there are other settlement monitoring markers on the ETW itself for settlement monitoring. The termination of monitoring at BS14 was endorsed by EPD on 28 October 2008 on the basis that the removal of BS14 would not affect in any way the monitoring of building settlement movements for the ETW.

Table 3.7 Monitoring Frequency

Instrument	Monitoring Frequency
Building settlement markers	Monitoring was taken every day except Sundays and
	general holidays
Building tiltmeters	Monitoring was taken at least once every day

3.3.2 Alert, Action and Alarm Levels

The Alert, Action and Alarm Levels which were agreed with AMO are presented in *Table 3.8*.

Table 3.8 Alert, Action and Alarm Levels

Instrument		Alert Level	Action Level	Alarm Level
Building	Vertical	12 mm or	20 mm or	25 mm or
settlement		4 mm/day	6 mm/day	8 mm/day
markers	Tilt	1:1000	1:600	1:500
	Horizontal	4 mm	6 mm	8 mm
Building		0.1 Degree	0.15 Degree	0.2 Degree
tiltmeters		(±1.75mm/m)	(±2.62mm/m)	$(\pm 3.49 \text{mm/m})$

4 IMPLEMENTATION STATUS OF ENVIRONMENTAL PROTECTION REQUIREMENTS

Environmental Control Requirements under EIAO

The Contractor has implemented environmental mitigation measures and requirements as stated in the Project Profile (DIR-150/2007), the Environmental Permit, Further Environmental Permit, EM&A Manual and the amended EP and FEP. The implementation status of environmental protection and pollution control/mitigation measures is summarized in *Annex E*. The status of the submissions required under the EP and FEP during the reporting period is presented in *Table 4.1*.

Table 4.1 Status of Required Submission

EP Condition	Submission	Submission Date
Condition 3.3	Submission of twenty-fifth Monthly EM&A	21 September 2009
	Report	

Other Environmental Control Requirements

Mitigation measures including the provision of temporary drainage system, wastewater treatment facilities and sedimentation tanks were implemented by the Contractor to manage and treat construction effluents and runoff. In accordance with the discharge licence issued under *Water Pollution Control Ordinance* (WPCO), effluent sampling and testing for suspended solids is required to be conducted monthly to ensure that the quality of treated effluent at designated discharge points complies with the criteria stipulated in the discharge licence. A total of two effluent samples collected separately at the two discharge points were tested by the Contractor during the reporting period and the test results indicated compliance.

MONITORING RESULTS

5.1 AIR QUALITY

5

Four sets of 24-hour TSP measurements were carried out at the monitoring station AM1 during the reporting period. The monitoring data for 24-hour TSP together with wind data and graphical presentations are presented in *Annex F*. The weather condition during the monitoring period varied from sunny to cloudy. The local impacts near the monitoring station were mainly associated with vehicular emissions from the road traffic along Pok Fu Lam Road. No exceedance of the Action and Limit Levels for 24-hour TSP was recorded during the reporting period.

5.2 Noise

Four sets of 30-minute construction noise measurements were carried out at monitoring stations NM1 & NM2 during the reporting period. The monitoring results together with graphical presentations are presented in *Annex G*. The local impacts observed near the monitoring stations were mainly traffic noise from Pok Fu Lam Road and the concurrent projects undertaken in the vicinity. No exceedance of the Action and Limit Levels for construction noise was recorded during the reporting period.

5.3 CULTURAL HERITAGE

The monitoring results of building settlement markers and tiltmeters were presented in *Annex H*. Instrumentation errors were identified for the tiltmeters on the dates specified below and the relevant instruments were fixed immediately.

- TM02: 23 August and 3 September 2009;
- TM05: 22 August 2009;
- TM09: 23 August and 17 September 2009; and
- TM10R: 21 August 2009.

No exceedance of the Alert, Action and Alarm Levels for building movements was recorded during the reporting period.

5.4 WASTE MANAGEMENT

Wastes from this Project include mainly inert construction and demolition (C&D) wastes and non-inert C&D wastes. Reference has been made to the Monthly Summary Waste Flow Table prepared by Gammon Construction Limited (*Annex I*). The quantities of different types of wastes are

summarized in *Table 5.1* with reference to relevant handling records and trip tickets for this Project. Appropriate measures have been implemented by the Contractor to minimize dust impact associated with waste management (*Annex E*).

Table 5.1 Quantities of Different Waste

Month / Year	Quantity				
	C&D Materials (inert) (a)	C&D Materials (non-inert) (b)	Chemical Wastes		
21 August 2009 – 20 September 2009	0 tonne	18 tonne	0 litre		

Notes:

- (a) Inert C&D materials include bricks, concrete, building debris, rubble and excavated soil.
- (b) Non-inert C&D materials after segregation were disposed of at SENT Landfill.

6 ENVIRONMENTAL SITE AUDITING

Weekly site inspections were carried out by the representatives of the Contractor and the ET. Four site inspections were conducted on 28 August 2009; and 2, 9 and 16 September 2009. No non-compliance event was recorded during the reporting period.

7 ENVIRONMENTAL NON-CONFORMANCE

7.1 SUMMARY OF MONITORING EXCEEDANCE

No exceedance of the Action Level for 24-hour TSP and construction noise was recorded at monitoring stations during the reporting period.

7.2 SUMMARY OF ENVIRONMENTAL NON-COMPLIANCE

No non-compliance event was recorded during the reporting period.

7.3 SUMMARY OF ENVIRONMENTAL COMPLAINT

No complaint was received during the reporting period.

7.4 SUMMARY OF ENVIRONMENTAL SUMMON AND SUCCESSFUL PROSECUTION

No summons was received during the reporting period.

8 FUTURE KEY ISSUES

8.1 KEY ISSUES FOR THE COMING MONTH

Works to be undertaken for the coming monitoring period are summarized in *Table 8.1*.

Table 8.1 Construction Works to be undertaken in the Coming Month

Works to be undertaken

- Site Clearance works for Fire Inspection;
- Water Pipes tests;
- Road Sign Construction; and
- Construction of the Catchpit(s) in the Access Tunnel.

Potential environmental impacts arising from the above construction activities are mainly associated with dust, site runoff, waste management and construction noise.

8.2 MONITORING SCHEDULE FOR THE COMING MONTHS

The tentative schedule of TSP and construction noise monitoring for the next reporting period is presented in *Annex C*. The environmental monitoring will be conducted at the same monitoring locations in this reporting period. The monitoring programme has been reviewed and was considered as adequate to cater for the nature of works in progress.

9 CONCLUSIONS

The Environmental Monitoring and Audit (EM&A) Report presents the EM&A work undertaken during the period from 21 August 2009 to 20 September 2009 in accordance with the EM&A Manual and the requirements under EP-279/2007, FEP-01/279/2007, EP-279/2007/A and FEP-01/279/2007/A.

No exceedance of the Action Level for 24-hour TSP and construction noise was recorded at the monitoring stations during the reporting period.

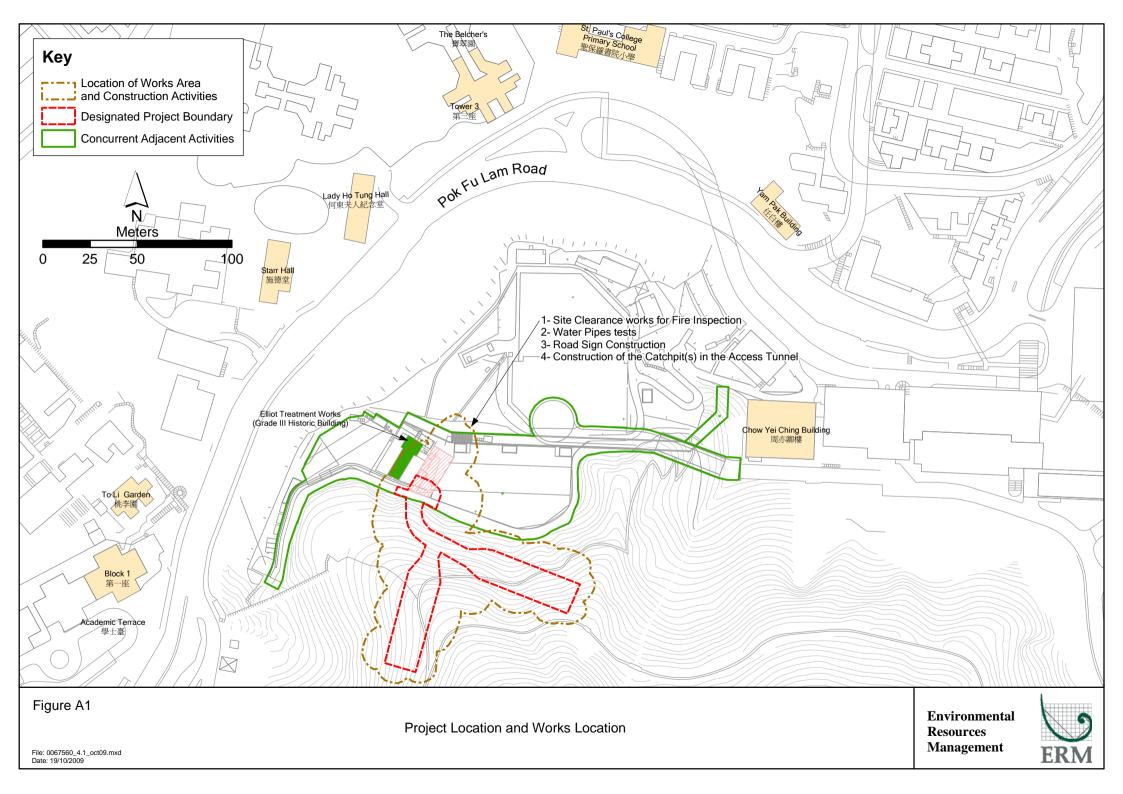
No non-compliance event was recorded during the reporting period.

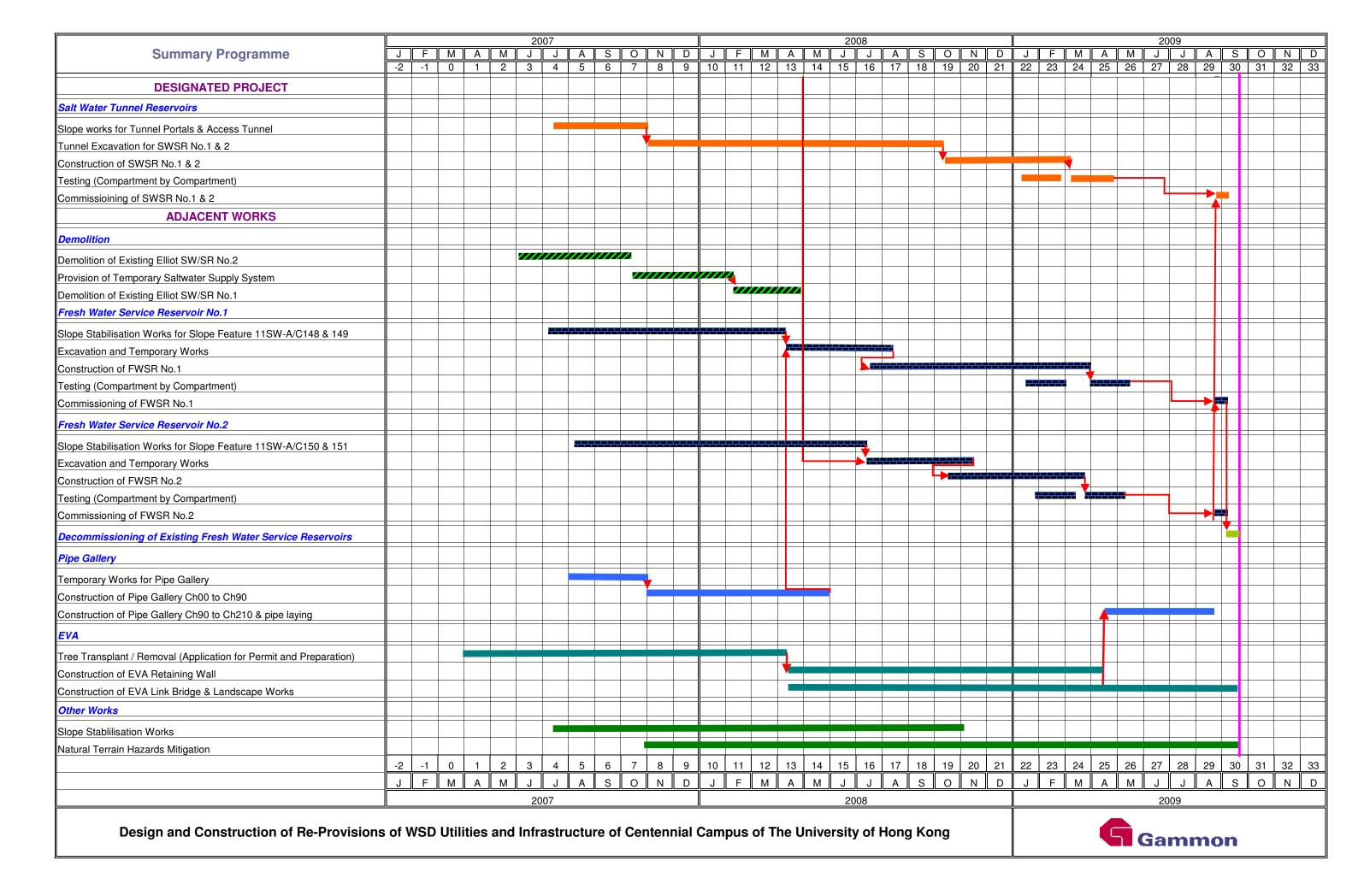
There was no complaint and summons/prosecution received during the reporting period.

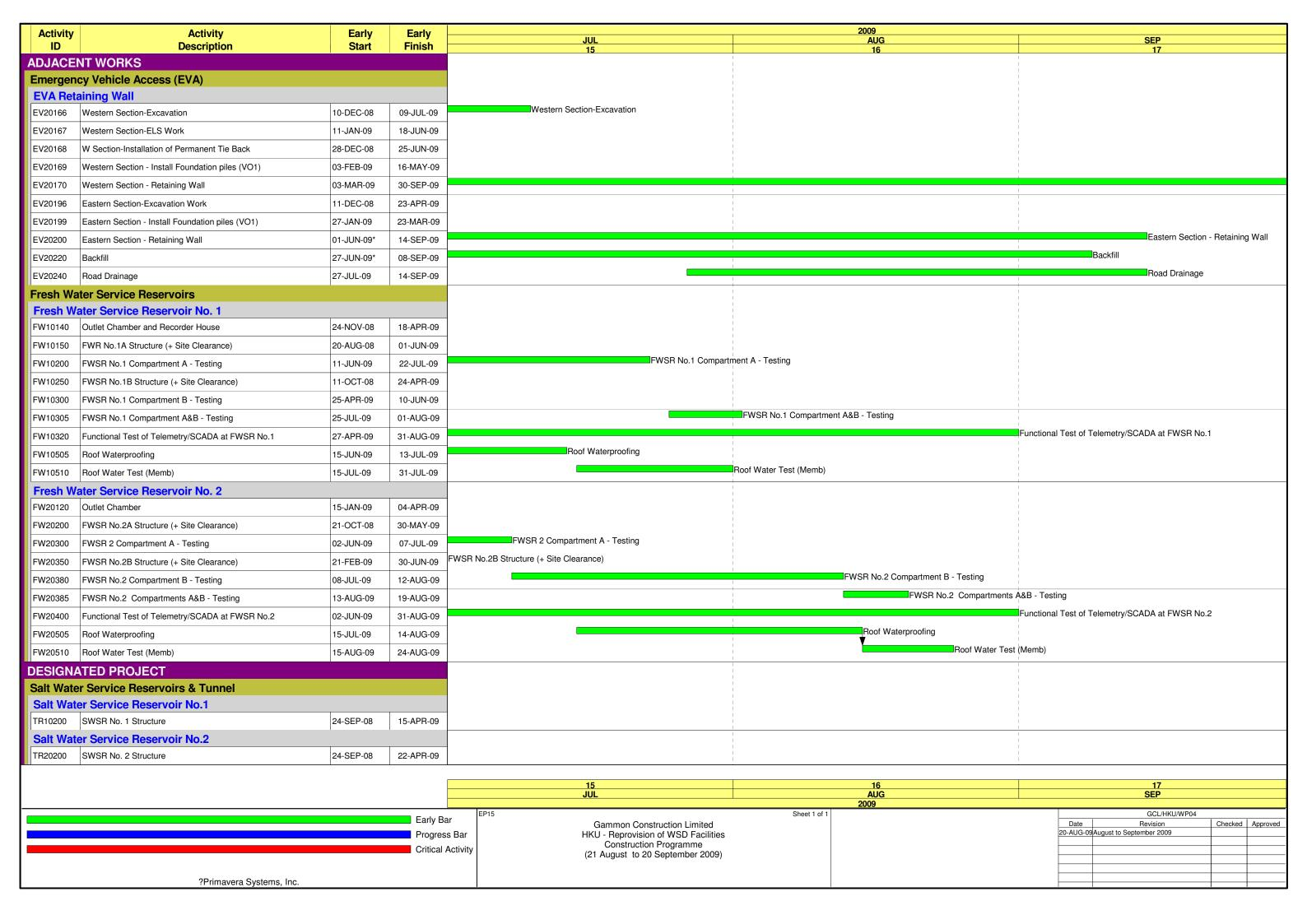
The ET will keep track of the EM&A programme to ensure compliance of environmental requirements and the proper implementation of all necessary mitigation measures.

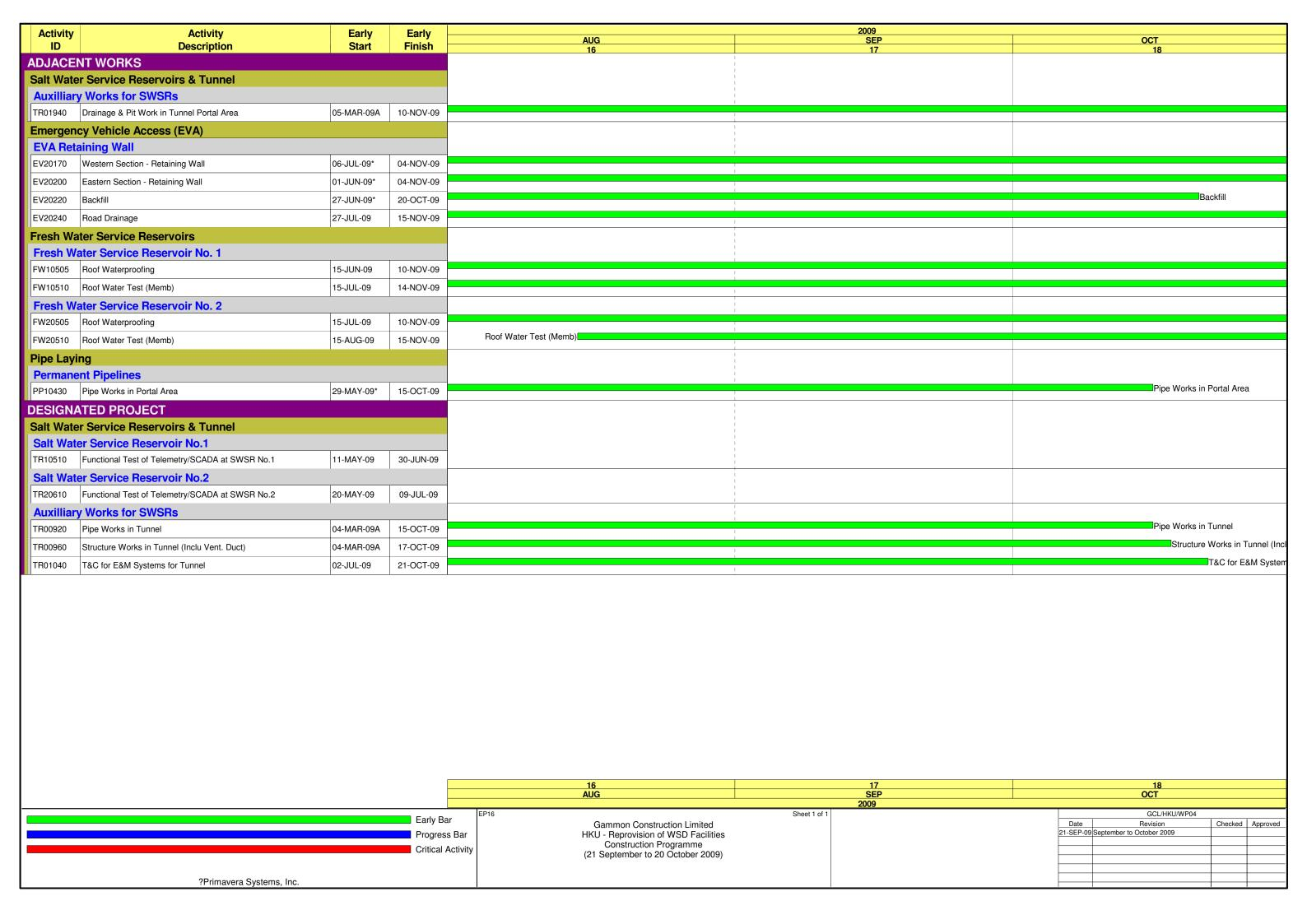
Annex A

Locations of Works Areas and Construction Activities during the Reporting Period, and updated Construction Programme



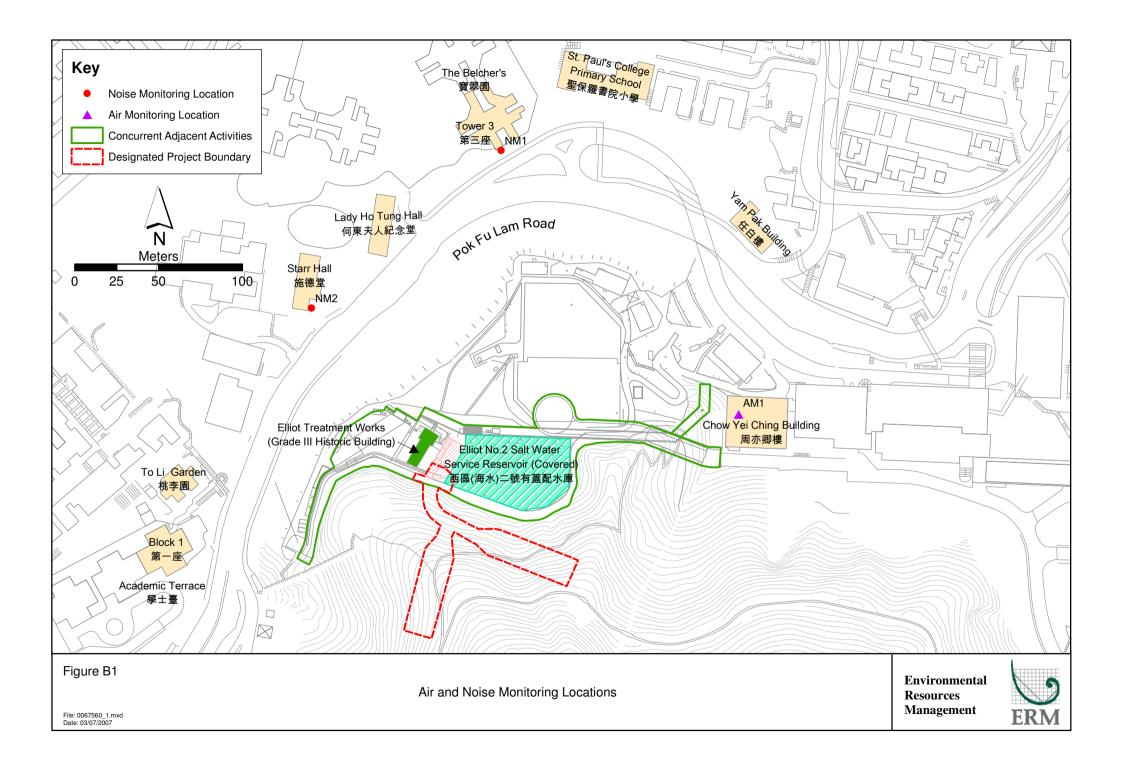






Annex B

Location of Monitoring Stations and Photographs showing Monitoring Stations



Air quality Monitoring Station



Air Quality Monitoring Station (AM1)

Noise Monitoring Station



Noise Monitoring Station (NM1)



Baseline Noise Monitoring Station (NM2)

Annex C

Monitoring Schedule

Reprovisioning and Upgrading of Salt Water Service Reservoirs in Western District for Water Supplies Department Air Quality and Noise Monitoring Schedule - August 2009

Monday	Tuesday	Wednesday	Thursday	Friday	Saturday
					1-Aug
3-Aug	4-Aug	5-Aug	6-Aug	7-Aug	8-Aug
Air Monitoring Noise Monitoring					
10-Aug	11-Aug	12-Aug	13-Aug	14-Aug	15-Aug
Air Monitoring Noise Monitoring					
17-Aug	18-Aug	19-Aug	20-Aug	21-Aug	22-Aug
Air Monitoring Noise Monitoring					
24-Aug	25-Aug	26-Aug	27-Aug	28-Aug	29-Aug
Air Monitoring Noise Monitoring		_	-	-	
31-Aug					
Air Monitoring Noise Monitoring					
	3-Aug Air Monitoring Noise Monitoring 10-Aug Air Monitoring Noise Monitoring Air Monitoring Noise Monitoring Air Monitoring Noise Monitoring 31-Aug Air Monitoring Noise Monitoring	3-Aug 4-Aug Air Monitoring Noise Monitoring 10-Aug 11-Aug Air Monitoring Noise Monitoring 17-Aug 18-Aug Air Monitoring Noise Monitoring Noise Monitoring 24-Aug 25-Aug Air Monitoring Noise Monitoring Air Monitoring Noise Monitoring Air Monitoring Air Monitoring Air Monitoring	3-Aug 4-Aug 5-Aug Air Monitoring Noise Monitoring 10-Aug 11-Aug 12-Aug Air Monitoring Noise Monitoring Air Monitoring Noise Monitoring Air Monitoring Air Monitoring	3-Aug 4-Aug 5-Aug 6-Aug Air Monitoring Noise Monitoring 10-Aug 11-Aug 12-Aug 13-Aug Air Monitoring Noise Monitoring Noise Monitoring Air Monitoring Noise Monitoring Noise Monitoring Noise Monitoring Air Monitoring Noise Monitoring Air Monitoring Noise Monitoring Noise Monitoring Noise Monitoring Air Monitoring Air Monitoring Air Monitoring	3-Aug 4-Aug 5-Aug 6-Aug 7-Aug Air Monitoring Noise Monitoring Noise Monitoring Noise Monitoring Noise Monitoring Noise Monitoring Noise Monitoring Air Monitoring Noise Monitoring Noise Monitoring Noise Monitoring Noise Monitoring Air Monitoring Noise Monitoring Noise Monitoring Air Monitoring Noise Monitoring Air Monitoring Noise Monitoring Noise Monitoring Air Monitoring Noise Monitoring Air Monitoring Air Monitoring Air Monitoring Air Monitoring

Reprovisioning and Upgrading of Salt Water Service Reservoirs in Western District for Water Supplies Department Air Quality and Noise Monitoring Schedule - September 2009

Sunday	Monday	Tuesday	Wednesday	Thursday	Friday	Saturday
	•	1-Sep	2-Sep	3-Sep	4-Sep	
6-Sep	7-Sep	8-Sep	9-Sep	10-Sep	11-Sep	12-Sep
	A: A4 ':					
	Air Monitoring Noise Monitoring					
	Noise Monitoring					
13-Sep	14-Sep	15-Sep	16-Sep	17-Sep	18-Sep	19-Sep
	Air Monitoring					
	Noise Monitoring					
20-Sep	21-Sep	22-Sep	23-Sep	24-Sep	25-Sep	26-Sep
	Air Monitoring					
	Noise Monitoring					
27-Sep	28-Sep	29-Sep	30-Sep			
	Air Monitoring					
	Noise Monitoring					

Reprovisioning and Upgrading of Salt Water Service Reservoirs in Western District for Water Supplies Department Air Quality and Noise Monitoring Schedule - October 2009

Sunday	Monday	Tuesday	Wednesday	Thursday	Friday	Saturday
				1-Oct	2-Oct	3-Oct
4-Oct	5-Oct	6-Oct	7-Oct	8-Oct	9-Oct	10-Oct
	Air Monitoring					
	Noise Monitoring					
11-Oct	12-Oct	13-Oct	14-Oct	15-Oct	16-Oct	17-Oct
	Air Monitoring					
	Noise Monitoring					
18-Oct	19-Oct	20-Oct	21-Oct	22-Oct	23-Oct	24-Oct
	Air Monitoring					
	Noise Monitoring					
25-Oct	26-Oct	27-Oct	28-Oct	29-Oct	30-Oct	31-Oct
25-001	20-001	21-001	20-001	29-001	30-001	31-00
	Air Monitoring					
	Noise Monitoring					

Annex D

Calibration Reports for HVSs and Sound Level Meter

High-Volume TSP Sampler 5-Point Calibration Record

Location

Calibrated by

HKU K.T.Ho

Date

20/7/09

Sampler

Model

GMWS-2310 ACCU-VOL

Serial Number

S/N 1060

Calibration Orfice and Standard Calibration Relationship :

Serial Number

CM-AIR-52

Service Date

15 Dec 2008

Slope (m)

0.057423

Intercept (b)

-0.026110

Correlation Coefficient(r):

0.999909

Standard Condition

Pstd (hpa)

1013

Tstd (K)

298.18

Calibration Condition

Pa (hpa)

1012

Ta(K)

303

Resistance Plate		dH [green liquid] (inch water)	Ž	X=Qstd (cubic meter/min)	IC (indicated flow)	Y	
_1	18 holes	10.2	3.216	1.627	_60	60.4	
2	13 holes	8.6	2,953	1.496	56	56.4	
3	10 holes	6.2	2.507	1.273	47	47.3	
4	7 holes	5.0	2.251	1.146	42	42.3	
5	5 holes	2,8	1.685	0.862	41	31.2	

Sampler Calibration Relationship

Slope(m):38.664 Intercept(b):-1.9935 Correlation Coefficient(r): 0.9994

Checked by: Magnum Fan

Date: 23/7/09



Sun Creation Engineering Limited Calibration and Testing Laboratory

Certificate No.: C092284

Certificate of Calibration

This is to certify that the equipment

Description: Sound Level Meter

Manufacturer: Rion

Model No.: NL-31

Serial No. : 00410224

has been calibrated for the specific items and ranges.

The results are shown in the Calibration Report No. C092284.

The equipment is supplied by

Co. Name: Envirotech Services Co.

Address: Shop 6, G/F., Casio Mansion, 209 Shaukeiwan Road, Hong Kong

Date of Issue: 8 May 2009

Certified by:

The test equipment used for entibration are traceable to the National Standards as specified in this report. This report shall not be reproduced except in full and with prior written approval from this laboratory.

FROM: ENVIROTECH (HK) LTD



輝創工程有限公司

Sun Creation Engineering Limited Calibration and Testing Laboratory

Report No.: C092284

Calibration Report

ITEM TESTED

DESCRIPTION

: Sound Level Meter

MANUFACTURER : MODEL NO.

: NL-31

SERIAL NO.

: 00410224

TEST CONDITIONS

AMBIENT TEMPERATURE : (23 ÷ 2)°C

RELATIVE HUMIDITY : $(55 \pm 20)\%$

LINE VOLTAGE

TEST SPECIFICATIONS

Calibration

DATE OF TEST; 7 May 2009

JOB NO. : IC09-1058

TEST RESULTS

The results apply to the particular unit-under-test only. All results are within manufacturer's specification. (after adjustment) The results are detailed in the subsequent page(s).

The test equipment used for calibration are traceable to National Standards via:

- The Government of The Hong Kong Special Administrative Region Standard & Calibration Laboratory

Tested by: Chan HC Chan

Date: 8 May 2009

The less expopulate result for collibration are traveable to the National Standards as specified in this report. This report shall not be repreduced except to full and with prior written approval from this laboratory.



Sun Creation Engineering Limited Calibration and Testing Laboratory

Report No. : C092284

Calibration Report

- 1. The unit under-test (UUI) was allowed to stabilize in the laboratory for over 24 hours, and switched on to warm up for over 10 minutes before the commencement of the test.
- 2. Self-calibration using the internal standard (after adjustment) was performed before the test 6.1.2 6.4.
- 3. The results presented are the mean of 3 measurements at each calibration point.
- 4. Test equipment:

Equipment (1)

CL280 CL281 <u>Description</u>

40 MHz Arbitrary Waveform Generator Multifunction Acoustic Calibrator Certificate No. C090024 DC090052

- Test procedure : MA101N.
- 6. Results:
- 6.1 Sound Pressure Level

6.1.1 Reference Sound Pressure Level

	UUT	Setting		Applied Value		UUT Reading (dB)		IEC 651 Type 1
Range	Mode	Weight	Response	Level	Fτeq.	Before	After	Spec.
(dB)		<u></u>		(<u>dB)</u>	(kHz)	Adjustment	Adjustment	(dB)
20 - 100	La	A	Fast	94.00	1	* 91.4	94.0	± 0.7

^{*} Out of Mfr's Spec.

6.1.2 Linearity

	UUT	Setting		Applied	Value	UUT
Range (dB)	Mode	Weight	Response	Level (dB)	Freq. (kHz)	Reading (dB)
30 - 120	L,	Λ	Fast	94.00	1	94.0 (Ref.)
				104.00		104.0
		-		114.00		114.3

IEC 651 Type 1 Spec.; + 0.4 dB per 10 dB step and ± 0.7 dB for overall different.

6.2 Time Weighting

6.2.1 Continuous Signal

Γ	UUTS	etting		Applie	d Value	υυτ	IEC 651 Type 1
Range	Mode	Weight	Response	Level	Freq.	Reading	Spec.
(ab)				(dB)	(kHz)	(dB)	(dB)
20 - 100	I. ₆	$\overline{\lambda}$	Fast	94.00	<u> </u>	94.0	Ref.
			Slow		<u></u>	94.0	+ 0.1

The rest agripment used for cambration are traceable to the National Standards as specified in this report. This report shall not be reproduced except in full and with prior written approval from this laboratory.



Sun Creation Engineering Limited Calibration and Testing Laboratory

Report No. : C092284

Calibration Report

6.2.2 Tone Burst Signal (2 kHz)

		<u> </u>	Setting		_Appl	ied Value	τυυ	IEC 651 Type I
	Range	Mode	Weight	Response	Level	Burst	Reading	Spec.
	(dB)				(dB)	Duration	(dB)	(dB)
	20 - 110	L _A	A	Fast	106.00	Continuous	106.0	Ref.
		LAmes				200 ms	105.0	-1.0 ± 1.0
		La		Slow		Continuous	106.0	Ref.
į		L _{iAmex.}		<u> </u>	·	500 ms	_102.0	-4.1:1.0

6.3 Frequency Weighting

6.3.1 A-Weighting

	UUT	Setting		Applie	ed Value	UUT	IEC 651 Type 1
Range (dB)	Mode	Weight	Response	Level (dB)	Freq.	Reading (dB)	Spec. (dB)
20 - 100	$L_{\rm A}$	A	Fast	94.00	31.5 Hz	54.9	-39.4 ± 1.5
					63 Hz	68.1	-26.2 ± 1.5
					125 Hz	78.0	-16.1 ± 1.0
		1			500 Hz	90.8	3.2 ± 1.0
]		l kHz	94.0	Ref.
	ĺ				2 kHz	95.2	+1.2 + 1.0
					4 kHz	94.7	+1.0 ± 1.0
					8 kHz	90.2	-1.1 (+1.5; -3.0)

6.3.2 C-Weighting

	սսու	Setting		Applie	ed Value	ŬŪT	IEC 651 Type 1
Range (dB)	Mode	Weight	Response	Level (dB)	Freq.	Reading (dB)	Spec. (dB)
20 - 100	Le	С	Fast	94.00	31.5 Hz	91.3	-3.0 ± 1.5
					63 Hz	93.4	-0.8 + 1.5
					125 Hz	93.9	~0.2 ± 1,0
			ĺ		500 Hz	94.1	0.0 ± 1.0
					l kHz	94.0	Ref.
					2 kHz	93.8	-0.2 ± 1,0
					4 kHz	<u>92,9</u>	-0.8 ± 1.0
					8 kHz	88.4	-3.0 (+1.5 ; -3.0)

The test equipment used for calibration are traceable to the National Standards as specified in this report. This report shall not be reproduced except in full and with prior written approval from this laboratory.



Sun Creation Engineering Limited Calibration and Testing Laboratory

Report No.: C092284

Calibration Report

6.4 <u>Time Averaging</u>

	UUT	Setting					יוטט	IEC 60804		
Range (dB)	Mode	Weight	Integrating Time	Freq (kHz)	Burst Duration (ms)	Burst Duty Factor	Burst Level (dB)	Equivalent Level (dB)	Reading (dB)	Type I Spec (dB)
20 - 110	1 764	۸	10 500	4	ī	1/10	110.0	100	100 1	± 0.5
1 :		! -				1/102	1	90	90.1	± 0.5
1			60 sec	!		1/103	}	80	80.0	<u>4 1,0</u>
<u> </u>	l	l	5 min		<u> </u>	1/104	<u>L.</u>	70	70.0	± 1.0

Remarks: - Mfr's Spec : 1EC 651 & 1EC 60804 Type I

+ Uncertainties of Applied Value : 94 dB ; 31.5Hz - 125 Hz ; \pm 0.35 dB

500 Hz : ± 0.30 dB 1 kHz : ± 0.20 dB 2 kHz - 4 kHz : ± 0.35 dB 8 kHz : ± 0.45 dB

104 dB : 1 kHz : ± 0.10 dB (Ref. 94 dB) 114 dB : 1 kHz : ± 0.10 dB (Ref. 94 dB) Burst equivalent level : ± 0.2 dB (Ref. 110 dB

continuous sound level)

· The uncertainties are for a confidence probability of not less than 95 %.

Note:

The values given in this Calibration Report only relate to the values measured at the time of the test and any uncertainties quoted will not include allowance for the equipment long term drift, variations with environment changes, vibration and shock during transportation, overloading, mis-handling, or the capability of any other laboratory to repeat the measurement. Sun Creation Engineering Limited shall not be liable for any loss or damage resulting from the use of the equipment.

The test equipment used for calibration are traceable to the National Standards as specified in this report, This report shall not be reproduced except in full and with prior written approval from this laboratory.



輝 創 工 程 有 限 公 司

Sun Creation Engineering Limited Calibration and Yesting Laboratory

Certificate No.: C093472

Certificate of Calibration

This is to certify that the equipment

Description: Sound Level Calibrator

Manufacturer : Rion

Model No.: NC-73

Serial No.: 10997142

has been calibrated for the specific items and ranges. The results are shown in the Calibration Report No. C093472.

The equipment is supplied by

Co. Name: Envirotech Services Co.

Address: Shop 6, G/F., Casio Mansion, 209 Shaukeiwan Road, Hong Kong

Date of Issue: 6 July 2009

The test equipment used for calibration are traceable to the National Standards as specified in this report. This report shall not be reproduced except in fall and with prior written approval from this laboratory.



Sun Creation Engineering Limited Calibration and Testing Laboratory

Report No.; C093472

Calibration Report

ITEM TESTED

DESCRIPTION

: Sound Level Calibrator

MANUFACTURER : MODEL NO.

: NC-73

SERIAL NO.

: 10997142

TEST CONDITIONS

AMBIENT TEMPERATURE : (23 ± 2)°C

RELATIVE HUMIDITY: $(55 \pm 20)\%$

LINE YOUTAGE

TEST SPECIFICATIONS

Calibration

DATE OF TEST: 3 July 2009

JOB NO. : IC09-1664 -

TEST RESULTS

The results apply to the particular unit-under-test only. All results are within manufacturer's specification. The results are detailed in the subsequent page(s).

The test equipment used for calibration are traceable to National Standards via:

- 'The Government of The Hong Kong Special Administrative Region Standard & Calibration Laboratory
- Rohde & Schwarz Laboratory, Germany
- Fluke Everett Service Center, USA
- Agilent Technologies, USA

Tested by :

Date: 6 July 2009

The test equipment used for calibration are traceable to the National Standards as specified in this report. This report shall not be reproduced except in full and with prior written approval from this laborators.

FROM : ENVIROTECH (HK) LTD



Sun Creation Engineering Limited Calibration and Testing Laboratory

Report No.; C093472

Calibration Report

- The unit-under-test (UUT) was allowed to stabilize in the laboratory for over 24 hours before the commencement of the test.
- 2. The results presented are the mean of 3 measurements at each calibration point.
- 3. Test equipment:

Equipment ID TST150A CL129 CL281

<u>Description</u>
Measuring Amplifier
Universal Counter
Multifunction Acoustic Calibrator

Certificate No. C080751 C093121 DC090052

- 4. Test procedure: MA100N.
- 5. Results:

5.1 Sound Level Accuracy

UUT	Measured \	/alue (dB)	Mfr's Spec.	Uncertainty of Measured Value
Nominal Value	Before Adjustment	After Adjustment	(dB)	(d B)
94 dB, 1 kHz	93.9	94.0	± 0.5	± 0.2

5.2 Frequency Accuracy

XX4404X4) 1100G100)		·		
UUT Nominal Value	Measured 1	/alue (Hz)	Mfr's	Uncertainty of Measured Value
(kHz)	Before Adjustment	After Adjustment	Spec.	(Hz)
I	991.7	991,7	1 kHz ± 2 %	± 0.1

Remark: - The uncertainties are for a confidence probability of not less than 95 %.

Note:

The values given in this Calibration Report only relate to the values measured at the time of the test and any uncertainties quoted will not include allowance for the equipment long term drift, variations with environment changes, vibration and shock during transportation, overloading, mis-handling, or the capability of any other laboratory to repeat the measurement. Sun Creation Engineering Limited shall not be liable for any loss or damage resulting from the use of the equipment.



耀 創 工 程 有 限 公 司

Sun Crestion Engineering Limited Calibration and Testing Laboratory

Certificate No.: C093733

Certificate of Calibration

This is to certify that the equipment

Description: Sound Level Meter

Manufacturer: Rion

Model No.: NL-31

Serial No.: 00320533

has been calibrated for the specific items and ranges. The results are shown in the Calibration Report No. C093733,

The equipment is supplied by

Co. Name: Envirotech Services Co.

Address: Shop 6, G/F., Casio Mansion, 209 Shaukeiwan Road,

Hong Kong

Date of Issue: 16 July 2009

Certified by: (han tin (



Sun Creation Engineering Limited Calibration and Tasting I shoratory

Report No.: C093733

Calibration Report

ITEM TESTED

DESCRIPTION

Sound Level Meter

MANUFACTURER:
MODEL NO.:
SERIAL NO.:

Rion NL-31

: 00320533

TEST CONDITIONS

AMBIENT TEMPERATURE : (23 ± 2)°C

RELATIVE HUMIDITY: (55 ± 20)%

LINE VOLTAGE

.

TEST SPECIFICATIONS

Calibration check

DATE OF TEST: 15 July 2009

JOB NO. : IC09-1740

TEST RESULTS

The results apply to the particular unit-under-test only. All results are within manufacturer's specification. The results are detailed in the subsequent page(s).

The test equipment used for calibration are traceable to National Standards via:

- The Government of The Hong Kong Special Administrative Region Standard & Calibration Laboratory
- Rohde & Schwarz Laboratory, Germany
- Fluke Everett Service Center, USA
- Agilent Technologies, USA

Tested by :

Date: 16 July 2009

The rest equipment used for calibration are traceable to the National Standards as specified in this report. This report shall not be reproduced except in full and with prior written approval from this laboratory.



Sun Creation Engineering Limited Calibration and Testing Laboratory

Report No.: C093733

Calibration Report

- 1. The unit-under-test (UUT) was allowed to stabilize in the laboratory for over 24 hours, and switched on to warm up for over 10 minutes before the commencement of the test.
- 2. Self-calibration was performed before the test.
- 3. The results presented are the mean of 3 measurements at each calibration point.
- 4. Test equipment:

Equipment ID CL280 CL281

Description

40 MHz Arbitrary Waveform Generator Multifunction Acoustic Calibrator

Certificate No. C090024 DC090052

- Test procedure: MA101N.
- 6. Results:
- 6.1 Sound Pressure Level

6.1.1 Reference Sound Pressure Level

		JT Setting		Applied	l Value	UUT	IEC 60651
Range	Mode	Frequency	Time	Level	Freq.	Reading	Type I Spec.
(dB)		Weighting	Weighting	(dB)	(kHz)	(dB)	(dB)
50 - 120	La	٨	Fast	94.00	1	94.2	± 0.7

6.1.2 Linearity

	Ul	JT Setting		Applied	Value	υυτ
Range	Mode	Frequency	Time	Level	Freq.	Reading
(dB)		Weighting	Weighting	(dB)	(kHz)	(dB)
30 - 120	L_{λ}	A	Fast	94.00	1	94.2 (Ref.)
1 1)]		104.00		104.2
				114.00		114.2

IEC 60651 Type J Spec. : ± 0.4 dB per 10 dB step and ± 0.7 dB for overall different.

6.2 Time Weighting

6.2.1 Continuous Signal

	UU	T Setting		Applie	d Value	UUT	IEC 60651
Range	Mode	Frequency	Time	Level	Freq.	Reading	Type 1 Spec.
(dB)		Weighting	Weighting	(dB)	(kHz)	(dB)	(dB)
30 - 120	\mathcal{L}_{A}	Λ	Fast	94.00	1	94.2	Ref.
			Slow			94.1	± 0.1

The test equipment used for calibration are traceable to the National Standards as specified in this report. This report shall not be reproduced except in full and with prior written approval from this laboratory.

FROM : ENVIROTECH (HK) LTD



輝創工程有限公司

Sun Croation Engineering Limited Callbration and lesung Laboratory

Report No.: C093733

Calibration Report

6.2.2 Tone Burst Signal (2 kHz)

'	YOUR DESI		· · · · · · · · · · · · · · · · · · ·					
	UUT Setting				Applied Value			IEC 60651
	Range (dB)	Mode	Frequency Weighting	Time Weighting	Lèvel (dB)	Burst Duration	Reading (dB)	Type I Spec. (dB)
	20 - 110	L_{A}	Α	Fast	106.00	Continuous	106.0	Ref.
	Ì	L _{Amax}			}	200 ms	105.0	-1.0 ± 1.0
		L	į	Slow		Continuous	106.0	Ref.
		LAmax		<u> </u>		500 ms	102.0	-4.1 ± 1.0

6.3 Frequency Weighting

6.3.1 A-Weighting

	UU	T Setting		Appl	ied Value	TUU	IEC 60651 Type 1	
Range (dB)	Mode	Frequency Weighting	Time Weighting	Level (dB)	Freq.	Reading (dB)	Spec. (dB)	
30 - 120	L _A	Λ	Fast	94.00	31.5 Hz	55.0	-39.4 ± 1.5	
	}		1		63 Hz	68.3	-26.2 ± 1.5	
					125 Hz	78.3	-16.1 ± 1.0	
]]		I		250 Hz	85.7	-8.6 ± 1.0	
	ļ {		}		500 Hz	91.0	-3.2 ± 1.0	
			[l kH2	94.2	Ref.	
	i i				2 kHz	95.2	+1.2 ± 1.0	
	,		}		4 kHz	94.4	+1.0 ± 1.0	
			ĺ		8 kHz	90.1	-1.1 (+1.5; -3.0)	
			<u> </u>	_	12.5 kHz	83.9	-4.3 (+3.0; -6.0)	

6.3.2 C-Weighting

	UU	T Setting		Appl	ied Value	UUT	IEC 60651 Type 1
Range (dB)	Mode	Frequency Weighting	Time Weighting	Level (dB)	Freq.	Reading (dB)	Spec. (dB)
30 - 120	Lc	С	Fast	94.00	31.5 Hz	91.4	-3.0 ± 1.5
			1	}	63 Hz	93.6	-0.8 ± 1.5
					125 Hz	94.1	-0.2 ± 1.0
]				250 Hz	94.3	0.0 ± 1.0
	{				500 Hz	94.3	0.0 ± 1.0
				į	1 kHz	94.2	Ref.
			1		2 kHz	93.9	-0.2 ± 1.0
			ļ		4 kHz	92,7_	-0.8 ± 1.0
					8 kHz	88.3	-3.0 (+1.5; -3.0)
					12.5 kHz	82.1	-6.2 (+3.0; -6.0)

The rese equipment used the calibration are traceable to the National Standards as specified in this report. This report shall not be reproduced except in full and with prior written approval from this laboratory.



Sun Creation Engineering Limited Calibration and Testing Laboratory

Report No.: C093733

Calibration Report

6.4 Time Averaging

	T)(JT Setting				Applied Val	lle		UUT .	IEC 60804
Range (dB)	Mode	Frequency Weighting	Time Weighting	Freq. (kHz)	Burst Duration (ms)	Burşt Duty Factor	Burst Level (dB)	Equivalent Level (dB)	Reading (dB)	Type ! Spec. (dB)
20 - 110	Lang	Α	10 sec	4	1	1/10	110.0	100	100.3	± 0.5
	\]	}	1/10²	}	90	903	± ().5
İ			60 sec			1/103]	80	80.3	± 1.0
		l	Soun			[/[04	Ţ	70	70.3	± 1,0

Remarks: Mfr's Spec.: IEC 60651 & IEC 60804 Type 1

- Uncertainties of Applied Value: 94 dB: 31.5 Hz - 125 Hz: ± 0.35 dB

250 Hz - 500 Hz : ± 0.30 dB 1 kHz : ± 0.20 dB 2 kHz - 4 kHz : ± 0.35 dB 8 kHz : ± 0.45 dB

12,5 kHz

 $\pm 0.70 \text{ dB}$

104 dB: 1 kHz 114 dB: 1 kHz

: ± 0.10 dB (Ref. 94 dB) : ± 0.10 dB (Ref. 94 dB)

Burst equivalent level

: ± 0.2 dB (Ref. 110 dB

continuous sound level)

- The uncertainties are for a confidence probability of not less than 95 %.

Note

The values given in this Calibration Report only relate to the values measured at the time of the test and any uncertainties quoted will not include allowance for the equipment long term drift, variations with environment changes, vibration and shock during transportation, overloading, mis-handling, or the capability of any other laboratory to repeat the measurement. Sun Creation Engineering Limited shall not be liable for any loss or damage resulting from the use of the equipment.

Annex E

Summary of Implementation Status

Annex E Environmental Mitigation Implementation Schedule

Environmental Protection Measures	Location	Implementation Agent	Implementation Status
Construction Air Quality			
The areas for temporary stockpiling of excavated materials should be provided with enclosed shelters.	Stockpile zone	Contractor	N/A
Stockpile of dusty material outside the cavern and the stockpile zone shelters should be covered entirely with impervious sheeting or sprayed with water or a dust suppression chemical to keep the entire surface wet.	Work areas	Contractor	Δ
Skip hoist for material transport should be totally enclosed by impervious sheeting.	Work areas	Contractor	N/A
Every vehicle should be washed to remove any dusty materials from its body and wheels before leaving a construction site.	Work areas	Contractor	V
The area where vehicle washing takes place and the section of the road between the washing facilities and the exit point should be paved with concrete, bituminous materials or hardcores.	Work areas	Contractor	V
Where a site boundary adjoins a road, streets or other accessible to the public, hoarding of not less than 2.4 m high from ground level should be provided along the entire length except for a site entrance or exit.	Work areas	Contractor	V
Every stock of more than 20 bags of cement should be covered entirely by impervious sheeting placed in an area sheltered on the top and the 3 sides.	Work areas	Contractor	V
All dusty materials should be sheltered, covered entirely or sprayed with water prior to any loading, unloading or transfer operation so as to maintain the dusty materials wet.	Work areas	Contractor	Δ
The height from which excavated materials dropped should be controlled to a minimum practical height to limit fugitive dust generation from unloading.	Work areas	Contractor	V
The load of dusty materials carried by vehicle leaving a construction site should be covered entirely by clean impervious sheeting to ensure dust materials do not leak from the vehicle.	Work areas	Contractor	V

- √ Compliance of Mitigation Measures
- Compliance of Mitigation but need improvement
- x Non-compliance of Mitigation Measures
- ▲ Non-compliance of Mitigation Measures but rectified by Gammon
- Δ Deficiency of Mitigation Measures but rectified by Gammon
- N/A Not Applicable

Environmental Protection Measures	Location	Implementation Agent	Implementation Status
Diesel-powered equipment should be properly maintained to control gaseous emissions.	Work areas	Contractor	√ ·
Regular watering should be provided to the unpaved haul road and dusty material.	All unpaved haul roads, bulldozed material, exposed site areas	Contractor	Δ
Excavation / earth moving operation should be sprayed with water.	Work areas	Contractor	√
Continuous 24-hour TSP monitoring should be conducted at designated location once per week throughout the construction period.	Designated location	ET	√
Construction Noise			
Noise enclosure at the portal of the Project should be provided in accordance with the submitted noise enclosure design plan.	Portal area	Contractor	V
Noise enclosure should be properly maintained to ensure that it is properly functioning throughout the construction stage of the Project.	Portal area	Contractor	V
Idling PME should be switched off.	Work areas	Contractor	√
Noisy PME should be placed inside the cavern or sited as far away from the NSRs as practicable.	Work areas	Contractor	V
Quiet PME should be used as far as practicable.	Work areas	Contractor	√
Stored materials and temporary structures, if applicable, should be sited in practical locations to screen NSRs from noisy on-site construction activities.	Work areas	Contractor	√
Work sequences should be scheduled to avoid the simultaneous use of noisy PME in close proximity to NSRs.	Work areas	Contractor	V
Quieter power units of stationary and earth moving plant with partial or full enclosures or vibratory isolation	All areas	Contractor	√
All plant and equipment to be used on the construction site shall be properly maintained in good operating condition.	All areas	Contractor	V
Construction noise monitoring should be conducted at designated locations once per week throughout the construction period	Designated locations	ET	V
Construction Water Quality			

- $\sqrt{}$ Compliance of Mitigation Measures
- Compliance of Mitigation but need improvement
- x Non-compliance of Mitigation Measures
- ▲ Non-compliance of Mitigation Measures but rectified by Gammon
- Δ Deficiency of Mitigation Measures but rectified by Gammon
- N/A Not Applicable

Environmental Protection Measures	Location	Implementation Agent	Implementation Status
Discharge license for discharge of effluent from the construction site should be applied under the WPCO. The discharge quality must meet the requirements specified in the discharge license. All the runoff and wastewater generated from the works areas should be treated so that it satisfies all the standards listed in the TM-DSS.	-	Contractor	Δ
Provide proper sewage treatment and disposal facilities in the form of chemical toilets for site staff and workers.	Work areas	Contractor	V
Open stockpiles of construction material on the work site should be covered with tarpaulin or similar fabric during rainstorms.	Work areas	Contractor	Δ
Treatment facility (e.g. WetSep) should be provided on site to treat all tunneling groundwater.	Work areas	Contractor	V
All runoff should be properly collected and treated prior to discharge to the stormwater drain.	Work areas	Contractor	Δ
Peripheral interceptor drains around the site boundary should be provided to segregate surface runoff.	Site boundary	Contractor	V
Silt removal facilities, channels and manholes should be maintained and the deposited silt and grit should be removed regularly, at the onset of and after each rainstorm to ensure that these facilities are functioning properly at all times	Work areas	Contractor	Δ
Earthworks final surfaces should be well compacted and the subsequent permanent work or surface protection should be carried out immediately after the final surfaces are formed to prevent erosion caused by rainstorms. Appropriate drainage like intercepting channels should be provided where necessary.	Work areas	Contractor	N/A
Open stockpiles of construction materials (e.g. aggregates, sand and fill material) on sites should be covered with tarpaulin or similar fabric during rainstorms. Measures should be taken to prevent the washing away of construction materials, soil, silt or debris into any drainage system.	Work areas	Contractor	Δ

- √ Compliance of Mitigation Measures
- Compliance of Mitigation but need improvement
- x Non-compliance of Mitigation Measures
- ▲ Non-compliance of Mitigation Measures but rectified by Gammon
- Δ Deficiency of Mitigation Measures but rectified by Gammon
- N/A Not Applicable

Environmental Protection Measures	Location	Implementation Agent	Implementation Status
Manholes (including newly constructed ones) should always be adequately covered and temporarily sealed so as to prevent silt, construction materials or debris from getting into the drainage system, and to prevent storm run-off from getting into foul sewers. Discharge of surface run-off into foul sewers must always be prevented in order not to unduly overload the foul sewerage system.	Work areas	Contractor	Δ
Water used in ground boring and drilling or rock /soil anchoring should as far as practicable be re-circulated after sedimentation. When there is a need for final disposal, the wastewater should be discharged into storm drains via silt removal facilities.	Work areas	Contractor	√
A wheel washing bay should be provided at every site exit if practicable and wash-water should have sand and silt settled out or removed before discharging into storm drains. The section of construction road between the wheel washing bay and the public road should be paved with backfall to reduce vehicle tracking of soil and to prevent site run-off from entering public road drains.	Wheel washing bay	Contractor	
Construction Waste			
Contractor should register as a chemical waste producer if chemical wastes would be produced from the construction activities.	-	Contractor	$\sqrt{}$
Good quality containers compatible with the chemical wastes should be used, and incompatible chemicals should be stored separately. Appropriate labels should be securely attached on each chemical waste container.	Work areas	Contractor	√ ·
The Contractor shall use a licensed collector to transport and dispose of the chemical wastes in accordance with the Waste Disposal (Chemical Waste) (General) Regulation.	Work areas	Contractor	V
Training to site personnel in proper waste management and chemical handling procedures should be provided.	Work areas	Contractor	V
Regular cleaning and maintenance programme for drainage systems, sumps and oil interceptors should be conducted.	Work areas	Contractor	Δ

- $\sqrt{}$ Compliance of Mitigation Measures
- Compliance of Mitigation but need improvement
- x Non-compliance of Mitigation Measures
- ▲ Non-compliance of Mitigation Measures but rectified by Gammon
- Δ Deficiency of Mitigation Measures but rectified by Gammon
- N/A Not Applicable

Environmental Protection Measures	Location	Implementation Agent	Implementation Status
Appropriate measures to minimize windblown litter and dust during transportation of waste by either covering trucks or by transporting wastes in enclosed containers should be implemented.	Work areas	Contractor	√
Sufficient waste disposal points and regular collection of waste should be provided.	Work areas	Contractor	V
Sorting of demolition debris and excavated materials from demolition works to recover reusable/recyclable portions (ie soil, broken concrete, metal, etc) should be implemented.	All areas	Contractor	V
Different types of waste should be segregate and stored in different containers, skips or stockpiles to enhance reuse or recycling of materials and their proper disposal.	Work areas	Contractor	V
Encourage collection of aluminum cans by individual collectors by providing separate labeled bins to enable this waste to be segregated from other general refuse generated by the work force.	Work areas	Contractor	V
Proper storage and site practices should be implemented to minimize the potential for damage to contamination of construction materials.	Work areas	Contractor	V
Construction materials should be carefully planned and stocked to minimize amount of waste generated and avoid unnecessary generation of waste.	Work areas	Contractor	V
General refuse should be stored in enclosed bins or compaction units separate from C&D material. A reputable waste collector should be employed by the contractor to remove general refuse from the site, separately from C&D material. Preferably an enclosed and covered area should be provided to reduce the occurrence of 'wind blown' light material.	Work areas	Contractor	√
A Waste Management Plan should be prepared in accordance with ETWB TCW No. 19/2005 and to be implemented throughout the construction stage.	Work areas	Contractor	V

- $\sqrt{}$ Compliance of Mitigation Measures
- Compliance of Mitigation but need improvement
- x Non-compliance of Mitigation Measures
- Non-compliance of Mitigation Measures but rectified by Gammon
- Δ Deficiency of Mitigation Measures but rectified by Gammon
- N/A Not Applicable

Environmental Protection Measures	Location	Implementation Agent	Implementation Status
A recording system with details on the amount of wastes and construction and demolition material generated, recycled and disposed (including the disposal sites) should be developed in accordance with ETWB TCW No.31/2004.	Work areas	Contractor	√ ·
Ecology			
No construction works should be carried out on the ground surface within the secondary woodland habitat as shown in Figure 2 of Environmental Permit EP-279/2007. Fence or hoardings should be provided along the boundary to prevent vehicles movement, and encroachment of personnel, onto adjacent woodland areas.	Woodland areas	Contractor	V
No construction discharge should be discharged into the two natural seasonal streams as shown in Figure 2 of Environmental Permit EP-279/2007.	Work areas	Contractor	√
Storm water runoff should be directed into existing drainage channel via silt removal facility.	Work areas	Contractor	V
Channels, bunds or sand bag barriers will be provided on site to properly direct site runoff to such silt removal facilities.	Work areas	Contractor	Δ
Landscape and Visual			
Site hoarding, roof covers, noise barriers and offices should be coloured to complement the surrounding landscape and to minimize visual impacts.	Site boundary	Contractor	V
The Contractor should maintain the site in a neat and tidy state during construction phase.	All areas	Contractor	V
The portal should be finished with materials and finishes that complement the surrounding landscape and are of low reflectivity.	All areas	Contractor	N/A
New plantings should be installed at the location that is not conflicts with the completion of the reprovisioning works.	All areas	Contractor	N/A
Cultural Heritage			
Fencing should be erected around the entire Elliot Treatment Works.	Elliot Treatment Works	Contractor	\vee

- $\sqrt{}$ Compliance of Mitigation Measures
- Compliance of Mitigation but need improvement
- Non-compliance of Mitigation Measures
- ▲ Non-compliance of Mitigation Measures but rectified by Gammon
- Δ Deficiency of Mitigation Measures but rectified by Gammon
- N/A Not Applicable

Environmental Protection Measures	Location	Implementation Agent	Implementation Status
Concurrent construction works of the Project with the adjacent works should be carefully planned to minimize the potential building movement on the Elliot Treatment Works.	Elliot Treatment Works	Contractor	√
Monitoring should be conducted at designated locations in accordance with the EM&A Manual.	Designated locations	Contractor	V

- √ Compliance of Mitigation Measures
- Compliance of Mitigation but need improvement
- x Non-compliance of Mitigation Measures
- ▲ Non-compliance of Mitigation Measures but rectified by Gammon
- Δ Deficiency of Mitigation Measures but rectified by Gammon
- N/A Not Applicable

Annex F

24-hour TSP Monitoring Results

Impact 24-hr TSP Monitoring Results

24-hour TSP Monitoring Results at Station AM1 (Rooftop of Chow Yei Ching Building)

Date	Filter W	/eight (g)	Flow Rate (m³/min.)		Elapse Time		Sampling	Conc.	Weather	Ave. Air	Particulate	Av. flow	Total vol.
	Initial	Final	Initial	Final	Initial	Final	Time(hrs.)	(μg/m ³)	Condition	Temp. (°C)	weight(g)	(m³/min)	(m ³)
24-Aug-09	2.7907	2.9674	1.14	1.14	12061.1	12085.1	24.0	108	Sunny	31	0.1767	1.14	1641.6
31-Aug-09	2.7919	2.9534	1.14	1.14	12085.1	12109.1	24.0	98	Sunny	30	0.1615	1.14	1641.6
7-Sep-09	2.7948	2.9712	1.14	1.14	12109.1	12133.1	24.0	107	Sunny	31	0.1764	1.14	1641.6
14-Sep-09	2.7986	2.9203	1.14	1.14	12133.1	12157.1	24.0	74	Cloudy	28	0.1217	1.14	1641.6

 Min
 74

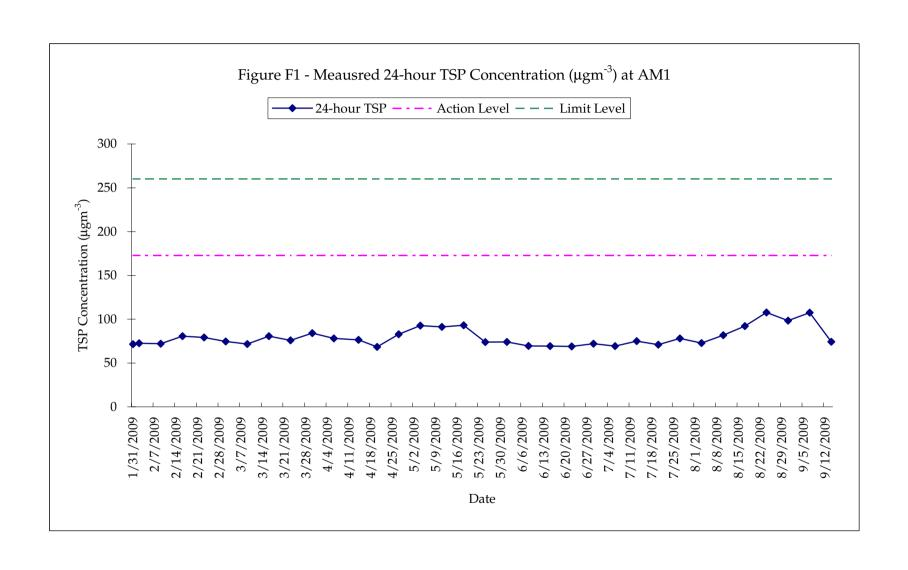
 Max
 108

 Average
 97

Meteorological Data Extracted from King's Park Stations of the Hong Kong Observatory

			King's Park Station								
Date	Weather	Average Air Temperature (°C)	Average Wind Speed (km/h)	Average Relative Humiditiy (%)	Total Rainfall (mm) (1)	Prevailing Wind Direction (Degrees)					
24-Aug-09	Sunny	30.0	8.3	72.0	0.0	110					
31-Aug-09	Sunny	29.7	6.7	73.0	0.5	100					
7-Sep-09	Sunny	29.5	10.8	72.0	0.0	110					
14-Sep-09	Cloudy	27.8	19.5	80.0	46.5	50					

Remark: (1) Rainfall measured in increment of 0.5 mm. Amount of < 0.5 mm cannot be detected;



Annex G

Construction Noise Monitoring Results

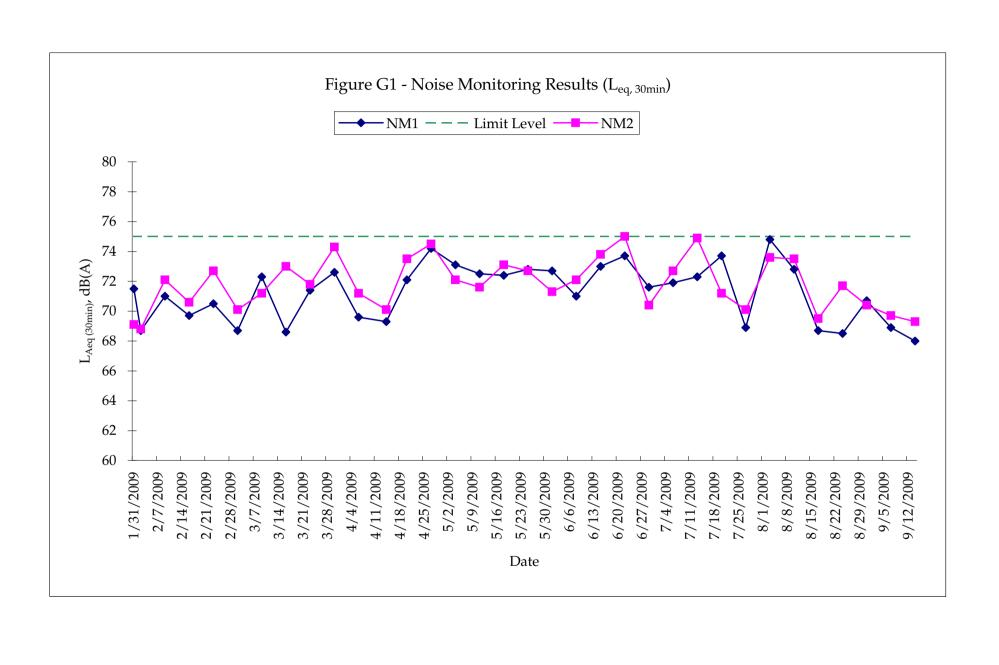
Construction Noise Monitoring Results

Monitoring Location: NM1 - Refuge Floor of Tower 3, The Belcher's

Date	Measurement Period, hours		Measured Noise Level, dB(A)			Noise Criteria,	Compliance	
	Start	End	L_{eq}	L ₁₀	L ₉₀	L _{eq(30mins)} , dB(A)		Remark
24-Aug-09	10:15	10:45	68.5	70.3	66.6	75.0	Y	-
31-Aug-09	10:50	11:20	70.7	71.8	69.5	75.0	Y	-
7-Sep-09	10:15	10:45	68.9	70.5	66.9	75.0	Y	-
14-Sep-09	9:55	10:25	68.0	69.5	65.9	75.0	Y	-

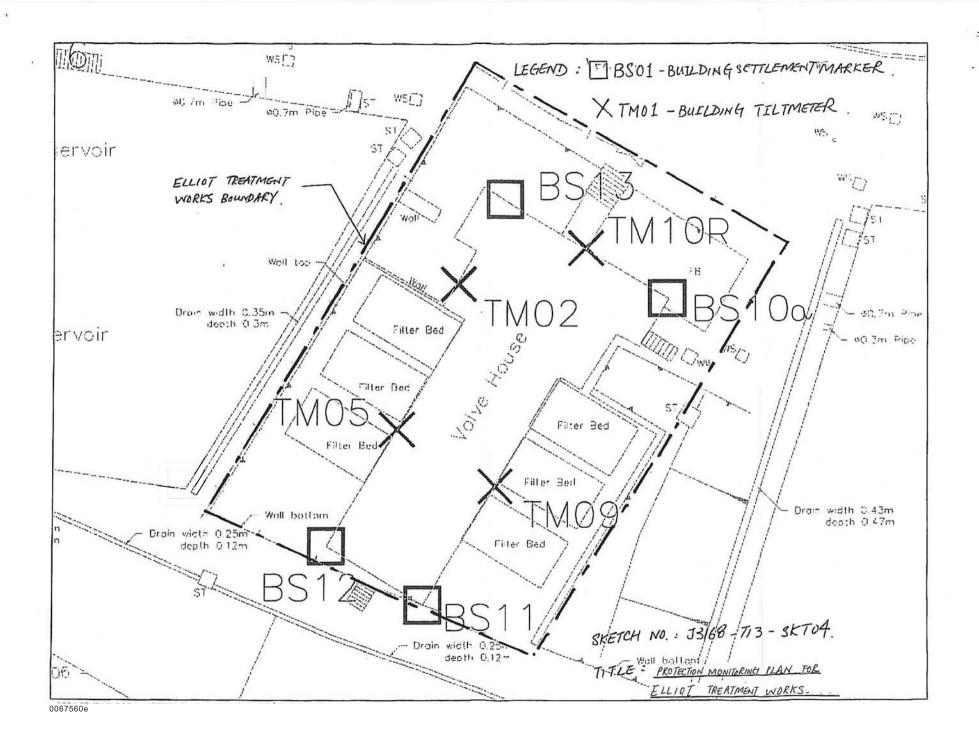
Monitoring Location: NM2 - Roof of Starr Hall

Date	Measurement Period, hours		Measured Noise Level, dB(A)			Noise Criteria,	Compliance	
	Start	End	L_{eq}	L ₁₀	L ₉₀	L _{eq(30mins)} , dB(A)		Remark
24-Aug-09	11:03	11:33	71.7	73.8	69.8	75.0	Y	-
31-Aug-09	11:31	12:01	70.4	71.4	69.1	75.0	Y	-
7-Sep-09	11:00	11:30	69.7	71.7	67.1	75.0	Y	-
14-Sep-09	10:40	11:10	69.3	70.9	67.0	75.0	Y	-



Annex H

Cultural Heritage Monitoring Results





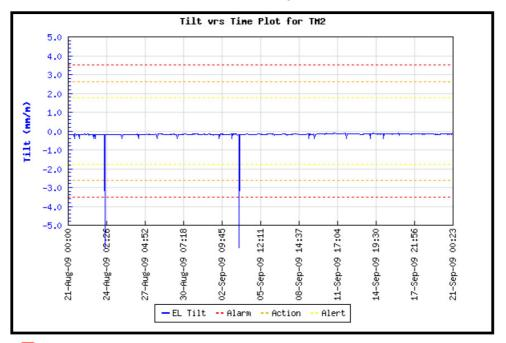
ELECTROLEVEL TILT SENSOR MONITORING RECORD SHEET

Instrument ID: TM2 Type: Electro Level

Easting: 831797.083 Northing: 816014.766 Initial Level: 92.664 mPD

Location: Valve House

Remark: Radio Transmitter Serial No. 50348; +ve Reading => Rotation towards West South





The University of Hong Kong Gammon J3168 Reprovisioning Works for HKU Centennial Campus

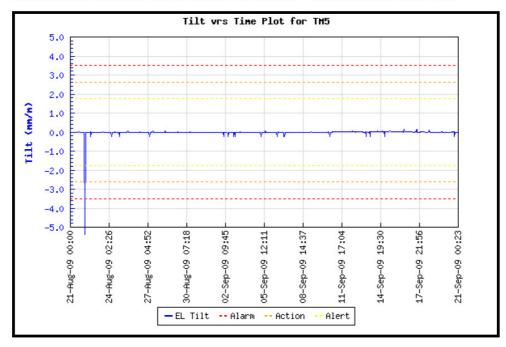
ELECTROLEVEL TILT SENSOR MONITORING RECORD SHEET

Instrument ID: TM5 Type: Electro Level

Easting: 831792.223 Northing: 816014.081 Initial Level: 92.714 mPD

Location : Valve House

Remark: Radio Transmitter Serial No. 50194; +ve Reading => Rotation towards West South





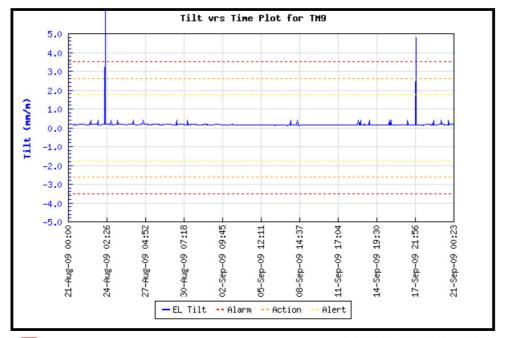
ELECTROLEVEL TILT SENSOR MONITORING RECORD SHEET

Instrument ID: TM9 Type: Electro Level

Easting: 831797.988 Northing: 816000.532 Initial Level: 92.709 mPD

Location: Valve House

Remark: Radio Transmitter Serial No. 50284; +ve Reading => Rotation towards North East





The University of Hong Kong Gammon J3168 Reprovisioning Works for HKU Centennial Campus

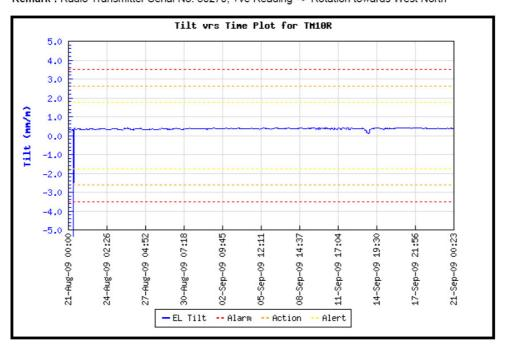
ELECTROLEVEL TILT SENSOR MONITORING RECORD SHEET

Instrument ID : TM10R Type : Electro Level

Easting: 831805.802 Northing: 816017.577 Initial Level: 92.744 mPD

Location: Valve House

Remark : Radio Transmitter Serial No. 50270; +ve Reading => Rotation towards West North



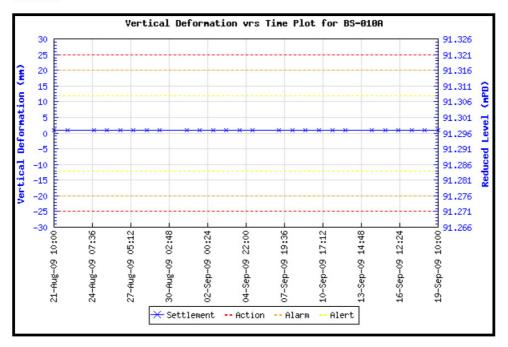


SETTLEMENT MONITORING RECORD SHEET

Instrument ID: BS-010A Type: Building Settlement Marker Type DMP5

Easting: 831808.247 Northing: 816016.001 Initial Level: 91.296 mPD Location: Valve House

Remark:





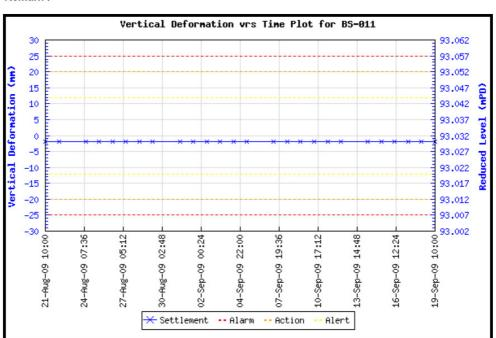
The University of Hong Kong Gammon J3168 Reprovisioning Works for HKU Centennial Campus

SETTLEMENT MONITORING RECORD SHEET

Instrument ID: BS-011 Type: Building Settlement Marker Type DMP5

Northing: 815997.133 Initial Level: 93.032 mPD Easting: 831795.830

Location : Valve House



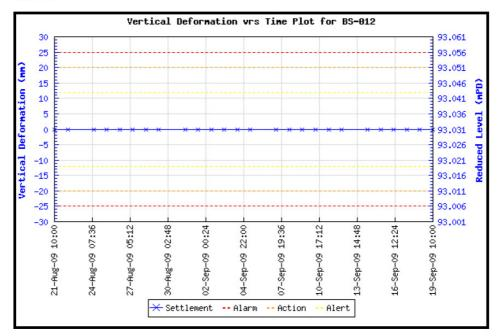


SETTLEMENT MONITORING RECORD SHEET

Instrument ID: BS-012 Type: Building Settlement Marker Type DMP5

Easting: 831796.239 Northing: 816000.503 Initial Level: 93.031 mPD Location: Valve House

Remark:





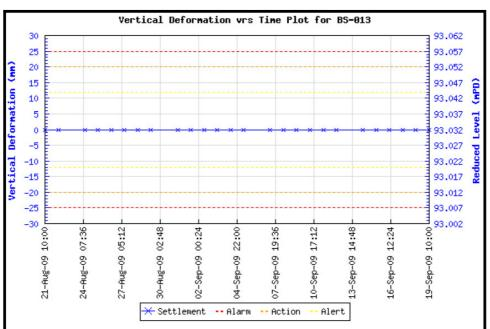
The University of Hong Kong Gammon J3168 Reprovisioning Works for HKU Centennial Campus

SETTLEMENT MONITORING RECORD SHEET

Instrument ID: BS-013 Type: Building Settlement Marker Type DMP5

Easting: 831800.605 Northing: 816020.664 Initial Level: 93.032 mPD

Location : Valve House



Annex I

Waste Flow Table

Re-provisioning and Upgrading of Salt Water Service Reservoirs in Western District for Water Supplies Department

Name of Project Proponent: The University of Hong Kong

Project Commencement Date: 21 July 2007 Construction Completion Date: July 2009

Monthly Summary Waste Flow Table for Year 2009

	Act	ual Quantities o	of inert C&D N	Materials (in 10	³ Kg) ⁽¹⁾	Actual Quantities of C&D Wastes (in 10 ³ Kg) (4)									
Period	Total Quantity Generated	Broken Concrete (2)	Reused in the Contract	Reused in other Projects (3)	Disposed as Public Fill	Metals		Plastic		Paper/cardboard packaging		Chemical Waste (L)		Other waste (e.g. general refuse)	
	(a)	(b)	(c)	(d)	(a)-(b)-(c)-(d)	Recycle	Disposal	Recycle	Disposal	Recycle	Disposal	Recycle	Disposal	Disposal	
21 Dec 08 – 20 Jan 09	50	0	0	0	50	0	0	0	0	0	0	0	0	12	
21 Jan 09 – 20 Feb 09	0	0	0	0	0	0	0	0	0	0	0	0	0	12	
21 Feb – 20 Mar 09	60	0	40	0	20	0	0	0	0	0	0	0	1200	16	
21 Mar – 20 Apr 09	53	0	5	0	48	0	0	0	0	0	0	0	0	16	
21 Apr – 20 May 09	0	0	0	0	0	0	0	0	0	0	0	0	0	12	
21 May – 20 Jun 09	0	0	0	0	0	0	0	0	0	0	0	0	600	15	
21 Jun – 20 Jul 09	0	0	0	0	0	0	0	0	0	0	0	0	600	16	
21 Jul – 20 Aug 09	0	0	0	0	0	0	0	0	0	0	0	0	0	15	
21 Aug – 20 Sept 09	0	0	0	0	0	0	0	0	0	0	0	0	0	18	
Total	163	0	45	0	118	0	0	0	0	0	0	0	2400	132	

⁽¹⁾ Inert C&D materials include bricks, concrete, building debris, rubble and excavated soil.
(2) Broken concrete for recycling into aggregates.
(3) Plastics refer to plastic bottles/containers, plastic sheets/foam from packaging material
(4) C&D material includes metals, paper / cardboard packaging waste, chemical waste and other wastes such as general refuse.