MONTHLY EM&A REPORT

The Jockey Club CPS Limited

Central Police Station Conservation and Revitalisation Project: *Twenty-sixth Monthly EM&A Report* (1 December to 31 December 2013)

Issue Date: January 2014

Environmental Resources Management

16/F DCH Commercial Centre 25 Westlands Road Quarry Bay, Hong Kong Telephone: (852) 2271 3000 Facsimile: (852) 2723 5660 E-mail: post.hk@erm.com http://www.erm.com

MONTHLY EM&A REPORT

The Jockey Club CPS Limited

Central Police Station Conservation and Revitalisation Project: *Twenty-sixth Monthly EM&A Report* (From 1 December to 31 December 2013)

Issue Date: January 2014

Reference 0095646

For and on behalf of				
ERM-Hong Kong, Limited				
Approved by: Frank Wan				
Signed: Marcherth J.				
Position: Partner				
Certified by:				
(Environmental Team Leader – Winnie Ko)				
Date: <u>10 January 2014</u>				

This report has been prepared by ERM-Hong Kong, Limited with all reasonable skill, care and diligence within the terms of the Contract with the client, incorporating our General Terms and Conditions of Business and taking account of the resources devoted to it by agreement with the client.

We disclaim any responsibility to the client and others in respect of any matters outside the scope of the above.

This report is confidential to the client and we accept no responsibility of whatsoever nature to third parties to whom this report, or any part thereof, is made known. Any such party relies on the report at their own risk.



阿特金斯 ATKINS 香港九龍尖沙咀海港城 九倉電訊中心十三樓 13/F Wharf T&T Centre Harbour City Tsim Sha Tsui Kowloon Hong Kong

Your ref.	0095646_let_Atkins_20140114 Monthly EM&A Report No.26.doc
Our ref.	5121189/OC057/SO

Facsimile (852) 2890 6343 info.hk@atkinsglobal.com

www.atkinsglobal.com

Telephone (852) 2972 1000

Date: 14 January 2014

By Email and Post

ERM-Hong Kong Limited, 16/F DCH Commercial Centre, 25 Westlands Road, Quarry Bay, Hong Kong

Attn: Ms Winnie Ko

Dear Winnie,

Central Police Station Conservation and Revitalization Project Verification of Monthly EM&A Report No.26

We refer to your letter dated 14 January 2014 regarding the Monthly EM&A Report No.26. Atkins China Ltd. verifies, in the capacity of Independent Environmental Checker, that the report, in principle, conforms the requirements provided in Condition 3.4 of the Environmental Permit (EP-408/2011/B).

Yours sincerely, For Atkins China Ltd.

grafal

Sharifah Or Independent Environmental Checker

c.c. HKJC – Mr. Kenneth Lee, Rocco Design Architect – Mr. Charles Kung, By Email By Email

1	INTRODUCTION	1
1.1	PURPOSE OF THE REPORT	1
1.2	STRUCTURE OF THE REPORT	1
2	PROJECT INFORMATION	3
2.1	BACKGROUND	3
2.2	SITE DESCRIPTION	3
2.3	CONSTRUCTION ACTIVITIES	3
2.4	PROJECT ORGANISATION	4
2.5	STATUS OF ENVIRONMENTAL APPROVAL DOCUMENTS	4
3	ENVIRONMENTAL MONITORING REQUIREMENTS	7
3.1	Noise Monitoring	7
3.1.1	Monitoring Location	7
3.1.2	Monitoring Parameters, Frequency and Programme	7
3.1.3	Monitoring Equipment and Methodology	7
3.1.4	Event / Action Plan	8
3.1.5	Mitigation Measures	8
3.2	Cultural Heritage	8
3.2.1	Vibration Monitoring	8
3.2.2	Mitigation Measures	9
3.3	LANDSCAPE AND VISUAL MONITORING	10
3.3.1	Mitigation Measures	10
3.4	Environmental Requirements in Contract Documents	10
4	IMPLEMENTATION STATUS ON ENVIRONMENTAL PROTECTION REQUIREMENTS	11
5	MONITORING RESULTS	12
5.1	Noise	12
5.2	Cultural Heritage	12
5.3	LANDSCAPE AND VISUAL	14
5.4	WASTE MANAGEMENT	14
6	ENVIRONMENTAL SITE INSPECTION	15
7	ENVIRONMENTAL NON-CONFORMANCE	16
7.1	SUMMARY OF MONITORING EXCEEDANCE	16
7.2	SUMMARY OF ENQUIRY	16
7.3	SUMMARY OF ENVIRONMENTAL NON-COMPLIANCE	16
7.4	SUMMARY OF ENVIRONMENTAL COMPLAINT	16
7.5	SUMMARY OF ENVIRONMENTAL SUMMONS AND SUCCESSFUL PROSECUTION	17

8 FUTURE KEY ISSUES

8.1	Key Issues for the Coming Month	17
8.2	MONITORING SCHEDULE FOR THE NEXT MONTH	17
8.3	CONSTRUCTION PROGRAMME FOR THE NEXT MONTH	17
9	CONCLUSIONS	18

LIST OF TABLES

Table 2.1	Summary of Construction Activities Undertaken from 1 December to 31 December 2013
Table 2.2	Summary of Environmental Licensing, Notification and Permit Status
Table 3.1	Construction Phase Noise Monitoring Station
Table 3.2	Noise Monitoring Equipment

- Table 3.3 Action and Limit Levels for Construction Noise Monitoring
- Table 3.4 Alert, Alarm and Action (AAA) Levels for Vibration Monitoring
- Table 3.5 Event and Action Plan for Vibration Monitoring
- Table 4.1
 Status of Required Submissions
- Table 5.1
 Findings of Monthly Tree Inspection in the Reporting Period
- Table 5.2 Quantities of Waste Generated from the Project
- Table 8.1
 Construction Works to be Undertaken in the Coming One Month

LIST OF ANNEXES

Annex A	Locations of Works Areas and the Surroundings
Annex A1	Project Location
Annex A2	Declared Monuments within the Project Site
Annex A3	Site Layout Plan marked with Works
Annex B	Project Organization Chart and Contact Detail
Annex C	Locations of Noise Monitoring Stations and Noise Sensitive Receivers
Annex D	Monitoring Schedule of the Reporting Month and the Next Month
Annex E	Calibration Reports for Calibrators and Sound Level Meters
Annex F	Event /Action Plans for Noise
Annex G	Summary of Implementation Status
Annex H	Noise Monitoring Results
Annex I	Construction Programme for the Project

Annex J	Tree Inspection Reports
Annex K	Environmental Complaint, Environmental Summons and Prosecution Log
Annex L	Records of Vibration Monitoring for Trial Piling and Pipe / Bored Piling Works
Annex M	Records of Vibration Monitoring for Other Construction Works

EXECUTIVE SUMMARY

The construction works of **Central Police Station Conservation and Revitalisation Project** commenced on 24 October 2011. This is the twentysixth monthly Environmental Monitoring and Audit (EM&A) report presenting the EM&A works carried out during the period from 1 December to 31 December 2013 in accordance with the EM&A Manual.

Summary of Construction Works undertaken during Reporting Period

The major construction works undertaken during the reporting period include:

- Structural addition and alteration works at Block 3, Block 6, Block 7, Block 9, Block 11, Block 13, Block 14, and Block 17;
- Roof tiling replacement works at Block 2, Block 3, Block 7 and Block 10;
- Demolition works at Block 3, Block 14 and Block 15;
- New structure construction at Block 11, Block 14 and Block 17;
- Underpinning works at Block 3, Block 9 and Block 13;
- E&M opening at Block 1;
- Revetment wall strengthening of R175 and R806;
- Basement construction at Parade Ground;
- Timber doors and windows repair works at Block 1, Block 2, Block 3, Block 4, Block 6, Block 7, Block 8, Block 9, Block 14 and Block 17;
- E&M installation at Block 1;
- External and lateral support work at Old Bailey Wing and Arbuthnot Wing;
- Removal of non-structural infill wall at Block 3 and Block 14;
- Façade cleaning at Block 1, Block 6 and Block 7;
- Façade repair at Block 1;
- Structural timber floor repair at Block 3 and Block 7;
- Balcony repair at Block 1 and Block 6; and
- Tower crane erection.

Environmental Monitoring and Audit Progress

A summary of the monitoring activities in this reporting period is listed below:

Construction noise monitoring during normal weekdays at each	
monitoring station	5 times
 Joint environmental site inspection 	1 time
Heritage site inspections	14 times
Landscape & visual monitoring	1 time
Tree inspection	1 time

• Vibration monitoring for piling works

120 times 72 times

Vibration monitoring for other construction works

Noise

5 sets of 30-minute construction noise measurements were carried out at each of the monitoring stations (NM2 and NM6) during normal weekdays of the reporting period. No exceedance of Action or Limit Level of construction noise was recorded during the reporting period.

Cultural Heritage

Vibration monitoring carried out for the trial piling and piling works during the reporting period are listed below:

- 24 vibration monitoring measurements for the basement construction at Parade Ground;
- 24 vibration monitoring measurements at Block 8;
- 24 vibration monitoring measurements at Old Bailey Wing (Block 50);
- 24 vibration monitoring measurements at Block 51; and
- 24 vibration monitoring measurements at Block 17.

Vibration monitoring carried out for other construction works during the reporting period are listed below:

- 24 vibration monitoring measurements for the structural addition and alteration works at Block 1;
- 24 vibration monitoring measurements for the structural addition and alteration works at Block 14.
- 24 vibration monitoring measurements for the structural addition and alteration works at Block 11.

No exceedance of the Alert, Alarm and Action Levels was recorded during the reporting period.

Heritage site audits were conducted on 3, 4, 5, 6, 9, 10, 11, 12, 16, 17, 18, 19, 30 and 31 December 2013 by the Heritage Checker during the reporting period. Major observations and recommendations during the site inspections were listed below:

10 December 2013

• It was noted that Window 01/WLG2/14 in Block 1 has been installed and provided with architrave. Architrave on this window did not comply with the contract repair drawing and the Contractor has been informed.

• It was observed that the metal scaffold in Block 7 hit the timber window 07/WF/01.

12 December 2013

• Lack of protection was observed for the timber floor boards for Block 6 staircase 06/G/ST02.

18 December 2013

• It was observed that windows 01/WG/31 and 01/WG/20 in Block 1 have been installed and provided with privacy film. The privacy film on the windows did not comply with the contract drawings and the Contractor has been informed.

19 December 2013

• Lack of protection was observed for the timber windows and doors in Block 1.

The Contractor was urged to follow-up the necessary rectification based on the inspection findings.

The follow-up actions recommended in the heritage site audits from the last reporting period (November 2013) have generally been implemented.

Landscape & Visual

Landscape and visual monitoring has commenced since October 2011 on a monthly basis. Tree inspection was conducted on 2 December 2013 by the arborist during the reporting period. No further action is required or recommended from the arborist during the tree inspection.

Waste Management

Wastes generated from this Project include inert construction and demolition (C&D) materials and non-inert C&D materials. A total of 2689.65 tonnes of inert C&D materials were generated during the reporting period. 109.65 tonnes of non-inert C&D materials comprising general refuse were generated and disposed of at the SENT Landfill. 10,041 kg of metal was produced and sent to recyclers for recycling. No plastic waste or paper/cardboard packaging was generated during the reporting period. No chemical waste was produced during the reporting period.

Environmental Site Inspection

A joint environmental site inspection was carried out by the representatives of the Contractor, the IEC and the ET on 19 December 2013. There was no major observation or recommendation during the site audit.

ENVIRONMENTAL RESOURCES MANAGEMENT

Environmental Exceedance/Non-conformance/Compliant/Summons and Prosecution

No exceedance of Action or Limit Level of construction noise was recorded at designated monitoring stations during the reporting period.

No exceedance of the Alert, Alarm and Action Levels of vibration was recorded during the reporting period.

No enquiry was received during the reporting period.

No non-compliance event was recorded during the reporting period.

No complaint was received during the reporting period.

No summons/prosecution was received during the reporting period.

Future Key Issues

Works to be undertaken in the next month include:

- Structural addition and alteration works at Block 2, Block 3, Block 4, Block 11, Block 12, Block 14, Block 15 and Block 19;
- Roof tiles replacement works at Block 2, Block 3, Block 4 and Block 10;
- Demolition works to Block 2, Block 3, Block 4, Block 9, Block 10, Block 13, Block 14 and Block 15;
- Underpinning works of Block 3, Block 9 and Block 19;
- Channel planking work at Block 12;
- E&M opening at Block 6 and Block 7;
- Basement construction at Parade Ground;
- Timber doors and windows repair works at Block 1, Block 2, Block 3, Block 4, Block 6, Block 7, Block 8, Block 9, Block 14 and Block 17;
- E&M installation at Block 1;
- External and lateral support work at Old Bailey Wing and Arbuthnot Wing; and
- Arbuthnot Wing pile cap construction.

Potential environmental impacts arising from the above construction activities are mainly associated with dust, construction noise, site runoff and waste management.

1 INTRODUCTION

ERM-Hong Kong, Limited (ERM) was appointed by the Jockey Club CPS Limited (the CPS Ltd) as the Environmental Team (ET) to undertake the Environmental Monitoring and Audit (EM&A) programme for the **Central Police Station Conservation and Revitalisation Project** (the Project).

1.1 PURPOSE OF THE REPORT

This is the twenty-sixth EM&A report which summarises the impact monitoring results and audit findings for the EM&A programme during the reporting period from **1 December** to **31 December 2013**.

1.2 STRUCTURE OF THE REPORT

The structure of the report is as follows:

Section 1 : **Introduction** details the scope and structure of the report.

Section 2: Project Information

summarises background and scope of the Project, site description, project organization and contact details, construction programme, the construction works undertaken and the status of Environmental Permit(s)/License(s) during the reporting period.

Section 3: Environmental Monitoring Requirements

summarises the monitoring parameters, monitoring programmes, monitoring methodologies, monitoring frequency, monitoring locations, Action and Limit Levels, Event/Action Plans, environmental mitigation measures as recommended in the EIA report and relevant environmental requirements.

Section 4 : Implementation Status on Environmental Protection Requirements

summarises the implementation of environmental protection measures during the reporting period.

Section 5 : Monitoring Results summarises the monitoring results obtain

summarises the monitoring results obtained in the reporting period.

Section 6: **Environmental Site Inspection** summarises the audit findings of the site inspections undertaken within the reporting period.

Section 7: Environmental Non-conformance

summarises any monitoring exceedance, environmental complaints and environmental summons within the reporting period.

Section 8: Future Key Issues

summarises the impact forecast and monitoring schedule for the next reporting month.

Section 9: Conclusions

2.1 BACKGROUND

The Chief Executive (CE)'s 2007-2008 Policy Address highlighted revitalisation as the guiding principle of heritage conservation and the Project was one of the specific proposals put forward by the CE in the same Policy Address. At the meeting of the Executive Council (ExCo) on 15 July 2008, the ExCo advised and the CE ordered that Government should enter into a partnership with the Hong Kong Jockey Club (HKJC) in the form of an agreement (or agreements) to take forward the conservation and revitalisation of the CPS project based on various guiding parameters. The Project is now being undertaken in partnership with the Development Bureau of the HKSAR Government. The HKJC has taken on board the decision at the ExCo meeting and further investigated the design and implementation of the Project. The Project is now implemented by the Jockey Club CPS Limited.

2.2 SITE DESCRIPTION

The location of the Project Site is shown in *Annex A1*. The Site is bounded by Hollywood Road to the north, Arbuthnot Road to the east, Chancery Lane to the south and Old Bailey Street to the west.

The Site comprises three Declared Monuments designated under the *Antiquities and Monuments Ordinance* in 1995. They are:

- Central Police Station;
- Former Central Magistracy; and
- Victoria Prison Compound.

They are collectively named the Central Police Station (CPS). *Annex A2* shows the location of the Declared Monuments within CPS and the buildings within the CPS.

2.3 CONSTRUCTION ACTIVITIES

A summary of the major construction activities undertaken in this reporting period is shown in *Table 2.1* and illustrated in *Annex A3*.

Table 2.1Summary of Construction Activities Undertaken from 1 December to 31December 2013

Со	nstruction Activities Undertaken
•	Structural addition and alteration works at Block 3, Block 6, Block 7, Block 9, Block 11, Block 13, Block 14, and Block 17;
•	Roof tiling replacement works at Block 2, Block 3, Block 7 and Block 10;
	Demolition works at Block 3, Block 14 and Block 15;
,	New structure construction at Block 11, Block 14 and Block 17;
•	Underpinning works at Block 3, Block 9 and Block 13;
,	E&M opening at Block 1;
•	Revetment wall strengthening of R175 and R806;
	Basement construction at Parade Ground;
	Timber doors and windows repair works at Block 1, Block 2, Block 3, Block 4, Block 6, Block 7, Block 8, Block 9, Block 14 and Block 17;
	E&M installation at Block 1;
,	External and lateral support work at Old Bailey Wing and Arbuthnot Wing;
,	Removal of non-structural infill wall at Block 3 and Block 14;
,	Façade cleaning at Block 1, Block 6 and Block 7;
,	Façade repair at Block 1;
	Structural timber floor repair at Block 3 and Block 7;
	Balcony repair at Block 1 and Block 6; and
,	Tower crane erection.

2.4 PROJECT ORGANISATION

The Project organisation chart and contact details are shown in *Annex B*.

2.5 STATUS OF ENVIRONMENTAL APPROVAL DOCUMENTS

A summary of the relevant permits, licences, and/or notifications on environmental protection for this Project since the granting of the EP in April 2011 is presented in *Table 2.2*.

Table 2.2Summary of Environmental Licensing, Notification and Permit Status

Permit/ Licences/ Notification	Reference	Validity Period	Remarks
Environmental Permit (EP)	EP-408/2011	-	Superseded on 10 January 2012
	EP-408/2011/A	-	Superseded on 22 March 2012
	EP-408/2011/B	Throughout the Contract	Permit granted on 22 March 2012
Notification of Construction Works as required under <i>Air</i> <i>Pollution Control</i> (<i>Construction Dust</i>)	Ref. No. 332920	Throughout the Contract	-

ENVIRONMENTAL RESOURCES MANAGEMENT

Regulation			
Registration of Waste Producer under Waste Disposal Ordinance	Waste Producer No.: 5213-122-G2347-25	Throughout the Contract	-
Effluent Discharge License under Water Pollution Control Ordinance	License No. WT00010633-2011	21 Oct 2011 – 31 Oct 2016	-
Notification of Commencement of Asbestos Abatement Work under <i>Air</i> <i>Pollution Control</i> <i>Ordinance</i>	-	Throughout the Contract	EPD's letter (EPD's ref.: (5) in EPAC/A/4/000/23 3 II) dated 2 December 2011 satisfied that the content of the asbestos abatement plan (Report No.: 0210/11/ED/0078A) is in accordance with the APCO
Approval of Asbestos Abatement Work (Phase 2)	-	Earliest commencement date on 26 January 2012	EPD's letter (EPD's ref:() in EPAC/A/4/000/23 3) dated 18 January 2012.
Construction Noise Permit (CNP)	GW-RS0734-12	11 July 2012 at 0200 hours to 2 August 2012 at 0400 hours	Expired.
	GW-RS0839-12	13 August 2012 at 1900 hours to 31 December 2012 at 0700 hours	Expired.
	GW-RS1162-12	1 December 2012 at 0000 hours to 28 March 2013 at 0600 hours	Expired.
	GW-RS0113-13	1 February 2013 at 0200 hours to 31 May 2013 at 0400 hours	Expired.
	GW-RS1301-12	2 January 2013 at 1900 hours to 29 June 2013 at 2300 hours	Expired.
	GW-RS0084-13	24 January 2013 at 1900 hours to 29 June 2013 at 0700 hours	Expired.
	GW-RS0638-13	16 June 2013 at 0700 hours to 15 September 2013 at 1900 hours	Expired.
	GW-RS0901-13	14 August 2013 at 0000 hours to 31 October 2013 at 0600 hours	Expired.

GW-RS0714-13	29 June 2013 at 1900 hours to 28 December 2013 at 2400 hours	-
GW-RS0745-13	5 July 2013 at 1900 hours to 30 December 2013 at 2300 hours	-
GW-RS1110-13	7 October 2013 at 0200 hours to 31 December 2013 at 0400 hours	-
GW-RS1205-13	4 November 2013 at 0000 hours to 30 January 2014 at 2400 hours	-
GW-RS1275-13	13 November 2013 at 0000 hours to 30 April 2014 at 2400 hours	-
GW-RS1461-13	29 December 2013 at 0000 hours to 28 June 2014 at 2400 hours.	-

3.1 NOISE MONITORING

3.1.1 Monitoring Location

The construction noise monitoring locations are listed in *Table 3.1* and are shown in *Annex C*.

Table 3.1Construction Phase Noise Monitoring Station

Monitoring Location	Proposed Construction Noise Monitoring Station				
	ID in EM&A Manual	ID	Type of Measurement	Remark	
Rooftop of Ho Fook Building	N2	NM2	Façade	-	
Rooftop of Chancery Mansion		NM6	Façade	Accesses to the original proposed monitoring location in the EM&A Manual, Chancery House (N5), were denied; alternative location of Chancery Mansion (N6), were therefore proposed and approved by the Authorised Person (AP), the Independent Environmental Checker (IEC) and EPD.	

The noise sensitive receivers are also shown in *Annex C*.

3.1.2 Monitoring Parameters, Frequency and Programme

Weekly construction noise monitoring was conducted in accordance with the requirements stipulated in the EM&A Manual. The monitoring programme for this reporting period is shown in *Annex D*.

The construction noise levels were measured in terms of A-weighted equivalent continuous sound pressure level (L_{eq}) in decibels dB(A). $L_{eq (30min)}$ were used as the monitoring parameter for the time period in between 0700 – 1900 hours on normal weekdays. Supplementary information for data auditing, two statistical sound levels L_{10} and L_{90} - the levels exceeded for 10 and 90 percent of the time respectively, were also recorded during the monitoring for reference. The measured noise levels were logged in every 5 minutes throughout the impact monitoring period.

3.1.3 Monitoring Equipment and Methodology

Construction noise measurements were conducted in accordance with the calibration and measurement procedures as stated in *Annex – General Calibration and Measurement Procedures* of *Technical Memorandum on Noise from Construction Work other than Percussive Piling (GW-TM)* issued under the *Noise Control Ordinance (NCO)* (Cap 400).

The sound level meters and calibrator used for the noise measurement, as listed in *Table 3.2*, complies with the IEC 651: 1979 and 804:1985 (Type 1) specifications. The calibration certificates of the sound level meters are appended in *Annex E*.

Table 3.2Noise Monitoring Equipment

Monitoring Stations	Monitoring Equipment (Sound Level Meter and Calibrator)
NM2, NM6	<u>Calibrator</u> Rion NC-73 (S/N 10786708)
	Sound Level Meter
	Rion NL-31 (S/N 00410224)

Immediately prior to and following the noise measurements, the accuracy of the measurement equipment was checked using an acoustic calibrator generating a known sound pressure level at a known frequency.

Measurements were accepted as the calibration level from before and after the noise measurement agree to within 1.0 dB(A).

3.1.4 Event / Action Plan

Table 3.3Action and Limit Levels for Construction Noise Monitoring

Noise Monitoring Location		Action Level	Limit Level, L _{eq(30mins), dB(A)}	Remark		
NM2, NM6 When one documented complaint is received from any one of the sensitive receivers		75 (note)	Applicable during 0700 – 1900 hours on normal weekdays.			
No	tes:					
a)	1	se Levels for Area Sen ools and 65dB(A) duri	<i>y</i> 0 ·	3/C. Limit Level is reduced to on periods.		
b)	If works are to be carried out during restricted hours, the conditions stipulated in the CNP					

b) If works are to be carried out during restricted hours, the conditions stipulated in the CNP issued by the NCA have to be followed.

The Event / Action Plan (EAP) for noise monitoring is presented in Annex F.

3.1.5 *Mitigation Measures*

The mitigation measures in accordance with the EP, EIA and EM&A Manual and their implementation status are presented in *Annex G*.

3.2 CULTURAL HERITAGE

3.2.1 Vibration Monitoring

In accordance with the EM&A Manual, vibration monitoring is required and the vibration control limits and vibration monitoring proposal are defined by a specialist for AMO's approval.

Baseline Monitoring

A set of initial readings should be recorded prior to commencement of each stage of demolition works or trial piling works. The baseline vibration monitoring should be conducted for duration of 5 minutes on the measurement day(s) at each vibration monitoring location.

Vibration Monitoring for Demolition Works

There are five phases/stages of vibration monitoring to be carried out for demolition works, namely Initial Reading Phase, Monitoring Stage 1, Monitoring Stage 2, Monitoring Stage 3 and Monitoring Stage 4. The monitoring location is shown in *Annex L*. The vibration monitoring should be conducted for duration of 5 minutes on the days with demolition works at each vibration monitoring location.

Vibration Monitoring for Trial Piling and Pipe/Bored Piling Works

Vibration monitoring for trial piling works and pipe/bored piling works is required. The monitoring location is shown in *Annex L*. The vibration monitoring should be conducted for duration of 5 minutes on the days with trial piling works or pipe/bored piling works at each vibration monitoring location.

Vibration Monitoring for Other Construction Works

Vibration monitoring for specific construction works other than demolition works, trial piling works and pipe/bored piling works is also required in accordance with Building Department's requirement. The monitoring location is shown in *Annex M*. The number and location of monitoring location will depend on the location of the specific construction works. The vibration monitoring should be conducted for duration of 5 minutes on a daily basis (working day) at each vibration monitoring location.

Alert, Alarm and Action Levels

The Alert, Alarm and Action (AAA) Levels are to be implemented during the vibration monitoring and shown in *Table 3.4*.

Table 3.4Alert, Alarm and Action (AAA) Levels for Vibration Monitoring

Instrument Type	Item Monitored	Alert Level	Alarm Level	Action Level
Vibration	Horizontal	2.0 mm/s	2.5 mm/s	3.0 mm/s
Monitoring	Movement			

The Event / Action Plan (EAP) for vibration monitoring is shown in Table 3.5.

Table 3.5Event and Action Plan for Vibration Monitoring

Events	Action
Exceedance of Alert Level	Notify Management Contractor
Exceedance of Alarm Level	Notify Authorised Person/ Resident Engineer

Events	Action
Exceedance of Action Level	Cease Works and submit mitigation

3.2.2 *Mitigation Measures*

Cultural heritage mitigation measures (including those for archaeology) in accordance with the EP, EIA and EM&A Manual were implemented by the Contractor and the implementation status is given in *Annex G*.

3.3 LANDSCAPE AND VISUAL MONITORING

In accordance with the EM&A Manual, inspections of affected trees were conducted by an experienced and appropriately trained arborist. All irregularities that deviate from the recommended tree protection measures or could impose deleterious impacts on the protected trees were reported. Besides, implementation of mitigation measures for landscape and visual resources recommended in the EIA Report were also monitored during the site inspection.

3.3.1 *Mitigation Measures*

Landscape and visual mitigation measures in accordance with the EP, EIA and EM&A Manual were implemented by the Contractor and the implementation status is given in *Annex G*.

3.4 Environmental Requirements in Contract Documents

The environmental requirements as specified in the contract documents were reviewed and were covered in the EIA's requirements.

IMPLEMENTATION STATUS ON ENVIRONMENTAL PROTECTION REQUIREMENTS

The Contractor has generally implemented the environmental mitigation measures (including those for archaeology) and requirements as stated in the EIA Report, the EP and EM&A Manual and the contract documents. The implementation status during the reporting period is summarized in *Annex G*.

Status of required submissions under the EP during the reporting period is presented in *Table 4.1*.

Table 4.1Status of Required Submissions

4

Submission		Submission Date
EP Condition		
Condition 3.4	Twenty-fifth Monthly EM&A Report	12 December 2013

5.1 NOISE

A total of 5 sets of 30-minute construction noise measurements were carried out at the monitoring stations (NM2 and NM6) during normal weekdays of the reporting period. The monitoring results together with graphical presentations are presented in *Annex H*. The local impacts observed near the monitoring stations of NM2 and NM6 were summarised below:

- NM2: construction noise from activities in the Project Site and traffic noise from Old Bailey Street.
- NM6: construction noise from activities in the Project Site and traffic noise from Chancery Lane.

No exceedance of Action or Limit Level of construction noise was recorded during the reporting period.

5.2 CULTURAL HERITAGE

5.2.1 Vibration Monitoring

Trial Piling and Piling works

Vibration monitoring carried out for the trial piling and piling works during the reporting period are listed below:

- 24 vibration monitoring measurements for the basement construction at Parade Ground;
- 24 vibration monitoring measurements at Block 8;
- 24 vibration monitoring measurements at Old Bailey Wing (Block 50);
- 24 vibration monitoring measurements at Block 51; and
- 24 vibration monitoring measurements at Block 17.

The monitoring results are presented in *Annex L*.

Other Construction Works

Vibration monitoring carried out for other construction works during the reporting period are listed below:

• 24 vibration monitoring measurements for the structural addition and alteration works at Block 1;

- 24 vibration monitoring measurements for the structural addition and alteration works at Block 14;
- 24 vibration monitoring measurements for the structural addition and alteration works at Block 11.

The monitoring results are presented in *Annex M*.

All monitoring results were below the Alert/Alarm/Action Levels.

5.2.2 Heritage Site Audit

Heritage site audits were conducted on 3, 4, 5, 6, 9, 10, 11, 12, 16, 17, 18, 19, 30 and 31 December 2013 by the Heritage Checker during the reporting period. Major observations and recommendations during the site inspections were listed below:

10 December 2013

- It was noted that Window 01/WLG2/14 in Block 1 has been installed and provided with architrave. Architrave on this window did not comply with the contract repair drawing and the Contractor has been informed.
- It was observed that the metal scaffold in Block 7 hit the timber window 07/WF/01.

12 December 2013

• Lack of protection was observed for the timber floor boards for Block 6 staircase 06/G/ST02.

18 December 2013

• It was observed that windows 01/WG/31 and 01/WG/20 in Block 1 have been installed and provided with privacy film. The privacy film on the windows did not comply with the contract drawings and the Contractor has been informed.

19 December 2013

• Lack of protection was observed for the timber windows and doors in Block 1.

The Contractor was urged to follow-up the necessary rectification based on the inspection findings.

The follow-up actions recommended in the heritage site audits from the last reporting period (November 2013) have generally been implemented.

5.3 LANDSCAPE AND VISUAL

The tree inspection was conducted by the arborist on 2 December 2013 and major observations and recommendations in the reporting period are summarised in *Table 5.1*. The tree inspection report is contained in *Annex J*.

Tree No. Botanical Name		Overall Health Condition	Arborist's Observations / Recommendations		
Tree -5	Mangifera indica	Good	• No further action required		
Tree -6	Aleurites moluccana	Fair	• No further action required.		
Tree-7	Aleurites moluccana	Fair	• No further action required.		
Tree-8	Plumeria rubra	Fair	• No further action required.		
Tree-9	Araucaria cunninghamia	Fair	• No further action required.		
Tree-11	Dracaena marginata	Fair	• No further action required.		

Table 5.1Findings of Monthly Tree Inspection in the Reporting Period

5.4

WASTE MANAGEMENT

Wastes generated from this Project include inert construction and demolition (C&D) materials and non-inert C&D materials. Non-inert C&D materials were made up of wastes such as general refuse. With reference to relevant handling records and trip tickets of this Project, the quantities of different types of waste generated in the reporting period are summarised in *Table 5.2*. The non-inert C&D materials and general refuse generated from the Project were disposed of at the SENT Landfill. 10,041 kg of metal was generated and sent to recyclers for recycling. No plastic waste or paper/cardboard packaging was generated during the reporting period. No chemical waste was produced during the reporting period.

Table 5.2Quantities of Waste Generated from the Project

Month / Year			Q	uantity			
	C&D			Recycled materials			
	Materials (inert) ^(a)	Materials (non-inert) ^(b)	Solid	Liquid	Paper / cardboard	Plastics	Metals
December	2689.65	109.65	0 kg	0 L	0 kg	0 kg	10,041
2013	tonnes	tonnes					kg

Notes:

(a) Inert C&D materials include bricks, concrete, building debris, rubble and excavated soil.

(b) The figure presented under non-inert C&D materials represents quantities of non-recyclable materials such as general refuse which were disposed of at SENT Landfill. Recycled materials are reported separately. Joint environmental site inspection was conducted by the representatives of the Contractor, IEC and the ET in the reporting period on 19 December 2013. There was no non-compliance recorded during the site inspection.

Follow-up Actions for the Last Site Audit

- The chemical drum observed without drip tray in Block 6 has been removed; and
- The stagnant water observed inside the drip tray for the air compressor beside Block 6 has been removed.

Observations and Recommendations of this Reporting Month

Nil.

7 ENVIRONMENTAL NON-CONFORMANCE

7.1 SUMMARY OF MONITORING EXCEEDANCE

No exceedance of Action or Limit Level of construction noise or Alert, Alarm and Action Levels of vibration was recorded during the reporting period.

7.2 SUMMARY OF ENQUIRY

No enquiry was recorded during the reporting period.

7.3 SUMMARY OF ENVIRONMENTAL NON-COMPLIANCE

No non-compliance event was recorded during the reporting period.

7.4 SUMMARY OF ENVIRONMENTAL COMPLAINT

No complaint was received during the reporting period. Cumulative number of complaints is presented in *Annex K*.

7.5 SUMMARY OF ENVIRONMENTAL SUMMONS AND SUCCESSFUL PROSECUTION

No summons was received during the reporting period.

8.1 KEY ISSUES FOR THE COMING MONTH

Works to be undertaken for the coming monitoring period are summarised in *Table 8.1.*

Table 8.1 Construction Works to be Undertaken in the Coming Month

Work to be Undertaken

- Structural addition and alteration works at Block 2, Block 3, Block 4, Block 11, Block 12, Block 14, Block 15 and Block 19;
- Roof tiles replacement works at Block 2, Block 3, Block 4 and Block 10;
- Demolition works to Block 2, Block 3, Block 4, Block 9, Block 10, Block 13, Block 14 and Block 15;
- Underpinning works of Block 3, Block 9 and Block 19;
- Channel planking work at Block 12;
- E&M opening at Block 6 and Block 7;
- Basement construction at Parade Ground;
- Timber doors and windows repair works at Block 1, Block 2, Block 3, Block 4, Block 6, Block 7, Block 8, Block 9, Block 14 and Block 17;
- E&M installation at Block 1;
- External and lateral support work at Old Bailey Wing and Arbuthnot Wing; and
- Arbuthnot Wing pile cap construction.

Potential environmental impacts arising from the above construction activities are mainly associated with dust, construction noise, site runoff and waste management.

8.2 MONITORING SCHEDULE FOR THE NEXT MONTH

The tentative schedule of noise monitoring for the next reporting period is presented in *Annex D*.

8.3 CONSTRUCTION PROGRAMME FOR THE NEXT MONTH

The most updated construction programme for the Project is presented in *Annex I*.

9 CONCLUSIONS

The *Environmental Monitoring and Audit (EM&A) Report* presents the EM&A works undertaken during the period from 1 December to 31 December 2013 in accordance with EM&A Manual and the requirement under EP-408/2011/B.

No exceedance of Action or Limit Level of construction noise was recorded at designated monitoring stations during the reporting period.

No exceedance of Alert, Alarm and Action Levels of vibration was recorded during the reporting period.

No enquiry was received during the reporting period.

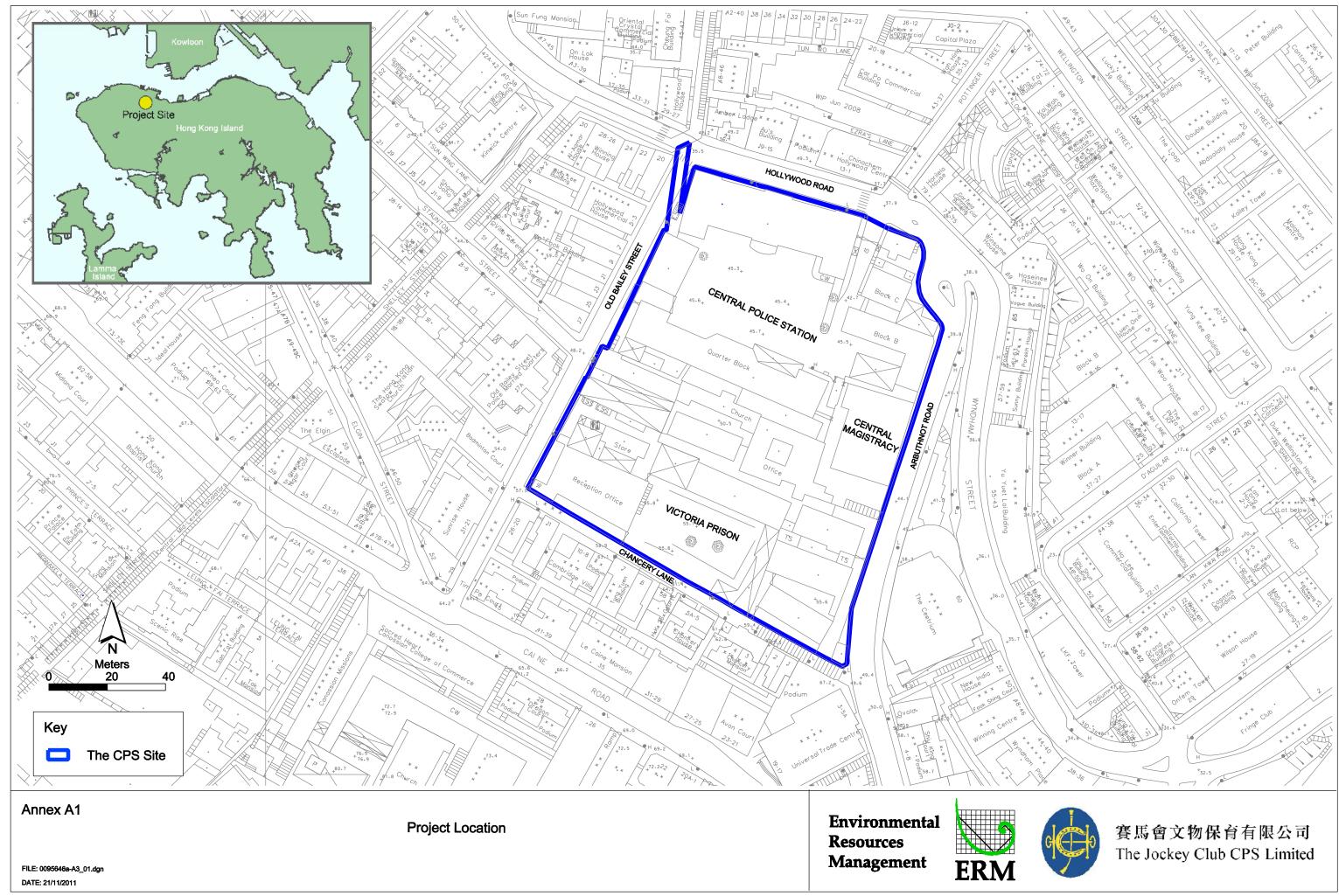
No non-compliance event was recorded during the reporting period.

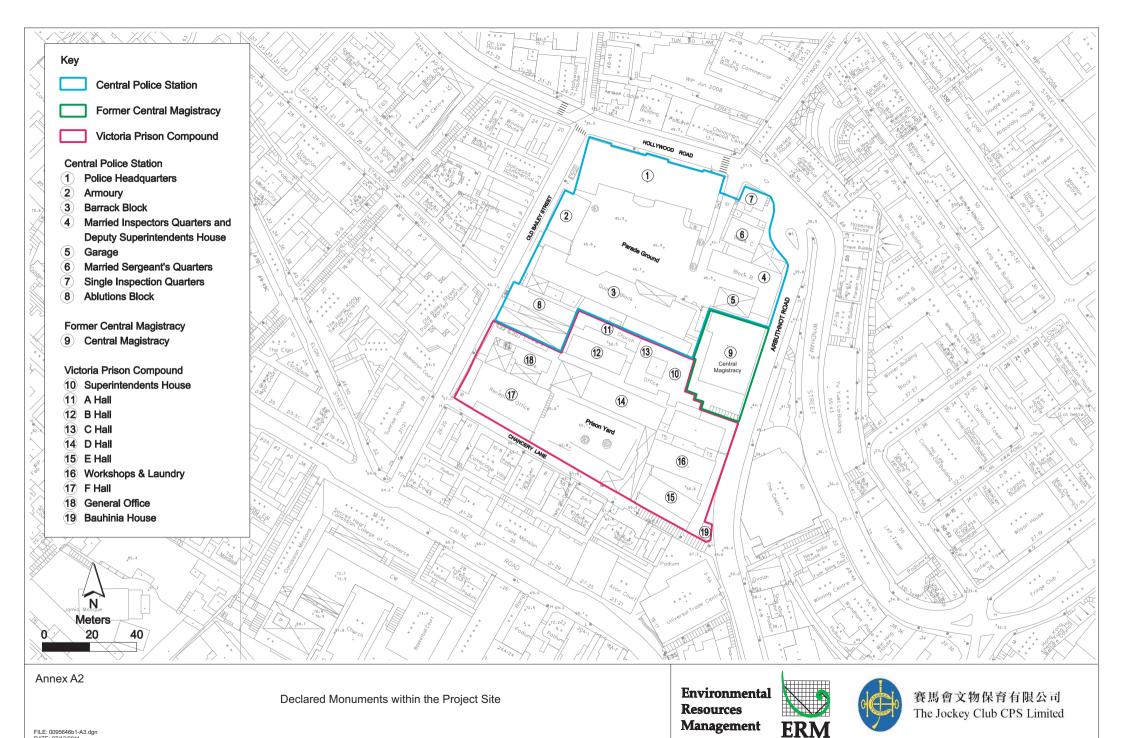
No complaint was received during the reporting period.

No summons/prosecution was received during the reporting period.

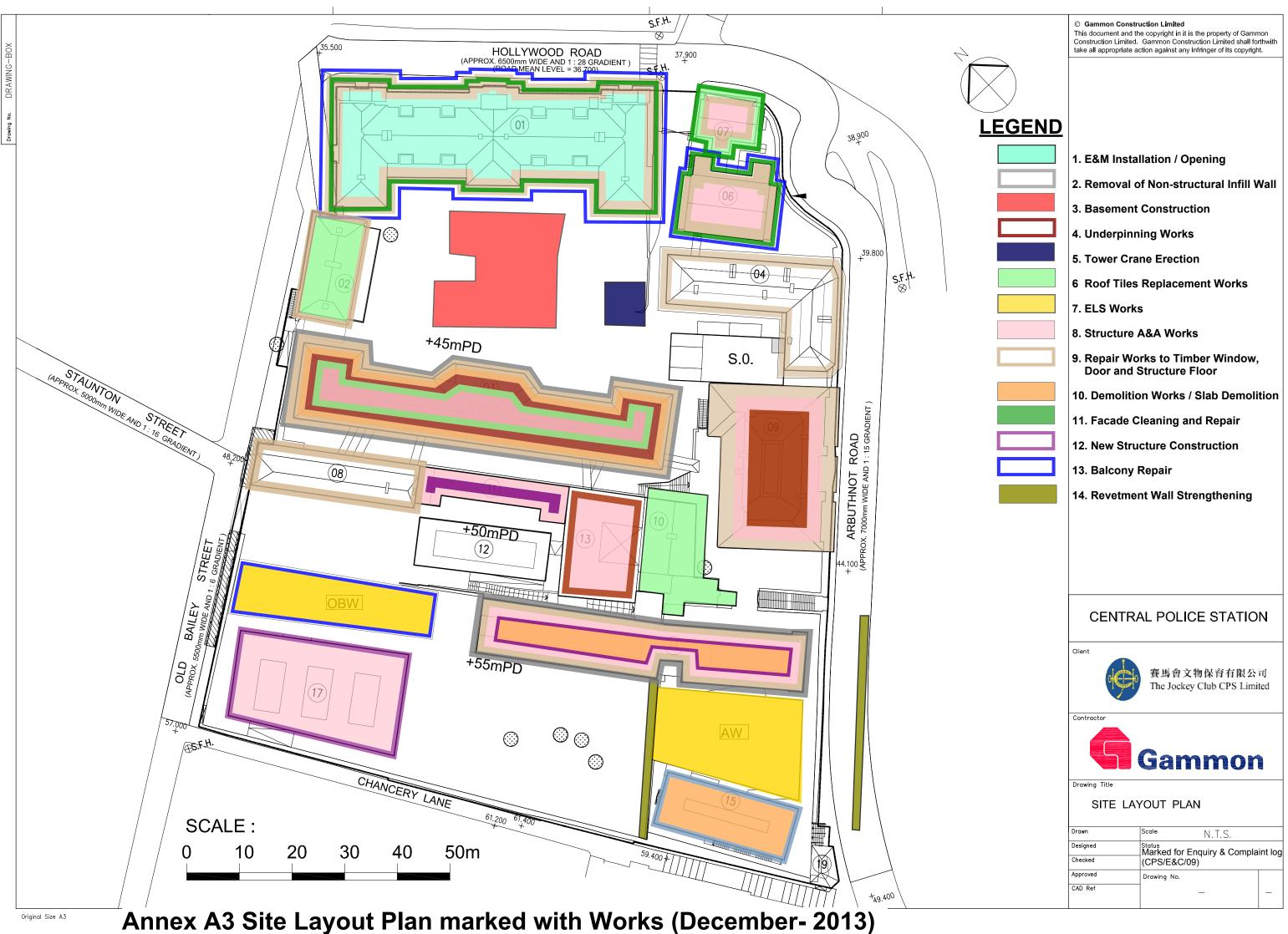
The ET will keep track on the EM&A programme to ensure compliance of environmental requirements and the proper implementation of all necessary mitigation measures. Annex A

Locations of Works Areas and the Surroundings





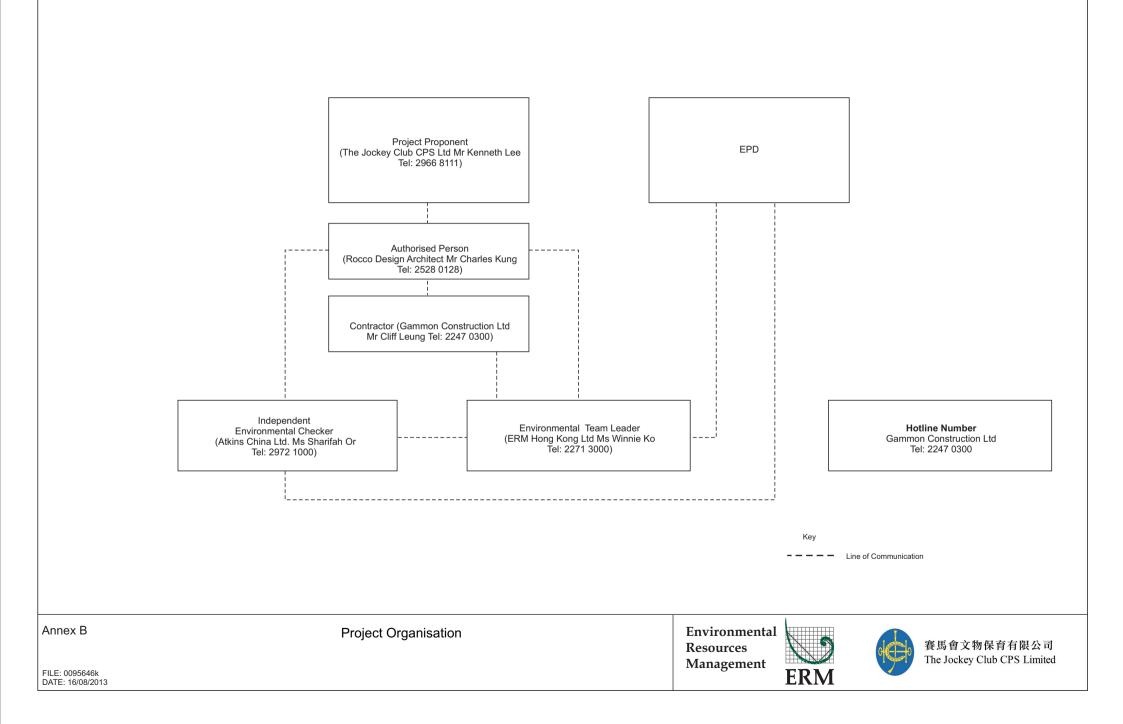
FILE: 0095646b1-A3.dgn DATE: 07/12/2011



LAST_UPDATE

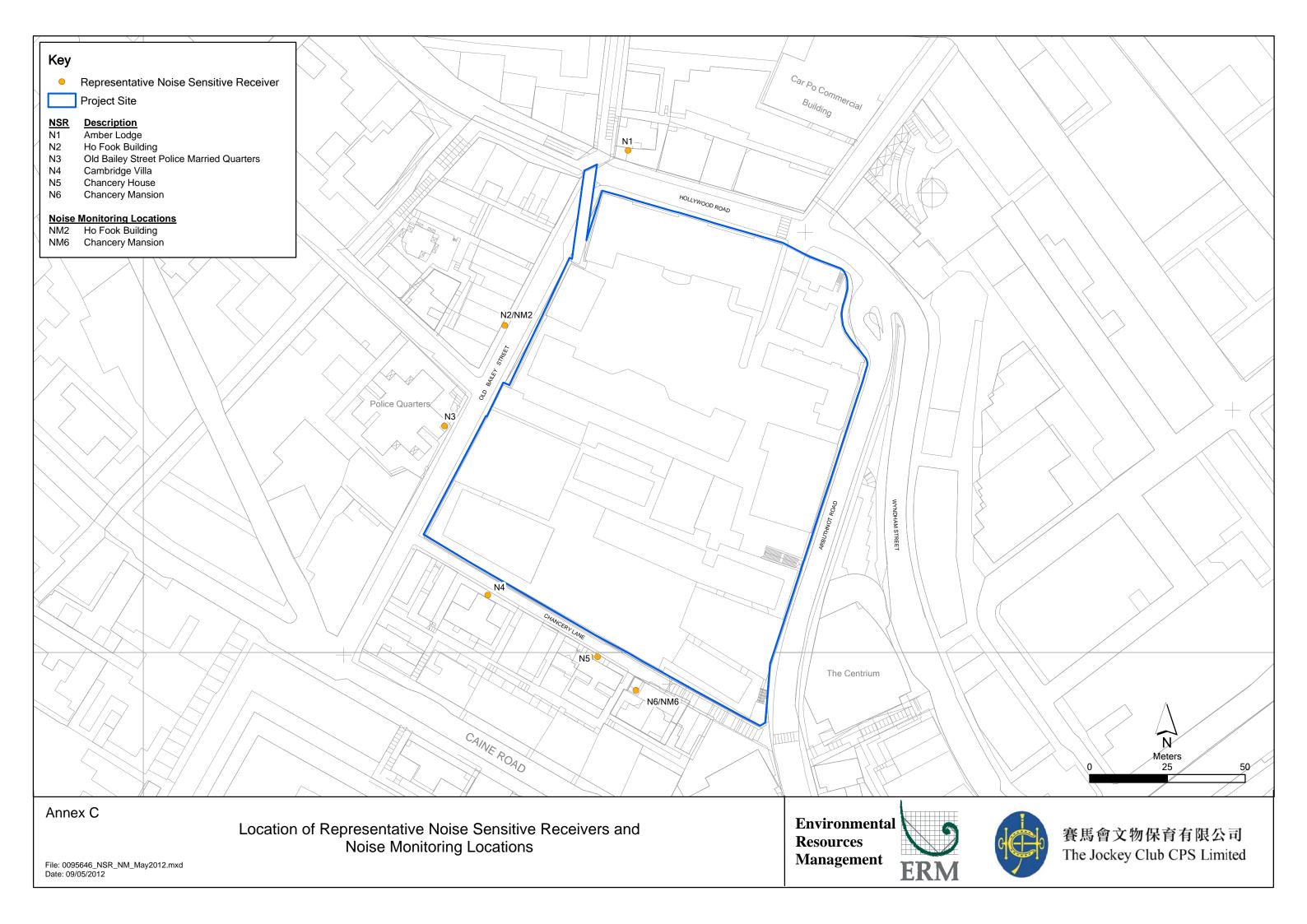
Annex B

Project Organization Chart and Contact Detail



Annex C

Locations of Noise Monitoring Stations and Noise Sensitive Receivers



Annex D

Monitoring Schedule of the Reporting Period and Next Month

Central Police Station Compound Conservation and Revitalisation (Ho Fook Building - NM2 & Chancery Mansion - NM6) Monitoring Schedule for Reporting Month - December 2013

Sunday	Monday	Tuesday	Wednesday	Thursday	Friday	Saturday
01-Dec	02-Dec	03-Dec	04-Dec	05-Dec	06-Dec	07-Dec
					Noise Monitoring at NM2 & NM6	
08-Dec	09-Dec	10-Dec	11-Dec	12-Dec	13-Dec	14-Dec
				Noise Monitoring at NM2 & NM6		
15-Dec	16-Dec	17-Dec	18-Dec	19-Dec	20-Dec	21-Dec
			Noise Monitoring at NM2 & NM6			
22-Dec	23-Dec	24-Dec	25-Dec	26-Dec	27-Dec	28-Dec
		Noise Monitoring at NM2 & NM6				
29-Dec	30-Dec	31-Dec				
	Noise Monitoring at NM2 & NM6					

Central Police Station Compound Conservation and Revitalisation (Ho Fook Building - NM2 & Chancery Mansion - NM6) Monitoring Schedule for Next Reporting Month - January 2014

Sunday	Monday	Tuesday	Wednesday	Thursday	Friday	Saturday
			01-Jan	02-Jan	03-Jan	04-Jan
						Noise Monitoring at NM2 & NM6
05-Jan	06-Jan	07-Jan	08-Jan	09-Jan	10-Jan	11-Jan
					Noise Monitoring at NM2 & NM6	
12-Jan	13-Jan	14-Jan	15-Jan	16-Jan	17-Jan	18-Jan
				Noise Monitoring at NM2 & NM6		
19-Jan	20-Jan	21-Jan	22-Jan	23-Jan	24-Jan	25-Jan
			Noise Monitoring at NM2 & NM6			
26-Jan	27-Jan	28-Jan	29-Jan	30-Jan	31-Jan	
		Noise Monitoring at NM2 & NM6				

Annex E

Calibration Reports for Calibrators and Sound Level Meters



Certificate No.: C133573 證書編號

ITEM TESTED / 送檢項	目	(Job No. / 序引編號:IC13-1422)
Description / 儀器名稱 :		Sound Level Meter
Manufacturer / 製造商 :		Rion
Model No. / 型號 :		NL-31
Serial No. / 編號 :		00410224
Supplied By / 委託者 :		Envirotech Services Co.
		Shop 6, G/F., Casio Mansion, 209 Shaukeiwan Road,
		Hong Kong

TEST CONDITIONS / 測試條件

Temperature / 溫度 : (23 ± 2)°C Line Voltage / 電壓 : --- Relative Humidity / 相對濕度 : (55 ± 20)%

TEST SPECIFICATIONS / 測試規範

Calibration check

DATE OF TEST / 測試日期 : 14 June 2013

TEST RESULTS / 測試結果

The results apply to the particular unit-under-test only. All results are within manufacturer's specification. The results are detailed in the subsequent page(s).

The test equipment used for calibration are traceable to National Standards via :

- The Government of The Hong Kong Special Administrative Region Standard & Calibration Laboratory
- Rohde & Schwarz Laboratory, Germany
- Fluke Everett Service Center, USA
- Agilent Technologies, USA

Tel/電話: 2927 2606 Fax/傳真: 2744 8986

Tested By 測試	:	K C Lee			
Certified By 核證	:	K K Wong	Date of Issue 簽發日期	:	17 June 2013

The test equipment used for calibration are traceable to the Nation Standards as specified in this certificate. This certificate shall not be reproduced except in full, without the prior written approval of this laboratory.

Website/網址: www.suncreation.com

本證書所載校正用之測試器材均可溯源至國際標準。局部複印本證書需先獲本實驗所書面批准。

E-mail/電郵: callab@suncreation.com

Page 1 of 3



Certificate No. : C133573 證書編號

- 1. The unit-under-test (UUT) was allowed to stabilize in the laboratory for over 12 hours, and switched on to warm up for over 10 minutes before the commencement of the test.
- 2. Self-calibration was performed before the test.
- 3. The results presented are the mean of 3 measurements at each calibration point.
- 4. Test equipment :

<u>Equipment ID</u>	<u>Description</u>	<u>Certificate No.</u>
CL280	40 MHz Arbitrary Waveform Generator	C130019
CL281	Multifunction Acoustic Calibrator	DC110233

- 5. Test procedure : MA101N.
- 6. Results :
- 6.1 Sound Pressure Level
- 6.1.1 Reference Sound Pressure Level

	UU	JT Setting		Applied	Value	UUT	IEC 61672 Class 1
Range	Mode	Frequency	Time	Level	Freq.	Reading	Spec.
(dB)		Weighting	Weighting	(dB)	(kHz)	(dB)	(dB)
30 - 120	LA	А	Fast	94.00	1	93.6	± 1.1

6.1.2 Linearity

	UU	JT Setting		Applied	l Value	UUT
Range	Mode	Frequency	Time	Level	Freq.	Reading
(dB)		Weighting	Weighting	(dB)	(kHz)	(dB)
30 - 120	L _A	A	Fast	94.00	1	93.6 (Ref.)
				104.00		103.6
				114.00		113.6

IEC 61672 Class 1 Spec. : \pm 0.6 dB per 10 dB step and \pm 1.1 dB for overall different.

6.2 Time Weighting

	UU	T Setting		Applied	l Value	UUT	IEC 61672 Class 1
Range	Mode	Frequency	Time	Level	Freq.	Reading	Spec.
(dB)		Weighting	Weighting	(dB)	(kHz)	(dB)	(dB)
30 - 120	L _A	А	Fast	94.00	1	93.6	Ref.
			Slow			93.5	± 0.3

The test equipment used for calibration are traceable to the Nation Standards as specified in this certificate. This certificate shall not be reproduced except in full, without the prior written approval of this laboratory.

本證書所載校正用之測試器材均可溯源至國際標準。局部複印本證書需先獲本實驗所書面批准。



Certificate No. : C133573 證書編號

6.3 Frequency Weighting

6.3.1 A-Weighting

A-weighting							
	UU	T Setting		Appl	ied Value	UUT	IEC 61672 Class 1
Range	Mode	Frequency	Time	Level	Freq.	Reading	Spec.
(dB)		Weighting	Weighting	(dB)	-	(dB)	(dB)
30 - 120	L _A	А	Fast	94.00	63 Hz	67.3	-26.2 ± 1.5
					125 Hz	77.3	-16.1 ± 1.5
					250 Hz	84.9	-8.6 ± 1.4
					500 Hz	90.3	-3.2 ± 1.4
					1 kHz	93.6	Ref.
					2 kHz	94.9	$+1.2 \pm 1.6$
					4 kHz	94.8	$+1.0 \pm 1.6$
					8 kHz	92.6	-1.1 (+2.1;-3.1)
					12.5 kHz	89.7	-4.3 (+3.0 ; -6.0)

6.3.2 C-Weighting

		T Setting		Appl	ied Value	UUT	IEC 61672 Class 1
Range	Mode	Frequency	Time	Level	Freq.	Reading	Spec.
(dB)		Weighting	Weighting	(dB)		(dB)	(dB)
30 - 120	L _C	С	Fast	94.00	63 Hz	92.7	-0.8 ± 1.5
					125 Hz	93.4	-0.2 ± 1.5
					250 Hz	93.6	0.0 ± 1.4
					500 Hz	93.7	0.0 ± 1.4
					1 kHz	93.7	Ref.
					2 kHz	93.5	-0.2 ± 1.6
					4 kHz	93.0	-0.8 ± 1.6
					8 kHz	90.7	-3.0 (+2.1;-3.1)
					12.5 kHz	87.9	-6.2 (+3.0 ; -6.0)

Remarks : - UUT Microphone Model No. : UC-53A & S/N : 307154

- Mfr's Spec. : IEC 61672 Class 1

- Uncertainties of Applied Value : 94 dB	: 63 Hz - 125 Hz : ± 0.35 dB 250 Hz - 500 Hz : ± 0.30 dB
	1 kHz : $\pm 0.20 \text{ dB}$
	$2 \text{ kHz} - 4 \text{ kHz}$: $\pm 0.35 \text{ dB}$
	8 kHz : $\pm 0.45 \text{ dB}$
	12.5 kHz : $\pm 0.70 \text{ dB}$
104 d	B : 1 kHz : \pm 0.10 dB (Ref. 94 dB)
114 d	B : 1 kHz : $\pm 0.10 \text{ dB}$ (Ref. 94 dB)

- The uncertainties are for a confidence probability of not less than 95 %.

Note :

The values given in this Certificate only relate to the values measured at the time of the test and any uncertainties quoted will not include allowance for the equipment long term drift, variations with environment changes, vibration and shock during transportation, overloading, mis-handling, or the capability of any other laboratory to repeat the measurement. Sun Creation Engineering Limited shall not be liable for any loss or damage resulting from the use of the equipment.

本證書所載校正用之測試器材均可溯源至國際標準。局部複印本證書需先獲本實驗所書面批准。

The test equipment used for calibration are traceable to the Nation Standards as specified in this certificate. This certificate shall not be reproduced except in full, without the prior written approval of this laboratory.



Certificate No. : C134306 證書編號

ITEM TESTED / 送檢項目		(Job No. / 序引編號:IC13-1709)
Description / 儀器名稱	:	Sound Level Calibrator
Manufacturer / 製造商	:	Rion
Model No. / 型號	:	NC-73
Serial No. / 編號	:	10786708
Supplied By / 委託者	:	Envirotech Services Co.
		Shop 6, G/F., Casio Mansion, 209 Shaukeiwan Road,
		Hong Kong

TEST CONDITIONS / 測試條件

Temperature / 溫度 : (23 ± 2)°C Line Voltage / 電壓 : --- Relative Humidity / 相對濕度 : (55 ± 20)%

TEST SPECIFICATIONS / 測試規範

Calibration check

DATE OF TEST / 測試日期 : 12 July 2013

TEST RESULTS / 測試結果

The results apply to the particular unit-under-test only. All results are within manufacturer's specification. The results are detailed in the subsequent page(s).

The test equipment used for calibration are traceable to National Standards via :

- The Government of The Hong Kong Special Administrative Region Standard & Calibration Laboratory
- Rohde & Schwarz Laboratory, Germany
- Fluke Everett Service Center, USA
- Agilent Technologies, USA

Tested By 測試	:	K C Lee			
Certified By 核證	(K M Wu	Date of Issue 簽發日期	:	15 July 2013

The test equipment used for calibration are traceable to the Nation Standards as specified in this certificate. This certificate shall not be reproduced except in full, without the prior written approval of this laboratory.

本證書所載校正用之測試器材均可溯源至國際標準。局部複印本證書需先獲本實驗所書面批准。



Calibration and Testing Laboratory

Certificate of Calibration 校正證書

Certificate No.: C134306 證書編號

- 1. The unit-under-test (UUT) was allowed to stabilize in the laboratory for over 12 hours before the commencement of the test.
- 2. The results presented are the mean of 3 measurements at each calibration point.
- 3. Test equipment :

Equipment ID CL130 CL281 TST150A <u>Description</u> Universal Counter Multifunction Acoustic Calibrator Measuring Amplifier <u>Certificate No.</u> C133632 DC130171 C120886

- 4. Test procedure : MA100N.
- 5. Results :
- 5.1 Sound Level Accuracy

UUT	Measured Value	Mfr's Spec.	Uncertainty of Measured Value
Nominal Value	(dB)	(dB)	(dB)
94 dB, 1 kHz	93.8	± 0.5	± 0.2

5.2 Frequency Accuracy

UUT Nominal Value	Measured Value	Mfr's	Uncertainty of Measured Value
(kHz)	(kHz)	Spec.	(Hz)
1	0.990	1 kHz ± 2 %	± 1

Remark : The uncertainties are for a confidence probability of not less than 95 %.

Note :

The values given in this Certificate only relate to the values measured at the time of the test and any uncertainties quoted will not include allowance for the equipment long term drift, variations with environment changes, vibration and shock during transportation, overloading, mis-handling, or the capability of any other laboratory to repeat the measurement. Sun Creation Engineering Limited shall not be liable for any loss or damage resulting from the use of the equipment.

The test equipment used for calibration are traceable to the Nation Standards as specified in this certificate. This certificate shall not be reproduced except in full, without the prior written approval of this laboratory.

本證書所載校正用之測試器材均可溯源至國際標準。局部複印本證書需先獲本實驗所書面批准。

Annex F

Event / Action Plans for Noise

Annex F Event and Action Plan for Noise

Event				Ac	tion				
	Environmental Team (ET)		Independent Environmental Checker (IEC)		A	Authorised Person (AP)		Contractor	
Action Level	1. 2. 3. 4. 5.	Notify IEC and Contractor; Carry out investigation; Report the results of investigation to the IEC, AP and Contractor; Discuss with the Contractor and formulate remedial measures; Increase monitoring frequency to check mitigation effectiveness.	 1. 2. 3. 	Review the analysed results submitted by the ET; Review the proposed remedial measures by the Contractor and advise the AP accordingly; Supervise the implementation of remedial measures.	 1. 2. 3. 4. 	Confirm receipt of notification of failure in writing; Notify Contractor; Require Contractor to proposed remedial measures for the analysed noise problem; Ensure remedial measures are properly implemented.	1. 2.	Submit noise mitigation proposals to IEC; Implement noise mitigation proposals.	
Limit Level	 1. 2. 3. 4. 5. 6. 7. 8. 	Identify source; Inform IEC and AP; Repeat measurements to confirm findings; Increase monitoring frequency; Carry out analysis of Contractor's working procedures to determine possible mitigation to be implemented; Inform IEC, AP and EPD the causes and actions taken for the exceedances; Assess effectiveness of Contractor's remedial actions and keep IEC, EPD and AP informed of the results; If exceedance stops, cease additional monitoring.		Discuss amongst AP, ET, and Contractor on the potential remedial actions; Review Contractors remedial actions whenever necessary to assure their effectiveness and advise the AP accordingly; Supervise the implementation of remedial measures.	 1. 2. 3. 4. 5. 	Confirm receipt of notification of failure in writing; Notify Contractor; Require Contractor to propose remedial measures for the analysed noise problem; Ensure remedial measures properly implemented; If exceedance continues, consider what portion of the work is responsible and instruct the Contractor to stop that portion of work until the exceedance is abated.	 1. 2. 3. 4. 5. 	Take immediate action to avoid further exceedance; Submit proposals for remedial actions to IEC within 3 working days of notification; Implement the agreed proposals; Resubmit proposals if problem still not under control; Stop the relevant portion of works as determined by the AP until the exceedance is abated.	

Annex G

Summary of Implementation Status

Annex G Implementation Schedule for Environmental Protection Measures

EIA Ref.	EM&A Ref.	Recommended Mitigation Measures	Location	When to Implement the Measure	Status
Cultur	al Heritag	ge			
S3.9.1	S3.2.6	Subject to the outcome of the archaeological investigation, if archaeological deposits are identified to be impacted by the proposed development, appropriate mitigation measures will be recommended and agreed with AMO.	In accordance with the recommendations in the Archaeological Action Plan (AAP) issued on 21 Dec 11 and approved on 30 Dec 11 by AMO	During detailed design and construction	No field work in the reporting month.
S3.9.2	S3.3.1	<u>Vibration Monitoring</u> A baseline condition survey and baseline vibration impact will be conducted by a specialist for the approval of AMO and Buildings Department prior to commencement of the construction works to define the vibration control limits and recommend a vibration monitoring proposal for the concerned historic buildings and structures in and outside CPS for AMO's prior approval before commencement of the construction works.	Historic buildings and structures in CPS, the granite walls at Old Bailey Street and the proposed Grade 3 historic building (No. 20 Hollywood Road)	During detailed design and construction	V
S3.9.2	S3.3.3	<u>Compliance of the Approved Measures and Auditing</u> Staff training by an experience building conservation expert or relevant competent person(s) in the environmental team of the project should be provided to the on-site staffs, contractors, sub-contractors and workers of the project before commencement of works to ensure their full understanding of the approved protection schedule, restoration proposal and work methodologies related to cultural heritage, and their respective responsibilities in the implementation of the environmental protection measures. Regular site audit for cultural heritage should be carried out in the construction phase by an experience building conservation expert in the environmental team ("the Heritage Checker") to investigate the site practice of the contractors and workers and their compliance of the approved work methodologies with respect of conservation works, mitigations for cultural heritage and any related works. A detailed	Whole site	Prior to and during construction	✓

EIA Ref.	EM&A Ref.	Recommended Mitigation Measures	Location	When to Implement the Measure	Status
		proposal of the regular audit such as methodology (e.g. performance and monitoring indicators, control tools, frequency of the audit, etc.) and the conservation professionals to be engaged should be agreed with AMO prior to work commencement. The Heritage Checker shall also attend the regular site meetings with AMO and report the compliance and effectiveness of the mitigation measures for cultural heritage.			
53.9.3	S3.3.4	<u>Archival Recording</u> An archival recording should be conducted to provide a detailed reference for the update of the Conservation Management Plan and inventory of historical features of the monuments, the preparation of as- built drawings showing the condition of the historic buildings and structures after the completion of the construction works. These archival records will be a reference source for future maintenance of the character defining elements, conservation of the monuments, interpretation and conservation education of the Site. The archival recording shall include but not limit to the video and photographic recording on the detailed process of the repair trials for different kinds of historical features, conservation works of character defining elements and historic fabrics of the monuments, and a written records of any new changes to the detailed design made in the construction phase illustrate with photos and drawings. A full set of the archives records (including both hard and soft copies) should be submitted to the AMO for approval after the work completion for record purpose. Any new findings related to the conservation of built heritage in the Site identified during the detailed design stage and construction phases shall be properly recorded in details for notification to the AMO and update of the Conservation Management Plan.	Whole Site	During detailed design, construction and prior to operation	N/A – Archival recording will be conducted at later stage.
S3.7.3	-	<u>General Construction Methods</u> Prior to the commencement of the modification/refurbishment works at an existing building or structure (e.g. masonry walls near the Old Bailey Wing), a site survey will be carried out by the design team, and all building dimensions and levels of the building/structure shown will be	Whole site	During construction	\checkmark

EIA Ref.	EM&A Ref.	Recommended Mitigation Measures	Location	When to Implement the Measure	Status
53.7.1 & 3.7.2	-	checked and confirmed by the contractor. Non-percussive piling methods will be adopted for the construction of the foundation for the new buildings. Protective and precaution measures to the existing buildings and structure adjacent to the work area (including the proposed Grade 3 historic building (No. 20 Hollywood road) and the granite boundary walls between the Ablutions Block of the police station (building no. 08) and the General Office of the prison area (building no. 18) which is adjacent to the new construction of the Old Bailey Wing and for an old granite walls at Old Bailey Street within 15m from the new construction) shall be provided to avoid damage to the existing features and to safeguard the structural integrity during the course of construction. Small scale handheld pneumatic tools with minimal vibration impact to the existing buildings / structures are selected so as to have a better logistic and handling at the existing buildings and structures, which usually have only narrow working areas. In cases of the local demolition of structural elements, demountable platforms will be erected to temporarily support the affected area and divert the loading from above to avoid instability and create excessive cracking and settlement of the building/structure. Implementation and update of the Conservation Management Plan (CMP). Any new findings related to the conservation of the built heritage in the site identified during the detailed design and construction stage shall be properly recorded in details for the notification to the AMO and update in the CMP. After the construction, a cartographic and photographic recording on the restored historic buildings, historic features and the site shall be conducted and the following records shall be included into the CMP as appendices for updating and record purpose: • one set of measured drawings and photographic records showing the as-built condition of historic buildings and structures; and • an updated inventory list of the historic features together with the c	Whole site	During detailed design, construction, post- construction and operation	√ - CMP was implemented during the reporting month. There were no updates for the CMP.

EIA Ref.	EM&A Ref.	Recommended Mitigation Measures	Location	When to Implement the Measure	Status
Landsca	ipe & Visi	ıal			
S4.7.27		<u>In-situ Tree Protection - Cordon Zone (CZ)</u> Cordon off each tree along its drip line (below the crown) with a chain- link fencing of 2.5 m height with padlocked gate, allowing limited access to area only to authorized persons. The base of the perimeter fence will be sealed up to 30 cm height to ensure that no construction drainage water will enter. If grouting is to be conducted less than 5 m from the edge of the CZ, a waterproof membrane will be installed below the ground to a depth of 1.5 m on the outer edge of the CZ to prevent the subsurface lateral movement of contaminated construction wastewater from intruding the soil inside the CZ.	Whole site	During construction	 √ - Part of the cordon zone of Tree-5 has been used as a worker storage room. The Contractor was recommended to pay utmost attention to potential land pollution at the worker storage room at all times. Scaffolding has been set up close to Tree-5 within the cordon zone. The Contractor was reminded to perform proper measures to protect Tree-5 during the carrying out of works within the cordon zone.
S4.7.2	-	<u>In-situ Tree Protection - Advanced & Phased Root Pruning</u> All edges of the CZ that will be affected by excavation will undergo root pruning by a trained arborist or horticulturist, in advance of the earth work. The entire affected length of the CZ, plus 3 m additional length at both ends, shall be designated as the root pruning segment (RPS). The require trench will be opened manually in the RPS, be 1.5 m deep and 1 m wide, and closed on the same day after pruning with a good soil mix. All roots with a diameter >20 mm encountered in the course of trench opening shall be cut flushed with the inner wall of the trench. If the RPS exceeds one-quarter of the CZ circumference, the root pruning should be conducted in two stages. Each phase will tackle half of the RPS length. After the first phase, the tree will be allowed to recuperate for not less than four months before the second phase root pruning is conducted. The RPS shall be protected by sheet piles along the outer edge. The rig that installs the piles and the associated operations shall not intrude into the CZ or injure the protected tree.	Whole site	During construction	N/A – no root pruning has been conducted yet
S4.7.2	-	<u>In-situ Tree Protection - Foliage cleansing system</u> A sprinkler cleansing system will be installed either in the crown of the tree or at a suitable location on an adjacent building to provide the	Whole site	During construction	\checkmark

EIA Ref.	EM&A Ref.	Recommended Mitigation Measures	Location	When to Implement the Measure	Status
		means to wash the foliage of the accumulated dust when necessary,			
		particularly in the dry season.			
S4.7.2	S4	In-situ Tree Protection - Monthly inspection	Whole site	During construction	\checkmark
		Monthly inspection of affected trees by an experienced and appropriately trained arborist or horticulturist using Form 1 – Tree Group Inspection Form and Form 2 – Tree Risk Assessment Form developed by Development Bureau (<i>http://www.trees.gov.hk/en/doc/TRAGuideline_July2010version_combine.pdf</i>) or a form designed by a tree expert and approved by Tree Management Office. All irregularities that deviate from the recommended tree protection measures, or could impose deleterious impacts on the protected trees, must be reported to the authorized person or the tree expert within two days.			
S4.7.2	-	<u>Light Control</u> Control of night-time lighting shall be implemented to minimise impact to adjacent VSRs.	Whole site	During construction and operation	
S4.7.2	S4	<u>Compensatory Tree Planting</u> A new planting site has been identified for compensatory tree planting in the Parade Ground. The planting is to compensate for felling of T10. The existing tree site will be enlarged to become a wide tree strip to accommodate at least six trees. The entire strip of land that accommodates T1 to T4 should be revamped to improve the soil condition for future tree growth. The new tree strip should be 4 m wide and covered by porous unit pavers to permit the entry of rain and irrigation water and air exchange between the soil and the atmosphere. The unit pavers should be supported by small columns to create a vault-like structure so as to avoid compaction of the underlying soil due to pedestrian trampling. The unit pavers will be movable to provide access to the soil underneath so that fertilizers and conditioners could be added on a	At identified compensatory tree planting location at the Parade Ground	During detailed design and construction	N/A – Compensatory Tree Planting will be conducted at later stage.

EIA Ref.	EM&A Ref.	Recommended Mitigation Measures	Location	When to Implement the Measure	Status
		regular basis. The air conditioner unit currently located near the proposed planting site should also be removed. This new tree planting site should also be provided with proper irrigation.			
		Pursuant to the "Environment, Transport and Works Bureau Technical Circular (Works) No. 3/2006 Tree Preservation", the compensation ratio should preferably be 1:1 according to trunk girth. T10 has a DBH of 20 cm (<i>Table 4.3</i>), and it is proposed that six trees of heavy standard size be planted, each with a DBH of around 10 cm and root balls of not less than 0.75 m diameter and 0.75 m depth,. Since the aggregate DBH of the new trees would be 60 cm, the rate of compensation is equivalent to three times the DBH of T10, far beyond the requirements			
		The six replacement trees should be planted in the new tree strip in two staggered rows, maximising distance between each tree to avoid mutual interference in the future. It is recommended that the species selected should have a small final dimension of less than 10 m height given the proximity to built structures such as the retaining wall and buildings. Two each of the outstanding and related flowering tree species connected to local natural history are suggested::			
		 Bauhinia 'Blakeana' a native evergreen species with deep mauve flowers and an exceptionally long flowering period from late autumn to early spring. 			
		 Bauhinia purpure, a native evergreen with lighter purple flowers from late autumn to early winter. 			
		 Bauhinia variegata, an exotic deciduous species, with pale pinkish flowers in spring to early summer often when the tree has little or no leaves. 			
S4.7.2	S4	Vertical Greening	Inner Southern Wall	During detailed design and construction	N/A – No vertical greening was conducted during the reporting month.
		Within the limitations of the conservation of the CPS character, greening of vertical structures should be provided where possible.		construction	
		As such it is recommended that the inner southern wall of the Site be planted as a green wall. The plantings should be inserted in between each of the large protruding piers and an offset be made from both the			

EIA Ref.	EM&A Ref.	Recommended Mitigation Measures	Location	When to Implement the Measure	Status
		top and bottom edge so that old and new are equally visible. An independent frame should be strategically positioned in order to ensure minimal disturbance to the original wall, and provide the main structural support and planting surface for the green wall. The frame on to which the new green will be planted should contain its own irrigation system so that moisture for the plants will remain mainly on the planting surface and not the exiting wall behind. The planting chosen should be appropriate to the Hong Kong climate, requiring relatively little maintenance to sustain the quality of both plants and wall.			
S4.7.2	-	<i>New Custom Paving</i> New, Patterned, High Quality, Concrete Custom Pavers should replace most of the existing paving in the open spaces.	Whole site	During detailed design and construction	N/A – No custom paving was conducted during the reporting month.
S4.7.2	S4	<u>In-situ Tree Protection - Quarterly inspection</u> Quarterly Inspection of affected and newly planted trees by an experienced and appropriately trained arborist or horticulturist using Form 1 – Tree Group Inspection Form and Form 2 – Tree Risk Assessment Form developed by Development Bureau (http://www.trees.gov.hk/en/doc/TRAGuideline_July2010version_combine.pdf) or a form designed by a tree expert and approved by Tree Management Office for a period of 12 months after construction.	Whole site	During post construction and operation	N/A – The quarterly inspection will be conducted at later stage.
Noise					
<i>S5.9</i>	-	 The following site practices should be followed during the construction of the Project: Only well-maintained plant will be operated on-site and plant will be serviced regularly during the construction phase; Silencers or mufflers on construction equipment will be utilised and will be properly maintained during the construction phase; Mobile plant, if any, will be sited as far away from NSRs as possible; 	Whole Site	During construction	\checkmark

EIA Ref.	EM&A Ref.	Recommended Mitigation Measures	Location	When to Implement the Measure	Status
		 Machines and plant (such as trucks) that may be in intermittent use will be shut down between work periods or will be throttled down to a minimum; Plant known to emit noise strongly in one direction will, wherever possible, be orientated so that the noise is directed away from the nearby NSRs; and Material stockpiles and other structures will be effectively utilised, wherever practicable, in screening noise from on-site construction activities. 			
<i>\$5.9</i>	-	Noise insulating sheet would be adopted for certain PME (eg drill rig, excavator for demolition of existing structures, etc). The noise insulating sheet should be deployed such that there would be no opening or gaps on the joints.	Whole Site	During construction	\checkmark
<i>S5.9</i>	-	Use temporary noise barriers to mitigate the noise impact arising from the construction works, particularly for low-rise NSRs. Movable noise barriers of 3 m in height with skid footing should be used and located within a few metres of stationary plant and mobile plant such that the line of sight to the NSR is blocked by the barriers. The length of the barrier should be at least five times greater than its height. The noise barrier material should have a superficial surface density of at least 7 kg m ⁻² and have no openings or gaps.	Whole Site	During construction	√
<i>S5.9</i>	-	Use quiet PME as far as practicable to mitigate the construction noise impact.	Whole Site	During construction	\checkmark
<i>S5.9</i>	-	Scheduling of construction activities with identified grouping of PMEs.	Whole Site	During construction	\checkmark
S5.11	S5	Weekly noise monitoring will be undertaken at the representative NSRs N2 Ho Fook Building and N5 Chancery House. Monthly site audits will be conducted to ensure that the recommended mitigation measures are properly implemented during the construction stage.	Whole Site	During construction	V
Air Qu	ality				
S6.8.1	-	Dust control measures stipulated in the <i>Air Pollution Control</i> (<i>Construction Dust</i>) <i>Regulation</i> will be implemented during the construction phase to control the potential fugitive dust emissions.	Whole Site	During construction	\checkmark

EIA Ref.	EM&A Ref.	Recommended Mitigation Measures	Location	When to Implement the Measure	Status
S6.8.1	-	In particular: Temporary stockpiles of dusty materials will be either covered entirely by impervious sheets; placed in an area sheltered on the top and three sides; or sprayed with water to maintain the entire surface wet at all the time.	Whole Site	During construction	V
S6.8.1	-	Impervious sheet will be provided for skip hoist for material transport.	Whole Site	During construction	\checkmark
S6.8.1	-	Vehicle washing facilities will be provided at the designated vehicle exit points.	Whole Site	During construction	\checkmark
S6.8.1	-	Every vehicle will be washed to remove any dusty materials from its chassis and wheels immediately before leaving the worksite.	Whole Site	During construction	\checkmark
S6.8.1	-	Road sections between vehicle-wash areas and vehicular entrances will be paved.	Whole Site	During construction	\checkmark
S6.8.1	-	The load carried by the trucks will be covered entirely to ensure no dust emission from the vehicles.	Whole Site	During construction	√
S6.8.1	-	Hoarding of not less than 2.4m high from ground level will be provided along the Project Site boundary adjoining a road where the new buildings (Old Bailey Wing and Arbuthnot Wing) will be constructed.	Whole Site	During construction	√
S6.8.1	-	Stockpiles of more than 20 bags of cement, dry pulverised fuel ash and dusty construction materials will be covered entirely by impervious sheeting sheltered on top and 3-sides.	Whole Site	During construction	\checkmark
S6.8.1	-	An effective dust screen will be provided to enclose scaffolding, if required, from the ground floor level of building for construction of superstructure of the new buildings.	Whole Site	During construction	\checkmark
S6.8.1	-	Impervious dust screen or sheeting will be implemented for demolition of structures and renovation of outer surfaces of structures that abuts or fronts open area accessible to the public to no less than 1m higher than the highest level of the structure being demolished.	Whole Site	During construction	√
S6.8.1	-	The area at which demolition work takes place will be sprayed with water or dust suppression chemical immediately prior to, during and immediately after the demolition activity.	Area for Demolition Work	During construction	√

EIA Ref.	EM&A Ref.	Recommended Mitigation Measures	Location	When to Implement the Measure	Status
S6.8.1	-	ULSD will be used for all construction plant on-site.	Whole Site	During construction	\checkmark
S6.8.1	-	The engine of the construction equipment or trucks during idling will be switched off.	Whole Site	During construction	\checkmark
S6.8.1	-	Site practices such as regular maintenance and checking of construction equipment deployed on-site will be conducted to avoid any black smoke emissions and to minimise gaseous emissions.	Whole Site	During construction	N/A – Not observed.
S6.10	S3.2	Monthly environmental site audits to ensure that appropriate dust control measures are properly implemented and good construction site practices are adopted throughout the construction period.	Whole Site	During construction	\checkmark
Water (Quality			1	
S7.6	-	Channels, earth bunds or sand bag barriers will be provided on site to direct stormwater to silt removal facilities. The design of silt removal facilities will make reference to the guidelines in <i>Appendix A1</i> of <i>ProPECC PN 1/94</i> . All drainage facilities and erosion and sediment control structures will be inspected on a regular basis and maintained to confirm proper and efficient operation at all times and particularly during rainstorms. Deposited silt and grit will be removed regularly.	Whole Site	During construction	\checkmark
S7.6	-	All drainage facilities and erosion and sediment control structures will be regularly inspected and maintained to ensure proper and efficient operation at all times and particularly following rainstorms. Deposited silt and grit will be removed regularly and disposed of.	Whole Site	During construction	N/A – Not observed.
S7.6	-	Measures will be taken to reduce the ingress of stormwater into excavation areas. If the excavation of the concrete foundation is to be carried out in wet season, they will be dug and backfilled in short sections wherever practicable. Water pumped out from trenches or foundation excavations will be discharged into stormwater drains via silt removal facilities.	Whole Site	During construction	N/A – Not observed.
S7.6	-	Open stockpiles of excavated and demolition materials will be covered with tarpaulin or similar fabric during rainstorms. Measures will be taken to prevent the washing away of residues, chemicals or debris into any drainage system.	Whole Site	During construction	\checkmark

EIA Ref.	EM&A Ref.	Recommended Mitigation Measures	Location	When to Implement the Measure	Status
S7.6	-	Manholes (including newly constructed ones) will always be adequately covered and temporarily sealed so as to prevent silt, construction materials or debris being washed into the drainage system.	Whole Site	During construction	N/A – Not observed.
S7.6	-	Precautions will be taken when a rainstorm is imminent or forecasted, and actions to be taken during or after rainstorms are summarised in Appendix A2 of <i>ProPECC PN 1/94</i> . Particular attention will be paid to the control of silty surface runoff during storm events.	Whole Site	During construction	N/A – Not observed.
S7.6	-	All temporary and permanent drainage pipes and culverts provided to facilitate runoff discharge will be adequately designed for the controlled release of stormwater flows. All sediment traps will be regularly cleaned and maintained. The temporary diverted drainage will be reinstated to the original condition when the construction work has finished or the temporary diversion is no longer required.	Whole Site	During construction	N/A – Not observed.
S7.6	-	Vehicle and plant servicing areas, vehicle washing bays and lubrication bays will, as far as possible, be located within roofed areas. The drainage in these covered areas will be connected to foul sewers via a petrol interceptor.	Whole Site	During construction	N/A – Not observed.
S7.6	-	Oil leakage or spillage will be contained and cleaned up immediately. Waste oil will be collected and stored for recycling or disposal.	Whole Site	During construction	N/A – Not observed.
S7.6	-	Waste streams classifiable as chemical wastes will be properly stored, collected and treated.	Whole Site	During construction	\checkmark
S7.6	-	All fuel tanks and chemical storage areas will be provided with locks and be sited on paved areas.	Whole Site	During construction	\checkmark
S7.6	-	The storage areas will be surrounded by bunds with a capacity equal to 110% of the storage capacity of the largest tank to prevent spilled oil, fuel and chemicals from reaching the receiving waters.	Whole Site	During construction	۸
S7.6	-	The Contractors will prepare guidelines and procedures for immediate clean-up actions following any spillages of oil, fuel or chemicals.	Whole Site	During construction	\checkmark

EIA Ref.	EM&A Ref.	Recommended Mitigation Measures	Location	When to Implement the Measure	Status
S7.6	-	Surface runoff from bunded areas will pass through oil/grease traps prior to discharge to the stormwater system	Whole Site	During construction	N/A – Not observed.
S7.6	-	The stormwater discharge from the site will be monitored as part of the routine monitoring under the WPCO licence, if applicable.	Whole Site	During construction	N/A – Not observed.
S7.6	-	The existing toilet facilities of the CPS will be available to the construction workforce. The sewage will be discharged to the public sewer.	Whole Site	During construction	\checkmark
S7.8	S5.2	Monthly site audits of the works areas will be carried out during the construction phase to monitor the environmental performance of the Project and to enable prompt actions to rectify any malpractice which may give rise to water pollution problem.	Whole Site	During construction	\checkmark
Waste I	Manageme	nt			
S8.5	S6.3.1 & Table 6.1	<u>General</u> The Contractor shall apply for and obtain all the necessary waste disposal permits or licences are obtained prior to the commencement of the construction works.	Whole Site	During construction	\checkmark
S8.5	-	<u>Management of Waste Disposal</u> The construction contractor will open a billing account with the EPD. Every construction waste or public fill load to be transferred to the Government waste disposal facilities such as public fill reception facilities, sorting facilities, landfills will require a valid "chit" which contains the information of the account holder to facilitate waste transaction recording and billing to the waste producer.	Whole Site	During construction	N
S8.5	S6.2	A trip-ticket system will also be established to monitor the disposal of construction waste at landfill and to control fly-tipping. The trip-ticket system will be included as one of the contractual requirements and implemented by the contractor.	Whole Site	During construction	√

EIA Ref.	EM&A Ref.	Recommended Mitigation Measures	Location	When to Implement the Measure	Status
S8.5	S6 & Table 6.1	A recording system for the amount of wastes generated/recycled and disposed of will be established during the construction phase.	Whole Site	During construction	√
S8.5	S6.3	<u>Reduction of Construction Waste Generation</u> C&D material will be segregated on-site into public fill and construction waste and stored in different containers or skips to facilitate reuse of the public fill and proper disposal of the construction waste. Specific areas of the work site will be designated for such segregation and storage if immediate use is not practicable.	Whole Site	During construction	\checkmark
S8.5	S6	<u>Chemical Waste</u> The contractor will register as a chemical waste producer with the EPD.	Whole Site	During construction and operation	\checkmark
S8.5	S6	 Containers used for storage of chemical waste shall: Be suitable for the substance they are holding, resistant to corrosion, maintained in a good condition, and securely closed; Have a capacity of less than 450 L unless the specifications have been approved by the EPD; and Display a label in English and Chinese in accordance with instructions prescribed in <i>Schedule 2</i> of the <i>Regulations</i>. 	Whole Site	During construction and operation	\checkmark
S8.5	S6	 Storage areas for chemical waste shall: Be clearly labelled and used solely for the storage of chemical waste; Be enclosed on at least 3 sides; Have an impermeable floor and bunding, of capacity to accommodate 110% of the volume of the largest container or 20% by volume of the chemical waste stored in that area, whichever is the greatest; Have adequate ventilation; Be covered to prevent rainfall entering (water collected within the bund must be tested and disposed of as chemical waste, if necessary); and Be arranged so that incompatible materials are appropriately separated. 	Whole Site	During construction and operation	\checkmark

EIA Ref.	EM&A Ref.	Recommended Mitigation Measures	Location	When to Implement the Measure	Status
S8.5	S6	A licensed contractor shall be employed to collect chemical waste for delivery to a licensed treatment facility.	Chemical Waste Treatment Centre at Tsing Yi	During construction and operation	\checkmark
S8.5	S6 & Table 6.1	<u>General Refuse</u> General refuse will be stored in enclosed bins separately from construction and chemical wastes. The general refuse will be delivered to the transfer station, separately from construction and chemical wastes, on a daily basis to reduce odour, pest and litter impacts.	Whole site	During construction	\checkmark
S8.5	S6	Recycling bins will be provided at strategic locations to facilitate recovery of aluminium can and waste paper from the Site. Materials recovered will be sold for recycling.	Whole site	During construction and operation	\checkmark
S8.5	S6	<u>Staff Training</u> At the commencement of the construction works, training will be provided to workers on the concepts of site cleanliness and on appropriate waste management procedures, including waste reduction, reuse and recycling.	Whole site	Commencement of construction	\checkmark
S8.7	S6.1 & 6.3	Monthly audits of the waste management practices will be carried out during the construction phases to determine if wastes are being managed in accordance with the recommended good site practices. The audits will examine all aspects of waste management including waste generation, storage, recycling, transport and disposal.	Whole site	During construction	√

Remark:

 $\sqrt{}$ Compliance of Mitigation Measures

<> Compliance of Mitigation but need improvement

x Non-compliance of Mitigation Measures

▲ Non-compliance of Mitigation Measures but rectified by Gammon Construction Ltd

Δ Deficiency of Mitigation Measures but rectified by Gammon Construction Ltd

N/A Not Applicable in Reporting Period

Annex H

Noise Monitoring Results

Annex H Noise Monitoring Results

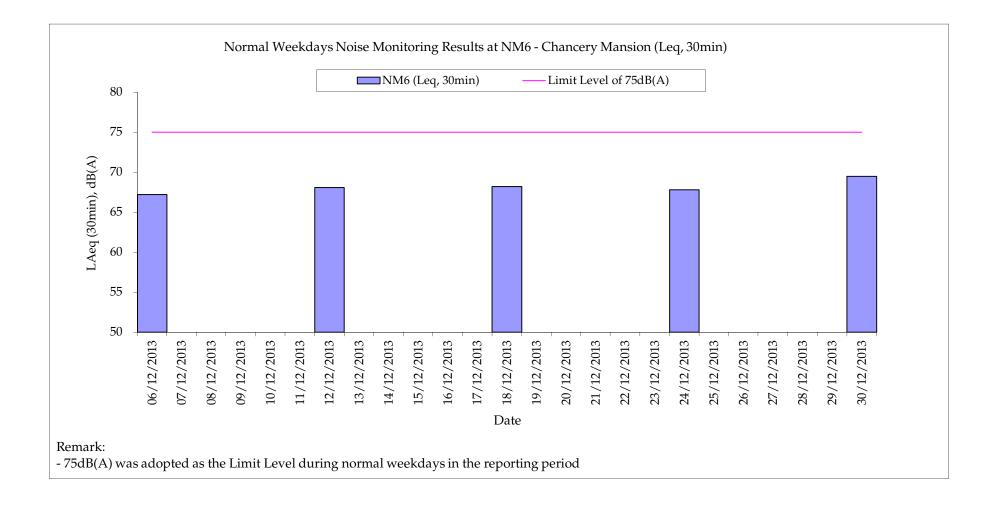
Daytime Noise Monitoring Results

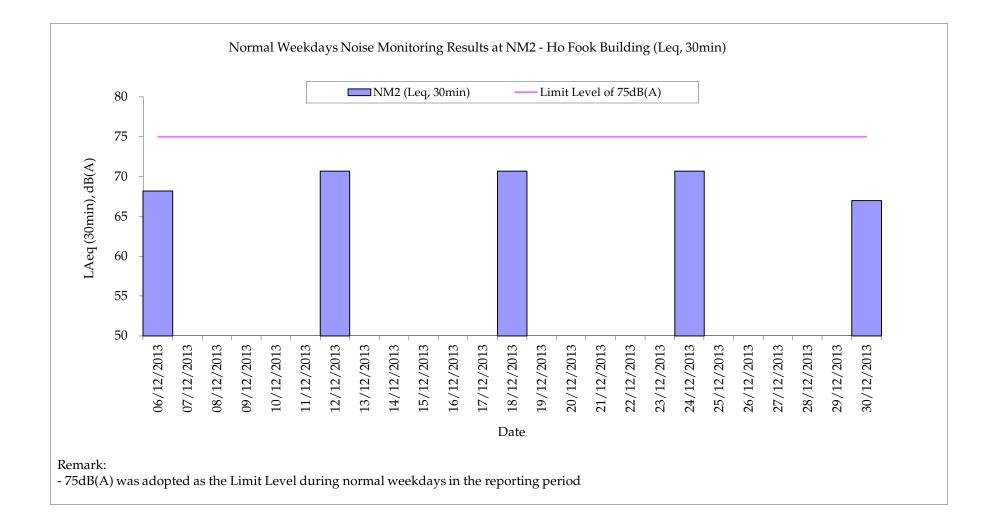
NM6 Chancery Mansion

Date	Start Time	End Time	Weather	Noise	level (dB(A)), 30 min	Major Construction Noise Source(s) Observed	Other Noise Source(s)	Remarks	Wind Speed (m/s)	Noise Meter Model / ID	Calibrator Model / ID
				Leq	L10	L90		Observed		(
06-Dec-13	9:00	9:30	Sunny	67.2	68.6	63.2	Crawler crane, interior fitting (within the project site)	Traffic Noise	-	0.7	RION- NL31 (S/N 00410224)	RION - NC73 (S/N 10786708)
12-Dec-13	9:36	10:06	Cloudy	68.1	69.8	65.6	Interior fitting, excavation (within the project site)	Traffic Noise	-	0.4	RION- NL31 (S/N 00410224)	RION - NC73 (S/N 10786708)
18-Dec-13	13:38	14:08	Sunny	68.2	69.8	65.3	Crawler crane, interior fitting (within the project site)	Traffic Noise	-	0.5	RION- NL31 (S/N 00410224)	RION - NC73 (S/N 10786708)
24-Dec-13	13:37	14:07	Sunny	67.8	69.3	63.9	Crawler crane, interior fitting (within the project site)	Traffic Noise	-	0.3	RION- NL31 (S/N 00410224)	RION - NC73 (S/N 10786708)
30-Dec-13	9:42	10:12	Sunny	69.5	72.3	65.9	Crawler crane, excavation (within the project site)	Traffic Noise	-	0.5	RION- NL31 (S/N 00410224)	RION - NC73 (S/N 10786708)
-			Min.	67.2								
			Max.	69.5								

NM2 Ho Fook Building

				Noise	level (dB(A)), 30 min	Major Construction Noise	Other Noise		Wind Speed	Noise Meter	Calibrator
Date	Start Time	End Time	Weather	Leq	L10	L90	Source(s) Observed	Source(s) Observed	Remarks	(m/s)	Model / ID	Model / ID
06-Dec-13	9:37	10:07	Sunny	68.2	71.0	64.3	Crawler crane, interior fitting, hand held breaker (within the project site)	Traffic noise	-	0.5	RION- NL31 (S/N 00410224)	RION - NC73 (S/N 10786708)
12-Dec-13	10:12	10:42	Cloudy	70.7	72.0	66.7	Interior fitting, lifting (within the project site)	Traffic Noise	-	0.4	RION- NL31 (S/N 00410224)	RION - NC73 (S/N 10786708)
18-Dec-13	15:00	15:30	Sunny	70.7	73.4	67.1	Crawler crane, interior fitting (within the project site)	Traffic Noise	-	0.5	RION- NL31 (S/N 00410224)	RION - NC73 (S/N 10786708)
24-Dec-13	14:14	14:44	Sunny	70.7	72.2	67.2	Crawler crane, interior fitting (within the project site)	Traffic Noise	-	0.3	RION- NL31 (S/N 00410224)	RION - NC73 (S/N 10786708)
30-Dec-13	10:20	10:50	Sunny	67.0	69.1	63.4	Crawler crane, interior fitting (within the project site)	Traffic Noise	-	0.5	RION- NL31 (S/N 00410224)	RION - NC73 (S/N 10786708)
			Min.	67.0								
			Max.	70.7								





Annex I

Construction Programme for the Project

Activity ID	Activity Description	Duration in Days	I A S O N D . I F M A M . I . I A S O N D . I F M A M . I . I A S O N D . I F M A M . I . I A S O N D . I F M A M . I . I A S O N D . I F M A M . I . I A	
GENERA		III Days		Marina marina Marina marina
S110	PRECONSTRUCTION WORKS	592		
	BUILDINGS	002		
160010	BLOCK 16 WORKSHOP & LAUNDRY (DEMOLITION WORKS)	198		
180010	BLOCK 18/14 ANNEX/BLDG F/G/H/ (DEMOLITION WORKS)	149	BLOCK:18/14/ANNEX/BLOG/F/G/H/ (DEMOLITION WORKS)	
080010	BLOCK 08 ABLUTIONS BLOCK	731		
170005	BLOCK 17 F HALL	593		
010005	BLOCK 01 POLICE HEADQUARTERS BLOCK	626		
140005	BLOCK 14 D HALL	645		
120010	BLOCK 12 B HALL	341		
110010	BLOCK 11 A HALL	311	-	
100010	BLOCK 10 SUPERINTENDENT'S HOUSE	517		
130010	BLOCK 13 C HALL	517	Т : : : : : : : : : : : : : : : : : : :	
060005	BLOCK 06 MARRIED SERGEANTS' QUARTERS	223	BLOCK 06 MARRIED SERGEANTS QUARTERS	
070005	BLOCK 07 SINGLE INSPECTORS' QUARTERS	225		
030005	BLOCK 03 BARRACK BLOCK	440		
020005	BLOCK 02 ARMOURY	425		
090005	BLOCK 09 CENTRAL MAGISTRACY	425		
150010	BLOCK 15 E HALL	304		
040005	BLOCK 04 MARRIED INSPECTORS' QUARTERS	349	BLOCK 04 MARRIED INSPECTORS QUARTERS	
190005	BLOCK 19 BAUHINIA HOUSE	277		
050002	BLOCK 05 (DEMOLITION WORKS)	119		
OTHER V	VORKS			
253110	REVETMENT WALL / U/G UTILITIES / ROAD WORKS	679		DWORK
NEW BUI	LDINGS	-		
S200	OBW OLD BAILEY WING	1,097		
S300	AW ARBUTHNOT WING	1,056		
BASEME	NT PLANTROOM AND SERVICES TRENCH			
	BASEMENT PLANTROOM / SERVICES TRENCH	588	BASEMENT, PLANTROOM!/ SERVICES TRENCH	
NEW FOO	OTBRIDGE			
2300125	PROPOSED FOOTBRIDGE	699		
	Т76М		Sheet 1 of 1 GCL / P / J3416 /SUM/CP01 Date Revision Checkert	



CENTRAL POLICE STATION CONSERVATION AND REVITALIZATION (MANAGEMENT CONTRACT) CONSTRUCTION PROGRAMME SUMMARY PROGRAMME

	GCL / P / J3416 /SUM/CP01		
Date	Revision	Checked	Approved
13NOV12	for EPD		
04MAR13	revised		

Annex J

Tree Inspection Reports



Yan Wing (Hong Kong) Environment Management Limited

香港 新界 沙頭角 新樓街 15號 二樓

No. 15, San Lau Street, 1/F., Sha Tau Kok, N.T., Hong Kong

通信地址 (Mail Address) : 上水郵局信箱 八八九 號 (Sheung Shui Post Office Box 889) Tel: 9776 1987, 2486 2317 Fax: 2482 4667 E-mail: yanwinghk@netvigator.com

Our Ref. : YW/TP/GAMMON/2013/12/1

30th December 2013

Gammon Construction Limited 28/F Devon House, TaiKoo Place 979 King's Road Hong Kong

Attn : Mr. Cliff C.H. LEUNG, Mr. Ariel LUI

Dear Sirs,

Summary of Monthly Inspection Report for the Six Existing Trees at Central Police Station Compound for December 2013 (Contract Ref. : J3416/400.4/D00025)

Tree	Botanical	Date of	Overall Health Condition	
No.	Name	Inspection	Good/Fair/Poor	Remarks
Tree-5	Mangifera indica 芒果	2 nd Dec. 2013	Good	N.F.A.
Tree-6	Aleurites moluccana 石栗	2 nd Dec. 2013	Fair	N.F.A.
Tree-7	Aleurites moluccana 石栗	2 nd Dec. 2013	Fair	N.F.A.
Tree-8	Plumeria rubra 紅雞蛋花	2 nd Dec. 2013	Fair	N.F.A.
Tree-9	Araucaria cunninghamia 花旗杉	2 nd Dec. 2013	Fair	N.F.A.
Tree-11	Dracaena marginata 馬尾鐵	2 nd Dec. 2013	Fair	N.F.A.



Tel. 2516 8823

Fax.2516 6260

RECEIVED

· 2 JAN 2016



Yan Wing (Hong Kong) Environment Management Limited

香港 新界 沙頭角 新樓街 15 號 二樓 No. 15, San Lau Street, 1/F., Sha Tau Kok, N.T., Hong Kong

通信地址 (Mail Address): 上水郵局信箱 八八九 號 (Sheung Shui Post Office Box 889) Tel: 9776 1987, 2486 2317 Fax: 2482 4667 E-mail: yanwinghk@netvigator.com

Tree Inspection Reports and Tree Group Inspection Form (Form 1) are attached for your reference and record, please.

I should be much grateful if you could endorse the attached Invoice (No.1051) and fax it to my Office at 2482 4667. Thank you.

2

Yours faithfully

For and on behalf of Yan Wing (HK) Environment Management Ltd.

> (WONG Pak Hay) Contract Manager



FORM 1: TREE GROUP INSPECTION FORM 表格 1: 樹群檢查表格

General Information 基本資料

Company 公司:	Gammo	n Constri	uction Ltd	Name of Tree Inspection officer	·巡查人員姓名:	LAU Man Chung
File Ref. 檔案編號:	YW/TP/O	GAMMON	/2013/12/2	Name of Endorsement Officer	覆核人員姓名:	WONG Pak Hay
Date of Inspection 巡查日期: December 2, 2013						
Project/Contract No.合	約/工程編	號:	J3416/400.4/D0002	5		

Location Information 位置資料

Location 地點:	Central Police Station Compound.		Nearby Utility Post No. 就近公用設施編號:				
Location Types 地點類別:		🗌 Roadside 路旁	Community Hall / Centre 社區會堂 / 中心				
Address :		X Open space 空地	□ Roadside Planter 路旁花圃				
(multiple answers allowed)		☐ Exhibition Centre 展覽中心	□ Rain shelter / pavilion 避雨亭 / 涼亭				
可選多於一項		☐ View Point 觀景台	☐ Sitting out area 休憩處				
		□ Walking / nature trail 行山徑 / 自然徑					
		Others (please specify)其他 (請說明):					

General Tree Information 基本樹木資料

General Tree Information	I 基本樹木資料		* Delete as appropriate 請把不合適的刪除			
Main tree species in the group or minority tree species of significant size 在群組內的主要樹種或樹幹 胸徑或高度或樹冠範圍較大 的樹種 (Note 2)	Approx. number of trees in the relevant species or as a % of tree group 該樹種在群組內 的百份比/數目*	Range of tree height (m) 該樹種高度範圍	Overall health condition 整體健康狀況 (good, fair, poor 好,良,差)	Overall structural condition 整體結構狀況 (good, fair, poor 好,良, 差)	Other remarks (Any special tree condition, e.g. dying/dead, pest/disease problem and structural defects; and soil condition 其他評語 (樹木狀況例如: 凋謝/枯樹/病蟲害 或結構問題; 及泥土狀況)	
Mangifera indica 芒果	17%, 1 No.	16M	GOOD	GOOD	N.F.A.	
Aleurites moluccana 石栗	32% 2 Nos.	10-13M	FAIR	FAIR	N.F.A.	
Plumeria rubra 紅雞蛋花	17% 1 No.	7M	FAIR	FAIR	N.F.A.	
Araucaria cunninghamia 花旗杉	17% 1 No.	13M	FAIR	FAIR	N.F.A.	
Dracaena marginata 馬尾鐵	17% 1 No.	8M	FAIR	FAIR	N.F.A.	

Target 目標

TARGET (people or property potentially affected by tree/branch failure)目標(因樹木倒塌或枝條斷裂而受影響的人或財產)					
Does target exist? 目標是否存在? x Yes 是 No 否					
Can target be moved?能否移除目標?					
Can the use of site be restricted? 可否限制場地的使用? X Yes 是 No 否					
Frequency of use of location 使用該地點的頻密程度:					
□ Occasional use 偶爾使用 □ Intermittent use 間歇使用 x Frequent use 經常使用 □ Constant use 恆常使用					

Identification of Trees for Remedial Action or Detailed Tree Risk Assessment

識別下述樹木,以便採取風險緩減措施或進行詳細樹木風險評估

Trees falling under the following criteria 樹木屬於以下任何一項或多於一項類別			Remedial action or detailed tree risk assessment 緩減措施或進行詳細樹木風險評估
(1)	Trees on complaint list with structural or health problems 投訴個案中,結構或健康問題的樹木 (Note 1)	NII	
(2)	Mature trees belonging to species with brittle wood structure and having unsatisfactory health or structural conditions with failure potential 屬木質脆弱品種並已達成熟期及有倒塌風險的樹木 (Note 1)	NII	
(3)	Tree with major defects or health problems 有明顯缺陷或健康問題的樹木 (Note 1)	NII	
(4)	Trees growing in very stressful site conditions with failure potential 生長於非常擠壓環境而有倒場風險的樹木 (Note 1)	NII	



Signature of Tree Inspection Officer : Signature of Endorsement Officer:	- RA	SUDMENT MAR
Name of Contractor	Yan Wing (HK) Environment Management Ltd.	THE REAL PROPERTY OF
Date:	30-12-2013	- AN ANA **

Note 1: If remedial action (such as pruning) undertaken cannot mitigate the potential risk of tree or branch failure, detailed tree risk assessment (using Form 2) should be carried out.

- 備註 1: 若風險緩減措施(如枝幹修剪)仍未能解決倒場或枝條斷裂的潛在風險,應為該樹進行詳細的樹木風險評估(表格 2)。
- Note 2: Please read in conjunction with TMO's Guidelines on Tree Risk Assessment and Management Arrangement (Para. 4.3. refers.)
- 備註 2 請參閱樹木管理辨事處的樹木風險評估安排及管理指引(第 4.3 節)

I. TREE NUMBER: Tree-5 Mangifera indica 芒果

II. BASIC INFORMATION :

Height (m)	16m Crown spread (m)		18m	
DBH (mm)	1000mm	Overall Health Condition	Good	
		Good/Fair/Poor		
Date of Inspection	2 nd December 2013	Last Inspection Date	1 st November 2013	


III. COMMENTS :

- 1. Overall health condition of the tree is good.
- 2. Cleanliness of the planter is acceptable.
- 3. Cleanliness of the site is acceptable.
- 4. The scaffold is still at site for renovation work.
- 5. The small cordon zone is in good order.
- 6. The crown is full of green and dense leaves.
- 7. Construction works are in progress outside the cordon zone.
- 8. The site outside the cordon zone is clean and tidy.
- IV. RECOMMENDATIONS :


No further action is required.








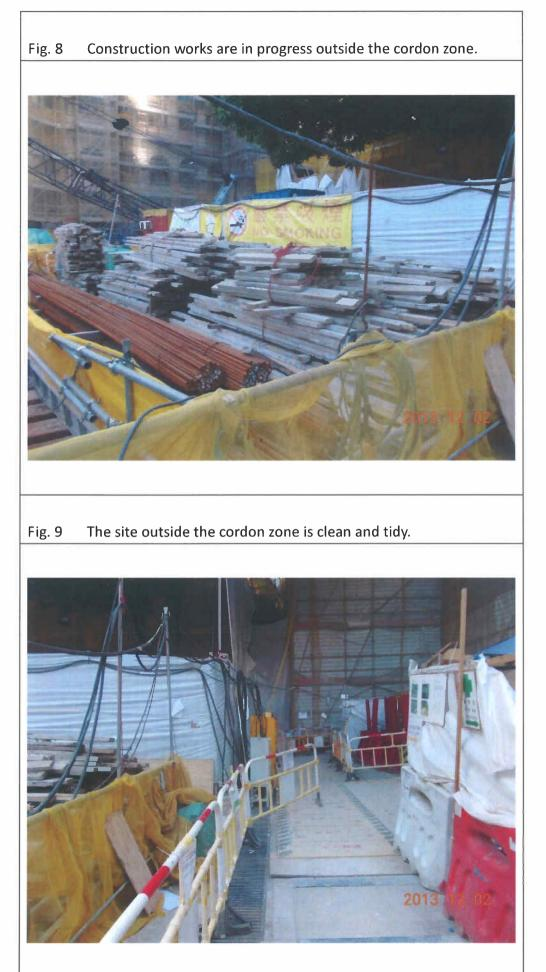

















Signature of Endorsement Officer : (Mr. WONG Pak-hay, Contract Manager)

Name of Contractor :

Yan Wing (HK) Environment Management Ltd. 30th December 2013.



I. TREEE NUMBER: Tree-6 Aleurites moluccana 石栗

II. BASIC INFORMATION :

Height (m)	10m	Crown spread (m)	10m	
DBH (mm)	510mm	Overall Health Condition	Fair	
		Good/Fair/Poor		
Date of Inspection	2 nd December 2013	Last Inspection Date	1 st November 2013	

III. COMMENTS :

- 1. Overall health condition of the tree is fair.
- 2. The planter is clean and tidy.
- 3. Heaps of large construction materials are placed near the tree.
- 4. The crown is full of green and vigorous leaves.
- 5. Construction works are in progress outside the cordon zone.
- 6. The site outside the cordon zone is clean and tidy.

IV. RECOMMENDATIONS :

1. No further action is required.










Fig. 4 Health condition of the trunk is good.


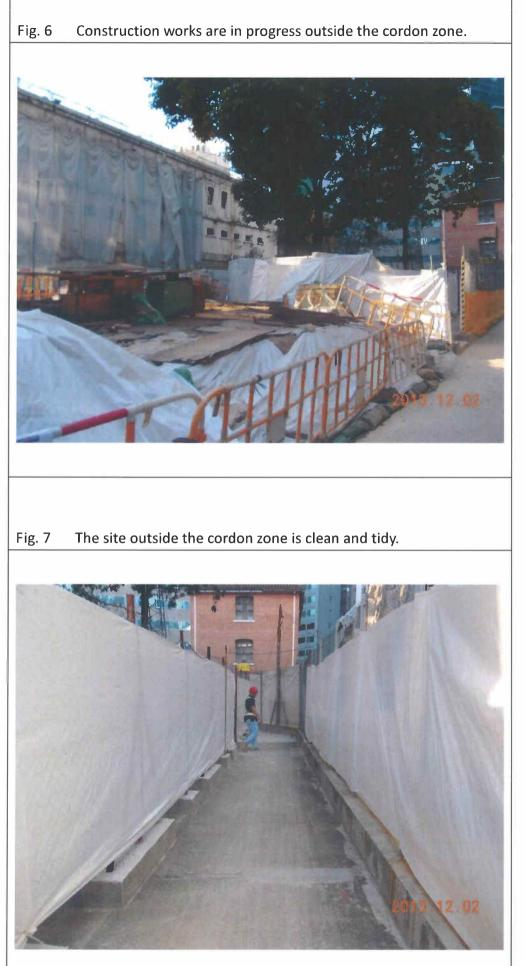



Fig. 5 The crown is full of green and vigorous leaves.











Signature of Endorsement Officer : (Mr. WONG Pak-hay, Contract Manager)

Name of Contractor :

Yan Wing (HK) Environment Management Ltd. 2nd December 2013



I. TREEE NUMBER: Tree-7 Aleurites moluccana 石栗

II. BASIC INFORMATION :

Height (m)	13m	13m Crown spread (m)		
DBH (mm)	650mm	Overall Health Condition	Fair	
		Good/Fair/Poor		
Date of Inspection	2 nd December 2013	Last Inspection Date	1 st November 2013	

III. COMMENTS :


- 1. Overall health condition of the tree is fair.
- 2. The planter is clean and tidy.
- 3. Heaps of large construction materials are placed near the tree.
- 4. The crown is full of green and dense leaves.
- 5. The site outside the cordon zone is clean and tidy.
- 6. Construction works are in progress outside the cordon zone.

IV. RECOMMENDATIONS :


1. No further action is required.





















Fig. 8 Overall view of Tree-7 during inspection on 2nd December 2013.

Signature of Inspection Officer : (Mr. Lau Man-chung, ISA CA–HK0045A) Signature of Endorsement Officer : (Mr. WONG Pak-hay, Contract Manager)

Name of Contractor :

Yan Wing (HK) Environment Management Ltd. 30th December 2013



I. TREEE NUMBER: Tree-8 Plumeria rubra 紅雞蛋花

II. BASIC INFORMATION :

Height (m)	7m	7m Crown spread (m)		
DBH (mm)	430mm	Overall Health Condition	Fair	
		Good/Fair/Poor		
Date of Inspection	2 nd December 2013	Last Inspection Date	1 st November 2013	

III. COMMENTS :

- 1. Overall health condition of the tree is fair.
- 2. The planter is clean and tidy.
- 3. The site inside the cordon zone is clean and tidy.
- 4. Leaves of the tree become sparse.
- 5. The site outside the cordon zone is clean and tidy.

IV. RECOMMENDATIONS :


1. No further action is required.
















Signature of Endorsement Officer : (Mr. WONG Pak-hay, Contract Manager)

Name of Contractor :

Dated this :

Yan Wing (HK) Environment Management Ltd.

30th December 2013

1. TREEE NUMBER: Tree - 9 Araucaria cunninghamia 花旗杉

II. BASIC INFORMATION :

Height (m)	13m Crown spread (m)		5m
DBH (mm)	230mm	230mm Overall Health Condition	
		Good/Fair/Poor	
Date of Inspection	2 nd December 2013	Last Inspection Date	1 st November 2013

III. COMMENTS :

- 1. Overall health condition of the tree is fair.
- 2. The planter is clean and tidy.
- 3. The site near the tree is clean and tidy.
- 4. Health condition of the trunk is fair.
- 5. The site outside the cordon zone is clean and tidy.

IV. RECOMMENDATIONS :


1. No further action is required.
















Signature of Endorsement Officer : (Mr. WONG Pak-hay, Contract Manager)

Name of Contractor :

Yan Wing (HK) Environment Management Ltd. 30th December 2013



I. TREEE NUMBER: Tree -11 Dracaena marginata 馬尾鐵

II. BASIC INFORMATION :

Height (m)	8m	Crown spread (m)	2m	
DBH (mm)	170mm	Overall Health Condition	Fair	
		Good/Fair/Poor		
Date of Inspection	2 nd December 2013	Last Inspection Date	1 st November 2013	

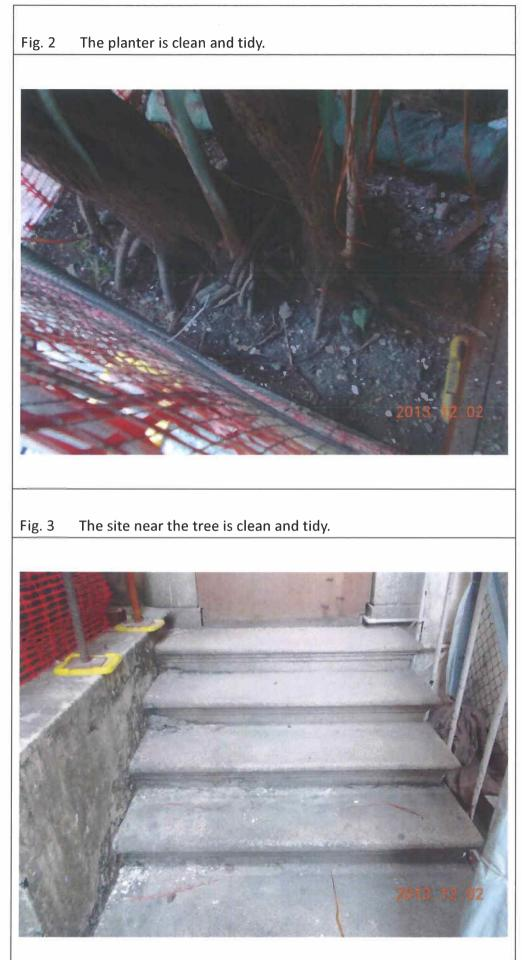
III. COMMENTS :

- 1. Overall health condition of the tree is fair.
- 2. The planter is clean and tidy.
- 3. The site near the tree is clean and tidy.
- 4. The small cordon zone is still at site to protect the tree.
- 5. The scaffold is set up near the tree for renovation work.
- 6. The site outside the cordon zone is clean and tidy.
- IV. RECOMMENDATIONS :


No further action is required.





















Signature of Endorsement Officer : (Mr. WONG Pak-hay, Contract Manager)

Name of Contractor :

Dated this :

Yan Wing (HK) Environment Management Ltd

30th December 2013



Annex K

Environmental Complaint, Environmental Summons and Prosecution Log

Reporting Month	Number of Complaints in Reporting Month	Number of Summons/Prosecutions in Reporting Month
November 2011	0	0
December 2011	0	0
January 2012	0	0
February 2012	0	0
March 2012	4	0
April 2012	0	0
May 2012	0	0
June 2012	2	0
July 2012	1	0
August 2012	0	0
September 2012	0	0
October 2012	0	0
November 2012	2	0
December 2012	0	0
January 2013	0	0
February 2013	1	0
March 2013	1	0
April 2013	0	0

Annex K Cumulative Complaint and Summons/Prosecutions Log

ENVIRONMENTAL RESOURCES MANAGEMENT

Reporting Month	Number of Complaints in Reporting Month	Number of Summons/Prosecutions in Reporting Month
May 2013	0	0
June 2013	0	0
July 2013	0	0
August 2013	0	0
September 2013	0	0
October 2013	0	0
November 2013	0	0
December 2013	0	0
Overall Total	11	0

ENVIRONMENTAL RESOURCES MANAGEMENT

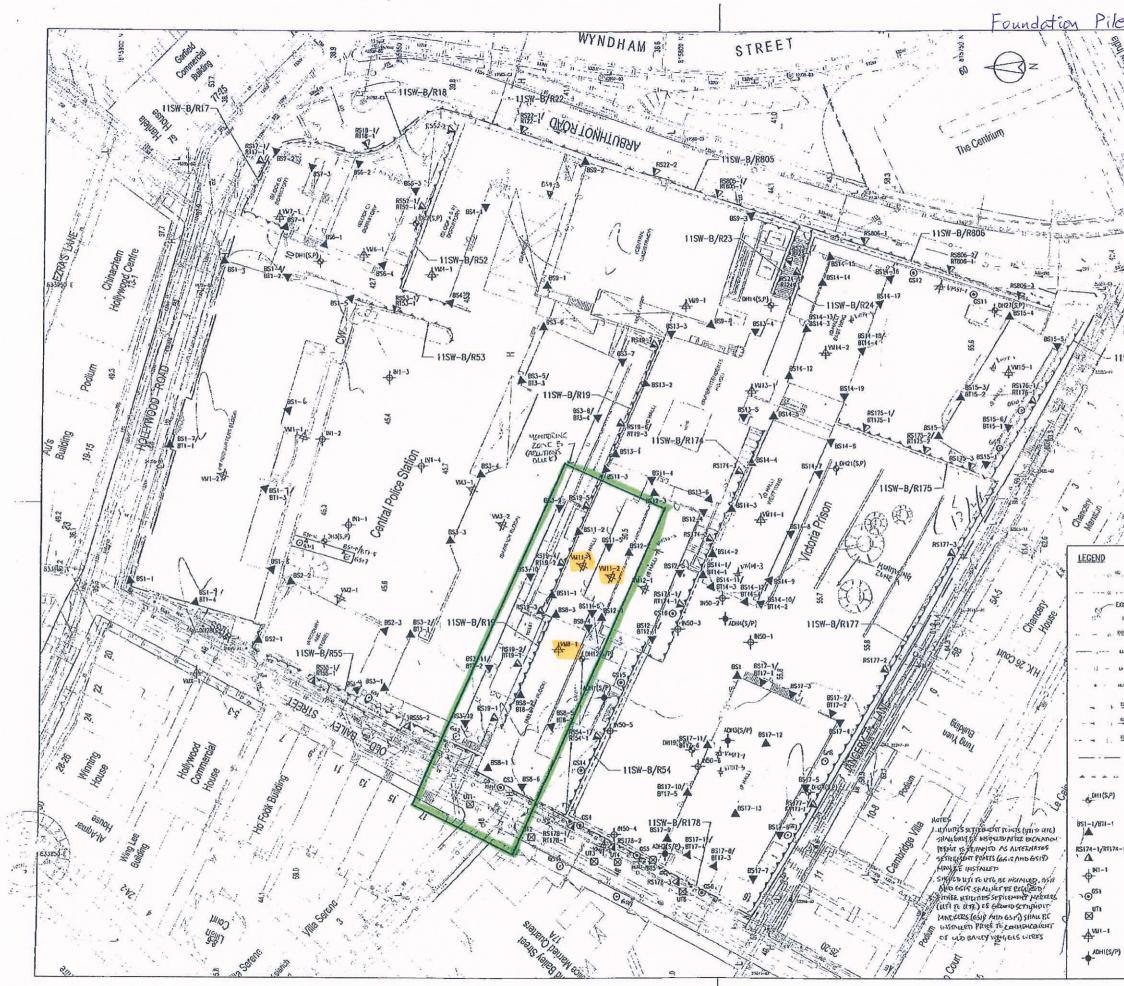
Annex L

Records of Vibration Monitoring for Piling works



Vibration Monitoring Record of December (Block 1, Block 11 and Parade Ground)

	Blo	ock 1	Bloc	:k 11		Pa	arade Grou	und	
POINT	VM1-1	VM1-2	VM11-1	VM11-2	VM1-1	VM1-2	VM2-1	VM3-1	VM3-2
Date	mm/s	mm/s	mm/s	mm/s	mm/s	mm/s	mm/s	mm/s	mm/s
1-Dec-13				SI	UNDAY				
2-Dec-13	0.354	0.378	0.147	0.186	0.354	0.378	0.125	0.091	0.125
3-Dec-13	0.106	0.262	0.098	0.163	0.106	0.262	0.239	0.132	0.146
4-Dec-13	0.290	0.306	0.328	0.207	0.290	0.306	0.718	0.245	0.111
5-Dec-13	0.097	0.246	0.125	0.151	0.097	0.246	0.175	0.081	0.150
6-Dec-13	0.098	0.103	0.186	0.243	0.098	0.103	0.207	0.117	0.279
7-Dec-13	0.100	0.104	0.120	0.132	0.100	0.104	0.129	0.436	0.316
8-Dec-13				SI	UNDAY				
9-Dec-13	0.217	0.129	0.282	0.322	0.217	0.129	0.095	0.091	0.083
10-Dec-13	0.154	0.117	0.239	0.132	0.154	0.117	0.081	0.153	0.270
11-Dec-13	0.462	0.272	0.129	0.147	0.462	0.272	0.182	0.206	0.241
12-Dec-13	0.160	0.171	0.252	0.125	0.160	0.171	0.223	0.182	0.113
13-Dec-13	0.146	0.102	0.163	0.250	0.146	0.102	0.207	0.216	0.093
14-Dec-13	0.323	0.773	0.178	0.147	0.323	0.773	0.127	0.135	0.137
15-Dec-13				SI	UNDAY				
16-Dec-13	0.176	0.184	0.086	0.081	0.176	0.184	0.143	0.370	0.097
17-Dec-13	0.104	0.086	0.087	0.117	0.104	0.086	0.086	0.124	0.142
18-Dec-13	0.128	0.241	0.223	0.256	0.128	0.241	0.160	0.102	0.117
19-Dec-13	0.353	0.105	0.230	0.496	0.353	0.105	0.112	0.136	0.256
20-Dec-13	0.118	0.168	0.157	0.172	0.118	0.168	0.097	0.312	0.167
21-Dec-13	0.162	0.203	0.086	0.117	0.162	0.203	0.135	0.183	0.142
22-Dec-13				S	UNDAY				
23-Dec-13	0.143	0.102	0.249	0.160	0.143	0.102	0.489	0.912	0.175
24-Dec-13	0.087	0.285	0.153	0.132	0.087	0.285	0.087	0.272	0.166
25-Dec-13				Н	OLIDAY				
26-Dec-13		HOLIDAY							
27-Dec-13	0.087	0.735	0.683	0.739	0.087	0.735	0.086	0.093	0.940
28-Dec-13	0.093	0.657	0.221	0.198	0.093	0.657	0.384	0.093	0.470
29-Dec-13				S	UNDAY				
30-Dec-13	0.896	0.176	0.150	0.097	0.896	0.176	0.198	0.239	0.226
31-Dec-13	0.182	0.746	0.180	0.254	0.182	0.746	0.650	0.184	1.040



Block & at Pile Works SO Rel IN SHEDKAS - ED SJEARSSION 12/11 29985 Shiu King Court 000 Plan Approved 9500 tis NG Kin-shing Chill Structural Engineer for BUILDING AUTHORITY 20 FEB 2012 2.54 Key Plan 常引四 - 115W-B/R176 BD SUBMISSION Drawing Status 製图狀況 - This many and co mains been at \$c o of sky of conducts 本文社及代史書的語言が知られて知知られたら。 EWAY KIN X 4월2021 NYDERE OF HURSDAY NYDERE No gan of the drawing and the design conserved here a style regradued when of the prior action constrt of relevant consultants 고요 (1010년(10) 218 월신문, 주중산문란군) 사망동 등 위장(1111) Do mi lake seaso asoch oreoty in Which TEELFERRI. Cod and only alderertoors on Site EXISTING FRESH WATER WAIN Rest Res drawny a convertion with the specific and a mixer when it drawnys RES 2300 Rt 21 R 21 R 21 E E E - IF 21. EXISTING SALT WATER WAN - EXISTING STREET LIGHTING NO. 33488-A1 normany builters Breachtricel, edigerents DUSTING STREET LIGHTING CABL len III RUAZORATIRAN Ibe Jacker Clab CIS Lielted EXISTING GAS MAIN DUSTING HY ELECTRICITY CABLE EXISTING LY ELECTROITY CABLE HERZOG GDE MEURON EDISTING TELECOMMUNICATION DUCT trefthy anima HUTCHISON GLOBAL COMMUNICATION LAMITED) EXISTING STORMWATUR DRAIN Vanders Arrindert \$ 25 ROCCO 许尔 14 EXISTING FOUR SEWER PROPOSED FOLK SEWER E & M Engine Suvaural Engineer / RSE R. JRP STE DOUNDARD ARUP DUSTING RETAINING WALL Project INEL CENTRAL POLICE STATION CONSERVATION AND REVITALISATION PROJECT FXCSTING ORIHINGEF WITH STANDFIPE/PEZOWETER Drawing Takes MONITORING LAYOUT PLAN PROPOSED BURLOWC SETTLEMENT POINTS/TR_TWETER PROPOSED RETAINING WALL SETTLEMENT PORTS/TILTMETER Scale LER Draven S.E. PROPOSED INCLINOUETER TO BE FAINT IN TECTED FILE WALL OL IPIPE FILE WALL KCLd 1:3000A1 00-0AP209674-G-001 PROPOSED GROUND SETTLEMENT PORITS PROPOSED LITELY MONTORING PODITS PROPOSED VERATION MONITORING POINTS PROPOSED ADDITIONAL DEALHOLE Cost fire : 00-04/209571-G-001.049

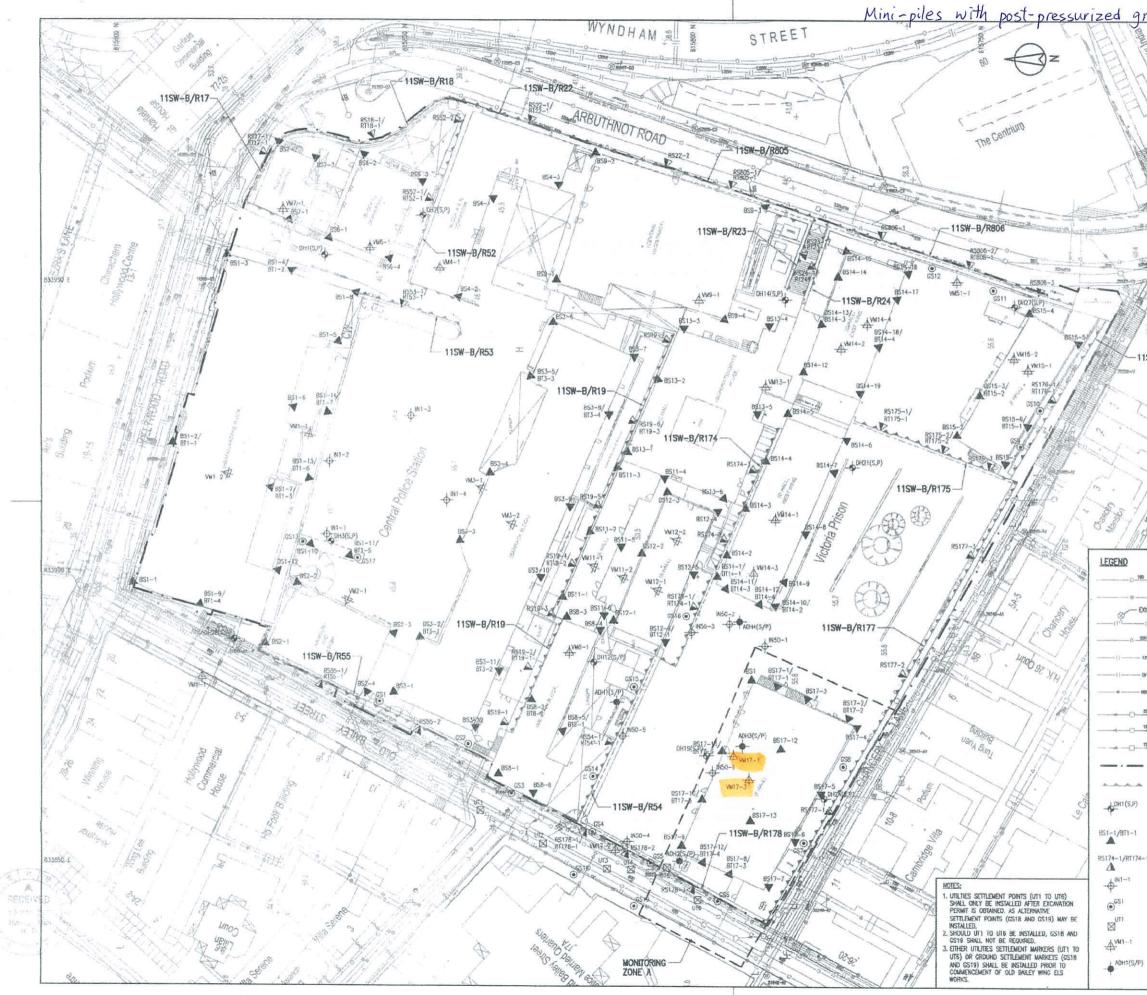
							(Block 8 F	oundation)	
WW 恆	<u>→</u> +27+4-4547	和古内下	<u>х —</u> т		Monitoring	g Check Pts.		Trigger Level	S
		住有限2	ヘロ		Wiointoring	, CHECK I IS.	Alert level	Alarm level	Action level
Win Win Way	Constructio	n Company	Ltd.			Monitoring	2mm/s	2.5mm/s	3mm/s
						largest span of uctural level	5.0mm/s	6.0mm/s	7.5mm/s
			Vil	bration R	lecord				
Project Title: Centr	al Police Station (Conservation &	Revitalization		Project No: W	P201	1-Dec-2013	3 to	14-Dec-2013
POINT	VM8-1	VM11-1#	VM11-2						
DATE PD	0/(m) mm/s	mm/s	mm/s						
23-Apr-2012 (Initial) 0.212	0.087	0.116						
01-Dec-2013					Sunday				
2-Dec-2013	0.00	0.00	0.00						
3-Dec-2013	0.00	0.00	0.00						
4-Dec-2013	0.00	0.00	0.00						
5-Dec-2013	0.00	0.00	0.00						
6-Dec-2013	0.00	0.00	0.00						
7-Dec-2013	0.00	0.00	0.00						
8-Dec-2013					Sunday				
9-Dec-2013	0.00	0.00	0.00						
10-Dec-2013	0.00	0.00	0.00						
11-Dec-2013	0.00	0.00	0.00						
12-Dec-2013	0.00	0.00	0.00						
13-Dec-2013	0.00	0.00	0.00						
14-Dec-2013	0.00	0.00	0.00						

								(Block 8 F	oundation)	
14/14/	NT 클라 7	中华丁丰	呈有限公	. — т		Monitorin	g Check Pts.		Trigger Level	S
AA AA	旦訳が	建榮上(至月1次2	く口		Womtoring	g Check I is.	Alert level	Alarm level	Action level
Win Win V	Vay Co	onstruction	ı Company	Ltd.		Vibrating	Monitoring	2mm/s	2.5mm/s	3mm/s
	•						largest span of ructural level	5.0mm/s	6.0mm/s	7.5mm/s
				V	/ibration R	lecord				
Project Title: C	Central Po	olice Station C	Conservation &	Revitalization		Project No: W	VP201	15-Dec-2013	3 to	28-Dec-2013
POINT		VM8-1	VM11-1#	VM11-2						
DATE	PD/(m)	mm/s	mm/s	mm/s					1	
23-Apr-2012 (I	nitial)	0.212	0.087	0.116						
15-Dec-2013						Sunday				
16-Dec-2013		0.00	0.00	0.00						
17-Dec-2013		0.00	0.00	0.00					1	
18-Dec-2013		0.00	0.00	0.00						
19-Dec-2013		0.00	0.00	0.00						
20-Dec-2013		0.00	0.00	0.00						
21-Dec-2013		0.00	0.00	0.00						
22-Dec-2013			-			Sunday				
23-Dec-2013		0.00	0.00	0.00						
24-Dec-2013		0.00	0.00	0.00						
25-Dec-2013					Pu	blic Holiday				
26-Dec-2013					Pu	blic Holiday				
27-Dec-2013		0.00	0.00	0.00						
28-Dec-2013		0.00	0.00	0.00						


Prepared by : Lo wing yue (Surveyor)

								(Block 8 F	Foundation)	
14/14/	∿म् ≣ा €ट	事会行了 了	程有限公	्रच		Monitoring	g Check Pts.		Trigger Level	3
AA AA	且或观	≡筞⊥′	注 月 胶 2	ンロー		Womtoring	g check I ts.	Alert level	Alarm level	Action level
Win Win V	Vay Co	nstruction	1 Company	Ltd.			Monitoring	2mm/s	2.5mm/s	3mm/s
							largest span of ructural level	5.0mm/s	6.0mm/s	7.5mm/s
					Vibration	Record				
Project Title: C	Central Pol	lice Station C	Conservation &	Revitalizatio	n	Project No: W	VP201	29-Dec-2013	3 to	11-Jan-2014
POINT		VM8-1	VM11-1#	VM11-2						
DATE	PD/(m)	mm/s	mm/s	mm/s						
23-Apr-2012 (1	Initial)	0.212	0.087	0.116						
29-Dec-2013						Sunday				
30-Dec-2013		0.00	0.00	0.00						
31-Dec-2013		0.00	0.00	0.00						
1-Jan-2014]	Public Holiday				
2-Jan-2014		0.00	0.00	0.00						
3-Jan-2014		0.00	0.00	0.00						
4-Jan-2014		0.00	0.00	0.00						
5-Jan-2014						Sunday				
6-Jan-2014										
7-Jan-2014										
8-Jan-2014										
9-Jan-2014										
10-Jan-2014										
11-Jan-2014										

Prepared by : Lo wing yue (Surveyor)




Mini-piles with post-pressurized grout in CDG and steel shear H-piles at Block 1, D SUBMISSION RD SUGMISSION B BD SUSMISSION Shou King Calif 10-1 Plas Approved NG Kun-shing Chief Structural Engineer for BCILLINNG ALTCHORITO 1 9 MAR 2012 lay Plan 索引導 11SW-B/R176 BD SUBMISSION wing Blatux 對顯狀況 ゼロlisist Lonsilion。 主義法以外の内容現象体的指面明白1 remains optionants. 未加有機範疇合同實動阿爾。卡德皮解此機械 出版或如約 的mit Like meansaments 的导致转动器系上重要的 Check and while a4 dimensions on sa 所有尺寸必須加工地領導者參加單核. EXISTING FRESH WATER MAD and an other related scoreigh 素羅是心思與現俗說何喜及其它介張講師一座認識。 EXISTING SALT WATER MAIN STREET LIGHTING NO. 33488-A1 EXISTING TRUES & BORERARY DUSTING STREET LIGHTING CABLE Chent @ 1 EXISTING GAS MAIN 唐馬會文物從直有關公司 Jovan Carl US Listin XUSTING HV ELECTRICITY CASEE EXISTING LY ELECTRICITY CABLE HERZOG&DEMEURON EXISTING TELECOMMUNICATION DUCT (HUTCHISON G OBAL COMMUNICATIONS LIMITED) EXISTING STORMWATER DRAIN ROCCO 许纳严 EXISTING FOUL SEWER PROPOSED FOLL SEWER 三古鮮王的 R. JRP STIE BOUNDAR ARUP EXISTING RETAINING WALL Project 251 CENTRAL POLICE STATION CONSERVATION AND REVITALISATION PROJECT EXISTING DRILLHOLE WITH STANDPIPE/PIEZOMETER Drawing Title EA MONITORING LAYOUT PLAN PROPOSED BUILDING SETTLEMENT POINTS/TRUTMETER PROPOSED RETAINING WALL SETTLEMENT POINTS/TRUTMETER Chann 90 PROPOSED INCLINOMETER TO BE BUILT IN BORIED PILE WALL OR PIPE PILE WALL 1:300041 K.C.Loi 00-0AP209674-G-001 B PROPOSED GROUND SETTLEMENT POINTS PROPOSED UTILITY MONITORING POINTS PROPOSED VERATION MONITORING POINTS PROPOSED ADDITIONAL DRILLHOLE Cat Sis : 00-434P209674-G-601.dwg




)	
					Monitoring	Chaole Dto	Trigger Levels			
WW 恆	試 建筑 7	和右阳	八司		womtoring	g Check Pts.	Alert level	Alarm level	Action level	
THE PL		小王门内区	ムリ		Vibration	Monitoring	2mm/s	2.5mm/s	3mm/s	
Win Win Wa	y Construct	ion Compa	ny Ltd.			largest span of uctural level	5.0mm/s	6.0mm/s	7.5mm/s	
			Vibra	tion Re	ecord					
Project Title: Central	Police Station C	onservation &	Revitalization		Project No: V	WP201	24-Nov-2013	to	7-Dec-2013	
POINT										
DATE PD/(1	m) mm/s	mm/s								
19-Jun-2012 (Initial)	0.13	0.37								
Surveying Date										
24-Nov-2013			•		Sunday	•	•			
25-Nov-2013	0.00	0.00								
26-Nov-2013	0.00	0.00								
27-Nov-2013	0.00	0.00								
28-Nov-2013	0.00	0.00								
29-Nov-2013	0.00	0.00								
30-Nov-2013	0.00	0.00								
1-Dec-2013					Sunday					
2-Dec-2013	0.00	0.00								
3-Dec-2013	0.00	0.00								
4-Dec-2013	0.00	0.00								
5-Dec-2013	0.00	0.00			``					
6-Dec-2013	0.00	0.00								
7-Dec-2013	0.00	0.00								
Remark										

(Block 17 Foundation Works)



)	
					Manitarina	Classit Dto	Trigger Levels			
WW 恆	试 建筑 7	和右限	八司		Monitoring	Check Pts.	Alert level	Alarm level	Action level	
The second secon		一任门内区	ЦIJ		Vibration	Monitoring	2mm/s	2.5mm/s	3mm/s	
Win Win Way	Construct	ion Compan	y Ltd.		# Vibration at highest Stru	largest span of uctural level	5.0mm/s	6.0mm/s	7.5mm/s	
			Vibratio	n Rec	cord					
Project Title: Central P	olice Station C	onservation & R	Revitalization	F	Project No: V	WP201	8-Dec-2013	to	21-Dec-2013	
POINT	VM17-1	VM17-3 #								
DATE PD/(m) mm/s	mm/s								
19-Jun-2012 (Initial)	0.13	0.37								
Surveying Date										
8-Dec-2013		•	•	S	Sunday	•				
9-Dec-2013	0.00	0.00								
10-Dec-2013	0.00	0.00								
11-Dec-2013	0.00	0.00								
12-Dec-2013	0.00	0.00								
13-Dec-2013	0.00	0.00								
14-Dec-2013	0.00	0.00								
15-Dec-2013				S	Sunday					
16-Dec-2013	0.00	0.00								
17-Dec-2013	0.00	0.00								
18-Dec-2013	0.00	0.00								
19-Dec-2013	0.00	0.00			`					
20-Dec-2013	0.00	0.00								
21-Dec-2013	0.00	0.00								
Remark										

(Block 17 Foundation Works)



)	
						Monitoring	Chaolr Dta	Trigger Levels			
WW f	后武	/} 建筑⊤	和右阻	八司		Ivionitoring	g Check Pts.	Alert level	Alarm level	Action level	
	互吸	矩糸山	_11主、日内区	ムリ		Vibration	Monitoring	2mm/s	2.5mm/s	3mm/s	
Win Win W	Vay C	onstructi	ion Compar	ny Ltd.	# Vibration at largest span of highest Structural level			5.0mm/s	6.0mm/s	7.5mm/s	
				Vibratio	on Re	ecord					
Project Title: Centr	ral Polic	e Station Co	onservation & F	Revitalization		Project No: V	WP201	22-Dec-2013	to	4-Jan-2014	
POINT		VM17-1	VM17-3 #								
DATE P	'D/(m)	mm/s	mm/s								
19-Jun-2012 (Initia	al)	0.13	0.37								
Surveying Date											
22-Dec-2013						Sunday					
23-Dec-2013		0.00	0.00								
24-Dec-2013		0.00	0.00								
25-Dec-2013					Pu	blic Holiday					
26-Dec-2013					Pu	blic Holiday					
27-Dec-2013		0.00	0.00								
28-Dec-2013		0.00	0.00								
29-Dec-2013						Sunday	·				
30-Dec-2013		0.00	0.00								
31-Dec-2013		0.00	0.00								
1-Jan-2014		0.00	0.00								
2-Jan-2014	-				Pu	blic Holiday					
3-Jan-2014		0.00	0.00								
4-Jan-2014		0.00	0.00								
Remark											


(Block 17 Foundation Works)



Gia	/Pipe Pile Walls	3/3053/11 (BLK 17&56) (HW)(S)
UI MIC	HOUSE HOUSE	F.S.D. Ref. No. 消防虚检索编张
	CHO/	Revision/Submission 佳改哉/ 提出 No. 编辑 Description 说明 Date日期 Approved 審定
7//		- BD SUBMISSION 12/11 JS
21		
15	Shiu King Court	
	L-TL I - F	
	Oviolo	
th	\$+\1 2	
1	The second second	
1.2	10 10	
	1001 000 186 186 30001 000	
40.4	of the come	Plan Approved
01	all the top of the	X
UH.	354	NG Kin shing Chief Structural Engineer
	+ · · · ·	for BUILDING AUTHORITY 2 0 FEB 2012
1 52	the last	
-115	W-B/R176	Key Plan 索引圖
-41		Store to
	E	
T	Podi	· · · · · · · · · · · · · · · · · · ·
		0 0 0 0
	ABT A	40.00
	Mater X	
11	Martin Contraction	BD SUBMISSION
	AV 5	Drawing Status 製圖狀況 - This drawing and the contents herein are the copyright
1 /3)	KWAN KIN KEI CEng FISmeels MICH SCH AMOISTENENS STRUCCHAL ENGINGER	of relevant consultants. 本關紙及其內省的成星屬有關範間公司所有。 - No part of the drawing and the design contained herein
11	REGISTERED STRUCT RAL ENGRAPHICA	may be reproduced without the prior written consent of relevant concultance. 未经有關請問公司書面同意。不得複製此圖紙內任何
		內容或設計。 - Do not take measurements directly from this drawing 切勿直接從圓底上量度尺寸。
0-100	EXISTING FRESH WATER MAIN	 Check and verify all dimensions or site. 所有尺寸必須在工地現場複查及審核。 Read this drawing in conjunction with the specifications
©	EXISTING SALT WATER MAIN	and all other related drawings. 此圈話必须與現格說明書及其它有關圈紙一併閱讀。 - Notify the relevant consultants immediately of any
- LAIST	EXISTING STREET LIGHTING CAELE	discrepancy found herein. 如發現內容有任何謬誤之處。應立刻通知有讚願問公司。
ê) 150	EXISTING GAS WAIN	Client 菜主 賽馬會文物保有有限公司
- 1330	EXISTING HV ELECTRICITY CABLE	The Jockey Club CPS Limited
1.9	EXISTING LV ELECTRICITY CABLE	
HZ -	(HUTCHISON GLOBAL COMMUNICATIONS	Conservation Architect
C	LIMITED) EXISTING STORNWATER DRAIN	Executive Architect / AP
150	EXISTING FOUL SEWER	ROCCO
15]	PROPOSED FOUL SEWER	Structural Engineer / RSE E & M Engineer
	SITE BOUNDARY	ARUP ARUP
1.00	EXISTING RETAINING WALL	Project 項目 CENTRAL POLICE STATION
,P)	EXISTING DRILLHOLE WITH STANDPIPE/PIEZOMETER	CONSERVATION AND REVITALISATION PROJECT
-1	PROPOSED BUILDING SETTLEMENT POINTS/TILTMETER	Drawing Title III名 MONITORING LAYOUT PLAN
174-1	PROPOSED RETAINING WALL SETLEMENT POINTS/THEIMETER	
	PROPOSED INCLINOMETER TO BE BALLT IN	Scale HERM Drawn NUM Checked KER 1:3000A1 K.C.Loi AL
	BORED PILE OR FIPE PILE WALL PROPOSED GROUND SETTLEMENT POINTS	Drawing No. 国弦 Revision 你说能 00-0AP209674-G-001 -
	PROPOSED UTILITY WONITORING POINTS	
Û.	PROPOSED VIBRATION MONITORING POINTS	
(S/P)		
1.11	PROPOSED ADDITIONAL DRILLHOLE	



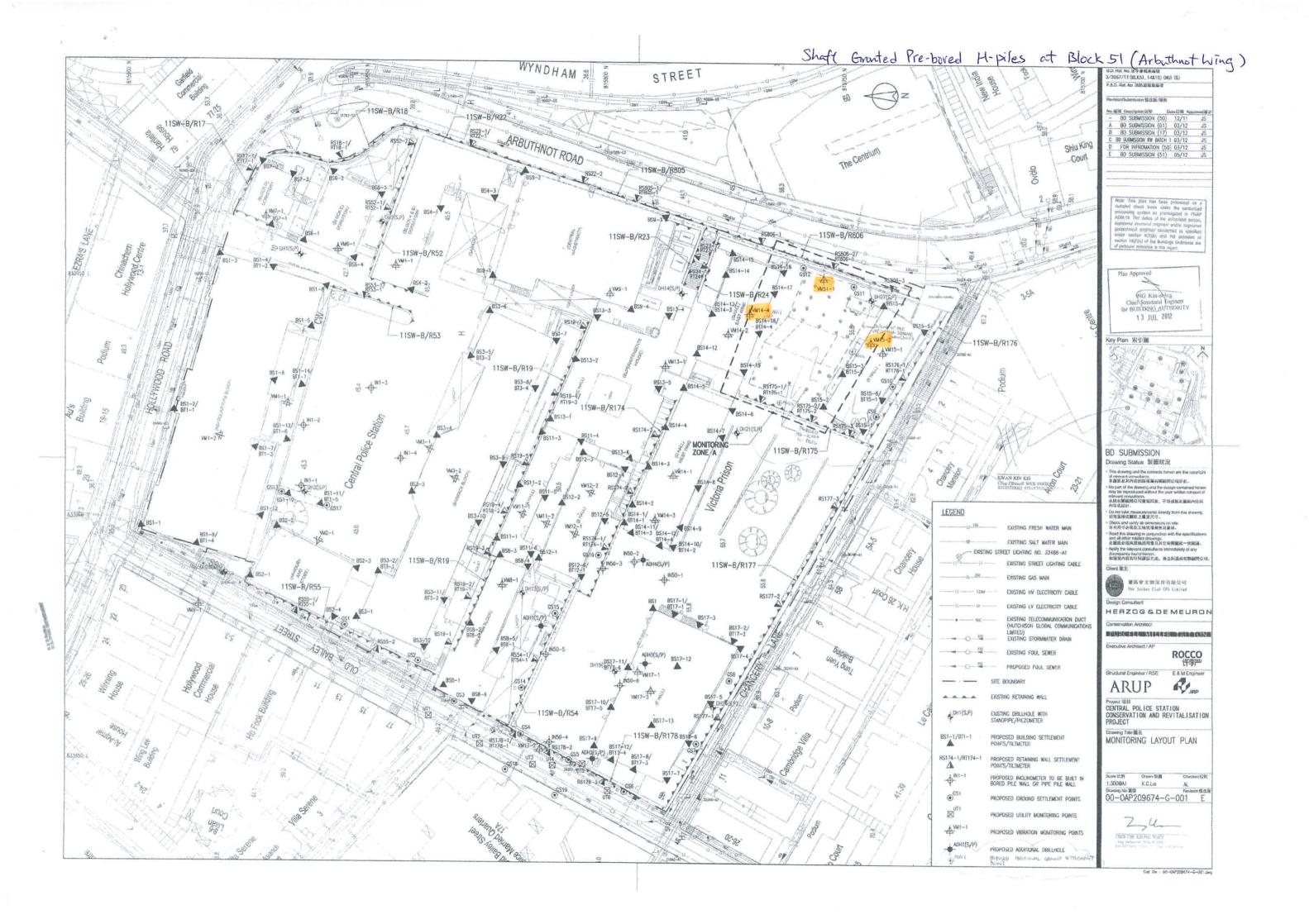
10/1	/						(Bored	d Pile Walls / Pipe	e Pile Walls at B	lock 50)
VV V	✔ 個言	成建築「	L程有限	公司		Monitorin	Chaols Dto		Trigger Levels	
	*					Monitoring	g Check Pts.	Alert level	Alarm level	Action level
Win W	'in Way	Construc	tion Compa	ny Ltd.		Vibration	Monitoring	2mm/s	2.5mm/s	3mm/s
							largest span of uctural level	5.0mm/s	6.0mm/s	7.5mm/s
					Vibration	Record				
Project Title:	Central P	olice Station	Conservation	& Revitalization	on	Project No: W	/P201	1-Dec-2013	to	14-Dec-2013
POINT	C	VM8-1	VM11-1#	VM11-2	VM12-1#	VM12-2	VM14-3	VM17-1	VM17-2	VM17-3 #
DATE	PD/(m)	mm/s	mm/s	mm/s	mm/s	mm/s	mm/s	mm/s	mm/s	mm/s
19-Jun-2012	(Initial)	0.56	0.13	0.19	0.22	0.13	0.21	0.13	0.13	0.37
Surveying Date										
1-Dec-2013						Sunday				
2-Dec-2013		0.00	0.00	0.00	0.00	0.00	0.00	0.00	0.00	0.00
3-Dec-2013		0.00	0.00	0.00	0.00	0.00	0.00	0.00	0.00	0.00
4-Dec-2013		0.00	0.00	0.00	0.00	0.00	0.00	0.00	0.00	0.00
5-Dec-2013		0.00	0.00	0.00	0.00	0.00	0.00	0.00	0.00	0.00
6-Dec-2013		0.00	0.00	0.00	0.00	0.00	0.00	0.00	0.00	0.00
7-Dec-2013		0.00	0.00	0.00	0.00	0.00	0.00	0.00	0.00	0.00
8-Dec-2013						Sunday				
9-Dec-2013		0.00	0.00	0.00	0.00	0.00	0.00	0.00	0.00	0.00
10-Dec-2013		0.00	0.00	0.00	0.00	0.00	0.00	0.00	0.00	0.00
11-Dec-2013		0.00	0.00	0.00	0.00	0.00	0.00	0.00	0.00	0.00
12-Dec-2013		0.00	0.00	0.00	0.00	0.00	0.00	0.00	0.00	0.00
13-Dec-2013		0.00	0.00	0.00	0.00	0.00	0.00	0.00	0.00	0.00
14-Dec-2013		0.00	0.00	0.00	0.00	0.00	0.00	0.00	0.00	0.00
Remark										



14/1/	/					(Bored Pile Walls / Pipe Pile Walls at Block 50)					
VV V	/ 個記	成建築	L程有限	公司		Monitoring	g Check Pts.		Trigger Levels		
						IVIOIIIIOIIII§	g Check Pts.	Alert level	Alarm level	Action level	
Win W	in Way	Construc	tion Compa	ny Ltd.		Vibration Monitoring		2mm/s	2.5mm/s	3mm/s	
							largest span of	5.0 mm/s	6.0mm/s	7.5mm/s	
						highest Str	uctural level				
					Vibration	Record					
Project Title:	Central P	olice Station	Conservation	& Revitalizatio	on	Project No: W	/P201	15-Dec-2013	to	28-Dec-2013	
POINT		VM 8-1	VM 11-1#	VM 11- 2	VM12-1#	VM12-2	VM14-3	VM17-1	V M 17-2	VM17-3 #	
DATE	PD/(m)	mm/s	mm/s	mm/s	mm/s	mm/s	mm/s	mm/s	mm/s	mm/s	
19-Jun-2012	(Initial)	0.56	0.13	0.19	0.22	0.13	0.21	0.13	0.13	0.37	
Surveying Date											
15-Dec-2013						Sunday					
16-Dec-2013		0.00	0.00	0.00	0.00	0.00	0.00	0.00	0.00	0.00	
17-Dec-2013		0.00	0.00	0.00	0.00	0.00	0.00	0.00	0.00	0.00	
18-Dec-2013		0.00	0.00	0.00	0.00	0.00	0.00	0.00	0.00	0.00	
19-Dec-2013		0.00	0.00	0.00	0.00	0.00	0.00	0.00	0.00	0.00	
20-Dec-2013		0.00	0.00	0.00	0.00	0.00	0.00	0.00	0.00	0.00	
21-Dec-2013		0.00	0.00	0.00	0.00	0.00	0.00	0.00	0.00	0.00	
22-Dec-2013						Sunday					
23-Dec-2013		0.00	0.00	0.00	0.00	0.00	0.00	0.00	0.00	0.00	
24-Dec-2013		0.00	0.00	0.00	0.00	0.00	0.00	0.00	0.00	0.00	
25-Dec-2013					F	ublic Holiday					
26-Dec-2013					P	ublic Holiday					
27-Dec-2013		0.00	0.00	0.00	0.00	0.00	0.00	0.00	0.00	0.00	
28-Dec-2013		0.00	0.00	0.00	0.00	0.00	0.00	0.00	0.00	0.00	
Remark											



10/11							(Bore	d Pile Walls / Pipe	Pile Walls at B	lock 50)
VV V	/ 恆	誠建築]	L程有限	公司		Monitorin	g Check Pts.		Trigger Levels	
						IVIOITIOTIII	g Check Fis.	Alert level	Alarm level	Action level
Win W	in Way	Construc	tion Compa	ny Ltd.		Vibration Monitoring		2mm/s	2.5mm/s	3mm/s
						# Vibration at	largest span of	5.0 mm/s	6.0 mm/s	7.5 mm/s
						highest Str	uctural level	5.01111/5	0.01111/5	7.5111175
					Vibration	Record				
Project Title:	Central I	Police Station	Conservation	& Revitalization	on	Project No: W	/P201	29-Dec-2013	to	11-Jan-2014
POINT		VM8-1	VM 11- 1 #	VM 11-2	VM12-1#	VM12-2	VM 14-3	VM17-1	V M 17-2	VM17-3 #
DATE	PD/(m)	mm/s	mm/s	mm/s	mm/s	mm/s	mm/s	mm/s	mm/s	mm/s
19-Jun-2012	(Initial)	0.56	0.13	0.19	0.22	0.13	0.21	0.13	0.13	0.37
Surveying Date										
29-Dec-2013						Sunday				
30-Dec-2013		0.00	0.00	0.00	0.00	0.00	0.00	0.00	0.00	0.00
31-Dec-2013		0.00	0.00	0.00	0.00	0.00	0.00	0.00	0.00	0.00
1-Jan-2014					F	ublic Holiday				
2-Jan-2014		0.00	0.00	0.00	0.00	0.00	0.00	0.00	0.00	0.00
3-Jan-2014		0.00	0.00	0.00	0.00	0.00	0.00	0.00	0.00	0.00
4-Jan-2014		0.00	0.00	0.00	0.00	0.00	0.00	0.00	0.00	0.00
5-Jan-2014						Sunday				
6-Jan-2014										
7-Jan-2014										
8-Jan-2014										
9-Jan-2014										
10-Jan-2014										
11-Jan-2014										
Remark										



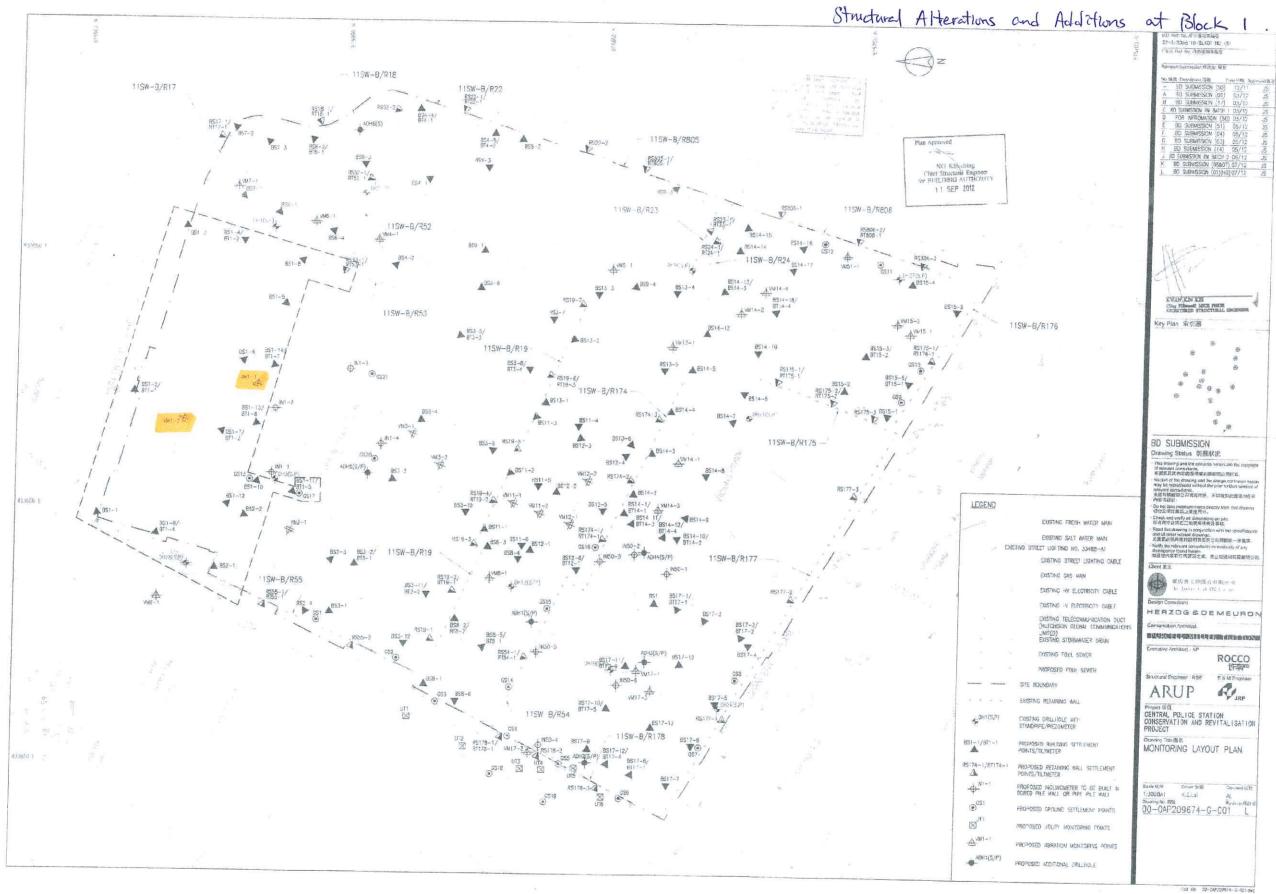
							(Sha	aft Grouted Pre-bore	ed H-piles at B	lock 51)
	्राम् सम्बन्ध	7.事体了	和七四才	ر ۲ ا			(1 1 D		Trigger Levels	
VV VV	因动	《建榮上	程有限公	ンリ		Monitoring	g Check Pts.	Alert level	Alarm level	Action level
						Vibrating	Monitoring	2mm/s	2.5mm/s	3mm/s
win win	Way C	Constructio	n Company	' Ltd.						
				Vib	oration 1	Record				
Project Title:	Central	Police Station	Conservation	& Revitalization	Projec	et No: WP201		24-Nov-2013	to	7-Dec-2013
							[
POINT		VM14-4	VM15-2	VM51-1						
		V IVI I 4-4	v IvII <i>J-2</i>	V IVIJ I-1						
DATE	PD/(m)	mm/s	mm/s	mm/s						
03-Dec-2012	(Initial)	0.14	0.21	0.3						
24-Nov-2013				·		Sunday	-			•
25-Nov-2013		0.00	0.00	0.00						
26-Nov-2013		0.00	0.00	0.00						
27-Nov-2013		0.00	0.00	0.00						
28-Nov-2013		0.00	0.00	0.00						
29-Nov-2013		0.00	0.00	0.00						
30-Nov-2013		0.00	0.00	0.00						
1-Dec-2013						Sunday				
2-Dec-2013		0.00	0.00	0.00						
3-Dec-2013		0.00	0.00	0.00						
4-Dec-2013		0.00	0.00	0.00						
5-Dec-2013		0.00	0.00	0.00						
6-Dec-2013		0.00	0.00	0.00						
7-Dec-2013		0.00	0.00	0.00						
Remarks										

							(Sha	ft Grouted Pre-bor	ed H-piles at B	lock 51)
	क्रिइन्	7事体了	10七时)	٦ = 1			<u> </u>		Trigger Levels	
VV VV	但颉	健柴上	程有限公	公司		Monitoring	Check Pts.	Alert level	Alarm level	Action level
***						Vibrating	Monitoring	2mm/s	2.5mm/s	3mm/s
win win	i Way C	onstructio	n Company	Z Ltd.						
				Vibr	ation 1	Record				
Ducie et Title	. Cantual	Doline Station	Concernation	P Devitalization	Ducia	4 No. WD201		8-Dec-2013	40	21 Dec 2012
Project Title	: Central	Police Station	Conservation	& Revitalization	Projec	et No: WP201		8-Dec-2013	to	21-Dec-2013
POINT	Г	VM14-4	VM15-2	VM51-1						
DATE	DD/(m)	/	/							
03-Dec-2012	PD/(m)	0.14	mm/s 0.21	0.3						
	(Initial)	0.14	0.21	0.3		Sundari				
8-Dec-2013		0.00	0.00	0.00		Sunday				1
9-Dec-2013 10-Dec-2013		0.00	0.00	0.00						
		0.00	0.00	0.00						
11-Dec-2013 12-Dec-2013		0.00	0.00	0.00						
		0.00	0.00	0.00						
13-Dec-2013		0.00	0.00	0.00						
14-Dec-2013		0.00	0.00	0.00		Com dans				
15-Dec-2013		0.00	0.00			Sunday		1		
16-Dec-2013		0.00	0.00	0.00						
17-Dec-2013		0.00	0.00	0.00						
18-Dec-2013	+	0.00	0.00	0.00						
19-Dec-2013	+	0.00	0.00	0.00						
20-Dec-2013		0.00	0.00	0.00						
21-Dec-2013		0.00	0.00	0.00						
Remarks										

							(Sh	aft Grouted Pre-bo	red H-piles at B	ock 51)		
	ो≓ चेत	2曲袋子	和方时/	र च					Trigger Levels			
AA AA	旦动	健榮上	程有限公	ンロ	Monitoring Check Pts.		Alert level	Alarm level	Action level			
					Vibrating	Monitoring	2mm/s	2.5mm/s	3mm/s			
win wir	i way C	onstructio	n Company									
				Vibi	ration 1	Record						
Project Title	: Central	Police Statior	Conservation	& Revitalization	Proje	ct No: WP201		22-Dec-2013	to	4-Jan-2014		
				1	5		1					
POIN	г	VM14-4	VM15-2	VM51-1								
POIN	1	VIVI14-4	V IVI 1 5-2	VIVI31-1								
DATE	PD/(m)	mm/s	mm/s	mm/s								
03-Dec-2012	(Initial)	0.14	0.21	0.3								
22-Dec-2013						Sunday						
23-Dec-2013		0.00	0.00	0.00								
24-Dec-2013		0.00	0.00	0.00								
25-Dec-2013					Ρι	ıblic Holiday						
26-Dec-2013					Ρι	ıblic Holiday						
27-Dec-2013		0.00	0.00	0.00								
28-Dec-2013		0.00	0.00	0.00								
29-Dec-2013						Sunday						
30-Dec-2013		0.00	0.00	0.00								
31-Dec-2013		0.00	0.00	0.00								
1-Jan-2014				·	Ρι	iblic Holiday						
2-Jan-2014		0.00	0.00	0.00								
3-Jan-2014		0.00	0.00	0.00								
4-Jan-2014		0.00	0.00	0.00								
Remarks												

Annex M

Records of Vibration Monitoring for Other Construction Works



Structural Additions and



ien India	erations at 13	BD. Rel No. 原字型な楽編編 BD. Rel No. 原字型な楽編編
	815700	22-3/3066/10/BLK11(HU) (S) F.S.D. Ref No 纳防原植築編號
1991	12 80	Revision/Submission 性较粒/极批
17		No.编號 Description 說明 Date 日界 Approved事
	Star and	- BD_SUBMISSION (50) 12/11 JS A BD_SUBMISSION (01) 03/12 JS
11	a,	B BC SUBMISSION (17) 03/12 JS C BD SUBMISSION RW BATCH 1 03/12 JS
110	Shiu King	D FOR INFROMATION (50) 03/12 JS E BO SUBMISSION (51) 05/12 JS
111	Cont	F BD SUBMISSION (04) 05/12 JS
A.	100	H BD SUBMISSION (14) 05/12 JS
f. g	A	J BD SUBMISSION RW BATCH 2 D6/12 JS K BD SUBMISSION (06&07) 07/12 JS
		L BD SUBMISSION (01)(HQ)07/12 JS M BD SUBMISSION (11) 07/12 JS
1	The second second	
Anthe Ad	10 PX	
	The Marine The	
1	1 1 1 1 1 1 1 1 1 1 1 1 1 1 1 1 1 1 1	
530-61	and the second	Plan Approved
11-		CHIONG Kam-yueng Jacky
	Jun.	Chief Structural Engineer for BUILDING AUTHORITY
12	811	- 3 OCT 2012
19	Ce.	
11SW-B/	/R176	Key Plan 索引圖 N
	E	6 9 9 Y
\sim	000	• • • • · / /
	-	0 0 0 0 0 0 0 0 0 0 0 0 0 0 0 0 0 0 0
	. /	0 0
~~ /	Ke/	e
a	AP .	
1.7.19	[]	BD SUBMISSION
115	M	Drawing Status 裂麗狀況 - This drawing and the contents berein are the copyright
19	WAN KIN KIN Teat Fismate MICE FHKIE HEOISTERED STRUCTURAL SHAINEER	of relevant consultants. 本藏紙及其內容的版樹屬有關顧問公司所有。 - No part of the drawing and the design contained herein
1	\$ v.	may be reproduced without the prior written consent of relevant consultants. 未經有關關問公司書面同意。不可接對此服師內任何
		- Do not take measurements directly from this crawing.
100	EXISTING FRESH WATER MAIN	初勿直浪從屬紙上量度尺寸。 Check and vortily all dimensions on site 研有尺寸必须在工业现场找费及客栈。
	EXISTING SALT WATER MAIN	 Read this drawing in conjunction with the specifications and all other related drawings, 此躍紙必須與契格說明實及其它容顯圓紙一併閱講。
	COMPACTION AND A STATE OF A STATE	 Notify the relevant consultants immediately of any discrepancy found tieren, 如容現內容有任何樣級之處。應立創通知有範疇問公司。
EXISTING ST	REET LIGHTING NC. 33488-A1	
EXISTING ST	REET LIGHTING NC. 33488-A1 EXISTING STREET LIGHTING CABLE	and the second
-11		如發現內容有任何勝級之處。應立歸通知有與朝間公司。 Client 要走 委告令文物保育有限公司
	EXISTING STREET LIGHTING CABLE	Client 聚主
- 11	EXISTING STREET LIGHTING CABLE	Client 憲主 算馬 余文协促 自有职 合词 The , seker Club CP Limited Design Consultant
	EXISTING STREET LIGHTING CABLE EXISTING GAS MAIN EXISTING HV ELECTRICITY CABLE EXISTING LV ELECTRICITY CABLE EXISTING TELECOMVUMICATION DUCT	Client 憲主 算馬 余文协促 自有职 合词 The , seker Club CP Limited Design Consultant
	EXISTING STREET LIGHTING CABLE EXISTING CAS WAIN EXISTING HV ELECTRICITY CABLE EXISTING TU ELECTRICITY CABLE EXISTING TELECOMMUNICATION DUCT (HUTCHNSON GLOBAL COMMUNICATIONS LUMITED)	Cifent 推击
- 11 250 13224 13224	EXISTING STREET LIGHTING CABLE EXISTING CAS MAIN EXISTING HV ELECTRICITY CABLE EXISTING TU ELECTRICITY CABLE EXISTING TELECOMVUNICATION DUCT (HUTCHISON GLOBAL COMMUNICATIONS LIMITED) EXISTING STORYMATER DRAIN	Client 兼主
- 11	EXISTING STREET LIGHTING CABLE EXISTING GAS MAIN EXISTING HV ELECTRIGITY CABLE EXISTING TV ELECTRICITY CABLE EXISTING TELECOMVUNICATION DUCT (HUTCHISON GLOBAL COMMUNICATIONS LIMITED) EXISTING STORWATER DRAIN EXISTING FOLL SEVER	Cifert 推击 算具有文协保育有架合词 Thr , extent Club CP 1 raited Design Consultant H E R Z O G & D E M E U R D M Conservation Architest HGR(KG3 HTML X75 HGR(KB F F F F F F F F F F F F F F F F F F F
- 11	EXISTING STREET LIGHTING CABLE EXISTING CAS MAIN EXISTING FAY ELECTRICITY CABLE EXISTING TU ELECTRICITY CABLE EXISTING TELECOMMUNICATION DUCT (HUTCHISON GLOBAL COMMUNICATIONS LIMITED) EXISTING STORWAATER DRAIN EXISTING FOUL SEWER PROPOSED FOUL SEWER	Ciferet 兼主
- 11	EXISTING STREET LIGHTING CABLE EXISTING CAS WAIN EXISTING CAS WAIN EXISTING THE ELECTRICITY CABLE EXISTING TELECOMMUNICATION DUCT (HUTCHSON GLOBAL COMMUNICATIONS LUNITED) EXISTING STORNMATER DRAIN EXISTING FOUL SEVER PROPOSED FOUL SEVER BOUNDARY	Client 兼主
- 11	EXISTING STREET LIGHTING CABLE EXISTING CAS MAIN EXISTING FAY ELECTRICITY CABLE EXISTING TU ELECTRICITY CABLE EXISTING TELECOMMUNICATION DUCT (HUTCHISON GLOBAL COMMUNICATIONS LIMITED) EXISTING STORWAATER DRAIN EXISTING FOUL SEWER PROPOSED FOUL SEWER	Ciferet 兼主 新品作文协保育有职会司 Ter, etch Club IP Limited Design Consultant H E R Z D G & D E M E U R D N Conservation Archites: H491C03 # H47AT # H42C04 56 H & CON Conservation Archites: H491C03 # H47AT # H42C04 56 H & CON Conservation Archites: H491C03 # H47AT # H42C04 56 H & CON Conservation Archites: H491C03 # H47AT # H42C04 56 H & CON Conservation Archites: H491C03 # H47AT # H42C04 56 H & CON Conservation Archites: H491C03 # H47AT # H42C04 56 H & CON Conservation Archites: H491C03 # H47AT # H42C04 56 H & CON Conservation Archites: H491C03 # H47AT # H42C04 56 H & CON Conservation Archites: H491C03 # H47AT # H42C04 56 H & CON Conservation Archites: H491C03 # H47AT # H42C04 56 H & CON Conservation Archites: H491C03 # H47AT # H42C04 56 H & CON Conservation Archites: H491C03 # H47AT # H42C04 56 H & CON Conservation Archites: H491C03 # H47AT # H42C04 56 H & CON Conservation Archites: H401C04 H & CON CON CON CON CON CON CON CON
- 11	EXISTING STREET LIGHTING CABLE EXISTING CAS WAIN EXISTING CAS WAIN EXISTING THE ELECTRICITY CABLE EXISTING TELECOMMUNICATION DUCT (HUTCHSON GLOBAL COMMUNICATIONS LUNITED) EXISTING STORNMATER DRAIN EXISTING FOUL SEVER PROPOSED FOUL SEVER BOUNDARY	Client 兼主 新生命文物保育有职会司 Ter Jecker Club CP Linited Design Consultant H E R Z D G & D E M E U R D M Conservation Architect Rest CCC # THE STATE of CONS Conservation Architect Rest CCC # THE STATE of CONS Conservation Architect Rest CCC # THE STATE of Conservation Conservation Architect Rest CCC # THE STATE of Conservation Rest CCC # THE STATE of C
- 11	EXISTING STREET LIGHTING CABLE EXISTING GAS MAIN EXISTING FAY ELECTRICITY CABLE EXISTING THE ELECTRICITY CABLE EXISTING TELECOMMUNICATION DUCT (HUTCHISON GLOBAL COMMUNICATIONS LIMITED) EXISTING FOUL SEWER PROPOSED FOUL SEWER BOUNDARY TING RETAINING WALL TING DRULHOLE WITH IDDPIPE/PREZOMETER PROFOSED BUILDING SETTLEMENT	Citient 兼主 新品作文协保育 打限分词 Ter, etch Club IP Insted Design Consultant H E R Z D G & D E M E U R D N Concervation Architect Registed a management of the U R D N Concervation Architect Registed a management of the U R D N Concervation Architect Registed a management of the U R D N Concervation Architect Registed a management of the U R D N Concervation Architect Registed a management of the U R D N Concervation Architect Registed a management of the U R D N Concervation Architect Registed a management of the U R D N Concervation Architect Registed a management of the U R D N Concervation Architect Registed a management of the U R D N Concervation Architect Registed a management of the U R D N Concervation Architect Registed a management of the U R D N Concervation Architect Registed a management of the U R D N Concervation Architect Registed a management of the U R D N Concervation Architect Registed a management of the U R D N Concervation Architect Registed a management of the U R D N Concervation Architect Registed a management of the U R D N Concervation Architect Registed a management of the U R D N Concervation Architect Registed a management of the U R D N Concervation Architect Registed a management of the U R D N Concervation Architect Concervation Architect Registed a management of the U R D N Concervation Architect Registed a management of the U R D N Concervation Architect Registed a management of the U R D N Concervation Architect Registed a management of the U R D N Concervation Architect Registed a management of the U R D N Registed a management of the U R D N Concervation Architect Registed a management of the U R D N Registed a management of th
- 11	DISTING STREET LIGHTING CABLE EXISTING CAS MAIN EXISTING FAV ELECTRICITY CABLE EXISTING TU ELECTRICITY CABLE EXISTING TELECOMMUNICATION DUCT (HUTCHISON CLOBAL COMMUNICATIONS LIMITED) EXISTING FOUL SEWER PROPOSED FOUL SEWER BOUNDARY TING RETAINING WALL TING DRILLHOLE WITH DOPIDE/PIEZOMETER POSED BULDING SETTLEMENT TS/TLITMETER	Client 独主 新馬 余 文 坊 保賀 打 税 分 动 The Jinchen Club CP Linited Design Consultant H E R Z D G & D E M E U R D N Conservation Architect RESIGNATION AND REVITALISATION Project 福音 CONSERVATION AND REVITALISATION PROJECT
- 11	EXISTING STREET LIGHTING CABLE EXISTING GAS MAIN EXISTING FAY ELECTRICITY CABLE EXISTING THE ELECTRICITY CABLE EXISTING TELECOMMUNICATION DUCT (HUTCHISON GLOBAL COMMUNICATIONS LIMITED) EXISTING FOUL SEWER PROPOSED FOUL SEWER BOUNDARY TING RETAINING WALL TING DRULHOLE WITH IDDPIPE/PREZOMETER PROFOSED BUILDING SETTLEMENT	Citient 兼主 新品作文协保育 打限分词 Ter, etch Club IP Insted Design Consultant H E R Z D G & D E M E U R D N Concervation Architect Registed a management of the U R D N Concervation Architect Registed a management of the U R D N Concervation Architect Registed a management of the U R D N Concervation Architect Registed a management of the U R D N Concervation Architect Registed a management of the U R D N Concervation Architect Registed a management of the U R D N Concervation Architect Registed a management of the U R D N Concervation Architect Registed a management of the U R D N Concervation Architect Registed a management of the U R D N Concervation Architect Registed a management of the U R D N Concervation Architect Registed a management of the U R D N Concervation Architect Registed a management of the U R D N Concervation Architect Registed a management of the U R D N Concervation Architect Registed a management of the U R D N Concervation Architect Registed a management of the U R D N Concervation Architect Registed a management of the U R D N Concervation Architect Registed a management of the U R D N Concervation Architect Registed a management of the U R D N Concervation Architect Registed a management of the U R D N Concervation Architect Concervation Architect Registed a management of the U R D N Concervation Architect Registed a management of the U R D N Concervation Architect Registed a management of the U R D N Concervation Architect Registed a management of the U R D N Concervation Architect Registed a management of the U R D N Registed a management of the U R D N Concervation Architect Registed a management of the U R D N Registed a management of th
- 11	EXISTING STREET LIGHTING CABLE EXISTING CAS MAIN EXISTING CAS MAIN EXISTING FUR ELECTRICITY CABLE EXISTING TELECOMULUNCATION DUCT (HUTCHISON GLOBAL COMMUNICATIONS LUNITED) EXISTING STORWAATER DRAIN EXISTING FOUL SEWER PROPOSED FOUL SEWER BOUNDARY TING RETAINING WALL TING DRILLHOLE WITH IDIPIE/PREZOMETER POSED BULDING SETTLEMENT TS/TILTMETER POSED FAINING WALL SETTLEMENT TS/TILTMETER	Citient 兼主 新品作文协保育 打限分词 Ter, etch Club IP Insted Design Consultant H E R Z D G & D E M E U R D N Concervation Architect Registed a management of the U R D N Concervation Architect Registed a management of the U R D N Concervation Architect Registed a management of the U R D N Concervation Architect Registed a management of the U R D N Concervation Architect Registed a management of the U R D N Concervation Architect Registed a management of the U R D N Concervation Architect Registed a management of the U R D N Concervation Architect Registed a management of the U R D N Concervation Architect Registed a management of the U R D N Concervation Architect Registed a management of the U R D N Concervation Architect Registed a management of the U R D N Concervation Architect Registed a management of the U R D N Concervation Architect Registed a management of the U R D N Concervation Architect Registed a management of the U R D N Concervation Architect Registed a management of the U R D N Concervation Architect Registed a management of the U R D N Concervation Architect Registed a management of the U R D N Concervation Architect Registed a management of the U R D N Concervation Architect Registed a management of the U R D N Concervation Architect Concervation Architect Registed a management of the U R D N Concervation Architect Registed a management of the U R D N Concervation Architect Registed a management of the U R D N Concervation Architect Registed a management of the U R D N Concervation Architect Registed a management of the U R D N Registed a management of the U R D N Concervation Architect Registed a management of the U R D N Registed a management of th
- 11	DISTING STREET LIGHTING CABLE EXISTING CAS WAIN EXISTING CAS WAIN EXISTING FUE ELECTRICITY CABLE EXISTING TELECOMULVICATION DUCT (NUTCHISON GLOBAL COMMUNICATIONS LIMITED) EXISTING FOLL SEWER PROPOSED FOUL SEWER BOUNDARY TING RETAINING WALL TING DRILLHOLE WITH HOPIPE/PIEZOMETER POSED BUILDING SETTLEMENT TS/TILTMETER POSED RETAINING WALL SETTLEMENT TS/TILTMETER	Client 兼主 新品 命文 物 保育 有 脱 合 动 Ter, etch Club CP Liested Design Consultant H E R Z D G & D E M E U R D N Conservation Archites: Registred a maximum state a conservation Conservation Archites: Registred a maximum state a conservation (1) (1) (1) (1) (1) (1) (1) (1) (1) (1)
- 11	EDISTING STREET LIGHTING CABLE EXISTING CAS MAIN EXISTING FAV ELECTRICITY CAGLE EXISTING THE LECORVILINGATION DUCT (HUTCHSON GLOBAL COMMUNICATIONS LIMITED) EXISTING STORWHATER DRAIN EXISTING FOUL SEWER PROPOSED FOUL SEWER BOUNDARY TING RETAINING WALL ENG DRILLHOLE WITH IDOPIE/FIEZOMETER POSED BULDING SETTLEMENT T3/TULTMETER POSED METAINING WALL SETTLEMENT T3/TULTMETER	Client 兼主 新生命 文 的 保育 有 积 合 而 Ter , exten Club CP Linsterd Design Consultant H E R Z D G & D E M E U H D N Concernation Architect RESOLUTIVE Architect RESOLUTIVE Architect / AP ROCCOO LIPPOP Structural Engineer / RSE E & M Engineer CENTRAL POLICE STATION CONSERVATION AND REVITAL ISATION PROJECT Drawing Tale 書名 MONITORING LAYOUT PLAN Scient EM Drawin 報酬 Concerled EM Concerled An Concerled An Concer
- 11	DISTING STREET LIGHTING CABLE EXISTING CAS WAIN EXISTING CAS WAIN EXISTING FUE ELECTRICITY CABLE EXISTING TELECOMULVICATION DUCT (NUTCHISON GLOBAL COMMUNICATIONS LIMITED) EXISTING FOLL SEWER PROPOSED FOUL SEWER BOUNDARY TING RETAINING WALL TING DRILLHOLE WITH HOPIPE/PIEZOMETER POSED BUILDING SETTLEMENT TS/TILTMETER POSED RETAINING WALL SETTLEMENT TS/TILTMETER	Client 兼主 新品 命文 物 保育 有 脱 合 动 Ter, etch Club CP Liested Design Consultant H E R Z D G & D E M E U R D N Conservation Archites: Registred a maximum state a conservation Conservation Archites: Registred a maximum state a conservation (1) (1) (1) (1) (1) (1) (1) (1) (1) (1)
- 11	EDISTING STREET LIGHTING CABLE EXISTING CAS MAIN EXISTING FAV ELECTRICITY CAGLE EXISTING THE LECORVILINGATION DUCT (HUTCHSON GLOBAL COMMUNICATIONS LIMITED) EXISTING STORWHATER DRAIN EXISTING FOUL SEWER PROPOSED FOUL SEWER BOUNDARY TING RETAINING WALL ENG DRILLHOLE WITH IDOPIE/FIEZOMETER POSED BULDING SETTLEMENT T3/TULTMETER POSED METAINING WALL SETTLEMENT T3/TULTMETER	Client 兼主 新品 命文 物 保育 有 脱 合 动 Ter, etch Club CP Liested Design Consultant H E R Z D G & D E M E U R D N Conservation Archites: Registred a maximum state a conservation Conservation Archites: Registred a maximum state a conservation (1) (1) (1) (1) (1) (1) (1) (1) (1) (1)

Vibration Monitoring Record of December (Block 1, Block 11 and Parade Ground)

	Blo	ock 1	Bloc	:k 11	Parade Ground						
POINT	VM1-1	VM1-2	VM11-1	VM11-2	VM1-1	VM1-2	VM2-1	VM3-1	VM3-2		
Date	mm/s	mm/s	mm/s	mm/s	mm/s	mm/s	mm/s	mm/s	mm/s		
1-Dec-13				SI	JNDAY						
2-Dec-13	0.354	0.378	0.147	0.186	0.354	0.378	0.125	0.091	0.125		
3-Dec-13	0.106	0.262	0.098	0.163	0.106	0.262	0.239	0.132	0.146		
4-Dec-13	0.290	0.306	0.328	0.207	0.290	0.306	0.718	0.245	0.111		
5-Dec-13	0.097	0.246	0.125	0.151	0.097	0.246	0.175	0.081	0.150		
6-Dec-13	0.098	0.103	0.186	0.243	0.098	0.103	0.207	0.117	0.279		
7-Dec-13	0.100	0.104	0.120	0.132	0.100	0.104	0.129	0.436	0.316		
8-Dec-13				SI	JNDAY						
9-Dec-13	0.217	0.129	0.282	0.322	0.217	0.129	0.095	0.091	0.083		
10-Dec-13	0.154	0.117	0.239	0.132	0.154	0.117	0.081	0.153	0.270		
11-Dec-13	0.462	0.272	0.129	0.147	0.462	0.272	0.182	0.206	0.241		
12-Dec-13	0.160	0.171	0.252	0.125	0.160	0.171	0.223	0.182	0.113		
13-Dec-13	0.146	0.102	0.163	0.250	0.146	0.102	0.207	0.216	0.093		
14-Dec-13	0.323	0.773	0.178	0.147	0.323	0.773	0.127	0.135	0.137		
15-Dec-13				SI	JNDAY						
16-Dec-13	0.176	0.184	0.086	0.081	0.176	0.184	0.143	0.370	0.097		
17-Dec-13	0.104	0.086	0.087	0.117	0.104	0.086	0.086	0.124	0.142		
18-Dec-13	0.128	0.241	0.223	0.256	0.128	0.241	0.160	0.102	0.117		
19-Dec-13	0.353	0.105	0.230	0.496	0.353	0.105	0.112	0.136	0.256		
20-Dec-13	0.118	0.168	0.157	0.172	0.118	0.168	0.097	0.312	0.167		
21-Dec-13	0.162	0.203	0.086	0.117	0.162	0.203	0.135	0.183	0.142		
22-Dec-13				SI	JNDAY						
23-Dec-13	0.143	0.102	0.249	0.160	0.143	0.102	0.489	0.912	0.175		
24-Dec-13	0.087	0.285	0.153	0.132	0.087	0.285	0.087	0.272	0.166		
25-Dec-13		HOLIDAY									
26-Dec-13		HOLIDAY									
27-Dec-13	0.087	0.735	0.683	0.739	0.087	0.735	0.086	0.093	0.940		
28-Dec-13	0.093	0.657	0.221	0.198	0.093	0.657	0.384	0.093	0.470		
29-Dec-13				S	JNDAY						
30-Dec-13	0.896	0.176	0.150	0.097	0.896	0.176	0.198	0.239	0.226		
31-Dec-13	0.182	0.746	0.180	0.254	0.182	0.746	0.650	0.184	1.040		



1 A A

14/14	/ r	- h - + . 6.6.		her	(Block 14 Structural A&A)					
VV VI	/ 恆	 誠建築	工程有降	 	Monitoring	g Check Pts.	Trigger Levels			
XX7. XX7								Alert level	Alarm level	Action level
win w	m way	Construc	ction Comp	bany Lta.		Vibration Monitoring		2mm/s	2.5mm/s	3mm/s
						# Vibration at	largest span of	5.0mm/s	6.0mm/s	7.5mm/s
						highest Str	uctural level	5.01111/3	0.011111/3	7.01111/3
					Vibration	Record				
Project Title:	: Central	Police Station	n Conservation	& Revitalizati	on Proje	ct No: WP201		1-Dec-2013	to	14-Dec-2013
							1			
POINT		VM14-1#	VM14-2 #	VM14-3	VM14-4					
DATE	PD/(m)	mm/s	mm/s	mm/s	mm/s					
19-Nov-12 (1	Initial)	0.103	0.112	0.147	0.136	~ .				
1-Dec-2013			1		1	Sunday	1			1
2-Dec-2013		0.00	0.00	0.00	0.00					
3-Dec-2013		0.00	0.00	0.00	0.00					
4-Dec-2013		0.00	0.00	0.00	0.00					
5-Dec-2013		0.00	0.00	0.00	0.00					
6-Dec-2013		0.00	0.00	0.00	0.00					
7-Dec-2013		0.00	0.00	0.00	0.00					
8-Dec-2013						Sunday				
9-Dec-2013		0.00	0.00	0.00	0.00					
10-Dec-2013		0.00	0.00	0.00	0.00					
11-Dec-2013		0.00	0.00	0.00	0.00					
12-Dec-2013		0.00	0.00	0.00	0.00					
13-Dec-2013		0.00	0.00	0.00	0.00					
14-Dec-2013		0.00	0.00	0.00	0.00					
Remarks										

		計建築	工程有降	百八百	(Block 14 Structural A&A)					
AA AI			上任有国	政公可		Monitoring	check Pts.	Trigger Levels Alert level Alarm level		Action level
Win Wi	in Way	Construe	ction Comp	oany Ltd.		Vibration Monitoring		2mm/s	2.5mm/s	3mm/s
	•		••••••••••••••••••••••••••••••••••••••	•		# Vibration at	largest span of uctural level	5.0mm/s	6.0mm/s	7.5mm/s
					Vibration	Record				
Project Title:	Central	Police Station	n Conservation	& Revitalizati	on Proje	ct No: WP201		15-Dec-2013	to	28-Dec-2013
POINT		VM14-1#	VM14-2 #	VM14-3	VM14-4					
DATE	PD/(m)	mm/s	mm/s	mm/s	mm/s					
19-Nov-12 (I	nitial)	0.103	0.112	0.147	0.136					
15-Dec-2013				•		Sunday				
16-Dec-2013		0.00	0.00	0.00	0.00					
17-Dec-2013		0.00	0.00	0.00	0.00					
18-Dec-2013		0.00	0.00	0.00	0.00					
19-Dec-2013		0.00	0.00	0.00	0.00					
20-Dec-2013		0.00	0.00	0.00	0.00					
21-Dec-2013		0.00	0.00	0.00	0.00					
22-Dec-2013	·					Sunday				
23-Dec-2013		0.00	0.00	0.00	0.00					
24-Dec-2013		0.00	0.00	0.00	0.00					
25-Dec-2013					Р	ublic Holiday				
26-Dec-2013					P	ublic Holiday				
27-Dec-2013		0.00	0.00	0.00	0.00					
28-Dec-2013		0.00	0.00	0.00	0.00					
Remarks										

14/14	: እንት ሎሎ		н <i>г</i> ч — т	(Block 14 Structural A&A)							
VV VI	個		工程有限	民公司		Monitoring	g Check Pts.	Trigger Levels			
Win Wi								Alert level	Alarm level	Action level	
	n way	Construe	ction Comp	any Lu.		Vibration Monitoring		2mm/s	2.5mm/s	3mm/s	
							largest span of uctural level	5.0mm/s	6.0mm/s	7.5mm/s	
						ingliest Su					
					Vibration	Record					
Project Title:	Central	Police Station	n Conservation	& Revitalizati	on Proje	ct No: WP201		29-Dec-2013	to	11-Jan-2014	
POINT		VM14-1#	VM14-2 #	VM14-3	VM14-4						
DATE	PD/(m)	mm/s	mm/s	mm/s	mm/s						
19-Nov-12 (I	nitial)	0.103	0.112	0.147	0.136						
29-Dec-2013						Sunday				-	
30-Dec-2013		0.00	0.00	0.00	0.00						
31-Dec-2013		0.00	0.00	0.00	0.00						
1-Jan-2014					P	ublic Holiday					
2-Jan-2014		0.00	0.00	0.00	0.00						
3-Jan-2014		0.00	0.00	0.00	0.00						
4-Jan-2014		0.00	0.00	0.00	0.00						
5-Jan-2014						Sunday					
6-Jan-2014											
7-Jan-2014											
8-Jan-2014											
9-Jan-2014											
10-Jan-2014											
11-Jan-2014											
Remarks											