



### Environmental Monitoring and Audit for the Operation of the Hong Kong Disneyland Resort

Monthly Environmental Monitoring and Audit Report for Operating Month (12 July 2022 – 11 August 2022)

18 August 2022 Project No.: 0610286



Document details	
Document title	Environmental Monitoring and Audit for the Operation of the Hong Kong Disneyland Resort
Document subtitle	Monthly Environmental Monitoring and Audit Report for Operating Month (12 July 2022 – 11 August 2022)
Project No.	0610286
Date	18 August 2022
Version	1
Author	HW
Client Name	Hong Kong International Theme Parks Ltd.

#### Document history

				ERM approval to issue	oval to issue	
Version	Revision	Author	Reviewed by	Name	Date	Comments
Draft	1.0	HW	MT	FW	18.8.2022	-

**Signature Page** 

18 August 2022

### Monthly Environmental Monitoring and Audit Report for Operating Month (12 July 2022 – 11 August 2022)

Monthly Environmental Monitoring and Audit Report for Operating Month (12 July 2022 – 11 August 2022)

Certified by:

Mandeza.

Mandy To Environmental Team Leader

Approved by:

Wandit .

Frank Wan Partner

**ERM-Hong Kong, Limited** 

2509, 25/F One Harbourfront 18 Tak Fung Street Hung Hom, Kowloon Hong Kong

© Copyright 2022 by ERM Worldwide Group Ltd and/or its affiliates ("ERM").

All rights reserved. No part of this work may be reproduced or transmitted in any form,

or by any means, without the prior written permission of ERM.

#### CONTENTS

EXEC	CUTIVE	SUMMARY	6
	Change Summa Waste M Environ Environ Environ	ary of Major Activities during Reporting Period es Identified in this Reporting Period ary of Breaches of A/L Levels Management mmental Site Inspection nmental Complaint nmental Non-compliance Key Issues	6 6 6 6 6
1.	INTRO	DDUCTION	7
	1.1 1.2 1.3	Purpose of the Report Project Information Structure of the Report	7
2.	ENVIR	RONMENTAL MONITORING REQUIREMENT	
	2.1	Fireworks Air Quality	
	2.2	Fireworks Noise and Fixed Plant Noise         2.2.1       Monitoring Locations         2.2.2       Monitoring Parameters         2.2.3       Monitoring Frequency and Duration	10 10 12
	2.3 2.4	<ul> <li>2.2.4 Monitoring Methodology</li></ul>	13 13 14 14
	2.5	Marine Ecology	15
3.	MONIT 3.1 3.2 3.3 3.4 3.5	TORING RESULTS         Air Quality         Fireworks Noise and Fixed Plant Noise         Waste Monitoring         Terrestrial Ecology         Marine Ecology	16 16 16 17
4.	ENVIR	RONMENTAL SITE INSPECTION	18
	4.1	Future Key Issues	
5.	<b>ENVIR</b> 5.1 5.2 5.3	Summary of Monitoring Exceedance           Summary of Environmental Complaint           Summary of Environmental Summons and Successful Prosecution	19 19
6.	CONC	LUSIONS	20

List of Appendice	S
APPENDIX A	CALIBRATION CERTIFICATES FOR HVS AND SOUND LEVEL METERS
APPENDIX B	GRAPHICAL PRESENTATION OF THE AIR QUALITY MONITORING RESULTS
APPENDIX C	GRAPHICAL PRESENTATION OF THE FIREWORKS NOISE MONITORING RESULTS
APPENDIX D	GRAPHICAL PRESENTATION OF THE FIXED NOISE MONITORING RESULTS
APPENDIX E	SUMMARY OF IMPLEMENTATION STATUS

#### List of Tables

Air Quality Monitoring Location	9
Sampling Schedule for Air Quality Monitoring	10
Noise Monitoring Station	10
Sampling Schedule for Noise Monitoring	
Noise Measurement Equipment	13
Action and Limit Levels for Fixed Plant Noise Monitoring	14
Fireworks Noise Monitoring Results	
Fixed Plant Noise Monitoring Results	
Quantities of Different Waste	17
	Air Quality Monitoring Location Sampling Schedule for Air Quality Monitoring Sampling Schedule for Air Quality Monitoring Noise Monitoring Station Sampling Schedule for Noise Monitoring Noise Measurement Equipment Action and Limit Levels for Fixed Plant Noise Monitoring Fireworks Noise Monitoring Results Fixed Plant Noise Monitoring Results Quantities of Different Waste

#### **EXECUTIVE SUMMARY**

Hongkong International Theme Parks Ltd (HKITP) started the operation of the Hong Kong Disneyland Resort on 12 September 2005. This Environmental Monitoring and Audit (EM&A) report presents the EM&A work carried out during the period from 12 July 2022 to 11 August 2022 in accordance with the Operational EM&A Plan (Revision H) and the Environmental Permit EP-01/059/2000/C.

#### Summary of Major Activities during Reporting Period

The major activities undertaken in the Theme Park were operation of theme attractions, rides, ancillary restaurants, retail shops and servicing facilities. Office work and regular maintenance of machinery within the Theme Park were also undertaken in the Back-of-House Area.

#### **Changes Identified in this Reporting Period**

There were no changes in the provision of service and environmental condition.

#### Summary of Breaches of A/L Levels

No exceedance of the Action or Limit Level for fixed plant noise monitoring was recorded during this reporting period.

#### Waste Management

HKITP has followed the approved Operational Waste Management Plan (OWMP) (Revision B) for handling of municipal solid waste, chemical waste, grease trap waste, food waste, green waste and fireworks waste. A recycling programme has been implemented to collect various types of recyclables. HKITP has also implemented different waste minimisation measures for preventing waste generation at source.

#### **Environmental Site Inspection**

A joint environmental site inspection was carried out on 8 August 2022 by the representatives of the HKITP and the Environmental Team (ET). Royal Banquet Hall, Explorer's Club and their associated RCPs were audited and no environmental concern was identified. The environmental performance for the different environmental issues (including air, water, noise, ecology and waste/chemical waste management) complied with environmental requirements and all necessary mitigation measures are properly implemented. No non-compliance in relation to the EIA recommendations was identified during the site inspection in this reporting period.

#### **Environmental Complaint**

No environmental complaint was received in this reporting period.

#### **Environmental Non-compliance**

No non-compliance associated with the operation of the resort was recorded in this reporting period. No environmental summons was received in this reporting period.

#### **Future Key Issues**

Entertainment facilities and associated services within the Theme Park that will be provided in the coming monitoring period are the same as that provided in this reporting period. No potential environmental impacts are anticipated in the coming monitoring period.

#### 1. INTRODUCTION

#### **1.1 Purpose of the Report**

This Environmental Monitoring and Audit (EM&A) report summarises the monitoring results and audit findings for the EM&A programme for the operation of the Hong Kong Disneyland Resort (the Resort) during the reporting period from **12 July 2022** to **11 August 2022**.

#### 1.2 **Project Information**

The project background, duration, site description and management structure are all detailed in Section 2 of the first Monthly EM&A Report, and the organization and lines of communication with respect to environmental matter are shown in Section 1 of the fourteenth Monthly EM&A Report.

#### **1.3 Structure of the Report**

Following this introductory section, the remainder of this *Monthly EM&A Report* is organised as follows:

Section 1 : Introduction

details the scope and structure of the report.

#### Section 2 : Environmental Monitoring Requirement

summarises the monitoring parameters, locations, dates, times, frequencies and durations, monitoring methodology in accordance with the requirement stipulated in the EIA report and Operational EM&A Plan.

#### Section 3 : Monitoring Results

summarises the monitoring results, weather conditions, QA/QC results and the data analysis for this reporting period.

#### Section 4 : Environmental Site Inspection

summarises the audit findings of the monthly site inspection undertaken within this reporting period and future key issues.

#### Section 5 : Environmental Non-conformance

summarises any monitoring exceedances, non-compliances, environmental complaints and environmental summons within this reporting period.

#### Section 6 : Conclusions and Recommendations

#### 2. ENVIRONMENTAL MONITORING REQUIREMENT

It was recommended in the Environmental Impact Assessment for "*Construction of an International Theme Park in Penny's Bay of North Lantau and its Essential Associated Infrastructures*" (EIA Report) and stated in the Operational EM&A Plan (Revision H) that operation monitoring associated with Resort operation should be conducted for the following parameters:

- Fireworks Air Quality for the first year of the operation
- Fireworks Noise and Fixed Plant Noise from Resort
- Waste Management
- Terrestrial Ecology (White Bellied Sea Eagles) for a 2–year period when the Theme Park Phase II fireworks displays are launched

The EM&A requirements for these parameters are summarised in this section.

#### 2.1 Fireworks Air Quality

Air quality monitoring during the first operational year was conducted once every 2 weeks in the first 2 months of operation and once every three months thereafter. Samples for RSP, barium, copper, and dioxins were collected over a 24-hour period, the same as in the baseline sampling. A total of eight sets of air monitoring were conducted in the first year of operation and the monitoring results are available on the Operational EM&A web-site for the Resort (http://www.themeparkatpennysbay-op.com.hk/). As recommended in the EIA Report, future monitoring programme after the first operational year should be developed based on the monitoring results in the first year of operation.

The Annual Review Report for the first year of operation with respect to air quality and the proposal of the monitoring program for the second year of operation was submitted to the Environmental Protection Department (EPD) on 21 November 2006, and the revised Operational EM&A Plan (Revision B) was approved by the EPD on 26 January 2007. Air quality monitoring during the third year of operation has been reviewed and the revised Operational EM&A Plan (Revision C) was approved by the EPD on 19 December 2007.

The air quality monitoring on the rooftop of Peng Lai Court, Peng Chau previously conducted in accordance with the approved EM&A Plan (Revision C) could no longer be carried out as the Owner's Corporation of Peng Lai Court refused the ET to conduct any air quality monitoring at the property. The rooftop of Peng Chau Fire Station was identified as the only suitable location for the air quality monitoring but the proposal was rejected by the Fire Services Department. With suitable monitoring locations in Peng Chau exhausted, only the air quality monitoring location at Discovery Bay would remain. As a result of the above, the location for air quality monitoring in the EM&A programme was reviewed. EPD confirmed in its letter of 11 August 2008 that the department had no objection to the termination of air quality monitoring at Peng Lai Court as proposed in the revised Operational EM&A Plan (Revision D). Operational EM&A Plan (Revision E) and Operational EM&A Plan (Revision F) were subsequently approved by the EPD on 21 November 2008 and 9 November 2009, respectively. The Operational EM&A Plan (Revision G) was submitted on 30 March 2012 for EPD's approval, and was approved on 11 April 2012. The following sections describe the proposed monitoring programme for air quality during the seventh operational year of the Resort.

#### 2.1.1 Monitoring Locations

The designated air quality monitoring locations are described in Table 2.1.

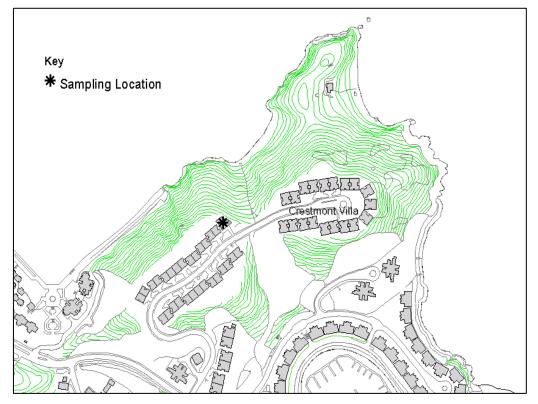
Table 2.1	Air Quality	/ Monitoring	<b>Location</b>
-----------	-------------	--------------	-----------------

Station ID	Description
AM1	Rooftop of Crestmont Villa Management Office, Discovery Bay

#### AM1 - Crestmont Villa Management Office, Discovery Bay

Crestmont Villa Management Office (AM1) is a single storey high building, located approximately 2.7 km from the main launch area. The monitoring location was set at the rooftop approximately 5 m above the ground level, as shown in *Figure 2-1*.

Figure 2-1 AM1 - Air Quality Monitoring Location at Discovery Bay



#### 2.1.2 Monitoring Parameter and Equipment

#### Respirable Suspended Particulates

24-hour Respirable Suspended Particulates (RSP) monitoring was performed using an Anderson High Volume Sampler (HVS) equipment with PM<sub>10</sub> inlet located at the designated monitoring location in Discovery Bay.

#### 2.1.3 Monitoring Frequency and Duration

Sample for RSP was collected over a 24-hour period in accordance with the schedule as presented in *Table 2.2*.

Parameters	Sampling Time (hours)	Methodology	Frequency	Locations
RSP	24	USEPA Method IO-2.1	Once every three months from the 2nd year of operation onwards	AM1

#### Table 2.2 Sampling Schedule for Air Quality Monitoring

#### 2.1.4 RSP Sampling and Analytical Method

The measurement of RSP was conducted in accordance with USEPA method IO-2.1 <sup>(1)</sup>. Air sample was drawn through an 8 x 10 inch glass fibre filter with measured flow rate over duration of 24 hours. The net weight of RSP collected by particulate filter was determined by gravimetric analysis. The level of RSP in  $\mu$ gm<sup>-3</sup> was determined by dividing the total weight of particulate matters collected with the total standard volume of air sample.

A High Volume Sampler (HVS) was calibrated with a certified orifice type calibration kit. The filter was properly labeled and then sent to the laboratory of ALS Technichem (HK) Pty Ltd. The filter was equilibrated in the conditioning environment for 24 hours before weighing. The conditioning environment temperature was around 25 °C and not variable by more than  $\pm$  3°C; the relative humidity (RH) was < 50% and not variable by more than  $\pm$  5%. A convenient working RH was 40%. Glass fibre filter was conditioned prior to the initial and final weighing.

### 2.1.5 Compliance Assessment

The Action and Limit levels for 24-hour RSP monitoring are presented in Table 2.3.

#### Table 2.3Sampling Schedule for Air Quality Monitoring

Monitoring Station	24-hour	RSP (μg/m³)
wontoning station	Action Level	Limit Level
AM1	106	180

#### 2.2 Fireworks Noise and Fixed Plant Noise

During the operational phase, it is recommended that noise monitoring is undertaken at one on-site location and two off-site locations in order to assess fixed plant noise and noise from the fireworks displays respectively. The Operational EM&A Plan was updated (Revision H) for the change in an off-site monitoring location approved by the EPD. The following sections describe the requirements for noise monitoring during the operational phase of the park.

#### 2.2.1 Monitoring Locations

The noise monitoring locations are summarised in Table 2.4.

NSR No.	Identity/Description	Parameters
NM1	Rooftop of Cherish Court, Discovery Bay	Noise from Fireworks
NM2_1	Sea Crest Villa Block D, Peng Chau	Noise from Fireworks
NM4	Rooftop of the Central Maintenance Building	Fixed plant noise

#### Table 2.4 Noise Monitoring Station

 www.erm.com
 Version: 1
 Project No.: 0610286
 Client: Hong Kong International Theme Parks Ltd.
 18 August 2022

 P:\Projects\0610286
 Disney Operation EM&A 2021-2023.CH\05
 EP Submissions\Monthly EM&A Report\203rd Month - Aug 2022\203rd monthly report\_v1.docx

<sup>&</sup>lt;sup>(1)</sup> Reference to http://www.epa.gov/ttn/amtic/files/ambient/inorganic/mthd-2-1.pdf

#### NM1 - Rooftop of Cherish Court, Discovery Bay

Cherish Court is located approximately 2.4 km from the main launch area. The façade measurement location was set at rooftop of Cherish Court approximately 53 m above the ground level, with an unobstructed view over-looking HKDL. The monitoring location of the equipment set up is presented in *Figure 2-2*.

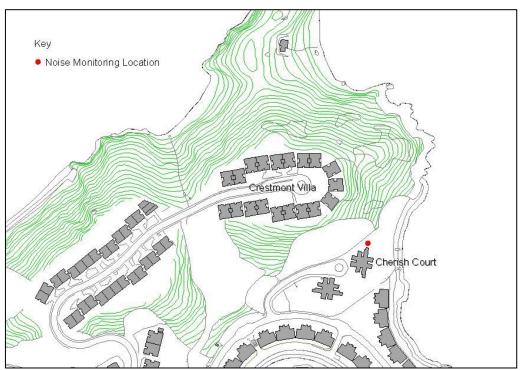


Figure 2-2 NM1 – Rooftop of Cherish Court, Discovery Bay

#### NM2\_1 – Sea Crest Villa Block D, Peng Chau

Sea Crest Villa Block D, Peng Chau is located approximately 2.7 km from the main launch area. The facade measurement location was set at 1.2 m above the ground level with a direct view overlooking the HKDL. The monitoring location of the equipment set up is presented in *Figure 2-3*.

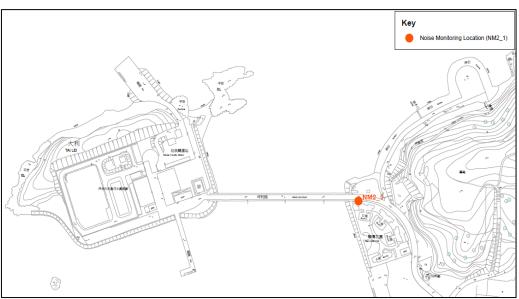


Figure 2-3 NM2\_1 – Sea Crest Villa Block D, Peng Chau

#### NM4 - Rooftop of the Central Maintenance Building

The rooftop of the Central Maintenance Building is about 9m above ground levels and will have an unshielded position overlooking the Resort. The monitoring location of the equipment set up is presented in *Figure 2-4*.



Figure 2-4 NM4 – Rooftop of Central Maintenance Building

#### 2.2.2 Monitoring Parameters

#### Fixed Plant Noise

For fixed plant noise, six consecutive monitoring of  $L_{Aeq, 5 min}$  reading were carried out to calculate the  $L_{Aeq, 30 min}$  noise level.

#### Fireworks Noise

For fireworks noise, a L<sub>Aeq, 5min</sub> measurement was taken for the 20 minutes timeframe that included all fireworks noise levels. Any significant influences on the measured noise levels were taken into account in accordance with standard acoustical principles and practices. The Corrected Noise Level created by the fireworks was computed based on the Background Noise Level and Measured Noise Level.

#### 2.2.3 Monitoring Frequency and Duration

Following any significant changes to the park's operations or fireworks displays (such as the introduction of a new ride or a change in the type or number of fireworks included within the display), fixed plant noise and fireworks noise monitoring will be undertaken once every six days for one month to ensure compliance with the noise criteria. At all other times, noise monitoring of fixed plant and fireworks noise will be undertaken once a month.

The monitoring programme is presented in Table 2.5.

Parameters	Sampling Time	Methodology	Frequency	Locations
Firework Noise	L <sub>Aeq, 5min</sub> before, during and after the firework show within the period of 20:15 to 21:05 hrs	IEC 651:1979 and 804:1985 (Type 1)	<ul> <li>once every 6 days for the first month of operation, thereafter once every month throughout the operation.</li> <li>monitoring will be undertaken once every six days for one month when</li> </ul>	NM1 & NM2_1
Fixed Plant Noise	6 consecutive monitoring of $L_{Aeq, 5 min}$	IEC 651:1979 and 804:1985 (Type 1)	there is a new ride or a change in the type or number of fireworks included within the display	NM4

#### Table 2.5 Sampling Schedule for Noise Monitoring

### 2.2.4 Monitoring Methodology

Facade noise measurements were carried out at the monitoring stations. The sound level meters and calibrator used for the noise monitoring, as listed in *Table 2.6* below, complies with IEC 651: 1979 and 804:1985 (Type 1) specification. Both microphones were positioned at 1m from a facade, which have a direct line of sight to the Resort perimeter.

Fixed plant noise monitoring was conducted within non-fireworks hours in accordance with the methodology stated in the Operational EM&A Plan (Revision H).

Table 2.6	Noise Measurement Equipment
-----------	-----------------------------

Monitoring Location		Monitoring Equipment		
NM1 Cherish Court, Discovery Bay		Rion NL-52 sound level meter		
		Larson Davis CAL200 calibrator		
NM2_1	Sea Crest Villa Block D, Peng Chau	Rion NL-52 sound level meter		
		Rion NC-75 calibrator		
NM4	Central Maintenance Building	Rion NL-52 Sound Level Meter		
		Rion NC-75 calibrator		

Noise monitoring was conducted with reference to the calibration and measurement procedures as stated in the Technical Memorandum for the Assessment of Noise from Places other than Domestic Premises, Public Places or Construction Sites (IND-TM). Immediately prior to and following each noise measurement the accuracy of the monitoring equipment was checked using an acoustic calibrator generating a known sound pressure level at a known frequency. Measurements were accepted as the calibration level from before and after the noise measurement agree to within 1.0 dB.

The sound level meters and acoustic calibrator were complied with the IEC 651: 1979 and 804:1985 (Type 1) specification and were calibrated at the frequency of every two years. The relevant calibration certificates are presented in *Appendix A*.

Noise measurements were made without the presence of fog and rain, and with steady wind speed and gusts not exceeding  $5ms^{-1}$  and  $10 ms^{-1}$ , respectively in accordance with international standards and practices <sup>(1)</sup>. Broadband measurement of L<sub>Aeq</sub>, L<sub>10</sub>, L<sub>90</sub>, L<sub>max</sub> and L<sub>min</sub> has been recorded at 100ms interval.

### 2.2.5 Compliance Assessment

#### Fireworks Displays

During monitoring, a detailed log of noise event was undertaken to record down any significant extraneous noise activities. The noise measurement was conducted in accordance with the agreed monitoring methodology which was adopted in the monitoring during trial fireworks displays. Any significant influences on the measured noise levels were taken into account in accordance with standard acoustical principles and practices. The corrected noise level, which will be the noise level

<sup>&</sup>lt;sup>(1)</sup> ISO 11819-1:1997 and ISO/FDIS 13472-1:2001

generated by the Fireworks Show at HKDL, will then be compared against the maximum noise level of  $L_{eq, 15 min} 55 dB(A)$  at NM1 and NM2\_1 as recommended in the EIA and stated in the Operational EM&A Plan (Revision H). HKITP will adopt  $L_{eq, 15 min} 55 dB(A)$  as the Limit Level.

#### Fixed Plant Noise

As recommended in the EIA and stated in the Operational EM&A Plan (Revision H), HKITP will adopt the maximum fixed plant site perimeter noise level (ie Limit Level) of  $L_{Aeq(30 min)}$  75 dB(A) at the perimeter of the Resort (NM4). HKITP will follow the Action and Limit (A/L) Levels as recommended in EIA which are summarised in **Table 2.7**.

Table 2.7	Action and Limit Levels for Fixed Plant Noise Monitoring
-----------	--

Parameter	Action Level	Limit Level
Fixed Plant Noise	When one documented complaint is received	L <sub>Aeq (30 min)</sub> 75 dB(A)
	from any one of the sensitive receivers	

### 2.3 Waste Management

The potential environmental impacts associated with the handling and disposal of waste arising from the resort operations have been assessed in the EIA. In accordance with the requirement stipulated in Condition 3.21 of the EP-01/059/2000/B (EP), an Operation Waste Management Plan (OWMP) shall be submitted to EPD for approval at least one month before the Project commences operation. The OWMP was prepared by the HKITP and submitted to EPD and obtained approval on 12 August 2005. Subsequently, the OWMP (Revision A) was submitted on 30 March 2012 for EPD's approval under Condition 1.10 of the EP, and was approved on 11 April 2012. The OWMP (Revision A) included waste avoidance measures, material recovery and recycling programme and waste management audit framework. The OWMP (Revision B) included an update of additional refuse collection points (RCPs) in new areas of the theme park and was approved by EPD on 26 April 2013. With the implementation of the OWMP (Revision B), the EIA has concluded that minimal environmental impacts are anticipated for the handling, storage, treatment and disposal of waste arising from the Resort operations.

### 2.3.1 Monitoring and Audit on the Implementation of Mitigation Measures

It is recommended that auditing of each waste stream should be carried out periodically to determine if wastes are being managed in accordance with the approved OWMP (Revision B). The objectives of the waste management monitoring and audit are:

- to ensure the wastes are handled, collected, stored and transferred and disposed of in compliance with the Waste Disposal Ordinance and the relevant regulations, and
- to ensure the waste management plan, in particular the environmental mitigation measures, is implemented properly and effectively.

The monitoring and audit covered the waste handling, recycling and disposal procedures within the Resort, as well as off-site sorting facility and the composting facility. Records identifying the waste arisings, the nature and composition of materials, the quantities of materials reduced, reused, recycled and otherwise recovered were kept for monitoring to check the effectiveness of waste reduction measures implemented. Summary of the waste monitoring and audit results for this reporting period is given in **Section 3.3**.

### 2.4 Terrestrial Ecology

The EIA summarised that during the operational phase there exists the potential for the White-bellied Sea Eagles to abandon their nesting site due to noise from the laser shows (which will not be undertaken on opening day program) and the fireworks shows. The EIA also stated that "human interference impact identified may be mitigated by the further prohibition of human access during

Project operation by secure fencing of the site". It was also recommended to extend the monitoring programme to monitor the reaction of these birds to the fireworks shows.

It was agreed between HKITP, CEDD and EPD that monitoring of White-bellied Sea Eagle would be conducted by CEDD and the monitoring results will be distributed to HKITP until completion of Government's works in the Penny's Bay Development Area. Construction works for Penny's Bay Reclamation Stage 2 were completed in February 2008. Monthly terrestrial ecological monitoring by CEDD was terminated after February 2008 with the approval from EPD. The need for the monitoring of White-bellied Sea Eagles by HKITP after completion of CEDD's works was agreed with EPD on 27 June 2008, and the monitoring of White-bellied Sea Eagles will be conducted for a 2-year period when the Theme Park Phase II fireworks displays are launched.

### 2.5 Marine Ecology

The EIA concluded that operational impacts to marine ecological resources may occur through disturbances to water quality due to changes in the hydrodynamic regime (note however that the water quality assessment in the EIA predicted "no adverse impacts"). It was also predicted in the EIA that there will be an increase in the number of vessels travelling between Victoria Harbour and Penny's Bay. The EIA concluded that these vessels will not be travelling at high speed and as the area is not identified as critical habitat to the Indo-Pacific Humpback Dolphin, unacceptable impacts are not predicted with the implementation of mitigation measures.

The EIA proposed a construction/operation dolphin/porpoise monitoring programme be established to evaluate whether the works had any effect on the mammals. It has been agreed between HKITP, CEDD and EPD that monitoring of dolphin/porpoise will be conducted by CEDD and the monitoring results will be distributed to HKITP until completion of Government's works in the Penny's Bay Development Area. Dredging activities for Penny's Bay Reclamation Stage 2 was completed in December 2005. Filling of sand and sorted public fill was also completed on 30 July 2007 and 13 June 2007 respectively. Monthly marine ecological monitoring by CEDD was terminated after December 2007 with the approval from EPD. The need for continued monitoring of marine mammals by HKITP after the completion of CEDD's works was agreed with EPD on 27 June 2008, and further monitoring of marine ecology (dolphin/porpoise) would be continued for one year starting from the 35<sup>th</sup> reporting period to the 46<sup>th</sup> reporting period (inclusive). HKITP has proposed, in consultation with AFCD, to terminate the monitoring of marine mammals after July 2009. The proposal was submitted on 6 August 2009 for EPD's approval. The Operational EM&A Plan (Revision F) was submitted on 27 October 2009 to EPD for approval, and was approved on 9 November 2009.

#### 3. MONITORING RESULTS

#### 3.1 **Air Quality**

No air quality monitoring was conducted during the reporting period. The trend of monitoring results is plotted in Appendix B.

#### **Fireworks Noise and Fixed Plant Noise** 3.2

In accordance with the sampling schedule for noise monitoring as presented in Table 2.5, one round of fireworks noise monitoring and fixed plant noise monitoring were conducted during this reporting period. The fireworks and fixed plant noise levels at the monitoring locations are given in Table 3.1 and Table 3.2 and graphically presented in Appendix C and Appendix D, respectively.

No exceedance of the Action or Limit Level of fireworks noise and fixed plant noise was recorded at the monitoring station.

Location	Date	Time Period, hrs	LAeq 5mins, dB(A) - ambient before	LAeq 5mins, dB(A) - ambient after	LAeq 5mins, dB(A) - average ambient	LAeq 5mins, dB(A) – Measured noise level	LAeq 5mins, Corrected noise levels
NM1 -	15 Jul	20:15:00-	51.9	51.7	51.8	51.2	_ (a)
Cherish Court,	2022	21:05:00					
Discovery Bay							
NM2_1 -	15 Jul	20:15:00-	51.6	47.9	50.1	48.3	_ (a)
Sea Crest Villa	2022	21:05:00					
Block D, Peng							
Chau							

(a) Noise level during fireworks displays (LAeg 5mins - measured noise level) is lower than averaged background noise level (LAeq 5mins - average ambient).

Table 5.2 Fixed Flath Noise Monitoring Results								
Location	Date	Time Period, hrs	Measured Noise Levels, dB(A)					
			L <sub>Aeq</sub>	Lmin	Lmax	L <sub>90</sub>	L <sub>10</sub>	
NM4 -	8 Aug 2022	15:15:00 – 15:45:00	67.5	58.0	76.9	64.0	70.3	
Central								
Maintenance								
Building								

#### Tahla 3.2 Fixed Plant Noise Monitoring Results

#### 3.3 Waste Monitoring

HKITP has followed the approved Operational Waste Management Plan (OWMP) (Revision B) on procedures for handling of municipal solid waste, chemical waste, grease trap waste, food waste, green waste and fireworks waste.

Reference has been made to the waste flow tables prepared by waste collectors and the quantities of different wastes collected, disposed of or recycled are summarised in Table 3.3.

Apart from the above quantities of waste recycled, HKITP has implemented various waste minimisation measures from the start of operation, which prevented waste generation at source. These contributed to the overall amount of waste "diverted" from landfill disposal. These measures include use of reusable utensils, tableware & trays instead of disposables in some of the fast-food outlets; use of fast-action hand dryers in lieu of paper towels in most public wash room facilities; use

www.erm.com Version: 1 Project No.: 0610286 Client: Hong Kong International Theme Parks Ltd. 18 August 2022 P:\Projects\0610286 Disney Operation EM&A 2021-2023.CH\05 EP Submissions\Monthly EM&A Report\203rd Month - Aug 2022\203rd monthly report\_v1.docx

of reusable delivery cages, totes and wagons as opposed to wooden pallets and paper cardboard box for distribution of merchandise and food materials from the central distribution center to various outlets within the Theme Park; use of rechargeable batteries rather than disposable ones wherever possible; and recycle used rechargeable batteries; etc.

	Quantity, tonnes / kg								
Month / Year	Municipal Solid			green waste for recycling <sup>(c)</sup>	Wastes Avoided <sup>(d)</sup>	Chemical Waste <sup>(e)</sup>			
	Waste <sup>(a)</sup>		Food Waste	Green Waste	_	Solid	Liquid		
11 Jul 2022 – 7 Aug 2022	253.2 tonnes	48.34 tonnes	42.34 tonnes	42.231 tonnes	7.182 tonnes	0 kg	2000 L		

#### Table 3.3 Quantities of Different Waste

Notes:

(a) Waste disposal reports dated between 11 July 2022 and 7 August 2022 were provided by HKITP's waste management vendor on weekly basis.

(b) Recyclable materials (paper, cardboard, plastics, metals, used kitchen oil, toner cartridges, electronic wastes and glass beverage bottles) were collected by third party recyclers. Additionally, no hotel amenities (shower gel, shampoo) were donated during the reporting period.

(c) 40.749 tonnes of food waste was collected by recycler between 11 July 2022 and 7 August 2022, and 1591kg of surplus food was donated during the reporting period. 42,231 kg of green waste was collected for recycling during the reporting period.

(d) The quantity of wastes avoided in this reporting period is estimated based on a few selected representative measures being implemented which include: the use of reusable containers instead of disposables in the fast food outlets; minimisation of packaging provided for the merchandise items; and the provision of electric hand dryers instead of paper towels in washrooms in the theme park.

(e) A registered chemical waste collector has been engaged for the collection of chemical wastes for disposal or recycling at licensed facilities.

#### 3.4 Terrestrial Ecology

The need for the monitoring of White-bellied Sea Eagles by HKITP after completion of CEDD's works was agreed with EPD on 27 June 2008, and the monitoring of White-bellied Sea Eagles will be conducted for a 2-year period when the Theme Park Phase II fireworks displays are launched.

#### 3.5 Marine Ecology

The need for continued monitoring of marine mammals by HKITP after the completion of CEDD's works was agreed with EPD on 27 June 2008, and the monitoring of dolphin/porpoise would be continued twice per month for one year starting from the 35<sup>th</sup> reporting period to the 46<sup>th</sup> reporting period (inclusive) following the monitoring methodology adopted by CEDD. HKITP has proposed, in consultation with AFCD, to terminate the monitoring of marine mammals after July 2009. The proposal was submitted on 6 August 2009 for EPD's approval. The Operational EM&A Plan (Revision F) was submitted on 27 October 2009 to EPD for approval, and was approved on 9 November 2009.

#### 4. ENVIRONMENTAL SITE INSPECTION

Based on the Operational EM&A Plan (Revision H), site inspection is to be carried out by the ET once per reporting period. A joint environmental site inspection was, therefore, carried out by the representatives of the HKITP and ET on 8 August 2022.

The major activities undertaken in the Theme Park are the operation of theme park attractions, rides, fireworks displays, ancillary restaurants, retail shops and servicing facilities. Office work and regular maintenance of machinery within the Theme Park is also undertaken in the Back-of-House Area.

The environmental performance for the different environmental issues (including air, water, noise, ecology and waste/chemical waste management) complied with environmental requirements and all necessary mitigation measures were properly implemented. The HKITP has implemented environmental mitigation measures and requirements as stated in the EIA Report, the Environmental Permit and Operational EM&A Plan (Revision H). The implementation status of recommended mitigation measures under the EP during this reporting period is summarised in *Appendix E*.

Royal Banquet Hall, Explorer's Club and their associated RCPs were audited and no environmental concern was identified during the site inspection in the reporting period.

No non-compliance in relation to the EIA recommendations was identified during the site inspection in this reporting period and therefore no further actions are required. The ET will keep track of the EM&A programme to check compliance with environmental requirements and the proper implementation of all necessary mitigation measures.

#### 4.1 Future Key Issues

Entertainment facilities and associated services within the Hong Kong Disneyland Resort to be provided in the coming monitoring period will be the same as that provided in this reporting period. No potential environmental impacts are anticipated in the coming monitoring period.

#### 5. ENVIRONMENTAL NON-CONFORMANCE

#### 5.1 Summary of Monitoring Exceedance

No monitoring exceedance was recorded in this reporting period.

#### 5.2 Summary of Environmental Complaint

No environmental complaint was received in this reporting period.

#### 5.3 Summary of Environmental Summons and Successful Prosecution

No summons was received in this reporting period.

#### 6. CONCLUSIONS

This Environmental Monitoring and Audit (EM&A) Report presents the EM&A work undertaken during the period from 12 July 2022 to 11 August 2022 in accordance with Operational EM&A Plan (Revision H) and the requirement under Environmental Permit EP-01/059/2000/C.

Monitoring of fireworks noise and fixed plant noise was carried out at designated monitoring locations during this reporting period and there were no monitoring exceedances recorded in this reporting period.

Waste management procedures recommended in the approved Operational Waste Management Plan (OWMP) (Revision B) were implemented.

The environmental performance for the different environmental issues (including air, water, noise, ecology and waste/chemical waste management) complied with environmental requirements and all necessary mitigation measures were properly implemented. No non-compliance in relation to the EIA recommendations was identified during the site inspection in this reporting period. No complaint or summons was received during this reporting period.

# APPENDIX A CALIBRATION CERTIFICATES FOR HVS AND SOUND LEVEL METERS



ALS Technichem (HK) Pty Ltd 11/F, Chung Shun Knitting Centre 1-3 Wing Yip Street, Kwai Chung N.T., Hong Kong T: +852 2610 1044 | F: +852 2610 2021

### **REPORT OF EQUIPMENT PERFORMANCE CHECK/CALIBRATION**

CONTACT:	MR CHRIS HOI	WORK ORDER:	HK2226611		
CLIENT:	ERM HONG KONG	SUB-BATCH:	1		
ADDRESS:	2509, 25/F, ONE HARBOURFRONT,	LABORATORY:	HONG KONG		
	18 TAK FUNG STREET,	DATE RECEIVED:	11-Jul-2022		
	HUNGHOM, KOWLOON,	DATE OF ISSUE:	15-Jul-2022		
	HONG KONG				
PROJECT: QUARTERLY RSP MONITORING FOR DISNEY FIREWORK (2021 - 2023)					

#### SPECIFIC COMMENTS

It is certified that the item under calibration/checking has been calibrated/checked by corresponding calibrated equipment in the laboratory.

Maximum Tolerance and calibration frequency stated in the report, unless otherwise stated, the internal aceptance criteria of ALS will be followed.

Equipment Type:	High Volume Sampler
Service Nature:	Performance Check
Scope of Test:	Flow Rate
Brand Name:	TISCH
Model No.:	
Serial No.:	
Equipment No.:	HK649
Date of Calibration:	08 July, 2022

#### **GENERAL COMMENTS**

This report superseded any previous report(s) with same work order number.

Mr Chan Siu Ming, Vied Manager - Inorganics

This report may not be reproduced except with prior written approval from ALS Technichem (HK) Pty Ltd.

Page 1 of 2

### ALS Technichem (HK) Pty Ltd.



### Calibration Report for High Volume Sampler (RSP Sampler)

Report No. Location : HK2226611 : DISCOVERY BAY Equipment No.:HK649Calibration date:08-Jul-2022Calibration Due date:08-Oct-2022

#### CALIBRATION OF CONTINUOUS FLOW RECORDER

Ambient Condition								
Ambient			Seasonal		15/07/2022		022	
Temperature, Ta	304.0	К	Temperature, Ts			301.9	К	
Pressure,Pa	1002.0	hPa	Pressure,Ps		1	008.3	hPa	
	Orifice Trans	fer Standars	Informatio	on				
Equipment No. TE-5025A (#1612) Slope		Slope,m <sub>c</sub>	1.25135	Intercept, b	D <sub>c</sub>	-0.0057	4	
Last Calibration Date	27-December-2021		Q <sub>a</sub> = [ √(	∆H.Ta/Pa)-k	o <sub>c</sub> ]/m <sub>c</sub>			
Next Calibration Date	27-December-2022							

Calibration of RSP								
Calibration	Manometer Reading		$Q_{std}$	Continuous	W[(Ta+30/Pa] <sup>1/2</sup>			
Point	H(inches of water)		(m <sup>3</sup> /min)	Flow Recorder,				
	(up)	(down)	( ΔH )	X-axis	W (CFM)	Y-axis		
1	5.5	5.4	10.9	1.4578	52	30.0222		
2	4.6	4.5	9.1	1.3324	46	26.5581		
3	3.6	3.6	7.2	1.1857	42	24.2487		
4	2.2	2.1	4.3	0.9174	32	18.4752		
5	1.4	1.3	2.7	0.7279	24	13.8564		

#### By Linear Regression of Y Vs X

.

Correlation coefficient, R =	0.9982
Slope,m =	21.5465
Intercept, b =	-1.5912
Calibration result :	

\*If the correlation coefficient, R is < 0.9900. Checking and recalibration are requried.

: Sam Wong	Checked by	:	Iris Lin
: Sam Wong	Signature	:	Iris Lin
: 08-Jul-2022	Date	:	08-Jul-2022
		: Sam Wong Signature	: Sam Wong Signature :

Page 2 of 2



Certificate No.	206453		Page	1 of 4 Pages
Customer :	Environmental Resources Manag	jement		
Address :	2509, 25/F, One Harbourfront, 18	B Tak Fung Street, I	Hung Hom, Kowld	oon, Hong Kong
Order No. :	Q22535		Date of receipt	: 22-Jul-22
Item Tested				
Description :	Sound Level Meter			
Manufacturer :	RION		I.D.	:
Model :	NL-52		Serial No.	: 01298719
Test Condition	ons			
Date of Test :	1-Aug-22		Supply Voltage	:
Ambient Tempe	erature : $(23 \pm 3)^{\circ}C$		Relative Humid	l <b>ity:</b> (50 ± 25) %
Test Specific	ations			
Calibration chec	k.			
The UUT has ar	n indication that it conforms to IEC	61672-1:2013/200	2 Class 1	
Ref. Document/	Procedure: Z01, IEC 61672-1:201	3, IEC 61260-1:201	14.	
Test Results				
	within the IEC 61672 Class 1, ma shown in the attached page(s).	nufacturer's specifi	cation or Tolerand	ce.
Main Test equip	ment used:			
Equipment No.		Cert. No.		Traceable to
S240	Sound Level Calibrator	203900		NIM-PRC & SCL-HKSAR
S017	Multi-Function Generator	C211339		SCL-HKSAR
will not include allow overloading, mis-ha	this Calibration Certificate only relate to the vance for the equipment long term drift, vance ndling, or the capability of any other labor age resulting from the use of the equipme	ariations with environme atory to repeat the mea	ental changes, vibratio	on and shock during transportation,
	used for calibration are traceable to Intern ly to the above Unit-Under-Test only	national System of Units	s (SI), or by reference	to a natural constant.
Calibrated by	Elva Chong	Арр	proved by :	Kin Wong
This Certificate is issued b	U	Date	: 1-Aug-22	
Hong Kong Calibration Lto	l.			
Unit 8B, 24/F., Well Fung Tel: 2425 8801 Fax: 242	Industrial Centre, No. 58-76, Ta Chuen Ping Street,Kwa 5 8646	ai Unung, NT,Hong Kong.		



#### Certificate No. 206453

Page 2 of 4 Pages

All tests were performed on UUT's 20-130 dB range, unless specified otherwise.

Results :

#### Acoustical signal test

#### 1. Indication at the Calibration Check Frequency (1kHz)

UUT S	Setting	Applied Value (dB)	UUT Reading (dB)
Weight.	Response		After Adjust.*
A	F	94.0	93.9
	S		93.9
С	F		93.9
Z			93.9

\*Adjustment using the customer's sound calibrator was performed immediately before test.

Tolerance :  $\pm 1.0 \text{ dB}$ Uncertainty :  $\pm 0.1 \text{ dB}$ 

2. Self-generated noise (Microphone Installed, most sensitive range): 16.2 dBA (Mfr's Spec.  $\leq$  17 dBA)

#### Electrical signal tests

#### **3.** Frequency weightings ( A ,F )

Freq	uency	Attenuation (dB)	IEC 61672-1 Class 1 Spec.
31.5	Hz	-39.6	- 39.4 dB, ± 1.5 dB
63	Hz	-26.1	$-26.2 \text{ dB}, \pm 1.0 \text{ dB}$
125	Hz	-16.1	- 16.1 dB, ± 1.0 dB
250	Hz	-8.6	- 8.6 dB, ± 1.0 dB
500	Hz	-3.1	- 3.2 dB, ± 1.0 dB
1	kHz	0.0 (Ref)	$0 \text{ dB}, \pm 0.7 \text{ dB}$
2	kHz	+1.1	$+$ 1.2 dB, $\pm$ 1.0 dB
4	kHz	+0.7	$+$ 1.0 dB, $\pm$ 1.0 dB
8	kHz	-1.1	- 1.1 dB, + 1.5 dB ~ -2.5 dB
16	kHz	-8.5	- $6.6 \text{ dB}, + 2.5 \text{ dB} \sim -16.0 \text{ dB}$

Uncertainty :  $\pm 0.1 \text{ dB}$ 



#### Certificate No. 206453

Page 3 of 4 Pages

#### 4. Frequency & Time weightings

#### 4.1 Frequency Weighting (1kHz)

UUT S	Setting			
Time Weight.	Freq. Weight.	Anticipated Value	UUT	IEC 61672-1
		(dB)	Reading (dB)	Class 1 Spec.
F	А	94.0	94.0 (Ref.)	
	С		94.0	± 0.2 dB
	Z		94.0	

Uncertainty :  $\pm 0.1 \text{ dB}$ 

#### 4.2 Time Weighting (1kHz)

UUTS	Setting			
Time Weight.	Freq. Weight.	Anticipated Value	UUT	IEC 61672-1
0	1 0	(dB)	Reading (dB)	Class 1 Spec.
F	А	94.0	94.0 (Ref.)	
S			94.0	± 0.1 dB
eq			94.0	

Uncertainty :  $\pm 0.1 \text{ dB}$ 

#### 5. Level Linearity on the Reference Level Range (8 kHz, A, F)

of Berei Billeurity on the re-		, , ,
Anticipated	UUT Reading	IEC 61672-1
Value (dB)	(dB)	Class 1 Spec.
124.0	124.0	$\pm 0.8 \text{ dB}$
114.0	114.0	
104.0	104.0	
94.0	94.0 (Ref.)	
84.0	84.0	
74.0	74.0	
64.0	64.0	
54.0	54.0	
44.0	44.1	

Uncertainty :  $\pm 0.1 \text{ dB}$ 

# **6.** Level Linearity including the level range control (1 kHz, A, F) N.A. (UUT is single range)



#### Certificate No. 206453

Page 4 of 4 Pages

#### 7. Filter Characteristics

7.1 1/1 -Octave Filter

Frequency	Attenuation (dB)	Tolerance (dB) (Ref.: IEC 61260-1 Class 1 Spec.)
125 Hz	-76.8	<- 60
250 Hz	-70.7	< - 40.5
500 Hz	-43.0	< - 16.6
707 Hz	-4.6	+ 0.4 ~ - 5.3
1 kHz (Ref)		
1.414 kHz	-2.5	+ 0.4 ~ - 5.3
2 kHz	-39.8	< - 16.6
4 kHz	-85.9	< - 40.5
8 kHz	-86.3	< - 60

Uncertainty :  $\pm 0.25 \text{ dB}$ 

#### 7.2 1/3 – Octave Filter

Frequency	Attenuation (dB)	Tolerance (dB) (Ref.: IEC 61260-1 Class 1 Spec.)
326 Hz	-70.9	< - 60
530 Hz	-50.1	<- 40.5
772 Hz	-23.3	< - 16.6
891 Hz	-3.9	+ 0.4 ~ - 5.3
1 kHz (Ref)		
1.122 kHz	-3.5	+ 0.4 ~ - 5.3
1.296 kHz	-22.1	< - 16.6
1.887 kHz	-46.6	< - 40.5
3.070 kHz	-92.5	< - 60

Uncertainty :  $\pm 0.25 \text{ dB}$ 

Remarks : 1. UUT : Unit-Under-Test

- 2. The uncertainty claimed is for a confidence probability of not less than 95%.
- 3. Atmospheric Pressure: 1 016 hPa.
- 4. Microphone model: UC-59, S/N: 16557.
- 5. Preamplifier model: NH-25, S/N: 98983.

----- END ------



Certificate No.	206454		Page	1 of 2 Pages
Customer :	Environmental Resources Manag	gement		
Address :	2509, 25/F, One Harbourfront, 18	8 Tak Fung Street,	Hung Hom, Kowl	oon, Hong Kong
Order No. :	Q22535		Date of receipt	: 22-Jul-22
Item Tested				
Description :	Sound Calibrator			
Manufacturer :	RION		I.D.	:
Model :	NC-75		Serial No.	: 34302322
Test Condit	ions			
Date of Test :	1-Aug-22		Supply Voltage	9 :
Ambient Temp	<b>berature :</b> $(23 \pm 3)^{\circ}C$		Relative Humic	dity: (50 ± 25) %
Test Specifi	cations			
Calibration che	ck.			
The UUT has a	n indication that it conforms to IEC	C 60942:2017 Clas	s 1.	
Ref. Document	/Procedure : F21, Z02, IEC 60942	2:2017.		
Test Result	S			
All results were	within the IEC 60942 Class 1 spe	ecification.		
The results are	shown in the attached page(s).			
Main Test equi	pment used:			
Equipment No.	Description	<u>Cert. No.</u>		Traceable to
S014	Spectrum Analyzer	206538		NIM-PRC & SCL-HKSAR
S240	Sound Level Calibrator	203900		NIM-PRC & SCL-HKSAR
S041	Universal Counter	201782		SCL-HKSAR
S206	Sound Level Meter	203311		SCL-HKSAR
will not include allo overloading, mis-h	n this Calibration Certificate only relate to owance for the equipment long term drift, andling, or the capability of any other labo nage resulting from the use of the equipm	variations with environm pratory to repeat the me	iental changes, vibrat	ion and shock during transportation,
	nt used for calibration are traceable to Inte oply to the above Unit-Under-Test only	ernational System of Uni	its (SI), or by referenc	te to a natural constant.
	RA			Khai
Calibrated by		Ар	proved by :	Kin Wong
	Elva Chong	Dat	e: 1-Aug-22	
This Certificate is issued Hong Kong Calibration I	_td.		C. 1-/\u2-22	
Unit 8B, 24/F., Well Fun Tel: 2425 8801 Fax: 24	g Industrial Centre, No. 58-76, Ta Chuen Ping Street,K 125 8646	wai Chung, NT,Hong Kong.		
		not be reproduced except in ful	L	E

The copyright of this certificate is owned by Hong Kong Calibration Ltd.. It may not be reproduced except in full.



#### Certificate No. 206454

Page 2 of 2 Pages

Results :

#### 1. Generated Sound Pressure Level

UUT Nominal Value (dB)	Measured Value (dB)	IEC 60942 Class 1 Spec.
94.0	94.2	± 0.25 dB

Uncertainty :  $\pm 0.2 \text{ dB}$ 

 Short-term Level Fluctuation : 0.0 dB IEC 60942 Class 1 Spec. : ± 0.07 dB Uncertainty : ± 0.05 dB

#### 3. Frequency

UUT Nominal Value (kHz)	Measured Value (kHz)	IEC 60942 Class 1 Spec.
1	1.000	$\pm$ 0.7 %

Uncertainty :  $\pm$  3.6 x 10 <sup>-6</sup>

4. Total Distortion + Noise : < 0.2 % IEC 60942 Class 1 Spec. : < 2.5 % Uncertainty : ± 2.3 % of reading

#### Remark : 1. UUT : Unit-Under-Test

- 2. The uncertainty claimed is for a confidence probability of not less than 95%.
- 3. Atmospheric Pressure : 1 016 hPa.

----- END ------



Sun Creation Engineering Limited

**Calibration & Testing Laboratory** 

## Certificate of Calibration 校正證書

Certificate No.: C214064 證書編號

	TEM TESTED / 送檢項		X001.10(0)	Dessint / 小ケ/牛口田, 28 Kons 200
	A A A A A A A A A A A A A A A A A A A	<b>1日</b> (JOD NO./ 序与 編號:	IC21-1260) Date of	Receipt / 收件日期: 28 June 202
D	Description / 儀器名稱	: Sound Level Meter		
	fanufacturer / 製造商	: Rion		
N	fodel No. / 型號	: NL-52		
S	erial No. / 編號	: 00643040		
S	upplied By / 委託者	: Envirotech Services Co	).	1
		Room 113, 1/F, My Lo	ft, 9 Hoi Wing Road, Tuen Mi	ın,
		New Territories, Hong	Kong	
Т	EST CONDITIONS / 3	則試條件		
		(23 ± 2)°C	Relative Hur	nidity / 相對濕度 : (50 ± 25)%
	ine Voltage / 電壓 :			
т	EST SPECIFICATION			
	EST SPECIFICATION	13/ 测武况堲		
C	Calibration check			
		/**	2	
D	DATE OF TEST / 測試E	日期 : 13 July 2021		
Т	'EST RESULTS / 測試約	結果		
т	be regults apply to the pe			
-	ne results apply to the pa	articular unit-under-test only	•	
Т	he results do not exceed	articular unit-under-test only manufacturer's specification		
Т		manufacturer's specification		
T T	The results do not exceed The results are detailed in	manufacturer's specification the subsequent page(s).	ı. >	
Т Т Т -	The results do not exceed The results are detailed in The test equipment used for The Government of The	manufacturer's specification the subsequent page(s). For calibration are traceable t Hong Kong Special Admin	ı. >	Calibration Laboratory
T T T - -	The results do not exceed The results are detailed in The test equipment used for The Government of The Agilent Technologies / J	manufacturer's specification the subsequent page(s). For calibration are traceable t e Hong Kong Special Admin Keysight Technologies	n. 10 National Standards via :	Calibration Laboratory
T T T - -	The results do not exceed The results are detailed in The test equipment used for The Government of The	manufacturer's specification the subsequent page(s). For calibration are traceable t e Hong Kong Special Admin Keysight Technologies	n. 10 National Standards via :	Calibration Laboratory
T T T - -	The results do not exceed The results are detailed in The test equipment used for The Government of The Agilent Technologies / J	manufacturer's specification the subsequent page(s). For calibration are traceable t e Hong Kong Special Admin Keysight Technologies	n. 10 National Standards via :	Calibration Laboratory
T T T - -	The results do not exceed The results are detailed in The test equipment used for The Government of The Agilent Technologies / J	manufacturer's specification the subsequent page(s). For calibration are traceable t e Hong Kong Special Admin Keysight Technologies	n. 10 National Standards via :	Calibration Laboratory
T T - -	he results do not exceed the results are detailed in the test equipment used for The Government of The Agilent Technologies / I Fluke Everett Service C	manufacturer's specification the subsequent page(s). For calibration are traceable t e Hong Kong Special Admin Keysight Technologies center, USA	n. 10 National Standards via :	Calibration Laboratory
T T - - T	he results do not exceed the results are detailed in the test equipment used for The Government of The Agilent Technologies / I Fluke Everett Service C	manufacturer's specification the subsequent page(s). For calibration are traceable to the Hong Kong Special Admin Keysight Technologies Center, USA	n. 10 National Standards via :	Calibration Laboratory
T T - - T	he results do not exceed the results are detailed in the test equipment used for The Government of The Agilent Technologies / I Fluke Everett Service C	manufacturer's specification the subsequent page(s). For calibration are traceable to the Hong Kong Special Admin Keysight Technologies Center, USA	n. 10 National Standards via :	Calibration Laboratory
T T - - T	he results do not exceed the results are detailed in the test equipment used for The Government of The Agilent Technologies / I Fluke Everett Service C	manufacturer's specification the subsequent page(s). For calibration are traceable to the Hong Kong Special Admin Keysight Technologies Center, USA	n. 10 National Standards via :	Calibration Laboratory
T T - - T 》	he results do not exceed he results are detailed in he test equipment used for The Government of The Agilent Technologies / I Fluke Everett Service C	manufacturer's specification the subsequent page(s). For calibration are traceable to the Hong Kong Special Admin Keysight Technologies Center, USA	n. ro National Standards via : .istrative Region Standard & C	· · · · · · · · · · · · · · · · · · ·
T T T T T T 了 】 T 了 】 了	he results do not exceed he results are detailed in he test equipment used for The Government of The Agilent Technologies / I Fluke Everett Service C ested By : 即武	manufacturer's specification the subsequent page(s). For calibration are traceable to the Hong Kong Special Admin Keysight Technologies Center, USA	n. no National Standards via : .istrative Region Standard & C 	Calibration Laboratory
T T T T T T 了 】 T 了 】 了	he results do not exceed he results are detailed in he test equipment used for The Government of The Agilent Technologies / I Fluke Everett Service C	manufacturer's specification the subsequent page(s). For calibration are traceable to the Hong Kong Special Admin Keysight Technologies Center, USA K P Cheuk Project Engineer K C Lee	n. ro National Standards via : .istrative Region Standard & C	· · · · · · · · · · · · · · · · · · ·
T T T T T T 了 】 C	he results do not exceed he results are detailed in he test equipment used for The Government of The Agilent Technologies / I Fluke Everett Service C ested By : 即武	manufacturer's specification the subsequent page(s). For calibration are traceable to the Hong Kong Special Admin Keysight Technologies Fenter, USA <u>Chenk</u> K P Cheuk Project Engineer	n. no National Standards via : .istrative Region Standard & C 	· · · · · · · · · · · · · · · · · · ·



Sun Creation Engineering Limited

**Calibration & Testing Laboratory** 

### Certificate of Calibration 校正證書

Certificate No.: C214064 證書編號

- 1. The unit-under-test (UUT) was allowed to stabilize in the laboratory for over 12 hours, and switched on to warm up for over 10 minutes before the commencement of the test.
  - 2. Self-calibration was performed before the test.
  - 3. The results presented are the mean of 3 measurements at each calibration point.
  - 4. Test equipment :

Equipment ID	Description	Certificate No.
CL280	40 MHz Arbitrary Waveform Generator	C210084
CL281	Multifunction Acoustic Calibrator	AV210017

- 5. Test procedure : MA101N.
- 6. Results :
- 6.1 Sound Pressure Level
- 6.1.1 Reference Sound Pressure Level

	UUT	Setting		Applie	d Value	UUT	IEC 61672
Range (dB)	Function	Frequency Weighting	Time Weighting	Level (dB)	Freq. (kHz)	Reading Class 1 Spec (dB) (dB)	
30 - 130	L <sub>A</sub>	A	Fast	94.00	1	94.6	± 1.1

6.1.2 Linearity

UUT Setting			Applied Value		UUT	
Range (dB)	Function	Frequency Weighting	Time Weighting	Level (dB)	Freq. (kHz)	Reading (dB)
30 - 130	L <sub>A</sub>	A	Fast	94.00	1	94.6 (Ref.)
				104.00		104.6
v				114.00		114.6

IEC 61672 Class 1 Spec. :  $\pm$  0.6 dB per 10 dB step and  $\pm$  1.1 dB for overall different.

6.2 Time Weighting

UUT Setting			Applied Value		UUT	IEC 61672	
Range (dB)	Function	Frequency Weighting	Time Weighting	Level (dB)	Freq. (kHz)	Reading (dB)	Class 1 Spec. (dB)
30 - 130	$L_A$	A	Fast	94.00	1	94.6	Ref.
			Slow			94.6	± 0.3

Website/網址: www.suncreation.com

The test equipment used for calibration is traceable to the National Standards as specified in this certificate. This certificate shall not be reproduced except in full, without the prior written approval of this laboratory.

本證書所載校正用之測試器材均可溯源至國際標準。局部複印本證書需先獲本實驗所書面批准。

Sun Creation Engineering Limited – Calibration & Testing Laboratory c/o 4/F, 1 Hing On Lane, Tuen Mun, New Territories, Hong Kong 輝創工程有限公司 - 校正及檢測實驗所 c/o 香港新界屯門興安里一號四樓 Tel/電話: (852) 2927 2606 Fax/傳真: (852) 2744 8986 E-mail/電郵: callab@suncreation.com



Sun Creation Engineering Limited

**Calibration & Testing Laboratory** 

## Certificate of Calibration 校正證書

Certificate No.: C214064 證書編號

#### 6.3 Frequency Weighting

#### 6.3.1 A-Weighting

UUT Setting			Applied Value		UUT	IEC 61672	
Range (dB)	Function	Frequency Weighting	Time Weighting	Level (dB)	Freq.	Reading (dB)	Class 1 Spec. (dB)
30 - 130	L <sub>A</sub>	A	Fast	94.00	63 Hz	68.3	$-26.2 \pm 1.5$
					125 Hz	78.3	$-16.1 \pm 1.5$
		`			250 Hz	85.9	$-8.6 \pm 1.4$
					500 Hz	91.3	$-3.2 \pm 1.4$
					1 kHz	94.6	Ref.
			-		2 kHz	95.8	$+1.2 \pm 1.6$
					4 kHz	95.6	$+1.0 \pm 1.6$
					8 kHz	93.6	-1.1 (+2.1 ; -3.1)
					16 kHz	86.6	-6.6 (+3.5 ; -17.0)

#### 6.3.2

### C-Weighting

¢

	UUT	Setting		Applie	ed Value	UUT	IEC 61672	1
Range (dB)	Function	Frequency Weighting	Time Weighting	Level (dB)	Freq.	Reading (dB)	Class 1 Spec. (dB)	
30 - 130	L <sub>C</sub>	C	Fast	94.00	63 Hz	93.7	$-0.8 \pm 1.5$	1
					125 Hz	94.4	$-0.2 \pm 1.5$	1
			2 1 2 1 2 2		250 Hz	94.6	$0.0 \pm 1.4$	•
					500 Hz	94.6	$0.0 \pm 1.4$	
					1 kHz	94.6	Ref.	
					2 kHz	94.4	$-0.2 \pm 1.6$	
					4 kHz	93.8	$-0.8 \pm 1.6$	
					8 kHz	91.7	-3.0 (+2.1 ; -3.1)	
					16 kHz	84.7	-8.5 (+3.5 ; -17.0)	

The test equipment used for calibration is traceable to the National Standards as specified in this certificate. This certificate shall not be reproduced except in full, without the prior written approval of this laboratory.

本證書所載校正用之測試器材均可溯源至國際標準。局部複印本證書需先獲本實驗所書面批准。



Sun Creation Engineering Limited

**Calibration & Testing Laboratory** 

### Certificate of Calibration 校正證書

Certificate No. : C214064 證書編號

Remarks : - UUT Microphone Model No. : UC-59 & S/N : 16652

- Mfr's Spec. : IEC 61672 Class 1

- Uncertainties of Applied Value :	94 dB : 63 Hz - 125 Hz	: ± 0.35 dB
	250 Hz - 500 Hz	: ± 0.30 dB
	1 kHz	$\pm 0.20 \text{ dB}$
	2 kHz - 4 kHz	: ± 0.35 dB
<b>`</b>	8 kHz	: ± 0.45 dB
	16 kHz	$\pm 0.70 \text{ dB}$
	104 dB : 1 kHz	$= \pm 0.10 \text{ dB} (\text{Ref. 94 dB})$
	114 dB : 1 kHz	: ± 0.10 dB (Ref. 94 dB)

- The uncertainties are for a confidence probability of not less than 95 %.

#### Note :

Only the original copy or the laboratory's certified true copy is valid.

The values given in this Certificate only relate to the values measured at the time of the test and any uncertainties quoted will not include allowance for the equipment long term drift, variations with environment changes, vibration and shock during transportation, overloading, mis-handling, or the capability of any other laboratory to repeat the measurement. Sun Creation Engineering Limited shall not be liable for any loss or damage resulting from the use of the equipment.

The test equipment used for calibration is traceable to the National Standards as specified in this certificate. This certificate shall not be reproduced except in full, without the prior written approval of this laboratory.



Sun Creation Engineering Limited

Calibration & Testing Laboratory

## Certificate of Calibration 校正證書

Certificate No.: C220969 證書編號

ITEM TESTED / 送檢J	頁目	(Job No. / 序引編號: IC22-0235)	Date of Receipt / 收件日期: 9 February 2022
Description / 儀器名稱	:	Precision Acoustic Calibrator	
Manufacturer / 製造商	:	LARSON DAVIS	
Model No. / 型號	:	CAL200	
Serial No. / 編號	:	11334	
Supplied By / 委託者	:	Envirotech Services Co.	
		Room 113, 1/F, My Loft, 9 Hoi Wing Roa	ad, Tuen Mun,
		New Territories, Hong Kong	
	N141. 1	A Refer for	

#### TEST CONDITIONS / 測試條件

Temperature / 溫度 : (23 ± 2)°C Line Voltage / 電壓 : --- Relative Humidity / 相對濕度 : (50±25)%

#### TEST SPECIFICATIONS / 測試規範

Calibration check

DATE OF TEST / 測試日期 : 19 February 2022

#### TEST RESULTS / 測試結果

The results apply to the particular unit-under-test only. The results do not exceed manufacturer's specification & user's specified acceptance criteria. The results are detailed in the subsequent page(s).

The test equipment used for calibration are traceable to National Standards via :

- The Government of The Hong Kong Special Administrative Region Standard & Calibration Laboratory

- Agilent Technologies / Keysight Technologies
- Fluke Everett Service Center, USA

Tested By 測試	:H T Wong Assistant Engineer			
Certified By 核證	K Q Lee Engineer	Date of Issue 簽發日期	:	22 February 2022

The test equipment used for calibration is traceable to the National Standards as specified in this certificate. This certificate shall not be reproduced except in full, without the prior written approval of this laboratory.

本證書所載校正用之測試器材均可溯源至國際標準。局部複印本證書需先獲本實驗所書面批准。



Sun Creation Engineering Limited

Calibration & Testing Laboratory

## Certificate of Calibration 校正證書

Certificate No. : C220969 證書編號

- The unit-under-test (UUT) was allowed to stabilize in the laboratory for over 12 hours before the commencement 1. of the test.
- The results presented are the mean of 3 measurements at each calibration point. 2.
- Test equipment : 3.

<u>Equipment ID</u>	<u>Description</u>	<u>Certificate No.</u>
CL130	Universal Counter	C213954
CL281	Multifunction Acoustic Calibrator	AV210017
TST150A	Measuring Amplifier	C201309

- Test procedure : MA100N. 4.
- 5. Results :
- 5.1 Sound Level Accuracy

UUT Nominal Value	Measured Value (dB)	User's Spec. (dB)	Uncertainty of Measured Value (dB)
94 dB, 1 kHz	93.6	± 0.5	± 0.2
114 dB, 1 kHz	113.7		

Frequency Accuracy 5.2

UUT Nominal Value M	easured Value	Mfr's	Uncertainty of Measured Value
(kHz)	(kHz)	Spec.	(Hz)
<u>(KHZ)</u>	1.000	$1 \text{ kHz} \pm 1 \%$	+ 1

- Remarks : The user's specified acceptance criteria (user's spec.) is a customer pre-defined operating tolerance of the UUT, suitable for one's own intended use.
  - The uncertainties are for a confidence probability of not less than 95 %.

Note :

Only the original copy or the laboratory's certified true copy is valid.

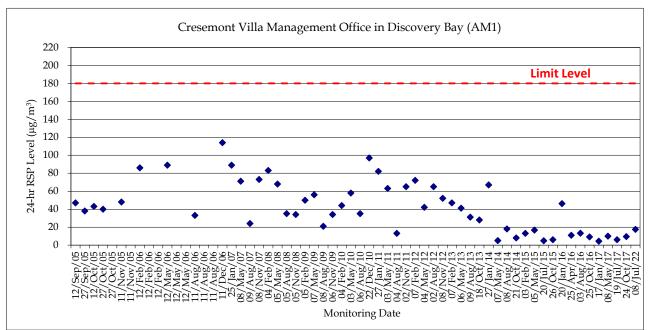
The values given in this Certificate only relate to the values measured at the time of the test and any uncertainties quoted will not include allowance for the equipment long term drift, variations with environment changes, vibration and shock during transportation, overloading, mis-handling, or the capability of any other laboratory to repeat the measurement. Sun Creation Engineering Limited shall not be liable for any loss or damage resulting from the use of the equipment.

The test equipment used for calibration is traceable to the National Standards as specified in this certificate. This certificate shall not be reproduced except in full, without the prior written approval of this laboratory.

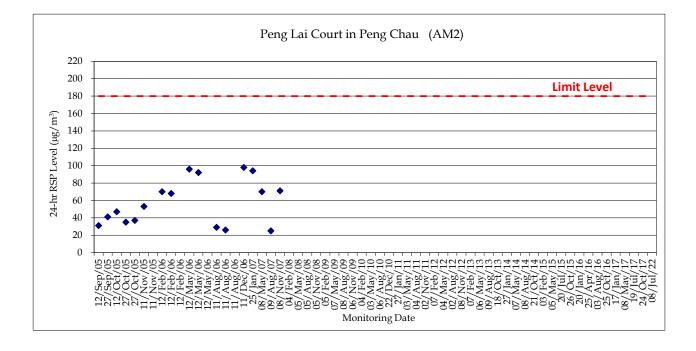
本證書所載校正用之測試器材均可溯源至國際標準。局部複印本證書需先獲本實驗所書面批准。

#### APPENDIX B GRAPHICAL PRESENTATION OF THE AIR QUALITY MONITORING RESULTS

Appendix B - Trend of Air Monitoring Results at Discovery Bay and Peng Chau



#### 24-hr RSP Monitoring



Remark:

1) Field duplicate was taken at Peng Lai Court (AM2) on 27 Oct 2005.

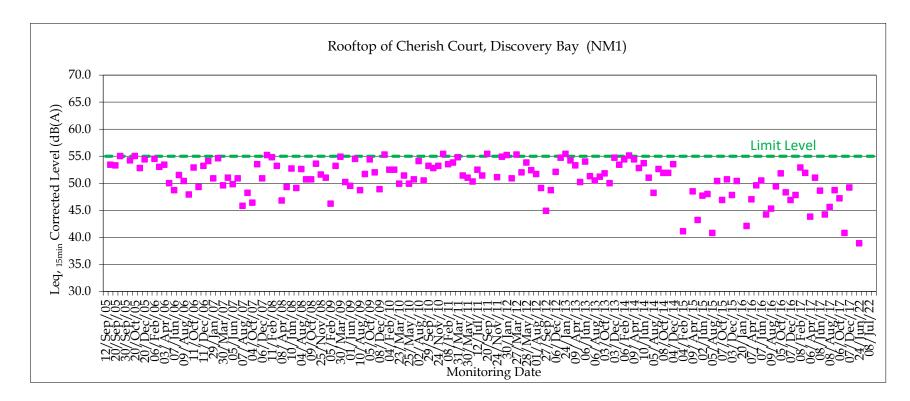
2) Field blank was taken at Peng Lai Court (AM2) on 11 Nov 2005.

3) Field blank and field duplicate were taken at Peng Lai Court (AM2) on 12 Feb, 12 May & 11 August 2006.

4) Only AM1 is identified as air quality monitoring station in the revised Operational EM&A plan (Revision F).

ENVIRONMENTAL MONITORING AND AUDIT FOR THE OPERATION OF THE HONG KONG DISNEYLAND RESORT Monthly Environmental Monitoring and Audit Report for Operating Month (12 July 2022 – 11 August 2022)

# APPENDIX C GRAPHICAL PRESENTATION OF THE FIREWORKS NOISE MONITORING RESULTS

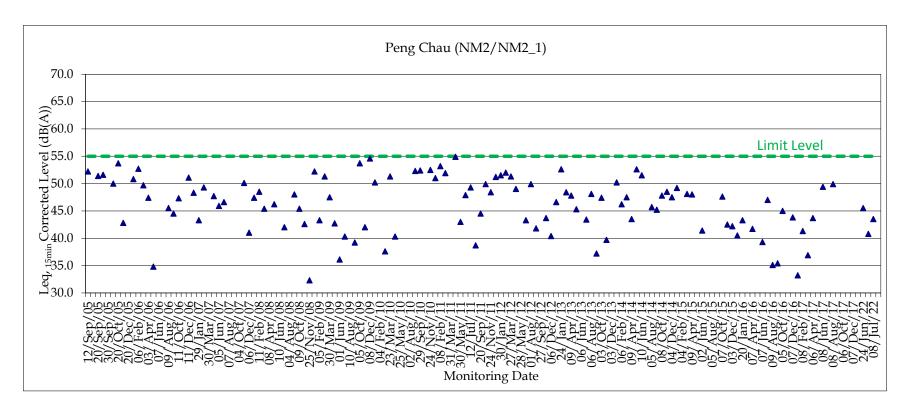


## Remark:

(1) Measurement results for monitoring dates not shown in the graph are less than 30dB(A) or undetermined.

(2) No exceedance has been recorded since the commencement of operation in 2005.

#### Appendix C2 - Fireworks Noise Monitoring at Discovery Bay and Peng Chau



#### Remark:

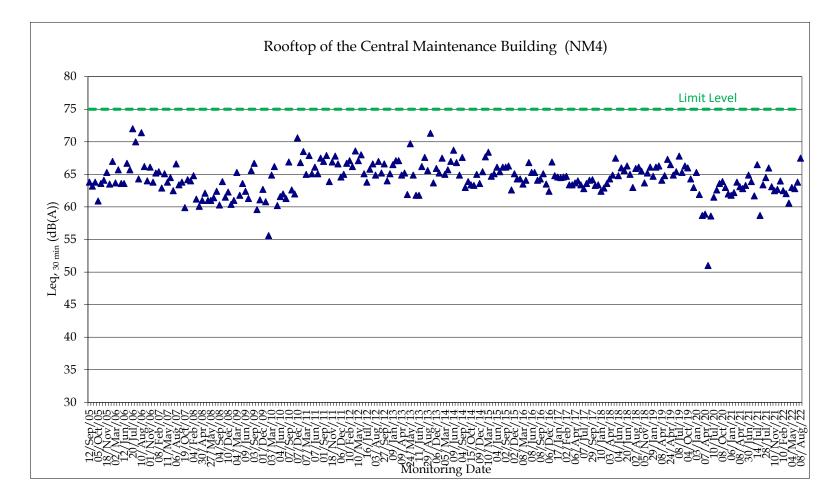
(1) Measurements on and before 9 April 2013 were taken at Tai Lei (NM2) while those taken after were at Sea Crest Villa Block D (NM2\_1).

(2) Measurement results for monitoring dates not shown in the graph are less than 30dB(A) or undetermined.

(3) No exceedance has been recorded since the commencement of operation in 2005.

ENVIRONMENTAL MONITORING AND AUDIT FOR THE OPERATION OF THE HONG KONG DISNEYLAND RESORT Monthly Environmental Monitoring and Audit Report for Operating Month (12 July 2022 – 11 August 2022)

#### APPENDIX D GRAPHICAL PRESENTATION OF THE FIXED NOISE MONITORING RESULTS



Appendix D - Fixed Plant Noise at Central Maintenance Building (Disney)

ENVIRONMENTAL MONITORING AND AUDIT FOR THE OPERATION OF THE HONG KONG DISNEYLAND RESORT Monthly Environmental Monitoring and Audit Report for Operating Month (12 July 2022 – 11 August 2022)

## APPENDIX E SUMMARY OF IMPLEMENTATION STATUS

#### APPENDIX E – MEASURES RECOMMENDED IN THE EP AND EIA THAT ARE APPLICABLE TO THE OPERATION OF THE THEME PARK

Permit Ref.*	EM&A Log Ref <sup>†</sup>	Environmental Protection Measures	Location/Duration of Measures/Timing of Completion of Measures	Remarks
AIR G	UALITY -	Operational Phase		
3.5	A3	Pyrotechnics or fireworks that contain chromium, lead, mercury, arsenic, manganese, nickel or zinc shall not be used for any display in the theme park.	Fireworks launching site / during fireworks display	Pyrotechnics or fireworks that contain chromium, lead, mercury, arsenic, manganese, nickel or zinc are not used for any display in the Resort.
3.6	-	Before the operation of the Project, the Permit Holder shall deposit with the Director the details and design of the fireworks displays for the Theme Park. Any changes to the details or design of the fireworks displays shall be reviewed by the ET Leader and deposited with the Director.	Fireworks launching site / prior to the commencement of operations at the Theme Park, and deposit the details when there are any changes to the details of design of the fireworks displays	HKITP submitted the details and design of the fireworks displays to EPD on 6 September 2005.
3.7	-	To mitigate air quality impacts, fireworks displays shall be designed and conducted to achieve the air quality criteria adopted in the EIA Report.	Fireworks launching site / during fireworks display	Both results of the Trial Fireworks Displays conducted in May 2005 and in August 2005 demonstrated compliance.
3.8	A1	The Permit Holder shall not operate diesel- or petrol-powered vehicles for internal traffic solely within the Theme Park area, except provided herein or otherwise approved by the Director under this condition. The Permit Holder shall provide written notice at least 24 hours in advance to the Director whenever a diesel- or petrol-powered vehicle is placed into operation, state the application for which that vehicle was placed into operation, and why a compressed natural gas (CNG), liquefied petroleum gas (LPG), electric or other clean fuel vehicle was not practicable for that particular application. This condition shall not apply to emergency vehicles, and shall not apply to vehicles not operated by the Permit Holder.	Within the Theme Park for the full duration of its operating lifetime.	Written notice was submitted to the EPD on 6 September 2005 for the unleaded gasoline- powered vehicles to be operated within the Resort.
3.9	A2	To mitigate the air quality impacts from the Penny's Bay Gas Turbine Plant (GTP), building height within the Theme Park shall be restricted at 50 metres above ground within 500 metres from the chimneys of the GTP and restricted at 100 metres above ground between 500 metres and 1,000 metres from the chimneys of the GTP, unless the Permit Holder can demonstrate to the Director's satisfaction that the buildings shall not affect the dispersion of the emissions from the GTP and shall not cause adverse air quality impacts.	Within the Theme Park for the full duration of its operating lifetime.	The mitigation measures were implemented during the design and construction of the Resort.

<sup>\*</sup> Ref. to EP-01/059/2000/C. The EP takes precedence whenever there is a similar requirement listed in both the EP and the EIA implementation schedule.

<sup>&</sup>lt;sup>†</sup> Ref. to Table 16.1p of the EIA report.

Permit Ref. <sup>*</sup>	EM&A Log Ref <sup>†</sup>	Environmental Protection Measures	Location/Duration of Measures/Timing of Completion of Measures	Remarks
NOISE	E - Operati	onal Phase		
3.10	B7	The bursting height of fireworks displays within the Theme Park shall not exceed 150 meters above Principal Datum.	Fireworks launching site / during fireworks display	All manufacturers supplying fireworks product to HKITP complied with the 150m requirement and field measurement methodology of the bursting height of fireworks displays was developed and agreed with the Commissioner of Mines (CoM) of the Civil Engineering and Development Department (CEDD).
3.11	B5	Hotels within the Project shall not rely on openable windows for ventilation.	At the resort hotels / throughout the operation of the hotels.	The ventilation systems of the hotels have been designed and constructed to not rely on openable windows for ventilation.
<b>Fixed</b>	Plant noise	e from Theme Park operation		
-	B1	5 m to 9 m earth berm encircling the Theme Park. ( <i>Figure 2.7b</i> in EIA Report refers)	Encircling the Theme Park / throughout the operation of the Theme Park.	Berms of 5m to 9m height were constructed.
-	B2	A reference noise source level of 75 dB(A) at the Theme Park perimeter	At unshielded position along the top of the 9 m high perimeter earth berm / throughout the operation of the Theme Park.	Noise monitoring was conducted to monitor the fixed plant noise from Resort operation and results demonstrated compliance.
WATE	R QUALIT	Y- Operational Phase		· ·
Marine	e Water Qu	ality		
3.13	C1	All storm water shall flow through silt traps within the Project prior to entering the stormwater system.	To be implemented throughout the full operational lifetime of the Theme Park	Silt traps were constructed and all storm water will flow through silt traps prior to entering the stormwater system.
3.14	C2	Spent fireworks shall be collected immediately after the completion of the firework displays. The collection and disposal of spent fireworks shall be in accordance with the waste management plan for the operational stage approved under Condition 3.21 of this Permit.	To be undertaken after all fireworks displays throughout the full operational lifetime of the Theme Park	Spent fireworks are collected in accordance with the approved Operational Waste Management Plan.
3.15	C3	Monitoring of residual chlorine concentration in disinfected water shall be conducted prior to discharge of the disinfected water. No discharge of any water with chlorine concentration higher than 0.01 mg L <sup>-1</sup> at the boundary of the 200-metre mixing zone shall be allowed or no discharge of any water from the attraction rides within the Theme Park with chlorine concentration higher than 0.1 mg L <sup>-1</sup> shall be allowed.		Monitoring will be conducted prior to discharge of the disinfected water.
3.16	C7	Pesticides and herbicides used in the Project shall be biodegradable and with half-	To be implemented throughout the full	Pesticides and herbicides with

Permit Ref. <sup>*</sup>	EM&A Log Ref <sup>†</sup>	Environmental Protection Measures	Location/Duration of Measures/Timing of Completion of Measures	Remarks
		lives of three days or less, or approved by the Director.	operational lifetime of the Theme Park	half-lives of three days or more has not been used in the landscaped areas within the Resort. Variation of this condition was submitted to the EPD and EP-01/059/2000/B was issued on 19 October 2005. The condition was changed to "Pesticides and herbicides used in the Project shall be biodegradable and with half-lives of three days or less, or approved by the Director".
3.17	C8	A log book shall be kept in the Theme Park to record the application of any pesticides or herbicides, date and time, location of application, quantities applied, pesticide/herbicide used and weather conditions. The logbook shall always be readily available for inspection by the Director throughout the operation stage.	Prior to and throughout the use of pesticides and herbicides	A log book was kept in the Resort to record the application of any pesticides or herbicides, date and time, location of application, quantities applied, pesticide/herbicide used and weather conditions.
WAST	TE - Operat	ional Phase		
Waste	e Managem	ent Plan		
3.21	E1	Three sets of waste management plan for the operational phase of the Project shall be submitted to the Director for approval at least one month before the Project	To be produced prior to the commencement of operations at the	Operational Waste Management Plan (OWMP) has been
		commences operation. The plan shall be certified by the IEC as having regard to Section 6.7 and Section 16 of the EIA Report. The plan shall include details of how the mitigation measures of operational waste management will be implemented, together with the arrangements for avoidance, minimization, material recovery/recycling, collection, transportation and disposal of various types of waste generated during the operation of the Theme Park.	Theme Park, and to be implemented throughout the full operational life-time of the Theme Park	submitted to the EPD and approved in September 2005.
Wast	e Avoidano	commences operation. The plan shall be certified by the IEC as having regard to Section 6.7 and Section 16 of the EIA Report. The plan shall include details of how the mitigation measures of operational waste management will be implemented, together with the arrangements for avoidance, minimization, material recovery/recycling, collection, transportation and disposal of various types of waste	Theme Park, and to be implemented throughout the full operational life-time	
Wast	e Avoidano E3	commences operation. The plan shall be certified by the IEC as having regard to Section 6.7 and Section 16 of the EIA Report. The plan shall include details of how the mitigation measures of operational waste management will be implemented, together with the arrangements for avoidance, minimization, material recovery/recycling, collection, transportation and disposal of various types of waste generated during the operation of the Theme Park.	Theme Park, and to be implemented throughout the full operational life-time of the Theme Park To be developed prior to the	

Permit Ref.*	EM&A Log Ref <sup>†</sup>	Environmental Protection Measures	Location/Duration of Measures/Timing of Completion of Measures	Remarks
		third-party recycling facilities be served in souvenir cups that are taken home by guests for reuse as opposed to being discarded at the Theme Park as waste, appropriate recycling bins should be set up to recover these cups for reuse or recycling if the visitors choose not to take them home;		
		<ul> <li>hamburgers will be wrapped in paper or equally environmentally acceptable material instead of in polystyrene clamshells;</li> </ul>		
		<ul> <li>unused prepared food will be sent to a food bank, and distributed to the needy, to the maximum extent feasible based upon available markets and third-party recycling facilities;</li> <li>excess water-based paints will be reused as far as practical;</li> </ul>		
		<ul> <li>excess water-based paints will be reused as far as practical,</li> <li>plastic drink cup lids will be supplied to guests upon their request when purchasing beverages;</li> </ul>		
		<ul> <li>fast-food service trays in selected locations will be washed and reused (instead of using disposable cardboard carry-out trays); and</li> </ul>		
		<ul> <li>souvenir, booklets, dining-ware, etc. which are recyclable should have appropriate instruction and signs printed on the surface;</li> </ul>		
		<ul> <li>waste recycling bins for paper, aluminium cans, plastic bottles, etc. should be provided throughout the Theme Park to promote waste separation at source;</li> <li>all products sold in the Theme Park should be packed in minimal amount of</li> </ul>		
		<ul> <li>packaging materials;</li> <li>pallets made of more durable and reusable materials plastics than wood should be used in transportation of food, drinks, etc;</li> </ul>		
		<ul> <li>the distribution centre of the Theme Park will utilise reusable shipping containers as far as practical instead of cardboard boxes for internal routing'</li> <li>fabric fender instead of tropical hardwood fender should be used at the</li> </ul>		
		<ul> <li>proposed piers; and</li> <li>the hoarding of the proposed piers should be metal (aluminium, alloy etc) instead of wood.</li> </ul>		
Materi	als Recov	ery and Recycling Programme		
		The Theme Park Operator shall implement a Materials Recovery and Recycling Programme which shall include the following aspects:		Waste minimization measures have been implemented in accordance with the OWMP.
	E4	Papers: Recycling bins will be provided at shops and food service locations to collect cardboard containers. Personnel in every office will be provided with individual bins to recycle office paper. Large containers for recycling paper will be placed next to photocopy machines. The collected paper will be transported to RCPs at the back of house for sorting and baling.	To be implemented throughout the full operational life-time of the Theme Park	
	E5	Glass Bottles and Glass Jars: Recycling bins will be placed in the service areas next to the restaurants. The collected glass bottles and jars will be transported to the RCP for processing and recycling.	To be implemented throughout the full operational life-time of the Theme Park	

Permit Ref. <sup>*</sup>	EM&A Log Ref <sup>†</sup>	Environmental Protection Measures	Location/Duration of Measures/Timing of Completion of Measures	Remarks
	E6	Aluminium Cans: Aluminium can recycling bins will be placed at all break areas and pantries. The collected aluminium cans will be transferred to the RCP for baling.	To be implemented throughout the full operational life-time of the Theme Park	
	E7	<i>Plastics</i> : The Theme Park will implement a source separating programme for polyethylene terapthalate (PET), high-density and low-density polyethylene (HDPE & LDPE). The PET and HDPE bottles collected will be transferred to the RCPs for collection by the recyclers. LDPE will also be recycled. Shrink wrap will be recovered and delivered to the RCPs. Once sufficient material is accumulated to fill a truck, the recycler will be called in to collect the material. The recycling programme may extend to cover other types of plastics or to recycle mixed plastic if the technology is available to make the plastic recycling programme more efficient and cost-effective.	To be implemented throughout the full operational life-time of the Theme Park	
	E8	<i>Kitchen Grease</i> : Should there be a market for kitchen grease in Hong Kong, the Theme Park Operator will consider establishing a kitchen grease recycling programme in Hong Kong.	To be implemented throughout the full operational life-time of the Theme Park	
	E9	Scrap Metal: Scrap metal will be generated and separated at the machine, welding, automotive and sheet metal shops. Scrap metal will also be collected, when feasible, on construction and demolition and rehabilitation projects. Scrap metal will be placed in roll on/off containers. Once the containers is full, the recycler will be called in to remove the loaded container and return an empty one.	To be implemented throughout the full operational life-time of the Theme Park	
	E10	Laser Printer Toner Cartridges: The Theme Park will make arrangements with the toner cartridge suppliers to collect and recycle all the used toner cartridges for laser printers and avoid disposal of the cartridges at the WENT landfill as far as practical.	To be implemented throughout the full operational life-time of the Theme Park	
	E11	<i>Green Waste</i> : As the handling capacity of the existing Sha Ling composting facility is limited (about 15 to 20 tpd) and is unlikely to be able to handle the additional green waste generated from the Theme Park. Should there be a market or facility which could process the green waste arising from the Theme Park, HKITP will consider establishing a recycling programme for green waste.	To be implemented throughout the full operational life-time of the Theme Park	
	E12	<i>Scrap Lumber.</i> Broken pallets, wooden scrap and lumber from demolition projects will be collected and recycled as far as practical. Currently, there is a market for scrap lumber and it is anticipated that the scrap lumber generated from the Theme Park could be adsorbed by the local market.	To be implemented throughout the full operational life-time of the Theme Park	
	E13	Asphalt: The Theme Park will require contractors to reuse and recycle as much as practical of the used asphalt generated from the construction and rehabilitation of asphalt roadways and parking lots. Any surplus used asphalt will be delivered to public filling facilities instead of landfill.	To be implemented throughout the full operational life-time of the Theme Park	
Chemi	cal Waste			
	E14	Wherever practicable, processes which generate reduced quantities or no chemical waste, or less dangerous types of chemical waste, shall be used.	To be implemented prior to and throughout the full operational life-time of the Theme Park	Chemical Waste Store was constructed in accordance with the Code of Practice on the
	E15	Containers used for storage of chemical wastes shall:	To be implemented prior to and	Packaging, Labelling and

Permit Ref.*	EM&A Log Ref <sup>†</sup>	Environmental Protection Measures	Location/Duration of Measures/Timing of Completion of Measures	Remarks
		<ul> <li>be suitable for the substance they are holding, resistant to corrosion, maintained in a good condition, and securely closed;</li> <li>have a capacity of less than 450 L unless the specifications have been approved by the EPD; and</li> <li>display a label in English and Chinese in accordance with instructions prescribed in Schedule 2 of the Regulations.</li> </ul>	throughout the full operational life-time of the Theme Park	Storage of Chemical Waste. The temporary storage of the chemical wastes was also provided in accordance with the Code of Practice on the Packaging, Labelling and
	E16	<ul> <li>The storage area for chemical wastes should be:</li> <li>by clearly labelled and used solely for the storage of chemical waste;</li> <li>be enclosed on at least 3 sides;</li> <li>have an impermeable floor and bunding, of capacity to accommodate 110% of the volume of the largest container or 20% by volume of the chemical waste stored in that area, whichever is the greatest;</li> <li>have adequate ventilation;</li> <li>be covered to prevent rainfall entering (water collected within the bund must be tested and disposed as chemical waste if necessary); and</li> <li>be arranged so that incompatible materials are adequately separated.</li> </ul>	To be implemented prior to and throughout the full operational life-time of the Theme Park	Storage of Chemical Waste.
	E17	<ul> <li>Disposal of chemical waste shall:</li> <li>be via a licensed waste collector;</li> <li>be to a facility licensed to receive chemical waste, such as the Chemical Waste</li> <li>Treatment Facility which also offers a chemical waste collection service and can supply the necessary storage containers; or be to a re-user of the waste, under approval from the EPD.</li> </ul>	To be implemented prior to and throughout the full operational life-time of the Theme Park	Waste Disposal Ordinance Code of Practice on the Packaging, Handling and Storage of Chemical Wastes Waste Disposal (Chemical Waste) (General) Regulation
TERR	ESTRIAL E	COLOGY - Operational Phase		
3.18	F1	To minimize the disturbance to the White-bellied Sea Eagles at Pa Tau Kwu, no fireworks shall be launched within 800 metres from the Pai Tau Kwu headland, unless otherwise approved by the Director.	Within Theme Park prior to and during the fireworks and laser show for the full operational period of the Theme Park	No fireworks were launched within 800 metres from the Pai Tau Kwu headland.
3.19	F2	To protect the White-bellied Sea Eagles, laser effects used in the Project shall utilize lasers of power range not greater than 30 Watt and any laser beam shall not be directed towards the Pa Tau Kwu area. All laser effects shall be terminated against fixed, non-reflective objects within the Project to prevent any impacts on people and terrestrial faunal species.	Within Theme Park prior to and during the fireworks and laser show for the full operational period of the Theme Park	No laser is planned to be used for the opening day configuration of the Resort.
	F3	Fence off the public land access from the Theme Park to prevent human disturbance to the White-bellied Sea Eagle.	North side of the Theme Park close to Pa Tau Kwu secondary woodland, during and throughout the operational period of the Theme Park	Public land access from the Theme Park was fenced off.

#### MARINE ECOLOGY AND FISHERIES - Operational Phase

Marine Ecological Resources: Marine Mammals

3.20	G1	The speed of ferries and vessels of the Theme Park shall not exceed 10 knots	During and throughout the operational	Not applicable. No ferries and
		when passing through an area within 500 metres from the reclamation limit.	period of the Theme Park	vessels are currently operated by

Permit Ref.*	EM&A Log Ref <sup>†</sup>	Environmental Protection Measures	Location/Duration of Measures/Timing of Completion of Measures	Remarks
				HKITP.
	G1	The following mitigation measures shall be implemented to minimize potential operational impacts on dolphins and porpoises:		
		1. The vessel operators shall be required to use predefined and regular routes, as these will become known to dolphins and porpoises using these waters;	During and throughout the operational period of the Theme Park	Not applicable. No ferries and vessels are currently operated by HKITP.
		2. The vessel operators shall be required to control and manage all effluent from vessels;	During and throughout the operational period of the Theme Park	Not applicable. No ferries and vessels are currently operated by HKITP.
		3. Operation-phase dolphin/porpoise monitoring shall be conducted by a qualified research team, to evaluate whether there have been any effects on the animals. The resulting data should be compatible with, and should be made available for, long-term studies of small cetacean ecology in Hong Kong.	During the operational period of the Theme Park	Monitoring of dolphin/porpoise monitoring has been conducted for one year (2008-2009). HKITP has proposed, in consultation with AFCD, to terminate the monitoring of marine mammals after July 2009. Proposal for termination of dolphin/porpoise monitoring was submitted to EPD and AFCD on 6 August 2009.
HAZAI	RD - Opera	tional Phase		
3.12		The Hazard Management Plan as submitted on 14 July 2000 shall be fully implemented.		The Hazard Management Plan has been reviewed in the EIA Review Report which was submitted to EPD in June 2005.
Firew	orks Stora	ge, Transport & Display		
	H1	The fireworks store will be constructed in accordance with the requirements specified in the Dangerous Goods Regulations, CAP 295 and any additional requirements as specified by the Commissioner of Mines and the Director of Fire Services. Such requirements include for example, separation distance of 101m to spectator areas within the Theme Park, 101m to buildings and high occupancy sites outside the Theme Park and 50m to public roads and low occupancy areas outside the Theme Park.	During design	The fireworks store has been constructed in accordance with the stipulated requirements.
	H2	The fireworks display including mid-level shows, low-level shows and stage shows shall be designed and conducted in accordance with the requirements of NFPA 1123 and 1126. This may include for example, separation distance of 107m from the firing site (for mid-level show) to public areas (both Theme Park visitors and off-site public) and separation distance of 214m from the firing site to other dangerous goods stores. Any additional requirements on fireworks display as specified by the Secretary of Home Affairs, Fire Services Department, Commissioner of the Television and Entertainment Licensing Authority will also be adopted. The specific	During design and operation	The fireworks display including mid-level shows, low-level shows and stage shows have been designed and conducted in accordance with the requirements of NFPA 1123 and 1126.

Permit Ref.*	EM&A Log Ref <sup>†</sup>	Environmental Protection Measures	Location/Duration of Measures/Timing of Completion of Measures	Remarks
		distances above may vary based on maximum shell size as the distances above assume five inch (125 millimetre) shells.		
	H4	A chain link fence will be installed around the firing site as a ballistic barricade to catch and deflect low trajectory shells (typically less than 15 degrees from horizontal and which have potential to burst near spectators under normal burst times) fired from a disrupted mortar such that they cannot travel towards spectators or members of the public.	During design	A chain link fence has been installed.
	H5	The launch system (for mid-level display) will be designed such that mortars will remain in upright position following the failure of any given mortar or even otherwise.	During design	The proposed launch system has been designed and constructed.
	H6	Identify agencies to be contacted and establish mechanisms for reporting incidents of non-recoverable load in the event of load fall into sea while unloading at the jetty.	During operation	Agency has been identified for reporting incidents.
	H7	Mobile phones, walkie-talkies should not be carried by persons handling fireworks.	During operation	Procedures have been developed and are implemented by Firework Team.
	H8	Fireworks store should be kept closed during fireworks display.	During operation	Procedures have been developed and are implemented by Firework Team.
	H9	Ensure igniters are not stored with the bulk of fireworks/pyrotechnics.	During design and operation	Igniters are not stored with the bulk of fireworks/pyrotechnics.
	H10	The site for manipulation of fireworks need to be identified. The site shall be located at adequate safety distance from the store and public areas.	During design and operation	It is not required to manipulate the fireworks on-site.
	H11	Procedures to be developed to minimise unnecessary handling/sorting of products for fireworks show inside the store. This should include adequate labelling of both outer packaging and product to aid easy identification.	During operation	Procedures have been developed and are implemented by Firework Team.
	H12	If vehicles such as fork lift trucks are used for transfer of goods from store to pre- rigging area or display site, it should meet appropriate specifications as identified by the Division of Mines. When feasible, forklifts shall operate in reverse when carrying fireworks.	During design and operation	Procedures have been developed and are implemented by Firework Team.
	H14	Disney's vendor supply of 4" and 5" shells must ensure items destined for other Disney locations are not delivered by error to this site unless conforming to requirements of this site.	During operation	Not applicable. No 4" and 5" shells are currently used in the fireworks show.
	H15	Procedures to be developed if trailers are to be used for mortar installation.	During operation	Mortars have been permanently installed.
	H16	Any mechanical system designed for varying mortar orientation should be such that it does not result in mortars orientated towards spectators.	During design and operation	Mortars have been permanently installed.
	H17	Use of permanently installed mortars or other similar or safer alternatives to be considered.	During design and operation	Mortars have been permanently installed.
	H18	Design and position of fence to ensure containment of low trajectory shells towards spectators as well as road (off-site).	During design and operation	Position of fence has been properly designed and constructed.
	H19	The weather conditions under which fireworks display need to be moderated should	During operation	Procedures have been

Permit Ref.*	EM&A Log Ref <sup>†</sup>	Environmental Protection Measures	Location/Duration of Measures/Timing of Completion of Measures	Remarks
		be identified in procedures based on site layout and weather data. The procedures should also identify persons responsible for making such decisions.		developed and are implemented by Firework Team.
	H20	Procedures for safe handling and disposal of unfired and misfired items to be developed.	During operation	Procedures have been developed and are implemented by Firework Team.
	H21	Procedures to be established for sweeping site after display.	During operation	Procedures have been developed and are implemented by Firework Team.
	H22	Separation distances as specified in NFPA 1123 and 1126 for 'other fireworks items' (ie, other than aerial shells) used for mid-level, low-level and stage shows will be adopted.	During operation	Procedures have been developed and are implemented by Firework Team.
	H23	Members of the audience will not be invited on stage during the course of discharge of fireworks or pyrotechnics.	During operation	Audiences were not invited on stage during the course of discharge of fireworks or pyrotechnics.
	H25	Quality control measures to ensure that offspec. fireworks items are not received/used at displays/shows.	During operation	Procedures have been developed and are implemented by Firework Team.
		EMENTS - Operational Phase		
	ality and	Noise		
3.1		Before the operation of the Project, the Permit Holder shall carry out trial firework displays and associated air quality and noise monitoring. The details of the trial and monitoring programme shall be submitted to the Director for agreement at least one month prior to the trial fireworks displays. The results of the trial fireworks displays shall be submitted to the Director for agreement prior to the operation of the Project. The results of the trial tests and associated air quality data shall be provided to the Advisory Council on the Environment for consultation, as directed by the Director.	During trial fireworks displays only	Trial firework displays and associated air quality and noise monitoring have been conducted. Results of the Trial Fireworks Displays were submitted to EPD and provided to ACE for consultation.
3.2		No later than one month before the operation of the Project, the Permit Holder shall submit for the Director's approval an Operational Environmental Monitoring and Audit (EM&A) Plan for the operation of the Project. Before the submission to the Director, the EM&A Plan shall be certified by the IEC as having regard to Annex N of the EIA Report. All measures recommended in the approved EM&A Plan shall be fully and properly implemented in accordance with the requirements and time schedule(s) set out in the EM&A Plan. The Operational Environmental Monitoring and Audit Plan approved under this condition shall hereinafter be referred to as the "EM&A Plan".	commencement of operations at the Theme Park, and to be implemented throughout the full operational life-time of	EM&A Plan (Revision B) was approved by the EPD on 26 January 2007. EM&A Plan (Revision C) was approved by the EPD on 19 December 2007. EM&A Plan (Revision D) was approved by the EPD on 11 August 2008. EM&A Plan (Revision E) was approved by the EPD on 21 November 2008. EM&A Plan (Revision F) was approved by the EPD on 9

Permit Ref. <sup>*</sup>	EM&A Log Ref <sup>†</sup>	Environmental Protection Measures	Location/Duration of Measures/Timing of Completion of Measures	Remarks
				November 2009. EM&A Plan (Revision G) was approved by the EPD on 11 April 2012. EM&A Plan (Revision H) was approved by the EPD on 2 August 2013.
3.3		Air quality and noise monitoring on fireworks displays, including monitoring stations to be located at Discovery Bay and Peng Chau and to be agreed with by the Director, shall be conducted during the operation of the Project. On the basis of such findings, mitigation measures, if needed, shall be implemented to the satisfaction of the Director. The details of the monitoring shall be included in the EM&A Plan.	At specified air and noise monitoring locations for the 1 <sup>st</sup> operational year and throughout the duration of the operational phase respectively	Air quality and noise monitoring should be conducted in accordance with the requirement specified in the approved EM&A Plan. Alternative monitoring station at Sea Crest Villa Block D, Peng Chau has been approved by the EPD on 14 June 2013 and revised in the EM&A Plan (Revision H).
	strial Ecolo	gy - White-bellied Sea Eagle		
3.4		Monitoring of the White-bellied Sea Eagles (WBSE) at Pa Tau Kwu shall be carried out for a period of two years during the operational phase of the Theme Park. The two years monitoring period shall commence at the time when all reclamation works under the Environmental Permit No. VEP-18/2000/A/EP-054 are completed. The details of the monitoring shall be included in the EM&A Plan.	The two years monitoring period shall commence prior to the operation of Phase II fireworks displays.	Monitoring of WBSE will be conducted for a 2-year period when the Theme Park Phase II fireworks displays are launched. The monitoring requirements for WBSE will be proposed by the ET and agreed with AFCD prior to the commencement of Theme Park Phase II fireworks displays.
Marine	e Ecology			
	J4	Subject to the Environmental Protection Department's (EPD's) agreement, operational phase monitoring of the dolphin/porpoise population shall be conducted by a qualified research team in accordance with the recommendations of Section 10 of the EM&A Manual.	During the operational period of the Theme Park	Monitoring of dolphin/porpoise monitoring has been conducted for one year (2008-2009). HKITP has proposed, in consultation with AFCD, to terminate the monitoring of marine mammals after July 2009. Proposal for termination of dolphin/porpoise monitoring was submitted to EPD and AFCD on 6 August 2009.

# ERM has over 160 offices across the following countries and territories worldwide

Argentina Australia Belgium Brazil Canada Chile China Colombia France Germany Guyana Hong Kong India Indonesia Ireland Italy Japan Kazakhstan Kenya Malaysia Mexico Mozambique Myanmar

The Netherlands New Zealand Norway Panama Peru Poland Portugal Puerto Rico Romania Russia Singapore South Africa South Korea Spain Sweden Switzerland Taiwan Tanzania Thailand UK US Vietnam

#### **ERM Hong Kong Limited**

2509, 25/F One Harbourfront 18 Tak Fung Street Hung Hom, Kowloon Hong Kong

www.erm.com

