Bestwise - SFK Joint Venture

Contract No. DE/2018/17 Enhancement of Deodourisation System at Stonecutters Island Sewage Treatment Works

Quarterly Environmental Monitoring and Audit Report December 2019 to February 2020

(Version 1.0)

Certified By

(Environmental Team Leader)

REMARKS:

The information supplied and contained within this report is, to the best of our knowledge, correct at the time of printing.

WELLAB accepts no responsibility for changes made to this report by third parties

WELLAB LTD

Room 1701, Technology Park, 18 On Lai Street, Shatin, NT, Hong Kong Tel: (852) 2898 2083 Fax: (852) 2898 7076

Email: info@wellab.com.hk



CE/Harbour Area Treatment Scheme Drainage Services Department Sewage Services Branch Harbour Area Treatment Scheme Division c/- G/F, Western Magistracy 2A Pokfulam Road, Hong Kong

Attn: Mr. K K Kam

Agreement No. CE 8/2009(EP) Harbour Area Treatment Scheme Stage 2A Independent Environmental Checker for Construction Phase – Investigation

Our Reference EC/AFK/DC/jl/T261332/ 22.01/L-1443

3/F International Trade Tower 348 Kwun Tong Road Kowloon Hong Kong

T +852 2828 5757 F +852 2827 1823 mottmac.hk Contract No. DE/2018/17 – Enhancement of Deodourisation System at Stonecutters Island Sewage Treatment Works

Submission of 2nd Quarterly EM&A Report for December 2019 to February 2020 (v1.0)

15 April 2020

By Post

Dear Sir,

We refer to the captioned Quarterly EM&A Report for December 2019 to February 2020 (v1.0) received on 6 April 2020 and confirm that we have no comment.

Yours faithfully

for MOTT MACDONALD HONG KONG LIMITED

Ir Dr Anne F Kerr

Independent Environmental Checker

T +852 2828 5757

anne.kerr@mottmac.com

C.C.

Ove Arup & Partners HK Limited

Sun Fook Kong - Bestwise Joint Venture

Wellab Limited

Mr. Mark Ngan

Mr. Keith Ho

Dr. Priscilla Choy

Fax: 2370 4377

By email

By email

TABLE OF CONTENTS

		Page
EX	XECUTIVE SUMMARY	1
	Introduction	1
	Environmental Monitoring Works	
	Environmental Licenses and Permits	
	Environmental Mitigation Implementation Schedule	3
	Key Information in the Reporting Quarter	3
	Summary of Complaints and Prosecutions	3
1.	INTRODUCTION	4
	Background	4
	Project Organizations	
	Summary of EM&A Requirements	
2.	AIR QUALITY	6
	Monitoring Requirements	
	Monitoring Locations	
	Monitoring Parameters, Frequency and Duration	
	Monitoring Methodology and QA/QC Procedure	
	Results and Observations	
3.	NOISE	7
	Monitoring Requirements	7
	Monitoring Locations	
	Monitoring Parameters, Frequency and Duration	
	Monitoring Methodology and QA/QC Procedures	7
	Results and Observations	7
4.	ENVIRONMENTAL AUDIT	8
	Site Audits	8
	Review of Environmental Monitoring Procedures	8
	Status of Environmental Licensing and Permitting	8
	Waste Management Status	8
	Implementation Status of Event Action Plans	10
	Summary of Complaints and Prosecutions	10
5.	FUTURE KEY ISSUES	11
	Key Issues for the Coming Months	11
	Construction Program for the Coming Quarter	
6.	CONCLUSIONS AND RECOMMENDATIONS	12
	Conclusions	12
	Recommendations for the coming reporting period:	

LIST OF TABLES

Table I	Summary Table for Non-compliance Recorded in the Reporting Quarter
Table II	Summary Table for Key Information in the Reporting Quarter
Table 1.1	Key Project Contacts
Table 2.1	Locations for Air Quality Monitoring
Table 2.2	Impact Dust Monitoring Parameters, Frequency and Duration
Table 3.1	Locations for Noise Monitoring Stations
Table 3.2	Noise Monitoring Parameters, Frequency and Duration
Table 4.1	Summary of Environmental Licensing and Permit Status
Table 4.2a-c	Observations and Recommendations of Site Audits

LIST OF FIGURES

Figure 1	General Location Plan of the Project and
	Locations of Air Quality and Noise Monitoring Stations
Figure 2	FT's Organization Chart

LIST OF APPENDICES

A	Action and Limit Levels for Air Quality and Noise
В	Summary of Exceedance
C	1-hour and 24-hour TSP Monitoring Graphical Presentations
D	Noise Monitoring Graphical Presentations
E	Summary of Amount of Waste Generated
F	Event Action Plans
G	Environmental Mitigation Implementation Schedule (EMIS)
H	Complaint Log
I	Construction Programme

ii Wellab

ABBREVIATION AND ACRONYM

AL Levels Action and Limit Levels

DSD Drainage Services Department

E / ER Engineer/Engineer's Representative

EIA Environmental Impact Assessment

EM&A Environmental Monitoring and Audit

EMIS Environmental Mitigation Implementation Schedule

EP Environmental Permit

EPD Environmental Protection Department

ET Environmental Team

HVS High Volume Sampler

IEC Independent Environmental Checker

RE Resident Engineer

RH Relative Humidity

QA/QC Quality Assurance / Quality Control

SLM Sound Level Meter

WMP Waste Management Plan

SCISTW Stonecutters Island Sewage Treatment Works

HATS Stage 2A Harbour Area Treatment Scheme Stage 2A

BSJV Bestwise - SFK Joint Venture

iii Wellab

EXECUTIVE SUMMARY

Introduction

- 1. This is the 2nd Quarterly Environmental Monitoring and Audit (EM&A) Report prepared by Wellab Limited for DSD Contract No. DE/2018/17 "Enhancement of Deodourisation System at SCISTW" (The Project) which documents the key information of EM&A and environmental monitoring works undertaken at the SCISTW under HATS Stage 2A Environmental Permit (Permit No. EP-322/2008/G).
- 2. The site activities undertaken in the reporting quarter included: December 2019:

DOU1

• Completed site clearance work for foundation work

DOU1R

- Completed relocation of existing equipment at DOU1R and demolition of existing plinth
- Completed galvanization of steel bar (60 tons)
- Delivery threaded rebar and coupler (60 tons) for mini-pile construction
- Storage of steel casing for mini-piles construction on site

DOU₂

- Mobilization of piling rig
- Completed assembly of piling rig
- Started pile excavation of 2a-P4

DOU5

- Completed grouting of first pile 5a-P6
- Completed grouting of 5a-P3
- Completed grouting of 5a-P1
- Pile 5b-P6 encountered unknown object and stopped excavation at 55m depth

January 2020:

DOU1R

- Delivery threaded rebar and coupler (60 tons) for mini-pile construction
- Pile excavation for 5b-P6

DOU2

Completed rock head inspection of pile 2a-P4

DOU4

• Storage of steel casing for mini-piles construction on site

February 2020:

DOU1R

- Mobilization of piling rig
- Pile excavation for DOU1R-MP7
- Pile excavation of DOU1R-MP9
- Pile excavation of DOU1R-MP10
- Pile excavation of DOU1R-MP2

DOU₂

- Pile excavation of DOU2A-P7
- Air lifting of DOU2A-P4
- Grouting of DOU2A-P4

DOU5

- Pile excavation of DOU5A-P2
- Reconstruction of rock socket of DOU5A-P5
- Air-lifting of DOU5A-P5
- Steel pile installation of DOU5A-P5
- Grouting of DOU5A-P5
- Pile excavation of DOU5B-P4
- Steel pile installation of DOU5B-P4

E&M

- Isolation Device for Effluent Drop Shaft
- Prototype of Sealant
- Pump Relocation at DOU1PS
- "Mock-up" Air Relief Duct Support

Environmental Monitoring Works

- 3. The environmental monitoring works of the Project were conducted by the ET for Contract DC/2009/10, at the SCISTW under HATS 2A with the same Environmental Permit. All the environmental monitoring works were conducted in accordance with the EM&A Manual. The monitoring results were checked and reviewed. Site audits were conducted once per week. The implementation of the environmental mitigation measures, Event Action Plans and environmental complaint handling procedures were also checked.
- 4. Summary of the non-compliance of the reporting quarter is tabulated in **Table I**.

Table I Summary Table for Non-compliance Recorded in the Reporting Quarter

Monitored	Monitored By Monitoring Station	Downwoodow	No. of Exceedance		No. of Exceedance Due to the Project		Action
Ву		Parameter	Action Level	Limit Level	Action Level	Limit Level	Taken
	AM6a	1-hr TSP	0	0	0	0	N/A
	Aivioa	24-hr TSP	0	0	0	0	N/A
	NM5	Noise	0	0	0	0	N/A
DC/2009/10	NM6	Noise	0	0	Due to the F Action Level 0 0	0	N/A
DC/2009/10	AM7	1-hr TSP	0	0	0	0	N/A
	AIVI /	24-hr TSP	0	0	0	0	Action Taken el N/A N/A N/A N/A N/A
	AM8	1-hr TSP	0	0	0	0	N/A
	AIVIO	24-hr TSP	0	0	0	0	N/A

1-hour TSP Monitoring

5. All 1-hour TSP monitoring was conducted as scheduled in the reporting quarter. No Action/Limit Level exceedance was recorded.

24-hour TSP Monitoring

6. All 24-hour TSP monitoring was conducted as scheduled in the reporting quarter. No Action/Limit Level exceedance was recorded.

Construction Noise

7. All construction noise monitoring was conducted as scheduled in the reporting quarter. No Action/Limit Level exceedance was recorded.

Environmental Licenses and Permits

8. Licenses/Permits granted to the Project include the Environmental Permit (EP); Billing account for Disposal of Construction Waste, Registered as Chemical Waste Producer and Construction Noise Permits.

Environmental Mitigation Implementation Schedule

9. According to the EIA Report Section 3.74, 4.56 and 13.44, air quality, noise and landscape and visual would be the key environmental issues and mitigation measures shall be implemented during the construction phase. Details of the implementation of mitigation measures are provided in the **Appendix G**.

Key Information in the Reporting Quarter

10. Summary of key information in the reporting quarter is tabulated in **Table II**.

Table II Summary Table for Key Information in the Reporting Quarter

Event		Event Details Action	Action	Status	Remark
Event	Number	Nature	Taken	Status	
Complaint received	0		N/A	N/A	
Status of submissions covering the reporting quarter	2	Monthly EM&A Reports from December 2019 and January 2020	Submitted to IEC for verification	No Comment	
Notifications of any summons & prosecutions received	0		N/A	N/A	

Summary of Complaints and Prosecutions

- 11. No environmental complaint and prosecution was received for the Project in the reporting quarter.
- 12. There were no environmental complaint and prosecution received since the commencement of the Project. The Complaint Log is presented in **Appendix H.**
- 13. The environmental concerns in the coming months are mainly on chemicals and general refuse storage; dust generated from the excavated dusty materials; and wastewater generated from the construction works.

1. INTRODUCTION

Background

- 1.1 The Project 'Enhancement of Deodourisation System at SCISTW' under Contract No: DE/2018/17 mainly comprises the following major works:
 - Construction of foundation for enhanced deodourisation system;
 - Design, supply, installation, testing and commissioning of enhanced deodourisation systems and associated accessories;
 - Enhancement of isolation devices at chemically enhanced primary treatment (CEPT) tanks:
 - Modification of air ducts at CEPT tanks;
 - Enhancement of sealing performance of existing covers for CEPT tanks; and
 - Any associated works as necessary to complete the above items.
- 1.2 The general location plan of the Project is shown in **Figure 1**.
- 1.3 The Project is under Harbour Area Treatment Scheme (HATS) Stage 2A and is a designated project with Register No.: AEIAR-121/2008. The current works under the Project at SCISTW for HATS 2A are covered by the Environmental Permit (Permit No. EP-322/2008/G), which was issued on 9th May 2014 by the Environmental Protection Department (hereinafter called EPD) to the Drainage Services Department (hereinafter called the DSD) as the Permit Holder.
- 1.4 The environmental monitoring works in the Project were covered by the ET for the Contract: DC/2009/10.
- 1.5 Bestwise SFK Joint Venture (hereafter called the BSJV) was commissioned by the DSD to undertake the construction of the Contract No. DE/2018/17 "Enhancement of Deodourisation System at SCISTW". The date of commencement of construction of the Project is 9th July 2019.
- 1.6 Wellab Limited was commissioned by BSJV to undertake the Environmental Monitoring and Audit (EM&A) works for the project and was appointed as the Environmental Team (ET) of the Project under Condition 2.1 of the EP. The date of commencement of EM&A works is 2nd September 2019. The Project cover the environmental monitoring works at monitoring stations AM6a, AM7, AM8, NM5 and NM6.
- 1.7 This is the 2nd quarterly EM&A report summarizing the EM&A works conducted for the Project in December 2019 to February 2020.

Project Organizations

1.8 The contacts of the Project are shown in **Table 1.1** and the organization chart of ET for Contract is shown in **Figure 2**.

Environmental Officer

2620 0070

Table 1.1

Tubic III	ncj i roject co	1100000		
Party	Role	Name	Position	Phone No.
Ove Arup & Partners Hong	Project Management's	Mr. Edmund Chow	Senior Resident Engineer	2370 4311
Kong Ltd	Representative	Mr. Kevin Cheung	ER's Coordinator	3925 6506
	Environmental Team	Dr. Priscilla Choy	ET Leader	2151 2089
Wellab		Mr. C.M. Li / Mr. Howard Chan	Project Coordinator	2151 2073
Mott MacDonald	Independent Environmental Checker	Independent		2828 5757
Bestwise –		Mr. Ken Chan	Site Agent	2620 0070

Summary of EM&A Requirements

Contractor

1.9 The EM&A programme requires construction phase monitoring for air quality and construction noise, landscape and visual and environmental site audit. The EM&A requirements for each parameter are described in the following sections, including:

Mr. Leo Leung

- All monitoring parameters;
- Action and Limit levels for all environmental parameters;

Key Project Contacts

• Event Action Plans:

SFK Joint

Venture

- Environmental mitigation measures, as recommended in the project EIA study final report; and
- Environmental requirements in contract documents.
- 1.10 The advice on the implementation status of environmental protection and pollution control/mitigation measures is summarized in **Section 4** of this report.
- 1.11 This report presents the monitoring results, observations, locations, equipment, period, for required monitoring parameter namely air quality, noise and audit works conducted for the Project for December 2019 to February 2020.

2. AIR QUALITY

Monitoring Requirements

2.1 1-hour and 24-hour TSP monitoring were conducted to monitor the air quality. **Appendix A** shows the established Action/Limit Levels for the environmental monitoring works.

Monitoring Locations

2.2 Three designated monitoring stations, AM6a, AM7 and AM8 were selected for impact dust monitoring for the Project. **Table 2.1** describes the air quality monitoring locations, which are also depicted in **Figure 1**.

Table 2.1 Locations for Air Quality Monitoring

Monitoring Station	Monitored by	Location of Measurement
AM6a		Works site boundary
AM7	DC/2009/10	North West Kowloon Sewage Pumping Station
AM8		Block A of Government Dockyard

Monitoring Parameters, Frequency and Duration

2.3 **Table 2.2** summarizes the monitoring parameters and frequencies of impact dust monitoring for the whole construction period. The air quality monitoring schedule for the reporting period could be referred to monthly reports.

Table 2.2 Impact Dust Monitoring Parameters, Frequency and Duration

Monitoring Station	Parameter	Period	Frequency
All monitoring	1-hour TSP	0700-1900 hrs	3 times/ every 6 days
locations	24-hour TSP	0000-2400 hrs	once in every 6 days

Monitoring Methodology and QA/QC Procedure

- 2.4 The monitoring methodology and QA/QC procedures are presented in Section 2.5 2.15 of monthly report of Contract DC/2009/10.
- 2.5 The general weather conditions (i.e. sunny, cloudy or rainy) were recorded by the field staff's observation on the monitoring day.

Results and Observations

- 2.6 All 1-hour and 24-hour TSP monitoring was conducted as scheduled in the reporting quarter. No Action/Limit Level exceedance was recorded. Summary of exceedance is presented in **Appendix B**.
- 2.7 The graphical plots of the 1-hour and 24-hour TSP monitoring results are shown in **Appendix C**.
- 2.8 According to field observations during site inspection, the identified dust sources at the monitoring stations were mainly from loading of material, vehicles movement, dust generation from the excavated dusty materials and construction works of other Contract and this Contract in the site.

3. NOISE

Monitoring Requirements

3.1 Two noise monitoring stations, namely NM5 and NM6 was designated in the EM&A Manual for impact monitoring. **Appendix A** shows the established Action and Limit Levels for the environmental monitoring works.

Monitoring Locations

3.2 Noise monitoring was conducted at two designated monitoring stations as listed in **Table 3.1.**

Table 3.1 Location of Noise Monitoring Stations

Monitoring Station	Monitored By	Location of Measurement	
NM5		Near FSD Diving Rescue and Training Centre	
NM6	NM6 DC/2009/10	Customs' Marine Base (Block H of Government Dockyard) Rooftop	

Monitoring Parameters, Frequency and Duration

3.3 **Table 3.2** summarizes the monitoring parameters, frequency and total duration of monitoring. The noise monitoring schedule could be referred to monthly reports of the respective contracts.

Table 3.2 Noise Monitoring Parameters, Frequency and Duration

Monitoring Stations	Parameter	Period	Frequency
NM5	L _{eq} (30 min.) dB(A)	0700-1900 hrs. on weekdays	Weekly Weekly Monitoring to be conducted during the construction works
NM6	L _{eq} (5 min.) dB(A)	During restricted hours	conducted during the

Monitoring Methodology and QA/QC Procedures

3.4 The monitoring methodology and QA/QC procedure could be referring to Section 3 of the monthly report for Contract DC/2009/10.

Results and Observations

- 3.5 The construction noise monitoring at the designated location was conducted by the ET of Contract DC/2009/10 as scheduled in the reporting quarter. The Graphical presentation of the noise monitoring result was shown in **Appendix D**.
- 3.6 No Action/Limit Level exceedance was recorded in the reporting quarter. Summary of exceedance is presented in **Appendix B.**
- 3.7 The major noise sources identified at the designated noise monitoring stations were generated by on-site vehicle movement and construction equipment from the Project, as well as construction activities from other and this Contract in Stonecutter Island STW.

4. ENVIRONMENTAL AUDIT

Site Audits

- 4.1 Site audits were carried out on a weekly basis to monitor the timely implementation of proper environmental management practices and mitigation measures in the Project site.
- 4.2 13 environmental site audits were conducted by ET and 3 IEC site audits were conducted for the Project in reporting quarter. No non-compliance was observed during the site audits.
- 4.3 Site inspections were undertaken to ensure and check that the implementation and maintenance of landscape and visual mitigation measures are being properly carried out in the reporting quarter in accordance to section 14.1 of the EM&A Manual. No non-compliance was observed during the site inspections.

Review of Environmental Monitoring Procedures

4.4 The monitoring works were conducted by the monitoring teams of Contracts DC/2009/10. The monitoring procedures have been reviewed monthly.

Status of Environmental Licensing and Permitting

4.5 All permits/licenses obtained for the Contract DC/2009/10 are summarized in **Table 4.1**.

 Table 4.1
 Summary of Environmental Licensing and Permit Status

Reference	Valid	Period	Dotoilo	Status				
Number	From	To	Details	Status				
Water Dischar	Water Discharge License							
N/A	N/A	N/A	N/A	N/A				
Registered Cho	emical Waste	e Producer		•				
WPN5213-269- B2565-01	N/A	N/A	The application was approved on 14-8-2019.	Valid				
Billing Accoun	it for Dispos	al of Constru	iction Waste					
CSW03680	6/8/2019	N/A	The application was approved on 6-8-2019.	Valid				
Notification of	Works Und	er APCO		,				
447348	N/A	N/A	Notice form received by EPD on 17-7-2019.	N/A				
Construction 1	Construction Noise Permit							
GW- RW0478-19	04/10/2019	26/03/2020	The application was approved on 30-9-2019	Valid				

Waste Management Status

4.6 The amount of Inert and Non Inert wastes generated by the construction activities of the Project in the reporting quarter is summarized in the waste flow table as shown in **Appendix E.**

Implementation Status of Environmental Mitigation Measures

- 4.7 Details of the implementation of mitigation measures are provided in the **Appendix G**.
- 4.8 During the weekly environmental site inspections in the reporting period, no non-conformance was identified. The observations of the site audit for the Projects are summarized in **Table 4.2a-c.**

Table 4.2a: Observations and Recommendations of Site Audits (December 2019)

Parameters	Ref. Number	Observations	Follow Up Action
Water Quality	N/A	There was no observation in the reporting period.	N/A
	191128-R02		
	191205-R01	Contractor was reminded to replace the NRMM label on the generator.	The NRMM label on generator was replaced.
	191211-R03		
Air Quality	191211-R01	Dusty materials was observed on	
	191219-R01	haul road near DOU1. Contractor was reminded to clear the dusty	The dusty material on the haul road was cleared.
	191224-R01	materials to avoid dust generation.	
	191230-R01	NRMM label should be displayed on the air compressor at DOU2.	Follow up action will be reported in the next reporting period.
	191128-O01		
Waste/ Chemical Management	191205-O01	Drip tray should be provided for chemical storage to prevent leakage. (DOU5)	Drip tray was provided for chemical storage and the chemical near the control panel was cleared.
8	191211-O02	, ,	
Landscape and Visual			N/A
Noise	N/A	There was no observation in the reporting period.	N/A
Permit/ Licenses	N/A	There was no observation in the reporting period.	N/A

Table 4.2b: Observations and Recommendations of Site Audits (January 2020)

Parameters	Ref. Number	Observations	Follow Up Action
Water Quality	N/A	There was no observation in the reporting period.	N/A
Air	200115-O02	The bags of cement at DOU2 and DOU5 should be covered entirely to prevent dust generation.	The bags of cement at DOU2 and DOU5 were covered.
Quality	200123-O01	Contractor was reminded to clean the mud at DOU1R to prevent flooding.	The mud at DOU1R was cleaned.
Waste/	200115-O01	Chemical waste at DOU1 should be disposed of properly.	No chemical waste was observed at DOU1.
Chemical Management	200123-R01	The chemical waste container should be locked.	Follow up action will be reported in the next reporting period.
	200130-R01	be locked.	in the next reporting period.
Landscape and Visual	N/A	There was no observation in the reporting period.	N/A
Noise	N/A	There was no observation in the reporting period.	N/A

Parameters	Ref. Number	Observations	Follow Up Action
Permit/ Licenses	N/A	There was no observation in the reporting period.	N/A

Table 4.2c: Observations and Recommendations of Site Audits (February 2020)

Parameters	Ref. Number	Observations	Follow Up Action
Water Quality	N/A	There was no observation in the reporting period.	N/A
Air Quality	N/A	There was no observation in the reporting period.	N/A
Waste/ Chemical	200130-R01	The chemical waste container should be locked.	The chemical waste container was locked.
Management Management	200227-R02	The chemical waste container should be locked.	Follow-up action will be reported in the next reporting period.
Landscape and Visual	N/A	There was no observation in the reporting period.	N/A
Noise	200227-R01	Compressors should be operate with doors closed.	Follow-up action will be reported in the next report period.
Permit/ Licenses	N/A	There was no observation in the reporting period.	N/A

Implementation Status of Event Action Plans

4.9 The Event Action Plans for air quality and noise are presented in **Appendix F.**

1-hr TSP

4.10 No Action/Limit Level exceedance was recorded in the reporting quarter.

<u>24-hr TSP</u>

4.11 No Action/Limit Level exceedance was recorded in the reporting quarter.

Construction Noise

4.12 No Action/Limit Level exceedance was recorded in the reporting quarter.

Landscape and Visual

4.13 No non-compliance was recorded in the reporting quarter.

Summary of Complaints and Prosecutions

- 4.14 No environmental complaint and prosecution was received for the Project in the reporting quarter.
- 4.15 There were no environmental complaint and prosecution received since the commencement of the Project. The Complaint Log is presented in **Appendix H**.

5. FUTURE KEY ISSUES

Key Issues for the Coming Months

- 5.1 Key environmental issues in the coming months include:
 - Storage of chemicals/fuel and chemical waste/waste oil on-site;
 - Leakage of oil from equipment;
 - Dust generation should be mitigated by adequate water spraying, especially in dry days;
 - Stockpile should be properly covered by tarpaulin or impervious materials to mitigate dust generation;
 - Noise from operation of equipment and machinery on-site.
 - Silty surface runoff generated from the site area: and
 - Silt and dust getting into the public area by the leaving site vehicles at the site exits without adequate wheel washing facilities.

Construction Program for the Coming Quarter

5.2 The tentative construction program is provided in **Appendix I.**

6. CONCLUSIONS AND RECOMMENDATIONS

Conclusions

6.1 Environmental monitoring and audit works were performed in the reporting quarter and all monitoring results were checked and reviewed.

1-hour TSP Monitoring

6.2 All 1-hour TSP monitoring was conducted as scheduled in the reporting quarter. No Action/Limit Level exceedance was recorded.

24-hour TSP Monitoring

6.3 All 24-hour TSP monitoring was conducted as scheduled in the reporting quarter. No Action/Limit Level exceedance was recorded.

Construction Noise Monitoring

6.4 All construction noise monitoring was conducted as scheduled in the reporting quarter. No Action/Limit Level exceedance was recorded.

Environmental Audit

6.5 Environmental site audits were conducted as weekly basis in the reporting quarter. No non-compliance was recorded.

Complaint and Prosecution

6.6 No environmental complaint and prosecution was received in the reporting quarter.

Recommendations for the coming reporting period:

6.7 The following recommendations were made for the coming reporting period:

Air Quality

- To provide adequate water spray on site;
- To mitigate dust generation by adequate water spraying or covering by tarpaulin during dry days;
- To regularly maintain the machinery and vehicles on site;
- To follow up any exceedance caused by the construction works; and
- Non-Road Mobile Machinery (NRMM) labels must be demonstrated on the registered equipment for inspection.

Noise

- To inspect the noise sources inside the site;
- To follow up any exceedance caused by the construction works;
- To space out noisy equipment and position the equipment as far away as possible from

sensitive receivers:

- To provide temporary noise barriers for operations of noisy equipment near the noise sensitive receivers in an appropriate location.
- To provide adequate lubricant on mechanical equipments to reduce frictional noise; and
- To well maintain the mechanical equipments / machineries to avoid abnormal noise nuisance.

Water Quality

- To identify any discharge of wastewater from the construction site;
- To provide adequate temporary drainage system with adequate capacity;
- To provide adequate wastewater treatment facilities to treat the wastewater generated during construction works and heavy rain;
- To properly cover the stockpile and slope to prevent the generation of surface runoff; and
- To avoid water accumulation on site and carry out larviciding against mosquito breeding for stagnant water when mosquito larvae are observed.

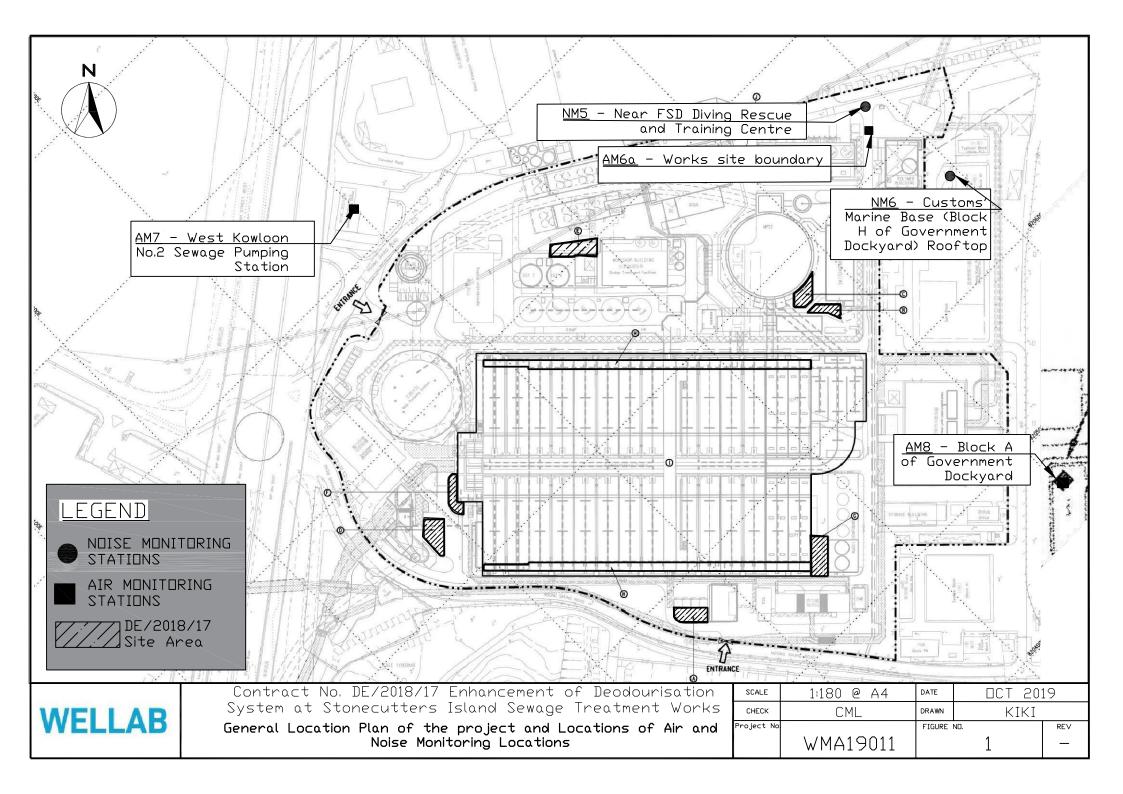
Waste/Chemical Management

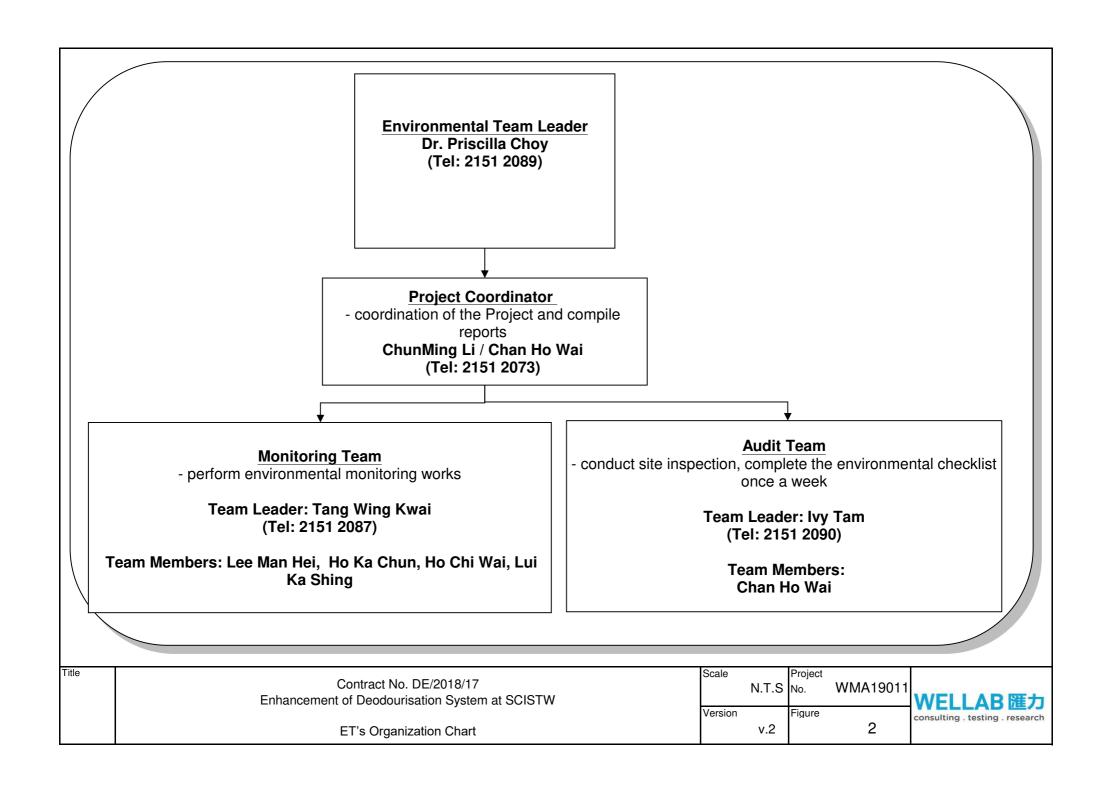
- To provide proper rubbish bins / skips for waste collection;
- To check for any accumulation of wasted materials or rubbish on site;
- To provide adequate chemical waste storage area on site;
- To avoid any discharge or accidental spillage of chemical waste or oil directly from the equipment; and
- To avoid improper handling or storage of oil drum on site.

Landscape and Visual

- To erect and maintain the protection fence around the retaining tree; and
- To avoid any heavy materials placed into tree protection zone.

FIGURES





APPENDIX A
ACTION AND LIMIT LEVELS FOR AIR
QUALITY AND NOISE QUALITY

Appendix A Action and Limit Levels

Table A-1 Action and Limit Levels for 1-Hour TSP and 24-Hour TSP

Manitanina Stationa	Action Le	vel (μg/m³)	Limit Level (μg/m³)		
Monitoring Stations	1-hour	24-hour	1-hour	24-hour	
AM6a	346	196	500	260	
AM7	322	207	500	260	
AM8	307	158	500	260	

Table A-2 Action and Limit Level for Construction Noise

Monitoring Stations	Time Period	Action Level	Limit Level in dB(A)
	0700-1900 hours on normal weekdays	When one documented complaint is received	75
NM5 NM6	Evening Time of normal weekdays and General Holidays: All days during the evening (1900 to 2300 hours), and general holidays (including Sundays) during the daytime and evening (0700 to 2300 hours)	N/A	70(1)

Notes: If works are to be carried out during restricted hours, the conditions stipulated in the Construction Noise Permit (CNP) issued by the Noise Control Authority have to be followed.

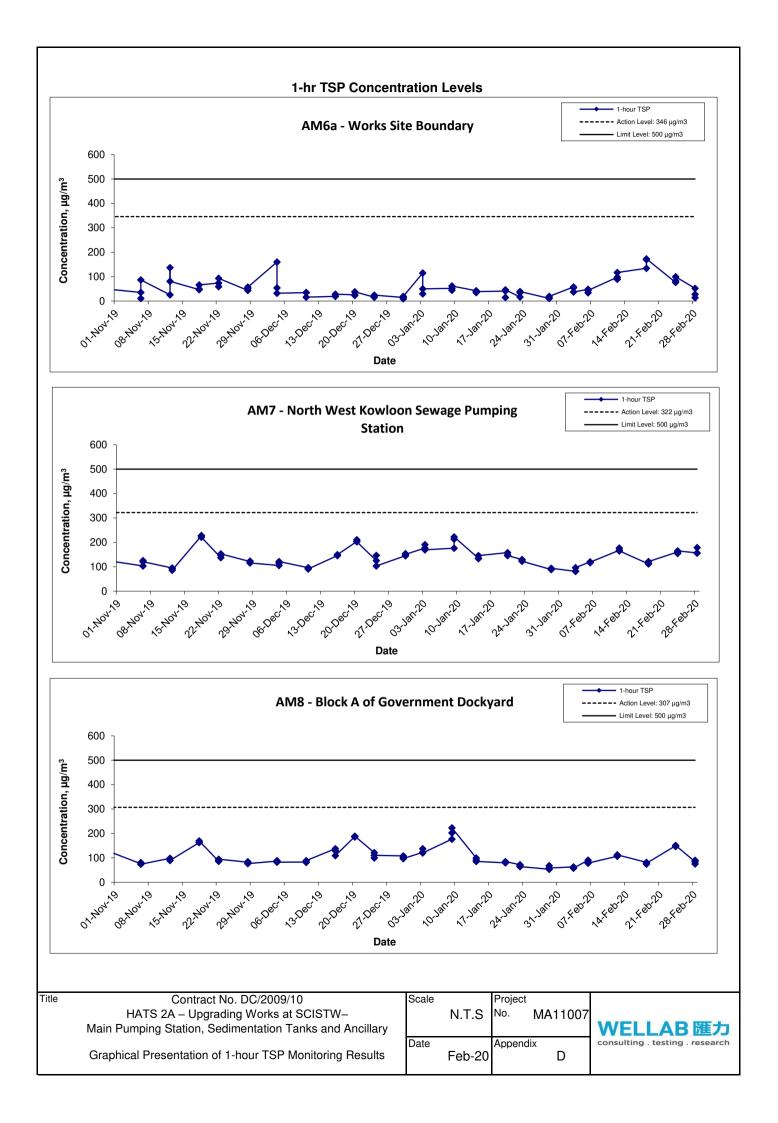
APPENDIX B SUMMARY OF EXCEEDANCE

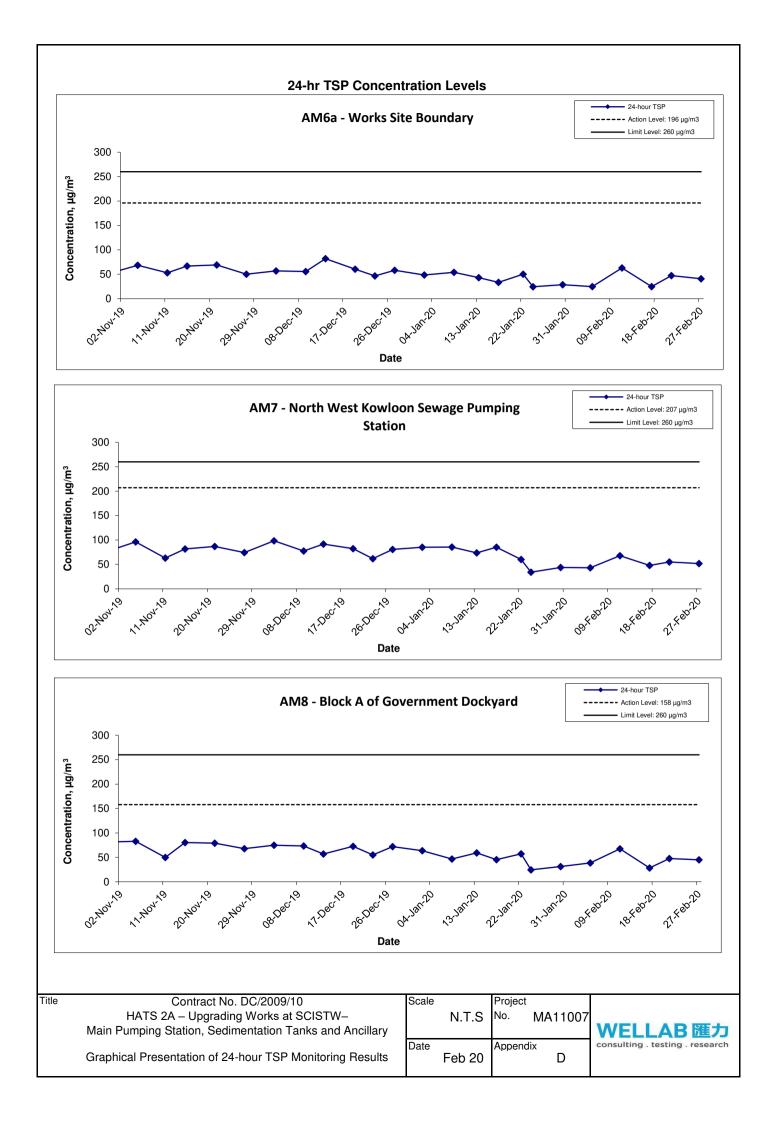
APPENDIX B – SUMMARY OF EXCEEDANCE

Reporting Quarter: December 2019 to February 2020

- a) Exceedance Report for 1-hr TSP (NIL)
- b) Exceedance Report for 24-hr TSP (NIL)
- c) Exceedance Report for Construction Noise (NIL)

APPENDIX C 1-HOUR AND 24-HOUR TSP GRAPHICAL PRESENTATION

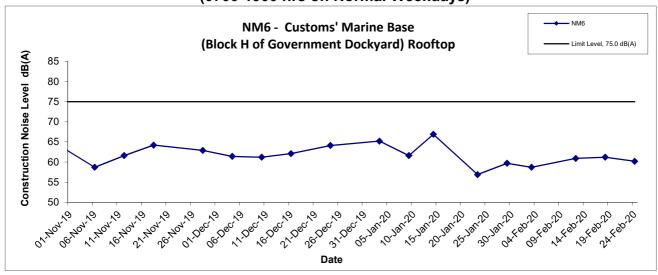


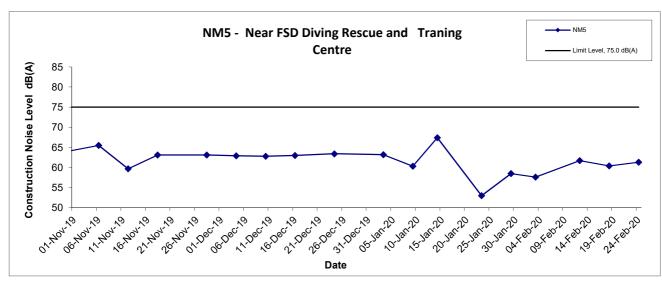


APPENDIX D NOISE MONITORING GRAPHICAL PRESENTATIONS

Noise Levels

(0700-1900 hrs on Normal Weekdays)





Title	Contract No. DC/2009/10 HATS 2A – Upgrading Works at SCISTW–	Scale	N.T.S	Project No.	MA11007	VA/ELLAD PET
	Main Pumping Station, Sedimentation Tanks and Ancillary	Date		Append	div	WELLAB 進力 consulting . testing . research
	Graphical Presentation of Noise Monitoring Result	Date	Feb 20	Дррепс	E	

APPENDIX E SUMMARY OF AMOUNT OF WASTE GENERATED

Name of Department:	DSD		Contract No. :	DE/2018/17
		Mandala Camana wa Wasta Flam Table for	2010 (

Monthly Summary Waste Flow Table for 2019 (year)

		Actual Quantities of	inert C&D Mate	erials Generated	d Monthly		Actual Quantities of C&D Materials Generated Monthly				
Month	Total Quantity	Hard Rock and Large	Reused in the	Reused in	Disposed as	Imported	Metals	Paper/	Plastics	Chemical	Other, e.g.
Monui	Generated	Broken Concrete	Contract	other Projects	Public Fill	Fill		cardboard	(see Note 3)	Waste	general refuse
	(In '000m ³)	(In '000kg)	(In '000kg)	(In '000kg)	(In '000kg)	(In '000m ³)					
Jan											
Feb											
Mar						N/A					
Apr						14/1					
May											
June											
Sub-total	0.000	0.000	0.000	0.000	0.000	0.000	0.000	0.000	0.000	0.000	0.000
July	0.000	0.000	0.000	0.000	0.000	0.000	0.000	0.000	0.000	0.000	0.000
Aug	0.052	0.052	0.000	0.000	0.052	0.000	0.000	0.000	0.000	0.000	0.000
Sep	0.048	0.048	0.000	0.000	0.048	0.000	4.120	0.000	0.000	0.000	0.000
Oct	0.087	0.087	0.000	0.000	0.087	0.000	5.120	0.000	0.000	0.000	0.000
Nov	0.114	0.114	0.000	0.000	0.114	0.000	2.290	0.000	0.000	0.000	0.001
Dec	0.204	0.204	0.000	0.000	0.204	0.000	0.000	0.000	0.000	0.000	0.001
Total	0.506	0.506	0.000	0.000	0.506	0.000	11.530	0.000	0.000	0.000	0.002
Total since commence ment of project	0.506	0.506	0.000	0.000	0.506	0.000	11.530	0.000	0.000	0.000	0.002

Notes:

- (1) The performance targets are given in PS Clause 25.37(14).
- (2) The waste flow table shall also include C&D materials that are specified in the Contract to be imported for use at the Site.
- (3) Plastics refer to plastic bottles/containers, plastic sheets/foam from packaging material
- (4) The conversion factor for tonne to m³ for inert C&D materials is 1.9 tonne/m³.
- (5) The conversion factor for tonne to m³ for general refuse is 1.8 tonne/m³.

Name of Department:	DSD		(Contract No. : _	DE/2018/17
_		Monthly Summary Waste Flow Table for	2020	(year)	

		Actual Quantities of	inert C&D Mate	erials Generated	d Monthly		Actu	ıal Quantities of C	C&D Materials	Generated M	onthly
Month	Total Quantity	Hard Rock and Large	Reused in the	Reused in	Disposed as	Imported	Metals	Paper/	Plastics	Chemical	Other, e.g.
Monui	Generated	Broken Concrete	Contract	other Projects	Public Fill	Fill		cardboard	(see Note 3)	Waste	general refuse
	(In '000m ³)	(In '000kg)	(In '000kg)	(In '000kg)	(In '000kg)	(In '000m ³)					
Jan	0.209	0.209	0.000	0.000	0.209	0.000	0.000	0.000	0.000	0.000	0.001
Feb	0.210	0.210	0.000	0.000	0.210	0.000	0.000	0.000	0.000	0.000	0.001
Mar											
Apr											
May											
June											
Sub-total	0.420	0.420	0.000	0.000	0.420	0.000	0.000	0.000	0.000	0.000	0.002
July											
Aug											
Sep											
Oct											
Nov											
Dec											
Total	0.420	0.420	0.000	0.000	0.420	0.000	0.000	0.000	0.000	0.000	0.002
Total since commence ment of project		0.925	0.000	0.000	0.925	0.000	11.530	0.000	0.000	0.000	0.004

Notes:

- (1) The performance targets are given in PS Clause 25.37(14).
- (2) The waste flow table shall also include C&D materials that are specified in the Contract to be imported for use at the Site.
- (3) Plastics refer to plastic bottles/containers, plastic sheets/foam from packaging material
- (4) The conversion factor for tonne to m³ for inert C&D materials is 1.9 tonne/m³.
- (5) The conversion factor for tonne to m³ for general refuse is 1.8 tonne/m³.

APPENDIX F EVENT ACTION PLANS

APPENDIX F – Event / Action Plans

Table F-1 Event / Action Plan For Air Quality

	ACTION			
EVENT	ET	IEC	ER	CONTRACTOR
ACTION LEVEL				
1. Exceedance for	1. Identify source, investigate the	1. Check monitoring data	1. Notify Contractor.	1. Rectify any unacceptable
one sample	causes of exceedance and propose	submitted by ET;		practice;
	remedial measures;	2. Check Contractor's working		2. Amend working methods if
	2. Inform IEC and ER;	method.		appropriate.
	3. Repeat measurement to confirm			
	finding;			
	4. Increase monitoring frequency to			
	daily.			
2. Exceedance for	1. Identify source;	1. Check monitoring data	1. Confirm receipt of notification	1. Submit proposals for
two or more	2. Inform IEC and ER;	submitted by ET;	of failurein writing;	remedial to ER within 3
consecutive	3. Advise the ER on the	2. Check Contractor's working	2. Notify Contractor;	working days of notification;
samples	effectiveness of the proposed	method;	3. Ensure remedial measures	2. Implement the agreed
	remedial measures;	3. Discuss with ET and Contractor	properly implemented	proposals;
	4. Repeat measurements to confirm	on possible remedial measures;		3. Amend proposal if
	findings;	4. Advise the ET on the		appropriate
	5. Increase monitoring frequency to	effectiveness of the		
	daily;	proposed remedial measures;		
	6. Discuss with IEC and Contractor	5. Supervise Implementation of		
	on remedial	remedial measures.		
	actions required;			
	7. If exceedance continues, arrange			
	meeting with IEC and ER;			
	8. If exceedance stops, cease			
	additional monitoring			

	ACTION			
EVENT	ET	IEC	ER	CONTRACTOR
LIMIT LEVEL				
1. Exceedance for	1. Identify source, investigate the	1. Check monitoring data	1. Confirm receipt of	1. Take immediate action to
one sample	causes of exceedance and propose	submitted by ET;	notification of failure in	avoid further exceedance;
	remedial measures;	2. Check Contractor's working	writing;	2. Submit proposals for
	2. Inform ER, Contractor and EPD;	method;	2. Notify Contractor;	remedial actions to IEC
	3. Repeat measurement to confirm	3. Discuss with ET and Contractor	3. Ensure remedial measures	within 3 working days of
	finding;	on possible remedial measures;	properly implemented	notification;
	4. Increase monitoring frequency to	4. Advise the ER on the		3. Implement the agreed
	daily;	effectiveness of the proposed		proposals;
	5. Assess effectiveness of	remedial measures;		4. Amend proposal if
	Contractor's remedial actions and	5. Supervise implementation of		appropriate
	keep IEC, EPD and ER informed of	remedial measures		
	the results.			
2. Exceedance for	1. Notify IEC, ER, Contractor and	Check monitoring data	1. Confirm receipt of	1. Take immediate action to
two or more	EPD;	submitted by ET;	notification of failure in	avoid further exceedance;
consecutive	2. Identify source;	2. Check Contractor's working	writing;	2. Submit proposals for
samples	3. Repeat measurement to confirm	method;	2. Notify Contractor;	remedial actions
	findings;	3. Discuss amongst ER, ET, and	3. In consolidation with the	to IEC within 3 working days
	4. Increase monitoring frequency to	Contractor on the potential	IEC, agree with the Contractor	of notification;
	daily;	remedial actions;	on the remedial measures to	3. Implement the agreed
	5. Carry out analysis of Contractor's	4. Review Contractor's remedial	be implemented;	proposals;
	working procedures to determine	actions whenever necessary to	4. Ensure remedial measures	4. Resubmit proposals if
	possible mitigation to be	assure their effectiveness and	properly implemented;	problem still not under

	ACTION			
EVENT	ET	IEC	ER	CONTRACTOR
	implemented;	advise the ER accordingly;	5. If exceedance continues,	control;
	6. Arrange meeting with IEC and	5. Supervise the implementation of	consider what portion of the	5. Stop the relevant portion of
	ER to discuss the remedial actions	remedial measures.	work is responsible and	works as determined by the
	to be taken;		instruct the Contractor to stop	ER until the exceedance is
	7. Assess effectiveness of		that portion of work until the	abated
	Contractor's remedial actions and		exceedance is abated.	
	keep IEC, EPD and ER informed of			
	the results;			
	8. If exceedance stops, cease			
	additional monitoring			

Table F-2 Event / Action Plan For Construction Noise

	ACTION											
EVENT	ET	IEC	ER	CONTRACTOR								
Action Level	1. Notify ER, IEC and Contractor;	1. Review the investigation	1. Confirm receipt of	1. Submit noise mitigation								
being	2. Carry out investigation;	results submitted by the ET;	notification of failure in writing;	proposals to IEC and ER;								
exceeded	3. Report the results of investigation to	2. Review the proposed	2. Notify Contractor;	2. Implement noise mitigation								
checeded	the IEC, ER and Contractor;	remedial measures by the	3. In consolidation with the IEC,	proposals								
	4. Discuss with the IEC and	Contractor and advise the ER	agree with the Contractor on the									
	Contractor on remedial measures	accordingly;	remedial measures to be									
	required;	3. Advise the ER on the	implemented;									
	5. Increase monitoring frequency to	effectiveness of the proposed	4. Supervise the implementation of									
	check mitigation effectiveness	remedial measures	remedial measures									
Limit Level	1. Inform IEC, ER, Contractor and	1. Discuss amongst ER, ET,	1. Confirm receipt of	1. Take immediate action to								
being	EPD;	and	notification of failure in writing;	avoid further exceedance;								
exceeded	2. Repeat measurements to confirm	Contractor on the potential	2. Notify Contractor;	2. Submit proposals for								
checeded	findings;	remedial actions;	3. In consolidation with the	remedial actions to IEC								
	3. Increase monitoring frequency;	2. Review Contractor's	IEC, agree with the Contractor on	and ER within 3 working								
	4. Identify source and investigate the	remedial	the remedial measures to be	days of notification;								
	cause of exceedance;	actions whenever necessary	implemented;	3. Implement the agreed								
	5. Carry out analysis of Contractor's	to assure their effectiveness	4. Supervise the implementation of	proposals;								
	working procedures;	and advise the ER accordingly.	remedial measures;	4. Submit further proposal if								
	6. Discuss with the IEC, Contractor		5. If exceedance continues,	problem still not under								
	and ER on remedial measures		consider stopping the Contractor to	control;								
	required;		continue working on that portion of	5. Stop the relevant portion								
	7. Assess effectiveness of Contractor's		work which causes the exceedance	of works as instructed by								
	remedial actions and keep IEC, EPD		until the exceedance is abated	the ER until the exceedance is								
	and ER informed of the results;			abated								
	8. If exceedance stops, cease											
	additional monitoring											

APPENDIX G ENVIRONMENTAL MITIGATION IMPLEMENTATION SCHEDULE (EMIS)

APPENDIX G IMPLEMENTATION SCHEDULE OF ENVIRONMENTAL MITIGATION MEASURES (EMIS)

Air Quality Skip hoist for material transport should be totally enclosed by impervious sheeting. Vehicle washing facilities should be provided at every vehicle exit point. The area where vehicle washing takes place and the section of the road between the	All construction sites	٨
Skip hoist for material transport should be totally enclosed by impervious sheeting. Vehicle washing facilities should be provided at every vehicle exit point. The area where vehicle washing takes place and the section of the road between the	All construction sites	
Skip hoist for material transport should be totally enclosed by impervious sheeting. Vehicle washing facilities should be provided at every vehicle exit point. The area where vehicle washing takes place and the section of the road between the	All construction sites	
Vehicle washing facilities should be provided at every vehicle exit point. The area where vehicle washing takes place and the section of the road between the	All construction sites	
The area where vehicle washing takes place and the section of the road between the		
C 1		۸
washing facilities and the exit point should be paved with concrete, bituminous materials or hardcore.		۸
Where a site boundary adjoins a road, streets or other areas accessible to the public, hoarding of not less than 2.4 m high from ground level should be provided along the entire length except for a site entrance or exit.		N/A
Use of regular watering, with complete coverage, to reduce dust emissions from exposed site surfaces and unpaved roads, particularly during dry weather.		۸
Side enclosure and covering of any aggregate or dusty material storage piles to reduce emissions. Where this is not practicable owing to frequent usage, watering shall be applied to aggregate fines.		۸
Open stockpiles shall be avoided or covered. Where possible, prevent placing dusty material storage piles near ASRs.		۸
Tarpaulin covering of all dusty vehicle loads transported to, from and between site locations.		۸
Imposition of speed controls for vehicles on unpaved site roads. Ten kilometers per hour is the recommended limit.		۸
Every stock of more than 20 bags of cement should be covered entirely by impervious sheeting placed in an area sheltered on the top and the 3 sides.		*
Every vehicle should be washed to remove any dusty materials from its body and wheels before leaving the construction sites.		۸
Instigation of an environmental monitoring and auditing program to monitor the construction process in order to enforce controls and modify method of work if dusty conditions arise.	All construction sites	۸
	where a site boundary adjoins a road, streets or other areas accessible to the public, hoarding of not less than 2.4 m high from ground level should be provided along the entire length except for a site entrance or exit. Use of regular watering, with complete coverage, to reduce dust emissions from exposed site surfaces and unpaved roads, particularly during dry weather. Side enclosure and covering of any aggregate or dusty material storage piles to reduce emissions. Where this is not practicable owing to frequent usage, watering shall be applied to aggregate fines. Open stockpiles shall be avoided or covered. Where possible, prevent placing dusty material storage piles near ASRs. Tarpaulin covering of all dusty vehicle loads transported to, from and between site locations. Imposition of speed controls for vehicles on unpaved site roads. Ten kilometers per hour is the recommended limit. Every stock of more than 20 bags of cement should be covered entirely by impervious sheeting placed in an area sheltered on the top and the 3 sides. Every vehicle should be washed to remove any dusty materials from its body and wheels before leaving the construction sites. Instigation of an environmental monitoring and auditing program to monitor the construction process in order to enforce controls and modify method of work if dusty	hardcore. Where a site boundary adjoins a road, streets or other areas accessible to the public, hoarding of not less than 2.4 m high from ground level should be provided along the entire length except for a site entrance or exit. Use of regular watering, with complete coverage, to reduce dust emissions from exposed site surfaces and unpaved roads, particularly during dry weather. Side enclosure and covering of any aggregate or dusty material storage piles to reduce emissions. Where this is not practicable owing to frequent usage, watering shall be applied to aggregate fines. Open stockpiles shall be avoided or covered. Where possible, prevent placing dusty material storage piles near ASRs. Tarpaulin covering of all dusty vehicle loads transported to, from and between site locations. Imposition of speed controls for vehicles on unpaved site roads. Ten kilometers per hour is the recommended limit. Every stock of more than 20 bags of cement should be covered entirely by impervious sheeting placed in an area sheltered on the top and the 3 sides. Every vehicle should be washed to remove any dusty materials from its body and wheels before leaving the construction sites. Instigation of an environmental monitoring and auditing program to monitor the construction process in order to enforce controls and modify method of work if dusty

EIA	Recommended Mitigation Measures	Location of the measure	Implementation Status
Ref.			
В	Airborne Noise		
4.56-	Use of quiet PME, movable barriers and acoustic mats.	All construction sites	٨
4.61			
4.67	Only well-maintained plant shall be operated on-site and plant shall be serviced regularly during the construction program.		۸
	Silencers or mufflers on construction equipment shall be utilized and shall be properly maintained during the construction program.		۸
	Mobile plant, if any, shall be sited as far away from NSRs as possible.		٨
	Machines and plant (such as trucks) that may be in intermittent use shall be shut down between works periods or shall be throttled down to a minimum.		۸
4.67	Plant known to emit noise strongly in one direction shall, wherever possible, be orientated so that the noise is directed away from the nearby NSRs.		۸
	Material stockpiles and other structures shall be effectively utilized, wherever practicable, in screening noise from on-site construction activities.		۸
С	Water Quality		
6.349 to 6.375	Construction Site Runoff and General Construction Activities The mitigation measures as outlined in the ProPECC PN 1/94 Construction Site Drainage should be adopted where applicable.	All construction sites	۸
6.376	Effluent Discharge There is a need to apply to EPD for a discharge licence for discharge of effluent from the construction site under the WPCO. The discharge quality must meet the requirements specified in the discharge licence. If monitoring of the treated effluent quality from the works areas is required during the construction phase of the Project, the monitoring should be carried out in accordance with the WPCO license which is under the ambit of regional office (RO) of EPD. Minimum distances of 100 m should be maintained between the discharge points of construction site effluent and the existing saltwater intakes. Accidental Spillage of Chemicals		^
3.377	Contractor must register as a chemical waste producer if chemical wastes would be produced from the construction activities. The Waste Disposal Ordinance (Cap 354) and its subsidiary regulations in particular the Waste Disposal (Chemical Waste) (General)		

EIA	Recommended Mitigation Measures	Location of the measure	Implementation Status
Ref.			
	Regulation should be observed and complied with for control of chemical wastes.		
6.378	Any service shop and maintenance facilities should be located on hard standings within a bunded area, and sumps and oil interceptors should be provided. Maintenance of vehicles and equipment involving activities with potential for leakage and spillage should only be undertaken within the areas appropriately equipped to control these discharges.		٨
6.379	 Disposal of chemical wastes should be carried out in compliance with the Waste Disposal Ordinance. The Code of Practice on the Packaging, Labelling and Storage of Chemical Wastes published under the Waste Disposal Ordinance details the requirements to deal with chemical wastes. General requirements are given as follows: Suitable containers should be used to hold the chemical wastes to avoid leakage or spillage during storage, handling and transport. Chemical waste containers should be suitably labelled, to notify and warn the personnel who are handling the wastes, to avoid accidents. Storage area should be selected at a safe location on site and adequate space should be allocated to the storage area. 		*
6.380	Construction Works in Close Proximity of Storm Drains or Seafront:	All construction sites	٨
	 To minimize the potential water quality impacts from the construction works located at or near any watercourse, the practices outlined below should be adopted where applicable. The use of less or smaller construction plants may be specified to reduce the disturbance to the storm water courses or marine environment. Temporary storage of materials (e.g. equipment, filling materials, chemicals and fuel) and temporary stockpile of construction materials should be located well away from any water courses during carrying out of the construction works. Stockpiling of construction materials and dusty materials should be covered and located away from any water courses. Construction debris and spoil should be covered up and/or disposed of as soon as possible to avoid being washed into the nearby water receivers. Construction activities, which generate large amount of wastewater, should be carried out in a distance away from the waterfront, where practicable. Proper shoring may need to be erected in order to prevent soil/mud from slipping into the storm culvert or sea. 		

EIA	Recommended Mitigation Measures	Location of the measure	Implementation Status
Ref.			
D	Waste Management		
9.107	Reusable steel or concrete panel shutters, fencing and hoarding and signboard should be used as a preferred alternative to items made of wood, to minimize wastage of wood. Attention should be paid to WBTC No. 19/2001 - Metallic Site Hoardings and Signboards to reduce the amount of timber used on construction sites. Metallic alternatives to timber are readily available and should be used rather than new timber. Precast concrete units should be adopted wherever feasible to minimize the use of timber formwork.	All construction sites	۸
9.109	All waste materials should be segregated into categories covering: • excavated materials suitable for reuse on-site; • excavated materials suitable for public filling facilities; • remaining C&D waste for landfill; • chemical waste; and • general refuse for landfill.	All construction sites	٨
9.113	Sort C&D waste from demolition of existing facilities to recover recyclable portions such as metals. Segregation and storage of different types of waste in different containers, skips or		٨
	stockpiles to enhance reuse or recycling of materials and their proper disposal.		
	Encourage collection of aluminum cans, PET bottles and paper by providing separate labeled bins to enable these wastes to be segregated from other general refuse generated by the work force.		۸
	Any unused chemicals or those with remaining functional capacity shall be recycled.		۸
	Proper storage and site practices to minimize the potential for damage or contamination of construction materials.		*
9.115	Nomination of an approved person, such as a site manager, to be responsible for good site practices, arrangements for collection and effective disposal to an appropriate facility, of all wastes generated at the site.		۸
	Training of site personnel in proper waste management and chemical waste handling procedures.		۸
9.115	Develop and provide toolbox talk for on-site sorting of C&D materials to enhance worker's awareness in handling, sorting, reuse and recycling of C&D materials.		۸
	Provision of sufficient waste disposal points and regular collection of waste.		۸
	Regular cleaning and maintenance programme for drainage systems, sumps and oil		۸

EIA	Recommended Mitigation Measures	Location of the measure	Implementation Status
Ref.			
	interceptors.		
9.125	Bentonite slurries used in diaphragm wall construction should be reconditioned and reused wherever practicable. The disposal of residual used bentonite slurry should follow the good practice guidelines stated in ProPECC PN 1/94 "Construction Site Drainage".	All construction sites	۸
9.131	Adequate number of portable toilets at temporary works areas or the PTWs to ensure that sewage from site staff would be properly collected.		٨
9.133	General refuse should be stored in enclosed bins, skips or compaction units separating from C&D material and disposed of at designated landfill.		۸
9.135	The recyclable component of the municipal waste generated by the workforce, such as aluminum cans, paper and cleansed plastic containers should be separated from other waste. Provision and collection of recycling bins for different types of recyclable waste should be set up by the Contractor. The Contractor should also be responsible for arranging recycling companies to collect these materials.		۸
9.137	If chemical wastes are produced at the construction site, the Contractor would be required to register with the EPD as a chemical waste producer and to follow the guidelines stated in the Code of Practice on the Packaging, Labelling and Storage of Chemical Wastes. Good quality containers compatible with the chemical wastes should be used, and incompatible chemicals should be stored separately. Appropriate labels should be securely attached on each chemical waste container indicating the corresponding chemical characteristics of the chemical waste, such as explosive, flammable, oxidizing, irritant, toxic, harmful, corrosive, etc. The Contractor shall use a licensed collector to transport and dispose of the chemical wastes, to either the approved Chemical Waste Treatment Centre, or another licensed facility, in accordance with the Waste Disposal (Chemical Waste) (General) Regulation.		۸
9.142	Prior to excavation of the marine deposit layer, the deposit should be tested in accordance with the ETWB TC(W) No. 34/2002 and the results should be presented in a Preliminary Sediment Quality Report. The marine deposit should be disposed of at the disposal site designated by the Marine Fill Committee (MFC) or Director of Environmental Protection (DEP) depending on the test results.		N/A

EIA	Recommended Mitigation Measures	Location of the measure	Implementation Status
Ref.			
E	Terrestrial Ecology		
10.94	To implement effective noise mitigation measures as recommended in Section 4 of EIA.	All construction sites	N/A
10.95	Dust control practices such as regular watering, complete coverage of any aggregate or dusty material storage piles, and re-schedule of dusty activities during high-wind conditions as well as other measures recommended in Section 3 of EIA, should be implemented.		۸
10.96	Fences/hoardings should be erected and installed along the boundary of the works areas.		٨
10.97	Standard good site practices as suggested in Section 10 of EIA should be implemented.		N/A
10.98	Provision of proper drainage system and runoff control measures such as use of sand/silt traps, oil/grease separators, sedimentation tanks, etc.		۸
F	Landscape and Visual		
Table 13.7	Topsoil, where identified, should be stripped and stored for re-use in the construction of the soft landscape works, where practical.	All construction sites	۸
	Existing trees to be retained on site should be carefully protected during construction.		٨
	Trees unavoidably affected by the works should be transplanted where practical.		٨
	Compensatory tree planting should be provided to compensate for felled trees.		٨
	Control of night-time lighting.		٨
Table	Erection of decorative screen hoarding compatible with the surrounding setting.	All construction sites	N/A
13.7			
G	Marine Ecology		
11.137	To minimize the potential indirect impacts on water quality from construction site runoff and various construction activities, the practices outlined in ProPECC PN 1/94 Construction Site Drainage should be adopted.	All construction sites	۸
Н	Hazard to Life		
14A.201	Limiting use of cranes in terms of locations, lifting height, swing angle and setting up safety zone.	Exact location will be determined on construction site by the engineer	۸

Remarks:	^ Compliance of mitigation measure;
	N/A Not Applicable;
	* Recommendation was made during site audit but
	improved/rectified by the contractor.
	# Recommendation was made during site audit and to be
	improved / rectified by the contractor.
	X Non-compliance of mitigation measure;
	Non-compliance but rectified by the contractor;

APPENDIX H COMPLAINT LOG

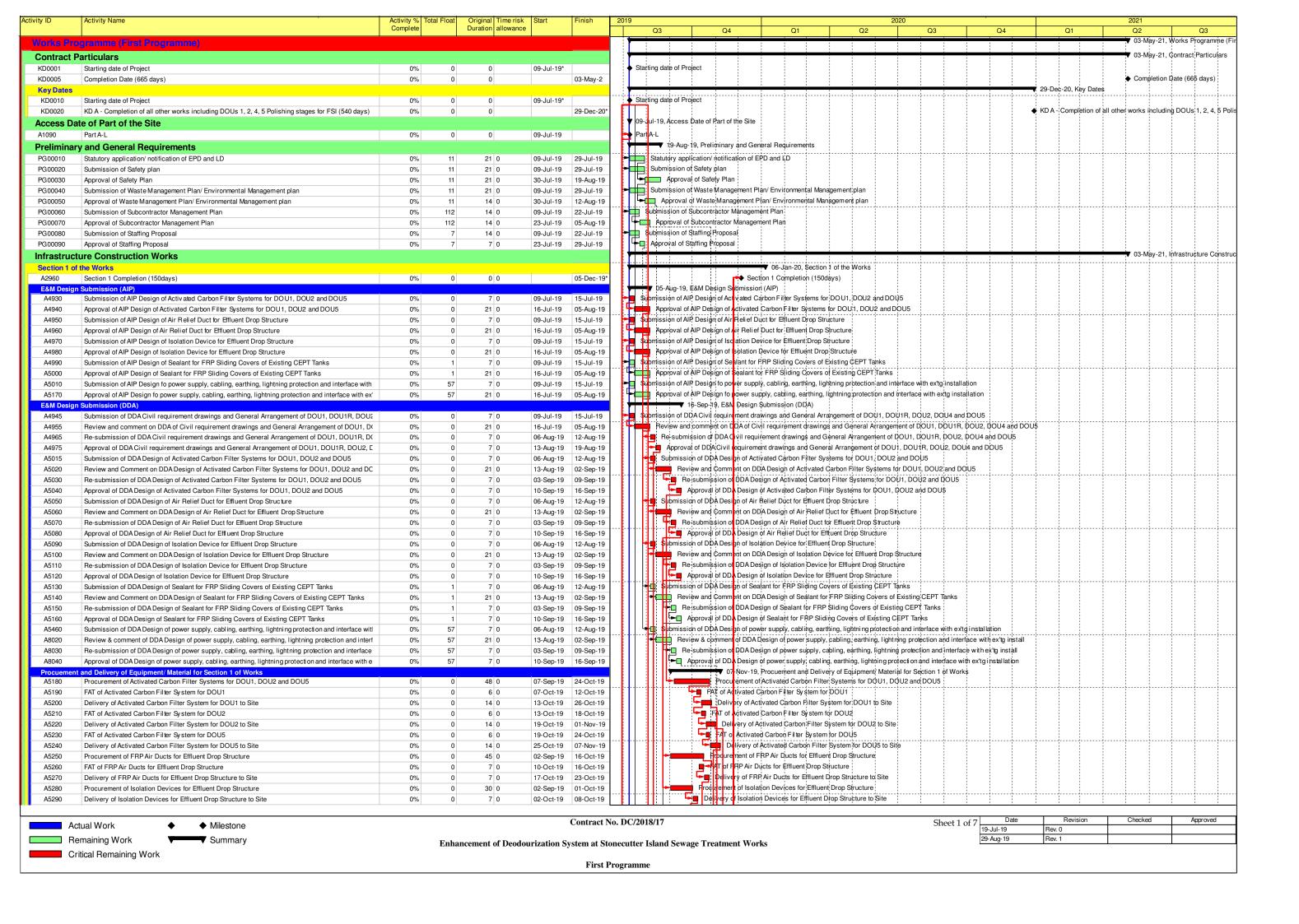
APPENDIX H – COMPLAINT LOG

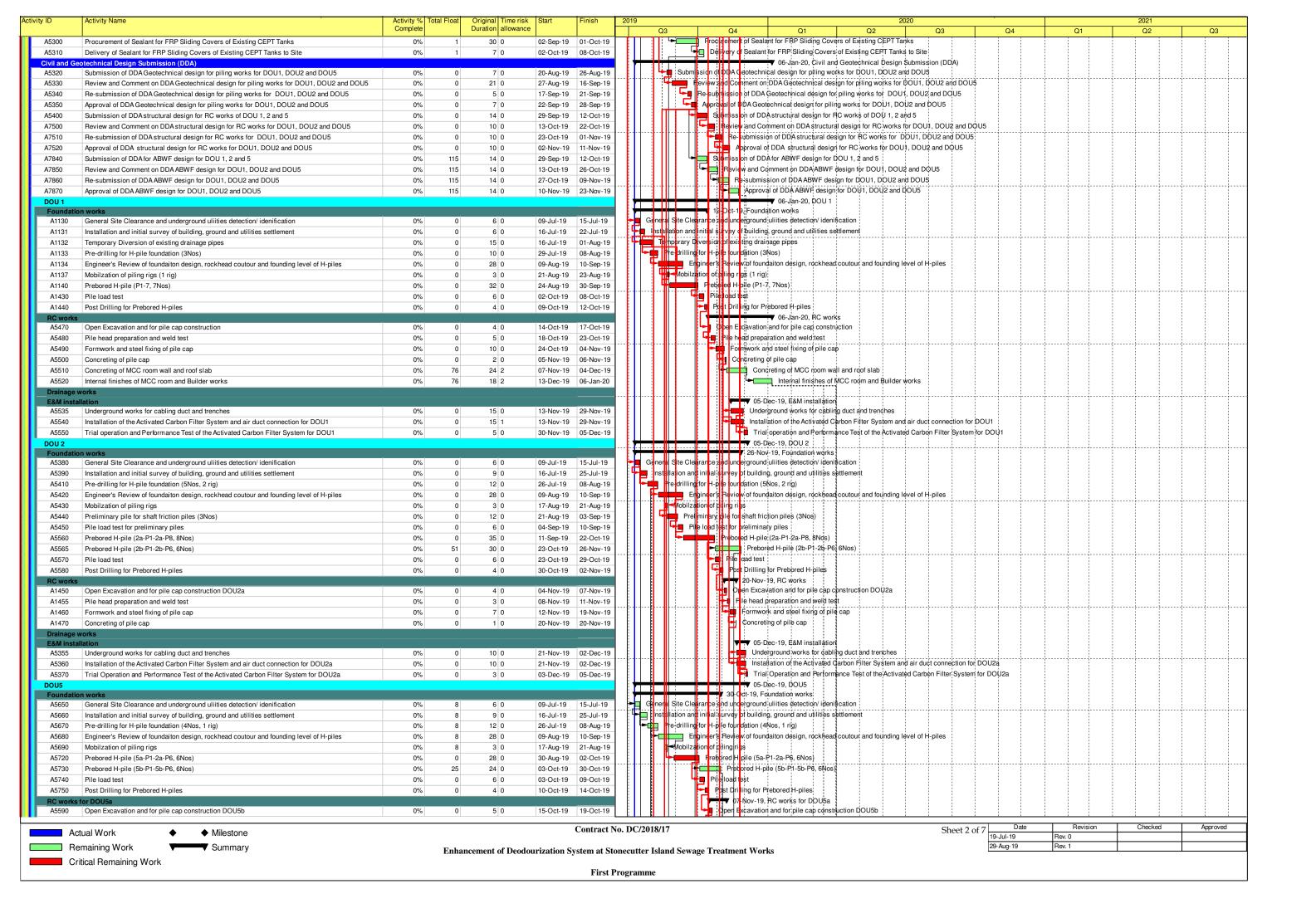
Reporting Quarter: December 2019 to February 2020

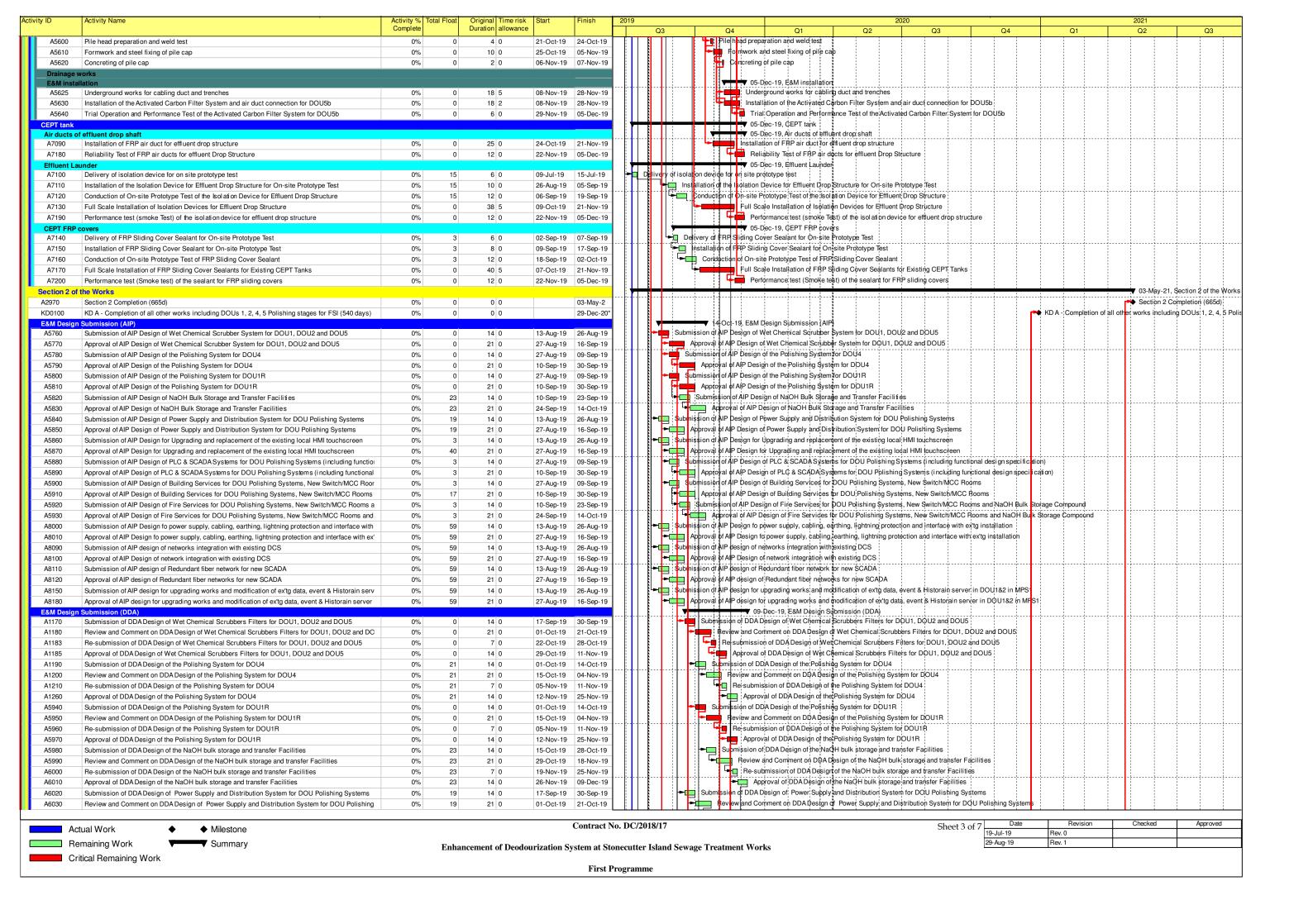
Log Ref.	Location	ntion Received Date Details of Complaint Investigation/Mitigation Action						
N.A.	N.A.	N.A.	N.A.	N.A.	N.A.			

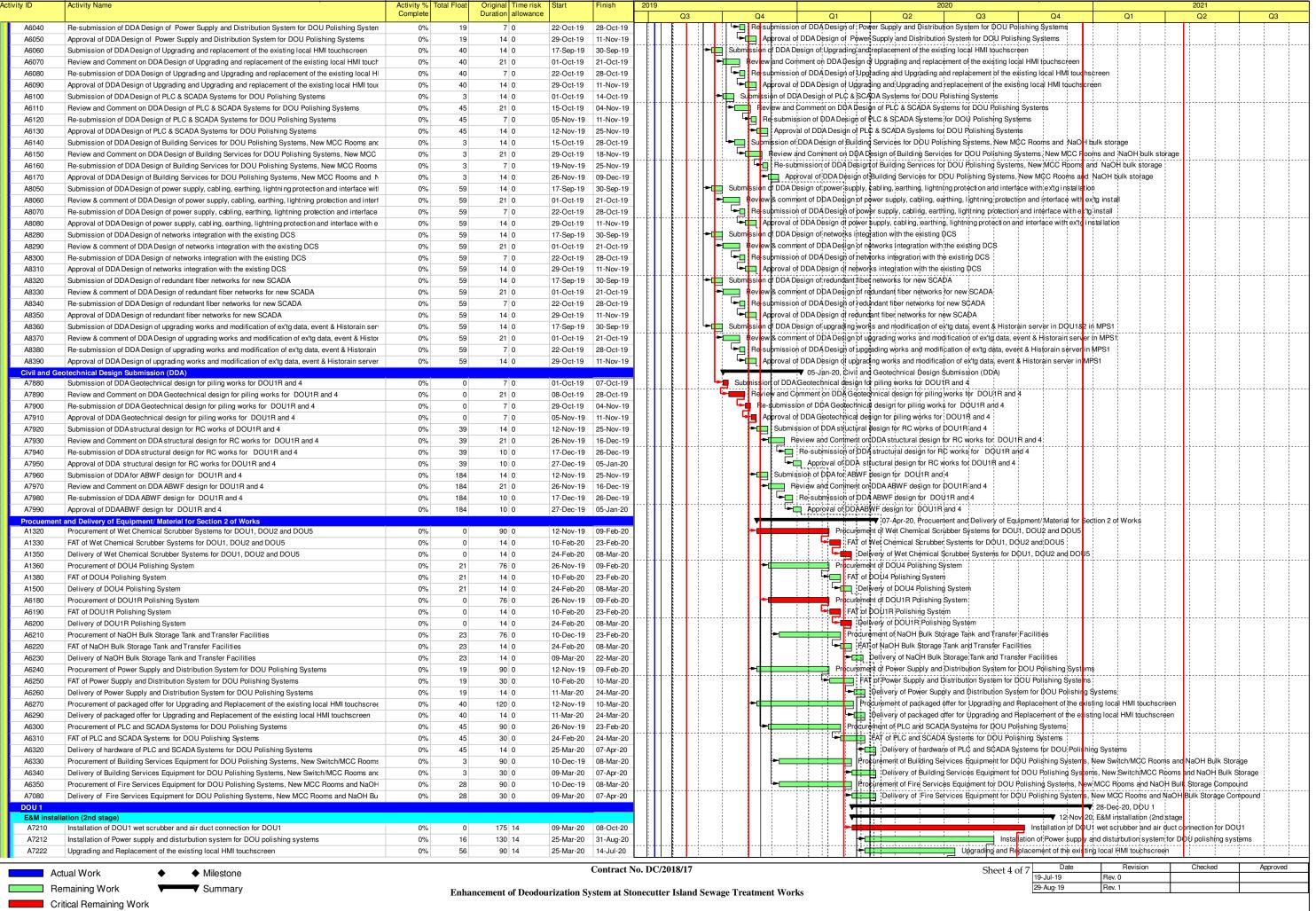
Remarks: No environmental complaint was received in the reporting quarter.

APPENDIX I CONSTRUCTION PROGRAMME

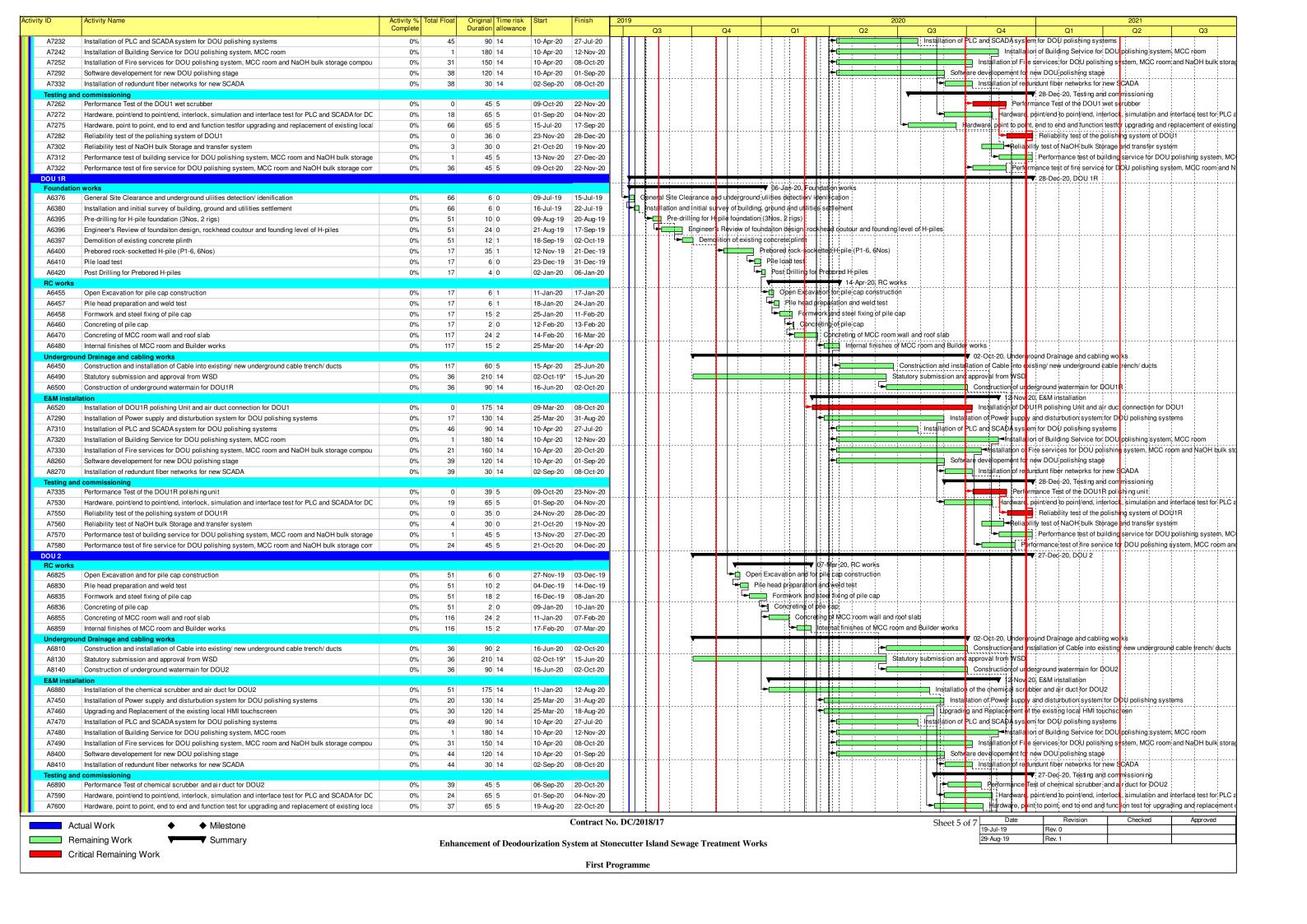









First Programme





Activity ID	Activity Name	Activity %	Total Float	Original Time risk		Finish	20	19			20)20	•		2021	
		Complete		Duration allowanc	е			Q3	Q4	Q1	Q2	Q3	Q4	Q1	Q2	Q3
A7270	RC works for NaOH bulk storage compound	0%	0	45 5	11-Jan-20	06-Mar-20				RC	works for NaOH bulk st	: • : • ::				
E&M instal	ation						1				V	05	5-Sep-20, E&M installatio			
A7280	Installation NaOH storage tanks and associated transfer pump	0%	0	120 20	15-Apr-20	05-Sep-20					-	In	stallation NaOH storage	tanks and associated trans	er pump	
Testing an	1 Commissioning											-		-20, Testing and Commission	9,	
A7390	Performance test of the NaOH bulk storage compound and transfer system	0%	0	75 15	06-Sep-20	19-Nov-20						'	Perform	nance test of the NaOH bull	storage compo	ınd and transfer system
Statutary In	spection by FSD													T		21, Statutary Inspection by
A7770	Submission of Application for FS inspection ot FSD	0%	0	21 0	29-Dec-20	18-Jan-21								Submission of Appl	cation for FS ins	pection ot FSD
A7780	FS inspection by FSD	0%	0	14 2	19-Jan-21	01-Feb-21								FS inspection b	y FSD	
A7790	System/ Defect rectification	0%	0	40 5	02-Feb-21	13-Mar-21								Syste	m/ Defect rectifi	cation
A7800	Submission of application for FS reinspection to FSD	0%	0	21 0	14-Mar-21	03-Apr-21	1 :							-	Submission of a	oplication for FS reinspecti
A7810	FS re-inspection by FSD	0%	0	14 2	04-Apr-21	17-Apr-21									FS re-inspec	tion by FSD
A7820	Issue FS certificates	0%	0	15 2	18-Apr-21	02-May-21	1								Issue FS	certificates
A7830	Works completion for Handover	0%	0	1 0	03-May-21	03-May-21									Works c	ompletion for Handover
Handover o	E&M equipment													•		21, Handover of E&M equir
A8210	Submission of O&M manual, Training manual and spare part list	0%	0	30	30-Dec-20*	28-Jan-21								Submission of C	&M manual, Trai	ning manual and spare par
A8220	Submission of final version of training manual	0%	0	30	29-Jan-21	27-Feb-21	1							Submiss	on of final versi	on of training manual
A8230	O&M training to DSD/ST2	0%	0	14	28-Feb-21	13-Mar-21								- ■ O&M	tra ning to D\$D/	ST2
A8240	Handover spare parts	0%	0	30	14-Mar-21	12-Apr-21	1							<u> </u>	Handover spa	re parts
A8250	Handover of Final version of O&M manual	0%	0	21	13-Apr-21	03-May-21									Handove	r of Final version of O&M

Contract No. DC/2018/17

Sheet 7 of 7 Date 19-Jul-19 29-Aug-19

Enhancement of Deodourization System at Stonecutter Island Sewage Treatment Works