MONTHLY EM&A REPORT

OSCAR Bioenergy Joint Venture

Contract No. EP/SP/61/10 Organic Waste Treatment Facilities Phase 1: *Twenty-fifth Monthly EM&A Report*

1 June 2017 - 30 June 2017

Environmental Resources Management 16/F, Berkshire House, 25 Westlands Road, Quarry Bay, Hong Kong Telephone: (852) 2271 3000 Facsimile: (852) 2723 5660 E-mail: post.hk@erm.com http://www.erm.com Meinhardt Infrastructure and Environment Limited

Organic Waste Treatment Facilities, Phase I

Monthly EM&A Report (1 June 2017 – 30 June 2017)

(July 2017)

| Verified by: | Helen Cochrane | In |
|--------------|----------------|----|

Position: Independent Environmental Checker

| Date: | 14 Jul. 17 | |
|-------|------------|--|
| | | |

MONTHLY EM&A REPORT

OSCAR Bioenergy Joint Venture

Contract No. EP/SP/61/10 Organic Waste Treatment Facilities Phase 1: *Twenty-fifth Monthly EM&A Report*

1 June 2017 – 30 June 2017 Reference 0279222

| For and on behalf of ERM-Hong Kong, Limited |
|--|
| Approved by: Frank Wan |
| Signed: March 1. |
| Position: Partner |
| Certified by: (Environmental Team Leader – Mandy To) |
| Certified by: (Registered Landscape Architect No. R-150 - Albert Chung) |
| Date: 12 July 2017 |

CONTENTS

EXECUTIVE SUMMARY

| 1 | INTRODUCTION | 1 |
|-----|--|------------|
| 1.1 | Purpose of the Report | 1 |
| 1.2 | STRUCTURE OF THE REPORT | 1 |
| 2 | PROJECT INFORMATION | 3 |
| 2.1 | BACKGROUND | 3 |
| 2.2 | GENERAL SITE DESCRIPTION | 3 |
| 2.3 | CONSTRUCTION ACTIVITIES | 4 |
| 2.4 | PROJECT ORGANISATION AND MANAGEMENT STRUCTURE | 4 |
| 2.5 | STATUS OF ENVIRONMENTAL APPROVAL DOCUMENTS | 4 |
| 3 | ENVIRONMENTAL MONITORING REQUIREMENT, ENVIRONMENTA | 4 <i>L</i> |
| | MITIGATION MEASURES | 6 |
| 4 | IMPLEMENTATION STATUS ON ENVIRONMENTAL PROTECTION | |
| | REQUIREMENTS | 7 |
| 5 | WASTE MANAGEMENT | 8 |
| 6 | ENVIRONMENTAL INSPECTIONS | 9 |
| 6.1 | Weekly Site Audits | 9 |
| 6.2 | LANDSCAPE AND VISUAL AUDIT | 10 |
| 7 | ENVIRONMENTAL NON-CONFORMANCE | 11 |
| 7.1 | SUMMARY OF ENVIRONMENTAL NON-COMPLIANCE | 11 |
| 7.2 | SUMMARY OF ENVIRONMENTAL COMPLAINT | 11 |
| 7.3 | SUMMARY OF ENVIRONMENTAL SUMMON AND SUCCESSFUL PROSECUTION | 11 |
| 8 | FUTURE KEY ISSUES | 12 |
| 8.1 | Key Issues for the Coming Month | 12 |
| 8.2 | CONSTRUCTION PROGRAMME | 12 |
| 9 | CONCLUSIONS | 13 |

LIST OF TABLES

- TABLE 2.1
 SUMMARY OF CONSTRUCTION ACTIVITIES UNDERTAKEN IN THE REPORTING PERIOD
- TABLE 2.2
 SUMMARY OF ENVIRONMENTAL LICENSING, NOTIFICATION AND PERMIT STATUS
- TABLE 5.1QUANTITIES OF WASTE GENERATED FROM THE PROJECT
- TABLE 8.1
 CONSTRUCTION WORKS TO BE UNDERTAKEN IN THE NEXT REPORTING PERIOD

LIST OF ANNEXES

- ANNEX A LOCATION OF PROJECT
- ANNEX B WORKS LOCATION
- ANNEX C CONSTRUCTION PROGRAMME FOR THE PROJECT
- ANNEX D PROJECT ORGANIZATION CHART AND CONTACT DETAIL
- ANNEX E IMPLEMENTATION SCHEDULE OF MITIGATION MEASURES
- ANNEX F WASTE FLOW TABLE
- ANNEX G ENVIRONMENTAL COMPLAINT, ENVIRONMENTAL SUMMONS AND PROSECUTION LOG

EXECUTIVE SUMMARY

The construction works of *No. EP/SP/61/10 Organic Waste Treatment Facilities Phase I (the Project)* commenced on 21 May 2015. This is the 25th monthly Environmental Monitoring and Audit (EM&A) report presenting the EM&A works carried out during the period from 1 to 30 June 2017 in accordance with the EM&A Manual.

Summary of Construction Works undertaken during the Reporting Month

Works undertaken in the reporting month included:

- Building 1 structure for store room, ABWF and finishing work, cladding work for steel roof, covered walkway and CAPCS stack steelwork, E&M & BS installation.
- Building 2 & 3 ABWF and finishing work, E&M & BS installation.
- GRP ductwork to Building 1 & 2 roof.
- Link bridge steelwork.
- Weighbridge control room structure.
- Conical tank footing construction. Conical tank installation.
- AD area Piping work
- Biogas holder installation.
- Pipe racks cable pulling & piping work.
- Ammonia Stripping Plant -mechanical and electrical work.
- Electrical installation (cable trays, Local Control panels/switch installation, general cabling works, instrumentation and control installation, lighting installation)
- Sitewide Underground drainage, drawpit and catchpit work, water pipe, boundary fence wall construction.
- Portion 4 Material handling and storage.

Environmental Monitoring and Audit Progress

A summary of the monitoring activities undertaken in this reporting period is listed below:

- Joint Environmental Site Inspection 4 times
- Landscape & Visual Monitoring 2 times

Waste Management

Waste generated from this Project includes inert construction and demolition (C&D) materials (public fill) and non-inert C&D materials (construction wastes).

Inert C&D materials (public fill) include bricks, concrete, building debris, rubble and excavated spoil. In total, 352.12 tonnes of inert C&D material were generated from the Project, of which 104.00 tonnes were reused in this Contract. The 248.12 tonnes of inert C&D material were disposed of as public fill to the Fill Banks at Tuen Mun Area 38.

Non-inert C&D materials (construction wastes) include metals, paper / cardboard packaging waste, plastics and other wastes such as general refuse.

1,800.00 kg of metals, 16,400.00 kg of papers/ cardboard packing and 12,030.00 kg of plastics were sent to recyclers for recycling during the reporting period. 70.58 tonnes of general refuse was disposed of at the landfill.

700.00 L of chemical waste was collected by licenced waste collector.

Environmental Site Inspection

Four weekly joint environmental site inspections were carried out by the representatives of the Contractor, SOR and the Environmental Team (ET). The IEC was also present at the joint inspection on 26 June 2017. Details of the audit findings and implementation status of the mitigation measures are presented in *Section 6.1*.

Landscape & Visual

Onsite inspections on landscape and visual mitigation measures were performed on 5 and 19 June 2017. Details of the audit findings and implementation status of the mitigation measures are presented in *Sections 6.2*.

Environmental Exceedance/Non-conformance/Compliant/Summons and Prosecution

No exceedance was recorded during the reporting period.

No non-compliance event was received during the reporting period.

No environmental complaint and summon/prosecution was received in this reporting period.

Future Key Issues

Works to be undertaken in the next reporting month include:

- Building 1 structure for store room, FSI chamber, ABWF and finishing work, cladding work for steel roof and CAPCS stack, E&M & BS installation.
- Building 2 & 3 ABWF and finishing work, E&M & BS installation.
- GRP ductwork to Building 1 & 2 roof.
- Installation of Tunnel Doors, Roller Shutter and Rapid Door.
- Link Bridge ABWF.
- Weighbridge control room ABWF, guard house and water meter cabinet structure.
- Weighbridge installation, CHP platform installation.
- AD area Piping and electrical work, AD tank water test.
- Biogas holder installation.
- Pipe racks cable pulling & piping work.
- Ammonia Stripping Plant electrical work.
- Electrical installation (cable trays, Local Control panels/switch installation, general cabling works, instrumentation and control installation, lighting installation)
- Sitewide Underground drainage, drawpit and catchpit work, water pipe, boundary fence wall construction, roadworks.
- Portion 4 Material handling and storage.

Environmental impacts arising from the above construction activities are mainly associated with dust, construction noise, site runoffs, waste management and landscaping issues.

1 INTRODUCTION

ERM-Hong Kong, Limited (ERM) was appointed by OSCAR Bioenergy Joint Venture (the Contractor) as the Environmental Team (ET) to undertake the Environmental Monitoring and Audit (EM&A) programme for the *Contract No. EP/SP/61/10 of Organic Waste Treatment Facilities Phase I (the Project).*

1.1 PURPOSE OF THE REPORT

This is the 25th EM&A report which summarises the monitoring results and audit findings for the EM&A programme during the reporting period from **1** to **30 June 2017**.

1.2 STRUCTURE OF THE REPORT

The structure of the report is as follows:

Section 1: Introduction

It details the scope and structure of the report.

Section 2: Project Information

It summarises the background and scope of the Project, site description, project organization, construction programme, construction works undertaken and status of the Environmental Permits (EP)/licences over the construction phase of the Project.

Section 3: Environmental Monitoring Requirements

It summarises the environmental monitoring requirements including monitoring parameters, programmes, methodologies, frequency, locations, Action and Limit Levels, Event/Action Plans, environmental mitigation measures as recommended in the EM&A Manual and approved EIA report.

Section 4: **Implementation Status on Environmental Mitigation Measures** It summarises the implementation of environmental protection measures during the reporting period.

Section 5: Waste Management It summarises the quantity of public fill and construction waste generated in the reporting period

Section 6: **Environmental Site Inspection** It summarises the audit findings of the weekly site inspections undertaken within the reporting period.

Section 7: Environmental Non-conformance

It summarises any exceedance of environmental performance standard, environmental complaints and summons received within the reporting period.

Section 8: Further Key Issues

It summarises the impact forecast and monitoring schedule for the next reporting month.

Section 9: Conclusions

ENVIRONMENTAL RESOURCES MANAGEMENT

2 PROJECT INFORMATION

2.1 BACKGROUND

The Organic Waste Treatment Facilities (OWTF) Phase I development (hereinafter referred to as "the Project") is to design, construct and operate a biological treatment facility with a capacity of about 200 tonnes per day and convert source-separated organic waste from commercial and industrial sectors (mostly food waste) into compost and biogas through proven biological treatment technologies.

The environmental acceptability of the construction and operation of the Project had been confirmed by findings of the associated Environmental Impact Assessment (EIA) Study completed in 2009. The Director of Environmental Protection approved this EIA Report under the Environmental Impact Assessment Ordinance (EIAO) (Cap. 499) in February 2010 (Register No.: AEIAR-149/2010) (hereafter referred to as the approved EIA Report). Subsequent Report on Re-assessment on Environmental Implications and Report on Re-assessment on Hazard to Life Implications were completed in 2013, respectively.

An Environmental Permit (EP) (No. EP-395/2010) was issued by the Environmental Protection Department (EPD) to the EPD, the Permit Holder, on 21 June 2010 and varied on 18 March 2013 (No. EP-395/2010/A) and 21 May 2013 (No. EP-395/2010/B), respectively. The Design Build and Operate Contract for the OWTF (Contract No. EP/SP/61/10 Organic Waste Treatment Facilities Phase I (the Contract)) was awarded to SITA Waste Services Limited, ATAL Engineering Limited and Ros-Roca, Sociedad Anonima jointly trading as the OSCAR Bioenergy Joint Venture (OSCAR or the Contractor). A Further EP (No. FEP-01/395/2010/B) was issued by the EPD to the OSCAR on 16 February 2015. Variation to both EPs No. EP-395/2010/B and No. FEP-01/395/2010/B were made in December 2015. The latest EPs, No. EP-395/2010/C and No. FEP-01/395/2010/C, were issued by the EPD on 21 December 2015.

Under the requirements of Condition 5 of the EP (No. FEP-01/395/2010/C), an Environmental Monitoring and Audit (EM&A) programme as set out in the Agreement No. CE7/2008 (EP) EM&A Manual (hereinafter referred to as EM&A Manual) is required to be implemented. ERM-Hong Kong, Ltd (ERM) has been appointed by OSCAR as the Environmental Team (ET) to undertake the EM&A programme for the Contract.

The construction works commenced on 21 May 2015 and are scheduled for completion by April 2017.

2.2 GENERAL SITE DESCRIPTION

The Project Site is located at Siu Ho Wan in North Lantau with an area of about 2 hectares. The layout of the Project Site is illustrated in *Annex A*.

2.3 CONSTRUCTION ACTIVITIES

A summary of the major construction activities undertaken in the reporting period is shown in *Table 2.1*. The locations of the construction activities are shown in *Annex B*. The construction programme of the Project is presented in *Annex C*.

Table 2.1Summary of Construction Activities Undertaken in the Reporting Period

Construction Activities Undertaken

- Building 1 structure for store room, ABWF and finishing work, cladding work for steel roof, covered walkway and CAPCS stack steelwork, E&M & BS installation.
- Building 2 & 3 ABWF and finishing work, E&M & BS installation.
- GRP ductwork to Building 1 & 2 roof.
- Link bridge steelwork.
-Weighbridge control room structure.
- Conical tank footing construction. Conical tank installation.
- AD area Piping work
- Biogas holder installation.
- Pipe racks cable pulling & piping work.
- Ammonia Stripping Plant -mechanical and electrical work.
- Electrical installation (cable trays, Local Control panels/switch installation, general cabling works, instrumentation and control installation, lighting installation)
- Sitewide Underground drainage, drawpit and catchpit work, water pipe, boundary fence wall construction.
- Portion 4 Material handling and storage.

2.4 PROJECT ORGANISATION AND MANAGEMENT STRUCTURE

The project organisation chart and contact details are shown in *Annex D*.

2.5 STATUS OF ENVIRONMENTAL APPROVAL DOCUMENTS

A summary of the valid permits, licences, and/or notifications on environmental protection for this Project is presented in *Table 2.2*.

Table 2.2Summary of Environmental Licensing, Notification and Permit Status

| Permit/ Licences/ Notification | Reference | Validity Period | Remarks | | | | |
|--|-------------------|-------------------------------------|---------------------------------------|--|--|--|--|
| Environmental Permit | FEP-01/395/2010/C | Throughout the Contract | Permit granted on 21 December 2015 | | | | |
| Notification of Construction Works under the Air Pollution Control (Construction Dust) Regulation | Ref No. 386715 | Throughout the Contract | - | | | | |
| Effluent Discharge License | WT00021482-2015 | 21 May 2015 - 31 May 2020 | Approved on 21 May 2015 | | | | |
| Construction Noise GW-RW0079-17 Permit – P1&P2 (Superseded CNP GW-RW0678-16) | | 07 March 2017- 06 September 2017 | Approved on 1 March 2017 | | | | |

ENVIRONMENTAL RESOURCES MANAGEMENT

| Permit/Licences/ Reference | | Validity Period | Remarks |
|----------------------------|-----------------|------------------|----------------------|
| Notification | | | |
| Construction Noise | GW-RW0267-17 | 1 June 2017 – 30 | Approved on 26 May |
| Permit – P3 | | November 2017 | 2017 |
| Chemical Waste | WPN 5213-961- | Throughout the | Approved on 29 April |
| Producer Registration | O2231-01 | Contract | 2015 |
| Waste Disposal | Account number: | Throughout the | - |
| Billing Account | 702310 | Contract | |

ENVIRONMENTAL MONITORING REQUIREMENT, ENVIRONMENTAL MITIGATION MEASURES

All the relevant environmental mitigation measures listed in the EIA Report and EM&A Manual are summarised in *Annex E*.

According to the EM&A Manual and EP requirement, no air quality, noise and water quality monitoring is required.

Bi-weekly landscape and visual audit is required to ensure that the design, implementation and maintenance of landscape and visual mitigation measures recommended in the EIA Report are fully achieved.

IMPLEMENTATION STATUS ON ENVIRONMENTAL PROTECTION REQUIREMENTS

4

The Contractor has implemented environmental mitigation measures and requirements as stated in the approved EIA Report and EM&A Manual. The implementation status of the measures during the reporting period is summarised in *Annex E*.

Wastes generated from this Project include inert construction and demolition (C&D) materials (public fill) and non-inert C&D materials (construction waste). Construction waste comprises general refuse, metals and paper/cardboard packaging materials. Metals generated from the Project are also grouped into construction waste as the materials were not disposed of with others at public fill. Reference has been made to the Monthly Summary Waste Flow Table prepared by the Contractor (see *Annex F*). With reference to the relevant handling records and trip tickets of this Project, the quantities of different types of waste generated in the reporting month are summarised in *Table 5.1*.

| Month / Year | Quantity | | | | | | | | |
|--------------|------------------------------------|--|--|-------------------|--|--|--|--|--|
| | Total Inert C&D | Non-inert C&D Materials (b) | | | | | | | |
| Mate | Materials Generated ^(a) | C&D Materials Recycled ^(c) | C&D Waste Disposed of at Landfill ^(d) | Chemical Waste | | | | | |
| June 2017 | 352.12 tonnes | 30,230.00 kg | 70.58 tonnes | 700.00 L | | | | | |

Table 5.1Quantities of Waste Generated from the Project

(a) Inert C&D materials (public fill) include bricks, concrete, building debris, rubble and excavated spoil. In total, 352.12 tonnes of inert C&D material were generated from the Project, of which 104.00 tonnes were reused in this Contract and the 248.12 tonnes were disposed as public fill to the Fill Bank at Tuen Mun Area 38. The detailed waste flow is presented in *Annex F*.

- (b) Non-inert C&D materials (construction wastes) include metals, paper / cardboard packaging waste, plastics and other wastes such as general refuse. Metals generated from the Project were grouped into construction wastes as the materials were not disposed of with others at the public fill.
- (c) 1,800.00 kg of metals, 16,400.00 kg of papers/ cardboard packing and 12,030.00 kg of plastics were sent to recyclers for recycling during the reporting period.
- (d) Construction wastes other than metals, paper/cardboard packaging, plastics and chemicals were disposed of at NENT Landfill by subcontractors.

6 ENVIRONMENTAL INSPECTIONS

6.1 WEEKLY SITE AUDITS

Joint site inspections were conducted by representatives of the Contractor, the ER, IC and the ET on 5, 12, 21 and 26 June 2017. The IEC was also present at the joint inspection on 26 June 2017. Follow-up actions resulting from the last site inspections were generally taken as reported by the Contractor.

Key observations during the reporting period are summarised as follows:

5 June 2017

- Chemical containers without trip tray were observed near Building 2 and the contractor was reminded to provide drip tray or remove the containers to designated chemical storage area according to the Code of Practice.
- Stagnant water was observed in the skip near Building 1 and the contractor was reminded to clear the stagnant water.
- Chemical waste was observed within the general refuse skip and the contractor was reminded to remove the chemical waste to designed area according to the Code of Practice and store different types of wastes in different containers in the future.

12 June 2017

- Chemical containers without trip tray were observed near the staff entrance and the contractor was reminded to provide drip trays or remove the chemicals to the designated chemical storage area according to the Code of Practice.
- The contractor was reminded to provide proper wheel washing for the vehicles which leave the site.

21 June 2017

- Chemical containers without trip tray were observed near the Building 2 and the contractor was reminded to provide drip trays or remove the chemicals to the designated chemical storage area according to the Code of Practice.
- General waste not stored in enclosed bins was observed near Building 2 and the contractor was reminded to remove the waste.

26 June 2017

• Accumulation of general refuse was observed on ground at various location and the contractor was reminded to increase the refuse disposal frequency and provide sufficient waste skip.

• The contractor was reminded to implemented proper mitigation measures to avoid site effluent leaving from site entrance.

6.2 LANDSCAPE AND VISUAL AUDIT

In accordance with the EM&A Manual, bi-weekly landscape and visual inspection is required to ensure that the design, implementation and maintenance of landscape and visual mitigation measures recommended in the EIA Report are fully achieved. Onsite inspections of the landscape and visual mitigation measures were performed on 5 and 19 June 2017.

It was confirmed that the necessary landscape and visual mitigation measures as summarised in *Annex E* were generally implemented by the Contractor. No specific observation was found during site inspection on 5 and 19 June 2017.

7 ENVIRONMENTAL NON-CONFORMANCE

7.1 SUMMARY OF ENVIRONMENTAL NON-COMPLIANCE

No non-compliance was received during the reporting period.

7.2 SUMMARY OF ENVIRONMENTAL COMPLAINT

No complaint was received during the reporting period. The cumulative environmental complaint log is shown in *Annex G*.

7.3 SUMMARY OF ENVIRONMENTAL SUMMON AND SUCCESSFUL PROSECUTION

No summon/prosecution was received during the reporting period. The cumulative summons/prosecution log is shown in *Annex G*.

8 FUTURE KEY ISSUES

8.1 KEY ISSUES FOR THE COMING MONTH

Works to be undertaken for the coming monitoring period are summarised in *Table 8.1*.

Table 8.1Construction Works to be undertaken in the Next Reporting Period

| Building 1 – structure for store room, FSI chamber, ABWF and finishing work, cladding |
|---|
| work for steel roof and CAPCS stack, E&M & BS installation. |
| Building 2 & 3 – ABWF and finishing work, E&M & BS installation. |
| GRP ductwork to Building 1 & 2 roof. |
| Installation of Tunnel Doors, Roller Shutter and Rapid Door. |
| Link Bridge ABWF. |
| Weighbridge control room ABWF, guard house and water meter cabinet structure. |
| Weighbridge installation, CHP platform installation. |
| AD area - Piping and electrical work, AD tank water test. |
| Biogas holder installation. |
| Pipe racks - cable pulling & piping work. |
| Ammonia Stripping Plant – electrical work. |
| Electrical installation (cable trays, Local Control panels/switch installation, general |
| cabling works, instrumentation and control installation, lighting installation) |
| Sitewide – Underground drainage, drawpit and catchpit work, water pipe, boundary fence |
| wall construction, roadworks. Portion 4 – Material handling and storage. |

Potential environmental impacts arising from the above construction activities will be mainly associated with dust, construction noise, site runoffs, waste management and landscaping issues.

8.2 CONSTRUCTION PROGRAMME

The most up-to-date construction programme for the Project is presented in *Annex C*.

CONCLUSIONS

9

This EM&A Report presents the EM&A programme undertaken during the reporting period from 1 to 30 June 2017 in accordance with EM&A Manual and requirements of EP (FEP-01/395/2010/C).

No air quality, noise and water quality monitoring is required.

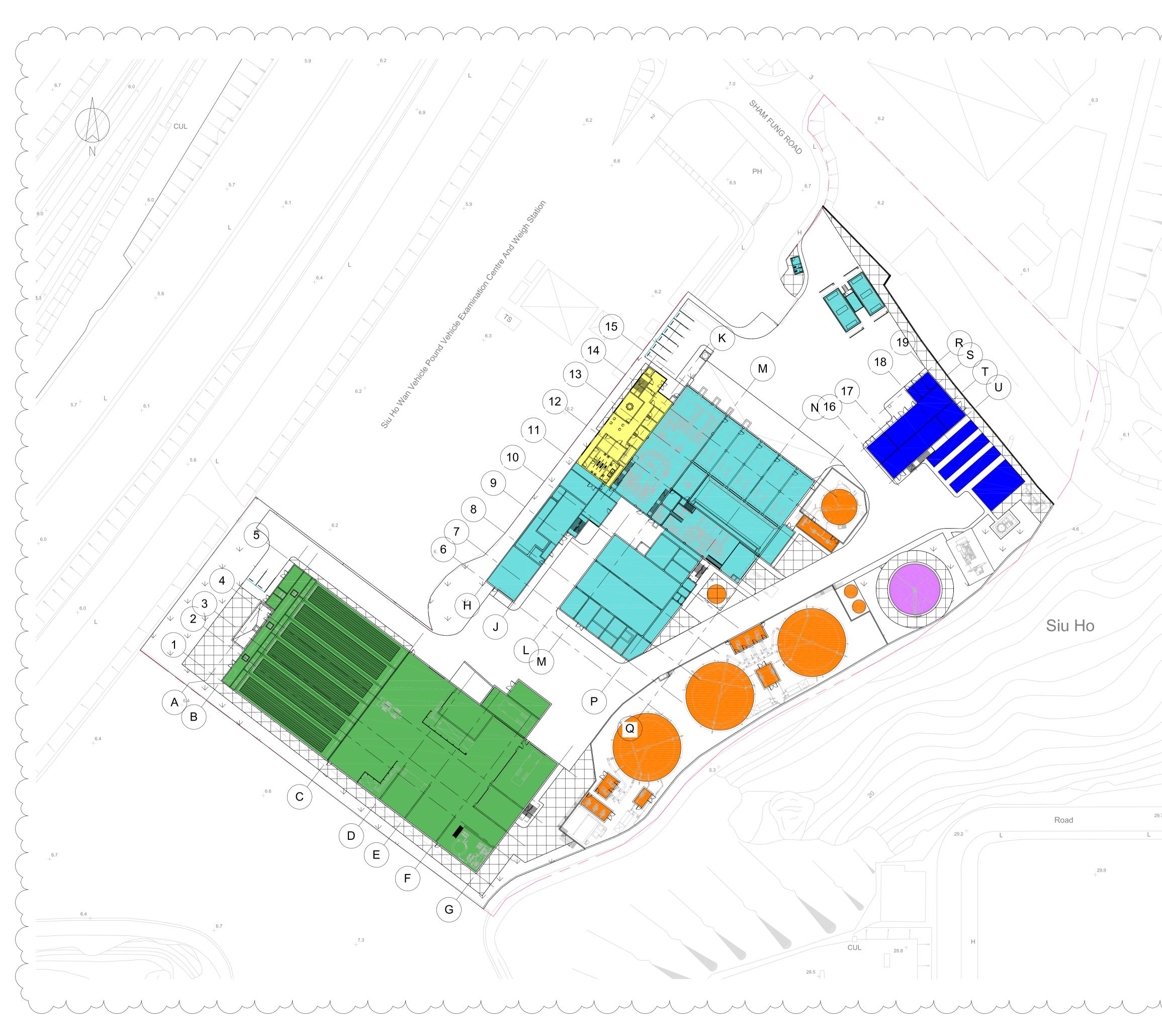
Bi-weekly landscape and visual monitoring was conducted in the reporting period. The necessary landscape and visual mitigation measures recommended in the EIA Report were generally implemented by the Contractor.

No non-compliance event was received during reporting period.

No complaint and summons/prosecution was received during the reporting period.

The ET will keep track of the EM&A programme to ensure compliance of environmental requirements and the proper implementation of all the necessary mitigation measures in the coming periods. Annex A

Project Layout

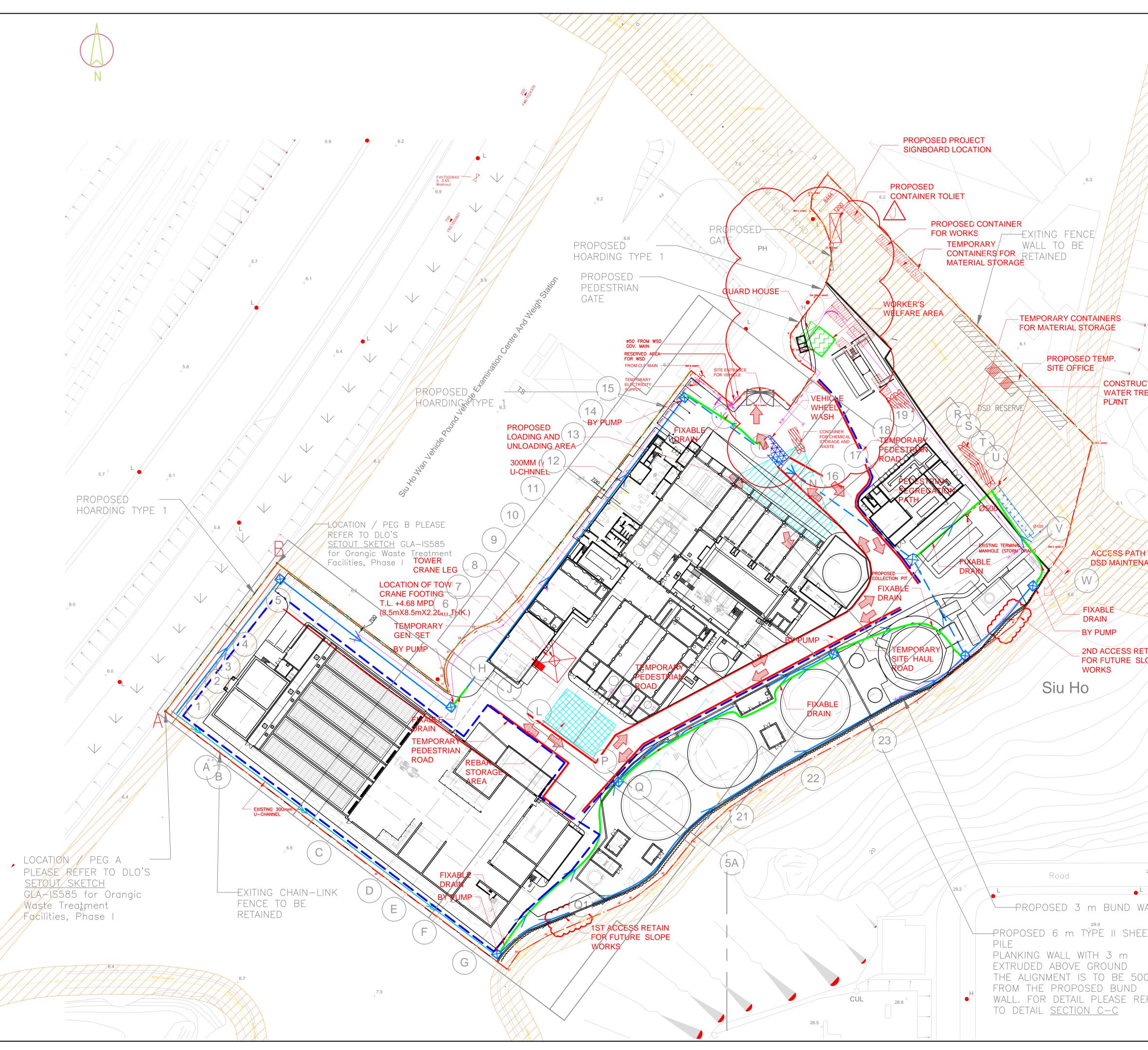


| CUL |
|-------------------|
| |
| |
| |
| |
| |
| 30.1 + |
| + |
| 29.8 ~ |
| ^{30.3} + |
| |

| | 1 | 1 1 | | 1 | | |
|---|---|--|---|---|---------------------------------------|------------|
| A01 | 05/03/15 | CW | MВ | імтесн ва | CKGROUNDS | UPDATED |
| A00 | 18/02/15 | CW | MВ | DRAFT ISS | UE | |
| REV | DATE | BY | APP | DESCRIPTIO | N | |
| CLIEN | Т | | | | | |
| | | RONM | ΕΝΤΔΙ | I | | |
| C | | | | L PARTMEN | т | |
| C | | | | F THE HK | | |
| | | | | | | |
| CLIEN | T'S CONSULTA | | | | | |
| | | F | 1=C | MO | | |
| | | 4500 | | IA CO. LT | | |
| | | AECO | IVI AS | IA CO. LT | D. | |
| CONT | RACTOR | | | | | |
| 5 | CZ SITA | | 57/ | | Ros | Roca |
| env | | | ШZг | -115- | | |
| | 0 | 0045 | | | | |
| | \sim | SCAR | | ENERGY | / 1// | |
| | 0 | SCAR | R BIO | ENERGY | / JV | |
| LEAD | DESIGNER | SCAF | R BIO | ENERGY | / JV | |
| LEAD | | | | | | |
| LEAD | DESIGNER | A | R | UP | | |
| LEAD | DESIGNER | A | R | | | |
| | DESIGNER | Arup & F | R | UP | | |
| | DESIGNER | Arup & F | R | UP | | |
| ENVIR | DESIGNER Ove . ONMENTAL TE. | Arup & F AM RM HC | | UP | Limited | |
| ENVIR | DESIGNER Ove | Arup & F AM RM HC | | S Hong Kong | Limited | |
| ENVIR | DESIGNER Ove , ONMENTAL TE, ENDENT CONS | Arup & F AM RM HC | Partners ER DNG K | S Hong Kong | Limited | |
| ENVIR | DESIGNER Ove ONMENTAL TE ENDENT CONS | Arup & F AM RM HC SULTANTS | Partners Partners ER DNG K S | S Hong Kong S Hong Kong M CONG LIMI CONG LIMI CONG LIMI | Limited | |
| ENVIR | DESIGNER Ove ONMENTAL TE ENDENT CONS Meint | Arup & F AM RM HC SULTANTS | Partners Partners ER DNG K S | S Hong Kong | Limited | |
| ENVIR | DESIGNER Ove . ONMENTAL TE. ENDENT CONS Meint ECT | Arup & F AM RM HC SULTANTS | Partners Partners ER DNGK S | UP s Hong Kong Song Limi CONG Limi e and Environn 工程顧問有解 | Limited TED Dent Limited 限公司 | |
| ENVIR | DESIGNER Ove . ONMENTAL TE. ENDENT CONS Meint ECT | Arup & F AM RM HC SULTANTS | Partners ER DNGK S S S S S S S S S S S S S S S S S S S | UP s Hong Kong CONG LIMI CONG LIMI E and Environm 工程顧問有即 | Limited | ES |
| ENVIR | DESIGNER Ove . ONMENTAL TE. ENDENT CONS Meint ECT | Arup & F AM RM HC SULTANTS | Partners Partners ER DNGK S S S S S S S S S S S S S S S S S S S | UP s Hong Kong SONG LIMI CONG LIMI CONG LIMI 在面間有照 EATMENT SE 1 | Limited TED Dent Limited 限公司 | ES |
| ENVIR | DESIGNER OVE ONMENTAL TE ENDENT CONS Meint ST ORGANIC | Arup & F AM RM HC SULTANTS | Partners Partners ER DNGK S S S S S S S S S S S S S S S S S S S | UP s Hong Kong CONG LIMI CONG LIMI E and Environm 工程顧問有即 | Limited TED Dent Limited 限公司 | ES |
| ENVIR INDEP | DESIGNER OVE ONMENTAL TE ENDENT CONS Meint ST ORGANIC | Arup & F AM RM HC SULTANTS Daardt Infra 邁進基到 WAST EP | Partners Partners PNGK S S S S S S S S S S S S S S S S S S S | UP s Hong Kong SONG LIMI CONG LIMI CONG LIMI 在面間有照 EATMENT SE 1 | Limited TED Dent Limited 限公司 | |
| ENVIR INDEP PROJE | DESIGNER OVE | Arup & F AM RM HC SULTANTS Daardt Infra 邁進基到 WAST EP | Partners Partners PNGK S S S S S S S S S S S S S S S S S S S | UP s Hong Kong CONG LIMI CONG CONG CONG CONG CONG CONG CONG CONG | Limited TED Dent Limited 限公司 | ES |
| ENVIR INDEP PROJE | DESIGNER OVE A ONMENTAL TEA ONMENTAL TEA ECT ORGANIC | Arup & F AM AM RM HC SULTANTS Dardt Infra L L L WAST EF | Partners Partners PNGK S S S S S S S S S S S S S S S S S S S | UP s Hong Kong CONG LIMI CONG CONG CONG CONG CONG CONG CONG CONG | Limited TED Dent Limited 限公司 | ES |
| ENVIR INDEP PROJE | DESIGNER OVE | Arup & F AM AM RM HC SULTANTS Dardt Infra L L L WAST EF | Partners Partners PNGK S S S S S S S S S S S S S S S S S S S | UP s Hong Kong CONG LIMI CONG CONG CONG CONG CONG CONG CONG CONG | Limited TED Dent Limited 限公司 | ES |
| ENVIR INDEP PROJE | DESIGNER OVE A ONMENTAL TEA ONMENTAL TEA ECT ORGANIC | Arup & F AM AM RM HC SULTANTS Dardt Infra L L L WAST EF | Partners Partners PNGK S S S S S S S S S S S S S S S S S S S | UP s Hong Kong CONG LIMI CONG CONG CONG CONG CONG CONG CONG CONG | Limited TED Dent Limited 限公司 | ES |
| ENVIR INDEP PROJE | DESIGNER OVE A ONMENTAL TEA ONMENTAL TEA ECT ORGANIC | Arup & F AM AM RM HC SULTANTS Dardt Infra L L L WAST EF | Partners Partners PNGK S S S S S S S S S S S S S S S S S S S | UP s Hong Kong CONG LIMI CONG CONG CONG CONG CONG CONG CONG CONG | Limited TED Dent Limited 限公司 | ES |
| ENVIR INDEP PROJE | DESIGNER OVE A ONMENTAL TEA ONMENTAL TEA ECT ORGANIC | Arup & F AM AM RM HC SULTANTS Dardt Infra L L L WAST EF | Partners Partners PNGK S S S S S S S S S S S S S S S S S S S | UP s Hong Kong CONG LIMI CONG CONG CONG CONG CONG CONG CONG CONG | Limited TED Dent Limited 限公司 | ES |
| ENVIR INDEP PROJE | DESIGNER OVE A ONMENTAL TEA ONMENTAL TEA ECT ORGANIC | Arup & F AM AM RM HC SULTANTS Dardt Infra L L L WAST EF | Partners Partners PNGK S S S S S S S S S S S S S S S S S S S | UP s Hong Kong CONG LIMI CONG CONG CONG CONG CONG CONG CONG CONG | Limited TED Dent Limited 限公司 | ES |
| envir Indep Proje Statu Draw SIT | DESIGNER OVE ONMENTAL TE ENDENT CONS Meint TECT ORGANIC JS ING TITLE E LAYOU | Arup & F AM AM RM HC SULTANTS Dardt Infra L L L WAST EF | Partners Partners PNGK S S S S S S S S S S S S S S S S S S S | UP s Hong Kong CONG LIMI CONG CONG CONG CONG CONG CONG CONG CONG | Limited TED Dent Limited 限公司 | |
| ENVIR INDEP PROJE | DESIGNER OVE ONMENTAL TE ENDENT CONS Meint TECT ORGANIC JS ING TITLE E LAYOU | Arup & F AM RM HC SULTANTS AAM WAST EP D | AR Partners DNG K S DNG K S E TR PHA P/SP/ RAFT | UP s Hong Kong CONG LIMI CONG CONG CONG CONG CONG CONG CONG CONG | Limited TED TED FACILITIE | S |
| envir Indep Proje Statu Draw SIT | DESIGNER OVE ONMENTAL TE ENDENT CONS Meint TECT ORGANIC JS ING TITLE E LAYOU | Arup & F AM RM HC SULTANTS Dardt Infra WAST EP D JT | Partners Pong K s S FE TR PHA P/SP/ RAFT | UP s Hong Kong CONG LIMI CONG CONG CONG CONG CONG CONG CONG CONG CONG CONG CONG CONG CONG CONG CONG CONG CONG CONG | Limited TED FACILITIE |)P |
| ENVIR INDEP PROJE STATU DRAW SIT | DESIGNER OVE A ONMENTAL TEA ORMENT CONS Meint TENDENT CONS Meint TECT ORGANIC | Arup & F AM RM HC SULTANTS Dardt Infra L L L WAST EP D JT | Partners Partners PNG K S CKED CKED 1000€ | UP s Hong Kong CONG LIMI CONG CONG CONG CONG CONG CONG CONG CONG CONG CONG CONG CONG CONG CONG CONG CONG CONG CONG | Limited TED TED FACILITIE |)P 2/15 |
| ENVIR INDEP PROJE STATU DRAW SIT | DESIGNER OVE A ONMENTAL TEA ORMENT CONS Meint TENDENT CONS Meint TECT ORGANIC | Arup & F AM RM HC SULTANTS AM WAST EP D JT | Partners Partners DNG K S S S S S S S S S S S S S S S S S S S | UP s Hong Kong CONG LIMI CONG CONG CONG CONG CONG CONG CONG CONG CONG CONG CONG CONG | Limited TED FACILITIE |)P |

Annex B

Works Location



Plot by : LeoLAM Plot Time : 9/1/2016 7:26:29

| | KEY PLAN |
|---|--|
| | |
| | |
| | State Contraction of the second secon |
| | |
| | LEGEND |
| | SITE BOUNDARY |
| | T T T T T PROPOSED HOARDING TYPE 1 |
| | +++++++ EXISTING CHAIN-LINK FENCE |
| | PROPOSED 6 m TYPE II SHEET PILE PLANKING WALL WITH 3 m EXTRUDED ABOVE GROUND |
| | \times \times \times \times EXISTING FENCE WALL |
| | DISCHARGE DRAINAGE |
| | 300mm(W) PROPOSED TEMP. CHANNEL 300mm(W) EXISTING U–CHANNEL |
| | 50/75mm FLEXIBLE DRAIN |
| | PROPOSED TEMP. CATCH PIT |
| | |
| | |
| | REBAR STORAGE AREA AND BENDING YARD |
| UCTION WASTE | GENERAL MATERIAL STORAGE AREA |
| REATMENT | VEHICLE WHEEL WASH |
| | WATER TREATMENT PLANT |
| | J01 SEP 2016LLJCREVISED LAYOUTI27 APR 2016LLJCREVISED LAYOUT |
| | H 30 DEC 2015 LL JC REVISED LAYOUT |
| | G30 MAY 2015LLCLREVISED LAYOUTREVDATEBYAPPDESCRIPTION |
| | CLIENT |
| | |
| | PROTECTION DEPARTMENT GOVERNMENT OF THE HKSAR |
| THEOR | |
| NANCE CUL | CLIENT'S CONSULTANT |
| | AECOM ASIA CO. LTD. |
| | CONTRACTOR |
| | SUEZ OATAL CROSROCA |
| RETAIN | OSCAR Bioenergy Joint Venture |
| SLOPE | LEAD DESIGNER |
| | ARUP |
| | Ove Arup & Partners Hong Kong Limited |
| | ENVIRONMENTAL TEAM |
| | ERM HONG KONG LIMITED |
| | |
| | INDEPENDENT CONSULTANTS |
| | INDEPENDENT CONSULTANTS |
| | <mark>ノノEIN-JARDT</mark> Meinhardt Infrastructure and Environment Limited 邁進基建環保工程顧問有限公司 |
| | Meinhardt Infrastructure and Environment Limited 邁進基建環保工程顧問有限公司 PROJECT ORGANIC WASTE TREATMENT FACILITIES |
| 30.1 | Meinhardt Infrastructure and Environment Limited 邁進基建環保工程顧問有限公司 PROJECT |
| 29.7 | Meinhardt Infrastructure and Environment Limited 這進基建環保工程顧問有限公司 PROJECT ORGANIC WASTE TREATMENT FACILITIES PHASE I EP/SP/61/10 STATUS |
| 29.7 + | Meinhardt Infrastructure and Environment Limited 邁進基建環保工程顧問有限公司 PROJECT ORGANIC WASTE TREATMENT FACILITIES PHASE I EP/SP/61/10 |
| + 29.7 ₊ | Meinhardt Infrastructure and Environment Limited 遠進基建環保工程顧問有限公司 PROJECT ORGANIC WASTE TREATMENT FACILITIES PHASE I EP/SP/61/10 STATUS ISSUED FOR COMMENT DRAWING TITLE GENERAL SITE LAYOUT PLAN |
| + 29.7 + WALL | Meinhardt Infrastructure and Environment Limited 遠進基建環保工程顧問有限公司 PROJECT ORGANIC WASTE TREATMENT FACILITIES PHASE I EP/SP/61/10 STATUS ISSUED FOR COMMENT DRAWING TITLE |
| + 29.7 + WALL | Meinhardt Infrastructure and Environment Limited 遠進基建環保工程顧問有限公司 PROJECT ORGANIC WASTE TREATMENT FACILITIES PHASE I EP/SP/61/10 STATUS ISSUED FOR COMMENT DRAWING TITLE GENERAL SITE LAYOUT PLAN |
| + 29.7 + WALL EET | Meinhardt Infrastructure and Environment Limited 遠進基建環保工程顧問有限公司 PROJECT ORGANIC WASTE TREATMENT FACILITIES PHASE I EP/SP/61/10 STATUS ISSUED FOR COMMENT DRAWING TITLE GENERAL SITE LAYOUT PLAN |
| + 29.7 + WALL EET | Meinhardt Infrastructure and Environment Limited 遠進基建環保工程顧問有限公司 PROJECT ORGANIC WASTE TREATMENT FACILITIES PHASE I EP/SP/61/10 STATUS ISSUED FOR COMMENT DRAWING TITLE GENERAL SITE LAYOUT PLAN |
| + 29.7 + WALL EET +29.8 +29.8 | CHECKED CHECKED Drawing Title CHECKED |
| 29.7 + WALL EET OOMM | Drawing Title CHECKED Approved Drawin CHECKED Approved Drawin CHECKED Date |

Annex C

Construction Programme of the Project

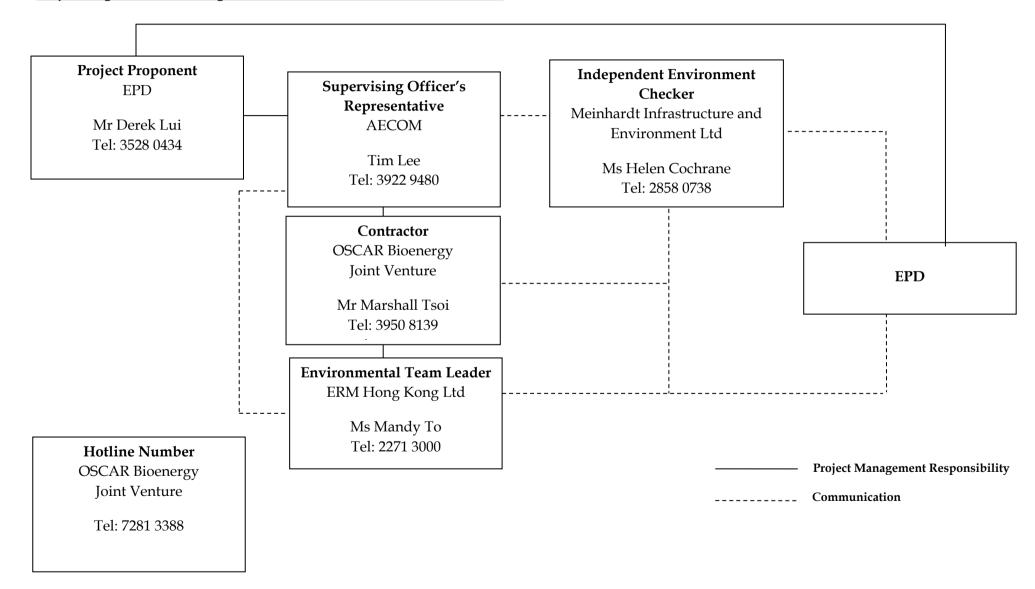
| | onmental P e HKSAR | Protection Department | _ | | et No. EP/S | | | | | | | | Exe | ecuti | ve Sun | nmar | y Progran |
|---------|-----------------------|---|----------|-----------|-------------|----------|-------------|-------------|----------|---------------------------|-----|----|-----|---------|---------|---------|-----------|
| Activit | _ | Activity Name | Organ | C Waste | Treatment | | S Phase 1 | Finish | % | Variance - | | | | 2015 | | | 201 |
| | | | Duration | | | Duration | | | Complete | BL Project Finish Date | N D | JF | MA | M J Jul | A S Oct | N D J | FMAMJJ |
| | | No. EP/SP/61/10 - v1.4, Progress updated on 17Jun17 *** | | 20-Nov-14 | 16-Mar-17 | 234d | 20-Nov-14 A | 01-Apr-18 | | -307d | | | | | | | |
| _ | | nry and Site Establishment | | 20-Nov-14 | 15-Aug-15 | b0 | 20-Nov-14 A | 19-Oct-16 A | 100% | -349d -349d | - | | | | | | |
| | ESum110 | Preliminary and Site Establishment | | 20-Nov-14 | 15-Aug-15 | 0d | 20-Nov-14 A | 19-Oct-16 A | 100% | | | | | | - | | |
| _ | Design | | | 20-Nov-14 | 23-Feb-16 | 56d | 20-Nov-14 A | 23-Aug-17 | | -444d | | | | | | | |
| | ESum120 | Design Criteria and Design Preparation | | 20-Nov-14 | 27-Feb-15 | 0d | 20-Nov-14 A | 01-Sep-15 A | 100% | -151d | | | | | | | |
| I | ESum130 | Detailed Design Submission (DDS) - General, Civil, ABWF and Landscape | 289d | 19-Dec-14 | 23-Feb-16 | 48d | 18-Dec-14 A | 23-Aug-17 | 99.91% | -372d | | | | | | | |
| ł | ESum132 | Detailed Design Submission (DDS) - Building 1 | 151d | 21-Apr-15 | 25-Nov-15 | 0d | 13-Apr-15 A | 27-Jul-16 A | 100% | -164d | | | - | | | - | |
| I | ESum134 | Detailed Design Submission (DDS) - Building 2 | 158d | 12-Mar-15 | 30-Oct-15 | 0d | 12-Mar-15 A | 07-Apr-16 A | 100% | -106d | | | | | | | |
| I | ESum136 | Detailed Design Submission (DDS) - Building 3 | 103d | 03-Jun-15 | 29-Oct-15 | 0d | 20-Jul-15 A | 30-Mar-16 A | 100% | -102d | | | | | | | |
| 1 | ESum138 | Detailed Design Submission (DDS) - Auxilliary Buildings & Facilities | 177d | 10-Feb-15 | 29-Oct-15 | 0d | 11-Feb-15 A | 08-Aug-16 A | 100% | -191d | | - | | | | | |
| I | ESum140 | Detailed Design Submission (DDS) - E&M and BS | 216d | 18-Dec-14 | 04-Nov-15 | 41d | 18-Dec-14 A | 14-Aug-17 | 99.8% | -439d | • | | L[] | | | <u></u> | |
| | Procuren | | 507d | 12-Feb-15 | 02-Jul-16 | 82d | 01-Mar-15 A | 07-Sep-17 | | -432d | | | | | | | |
| | ESum150 | Procurement, Manufacturing, F.A.T., Shipment & Delivery of E&M Systems Equipment | | 12-Feb-15 | 02-Jul-16 | 82d | 01-Mar-15 A | 07-Sep-17 | 97.89% | -432d | | , | | | | | |
| | | | | 13-May-15 | 31-Dec-16 | 166d | 04-May-15 A | 05-Jan-18 | | -299d | | | | | | | |
| | Construc ESum160 | Construction of Building #1 (Waste Receiving, Pre-treatment & Administration) | | 19-Aug-15 | 23-Mar-16 | 29d | 02-Sep-15 A | 22-Jul-17 | 99.31% | -392d | | | | | | | |
| | | | | - | | | | | | | | | | | | | |
| | ESum170 | Construction of Building #2 (Composting & Maturation, and Link Bridge) | | 23-May-15 | 11-Apr-16 | Od | 16-Jun-15 A | 24-Mar-17 A | 100% | -285d | | | | | | | |
| | ESum175 | Construction of Building #3 (Energy Centre) | | 30-Oct-15 | 15-Feb-16 | 0d | 24-Mar-16 A | 24-Oct-16 A | 100% | -205d | | | | | - | | - |
| ł | ESum180 | Construction of Auxiliary Buildings & Facilities | 263d | 13-May-15 | 31-Mar-16 | 35d | 04-May-15 A | 29-Jul-17 | 97.26% | -394d | | | , , | | | | - |
| ł | ESum190 | ABWF, Finishing and Fitting-out Works to Building #1, #2, #3 and Auxiliary Buildings & Facilities | 259d | 23-Dec-15 | 08-Nov-16 | 133d | 21-Mar-16 A | 24-Nov-17 | 71.74% | -310d | | | | | | - | |
| ł | ESum200 | Sitewide, Boundary Wall and Roadworks | 326d | 02-Sep-15 | 07-Oct-16 | 81d | 13-Nov-15 A | 21-Sep-17 | 74.58% | -284d | | | | | Ľ, | | |
| I | ESum210 | Statutory and Utilities Works | 148d | 04-Mar-16 | 06-Oct-16 | 135d | 02-Nov-16 A | 27-Nov-17 | 60.48% | -339d | | | | | | | |
| 1 | ESum215 | Green Roof and Landscaping | 129d | 29-Jul-16 | 31-Dec-16 | 102d | 02-Sep-17 | 05-Jan-18 | 74.58% | -299d | | | | | | | |
| - | E8M and | Building Services Installation | 229d | 04-Feb-16 | 12-Nov-16 | 114d | 11-May-16 A | 02-Nov-17 | | -287d | | | | | | | |
| | ESum220 | E&M Installation - Mechanical | | 04-Feb-16 | 25-Aug-16 | 89d | 11-May-16 A | 30-Sep-17 | 81.86% | -327d | | | | | | | |
| | ESum222 | E&M Installation - Piping | | 24-May-16 | 12-Nov-16 | 80d | 28-Nov-16 A | 20-Sep-17 | | -253d | | | | | | | |
| | ESum224 | E&M Installation - Electrical, Instrumentation & Control | | | 08-Nov-16 | | 28-Sep-16 A | | | | | | | | | | |
| | | , | | 02-Apr-16 | | 89d | | 30-Sep-17 | 52.61% | -266d | | | | | | | |
| | ESum226 | Building Services Installation | | 18-Apr-16 | 14-Sep-16 | 114d | 24-Jun-16 A | 02-Nov-17 | | -335d | | | | | | | |
| l | ESum230 | Energisation of Switchboards / MCC with SAT | 1d | 28-Jul-16 | 28-Jul-16 | 0d | 02-Feb-17 A | 26-May-17 A | 100% | -244d | | | | | | | |
| 1 | Testing & | Commissioning and Completion | 231d | 29-Jul-16 | 16-Mar-17 | 287d | 24-Apr-17 A | 01-Apr-18 | | -380d | | | | | | | |
| I | ESum240 | Pre-Commissioning | 144d | 29-Jul-16 | 19-Jan-17 | 126d | 24-Apr-17 A | 21-Oct-17 | 5% | -275d | | | | | | | |
| I | ESum250 | Process Commissioning, Performance & Acceptance Testing | 119d | 22-Oct-16 | 16-Mar-17 | 163d | 20-Oct-17 | 31-Mar-18 | 0% | -380d | | | | | | | 4 |
| ł | PS900955 | Substantial Completion - 100 Tons/Day | 0d | | | 0d | | 29-Nov-17* | | | | | | | | | |
| - | PS900957 | Soft Opening / Operation of Plant | 0d | | | 0d | 30-Nov-17* | | | | | | | | | | |
| - | KD110310 | Remaining Works to Achieve Plant Operation at Full Capacity | 0d | | | Od | | 31-Mar-18* | 0% | | | | | | | | |
| | KD110330 | Plant Operation at Full Capacity | 0d | | | Od | 01-Apr-18* | | 0% | | | | | | | | |
| | | | 00 | | | 00 | | | 070 | | | | | | | | |

| Project:v1.4_up_17Jun17 | ♦ Milestone | ♦ Actual Milestone ♦ | Baseline Milesto | Baseline: Contract Programme for The Design and Construction |
|---|-------------------------------|----------------------|------------------|--|
| Ref.:WS-OSC-0-0-TM-0093-A, Date: 3-Jul-2017 | BL Summary | Exe. Summary | | Works v1.4 |



Annex D

Project Organization Chart with Contact Details <u>Project Organization During Construction Phase (with contact details)</u>



Annex E

Implementation Schedule of Mitigation Measures

EIA Ref. EM&A **Environmental Protection Measures** Location/Timing Status Log Ref. Summary of Environmental Mitigation Measures in the EIA and EM&A Manual A. Air Quality 3.73 2.5 Air Pollution Control (Construction Dust) Regulation & Good Site Practices Construction Site During <> • Use of regular watering, with complete coverage, to reduce dust emissions from exposed Construction Period site surfaces and unpaved roads, particularly during dry weather. • Use of frequent watering for particularly dusty construction areas and areas close to ASRs. • Side enclosure and covering of any aggregate or dusty material storage piles to reduce emissions. Where this is not practicable owing to frequent usage, watering should be applied to aggregate fines. • Open stockpiles should be avoided or covered. Where possible, prevent placing dusty material storage piles near ASRs. • Tarpaulin covering of all dusty vehicle loads transported to, from and between site locations. • Establishment and use of vehicle wheel and body washing facilities at the exit points of the site. · Provision of wind shield and dust extraction units or similar dust mitigation measures at the loading points, and use of water sprinklers at the loading area where dust generation is likely during the loading process of loose material, particularly in dry seasons/ periods. • Imposition of speed controls for vehicles on unpaved site roads. 8 kilometers per hour is the recommended limit. • Where possible, routing of vehicles and positioning of construction plant should be at the maximum possible distance from ASRs. • Every stock of more than 20 bags of cement or dry pulverised fuel ash (PFA) should be covered entirely by impervious sheeting or placed in an area sheltered on the top and the 3 sides. · Cement or dry PFA delivered in bulk should be stored in a closed silo fitted with an audible high level alarm which is interlocked with the material filling line and no overfilling is allowed. · Loading, unloading, transfer, handling or storage of bulk cement or dry PFA should be carried out in a totally enclosed system or facility, and any vent or exhaust should be fitted with an effective fabric filter or equivalent air pollution control system. Hazard to Life Β. 4.102 3.3 **Construction Phase** Construction Site / During $\sqrt{}$

Annex E Summary of Mitigation Measures Implementation Schedule

| EIA Ref. | EM&A Log Ref. | Environmental Protection Measures | Location/ Timing | Status |
|----------|------------------|---|---|--------|
| | | The number of workers on site during construction stage should be kept at the same level as the assessment. Construction works should be suspended when delivery of chlorine takes place. 3m high fence should be constructed along the boundary facing the SHWWTW. Emergency evacuation procedures should be formulated and the Contractor should ensure all workers on site should be familiar with these procedures as well as the route to escape in case of gas release incident. Relevant Departments, such as Fire Services Department (FSD), should be consulted during the development of Emergency procedures. Diagram showing the escape routes to a safe place should be posted in the site notice boards and at the entrance/exit of site. A copy of the latest version emergency procedures should be dispatched to Tung Chung Fire Station for reference once available. The emergency procedures should specify means of providing a rapid and direct warning (e.g. Siren and Flashing Light) to construction workers in the event of chlorine gas release in the SHWWTW. The Contractor should establish a communication channel with the SHWWTW operation personnel and FSD during construction stage. In case of any hazardous incidents in the treatment works, operation personnel of SHWWTW should advise the Contractor to inform construction workers to proceed with ESD Incident Commander on site in case of emergency. Introduction training should be provided to any staff before carryout construction works at the Project site. Periodic drills should be coordinated and conducted to ensure all construction personnel are familiar with the emergency procedures. Upon completion of the drills, a review on every step taken should be conducted to identify area of improvement. Prior notice of periodic drills should be given to Station Commander of Tung Chung Fire Station. Joint operational exercise with FSD and SHWWTW is recommended. | Construction Period | |
| C. V | Vater Quality | | l | |
| 5.44 | 4.5 | <u>Construction site run-off and general construction activities:</u> The mitigation measures as outlined in the ProPECC PN 1/94 Construction Site Drainage should be adopted where applicable. | Construction Site / During Construction Period | V |
| 5.45 | 4.5 | Excavation of Soil Materials The construction programme should be properly planned to minimise soil excavation, if any, in rainy seasons. This prevents soil erosion from exposed soil surfaces. Any exposed soil surfaces should also be properly protected to minimise dust emission. In areas where a large amount of exposed soils exist, earth bunds or sand bags should be provided. Exposed | Construction Site / During Construction Period | < |

| EIA Ref. | EM&A Log Ref. | Environmental Protection Measures | Location/ Timing | Status |
|----------|------------------|---|---|--------------|
| | | stockpiles should be covered with tarpaulin or impervious sheets at all times. The stockpiles of materials should be placed at locations away from any stream courses so as to avoid releasing materials into the water bodies. Final surfaces of earthworks should be compacted and protected by permanent work. | | |
| 5.46 | 4.5 | Accidental spillage of chemicals: Contractor must register as a chemical waste producer if chemical wastes would be produced from the construction activities. The Waste Disposal Ordinance (Cap 354) and its subsidiary regulations in particular the Waste Disposal (Chemical Waste) (General) Regulation should be observed and complied with for control of chemical wastes. | Construction Site / During Construction Period | √ |
| 5.47 | 4.5 | Maintenance of vehicles and equipments involving activities with potential for leakage and spillage should only be undertaken within the areas which appropriately equipped to control these discharges. | Construction Site / During Construction Period | \checkmark |
| 5.48 | 4.5 | Oils and fuels should only be used and stored in designated areas which have pollution prevention facilities. All fuel tanks and storage areas should be sited on sealed areas in order to prevent spillage of fuels and solvents to the nearby watercourses. All waste oils and fuels should be collected in designated tanks prior to disposal. | Construction Site / During Construction Period | <> |
| 5.49 | 4.5 | Disposal of chemical wastes should be carried out in compliance with the Waste Disposal Ordinance. The Code of Practice on the Packaging, Labelling and Storage of Chemical Wastes published under the Waste Disposal Ordinance details the requirements to deal with chemical wastes. General requirements are given as follows: Suitable containers should be used to hold the chemical wastes to avoid leakage or spillage during storage, handling and transport. Chemical waste containers should be suitably labeled, to notify and warn the personnel who are handling the wastes, to avoid accidents. Storage area should be selected at a safe location on site and adequate space should be allocated to the storage area. | Construction Site / During Construction Period | |
| 5.50 | | Construction solid waste, debris and rubbish on site should be collected, handled and disposed of properly to avoid entering to the nearby watercourses. Stockpiles of cement and other construction materials should be kept covered when not being used. Rubbish and litter from construction sites should also be collected to prevent spreading of rubbish and litter from the site area. It is recommended to clean the construction sites on a regular basis. | Construction Site / During Construction Period | √ |

| EIA Ref. EM& Log | | Location/ Timing | Status |
|---------------------|--|---|--------------|
| 5.51 4.5 | Sewage Effluent The presence of construction workers generates sewage. It is recommended to provide sufficient chemical toilets in the works areas. The toilet facilities should be more than 30m from any watercourse. A licensed waste collector should be deployed to clean the chemical toilets on a regular basis. | Work site/During the construction period | V |
| 5.52 4.5 | Notices should be posted at conspicuous locations to remind the workers not to discharge any sewage or wastewater into the nearby environment during the construction phase of the project. Regular environmental audit on the construction site can provide an effective control of any malpractices and can achieve continual improvement of environmental performance or site. | Construction Period | \checkmark |
| 5.53 4.5 | Nullah Decking To minimize the potential water quality impacts from the nullah reconstruction works, the practices outlined below should be adopted where applicable: • The proposed works should be carried out within the dry season between October and March when the flow in the open nullah is low. • The use of less or smaller construction plants may be specified to reduce the disturbance to the nullah bed. • Temporary storage of materials (e.g. equipment, filling materials, chemicals and fuel) and temporary stockpile of construction materials should be located well away from the nullah and any water courses during carrying out of the construction works. • Stockpiling of construction materials and dusty materials should be covered and located away from the nullah any water courses. • Construction debris and spoil should be covered up and/or disposed of as soon as possible to avoid being washed into the nullah and nearby water receivers. • Construction activities, which generate large amount of wastewater, should be carried out in a distance away from the nullah, where practicable. • Construction effluent, site run-off and sewage should be properly collected and/or treated. • Any works site inside the nullah should be temporarily isolated, such as by placing of sandbags or silt curtains with lead edge at bottom and properly supported props to prevent adverse impact on the water quality. | | N/A |

| EIA Ref. | EM&A Log Ref. | Environmental Protection Measures | Location/ Timing | Status |
|----------|------------------|---|--|--------------|
| 6.41 | 5.4 | Good Site PracticesRecommendations for good site practices during the construction phase would include:• Obtain relevant waste disposal permits from appropriate authorities, in accordance with theWaste Disposal Ordinance (Cap. 354) and subsidiary Regulations and the Land (MiscellaneousProvisions) Ordinance (Cap. 28);• Provide staff training for proper waste management and chemical handling procedures;• Provide sufficient waste disposal points and regular waste collection;• Provide appropriate measures to minimize windblown litter and dust during transportationof waste by either covering trucks or by transporting wastes in enclosed containers;• Carry out regular cleaning and maintenance programme for drainage systems, sumps andoil interceptors;• Separate chemical wastes for special handling and disposed of to licensed facility fortreatment; and• Employ licensed waste collector to collect waste. | Work Site / During Construction Period | <> |
| 6.42 | 5.5 | Waste Reduction Measures Waste reduction is best achieved at the planning and design stage, as well as by ensuring the implementation of good site practices. Recommendations to achieve waste reduction include: • Design foundation works that could minimise the amount of excavated material to be generated; • Provide training to workers on the importance of site cleanliness and appropriate waste management procedures, including waste reduction, reuse and recycling; • Sort out demolition debris and excavated materials from demolition works to recover reusable/ recyclable portions (i.e. soil, broken concrete, metal etc.); • Segregate and store different types of waste in different containers, skips or stockpiles to enhance reuse or recycling of materials and their proper disposal; • Encourage the collection of aluminium cans by providing separate labelled bins to enable this waste to be segregated from other general refuse generated by the workforce; and • Plan and stock construction materials carefully to minimize the amount of waste to be generated and to avoid unnecessary generation of waste. | Work Site/During Design & Construction Period | <> |
| 6.44 | 5.7 | Excavated and C&D MaterialsIn order to minimise the impact resulting from collection and transportation of C&D materialfor off-site disposal, the excavated material arising from site formation and foundation worksshould be reused on-site as backfilling material and for landscaping works as far aspracticable. Other mitigation requirements are listed below:• A WMP, which becomes part of the Environmental Management Plan (EMP), should be | Work Site/During Design & Construction Period | \checkmark |

| EIA Ref. | EM&A Log Ref. | Environmental Protection Measures | Location/ Timing | Status |
|---------------------|------------------|---|--|--------------|
| | | prepared in accordance with ETWB TCW No.19/2005; A recording system for the amount of wastes generated, recycled and disposed of (including the disposal sites) should be adopted for easy tracking; and In order to monitor the disposal of excavated and C&D material at public filling facilities and landfills and to control fly-tipping, a trip-ticket system should be adopted (refer to ETWB TCW No. 31/2004). | | |
| 6.45 - 6.46 | 5.8 - 5.9 | An EMP should be prepared and implemented in accordance with ETWB TCW No. 19/2005 which describes the arrangements for avoidance, reuse, recovery, recycling, storage, collection, treatment and disposal of different categories of waste to be generated from construction activities. The EMP should be submitted to the Supervising Officer (SO) and Supervising Officer's Representative (SOR) for approval. The EMP should be reviewed regularly and updated, preferably on a monthly basis. A system should be devised to work for on-site sorting of excavated and C&D materials and promptly removing all sorted and process materials arising from the construction activities to minimize temporary stockpiling on-site. The system should be included in the EMP identifying the source of generation, estimated quantity, arrangement for on-site sorting, collection, temporary storage areas and frequency of collection by recycling Contractors or frequency of removal off-site. | Work Site/During Design & Construction Period | |
| 6.47 | 5.10 | <u>Chemical Waste</u> Should chemical wastes be produced at the construction site, the Contractor would be required to register with EPD as a Chemical Waste Producer and to follow the guidelines stated in the Code of Practice on the Packaging, Labelling and Storage of Chemical Wastes. Good quality containers compatible with the chemical wastes should be used, and incompatible chemicals should be stored separately. Appropriate labels should be securely attached on each chemical waste container indicating the corresponding chemical characteristics of the chemical waste (such as explosive, flammable, oxidizing, irritant, toxic, harmful, or corrosive). The Contractor should employ a licensed collector to transport and dispose of the chemical wastes, to either the CWTC in Tsing Yi, or any other licensed facilities, in accordance with the Waste Disposal (Chemical Waste) General) Regulation. | Work Site / During Construction Period | <> |
| 6.48 | 5.11 | <u>General Refuse</u> General refuse should be stored in enclosed bins or compaction units separated from C&D material. A licensed waste collector should be employed by the contractor to remove general refuse from the site, separately from C&D material. Preferably an enclosed and covered area should be provided to reduce the occurrence of 'wind blown' light material. | Work Site / During Construction Period | <> |
| | andscape and | Visual | 1 | 1 |
| 7.99 & Table 7.7 | Table 6.1 | Construction Phase | Work site/During Design & | \checkmark |

| EIA Ref. | EM&A | Environmental Protection Measures | Location/ Timing | Status |
|----------|----------|---|---------------------------|--------------|
| | Log Ref. | | | |
| | | • Topsoil, where identified, should be stripped and stored for re-use in the construction of the | Construction Stages | |
| | | soft landscape works, where practical | | |
| | | Compensatory tree planting should be provided to compensate for felled trees. | | |
| | | - Compensation tree species shall be chosen from both indigenous and ornamental species | | |
| | | - Compensatory tree planting quantities shall be as per DLO approved requirement. | | |
| | | Control of night-time lighting | | |
| | | Erection of decorative screen hoarding compatible with the surrounding setting | | |
| | | | | |
| | loise | | 1 | |
| 8.25 | 7.3 | Good Site Practice: | Work site/During Design & | \checkmark |
| | | • Only well-maintained plant should be operated on-site and plant should be serviced | Construction Stages | |
| | | regularly during the construction program; | | |
| | | • Mobile plant, if any, should be sited as far from noise sensitive receivers (NSRs) as possible; | | |
| | | • Machines and plant (such as trucks) that may be in intermittent use should be shut down | | |
| | | between work periods or should be throttled down to a minimum; | | |
| | | • Plant known to emit noise strongly in one direction should, wherever possible, be orientated | | |
| | | so that the noise is directed away from the nearby NSRs; and | | |
| | | • Material stockpiles and other structures should be effectively utilized, wherever practicable, | | |
| | | in screening noise from on-site construction activities. | | |
| | | | | |

Remark:

- $\sqrt{}$ Compliance of Mitigation Measures
- Compliance of Mitigation but need improvement Non-compliance of Mitigation Measures <>
- х
- Non-compliance of Mitigation Measures but rectified by OSCAR Bioenergy JV
- Deficiency of Mitigation Measures but rectified by OSCAR Bioenergy JV Not Applicable in Reporting Period Δ
- N/A

Annex F

Waste Flow Table

| | | Actual Quant | ities of Inert C&D Mate | rials Generated | | Actual Quan | tities of Non | -inert C&D Mat | terials (Constructio | on Waste) Generated |
|----------------|-----------------------------|---------------------------|-----------------------------|--|----------------------------|------------------------|---|--------------------------|----------------------|---|
| Month | Total Quantity Generated | Reused in the Contract | Reused in other Projects | Hard Rocks & Large Broken Concrete | Disposed as Public Fill | Metals (see Note 1) | Paper/ cardboard packaging (see Note 1) | Plastics (see Note 2) | Chemical Waste | Others, e.g. general refuse (see Note 3) |
| | tonne | tonne | tonne | tonne | tonne | kilogram | kilogram | kilogram | Litre | tonne |
| May 2015 | 29.58 | 0.00 | 0.00 | 0.00 | 29.58 | 0.00 | 0.00 | 0.00 | 0.00 | 0.00 |
| June 2015 | 2226.90 | 0.00 | 0.00 | 0.00 | 2226.90 | 0.00 | 0.00 | 0.00 | 0.00 | 9.66 |
| July 2015 | 2832.27 | 0.00 | 0.00 | 0.00 | 2832.27 | 0.00 | 0.00 | 0.00 | 0.00 | 33.68 |
| August 2015 | 6657.25 | 0.00 | 0.00 | 0.00 | 6657.25 | 0.00 | 20.00 | 0.00 | 0.00 | 55.06 |
| September 2015 | 5467.05 | 0.00 | 0.00 | 0.00 | 5467.05 | 3480.00 | 0.00 | 0.00 | 0.00 | 83.81 |
| October 2015 | 5419.04 | 0.00 | 0.00 | 0.00 | 5419.04 | 18710.00 | 0.00 | 0.00 | 0.00 | 20.45 |
| November 2015 | 1375.26 | 0.00 | 0.00 | 0.00 | 1375.26 | 21610.00 | 0.00 | 0.00 | 0.00 | 17.38 |
| December 2015 | 2199.56 | 75.28 | 0.00 | 0.00 | 2124.28 | 0.00 | 41.00 | 0.00 | 0.00 | 21.83 |
| January 2016 | 4601.43 | 0.00 | 0.00 | 0.00 | 4601.43 | 18140.00 | 50.00 | 0.00 | 640.00 | 20.86 |
| February 2016 | 4167.01 | 0.00 | 0.00 | 0.00 | 4167.01 | 510.00 | 79.00 | 0.00 | 0.00 | 16.57 |
| March 2016 | 299.92 | 41.28 | 0.00 | 0.00 | 258.64 | 22320.00 | 75.00 | 0.00 | 0.00 | 22.69 |
| April 2016 | 3186.37 | 98.37 | 0.00 | 0.00 | 3088.00 | 60690.00 | 77.00 | 0.00 | 255.00 | 37.63 |
| May 2016 | 1612.33 | 63.41 | 0.00 | 0.00 | 1548.92 | 13490.00 | 35000.00 | 0.00 | 0.00 | 40.76 |
| June 2016 | 1144.73 | 30.43 | 0.00 | 0.00 | 1114.30 | 14600.00 | 120.00 | 0.00 | 0.00 | 58.34 |
| July 2016 | 662.76 | 0.00 | 0.00 | 0.00 | 662.76 | 13370.00 | 0.00 | 0.00 | 0.00 | 40.48 |
| August 2016 | 391.88 | 0.00 | 0.00 | 0.00 | 391.88 | 18660.00 | 84.00 | 0.00 | 0.00 | 61.91 |
| September 2016 | 324.35 | 0.00 | 0.00 | 0.00 | 324.35 | 56800.00 | 2780.00 | 0.00 | 0.00 | 138.25 |
| October 2016 | 1561.82 | 39.00 | 0.00 | 0.00 | 1522.82 | 40000 | 9.30 | 0.00 | 700.00 | 114.47 |
| November 2016 | 897.23 | 507.94 | 00.00 | 0.00 | 389.76 | 0.00 | 123.00 | 0.00 | 0.00 | 154.22 |
| December 2016 | 2477.95 | 489.00 | 0.00 | 0.00 | 1988.95 | 2960.00 | 93.00 | 0.00 | 0.00 | 136.80 |

No. EP/SP/61/10 of Organic Waste Treatment Facilities Phase I Monthly Summary Waste Flow Table

| | Actual Quantities of Inert C&D Materials Generated Ac | | | | | Actual Quantities of Non-inert C&D Materials (Construction Wa | | | | on Waste) Generated |
|---------------|---|---------------------------|-----------------------------|--|----------------------------|---|---|--------------------------|----------------|---|
| Month | Total Quantity Generated | Reused in the Contract | Reused in other Projects | Hard Rocks & Large Broken Concrete | Disposed as Public Fill | Metals (see Note 1) | Paper/ cardboard packaging (see Note 1) | Plastics (see Note 2) | Chemical Waste | Others, e.g. general refuse (see Note 3) |
| | tonne | tonne | tonne | tonne | tonne | kilogram | kilogram | kilogram | Litre | tonne |
| January 2017 | 2150.92 | 503.60 | 0.00 | 0.00 | 1647.32 | 31240.00 | 21051.00 | 3630.00 | 0.00 | 127.43 |
| February 2017 | 553.80 | 440.00 | 0.00 | 0.00 | 113.80 | 14940.00 | 18820.00 | 2880.00 | 460.00 | 83.46 |
| March 2017 | 665.93 | 460.00 | 0.00 | 0.00 | 205.93 | 11660.00 | 29370.00 | 4400.00 | 660.00 | 99.59 |
| April 2017 | 553.41 | 220.00 | 0.00 | 0.00 | 333.41 | 8600.00 | 25610.00 | 520.00 | 700.00 | 81.83 |
| May 2017 | 388.82 | 211.00 | 0.00 | 0.00 | 177.82 | 1090.00 | 64.00 | 0.00 | 0.00 | 109.10 |
| June 2017 | 352.12 | 104.00 | 0.00 | 0.00 | 248.12 | 1800.00 | 16400.00 | 12030.00 | 700.00 | 70.58 |
| Total | 52217.07 | 3282.84 | 0.00 | 0.00 | 48934.23 | 374670.00 | 149866.30 | 23460.00 | 4115.00 | 1656.84 |

Notes: (1)

Metal and paper/cardboard packaging were collected by recycler for recycling. Plastics refer to plastic bottles/containers, plastic sheets/foam from packaging material collected by recycler for recycling. (2)

General refuse was disposed of at NENT by subcontractors. (3)

In total, 352.12 tonnes of inert C&D material were generated from the Project, of which the 248.12 tonnes were disposed as public fill to Fill Bank at Tuen Mun Area 38 in reporting period and the 104.00 tonnes were reused in this contract. (4)

Annex G

Environmental Complaint, Environmental Summons and Persecution Log

| Reporting Month | Number of Complaints in Reporting Month | Number of Summons/Prosecutions in Reporting Month |
|-----------------|---|---|
| May 2015 | 0 | 0 |
| June 2015 | 0 | 0 |
| July 2015 | 0 | 0 |
| August 2015 | 0 | 0 |
| September 2015 | 0 | 0 |
| October 2015 | 0 | 0 |
| November 2015 | 0 | 0 |
| December 2015 | 0 | 0 |
| January 2016 | 0 | 0 |
| February 2016 | 0 | 0 |
| March 2016 | 0 | 0 |
| April 2016 | 0 | 0 |
| May 2016 | 0 | 0 |
| June 2016 | 0 | 0 |
| July 2016 | 0 | 0 |
| August 2016 | 0 | 0 |
| September 2016 | 0 | 0 |
| October 2016 | 0 | 0 |

Annex G Cumulative Complaint and Summons/Prosecutions Log

| Reporting Month | Number of Complaints in Reporting Month | Number of Summons/Prosecutions in Reporting Month |
|-----------------|---|---|
| November 2016 | 0 | 0 |
| December 2016 | 0 | 0 |
| January 2017 | 0 | 0 |
| February 2017 | 0 | 0 |
| March 2017 | 0 | 0 |
| April 2017 | 0 | 0 |
| May 2017 | 0 | 0 |
| June 2017 | 0 | 0 |
| Overall Total | 0 | 0 |