QUARTERLY EM&A REPORT

OSCAR Bioenergy Joint Venture

Contract No. EP/SP/61/10
Organic Resources Recovery
Centre (Phase 1):
Eleventh Quarterly EM&A Summary
Report

1 December 2017 - 28 February 2018

Environmental Resources Management

16/F, Berkshire House, 25 Westlands Road, Quarry Bay, Hong Kong Telephone: (852) 2271 3000 Facsimile: (852) 2723 5660 E-mail: post.hk@erm.com http://www.erm.com Meinhardt Infrastructure and Environment Limited

Organic Resources Recovery Centre, Phase I

11th Quarterly EM&A Summary Report (1 December 2017 – 28 February 2018)

(March 2018)

Verified by:	H	lelen Cochrane
Position: <u>Indepe</u>	<u>ender</u>	nt Environmental Checker
Date:	28	Mar 2018

QUARTERLY EM&A REPORT

OSCAR Bioenergy Joint Venture

Contract No. EP/SP/61/10
Organic Resources Recovery
Centre (Phase 1):
Eleventh Quarterly EM&A Summary
Report

1 December 2017 – 28 February 2018 Reference 0279222

For and on behalf of ERM-Hong Kong, Limited
Approved by: Frank Wan
Signed: March 7
Position: Partner
Certified by: (Environmental Team Leader - Mandy To) Certified by:
(Registered Landscape Architect No. R-150 - Albert Chung)
Date: 23 March 2018

CONTENTS

	EXECUTIVE SUMMARY	1
1	INTRODUCTION	1
1.1	PURPOSE OF THE REPORT	1
1.2	STRUCTURE OF THE REPORT	1
2	PROJECT INFORMATION	3
2.1	BACKGROUND	3
2.2	GENERAL SITE DESCRIPTION	4
2.3	CONSTRUCTION ACTIVITIES	4
2.4	PROJECT ORGANISATION AND MANAGEMENT STRUCTURE	4
2.5	STATUS OF ENVIRONMENTAL APPROVAL DOCUMENTS	4
3	ENVIRONMENTAL MONITORING REQUIREMENT, ENVIRONMENTA MITIGATION MEASURES	L 6
4	IMPLEMENTATION STATUS ON ENVIRONMENTAL PROTECTION REQUIREMENTS	7
5	WASTE MANAGEMENT	8
6	ENVIRONMENTAL INSPECTIONS	9
6.1	WEEKLY SITE AUDITS	g
6.2	LANDSCAPE AND VISUAL AUDIT	9
6.3	EFFECTIVENESS OF MITIGATION MEASURES AND MONITORING	10
7	ENVIRONMENTAL NON-CONFORMANCE	11
7.1	SUMMARY OF ENVIRONMENTAL NON-COMPLIANCE	11
7.2	SUMMARY OF ENVIRONMENTAL COMPLAINT	11
7.3	SUMMARY OF ENVIRONMENTAL SUMMON AND SUCCESSFUL PROSECUTION	11
8	CONCLUSIONS	12
	LIST OF TABLES	
TABLE 2.1	SUMMARY OF CONSTRUCTION ACTIVITIES UNDERTAKEN IN REPORTING PERIOD	
TABLE 2.2	SUMMARY OF ENVIRONMENTAL LICENSING, NOTIFICATION AND PERMIT STATUS	

TABLE 5.1 QUANTITIES OF WASTE GENERATED FROM THE PROJECT

LIST OF ANNEXES

ANNEX A	LOCATION OF PROJECT
ANNEX B	WORKS LOCATION
ANNEX C	CONSTRUCTION PROGRAMME FOR THE PROJECT
ANNEX D	PROJECT ORGANIZATION CHART WITH CONTACT DETAIL
ANNEX E	IMPLEMENTATION SCHEDULE OF MITIGATION MEASURES
ANNEX F	WASTE FLOW TABLE
ANNEX G	ENVIRONMENTAL COMPLAINT, ENVIRONMENTAL SUMMONS AND
	PROSECUTION LOG

EXECUTIVE SUMMARY

The construction works of *No. EP/SP/61/10 Organic Resources Recovery Centre (Phase I) (the Project)* commenced on 21 May 2015. This is the tenth quarterly Environmental Monitoring and Audit (EM&A) summary report presenting the EM&A works carried out during the period from 1 December 2017 to 28 February 2018 in accordance with the EM&A Manual.

Environmental Monitoring and Audit Progress

A summary of the monitoring activities undertaken in this reporting period is listed below:

• Joint Environmental Site Inspection

13 times

• Landscape & Visual Monitoring

7 times

Waste Management

Waste generated from this Project includes inert construction and demolition (C&D) materials (public fill) and non-inert C&D materials (construction wastes).

Environmental Exceedance/Non-conformance/Compliant/Summons and Prosecution

No exceedance was recorded during the reporting period.

No non-compliance event was recorded during the reporting period.

No environmental complaint and summon/prosecution was received in this reporting period.

1 INTRODUCTION

ERM-Hong Kong, Limited (ERM) was appointed by OSCAR Bioenergy Joint Venture (the Contractor) as the Environmental Team (ET) to undertake the Environmental Monitoring and Audit (EM&A) programme for the *Contract No. EP/SP/61/10 of Organic Waste Treatment Facilities Phase I*, which the project name has been updated to *Organic Resources Recovery Centre (Phase I)* (the Project) since November 2017.

1.1 Purpose of the Report

This is the eleventh quarterly EM&A summary report, which summarizes the impact monitoring results and audit findings for the EM&A programme during the reporting period from 1 December 2017 to 28 February 2018.

1.2 STRUCTURE OF THE REPORT

The structure of the report is as follows:

Section 1: **Introduction**

It details the scope and structure of the report.

Section 2: **Project Information**

It summarises background and scope of the Project, site description, project organization, construction programme, the construction works undertaken and the status of Environmental Permits (EP)/licences over the construction phase of the Project.

Section 3: Environmental Monitoring Requirements

It summarises the environmental monitoring including monitoring parameters, monitoring programmes, monitoring frequency, monitoring locations, Action and Limit Levels, Event/Action Plans, environmental mitigation measures as recommended in the approved EIA report, EP and relevant environmental requirements stated in the Contract Specification.

Section 4: **Implementation Status on Environmental Mitigation Measures** It summarises the implementation of environmental protection measures during the reporting period.

Section 5 : Waste Management

It summarises the quantity of public fill and construction waste generated in the reporting period

Section 6: **Environmental Site Inspection**

It summarises the audit findings of the weekly site inspections undertaken within the reporting period.

Section 7: Environmental Non-conformance

It summarises any exceedance of environmental performance standard, and environmental complaints and environmental summons received within the reporting period.

Section 8: Conclusions

2 PROJECT INFORMATION

2.1 BACKGROUND

The Organic Resources Recovery Centre (ORRC) Phase I development (hereinafter referred to as "the Project") is to design, construct and operate a biological treatment facility with a capacity of about 200 tonnes per day and convert source-separated organic waste from commercial and industrial sectors (mostly food waste) into compost and biogas through proven biological treatment technologies.

The environmental acceptability of the construction and operation of the Project had been confirmed by findings of the associated Environmental Impact Assessment (EIA) Study completed in 2009. The Director of Environmental Protection approved this EIA Report under the Environmental Impact Assessment Ordinance (EIAO) (Cap. 499) in February 2010 (Register No.: AEIAR-149/2010) (hereafter referred to as the approved EIA Report). Subsequent Report on Re-assessment on Environmental Implications and Report on Re-assessment on Hazard to Life Implications were completed in 2013, respectively.

An Environmental Permit (EP) (No. EP-395/2010) was issued by the Environmental Protection Department (EPD) to the EPD, the Permit Holder, on 21 June 2010 and varied on 18 March 2013 (No. EP-395/2010/A) and 21 May 2013 (No. EP-395/2010/B), respectively. The Design Build and Operate Contract for the ORRC (Contract No. EP/SP/61/10 Organic Resources Recovery Centre Organic Resources Recovery Centre (Phase I)) was awarded to SITA Waste Services Limited, ATAL Engineering Limited and Ros-Roca, Sociedad Anonima jointly trading as the OSCAR Bioenergy Joint Venture (OSCAR or the Contractor). A Further EP (No. FEP-01/395/2010/B) was issued by the EPD to the OSCAR on 16 February 2015. Variation to both EPs No. EP-395/2010/B and No. FEP-01/395/2010/B were made in December 2015. The latest EPs, No. EP-395/2010/C and No. FEP-01/395/2010/C, were issued by the EPD on 21 December 2015.

Under the requirements of Condition 5 of the EP (No. FEP-01/395/2010/C), an Environmental Monitoring and Audit (EM&A) programme as set out in the Agreement No. CE7/2008 (EP) EM&A Manual (hereinafter referred to as EM&A Manual) is required to be implemented. ERM-Hong Kong, Ltd (ERM) has been appointed by OSCAR as the Environmental Team (ET) to undertake the EM&A programme for the Contract.

The construction works commenced on 21 May 2015 and are scheduled for completion by June 2018.

2.2 GENERAL SITE DESCRIPTION

The Project Site is located at Siu Ho Wan in North Lantau with an area of about 2 hectares. The layout of the upgrading works is illustrated in *Annex A*.

2.3 CONSTRUCTION ACTIVITIES

A summary of the major construction activities undertaken in the reporting period is shown *Table 2.1*. The locations of the construction activities are shown in *Annex B*. The construction programme of the Project is presented in *Annex C*.

Table 2.1 Summary of Construction Activities Undertaken in the Reporting Period

Construction Activities Undertaken

- Building 1 ABWF and finishing work, drywall and glazing for office area, water testing to roof, E&M & BS installation.
- Building 2 & 3 ABWF and finishing work, E&M & BS installation.
- GRP ductwork to Building 1 roof and SBT area.
- Installation of Tunnel Doors, Roller Shutter.
- Guard house and water meter cabinet ABWF.
- Biogas and desulphurization pipework, cabling.
- Electrical installation (cable trays, Local Control panels/switch installation, general cabling works, instrumentation and control installation, lighting, ELV and SCADA installation)
- BS works (MVAC, FS, P/D)
- Site wide U Channel & Roadworks, boundary fence wall construction.
- Statutory re-inspection by FSD (DG).
- Handover of areas to T&C team ongoing and energization. Dry commissioning in progress.
- Preparation for wet commissioning.

2.4 PROJECT ORGANISATION AND MANAGEMENT STRUCTURE

The project organisation chart and contact details are shown in *Annex D*.

2.5 STATUS OF ENVIRONMENTAL APPROVAL DOCUMENTS

A summary of the valid permits, licences, and/or notifications on environmental protection for this Project is presented in *Table 2.2*.

Table 2.2 Summary of Environmental Licensing, Notification and Permit Status

Permit/ Licenses/	Reference	Validity Period	Remarks
Notification		-	
Environmental Permit	FEP-	Throughout the	Permit granted on 21
	01/395/2010/C	Contract	December 2015
Notification of	Ref No. 386715	Throughout the	-
Construction Works		Contract	
under the Air Pollution			
Control (Construction			
Dust) Regulation			
Effluent Discharge	WT00021482-	21 May 2015 - 31	Approved on 21 May
License	2015	May 2020	2015
Construction Noise	GW-RW0351-17	21 July 2017- 20	Approved on 17 July
Permit - P1&P2		January 2018	2017
Construction Noise	GW-RW0637-17	21 January 2018- 20	Approved on 14
Permit - P1&P2	(Superseded	July 2018	December 2017
	CNP GW-		
	RW0351-17)		
Construction Noise	GW-RW0267-17	1 June 2017 - 30	Approved on 26 May
Permit – P3		November 2017	2017
Construction Noise	GW-RW0565-17	1 December 2017 -	Approved on 24
Permit - P3	(Superseded	31 May 2018	October 2017
	CNP GW-		
	RW0267-17)		
Chemical Waste Producer	WPN 5213-961-	Throughout the	Approved on 29 April
Registration	O2231-01	Contract	2015
Waste Disposal Billing	Account	Throughout the	-
Account	number: 702310	Contract	

3 ENVIRONMENTAL MONITORING REQUIREMENT, ENVIRONMENTAL MITIGATION MEASURES

All the relevant environmental mitigation measures listed in the EIA Report and EM&A Manual are summarised in *Annex E*.

According to the EM&A Manual and EP requirement, no air quality, noise and water quality monitoring is required.

Bi-weekly landscape and visual audit is required to ensure that the design, implementation and maintenance of landscape and visual mitigation measures recommended in the EIA Report are fully achieved.

4 IMPLEMENTATION STATUS ON ENVIRONMENTAL PROTECTION REQUIREMENTS

The Contractor has implemented environmental mitigation measures and requirements as stated in the approved EIA Report and EM&A Manual. The implementation status of the measures during the reporting period is summarised in *Annex E*.

Wastes generated from this Project include inert construction and demolition (C&D) materials (public fill) and non-inert C&D materials (construction waste). Construction waste comprises general refuse, metals and paper/cardboard packaging materials. Metals generated from the Project are also grouped into construction waste as the materials were not disposed of with others at public fill. Reference has been made to the Monthly Summary Waste Flow Table prepared by the Contractor (see *Annex F*). With reference to the relevant handling records and trip tickets of this Project, the quantities of different types of waste generated in the reporting month are summarised in in *Table 5.1*.

Table 5.1 Quantities of Waste Generated from the Project

Month/Year	Quantity							
Total Inert C&D Non-inert		inert C&D Materia	ls (b)					
	Materials Generated (a)	C&D Materials Recycled (c)	C&D Waste Disposed of at Landfill ^(d)	Chemical Waste				
December 2017	106.32 tonnes	40,380.00 kg	82.23 tonnes	0.00 L				
January 2018	283.65 tonnes	40,830.00 kg	30.93 tonnes	0.00 L				
February 2018	122.31 tonnes	30,780.00 kg	16.95 tonnes	0.00 L				

Notes:

- (a) Inert C&D materials (public fill) include bricks, concrete, building debris, rubble and excavated spoil. In total, 512.28 tonnes of inert C&D material were generated from the Project, of which 232.53 tonnes were reused in this Contract and the remaining 279.75 tonnes were disposed as public fill to Fill Banks at Tuen Mun Area 38. The detailed waste flow is presented in *Annex F*.
- (b) Non-inert C&D materials (construction wastes) include metals, paper / cardboard packaging waste, plastics and other wastes such as general refuse. Metals generated from the Project were grouped into construction wastes as the materials were not disposed of with others at the public fill.
- (c) 41,510.00 kg of metals, 48,380.00 kg of papers/ cardboard packing and 22,110.00 kg of plastics were sent to recyclers for recycling during the reporting period.
- (d) Construction wastes other than metals, paper/cardboard packaging, plastics and chemicals were disposed of at NENT Landfill by subcontractors.

ENVIRONMENTAL INSPECTIONS

6.1 WEEKLY SITE AUDITS

6

Thirteen site inspections were conducted during the reporting period. There was no non-compliance recorded during the site inspections. Follow-up actions were undertaken as reported by the Contractor and observed in the subsequent weekly site inspections conducted in the reporting period.

December 2017

Joint site inspections were conducted by the representatives of the Contractor, SOR and the ET on 4, 11, 19 and 27 December 2017. The IEC was also present at the joint inspection on 19 December 2017.

January 2018

Joint site inspections were conducted by the representatives of the Contractor, SOR and the ET on 3, 8, 17, 22 and 29 January 2018. The IEC was also present at the joint inspection on 17 January 2018.

February 2018

Joint site inspections were conducted by the representatives of the Contractor, SOR and the ET on 9, 14, 23 and 26 February 2018. The IEC was also present at the joint inspection on 14 February 2018.

6.2 LANDSCAPE AND VISUAL AUDIT

Seven landscape and visual monitoring site inspections were conducted during the reporting period. Follow-up actions needed to be implemented were recommended to the Contractor and the status of the follow-up actions was reviewed during the subsequent weekly site inspections. It was confirmed that most of the necessary landscape and visual mitigation measures as summarised in *Annex E* were implemented by the Contractor.

In accordance with the EM&A Manual, bi-weekly landscape and visual inspection is required to ensure that the design, implementation and maintenance of landscape and visual mitigation measures recommended in the EIA Report are fully achieved. The onsite inspection of the landscape and visual mitigation measures has commenced since June 2015 during weekly site inspections.

December 2017

Bi-weekly site inspections were conducted on 4 and 18 December 2017.

January 2018Bi-weekly site inspections were conducted on 2, 15 and 29 January 2018.

February 2018

Bi-weekly site inspections were conducted on 5 and 19 February 2018.

Key landscape and visual mitigation measures implemented in the reporting period included:

- Provide insect prevention measures to the exposed root of retained tree to prevent potential damage due to the exposure.
- Provide the non-moisture holding material around the trees to prevent potential damage.
- Avoid placing machine near the tree protection zone.

6.3 EFFECTIVENESS OF MITIGATION MEASURES AND MONITORING

The mitigation measures recommended in the EIA report and required by the EP are considered effective in minimizing environmental impacts.

The EM&A for the Project was conducted as scheduled during the reporting period. No non-compliance events were observed during site inspections and no exceedances were recorded during this reporting period. The EM&A programme is considered effective.

7 ENVIRONMENTAL NON-CONFORMANCE

7.1 SUMMARY OF ENVIRONMENTAL NON-COMPLIANCE

No non-compliance event was recorded during the reporting period.

7.2 SUMMARY OF ENVIRONMENTAL COMPLAINT

No complaint was received during the reporting period. The cumulative environmental complaint log is shown in *Annex G*.

7.3 SUMMARY OF ENVIRONMENTAL SUMMON AND SUCCESSFUL PROSECUTION

No summon/prosecution was received during the reporting period. The cumulative summons/prosecution log is shown in *Annex G*.

8 CONCLUSIONS

This EM&A Report presents the EM&A works undertaken during the reporting period from 1 December 2017 to 28 February 2018 in accordance with EM&A Manual and requirements of EP (FEP-01/395/2010/C).

No air quality, noise and water quality monitoring is required.

Bi-weekly landscape and visual monitoring was conducted in this quarterly period. Most of the necessary landscape and visual mitigation measures recommended in the EIA Report were implemented by the Contractor. Follow-up actions would be implemented by the Contractor to improve protection measures on the retained or to-be transplanted trees.

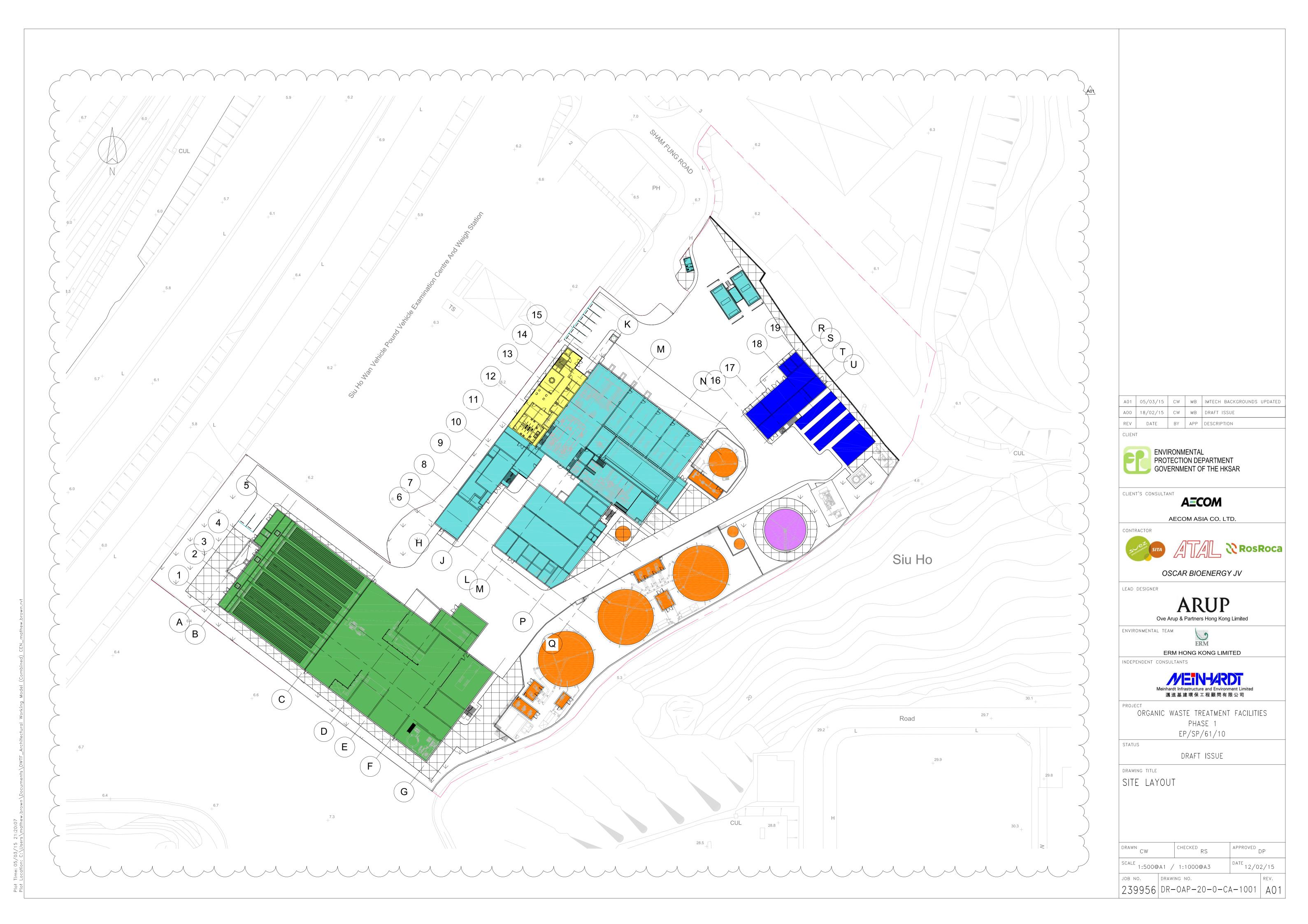
No non-compliance event was recorded during the reporting period.

No complaint and summons/prosecution was received during the reporting period.

The ET will keep track on the EM&A programme to ensure compliance of environmental requirements and the proper implementation of all necessary mitigation measures in the coming periods.

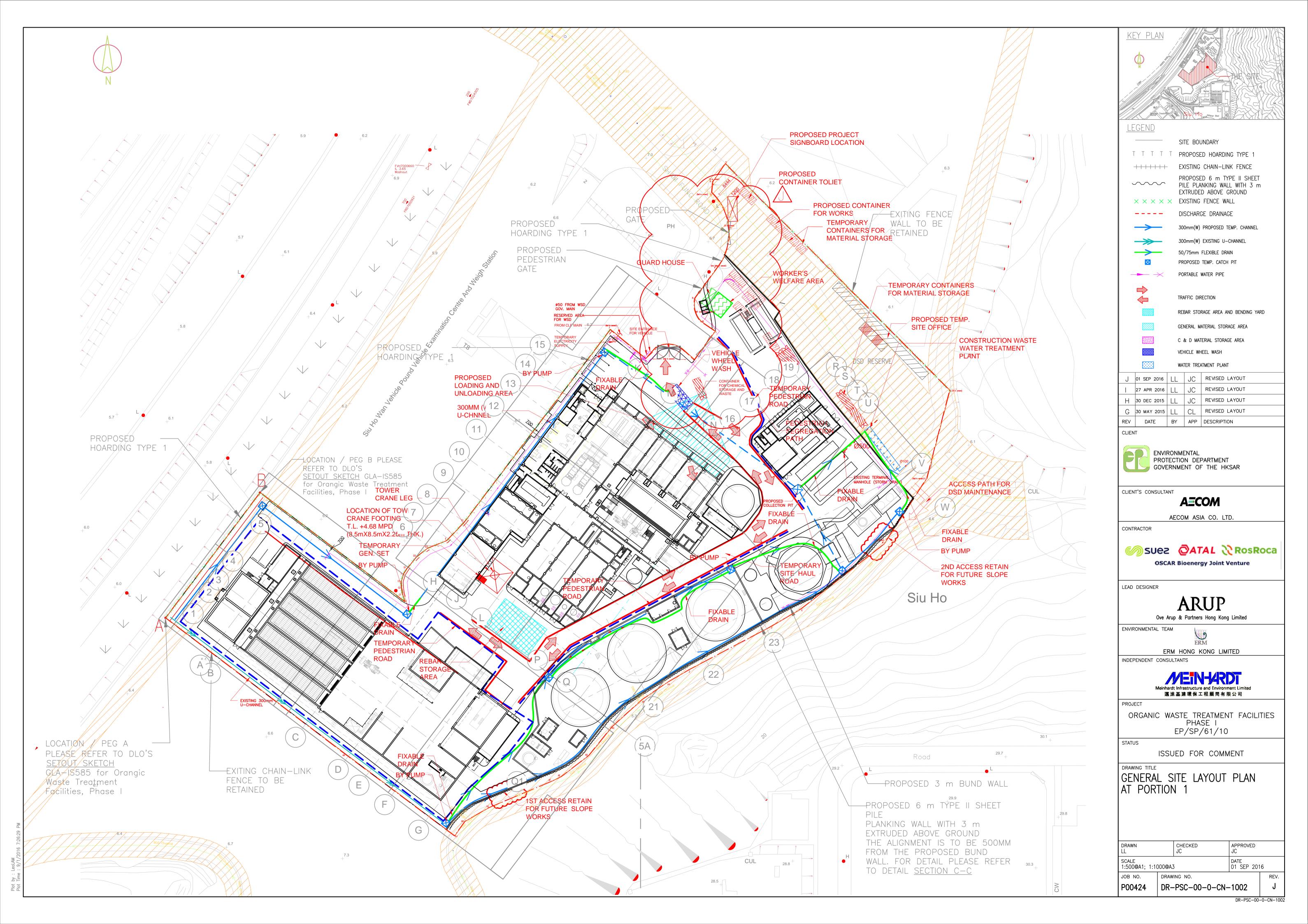
Annex A

Project Layout



Annex B

Works Location



Annex C

Construction Programme of the Project

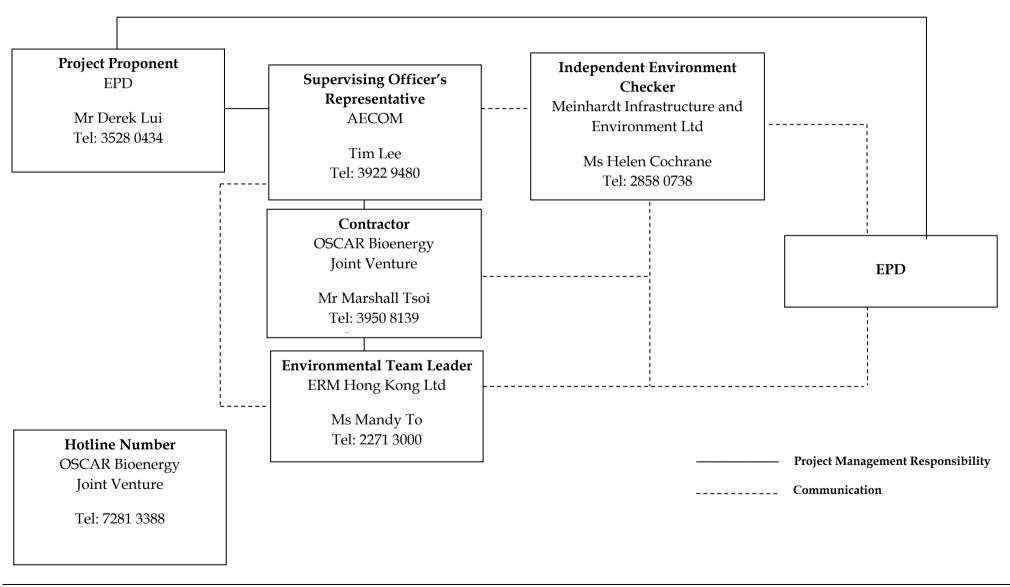
	Environmental Protection Department Confifthe HKSAR Organic Rese					No. EP/SP		DI 1)				Executive Summary Programme Progress Updated on 17-Dec-17
# Activi	N/ID					s Recovery	_	Phase 1)	FREE		Ostanza -	OSCAR BIOENERGY JV
# PACUVI	tyio	Activity riame		Duration	or Project start	burrojectrinish	Duration	otart	PERSON	Complete	BL Project N	N D J F M A M J JUA S O N D J F M A M J JUA S O N D J F M A M J JUA S O N D J F M A M J JU
1 (Contract N	No. EP/SP/61/10 - The Design & C	Construction Works	688		17-Mar-17	151	20-Nov-14 A	27-Jun-18		-375	
2	Preliminai	ry and Site Establishment		217	20-Nov-14	15-Aug-15	0	20-Nov-14 A	19-Oct-16 A		-349	
3	ESum 110	Preliminary and Site Establishment		217	20-Nov-14	15-Aug-15	0	20-Nov-14 A	19-Oct-16 A	100%	-349	\ ``````
4	Design			372	20-Nov-14	23-Feb-16	28	20-Nov-14 A	22-Jan-18		-568	
5	ESum 120	Design Criteria and Design Preparation		80	20-Nov-14	27-Feb-15	0	20-Nov-14 A	01-Sep-15.A	100%	-151	
6	ESum 130	Detailed Design Submission (DDS) - General, Civil	I, ABWF and Landscape	289	19-Dec-14	23-Feb-16	0	18-Dec-14 A	27-Nov-17 A	100%	-437	
7	ESum 132	Detailed Design Submission (DDS) - Building 1		151	21-Apr-15	25-Nov-15	0	13-Apr-15 A	27-Jul-16 A	100%	-164	
8	ESum 134	Detailed Design Submission (DDS) - Building 2		158	12-Mar-15	30-Oct-15	0	12-Mar-15 A	07-Apr-16 A	100%	-106	
9	ESum 136	Detailed Design Submission (DDS) - Building 3		103	03-Jun-15	29-Oct-15	0	20-Jul-15 A	30-Mar-16 A	100%	-102	
10	ESum 138	Detailed Design Submission (DDS) - Auxilliary Bull	Idings & Facilities	177	10-Feb-15	29-Oct-15	0	11-Feb-15 A	08-Aug-16 A	100%	-191	┃
11	ESum 140	Detailed Design Submission (DDS) - E&M and BS		216	18-Dec-14	04-Nov-15	23	18-Dec-14 A	22-Jan-18	98.84%	-549	
12	Procurem	ent		507	12-Feb-15	02-Jul-16	58	01-Mar-15 A	13-Feb-18		-591	
13	ESum 150	Procurement, Manufacturing, F.A.T., Shipment & D	Delivery of E&M Systems Equipment	507	12-Feb-15	02-Jul-16	58	01-Mar-15.A	13-Feb-18	99.94%	-591	
14	Construct	tion		489	13-May-15	31-Dec-16	71	04-May-15 A	16-Mar-18		-356	
15	ESum 160	Construction of Building #1 (Waste Receiving, Pre-	eteatment & Administration)	178	19-Aug-15	23-Mar-16	0	02-Sep-15.A	06-Sep-17 A	100%	-431	
16	ESum 170	Construction of Building #2 (Composting & Maturat	ition, and Link Bridge)	262	23-May-15	11-Apr-16	0	16-Jun-15 A	24-Mar-17 A	100%	-285	
17	ESum 175	Construction of Building #3 (Energy Centre)		87	30-Oct-15	15-Feb-16	0	24-Mar-16 A	24-Oct-16 A	100%	-205	
18	ESum 180	Construction of Auxiliary Buildings & Facilities		263	13-May-15	31-Mar-16	0	04-May-15.A	02-Sep-17 A	100%	-424	
19		ABWF, Finishing and Fitting-out Works to Building EEC)	#1, #2, #3 and Auxiliary Buildings & Facilities (excl.	259	23-Dec-15	08-Nov-16	24	21-Mar-16 A	17-Jan-18	94.5%	-353	
20		Sitewide, Boundary Wall and Roadworks		326	02-Sep-15	07-Oct-16	36	13-Nov-15 A	31-Jan-18	92.06%	-391	
21	ESum210	Statutory and Utilities Works (excl. Lifting Platform	n)	148	04-Mar-16	06-Oct-16	25	02-Nov-16 A	18-Jan-18	99.04%	-381	
22	ESum 215	Green Roof and Landscaping		129	29-Jul-16	31-Dec-16	54	10-Jan-18	16-Mar-18	096	-356	
23	E&M and	Building Services Installation		229	04-Feb-16	12-Nov-16	101	11-May-16 A	25-Apr-18		-426	
24	ESum 220	E&M Installation - Mechanical		164	04-Feb-16	25-Aug-16	42	11-May-16 A	07-Feb-18	96.91%	-432	
25	ESum 222	E&M Installation - Piping		144	24-May-16	12-Nov-16	0	28-Nov-16 A	30-Nov-17 A	100%	-311	
26	ESum 224	E&M Installation - Electrical, Instrumentation & Co	ontrol	181	02-Apr-16	08-Nov-16	47	28-Sep-16 A	13-Feb-18	99.32%	-376	
27	ESum 226	Building Services Installation (excl. EEC)		125	18-Apr-16	14-Sep-16	101	24-Jun-16 A	25-Apr-18	84.44%	-474	
28	ESum 230	Energisation of Switchboards / MCC with SAT		1	28-Jul-16	28-Jul-16	0	02-Feb-17 A	26-May-17 A	100%	-244	
29	Testing &	Commissioning and Completion	7	232	29-Jul-16	17-Mar-17	191	24-Apr-17 A	27-Jun-18		-466	
30	ESum 240	Pre-Commissioning		144	29-Jul-16	19-Jan-17	93	24-Apr-17 A	20-Mar-18	11.20%	-425	
31	ESum 250	Process Commissioning, Performance & Acceptan	nce Testing	119	22-Oct-16	16-Mar-17	158	20-Jan-18	26-Jun-18	096	-467	
32	KD100360	Completion of the Design and the Works including Date: 10-Jun-2017 noon)	Testing and Commissioning (Extended Completion	0		16-Mar-17	0		26-Jun-18*	096	-467	•
33		Commencement of the Operation		0	17-Mar-17		0	27-Jun-18*		0%	-466	

Environmental Protection Department Contract No. EP/SP/61/10 **Executive Summary Programme Progress Updated on 17-Jan-18** of the HKSAR Organic Resources Recovery Centre (Phase 1) N D J F M A M J Jul A S O N D J F M A M J Jul A S O N D J F M A M J Jul A S O N D J F M A M J Jul A S O N D Contract No. EP/SP/61/10 - v1.4, Progress updated on 17Jan18 20-Nov-14 A 19-Oct-16 A 217 20-Nov-14 15-Aug-15 -349 **Preliminary and Site Establishment** ESum110 Preliminary and Site Establishment 217 20-Nov-14 15-Aug-15 0 20-Nov-14 A 19-Oct-16 A 100% 372 20-Nov-14 23-Feb-16 28 22-Feb-18 Design Design Criteria and Design Preparation ESum120 80 20-Nov-14 27-Feb-15 0 20-Nov-14 A 01-Sep-15 A 100% -151 ESum130 Detailed Design Submission (DDS) - General, Civil, ABWF and Landscape 289 19-Dec-14 23-Feb-16 0 18-Dec-14 A 27-Nov-17 A 100% -437 ESum132 Detailed Design Submission (DDS) - Building 1 151 21-Apr-15 25-Nov-15 0 13-Apr-15 A 27-Jul-16 A 100% -164 FSum134 Detailed Design Submission (DDS) - Building 2 158 12-Mar-15 0 100% -106 30-Oct-15 12-Mar-15 A 07-Apr-16 A ESum136 Detailed Design Submission (DDS) - Building 3 103 03-Jun-15 29-Oct-15 0 20-Jul-15 A 30-Mar-16 A 100% -102 ESum138 Detailed Design Submission (DDS) - Auxilliary Buildings & Facilities 177 10-Feb-15 0 08-Aug-16 A 100% -191 29-Oct-15 11-Feb-15 A Detailed Design Submission (DDS) - E&M and BS 24 -570 FSum140 216 18-Dec-14 04-Nov-15 18-Dec-14 A 22-Feb-18 98 84% 507 12-Feb-15 02-Jul-16 1-Mar-15 A 13-Mar-18 -619 Procurement Procurement, Manufacturing, F.A.T., Shipment & Delivery of E&M Systems -619 ESum150 507 12-Feb-15 02-Jul-16 55 01-Mar-15 A 13-Mar-18 99.94% 489 13-May-15 31-Dec-16 73 04-May-15 A 20-Apr-18 -382 Construction Construction of Building #1 (Waste Receiving, Pre-treatment & Administration) 178 19-Aug-15 23-Mar-16 02-Sep-15 A 06-Sep-17 A -431 Construction of Building #2 (Composting & Maturation, and Link Bridge) -285 ESum170 262 23-May-15 0 16-Jun-15 A 24-Mar-17 A 100% 11-Apr-16 0 -205 ESum175 Construction of Building #3 (Energy Centre) 87 30-Oct-15 15-Feb-16 24-Mar-16 A 24-Oct-16 A 100% ESum180 Construction of Auxiliary Buildings & Facilities 263 13-May-15 31-Mar-16 0 04-May-15 A 02-Sep-17 A 100% -424 12 -365 ESum190 ABWF, Finishing and Fitting-out Works to Building #1, #2, #3 and Auxiliary Buildings 259 23-Dec-15 21-Mar-16 A 08-Nov-16 31-Jan-18 96.29% & Facilities (excl. EEC) FSum200 Sitewide, Boundary Wall and Roadworks 326 02-Sep-15 07-Oct-16 33 13-Nov-15 A 28-Feb-18 94.72% -412 Statutory and Utilities Works (excl. Lifting Platform) 148 04-Mar-16 06-Oct-16 73 02-Nov-16 A -453 20-Apr-18 Green Roof and Landscaping 54 -364 ESum215 129 29-Jul-16 31-Dec-16 26-Mar-18 0% 19-Jan-18 229 04-Feb-16 12-Nov-16 11-Mav-16 A 25-Apr-18 -426 E&M and Building Services Installation E&M Installation - Mechanical 164 04-Feb-16 12-Mar-18 98.45% 25-Aug-16 43 11-May-16 A ESum222 E&M Installation - Piping -311 144 24-May-16 12-Nov-16 0 28-Nov-16 A 30-Nov-17 A 100% ESum224 E&M Installation - Electrical, Instrumentation & Control 181 02-Apr-16 08-Nov-16 58 28-Sep-16 A 29-Mar-18 99.32% -411 Building Services Installation (excl. EEC) 125 18-Apr-16 14-Sep-16 77 -474 24-Jun-16 A 25-Apr-18 Energisation of Switchboards / MCC with SAT -244 ESum230 1 28-Jul-16 28-Jul-16 0 02-Feb-17 A 26-May-17 A 100% 232 29-Jul-16 17-Mar-17 225 24-Apr-17 A -531 Testing & Commissioning and Completion 144 29-Jul-16 19-Jan-17 146 24-Apr-17 A 12-Jun-18 31.5% ESum241 System Commissioning 129 20-Mar-18 26-Jul-18 0% ESum250 Process Commissioning, Performance & Acceptance Testing 119 22-Oct-16 16-Mar-17 114 09-Apr-18 31-Jul-18 0% -502 Completion of the Design and the Works including Testing and Commissioning 16-Mar-17 0 0% -532 30-Aug-18 (Extended Completion Date: 10-Jun-2017 noon) 0 17-Mar-17 0% -531 KD100380 Commencement of the Operation 0 31-Aug-18*

Annex D

Project Organization Chart with Contact Details

Project Organization During Construction Phase (with contact details)



Annex E

Implementation Schedule of Mitigation Measures

Annex E Summary of Mitigation Measures Implementation Schedule

EIA Ref.	EM&A Log Ref.	Environmental Protection Measures	Location/ Timing	Status
Summary o		al Mitigation Measures in the EIA and EM&A Manual		<u> </u>
A. A	ir Quality	-		
3.73	2.5	Air Pollution Control (Construction Dust) Regulation & Good Site Practices Use of regular watering, with complete coverage, to reduce dust emissions from exposed site surfaces and unpaved roads, particularly during dry weather. Use of frequent watering for particularly dusty construction areas and areas close to ASRs. Side enclosure and covering of any aggregate or dusty material storage piles to reduce emissions. Where this is not practicable owing to frequent usage, watering should be applied to aggregate fines. Open stockpiles should be avoided or covered. Where possible, prevent placing dusty material storage piles near ASRs. Tarpaulin covering of all dusty vehicle loads transported to, from and between site locations. Establishment and use of vehicle wheel and body washing facilities at the exit points of the site. Provision of wind shield and dust extraction units or similar dust mitigation measures at the loading points, and use of water sprinklers at the loading area where dust generation is likely during the loading process of loose material, particularly in dry seasons/ periods. Imposition of speed controls for vehicles on unpaved site roads. 8 kilometers per hour is the recommended limit. Where possible, routing of vehicles and positioning of construction plant should be at the maximum possible distance from ASRs. Every stock of more than 20 bags of cement or dry pulverised fuel ash (PFA) should be covered entirely by impervious sheeting or placed in an area sheltered on the top and the 3 sides. Cement or dry PFA delivered in bulk should be stored in a closed silo fitted with an audible high level alarm which is interlocked with the material filling line and no overfilling is allowed. Loading, unloading, transfer, handling or storage of bulk cement or dry PFA should be carried out in a totally enclosed system or facility, and any vent or exhaust should be fitted with an effective fabric filter or equivalent air pollution control system.	Construction Site / During Construction Period	
В. Н	azard to Life	1		
4.102	3.3	• The number of workers on site during construction stage should be kept at the same level as	Construction Site / During Construction Period	√

EIA Ref.	EM&A Log Ref.	Environmental Protection Measures	Location/ Timing	Status
		the assessment. Construction works should be suspended when delivery of chlorine takes place. This high fence should be constructed along the boundary facing the SHWWTW. Emergency evacuation procedures should be formulated and the Contractor should ensure all workers on site should be familiar with these procedures as well as the route to escape in case of gas release incident. Relevant Departments, such as Fire Services Department (FSD), should be consulted during the development of Emergency procedures. Diagram showing the escape routes to a safe place should be posted in the site notice boards and at the entrance/exit of site. A copy of the latest version emergency procedures should be dispatched to Tung Chung Fire Station for reference once available. The emergency procedures should specify means of providing a rapid and direct warning (e.g. Siren and Flashing Light) to construction workers in the event of chlorine gas release in the SHWWTW. The Contractor should establish a communication channel with the SHWWTW operation personnel and FSD during construction stage. In case of any hazardous incidents in the treatment works, operation personnel of SHWWTW should advise the Contractor to inform construction workers to proceed with emergency procedure. The Contractor should appoint a Liaison Officer to communicate with FSD Incident Commander on site in case of emergency. Introduction training should be provided to any staff before carryout construction works at the Project site. Periodic drills should be coordinated and conducted to ensure all construction personnel are familiar with the emergency procedures. Upon completion of the drills, a review on every step taken should be conducted to identify area of improvement. Prior notice of periodic drills should be given to Station Commander of Tung Chung Fire Station. Joint operational exercise with FSD and SHWWTW is recommended.		
	Vater Quality			
5.44	4.5	Construction site run-off and general construction activities: The mitigation measures as outlined in the ProPECC PN 1/94 Construction Site Drainage should be adopted where applicable.	Construction Site / During Construction Period	<>
5.45	4.5	Excavation of Soil Materials The construction programme should be properly planned to minimise soil excavation, if any, in rainy seasons. This prevents soil erosion from exposed soil surfaces. Any exposed soil surfaces should also be properly protected to minimise dust emission. In areas where a large amount of exposed soils exist, earth bunds or sand bags should be provided. Exposed stockpiles should be covered with tarpaulin or impervious sheets at all times. The stockpiles of	Construction Site / During Construction Period	V

EIA Ref.	EM&A Log Ref.	Environmental Protection Measures	Location/ Timing	Status
		materials should be placed at locations away from any stream courses so as to avoid releasing materials into the water bodies. Final surfaces of earthworks should be compacted and protected by permanent work.		
5.46	4.5	Accidental spillage of chemicals: Contractor must register as a chemical waste producer if chemical wastes would be produced from the construction activities. The Waste Disposal Ordinance (Cap 354) and its subsidiary regulations in particular the Waste Disposal (Chemical Waste) (General) Regulation should be observed and complied with for control of chemical wastes.	Construction Site / During Construction Period	<>>
5.47	4.5	Maintenance of vehicles and equipments involving activities with potential for leakage and spillage should only be undertaken within the areas which appropriately equipped to control these discharges.	Construction Site / During Construction Period	1
5.48	4.5	Oils and fuels should only be used and stored in designated areas which have pollution prevention facilities. All fuel tanks and storage areas should be sited on sealed areas in order to prevent spillage of fuels and solvents to the nearby watercourses. All waste oils and fuels should be collected in designated tanks prior to disposal.	Construction Site / During Construction Period	<>
5.49	4.5	Disposal of chemical wastes should be carried out in compliance with the Waste Disposal Ordinance. The Code of Practice on the Packaging, Labelling and Storage of Chemical Wastes published under the Waste Disposal Ordinance details the requirements to deal with chemical wastes. General requirements are given as follows: • Suitable containers should be used to hold the chemical wastes to avoid leakage or spillage during storage, handling and transport. • Chemical waste containers should be suitably labeled, to notify and warn the personnel who are handling the wastes, to avoid accidents. • Storage area should be selected at a safe location on site and adequate space should be allocated to the storage area.	Construction Site / During Construction Period	<>
5.50		Construction solid waste, debris and rubbish on site should be collected, handled and disposed of properly to avoid entering to the nearby watercourses. Stockpiles of cement and other construction materials should be kept covered when not being used. Rubbish and litter from construction sites should also be collected to prevent spreading of rubbish and litter from the site area. It is recommended to clean the construction sites on a regular basis.	Construction Site / During Construction Period	<>
5.51	4.5	Sewage Effluent	Work site/During the	V

EIA Ref.	EM&A Log Ref.	Environmental Protection Measures	Location/ Timing	Status
		The presence of construction workers generates sewage. It is recommended to provide sufficient chemical toilets in the works areas. The toilet facilities should be more than 30m from any watercourse. A licensed waste collector should be deployed to clean the chemical toilets on a regular basis.	construction period	
5.52	4.5	Notices should be posted at conspicuous locations to remind the workers not to discharge any sewage or wastewater into the nearby environment during the construction phase of the project. Regular environmental audit on the construction site can provide an effective control of any malpractices and can achieve continual improvement of environmental performance on site.	Work Site / During Construction Period	\
5.53	4.5	Nullah Decking To minimize the potential water quality impacts from the nullah reconstruction works, the practices outlined below should be adopted where applicable: The proposed works should be carried out within the dry season between October and March when the flow in the open nullah is low. The use of less or smaller construction plants may be specified to reduce the disturbance to the nullah bed. Temporary storage of materials (e.g. equipment, filling materials, chemicals and fuel) and temporary stockpile of construction materials should be located well away from the nullah and any water courses during carrying out of the construction works. Stockpiling of construction materials and dusty materials should be covered and located away from the nullah any water courses. Construction debris and spoil should be covered up and/or disposed of as soon as possible to avoid being washed into the nullah and nearby water receivers. Construction activities, which generate large amount of wastewater, should be carried out in a distance away from the nullah, where practicable. Construction effluent, site run-off and sewage should be properly collected and/or treated. Any works site inside the nullah should be temporarily isolated, such as by placing of sandbags or silt curtains with lead edge at bottom and properly supported props to prevent adverse impact on the water quality. Proper shoring may need to be erected in order to prevent soil/mud from slipping into the nullah and nearby watercourse.	Work Site / During Construction Period	N/A
D.	Waste Managen	nent	1	1
6.41	5.4	Good Site Practices	Work Site / During	<>

EIA Ref.	EM&A Log Ref.	Environmental Protection Measures	Location/ Timing	Status	
		Recommendations for good site practices during the construction phase would include: Obtain relevant waste disposal permits from appropriate authorities, in accordance with the Waste Disposal Ordinance (Cap. 354) and subsidiary Regulations and the Land (Miscellaneous Provisions) Ordinance (Cap. 28); Provide staff training for proper waste management and chemical handling procedures; Provide sufficient waste disposal points and regular waste collection; Provide appropriate measures to minimize windblown litter and dust during transportation of waste by either covering trucks or by transporting wastes in enclosed containers; Carry out regular cleaning and maintenance programme for drainage systems, sumps and oil interceptors; Separate chemical wastes for special handling and disposed of to licensed facility for treatment; and Employ licensed waste collector to collect waste.	Construction Period		
6.42	5.5	Waste Reduction Measures Waste reduction is best achieved at the planning and design stage, as well as by ensuring the implementation of good site practices. Recommendations to achieve waste reduction include: • Design foundation works that could minimise the amount of excavated material to be generated; • Provide training to workers on the importance of site cleanliness and appropriate waste management procedures, including waste reduction, reuse and recycling; • Sort out demolition debris and excavated materials from demolition works to recover reusable/ recyclable portions (i.e. soil, broken concrete, metal etc.); • Segregate and store different types of waste in different containers, skips or stockpiles to enhance reuse or recycling of materials and their proper disposal; • Encourage the collection of aluminium cans by providing separate labelled bins to enable this waste to be segregated from other general refuse generated by the workforce; and • Plan and stock construction materials carefully to minimize the amount of waste to be generated and to avoid unnecessary generation of waste.	Work Site/During Design & Construction Period	<>>	
6.44	5.7	Excavated and C&D Materials In order to minimise the impact resulting from collection and transportation of C&D material for off-site disposal, the excavated material arising from site formation and foundation works should be reused on-site as backfilling material and for landscaping works as far as practicable. Other mitigation requirements are listed below: • A WMP, which becomes part of the Environmental Management Plan (EMP), should be	Work Site/During Design & Construction Period	V	

EIA Ref.	EM&A Log Ref.	Environmental Protection Measures	Location/ Timing	Status
	3	prepared in accordance with ETWB TCW No.19/2005; • A recording system for the amount of wastes generated, recycled and disposed of (including the disposal sites) should be adopted for easy tracking; and • In order to monitor the disposal of excavated and C&D material at public filling facilities and landfills and to control fly-tipping, a trip-ticket system should be adopted (refer to ETWB TCW No. 31/2004).		
6.45 – 6.46	5.8 - 5.9	An EMP should be prepared and implemented in accordance with ETWB TCW No. 19/2005 which describes the arrangements for avoidance, reuse, recovery, recycling, storage, collection, treatment and disposal of different categories of waste to be generated from construction activities. The EMP should be submitted to the Supervising Officer (SO) and Supervising Officer's Representative (SOR) for approval. The EMP should be reviewed regularly and updated, preferably on a monthly basis. A system should be devised to work for on-site sorting of excavated and C&D materials and promptly removing all sorted and process materials arising from the construction activities to minimize temporary stockpiling on-site. The system should be included in the EMP identifying the source of generation, estimated quantity, arrangement for on-site sorting, collection, temporary storage areas and frequency of collection by recycling Contractors or frequency of removal off-site.	Work Site/During Design & Construction Period	V
6.47	5.10	Chemical Waste Should chemical wastes be produced at the construction site, the Contractor would be required to register with EPD as a Chemical Waste Producer and to follow the guidelines stated in the Code of Practice on the Packaging, Labelling and Storage of Chemical Wastes. Good quality containers compatible with the chemical wastes should be used, and incompatible chemicals should be stored separately. Appropriate labels should be securely attached on each chemical waste container indicating the corresponding chemical characteristics of the chemical waste (such as explosive, flammable, oxidizing, irritant, toxic, harmful, or corrosive). The Contractor should employ a licensed collector to transport and dispose of the chemical wastes, to either the CWTC in Tsing Yi, or any other licensed facilities, in accordance with the Waste Disposal (Chemical Waste) General) Regulation.	Work Site / During Construction Period	<>
6.48	5.11	General Refuse General refuse should be stored in enclosed bins or compaction units separated from C&D material. A licensed waste collector should be employed by the contractor to remove general refuse from the site, separately from C&D material. Preferably an enclosed and covered area should be provided to reduce the occurrence of 'wind blown' light material.	Work Site / During Construction Period	<>
E. L	andscape and V			
7.99 &	Table 6.1	<u>Construction Phase</u>	Work site/During Design &	$\sqrt{}$

EIA Ref.	EM&A	Environmental Protection Measures	Location/ Timing	Status
	Log Ref.			
Table 7.7		• Topsoil, where identified, should be stripped and stored for re-use in the construction of the	Construction Stages	
		soft landscape works, where practical		
		 Compensatory tree planting should be provided to compensate for felled trees. 		
		- Compensation tree species shall be chosen from both indigenous and ornamental species		
		- Compensatory tree planting quantities shall be as per DLO approved requirement.		
		Control of night-time lighting		
		Erection of decorative screen hoarding compatible with the surrounding setting		
F. N	oise	<u></u>		
8.25	7.3	Good Site Practice:	Work site/During Design &	$\sqrt{}$
		Only well-maintained plant should be operated on-site and plant should be serviced	Construction Stages	
		regularly during the construction program;		
		• Mobile plant, if any, should be sited as far from noise sensitive receivers (NSRs) as possible;		
		Machines and plant (such as trucks) that may be in intermittent use should be shut down		
		between work periods or should be throttled down to a minimum;		
		• Plant known to emit noise strongly in one direction should, wherever possible, be orientated		
		so that the noise is directed away from the nearby NSRs; and		
		• Material stockpiles and other structures should be effectively utilized, wherever practicable,		
		in screening noise from on-site construction activities.		

Remark:

- √ Compliance of Mitigation Measures
- Compliance of Mitigation but need improvement
- x Non-compliance of Mitigation Measures
- ▲ Non-compliance of Mitigation Measures but rectified by OSCAR Bioenergy JV
- Δ Deficiency of Mitigation Measures but rectified by OSCAR Bioenergy JV
- N/A Not Applicable in Reporting Period

Annex F

Waste Flow Table

No. EP/SP/61/10 of Organic Resources Recovery Centre (Phase I) Monthly Summary Waste Flow Table

	Trionvilly Sulliming Truste 110.									
	Actual Quantities of Inert C&D Materials Generated					Actual Quantities of Non-inert C&D Materials (Construction Waste) Generated				
Month	Total Quantity Generated	Reused in the Contract	Reused in other Projects	Hard Rocks & Large Broken Concrete	Disposed as Public Fill	Metals (see Note 1)	Paper/ cardboard packaging (see Note 1)	Plastics (see Note 2)	Chemical Waste	Others, e.g. general refuse (see Note 3)
	tonne	tonne	tonne	tonne	tonne	kilogram	kilogram	kilogram	Litre	tonne
May 2015	29.58	0.00	0.00	0.00	29.58	0.00	0.00	0.00	0.00	0.00
June 2015	2226.90	0.00	0.00	0.00	2226.90	0.00	0.00	0.00	0.00	9.66
July 2015	2832.27	0.00	0.00	0.00	2832.27	0.00	0.00	0.00	0.00	33.68
August 2015	6657.25	0.00	0.00	0.00	6657.25	0.00	20.00	0.00	0.00	55.06
September 2015	5467.05	0.00	0.00	0.00	5467.05	3480.00	0.00	0.00	0.00	83.81
October 2015	5419.04	0.00	0.00	0.00	5419.04	18710.00	0.00	0.00	0.00	20.45
November 2015	1375.26	0.00	0.00	0.00	1375.26	21610.00	0.00	0.00	0.00	17.38
December 2015	2199.56	75.28	0.00	0.00	2124.28	0.00	41.00	0.00	0.00	21.83
January 2016	4601.43	0.00	0.00	0.00	4601.43	18140.00	50.00	0.00	640.00	20.86
February 2016	4167.01	0.00	0.00	0.00	4167.01	510.00	79.00	0.00	0.00	16.57
March 2016	299.92	41.28	0.00	0.00	258.64	22320.00	75.00	0.00	0.00	22.69
April 2016	3186.37	98.37	0.00	0.00	3088.00	60690.00	77.00	0.00	255.00	37.63
May 2016	1612.33	63.41	0.00	0.00	1548.92	13490.00	35000.00	0.00	0.00	40.76
June 2016	1144.73	30.43	0.00	0.00	1114.30	14600.00	120.00	0.00	0.00	58.34
July 2016	662.76	0.00	0.00	0.00	662.76	13370.00	0.00	0.00	0.00	40.48
August 2016	391.88	0.00	0.00	0.00	391.88	18660.00	84.00	0.00	0.00	61.91
September 2016	324.35	0.00	0.00	0.00	324.35	56800.00	2780.00	0.00	0.00	138.25
October 2016	1561.82	39.00	0.00	0.00	1522.82	40000	9.30	0.00	700.00	114.47
November 2016	897.23	507.94	00.00	0.00	389.76	0.00	123.00	0.00	0.00	154.22
December 2016	2477.95	489.00	0.00	0.00	1988.95	2960.00	93.00	0.00	0.00	136.80

	Actual Quantities of Inert C&D Materials Generated				Actual Quantities of Non-inert C&D Materials (Construction Waste) Generated					
Month	Total Quantity Generated	Reused in the Contract	Reused in other Projects	Hard Rocks & Large Broken Concrete	Disposed as Public Fill	Metals (see Note 1)	Paper/ cardboard packaging (see Note 1)	Plastics (see Note 2)	Chemical Waste	Others, e.g. general refuse (see Note 3)
	tonne	tonne	tonne	tonne	tonne	kilogram	kilogram	kilogram	Litre	tonne
January 2017	2150.92	503.60	0.00	0.00	1647.32	31240.00	21051.00	3630.00	0.00	127.43
February 2017	553.80	440.00	0.00	0.00	113.80	14940.00	18820.00	2880.00	460.00	83.46
March 2017	665.93	460.00	0.00	0.00	205.93	11660.00	29370.00	4400.00	660.00	99.59
April 2017	553.41	220.00	0.00	0.00	333.41	8600.00	25610.00	520.00	700.00	81.83
May 2017	388.82	211.00	0.00	0.00	177.82	1090.00	64.00	0.00	0.00	109.10
June 2017	352.12	104.00	0.00	0.00	248.12	1800.00	16400.00	12030.00	700.00	70.58
July 2017	400.72	165.00	0.00	0.00	235.72	6500.00	12330.00	4690.00	0.00	52.20
August 2017	589.89	202.00	0.00	0.00	387.89	23330.00	27079.00	5220.00	700.00	69.52
September 2017	3347.18	1364.00	0.00	0.00	1983.18	33379.00	29426.00	3990.00	0.00	62.82
October 2017	2384.86	984.00	0.00	0.00	1400.86	11842.00	34071.00	5230.00	0.00	74.13
November 2017	797.42	384.18	0.00	0.00	413.24	20210.00	25225.00	4030.00	0.00	163.03
December 2017	106.32	51.00	0.00	0.00	55.32	17650.00	19520.00	3210.00	0.00	82.23
January 2018	283.65	125.83	0.00	0.00	157.82	12900.00	15600.00	12330.00	0.00	30.93
February 2018	122.31	55.70	0.00	0.00	66.61	10950.00	13260.00	6570.00	0.00	16.95
Total	60249.42	6614.55	0	0.00	53634.87	511431.00	326377.3	68730.00	4815.00	2208.65

Notes:

- Metal and paper/cardboard packaging were collected by recycler for recycling. Plastics refer to plastic bottles/containers, plastic sheets/foam from packaging material collected by recycler for recycling. General refuse was disposed of at NENT by subcontractors.

Annex G

Environmental Complaint, Environmental Summons and Persecution Log

Annex G Cumulative Complaint and Summons/Prosecutions Log

Reporting Month	Number of Complaints in Reporting Month	Number of Summons/Prosecutions in Reporting Month
May 2015	0	0
June 2015	0	0
July 2015	0	0
August 2015	0	0
September 2015	0	0
October 2015	0	0
November 2015	0	0
December 2015	0	0
January 2016	0	0
February 2016	0	0
March 2016	0	0
April 2016	0	0
May 2016	0	0
June 2016	0	0
July 2016	0	0
August 2016	0	0
September 2016	0	0
October 2016	0	0

Reporting Month	Number of Complaints in Reporting Month	Number of Summons/Prosecutions in Reporting Month
November 2016	0	0
December 2016	0	0
January 2017	0	0
February 2017	0	0
March 2017	0	0
April 2017	0	0
May 2017	0	0
June 2017	0	0
July 2017	0	0
August 2017	0	0
September 2017	0	0
October 2017	0	0
November 2017	0	0
December 2017	0	0
January 2018	0	0
February 2018	0	0
Overall Total	0	0