MONTHLY EM&A REPORT

The Jockey Club CPS Limited

Central Police Station Conservation and Revitalisation Project: 54th Monthly EM&A Report (1 April to 30 April 2016)

Issue Date: May 2016

Environmental Resources Management

16/F Berkshire House 25 Westlands Road Quarry Bay, Hong Kong Telephone: (852) 2271 3000 Facsimile: (852) 2723 5660 E-mail: post.hk@erm.com http://www.erm.com

MONTHLY EM&A REPORT

The Jockey Club CPS Limited

Central Police Station Conservation and Revitalisation Project: 54th Monthly EM&A Report (From 1 April to 30 April 2016)

Issue Date: May 2016 Reference 0095646

For and on behalf of				
ERM-Hong Kong, Limited				
Approved b	y: Frank Wan			
Signed:	Warder H.J.			
Position:	Partner			
Certified by				
	vironmental Team Leader – Katie Yu)			
Date: _	11 May 2016			

This report has been prepared by ERM-Hong Kong, Limited with all reasonable skill, care and diligence within the terms of the Contract with the client, incorporating our General Terms and Conditions of Business and taking account of the resources devoted to it by agreement with the client.

We disclaim any responsibility to the client and others in respect of any matters outside the scope of the above.

This report is confidential to the client and we accept no responsibility of whatsoever nature to third parties to whom this report, or any part thereof, is made known. Any such party relies on the report at their own risk.



阿特金斯 ATKINS

香港九龍尖沙咀海港城 九倉電訊中心十三樓 13/F Wharf T&T Centre Harbour City Tsim Sha Tsui Kowloon Hong Kong

Telephone (852) 2972 1000 Facsimile (852) 2890 6343

racsiffile (632) 2690 6343

info.hk@atkinsglobal.com www.atkinsglobal.com

Your ref. 0095646_let_Atkins_20160512 Monthly EM&A Report No.54.doc

Our ref. 5121189/17.20/OC101/SO/EK

Date: 12 May 2016

By Post and Email (katie.yu@erm.com)

ERM-Hong Kong Limited, 16/F Berkshire House, 25 Westlands Road, Quarry Bay, Hong Kong

Attn: Ms Katie Yu

Dear Katie,

Central Police Station Conservation and Revitalization Project Verification of Monthly EM&A Report No. 54

We refer to your letter dated 12 May 2016 regarding the Monthly EM&A Report No. 54. Atkins China Limited verifies, in the capacity of Independent Environmental Checker, that the report conforms the requirements provided in Condition 3.4 of the Environmental Permit (EP-408/2011/C).

Yours sincerely, For Atkins China Limited

Sharifah Or

Independent Environmental Checker

c.c. HKJC – Mr. Kenneth Lee (By Email)

Rocco Design Architect - Mr. Charles Kung (By Email)

CONTENTS

1	INTRODUCTION	1
1.1	PURPOSE OF THE REPORT	1
1.2	STRUCTURE OF THE REPORT	1
2	PROJECT INFORMATION	3
2.1	BACKGROUND	3
2.2	SITE DESCRIPTION	3
2.3	CONSTRUCTION ACTIVITIES	3
2.4	PROJECT ORGANISATION	4
2.5	STATUS OF ENVIRONMENTAL APPROVAL DOCUMENTS	4
3	ENVIRONMENTAL MONITORING REQUIREMENTS	g
3.1	Noise Monitoring	g
3.1.1	Monitoring Location	9
3.1.2	Monitoring Parameters, Frequency and Programme	9
3.1.3	Monitoring Equipment and Methodology	9
3.1.4	Event / Action Plan	10
3.1.5	Mitigation Measures	10
3.2	CULTURAL HERITAGE	10
3.2.1	Vibration Monitoring	10
3.2.2	Mitigation Measures	12
3.3	LANDSCAPE AND VISUAL MONITORING	12
3.3.1	Mitigation Measures	12
3.4	ENVIRONMENTAL REQUIREMENTS IN CONTRACT DOCUMENTS	12
4	IMPLEMENTATION STATUS ON ENVIRONMENTAL PROTECTION	Т
	REQUIREMENTS	13
5	MONITORING RESULTS	14
5.1	Noise	14
5.2	CULTURAL HERITAGE	14
5.2.1	Vibration Monitoring	14
5.2.2	Heritage Site Audit	14
5.3	LANDSCAPE AND VISUAL	16
5.4	WASTE MANAGEMENT	16
6	ENVIRONMENTAL SITE INSPECTION	18
7	ENVIRONMENTAL NON-CONFORMANCE	19
7.1	SUMMARY OF MONITORING EXCEEDANCE	19
7.2	SUMMARY OF ENQUIRY	19
7.3	SUMMARY OF ENVIRONMENTAL NON-COMPLIANCE	19
74	SHMMARY OF ENVIRONMENTAL COMPLAINT	19

7.5	SUMMARY	OF ENVIRONMENTAL SUMMONS AND SUCCESSFUL PROSECUTION	19
8	FUTURE I	KEY ISSUES	20
8.1	KEY ISSUES	S FOR THE COMING MONTH	20
8.2	Monitori	NG SCHEDULE FOR THE NEXT MONTH	20
<i>8.3</i>	Construc	CTION PROGRAMME FOR THE NEXT MONTH	20
9	CONCLUS	SIONS	21
	LIST OF T	CABLES	
	Table 2.1	Summary of Construction Activities Undertaken from 1 to 30 April 2016)
	Table 2.2	Summary of Environmental Licensing, Notification and Pern Status	nit
	Table 3.1	Construction Phase Noise Monitoring Station	
	Table 3.2	Noise Monitoring Equipment	
	Table 3.3	Action and Limit Levels for Construction Noise Monitoring	
	Table 3.4	Alert, Alarm and Action (AAA) Levels for Vibration Monitor	ing
	Table 3.5	Event and Action Plan for Vibration Monitoring	
	Table 4.1	Status of Required Submissions	
	Table 5.1	Findings of Monthly Tree Inspection in the Reporting Period	i
	Table 5.2	Quantities of Waste Generated from the Project	
	Table 7.1	Summary of Complaints Received	
	Table 8.1	Construction Works to be Undertaken in the Coming One Month	
	LIST OF A	NNEXES	
	Annex A	Locations of Works Areas and the Surroundings	
	Annex A1	Project Location	
	Annex A2	Declared Monuments within the Project Site	
	Annex A3	Site Layout Plan marked with Works	
	Annex B	Project Organization Chart and Contact Detail	
	Annex C	Locations of Noise Monitoring Stations and Noise Sensitive Receivers	e
	Annex D	Monitoring Schedule of the Reporting Month and the Next Month	
	Annex E	Calibration Reports for Calibrators and Sound Level Meter	s
	Annex F	Event /Action Plans for Noise	
	Annex G	Summary of Implementation Status	
	Annex H	Noise Monitoring Results	
	Annex I	Construction Programme for the Project	

Annex J	Tree Inspection Reports
Annex K	Environmental Complaint, Environmental Summons and Prosecution Log
Annex L	Records of Vibration Monitoring for Trial Piling and Pipe / Bored Piling Works
Annex M	Records of Vibration Monitoring for Other Construction Works

EXECUTIVE SUMMARY

The construction works of **Central Police Station Conservation and Revitalisation Project** commenced on 24 October 2011. This is the 54th monthly Environmental Monitoring and Audit (EM&A) report presenting the EM&A works carried out during the period from 1 to 30 April 2016 in accordance with the EM&A Manual.

Summary of Construction Works undertaken during Reporting Period

The major construction works undertaken during the reporting period include:

- Structural addition and alteration works at Blocks 4 and 14;
- Balcony repair at Blocks 6 and 7;
- Plaster repair at Blocks 3 and 14;
- Timber doors and windows repair works at Blocks 3 and 9;
- Structural timber floor repair at Block 10;
- Metal works repair at Blocks 11 and 14;
- Façade works at Blocks 4, 8 and 14;
- Arbuthnot Wing & Old Bailey Wing fitout works;
- E&M fix at Blocks 3, 9, 14, Arbuthnot Wing and Old Bailey Wing;
- Footbridge construction;
- Barracks lane stair construction; and
- Hard landscape construction.

Environmental Monitoring and Audit Progress

A summary of the monitoring activities in this reporting period is listed below:

 Construction noise monitoring during normal weekdays at each 	
monitoring station	6 times
Joint environmental site inspection	1 time
Heritage site inspections	18 times
Landscape & visual monitoring	1 time
Tree inspection	1 time
 Vibration monitoring for piling works 	25 times
 Vibration monitoring for other construction works 	25 times

<u>Noise</u>

6 sets of 30-minute construction noise measurements were carried out at each of the monitoring stations (NM2 and NM6) during normal weekdays of the reporting period. No exceedance of the Action or Limit Level of construction noise was recorded during the reporting period.

Cultural Heritage

Vibration monitoring carried out for the trial piling and piling works during the reporting period are listed below:

25 vibration monitoring measurements at Block 8;

Vibration monitoring carried out for other construction works during the reporting period are listed below:

 25 vibration monitoring measurements for the structural addition and alteration works at Block 11.

No exceedance of the Alert, Alarm and Action Levels was recorded during the reporting period.

Heritage site audits were conducted on 1, 5-8, 12-15, 18-21, 25-29 April 2016 by the Heritage Checker during the reporting period. Major observations and recommendations during the site inspections were listed below:

1 April 2016

• It was observed that the balustrade of Block 11 was not built in accordance with the approved shop drawings. The Contractor was informed to follow up.

14 April 2016

 Brickwork from the brickwork vault on the lower ground floor of Block 14 was removed which exposed the tie bars embedded within the brickwork vault. This work was not instructed and considered not necessary which caused the damage to the existing building fabric. The Contractor was informed to follow up.

19 April 2016

- It was observed that roof waterproofing paint on the lantern on Block 14 rooftop was in poor workmanship. The Contractor was informed to follow up.
- It was observed that the platform lift and frame was installed without finishes to the walls at Block 10. The Contractor was informed to follow up.

21 April 2016

• No protection was provided to the newly installed metal windows at north elevation of Block 14. Windows were observed damaged. The Contractor was informed to follow up.

26 April 2016

• It was observed that the mortar infill to fire place in room 03/G/03 and procedure of forming opening 03/OP-G/32 at Block 3 Visitor Centre were inappropriate. The Contractor was informed to follow up.

29 April 2016

 Poor workmanship of bead blast window cladding and metal bar decoration was observed at north elevation of Block 14. The Contractor was informed to follow up.

The Contractor was urged to follow-up the necessary rectification based on the inspection findings.

The follow-up actions recommended in the heritage site audits from the last reporting period (March 2016) have generally been implemented.

Landscape & Visual

Landscape and visual monitoring has commenced since October 2011 on a monthly basis. Tree inspection was conducted on 6 April 2016 by the arborist during the reporting period. Signs of pest (mealy bugs) at Tree-5 have apparently increased. The Contractor was recommended to trim off affected branches and leaves and apply pesticides for the tree. Signs of pest (mealy bugs) were also observed at Tree-6 and Tree-7. The Contractor was recommended to trim off affected branches and leaves and apply pesticides for the trees.

Waste Management

Wastes generated from this Project include inert construction and demolition (C&D) materials and non-inert C&D materials. A total of 244.83 tonnes of inert C&D materials were generated during the reporting period. 308 tonnes of non-inert C&D materials comprising general refuse were generated and disposed of at the SENT Landfill. No metal, paper/cardboard packaging or plastic waste was recycled during the reporting period. No chemical waste was produced during the reporting period.

Environmental Site Inspection

A joint environmental site inspection was carried out by the representatives of the Contractor, the IEC and the ET on 19 April 2016. There was no major observation or recommendation during the site inspection.

Environmental Exceedance/Non-conformance/Compliant/Summons and Prosecution

No exceedance of the Action or Limit Level of construction noise was recorded at designated monitoring stations during the reporting period.

No exceedance of the Alert, Alarm and Action Levels of vibration was recorded during the reporting period.

No enquiry was received during the reporting period.

No non-compliance event was recorded during the reporting period.

No complaint was received during the reporting period.

No summons/prosecution was received during the reporting period.

Future Key Issues

Works to be undertaken in the next month include:

- Structural addition and alteration works at Block 4;
- Plaster repair at Blocks 4 and 14;
- Timber doors and windows repair works at Blocks 3 and 9;
- Structural timber floor repair at Blocks 4 and 10;
- Façade works at Blocks 4 and 14;
- Fitout works at Arbuthnot Wing and Old Bailey Wing;
- E&M fix at Blocks 9, 14, Arbuthnot Wing and Old Bailey Wing;
- Footbridge construction; and
- Hard landscape construction.

Potential environmental impacts arising from the above construction activities are mainly associated with dust, construction noise, site runoff and waste management.

1 INTRODUCTION

ERM-Hong Kong, Limited (ERM) was appointed by the Jockey Club CPS Limited (the CPS Ltd) as the Environmental Team (ET) to undertake the Environmental Monitoring and Audit (EM&A) programme for the **Central Police Station Conservation and Revitalisation Project** (the Project).

1.1 Purpose of the Report

This is the 54th EM&A report which summarises the impact monitoring results and audit findings for the EM&A programme during the reporting period from 1 to 30 April 2016.

1.2 STRUCTURE OF THE REPORT

The structure of the report is as follows:

Section 1: **Introduction**

details the scope and structure of the report.

Section 2: **Project Information**

summarises background and scope of the Project, site description, project organization and contact details, construction programme, the construction works undertaken and the status of Environmental Permit(s)/License(s) during the reporting period.

Section 3: Environmental Monitoring Requirements

summarises the monitoring parameters, monitoring programmes, monitoring methodologies, monitoring frequency, monitoring locations, Action and Limit Levels, Event/Action Plans, environmental mitigation measures as recommended in the EIA report and relevant environmental requirements.

Section 4: Implementation Status on Environmental Protection Requirements

summarises the implementation of environmental protection measures during the reporting period.

Section 5: **Monitoring Results**

summarises the monitoring results obtained in the reporting period.

Section 6: Environmental Site Inspection

summarises the audit findings of the site inspections undertaken within the reporting period.

Section 7: Environmental Non-conformance

summarises any monitoring exceedance, environmental complaints and environmental summons within the reporting period.

Section 8: Future Key Issues

summarises the impact forecast and monitoring schedule for the next reporting month.

Section 9: Conclusions

2 PROJECT INFORMATION

2.1 BACKGROUND

The Chief Executive (CE)'s 2007-2008 Policy Address highlighted revitalisation as the guiding principle of heritage conservation and the Project was one of the specific proposals put forward by the CE in the same Policy Address. At the meeting of the Executive Council (ExCo) on 15 July 2008, the ExCo advised and the CE ordered that Government should enter into a partnership with the Hong Kong Jockey Club (HKJC) in the form of an agreement (or agreements) to take forward the conservation and revitalisation of the CPS project based on various guiding parameters. The Project is now being undertaken in partnership with the Development Bureau of the HKSAR Government. The HKJC has taken on board the decision at the ExCo meeting and further investigated the design and implementation of the Project. The Project is now implemented by the Jockey Club CPS Limited.

2.2 SITE DESCRIPTION

The location of the Project Site is shown in *Annex A1*. The Site is bounded by Hollywood Road to the north, Arbuthnot Road to the east, Chancery Lane to the south and Old Bailey Street to the west.

The Site comprises three Declared Monuments designated under the *Antiquities and Monuments Ordinance* in 1995. They are:

- Central Police Station;
- Former Central Magistracy; and
- Victoria Prison Compound.

They are collectively named the Central Police Station (CPS). *Annex A2* shows the location of the Declared Monuments within CPS and the buildings within the CPS.

2.3 CONSTRUCTION ACTIVITIES

A summary of the major construction activities undertaken in this reporting period is shown in *Table 2.1* and illustrated in *Annex A3*.

Table 2.1 Summary of Construction Activities Undertaken from 1 to 31 March 2016

Construction Activities Undertaken

- Structural addition and alteration works at Blocks 4 and 14;
- Balcony repair at Blocks 6 and 7;
- Plaster repair at Blocks 3 and 14;
- Timber doors and windows repair works at Blocks 3 and 9;
- Structural timber floor repair at Block 10;
- Metal works repair at Blocks 11 and 14;
- Façade works at Blocks 4, 8 and 14;
- Arbuthnot Wing & Old Bailey Wing fitout works;
- E&M fix at Blocks 3, 9, 14, Arbuthnot Wing and Old Bailey Wing;
- Footbridge construction;
- Barracks lane stair construction; and
- Hard landscape construction.

2.4 PROJECT ORGANISATION

The Project organisation chart and contact details are shown in *Annex B*.

2.5 STATUS OF ENVIRONMENTAL APPROVAL DOCUMENTS

A summary of the relevant permits, licences, and/or notifications on environmental protection for this Project since the granting of the EP in April 2011 is presented in *Table 2.2*.

Table 2.2 Summary of Environmental Licensing, Notification and Permit Status

Permit/ Licences/ Notification	Reference	Validity Period	Remarks	
Environmental Permit (EP)	EP-408/2011 -		Superseded on 10 January 2012	
	EP-408/2011/A	-	Superseded on 22 March 2012	
	EP-408/2011/B	-	Superseded on 29 April 2016	
	EP-408/2011/C	Throughout the Contract	Permit granted on 29 April 2016	
Notification of Construction Works as required under <i>Air</i> <i>Pollution Control</i> (<i>Construction Dust</i>) <i>Regulation</i>	Ref. No. 332920	Throughout the Contract	-	
Registration of Chemical Waste Producer under <i>Waste</i> <i>Disposal Ordinance</i>	Chemical Waste Producer No.: 5213- 122-G2347-25	Throughout the Contract	-	
Disposal of C&D material/waste	Billing Account Number: 7013338	Throughout the Contract	-	
Effluent Discharge License under <i>Water</i> <i>Pollution Control</i> <i>Ordinance</i>	License No. WT00010633-2011	21 Oct 2011 – 31 Oct 2016	-	
Notification of Commencement of Asbestos Abatement Work under Air Pollution Control Ordinance		Throughout the Contract	EPD's letter (EPD's ref.: (5) in EPAC/A/4/000/23 3 II) dated 2 December 2011 satisfied that the content of the asbestos abatement plan (Report No.: 0210/11/ED/0078A) is in accordance with the APCO	
Approval of Asbestos Abatement Work (Phase 2)	-	Earliest commencement date on 26 January 2012	EPD's letter (EPD's ref:() in EPAC/A/4/000/23 3) dated 18 January 2012.	
Construction Noise Permit (CNP)	GW-RS0734-12	11 July 2012 at 0200 hours to 2 August 2012 at 0400 hours	Expired.	
	GW-RS0839-12	13 August 2012 at 1900 hours to 31 December 2012 at 0700 hours	Expired.	
	GW-RS1162-12	1 December 2012 at 0000 hours to 28 March 2013 at 0600	Expired.	

Permit/ Licences/ Notification	Reference	Validity Period	Remarks	
Ttotiffcution		hours		
	GW-RS0113-13	1 February 2013 at 0200 hours to 31 May 2013 at 0400 hours	Expired.	
	GW-RS1301-12	2 January 2013 at 1900 hours to 29 June 2013 at 2300 hours	Expired.	
	GW-RS0084-13	24 January 2013 at 1900 hours to 29 June 2013 at 0700 hours	Expired.	
	GW-RS0638-13	16 June 2013 at 0700 hours to 15 September 2013 at 1900 hours	Expired.	
	GW-RS0901-13	14 August 2013 at 0000 hours to 31 October 2013 at 0600 hours	Expired.	
	GW-RS0714-13	29 June 2013 at 1900 hours to 28 December 2013 at 2400 hours	Expired.	
	GW-RS0745-13	5 July 2013 at 1900 hours to 30 December 2013 at 2300 hours	Expired.	
	GW-RS1110-13	7 October 2013 at 0200 hours to 31 December 2013 at 0400 hours	Expired.	
	GW-RS1205-13	4 November 2013 at 0000 hours to 30 January 2014 at 2400 hours	Expired.	
	GW-RS1275-13	13 November 2013 at 0000 hours to 30 April 2014 at 2400 hours	Expired.	
	GW-RS0062-14	10 February 2014 at 0000 hours to 31 March 2014 at 2400 hours.	Expired.	
	GW-RS1461-13	29 December 2013 at 0000 hours to 28 June 2014 at 2400 hours.	Expired.	
	GW-RS0271-14	1 April 2014 at 0100 hours to 30 June 2014 at 0600 hours	Expired.	
	GW-RS0434-14	8 May 2014 at 0000 hours to 30	Expired.	

Permit/ Licences/ Notification	Reference	Validity Period	Remarks
		September 2014 at 2400 hours	
	GW-RS0651-14	28 July 2014 at 0000 hours to 26 September 2014 at 2400 hours	Expired.
	GW-RS0658-14	29 June 2014 at 0000 hours to 28 December 2014 at 2400 hours	Expired.
	GW-RS0918-14	29 September 2014 at 0000 hours to 31 December 2014 at 2400 hours	Expired.
	GW-RS0749-14	1 August 2014 at 0000 hours to 31 January 2015 at 2400 hours	Expired.
	GW-RS0044-15	16 March 2015 at 0100 hours to 24 April 2015 at 0500 hours	Expired.
	GW-RS0086-15	1 February 2015 at 0000 hours to 30 June 2015 at 2400 hours	Expired.
	GW-RS0280-15	27 April 2015 at 0000 hours to 26 May 2015 at 2400 hours	Expired.
	GW-RS0693-15	6 July 2015 at 0000 hours to 30 July 2015 at 2400 hours	Expired.
	GW-RS0707-15	1 July 2015 at 0000 hours to 29 December 2015 at 2400 hours	Cancelled by EPD on 31 July 2015.
	GW-RS0241-15	23 March 2015 at 0000 hours to 21 August 2015 at 2400 hours	Expired.
	GW-RS0580-15	28 May 2015 at 0000 hours to 25 August 2015 at 2400 hours	Expired.
	GW-RS0514-15	21 May 2015 at 0000 hours to 20 November 2015 at 2400 hours	Expired.
	GW-RS0696-15	28 June 2015 at 0000 hours to 29 November 2015 at 2400 hours	Expired.
	GW-RS1301-15	30 November 2015	-

Permit/ Licences/ Notification	Reference	Validity Period	Remarks
		at 0000 hours to 29	
		May 2016 at 2400	
		hours	

3

3.1 Noise Monitoring

3.1.1 Monitoring Location

The construction noise monitoring locations are listed in *Table 3.1* and are shown in *Annex C*.

Table 3.1 Construction Phase Noise Monitoring Station

Monitoring Location Proposed Construction Noise			tion Noise Moni	toring Station
	ID in EM&A Manual	ID	Type of Measurement	Remark
Rooftop of Ho Fook Building	N2	NM2	Façade	-
Rooftop of Chancery Mansion		NM6	Façade	Accesses to the original proposed monitoring location in the EM&A Manual, Chancery House (N5), were denied; alternative location of Chancery Mansion (N6), were therefore proposed and approved by the Authorised Person (AP), the Independent Environmental Checker (IEC) and EPD.

The noise sensitive receivers are also shown in *Annex C*.

3.1.2 Monitoring Parameters, Frequency and Programme

Weekly construction noise monitoring was conducted in accordance with the requirements stipulated in the EM&A Manual. The monitoring programme for this reporting period is shown in *Annex D*.

The construction noise levels were measured in terms of A-weighted equivalent continuous sound pressure level (L_{eq}) in decibels dB(A). $L_{eq~(30min)}$ were used as the monitoring parameter for the time period in between 0700 – 1900 hours on normal weekdays. Supplementary information for data auditing, two statistical sound levels L_{10} and L_{90} - the levels exceeded for 10 and 90 percent of the time respectively, were also recorded during the monitoring for reference. The measured noise levels were logged in every 5 minutes throughout the impact monitoring period.

3.1.3 Monitoring Equipment and Methodology

Construction noise measurements were conducted in accordance with the calibration and measurement procedures as stated in *Annex – General Calibration and Measurement Procedures* of *Technical Memorandum on Noise from Construction Work other than Percussive Piling (GW-TM)* issued under the *Noise Control Ordinance (NCO)* (Cap 400).

The sound level meters and calibrator used for the noise measurement, as listed in *Table 3.2*, complies with the IEC 651: 1979 and 804:1985 (Type 1) specifications. The calibration certificates of the sound level meters are appended in *Annex E*.

Table 3.2 Noise Monitoring Equipment

Monitoring Stations	Monitoring Equipment (Sound Level Meter and Calibrator)
NM2, NM6	<u>Calibrator</u> CEL 120 (S/N 3421612)
	Sound Level Meter
	CEL-633A (S/N 3521757)

Immediately prior to and following the noise measurements, the accuracy of the measurement equipment was checked using an acoustic calibrator generating a known sound pressure level at a known frequency.

Measurements were accepted as the calibration level from before and after the noise measurement agree to within 1.0 dB(A).

3.1.4 Event / Action Plan

Table 3.3 Action and Limit Levels for Construction Noise Monitoring

Noise Monitoring Location	Action Level	Limit Level, L _{eq(30mins), dB(A)}	Remark
NM2, NM6	When one documented complaint is received from any one of the sensitive receivers	75 (note)	Applicable during 0700 – 1900 hours on normal weekdays.

Notes:

- (a) Acceptable Noise Levels for Area Sensitivity Rating of A/B/C. Limit Level is reduced to 70dB(A) for schools and 65dB(A) during school examination periods.
- (b) If works are to be carried out during restricted hours, the conditions stipulated in the CNP issued by the NCA have to be followed.

The Event / Action Plan (EAP) for noise monitoring is presented in *Annex F*.

3.1.5 Mitigation Measures

The mitigation measures in accordance with the EP, EIA and EM&A Manual and their implementation status are presented in *Annex G*.

3.2 CULTURAL HERITAGE

3.2.1 Vibration Monitoring

In accordance with the EM&A Manual, vibration monitoring is required and the vibration control limits and vibration monitoring proposal are defined by a specialist for AMO's approval.

A set of initial readings should be recorded prior to commencement of each stage of demolition works or trial piling works. The baseline vibration monitoring should be conducted for duration of 5 minutes on the measurement day(s) at each vibration monitoring location.

Vibration Monitoring for Demolition Works

There are five phases/stages of vibration monitoring to be carried out for demolition works, namely Initial Reading Phase, Monitoring Stage 1, Monitoring Stage 2, Monitoring Stage 3 and Monitoring Stage 4. The vibration monitoring should be conducted for duration of 5 minutes on the days with demolition works at each vibration monitoring location.

Vibration Monitoring for Trial Piling and Pipe/Bored Piling Works

Vibration monitoring for trial piling works and pipe/bored piling works is required. The monitoring location is shown in *Annex L*. The vibration monitoring should be conducted for duration of 5 minutes on the days with trial piling works or pipe/bored piling works at each vibration monitoring location.

Vibration Monitoring for Other Construction Works

Vibration monitoring for specific construction works other than demolition works, trial piling works and pipe/bored piling works is also required in accordance with Building Department's requirement. The monitoring location is shown in *Annex M*. The number and location of monitoring location will depend on the location of the specific construction works. The vibration monitoring should be conducted for duration of 5 minutes on a daily basis (working day) at each vibration monitoring location.

Alert, Alarm and Action Levels

The Alert, Alarm and Action (AAA) Levels are to be implemented during the vibration monitoring and shown in *Table 3.4*.

Table 3.4 Alert, Alarm and Action (AAA) Levels for Vibration Monitoring

Instrument Type	Item Monitored	Alert Level	Alarm Level	Action Level
Vibration	Horizontal	2.0 mm/s	2.5 mm/s	3.0 mm/s
Monitoring	Movement			

The Event / Action Plan (EAP) for vibration monitoring is shown in *Table 3.5*.

Table 3.5 Event and Action Plan for Vibration Monitoring

Events	Action
Exceedance of Alert Level	Notify Management Contractor
Exceedance of Alarm Level	Notify Authorised Person/Resident Engineer
Exceedance of Action Level	Cease Works and submit mitigation

3.2.2 Mitigation Measures

Cultural heritage mitigation measures (including those for archaeology) in accordance with the EP, EIA and EM&A Manual were implemented by the Contractor and the implementation status is given in *Annex G*.

3.3 LANDSCAPE AND VISUAL MONITORING

In accordance with the EM&A Manual, inspections of affected trees were conducted by an experienced and appropriately trained arborist. All irregularities that deviate from the recommended tree protection measures or could impose deleterious impacts on the protected trees were reported. Besides, implementation of mitigation measures for landscape and visual resources recommended in the EIA Report were also monitored during the site inspection.

3.3.1 Mitigation Measures

Landscape and visual mitigation measures in accordance with the EP, EIA and EM&A Manual were implemented by the Contractor and the implementation status is given in *Annex G*.

3.4 ENVIRONMENTAL REQUIREMENTS IN CONTRACT DOCUMENTS

The environmental requirements as specified in the contract documents were reviewed and were covered in the EIA's requirements.

4 IMPLEMENTATION STATUS ON ENVIRONMENTAL PROTECTION REQUIREMENTS

The Contractor has generally implemented the environmental mitigation measures (including those for archaeology) and requirements as stated in the EIA Report, the EP and EM&A Manual and the contract documents. The implementation status during the reporting period is summarized in *Annex G*.

Status of required submissions under the EP during the reporting period is presented in *Table 4.1*.

Table 4.1 Status of Required Submissions

Submission		Submission Date		
EP Condition				
Condition 3.4	53rd Monthly EM&A Report	14 April 2016		

MONITORING RESULTS

5.1 Noise

5

A total of 6 sets of 30-minute construction noise measurements were carried out at the monitoring stations (NM2 and NM6) during normal weekdays of the reporting period. The monitoring results together with graphical presentations are presented in *Annex H*. The local impacts observed near the monitoring stations of NM2 and NM6 were summarised below:

- NM2: construction noise from activities in the Project Site and traffic noise from Old Bailey Street.
- NM6: construction noise from activities in the Project Site and traffic noise from Chancery Lane.

No exceedance of the Action or Limit Level of construction noise was recorded during the reporting period.

5.2 CULTURAL HERITAGE

5.2.1 Vibration Monitoring

Trial Piling and Piling works

Vibration monitoring carried out for the trial piling and piling works during the reporting period are listed below:

• 25 vibration monitoring measurements at Block 8;

The monitoring results are presented in *Annex L*.

Other Construction Works

Vibration monitoring carried out for other construction works during the reporting period are listed below:

• 25 vibration monitoring measurements for the structural addition and alteration works at Block 11.

The monitoring results are presented in *Annex M*.

All monitoring results were below the Alert/Alarm/Action Levels.

5.2.2 Heritage Site Audit

Heritage site audits were conducted on 1, 5-8, 12-15, 18-21, 25-29 April 2016 by the Heritage Checker during the reporting period. The cultural heritage requirements (including the recommended mitigation measures) stated in the

approved EIA Report (AEIAR-162/2011) are being carried out. Major observations with respect to the requirements of the contract documents during the site inspections were listed below:

1 April 2016

• It was observed that the balustrade of Block 11 was not built in accordance with the approved shop drawings. The Contractor was informed to follow up.

14 April 2016

 Brickwork from the brickwork vault on the lower ground floor of Block 14 was removed which exposed the tie bars embedded within the brickwork vault. This work was not instructed and considered not necessary which caused the damage to the existing building fabric. The Contractor was informed to follow up.

19 April 2016

- It was observed that roof waterproofing paint on the lantern on Block 14 rooftop was in poor workmanship. The Contractor was informed to follow up.
- It was observed that the platform lift and frame was installed without finishes to the walls at Block 10. The Contractor was informed to follow up.

21 April 2016

• No protection was provided to the newly installed metal windows at north elevation of Block 14. Windows were observed damaged. The Contractor was informed to follow up.

26 April 2016

• It was observed that the mortar infill to fire place in room 03/G/03 and procedure of forming opening 03/OP-G/32 at Block 3 Visitor Centre were inappropriate. The Contractor was informed to follow up.

29 April 2016

 Poor workmanship of bead blast window cladding and metal bar decoration was observed at north elevation of Block 14. The Contractor was informed to follow up.

The follow-up actions recommended in the heritage site audits from the last reporting period (March 2016) have generally been implemented.

5.3 LANDSCAPE AND VISUAL

The tree inspection was conducted by the arborist on 6 April 2016 and major observations and recommendations in the reporting period are summarised in *Table 5.1*. The tree inspection report is contained in *Annex J*.

Table 5.1 Findings of Monthly Tree Inspection in the Reporting Period

Tree No.	Botanical Name	Overall Health Condition	Arborist's Observations / Recommendations		
Tree -5	Mangifera indica	Fair	 Signs of pest have apparently increased; 		
			• To trim off the affected branches and leaves; and;		
			 To apply pesticide for the tree. 		
Tree -6	Aleurites moluccana	Fair	• Signs of pest were observed on the tree;		
			• To trim off the affected branches and leaves; and;		
			 To apply pesticide for the tree. 		
Tree-7	Aleurites moluccana	Fair	 Signs of pest were observed on the tree; 		
			• To trim off the affected branches and leaves; and;		
			• To apply pesticide for the tree.		
Tree-8	Plumeria rubra	Fair	No further action required.		
Tree-9	Araucaria cunninghamia	Fair	No further action required.		
Tree-11	Dracaena marginata	Fair	No further action required.		

5.4 WASTE MANAGEMENT

Wastes generated from this Project include inert construction and demolition (C&D) materials and non-inert C&D materials. Non-inert C&D materials were made up of wastes such as general refuse. With reference to relevant handling records and trip tickets of this Project, the quantities of different types of waste generated in the reporting period are summarised in *Table 5.2*. The non-inert C&D materials and general refuse generated from the Project were disposed of at the SENT Landfill. The inert C&D materials generated from the Project were disposed of at Chai Wan Public Fill Barging Point, Fill Bank at Tseung Kwan O Area 137 and Sorting Facilities at Tseung Kwan O Area 137. No metal, paper/cardboard packaging or plastic waste was recycled during the reporting period. No chemical waste was produced during the reporting period.

Table 5.2 Quantities of Waste Generated from the Project

Month / Year	th / Year Quantity						
_	C&D	C&D	Chemical Waste		Recycled materials		
	Materials (inert) ^(a)	Materials (non-inert) (b)	Solid	Liquid	Paper / cardboard	Plastics	Metals
April 2016	244.83	308.00	0 kg	0 L	0 kg	0 kg	0 kg
	tonnes	tonnes					

Notes:

- (a) Inert C&D materials include bricks, concrete, building debris, rubble and excavated soil.
- (b) The figure presented under non-inert C&D materials represents quantities of non-recyclable materials such as general refuse which were disposed of at SENT Landfill. Recycled materials are reported separately.

6 ENVIRONMENTAL SITE INSPECTION

Joint environmental site inspection was conducted by the representatives of the Contractor, IEC and the ET in the reporting period on 19 April 2016. There was no non-compliance recorded during the site inspection.

Follow-up Actions for the Last Site Audit

• Nil.

Observations and Recommendations of this Reporting Month

• Nil.

7 ENVIRONMENTAL NON-CONFORMANCE

7.1 SUMMARY OF MONITORING EXCEEDANCE

No exceedance of the Action or Limit Level of construction noise or Alert, Alarm and Action Levels of vibration was recorded during the reporting period.

7.2 SUMMARY OF ENQUIRY

No enquiry was recorded during the reporting period.

7.3 SUMMARY OF ENVIRONMENTAL NON-COMPLIANCE

No non-compliance event was recorded during the reporting period.

7.4 SUMMARY OF ENVIRONMENTAL COMPLAINT

No complaint was received during the reporting period. The cumulative number of complaints is presented in *Annex K*.

7.5 SUMMARY OF ENVIRONMENTAL SUMMONS AND SUCCESSFUL PROSECUTION

No summons/prosecution was received during the reporting period.

8 FUTURE KEY ISSUES

8.1 KEY ISSUES FOR THE COMING MONTH

Works to be undertaken for the coming monitoring period are summarised in *Table 8.1*.

Table 8.1 Construction Works to be Undertaken in the Coming Month

Work to be Undertaken

- Structural addition and alteration works at Block 4;
- Plaster repair at Blocks 4 and 14;
- Timber doors and windows repair works at Blocks 3 and 9;
- Structural timber floor repair at Blocks 4 and 10;
- Façade works at Blocks 4 and 14;
- Fitout works at Arbuthnot Wing and Old Bailey Wing;
- E&M fix at Blocks 9, 14, Arbuthnot Wing and Old Bailey Wing;
- Footbridge construction; and
- Hard landscape construction.

Potential environmental impacts arising from the above construction activities are mainly associated with dust, construction noise, site runoff and waste management.

8.2 MONITORING SCHEDULE FOR THE NEXT MONTH

The tentative schedule of noise monitoring for the next reporting period is presented in *Annex D*.

8.3 CONSTRUCTION PROGRAMME FOR THE NEXT MONTH

The most updated construction programme for the Project is presented in *Annex I*.

9 CONCLUSIONS

The Environmental Monitoring and Audit (EM&A) Report presents the EM&A works undertaken during the period from 1 to 30 April 2016 in accordance with EM&A Manual and the requirement under EP-408/2011/C.

No exceedance of the Action or Limit Level of construction noise was recorded at designated monitoring stations during the reporting period.

No exceedance of Alert, Alarm and Action Levels of vibration was recorded during the reporting period.

No enquiry was received during the reporting period.

No non-compliance event was recorded during the reporting period.

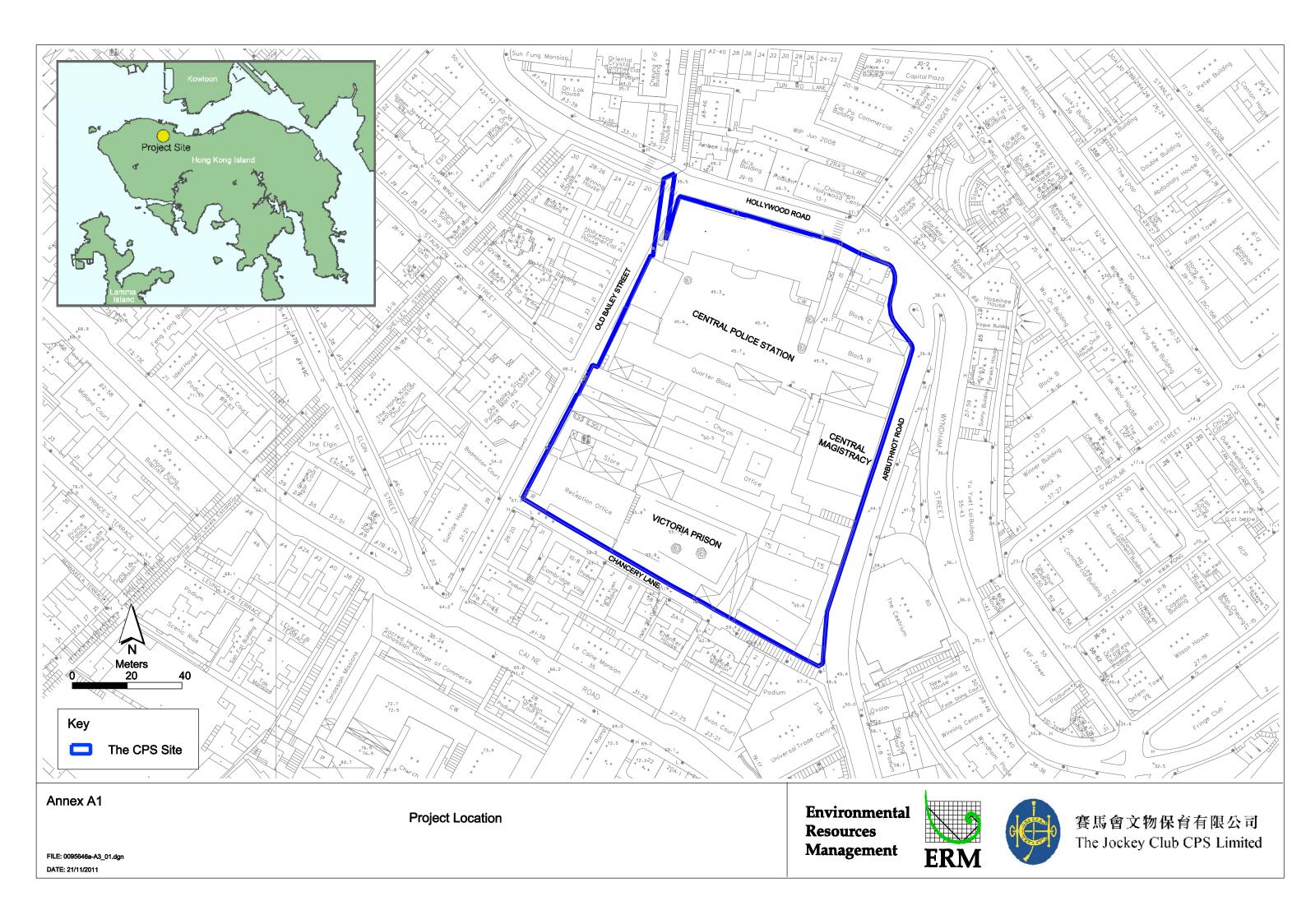
No complaint was received during the reporting period.

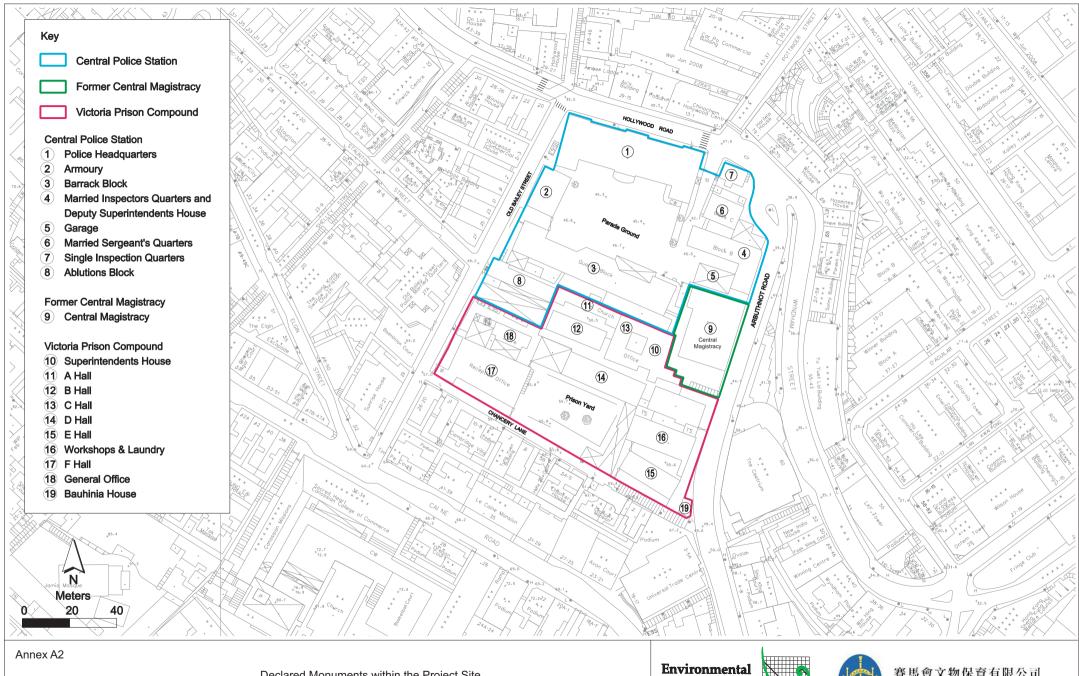
No summons/prosecution was received during the reporting period.

The ET will keep track on the EM&A programme to ensure compliance of environmental requirements and the proper implementation of all necessary mitigation measures.

Annex A

Locations of Works Areas and the Surroundings





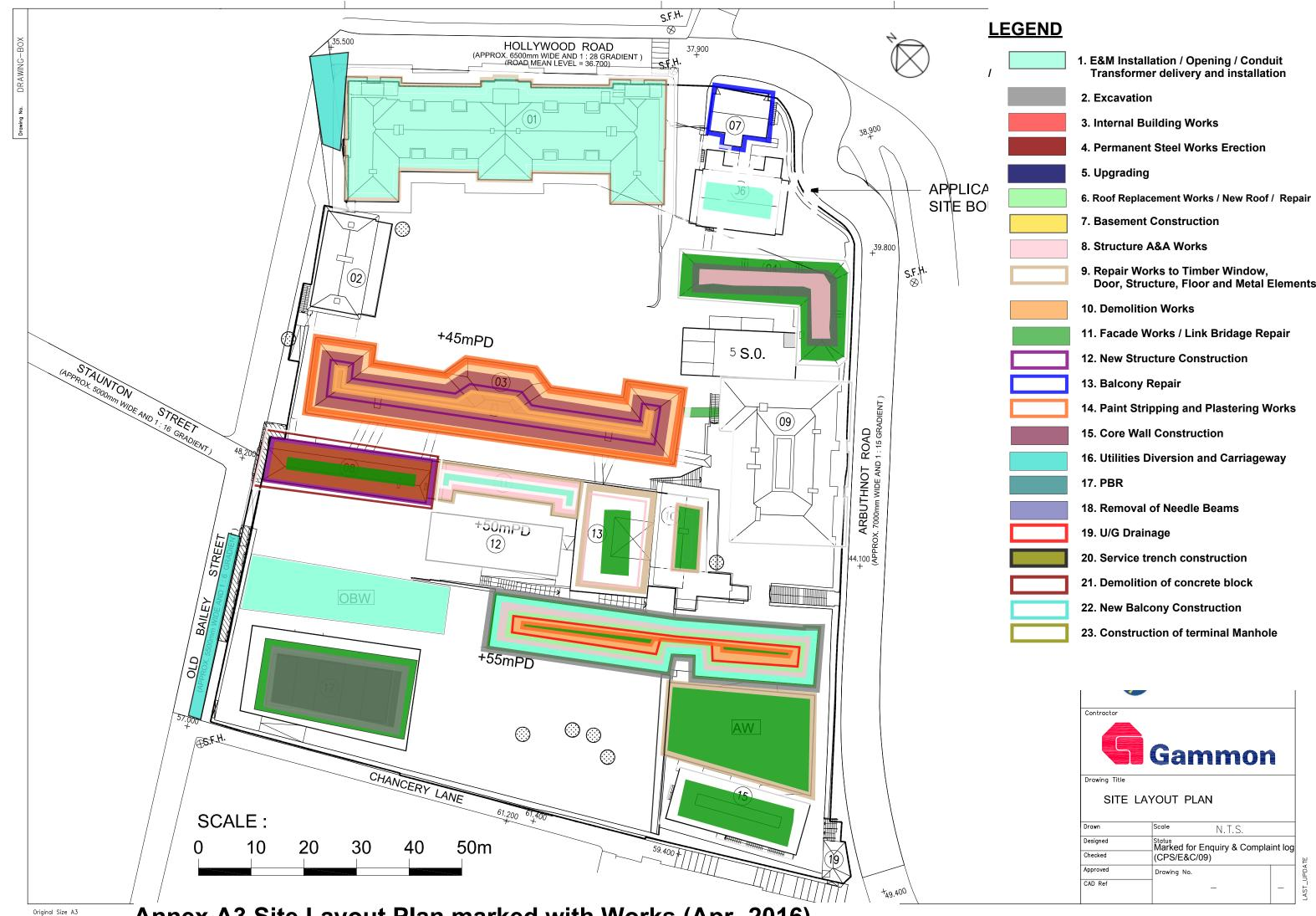
FILE: 0095646b1-A3.dgn DATE: 07/12/2011

Declared Monuments within the Project Site

Resources Management



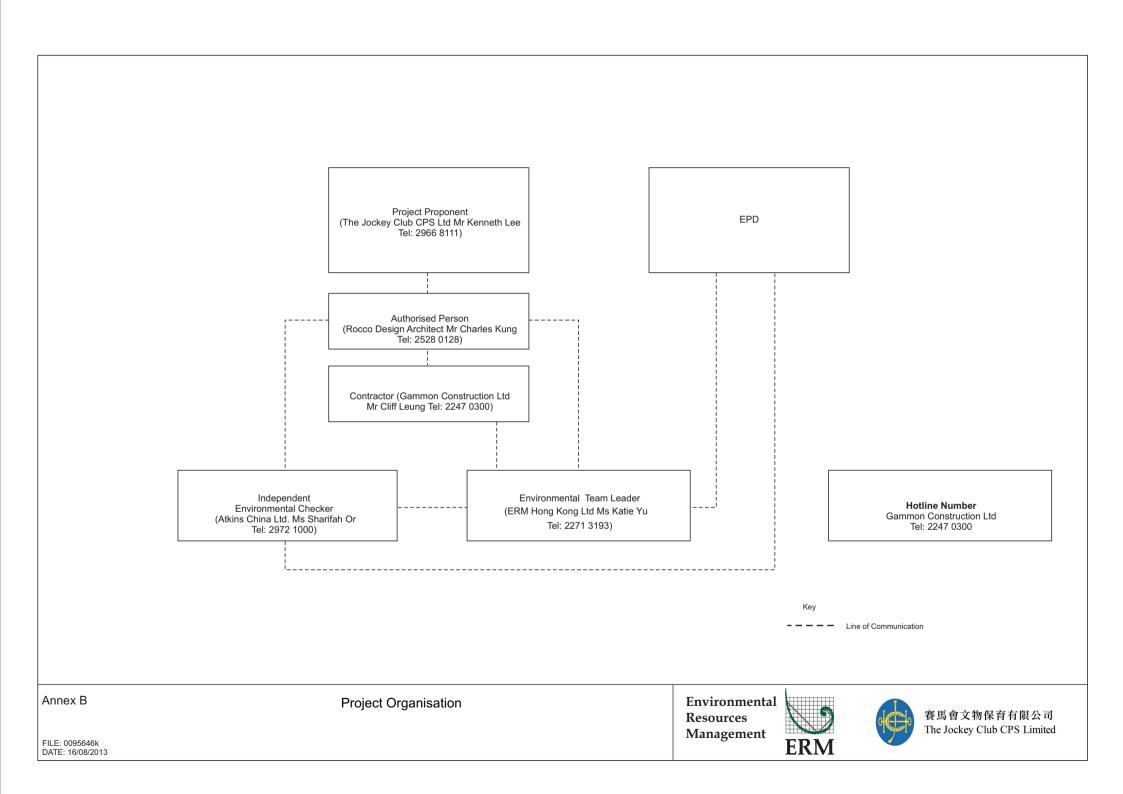




Annex A3 Site Layout Plan marked with Works (Apr- 2016)

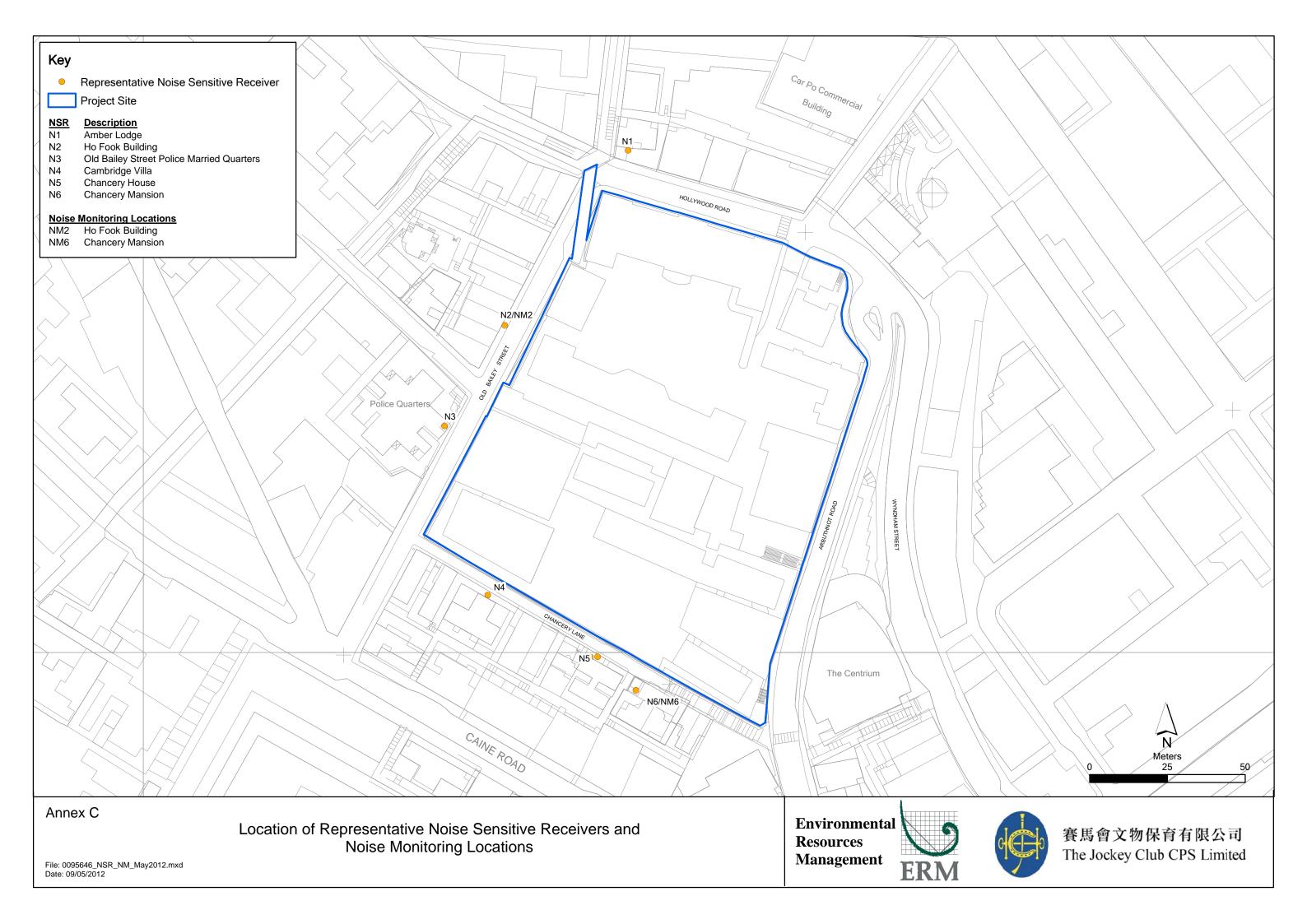
Annex B

Project Organization Chart and Contact Detail



Annex C

Locations of Noise Monitoring Stations and Noise Sensitive Receivers



Annex D

Monitoring Schedule of the Reporting Period and Next Month

Central Police Station Compound Conservation and Revitalisation (Ho Fook Building - NM2 & Chancery Mansion - NM6) Monitoring Schedule for Reporting Month - April 2016

Sunday	Monday	Tuesday	Wednesday	Thursday	Friday	Saturday
					01-Apr	02-Apr
						Noise Monitoring at NM2 & NM6
03-Apr	04-Apr	05-Apr	06-Apr	07-Apr	08-Apr	09-Apr
					Noise Monitoring at NM2 & NM6	
10-Apr	11-Apr	12-Apr	13-Apr	14-Apr	15-Apr	16-Apr
				Noise Monitoring at NM2 & NM6		
17-Apr	18-Apr	19-Apr	20-Apr	21-Apr	22-Apr	23-Apr
			Noise Monitoring at NM2 & NM6			
24-Apr	25-Apr	26-Apr	27-Apr	28-Apr	29-Apr	30-Apr
		Noise Monitoring at NM2 & NM6				Noise Monitoring at NM2 & NM6

Central Police Station Compound Conservation and Revitalisation (Ho Fook Building - NM2 & Chancery Mansion - NM6) Monitoring Schedule for Next Reporting Month - May 2016

Sunday	Monday	Tuesday	Wednesday	Thursday	Friday	Saturday
01-May	02-May	03-May	04-May	05-May	06-May	07-May
					Noise Monitoring at NM2 & NM6	
08-May	09-May	10-May	11-May	12-May	13-May	14-May
				Noise Monitoring at NM2 & NM6		
15-May	16-May	17-May	18-May	19-May	20-May	21-May
			Noise Monitoring at NM2 & NM6			
22-May	23-May	24-May	25-May	26-May	27-May	28-May
		Noise Monitoring at NM2 & NM6				
29-May	30-May	31-May				
	Noise Monitoring at NM2 & NM6					

Annex E

Calibration Reports for Calibrators and Sound Level Meters



Sun Creation Engineering Limited

Calibration and Testing Laboratory

Certificate of Calibration 校正證書

Certificate No.: C156917

證書編號

ITEM TESTED / 送檢項目 (Job No. / 序引編號: IC15-2756) Date of Receipt / 收件日期: 4 December 2015

Description / 儀器名稱 Acoustic Calibrator

Manufacturer / 製造商 Casella Model No. / 型號 CEL-120/1 Serial No./編號 3421612

Supplied By / 委託者 Envirotech Services Co.

Room 113, 1/F, My Loft, 9 Hoi Wing Road, Tuen Mun,

New Territories, Hong Kong

TEST CONDITIONS / 測試條件

Relative Humidity / 相對濕度 : Temperature / 溫度 : $(23 \pm 2)^{\circ}$ C $(55 \pm 20)\%$

Line Voltage / 電壓 :

TEST SPECIFICATIONS / 測試規範

Calibration check

DATE OF TEST / 測試日期 15 December 2015

TEST RESULTS / 測試結果

The results apply to the particular unit-under-test only.

The results do not exceed manufacturer's specification.

The results are detailed in the subsequent page(s).

The test equipment used for calibration are traceable to National Standards via:

- The Government of The Hong Kong Special Administrative Region Standard & Calibration Laboratory
- Agilent Technologies / Keysight Technologies
- Rohde & Schwarz Laboratory, Germany
- Fluke Everett Service Center, USA

Tested By 測試

H T Wong Technical Officer

Certified By 核證

Date of Issue 簽發日期

15 December 2015

Project Engineer

The test equipment used for calibration are traceable to the Nation Standards as specified in this certificate. This certificate shall not be reproduced except in full, without the prior written approval of this laboratory

本證書所載校正用之測試器材均可溯源至國際標準。局部複印本證書需先獲本實驗所書面批准。

Sun Creation Engineering Limited - Calibration & Testing Laboratory

c/o 4/F, Tsing Shan Wan Exchange Building, 1 Hing On Lane, Tuen Mun, New Territories, Hong Kong 輝創工程有限公司 – 校正及檢測實驗所

c/o 香港新界屯門興安里一號青山灣機樓四樓 Tel/電話: 2927 2606 Fax/傳真: 2744 8986

E-mail/電郵: callab(a suncreation.com

Website/網址: www.suncreation.com

Page 1 of 2



Sun Creation Engineering Limited

Calibration and Testing Laboratory

Certificate of Calibration 校正證書

Certificate No.: C156917

證書編號

The unit-under-test (UUT) was allowed to stabilize in the laboratory for over 12 hours before the commencement of the test.

The results presented are the mean of 3 measurements at each calibration point. 2.

3. Test equipment:

> Equipment ID Description Certificate No. CL130 Universal Counter C153519 CL281 DC130171 Multifunction Acoustic Calibrator TST150A Measuring Amplifier C141558

4. Test procedure: MA100N.

5. Results:

Sound Level Accuracy 5.1

UUT	Measured Value	Mfr's Spec.	Uncertainty of Measured Value
Nominal Value	(dB)	(dB)	(dB)
94 dB, 1 kHz	94.1	± 0.25	± 0.2
114 dB, 1 kHz	114.1		

5.2 Frequency Accuracy

UUT Nominal Value	Measured Value	Mfr's	Uncertainty of Measured Value
(kHz)	(kHz)	Spec.	(Hz)
1	1.000 0	$1 \text{ kHz} \pm 5 \text{ Hz}$	± 0.1

Remark: The uncertainties are for a confidence probability of not less than 95 %.

Note:

The values given in this Certificate only relate to the values measured at the time of the test and any uncertainties quoted will not include allowance for the equipment long term drift, variations with environment changes, vibration and shock during transportation, overloading, mis-handling, or the capability of any other laboratory to repeat the measurement. Sun Creation Engineering Limited shall not be liable for any loss or damage resulting from the use of the equipment.

The test equipment used for calibration are traceable to the Nation Standards as specified in this certificate. This certificate shall not be reproduced except in full, without the prior written approval of this laboratory

本證書所載校正用之測試器材均可溯源至國際標準。局部複印本證書需先獲本實驗所書面批准。



Sun Creation Engineering Limited

Calibration and Testing Laboratory

Certificate of Calibration 校正證書

Certificate No.: C156918

證書編號

ITEM TESTED / 送檢項目 (Job No. / 序引編號: IC15-2756) Date of Receipt / 收件日期: 4 December 2015

Description / 儀器名稱 Sound Level Meter

Manufacturer / 製造商 Casella Model No. / 型號 CEL-633A Serial No. / 編號 3521757

Supplied By / 委託者 Envirotech Services Co.

Room 113, 1/F, My Loft, 9 Hoi Wing Road, Tuen Mun,

New Territories, Hong Kong

TEST CONDITIONS / 測試條件

Temperature / 溫度 : $(23 \pm 2)^{\circ}$ C Relative Humidity / 相對濕度 : $(55 \pm 20)\%$

Line Voltage / 電壓 :

TEST SPECIFICATIONS / 測試規範

Calibration check

DATE OF TEST / 測試日期 15 December 2015

TEST RESULTS / 測試結果

The results apply to the particular unit-under-test only.

The results do not exceed manufacturer's specification.

The results are detailed in the subsequent page(s).

The test equipment used for calibration are traceable to National Standards via:

- The Government of The Hong Kong Special Administrative Region Standard & Calibration Laboratory
- Agilent Technologies / Keysight Technologies
- Rohde & Schwarz Laboratory, Germany
- Fluke Everett Service Center, USA

Tested By 測試

HT Wong

Technical Officer

Certified By

核證

Project Engineer

Date of Issue

15 December 2015

簽發日期

The test equipment used for calibration are traceable to the Nation Standards as specified in this certificate. This certificate shall not be reproduced except in full, without the prior written approval of this laboratory

本證書所載校正用之測試器材均可溯源至國際標準。局部複印本證書需先獲本實驗所書面批准。

Sun Creation Engineering Limited - Calibration & Testing Laboratory

c/o 4/F, Tsing Shan Wan Exchange Building, 1 Hing On Lane, Tuen Mun, New Territories, Hong Kong 輝創工程有限公司 - 校正及檢測實驗所

c/o 香港新界屯門與安里一號青山灣機樓四樓

Tel/電話: 2927 2606 Fax/傳真: 2744 8986

E-mail/電郵: callab@suncreation.com Website/網址: www.suncreation.com

Page 1 of 3



Sun Creation Engineering Limited

Calibration and Testing Laboratory

Certificate of Calibration

校正證書

Certificate No.: C156918

證書編號

1. The unit-under-test (UUT) was allowed to stabilize in the laboratory for over 12 hours, and switched on to warm up for over 10 minutes before the commencement of the test.

- 2. Self-calibration using the Casella Acoustic Calibrator CEL-120/1, S/N: 3421612 was performed before the test.
- 3. The results presented are the mean of 3 measurement at each calibration point.
- 4. Test equipment:

Equipment ID CL280

Description

Certificate No.

CL280 CL281 40 MHz Arbitrary Waveform Generator Multifunction Acoustic Calibrator C150014 DC130171

5. Test procedure: MA101N.

6. Results:

6.1 Sound Pressure Level

6.1.1 Reference Sound Pressure Level

UUT	Setting	Applie	d Value	UUT	IEC 61672 Class 1
Time	Frequency	Level	Freq.	Reading	Spec.
Weighting	Weighting	(dB)	(kHz)	(dB)	(dB)
$L_{\rm F}$	A	114.00		113.9	± 1.1

6.1.2 Linearity

UUT Setting		Applie	UUT	
Time Weighting	Frequency Weighting	Level (dB)	Freq. (kHz)	Reading (dB)
L _F	A	114.00	1	113.9 (Ref.)
		104.00		103.9
		94.00		93.9

IEC 61672 Class 1 Spec. : \pm 0.6 dB per 10 dB step and \pm 1.1 dB for overall different.

6.2 Time Weighting

UUT Setting		Applie	d Value	UUT	IEC 61672 Class 1	
Time Weighting	Frequency Weighting	Level (dB)	Freq. (kHz)	Reading (dB)	Spec. (dB)	
$L_{\rm F}$	A	114.00	1	113.9	Ref.	
Ls				113.9	± 0.3	

The test equipment used for calibration are traceable to the Nation Standards as specified in this certificate. This certificate shall not be reproduced except in full, without the prior written approval of this laboratory.

本證書所載校正用之測試器材均可溯源至國際標準。局部複印本證書需先獲本實驗所書面批准。

Sun Creation Engineering Limited - Calibration & Testing Laboratory

c/o 4/F, Tsing Shan Wan Exchange Building, 1 Hing On Lane, Tuen Mun, New Territories, Hong Kong

輝創工程有限公司 - 校正及檢測實驗所

c/o 香港新界屯門興安里一號青山灣機樓四樓 Tel/電話: 2927 2606 Fax/傳真: 2744 8986

: 2744 8986 E-mail/電郵: callab@suncreation.com

Website/網址: www.suncreation.com



Sun Creation Engineering Limited

Calibration and Testing Laboratory

Certificate of Calibration

校正證書

Certificate No.: C156918

證書編號

6.3 Frequency Weighting

6.3.1 A-Weighting

UUT	Setting	App	lied Value	UUT	IEC 61672 Class 1
Time Weighting	Frequency Weighting	Level (dB)	Freq.	Reading (dB)	Spec. (dB)
$L_{\rm F}$	A	94.00	63 Hz	87.7	-26.2 ± 1.5
			125 Hz	97.7	-16.1 ± 1.5
			250 Hz	105.2	-8.6 ± 1.4
			500 Hz	110.6	-3.2 ± 1.4
			1 kHz	113.9	Ref.
			2 kHz	115.1	$+1.2 \pm 1.6$
			4 kHz	114.8	$+1.0 \pm 1.6$
			8 kHz	112.4	-1.1(+2.1; -3.1)
			12.5 kHz	108.3	-4.3(+3.0; -6.0)

6.3.2 C-Weighting

UUT	Setting	App	lied Value	UUT	IEC 61672 Class 1
Time Weighting	Frequency Weighting	Level (dB)	Freq.	Reading (dB)	Spec. (dB)
$L_{\rm F}$	C	94.00	63 Hz	113.0	-0.8 ± 1.5
			125 Hz	113.7	-0.2 ± 1.0
			250 Hz	113.9	0.0 ± 1.0
			500 Hz	113.9	0.0 ± 1.0
			1 kHz	113.9	Ref.
			2 kHz	113.7	-0.2 ± 1.0
			4 kHz	113.0	-0.8 ± 1.0
			8 kHz	110.6	-3.0 (+1.5; -3.0)
			12.5 kHz	106.4	-6.2 (+3.0; -6.0)

Remarks: - UUT Microphone Model No.: CEL-251 & S/N: 1950

- Mfr's Spec. : IEC 61672 Class 1

- Uncertainties of Applied Value : 114 dB : 63 Hz - 125 Hz : \pm 0.45 dB

250 Hz - 500 Hz : $\pm 0.40 \text{ dB}$ 1 kHz : $\pm 0.30 \text{ dB}$ 2 kHz - 4 kHz : $\pm 0.45 \text{ dB}$ 8 kHz : $\pm 0.55 \text{ dB}$ 12.5 kHz : $\pm 0.05 \text{ dB}$

12.5 kHz : \pm 0.80 dB

104 dB : 1 kHz : $\pm 0.10 \text{ dB}$ (Ref. 114 dB) 94 dB : 1 kHz : $\pm 0.10 \text{ dB}$ (Ref. 114 dB)

- The uncertainties are for a confidence probability of not less than 95 %.

Note

The values given in this Certificate only relate to the values measured at the time of the test and any uncertainties quoted will not include allowance for the equipment long term drift, variations with environment changes, vibration and shock during transportation, overloading, mis-handling, or the capability of any other laboratory to repeat the measurement. Sun Creation Engineering Limited shall not be liable for any loss or damage resulting from the use of the equipment.

The test equipment used for calibration are traceable to the Nation Standards as specified in this certificate. This certificate shall not be reproduced except in full, without the prior written approval of this laboratory.

本證書所載校正用之測試器材均可溯源至國際標準。 局部複印本證書需先獲本實驗所書面批准。

Sun Creation Engineering Limited – Calibration & Testing Laboratory c/o 4/F, Tsing Shan Wan Exchange Building, 1 Hing On Lane, Tuen Mun, New Territories, Hong Kong 輝創 工程有限公司 – 校正及檢測實驗所

c/o 香港新界屯門興安里一號青山灣機樓四樓

Tel/電話: 2927 2606 Fax/傳真: 2744 8986 E-mail/電郵: callab@suncreation.com

callab(a suncreation.com Website/網址: www.suncreation.com

Annex F

Event / Action Plans for Noise

Annex F Event and Action Plan for Noise

Event	Action								
	Environmental Team (ET)		dependent Environmental tecker (IEC)	A	uthorised Person (AP)	C	ontractor		
Action Level	 Notify IEC and Contractor; Carry out investigation; Report the results of investigation to the IEC, AP and Contractor; Discuss with the Contractor and formulate remedial measures; Increase monitoring frequency to check mitigation effectiveness. 	3.	Review the analysed results submitted by the ET; Review the proposed remedial measures by the Contractor and advise the AP accordingly; Supervise the implementation of remedial measures.	 2. 3. 4. 	Confirm receipt of notification of failure in writing; Notify Contractor; Require Contractor to proposed remedial measures for the analysed noise problem; Ensure remedial measures are properly implemented.	1.	Submit noise mitigation proposals to IEC; Implement noise mitigation proposals.		
Limit Level	 Identify source; Inform IEC and AP; Repeat measurements to confirm findings; Increase monitoring frequency; Carry out analysis of Contractor's working procedures to determine possible mitigation to be implemented; Inform IEC, AP and EPD the causes and actions taken for the exceedances; Assess effectiveness of Contractor's remedial actions and keep IEC, EPD and AP informed of the results; If exceedance stops, cease additional monitoring. 	2.	Discuss amongst AP, ET, and Contractor on the potential remedial actions; Review Contractors remedial actions whenever necessary to assure their effectiveness and advise the AP accordingly; Supervise the implementation of remedial measures.	 1. 2. 3. 4. 5. 	Confirm receipt of notification of failure in writing; Notify Contractor; Require Contractor to propose remedial measures for the analysed noise problem; Ensure remedial measures properly implemented; If exceedance continues, consider what portion of the work is responsible and instruct the Contractor to stop that portion of work until the exceedance is abated.	 1. 2. 3. 4. 5. 	Take immediate action to avoid further exceedance; Submit proposals for remedial actions to IEC within 3 working days of notification; Implement the agreed proposals; Resubmit proposals if problem still not under control; Stop the relevant portion of works as determined by the AP until the exceedance is abated.		

Annex G

Summary of Implementation Status

Annex G Implementation Schedule for Environmental Protection Measures

EIA Ref.	EM&A Ref.	Recommended Mitigation Measures	Location	When to Implement the Measure	Status
Culture	al Heritag	ge			
S3.9.1	S3.2.6	Subject to the outcome of the archaeological investigation, if archaeological deposits are identified to be impacted by the proposed development, appropriate mitigation measures will be recommended and agreed with AMO.	In accordance with the recommendations in the Archaeological Action Plan (AAP) issued on 21 Dec 11 and approved on 30 Dec 11 by AMO	During detailed design and construction	No field work in the reporting month.
S3.9.2	S3.3.1	Vibration Monitoring A baseline condition survey and baseline vibration impact will be conducted by a specialist for the approval of AMO and Buildings Department prior to commencement of the construction works to define the vibration control limits and recommend a vibration monitoring proposal for the concerned historic buildings and structures in and outside CPS for AMO's prior approval before commencement of the construction works.	Historic buildings and structures in CPS, the granite walls at Old Bailey Street and the proposed Grade 3 historic building (No. 20 Hollywood Road)	During detailed design and construction	√
S3.9.2	\$3.3.3	Compliance of the Approved Measures and Auditing Staff training by an experience building conservation expert or relevant competent person(s) in the environmental team of the project should be provided to the on-site staffs, contractors, sub-contractors and workers of the project before commencement—of works to ensure their full understanding of the approved protection schedule, restoration proposal and work methodologies—related to cultural heritage, and their respective responsibilities in the implementation of the environmental protection measures. Regular site audit for cultural heritage should be carried out in the construction phase by an experience building conservation expert in the environmental team ("the Heritage Checker") to investigate the site practice of the contractors and workers and their compliance of the approved work methodologies with respect of conservation works, mitigations for cultural heritage and any related works.—A detailed	Whole site	Prior to and during construction	

EIA Ref.	EM&A Ref.	Recommended Mitigation Measures	Location	When to Implement the Measure	Status
		proposal of the regular audit such as methodology (e.g. performance and monitoring indicators, control tools, frequency of the audit, etc.) and the conservation professionals to be engaged should be agreed with AMO prior to work commencement. The Heritage Checker shall also attend the regular site meetings with AMO and report the compliance and effectiveness of the mitigation measures for cultural heritage.			
S3.9.3	53.3.4	Archival Recording An archival recording should be conducted to provide a detailed reference for the update of the Conservation Management Plan and inventory of historical features of the monuments, the preparation of asbuilt drawings showing the condition of the historic buildings and structures after the completion of the construction works. These archival records will be a reference source for future maintenance of the character defining elements, conservation of the monuments, interpretation and conservation education of the Site. The archival recording shall include but not limit to the video and photographic recording on the detailed process of the repair trials for different kinds of historical features, conservation works of character defining elements and historic fabrics of the monuments, and a written records of any new changes to the detailed design made in the construction phase illustrate with photos and drawings. A full set of the archives records (including both hard and soft copies) should be submitted to the AMO for approval after the work completion for record purpose. Any new findings related to the conservation of built heritage in the Site identified during the detailed design stage and construction phases shall be properly recorded in details for notification to the AMO and update of the Conservation Management Plan.	Whole Site	During detailed design, construction and prior to operation	N/A – Archival recording will be conducted at later stage.
S3.7.3	-	General Construction Methods Prior to the commencement of the modification/refurbishment works at an existing building or structure (e.g. masonry walls near the Old Bailey Wing), a site survey will be carried out by the design team, and all building dimensions and levels of the building/structure shown will be	Whole site	During construction	

EIA Ref.	EM&A Ref.	Recommended Mitigation Measures	Location	When to Implement the Measure	Status
S3.7.1 & 3.7.2	-	checked and confirmed by the contractor. Non-percussive piling methods will be adopted for the construction of the foundation for the new buildings. Protective and precaution measures to the existing buildings and structure adjacent to the work area (including the proposed Grade 3 historic building (No. 20 Hollywood road) and the granite boundary walls between the Ablutions Block of the police station (building no. 08) and the General Office of the prison area (building no. 18) which is adjacent to the new construction of the Old Bailey Wing and for an old granite walls at Old Bailey Street within 15m from the new construction) shall be provided to avoid damage to the existing features and to safeguard the structural integrity during the course of construction. Small scale handheld pneumatic tools with minimal vibration impact to the existing buildings/ structures are selected so as to have a better logistic and handling at the existing buildings and structures, which usually have only narrow working areas. In cases of the local demolition of structural elements, demountable platforms will be erected to temporarily support the affected area and divert the loading from above to avoid instability and create excessive cracking and settlement of the building/structure. Implementation and update of the Conservation Management Plan (CMP). Any new findings related to the conservation of the built heritage in the site identified during the detailed design and construction stage shall be properly recorded in details for the notification to the AMO and update in the CMP. After the construction, a cartographic and photographic recording on the restored historic buildings, historic features and the site shall be conducted and the following records shall be included into the CMP as appendices for updating and record purpose: • one set of measured drawings and photographic records showing the as-built condition of historic buildings and structures; and • an updated inventory list of the historic features together with the	Whole site	During detailed design, construction, post-construction and operation	√- CMP was implemented during the reporting month. There were no updates for the CMP.

EIA Ref.	EM&A Ref.	Recommended Mitigation Measures	Location	When to Implement the Measure	Status
Landsca	pe & Visu	al		1	
S4.7.27	-	In-situ Tree Protection - Cordon Zone (CZ) Cordon off each tree along its drip line (below the crown) with a chain-link fencing of 2.5 m height with padlocked gate, allowing limited access to area only to authorized persons. The base of the perimeter fence will be sealed up to 30 cm height to ensure that no construction drainage water will enter. If grouting is to be conducted less than 5 m from the edge of the CZ, a waterproof membrane will be installed below the ground to a depth of 1.5 m on the outer edge of the CZ to prevent the subsurface lateral movement of contaminated construction	Whole site	During construction	√ - Part of the cordon zone of Tree-5 has been used as a temporary storage area of construction materials. The Contractor was recommended to perform proper measures to protect Tree-5.
		wastewater from intruding the soil inside the CZ.			
S4.7.2	-	<u>In-situ Tree Protection - Advanced & Phased Root Pruning</u> All edges of the CZ that will be affected by excavation will undergo root	Whole site	During construction	N/A – no root pruning has been conducted yet
		pruning by a trained arborist or horticulturist, in advance of the earth work. The entire affected length of the CZ, plus 3 m additional length at both ends, shall be designated as the root pruning segment (RPS). The require trench will be opened manually in the RPS, be 1.5 m deep and 1 m wide, and closed on the same day after pruning with a good soil mix. All roots with a diameter >20 mm encountered in the course of trench opening shall be cut flushed with the inner wall of the trench. If the RPS exceeds one-quarter of the CZ circumference, the root pruning should be conducted in two stages. Each phase will tackle half of the RPS length. After the first phase, the tree will be allowed to recuperate for not less than four months before the second phase root pruning is conducted. The RPS shall be protected by sheet piles along the outer edge. The rig that installs the piles and the associated operations shall not intrude into the CZ or injure the protected tree.			
S4.7.2	-	In-situ Tree Protection - Foliage cleansing system A sprinkler cleansing system will be installed either in the crown of the tree or at a suitable location on an adjacent building to provide the	Whole site	During construction	√

EIA Ref.	EM&A Ref.	Recommended Mitigation Measures	Location	When to Implement the Measure	Status
		means to wash the foliage of the accumulated dust when necessary, particularly in the dry season.			
S4.7.2	S4	In-situ Tree Protection - Monthly inspection Monthly inspection of affected trees by an experienced and appropriately trained arborist or horticulturist using Form 1 – Tree Group Inspection Form and Form 2 – Tree Risk Assessment Form developed by Development Bureau (http://www.trees.gov.hk/en/doc/TRAGuideline_July2010version_combine.pdf) or a form designed by a tree expert and approved by Tree Management Office. All irregularities that deviate from the recommended tree protection measures, or could impose deleterious impacts on the protected trees, must be reported to the authorized person or the tree expert within two days.	Whole site	During construction	✓
S4.7.2	-	<u>Light Control</u> Control of night-time lighting shall be implemented to minimise impact to adjacent VSRs.	Whole site	During construction and operation	√
S4.7.2	S4	A new planting site has been identified for compensatory tree planting in the Parade Ground. The planting is to compensate for felling of T10 and T10a. The existing tree site will be enlarged to become a wide tree strip to accommodate the compensatory trees. The entire strip of land that accommodates T1 to T4 should be revamped to improve the soil condition for future tree growth. The new tree strip should be 4 m wide and covered by porous unit pavers to permit the entry of rain and irrigation water and air exchange between the soil and the atmosphere. The unit pavers should be supported by small columns to create a vault-like structure so as to avoid compaction of the underlying soil due to pedestrian trampling. The unit pavers will be movable to provide access to the soil underneath so that fertilizers and conditioners could be added on a	At identified compensatory tree planting location at the Parade Ground	During detailed design and construction	N/A – Compensatory Tree Planting will be conducted at later stage.

EIA Ref.	EM&A Ref.	Recommended Mitigation Measures	Location	When to Implement the Measure	Status
		regular basis. The air conditioner unit currently located near the proposed planting site should also be removed. This new tree planting site should also be provided with proper irrigation.			
		Pursuant to the "Environment, Transport and Works Bureau Technical Circular (Works) No. 3/2006 Tree Preservation", the compensation ratio should preferably be 1:1 according to trunk girth. An aggregate DBH of the new trees would be 60cm, the rate of compensation is beyond the requirements			
		The replacement trees should be planted in accordance with the requirement of the landscape proposal approved by the Planning Department.			
S4.7.2	S4	Existing Granite Revetment Wall The inner stone face along the southern wall of the Site shall be	Inner Southern Wall	During detailed design and construction	$\sqrt{}$
		preserved to its original historical appearance.			
S4.7.2	-	New, Patterned, High Quality, Concrete Custom Pavers should replace most of the existing paving in the open spaces.	Whole site	During detailed design and construction	N/A – No custom paving was conducted during the reporting month.
	S4	In-situ Tree Protection - Quarterly inspection Quarterly Inspection of affected and newly planted trees by an experienced and appropriately trained arborist or horticulturist using Form 1 – Tree Group Inspection Form and Form 2 – Tree Risk Assessment Form developed by Development Bureau (http://www.trees.gov.hk/en/doc/TRAGuideline_July2010version_combine.pdf) or a form designed by a tree expert and approved by Tree Management Office for a period of 12 months after construction.	Whole site	During post construction and operation	N/A – The quarterly inspection will be conducted at later stage.
Noise					
S5.9	-	The following site practices should be followed during the construction of the Project:	Whole Site	During	V

EIA Ref.	EM&A Ref.	Recommended Mitigation Measures	Location	When to Implement the Measure	Status
		 Only well-maintained plant will be operated on-site and plant will be serviced regularly during the construction phase; Silencers or mufflers on construction equipment will be utilised and will be properly maintained during the construction phase; Mobile plant, if any, will be sited as far away from NSRs as possible; Machines and plant (such as trucks) that may be in intermittent use will be shut down between work periods or will be throttled down to a minimum; Plant known to emit noise strongly in one direction will, wherever possible, be orientated so that the noise is directed away from the nearby NSRs; and Material stockpiles and other structures will be effectively utilised, wherever practicable, in screening noise from on-site construction activities. 		construction	
S5.9	-	Noise insulating sheet would be adopted for certain PME (eg drill rig, excavator for demolition of existing structures, etc). The noise insulating sheet should be deployed such that there would be no opening or gaps on the joints.	Whole Site	During construction	V
S5.9	-	Use temporary noise barriers to mitigate the noise impact arising from the construction works, particularly for low-rise NSRs. Movable noise barriers of 3 m in height with skid footing should be used and located within a few metres of stationary plant and mobile plant such that the line of sight to the NSR is blocked by the barriers. The length of the barrier should be at least five times greater than its height. The noise barrier material should have a superficial surface density of at least 7 kg m ⁻² and have no openings or gaps.	Whole Site	During construction	V
S5.9	-	Use quiet PME as far as practicable to mitigate the construction noise impact.	Whole Site	During construction	√
S5.9	-	Scheduling of construction activities with identified grouping of PMEs.	Whole Site	During construction	√
S5.11	S5	Weekly noise monitoring will be undertaken at the representative NSRs N2 Ho Fook Building and N5 Chancery House. Monthly site audits will be conducted to ensure that the recommended mitigation measures	Whole Site	During construction	√

EIA Ref.	EM&A Ref.	Recommended Mitigation Measures	Location	When to Implement the Measure	Status
		are properly implemented during the construction stage.			
Air Qua	ality				
S6.8.1	-	Dust control measures stipulated in the <i>Air Pollution Control</i> (<i>Construction Dust</i>) <i>Regulation</i> will be implemented during the construction phase to control the potential fugitive dust emissions.	Whole Site	During construction	V
S6.8.1	-	In particular: Temporary stockpiles of dusty materials will be either covered entirely by impervious sheets; placed in an area sheltered on the top and three sides; or sprayed with water to maintain the entire surface wet at all the time.	Whole Site	During construction	√
S6.8.1	-	Impervious sheet will be provided for skip hoist for material transport.	Whole Site	During construction	V
S6.8.1	-	Vehicle washing facilities will be provided at the designated vehicle exit points.	Whole Site	During construction	√
S6.8.1	-	Every vehicle will be washed to remove any dusty materials from its chassis and wheels immediately before leaving the worksite.	Whole Site	During construction	√
S6.8.1	-	Road sections between vehicle-wash areas and vehicular entrances will be paved.	Whole Site	During construction	V
S6.8.1	-	The load carried by the trucks will be covered entirely to ensure no dust emission from the vehicles.	Whole Site	During construction	V
S6.8.1	-	Hoarding of not less than 2.4m high from ground level will be provided along the Project Site boundary adjoining a road where the new buildings (Old Bailey Wing and Arbuthnot Wing) will be constructed.	Whole Site	During construction	V
S6.8.1	-	Stockpiles of more than 20 bags of cement, dry pulverised fuel ash and dusty construction materials will be covered entirely by impervious sheeting sheltered on top and 3-sides.	Whole Site	During construction	V
S6.8.1	-	An effective dust screen will be provided to enclose scaffolding, if required, from the ground floor level of building for construction of superstructure of the new buildings.	Whole Site	During construction	V

EIA Ref.	EM&A Ref.	Recommended Mitigation Measures	Location	When to Implement the Measure	Status
S6.8.1	-	Impervious dust screen or sheeting will be implemented for demolition of structures and renovation of outer surfaces of structures that abuts or fronts open area accessible to the public to no less than 1m higher than the highest level of the structure being demolished.	Whole Site	During construction	V
S6.8.1	-	The area at which demolition work takes place will be sprayed with water or dust suppression chemical immediately prior to, during and immediately after the demolition activity.	Area for Demolition Work	During construction	V
S6.8.1	-	ULSD will be used for all construction plant on-site.	Whole Site	During construction	V
S6.8.1	-	The engine of the construction equipment or trucks during idling will be switched off.	Whole Site	During construction	V
S6.8.1	-	Site practices such as regular maintenance and checking of construction equipment deployed on-site will be conducted to avoid any black smoke emissions and to minimise gaseous emissions.	Whole Site	During construction	N/A – Not observed.
S6.10	S3.2	Monthly environmental site audits to ensure that appropriate dust control measures are properly implemented and good construction site practices are adopted throughout the construction period.	Whole Site	During construction	V
Water (Quality	<u>I</u>		I.	
S7.6	-	Channels, earth bunds or sand bag barriers will be provided on site to direct stormwater to silt removal facilities. The design of silt removal facilities will make reference to the guidelines in <i>Appendix A1</i> of <i>ProPECC PN 1/94</i> . All drainage facilities and erosion and sediment control structures will be inspected on a regular basis and maintained to confirm proper and efficient operation at all times and particularly during rainstorms. Deposited silt and grit will be removed regularly.	Whole Site	During construction	V
S7.6	-	All drainage facilities and erosion and sediment control structures will be regularly inspected and maintained to ensure proper and efficient operation at all times and particularly following rainstorms. Deposited silt and grit will be removed regularly and disposed of.	Whole Site	During construction	N/A – Not observed.

EIA Ref.	EM&A Ref.	Recommended Mitigation Measures	Location	When to Implement the Measure	Status
S7.6	-	Measures will be taken to reduce the ingress of stormwater into excavation areas. If the excavation of the concrete foundation is to be carried out in wet season, they will be dug and backfilled in short sections wherever practicable. Water pumped out from trenches or foundation excavations will be discharged into stormwater drains via silt removal facilities.	Whole Site	During construction	N/A – Not observed.
S7.6	-	Open stockpiles of excavated and demolition materials will be covered with tarpaulin or similar fabric during rainstorms. Measures will be taken to prevent the washing away of residues, chemicals or debris into any drainage system.	Whole Site	During construction	V
S7.6	-	Manholes (including newly constructed ones) will always be adequately covered and temporarily sealed so as to prevent silt, construction materials or debris being washed into the drainage system.	Whole Site	During construction	N/A – Not observed.
S7.6	-	Precautions will be taken when a rainstorm is imminent or forecasted, and actions to be taken during or after rainstorms are summarised in Appendix A2 of <i>ProPECC PN 1/94</i> . Particular attention will be paid to the control of silty surface runoff during storm events.	Whole Site	During construction	N/A – Not observed.
S7.6	-	All temporary and permanent drainage pipes and culverts provided to facilitate runoff discharge will be adequately designed for the controlled release of stormwater flows. All sediment traps will be regularly cleaned and maintained. The temporary diverted drainage will be reinstated to the original condition when the construction work has finished or the temporary diversion is no longer required.	Whole Site	During construction	N/A – Not observed.
S7.6	-	Vehicle and plant servicing areas, vehicle washing bays and lubrication bays will, as far as possible, be located within roofed areas. The drainage in these covered areas will be connected to foul sewers via a petrol interceptor.	Whole Site	During construction	N/A – Not observed.
S7.6	-	Oil leakage or spillage will be contained and cleaned up immediately. Waste oil will be collected and stored for recycling or disposal.	Whole Site	During construction	N/A – Not observed.
S7.6	-	Waste streams classifiable as chemical wastes will be properly stored, collected and treated.	Whole Site	During construction	V
S7.6	-	All fuel tanks and chemical storage areas will be provided with locks and be sited on paved areas.	Whole Site	During construction	V

EIA Ref.	EM&A Ref.	Recommended Mitigation Measures	Location	When to Implement the Measure	Status
S7.6	-	The storage areas will be surrounded by bunds with a capacity equal to 110% of the storage capacity of the largest tank to prevent spilled oil, fuel and chemicals from reaching the receiving waters.	Whole Site	During construction	V
S7.6	-	The Contractors will prepare guidelines and procedures for immediate clean-up actions following any spillages of oil, fuel or chemicals.	Whole Site	During construction	√
S7.6	-	Surface runoff from bunded areas will pass through oil/grease traps prior to discharge to the stormwater system	Whole Site	During construction	N/A – Not observed.
S7.6	-	The stormwater discharge from the site will be monitored as part of the routine monitoring under the WPCO licence, if applicable.	Whole Site	During construction	N/A – Not observed.
S7.6	-	The existing toilet facilities of the CPS will be available to the construction workforce. The sewage will be discharged to the public sewer.	Whole Site	During construction	V
S7.8	S5.2	Monthly site audits of the works areas will be carried out during the construction phase to monitor the environmental performance of the Project and to enable prompt actions to rectify any malpractice which may give rise to water pollution problem.	Whole Site	During construction	√
	Manageme	nt			
S8.5	S6.3.1 & Table 6.1	General The Contractor shall apply for and obtain all the necessary waste disposal permits or licences are obtained prior to the commencement of the construction works.	Whole Site	During construction	$\sqrt{}$
S8.5	-	Management of Waste Disposal The construction contractor will open a billing account with the EPD. Every construction waste or public fill load to be transferred to the Government waste disposal facilities such as public fill reception facilities, sorting facilities, landfills will require a valid "chit" which contains the information of the account holder to facilitate waste transaction recording and billing to the waste producer.	Whole Site	During construction	√
S8.5	S6.2	A trip-ticket system will also be established to monitor the disposal of construction waste at landfill and to control fly-tipping. The trip-ticket	Whole Site	During construction	1

EIA Ref.	EM&A Ref.	Recommended Mitigation Measures	Location	When to Implement the Measure	Status
		system will be included as one of the contractual requirements and implemented by the contractor.			
S8.5	S6 & Table 6.1	A recording system for the amount of wastes generated/recycled and disposed of will be established during the construction phase.	Whole Site	During construction	$\sqrt{}$
S8.5	S6.3	Reduction of Construction Waste Generation C&D material will be segregated on-site into public fill and construction waste and stored in different containers or skips to facilitate reuse of the public fill and proper disposal of the construction waste. Specific areas of the work site will be designated for such segregation and storage if immediate use is not practicable.	Whole Site	During construction	\checkmark
S8.5	S6	<u>Chemical Waste</u> The contractor will register as a chemical waste producer with the EPD.	Whole Site	During construction and operation	V
S8.5	S6	 Containers used for storage of chemical waste shall: Be suitable for the substance they are holding, resistant to corrosion, maintained in a good condition, and securely closed; Have a capacity of less than 450 L unless the specifications have been approved by the EPD; and Display a label in English and Chinese in accordance with instructions prescribed in <i>Schedule 2</i> of the <i>Regulations</i>. 	Whole Site	During construction and operation	√
S8.5	S6	 Storage areas for chemical waste shall: Be clearly labelled and used solely for the storage of chemical waste; Be enclosed on at least 3 sides; Have an impermeable floor and bunding, of capacity to accommodate 110% of the volume of the largest container or 20% by volume of the chemical waste stored in that area, whichever is the greatest; Have adequate ventilation; Be covered to prevent rainfall entering (water collected within the bund must be tested and disposed of as chemical waste, if necessary); and 	Whole Site	During construction and operation	

EIA Ref.	EM&A Ref.	Recommended Mitigation Measures	Location	When to Implement the Measure	Status
		Be arranged so that incompatible materials are appropriately separated.			
S8.5	S6	A licensed contractor shall be employed to collect chemical waste for delivery to a licensed treatment facility.	Chemical Waste Treatment Centre at Tsing Yi	During construction and operation	√
S8.5	S6 & Table 6.1	General Refuse General refuse will be stored in enclosed bins separately from construction and chemical wastes. The general refuse will be delivered to the transfer station, separately from construction and chemical wastes, on a daily basis to reduce odour, pest and litter impacts.	Whole site	During construction	V
S8.5	S6	Recycling bins will be provided at strategic locations to facilitate recovery of aluminium can and waste paper from the Site. Materials recovered will be sold for recycling.	Whole site	During construction and operation	√
S8.5	S6	Staff Training At the commencement of the construction works, training will be provided to workers on the concepts of site cleanliness and on appropriate waste management procedures, including waste reduction, reuse and recycling.	Whole site	Commencement of construction	√
S8.7	S6.1 & 6.3	Monthly audits of the waste management practices will be carried out during the construction phases to determine if wastes are being managed in accordance with the recommended good site practices. The audits will examine all aspects of waste management including waste generation, storage, recycling, transport and disposal.	Whole site	During construction	V

Remark:

- √ Compliance of Mitigation Measures
- Compliance of Mitigation but need improvement
- x Non-compliance of Mitigation Measures
- ▲ Non-compliance of Mitigation Measures but rectified by Gammon Construction Ltd
- Δ Deficiency of Mitigation Measures but rectified by Gammon Construction Ltd
- N/A Not Applicable in Reporting Period

Annex H

Noise Monitoring Results

Annex H Noise Monitoring Results

Daytime Noise Monitoring Results

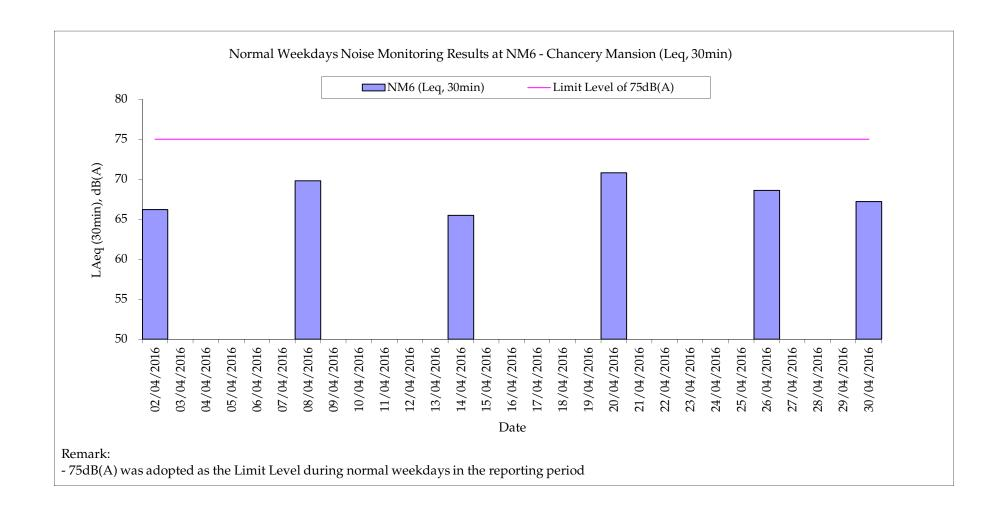
NM6 Chancery Mansion

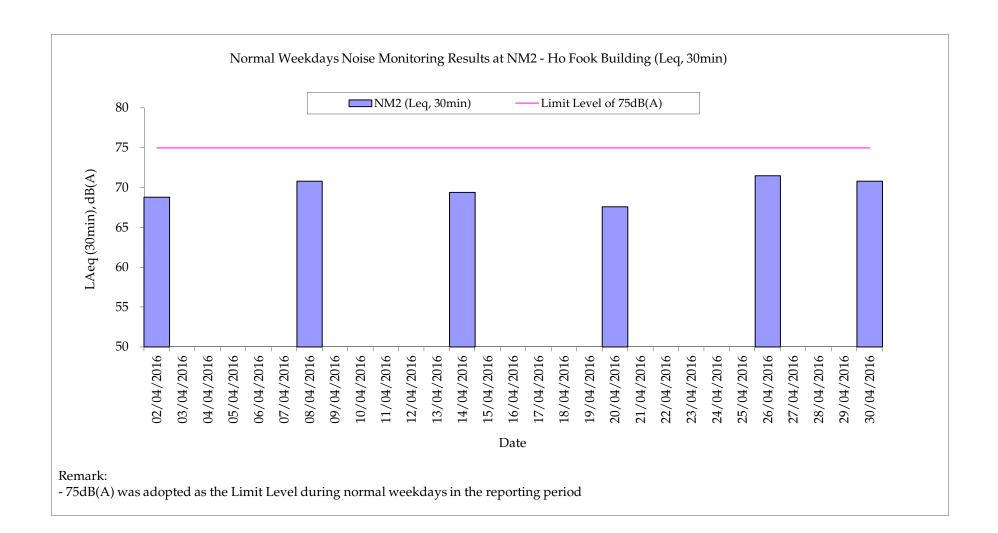
Date	Start Time	End Time	Weather	Noise	level (dB(A)), 30 min	Major Construction Noise Source(s) Observed	Other Noise Source(s)	Remarks	Wind Speed (m/s)	Noise Meter Model / ID	Calibrator Model / ID
				Leq	L10	L90		Observed		(,		
02-Apr-16	10:04	10:34	Cloudy	66.2	67.6	63.3	Interior fitting (within the project site)	Traffic Noise	-	0.3	CEL-633A (S/N 3521757)	CEL-120 (S/N 3421612)
08-Apr-16	9:01	9:31	Fine	69.8	72.4	65.0	Interior fitting (within the project site)	Traffic Noise	-	0.3	CEL-633A (S/N 3521757)	CEL-120 (S/N 3421612)
14-Apr-16	10:55	11:25	Cloudy	65.5	66.8	62.9	Interior fitting (within the project site)	Traffic Noise	-	0.2	CEL-633A (S/N 3521757)	CEL-120 (S/N 3421612)
20-Apr-16	10:52	11:22	Cloudy	70.8	73.7	67.2	Interior fitting (within the project site)	Traffic Noise	-	0.3	CEL-633A (S/N 3521757)	CEL-120 (S/N 3421612)
26-Apr-16	8:36	9:06	Cloudy	68.6	71.1	65.0	Interior fitting (within the project site)	Traffic Noise	-	0.2	CEL-633A (S/N 3521757)	CEL-120 (S/N 3421612)
30-Apr-16	8:55	9:25	Fine	67.2	69.0	63.4	Interior fitting (within the project site)	Traffic Noise	-	0.5	CEL-633A (S/N 3521757)	CEL-120 (S/N 3421612)
			Min.	65.5								
			Max.	70.8								

NM2 Ho Fook Building

				Noise	level (dB(A)), 30 min	Major Construction Noise	Other Noise		Wind Speed	Noise Meter	Calibrator		
Date	Start Time	End Time	Weather	Leq L10 L90 Source(s) Observed Source(s)		Source(s) Observed	Remarks	(m/s)	Model / ID	Model / ID				
02-Apr-16	10:42	11:12	Cloudy	68.8	71.0	65.6	Interior fitting (within the project site)	Traffic noise	-	0.3	CEL-633A (S/N 3521757)	CEL-120 (S/N 3421612)		
08-Apr-16	10:19	10:49	Fine	70.8	72.7	66.3	Interior fitting (within the project site)	Traffic Noise	-	0.3	CEL-633A (S/N 3521757)	CEL-120 (S/N 3421612)		
14-Apr-16	10:15	10:45	Cloudy	69.4	71,9	64.7	Interior fitting (within the project site)	Traffic Noise	-	0.2	CEL-633A (S/N 3521757)	CEL-120 (S/N 3421612)		
20-Apr-16	11:34	12:04	Cloudy	67.6	70.2	64.9	Interior fitting (within the project site)	Traffic Noise	-	0.3	CEL-633A (S/N 3521757)	CEL-120 (S/N 3421612)		
26-Apr-16	9:14	9:44	Cloudy	71.5	74.0	67.7	Interior fitting (within the project site)	Traffic Noise	-	0.3	CEL-633A (S/N 3521757)	CEL-120 (S/N 3421612)		
30-Apr-16	9:37	10:07	Fine	70.8	73.6	66.6	Interior fitting (within the project site)	Traffic Noise	-	0.5	CEL-633A (S/N 3521757)	CEL-120 (S/N 3421612)		
			Min.	67.6			,							

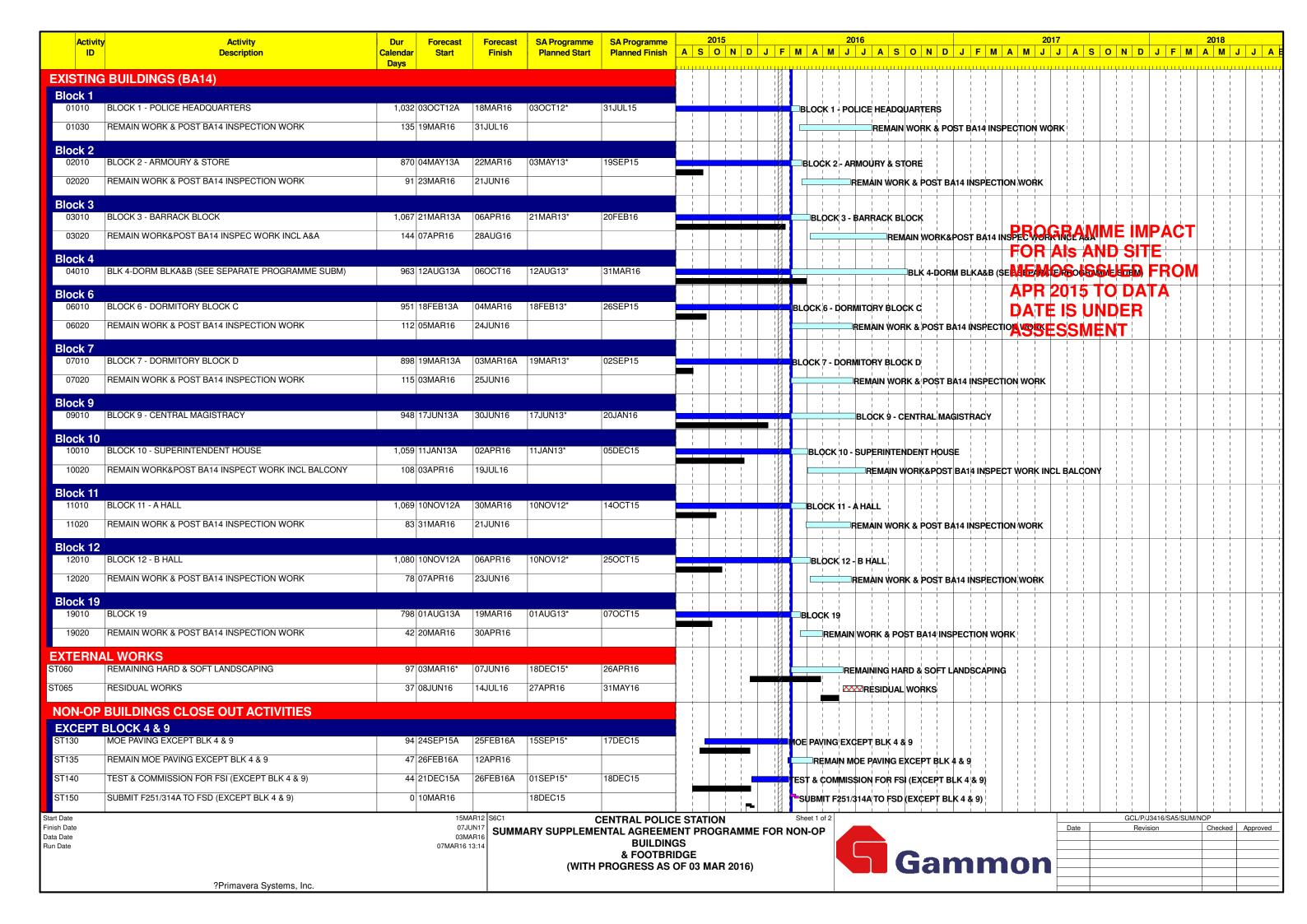
Min. 67.6 Max. 71.5





Annex I

Construction Programme for the Project



Activ	ity Activity	Dur Forecast	Forecast	SA Programme	SA Programme	ne 2015				2016						2017											2	2018			
ID		Calendar Start Days	Finish	Planned Start	Planned Finish	A S	A S O I		N D J F		M A	L M M		J A S		0	N D	J	F M	Α	M J	N J J	A S	<u> 0</u>	N D) J F	F	МА	M	J	
T205	SUBMIT FORM BA14 (EXCEPT BLK 4 & 9)	0 12APR16		20JAN16		 	1			-		SUBMI	T FO	RM BA	14 (E	XCEI	PT BLK	4 & 9) ¦						 			11111			
BLOCK	9						1		'			1 1		1	!		!	1	- 1								1 1				
T370	MOE PAVING BLK 9	45 29MAR16	12MAY16									МО	E PAV	ING B	LK 9	i			ļ												
T380	TEST & COMMISSION FOR FSI (BLK 9)	45 29MAR16	12MAY16									TES	ST & C	ОММ	SSIO	N FO	R FSI	(BLK 9)		 		 				1 1 1 1 1 1				
T390	SUBMIT F251/314A TO FSD (BLK 9)	0 13MAY16					1	 				- su	ВМІТ	F251/	314A	то	SD (BI	K 9)	 		 		 		[
ST410	SUBMIT FORM BA14 (BLK 9)	0 15JUN16											- SUI	виіт г	ORM	I BA	4 (BLK	9)	1												
BLOCK							1								1	1	1														
T265	MOE PAVING BLK 4 TENTATIVE	45 04JUL16	17AUG16	30JAN16	14MAR16] ;						ii		N	IOE P	PAVIN	G BLK	4 TEN	TATIV	E											
T270	TEST & COMMISSION FOR FSI (BLK 4) TENTATIVE	21 28JUL16	17AUG16	23FEB16	14MAR16		I I	 						⊨ T	EST 8	& CO	MMISS	ION F	OR FS	I (BLŁ	(4) TEN	ITATI\	/E								
T280	SUBMIT F251/314A TO FSD (BLK 4) TENTATIVE	0 18AUG16		15MAR16				 			- -			<mark> </mark> :	\$UBN	ЛІТ 🛱	251 /314	A TO	FSD (E	BLK 4) TENTA	ATIVE	 								
ST300	SUBMIT FORM BA14 (BLK 4) TENTATIVE	0 20SEP16		16APR16							' ₌			 	 s	SUB	IT FOF	RM BA	14 (BL	K 4) 1	ENTAT	IVE	 		1 1 1 1 1 1		1 1 1 1 1 1				
T360	PRACTICAL COMPLETION (BLK 4)	0	06OCT16				1	 						 		PR	ACTICA	AL CO	/IPLET	ION (BLK 4)		 				1 1 1 1 1 1				
NSPEC	TION & HANDOVER						İ								1	1	1								1 1		1 1				
T320	HANDOVER INSEPCTIONS, RECTIFICATION & HANDOVER	77 27MAR16	11JUN16	03FEB16	26APR16								HANI	DOVE	RINS	EPC	ΠONS,	RECT	IFICAT	ON 8	A HAND	OVEF	(EXCE	РТ В	LOCK	4 & 9)					
T323	ISSUE FR & FL WATER CERTIFICATE	0	15JUN16			1						- ;	O ISS	UE FF	& FL	L WAT	ER CE	RTIFIC	CATE												
T326	BA14 ACKNOWLEDGEMENT	0	15JUN16				1					1 1	♦ ВА	14 ACI	KNOV	VLED	GEME	NT	i I												
T330	PACTICAL COMPLETION FOR NON-OP BLDGS	0	15JUN16		26APR16	1 :						<u> </u>	♦ PA(CTICA	L CO	MPLE	TION	FOR N	ON-OF	BLD	GS(EX	CEPT	BLOC	K 4 &	9)						
T335	HANDOVER INSPECTION, RECTIFICATION/HANDOVER (B9)	43 30JUN16*	11AUG16			1						Y :		— н/	NDO	VER	IN\$PE	СТІОЙ	, REC	TIFIC	ATION/I	HAND	OVER ((B9)(E	LOCK	9)					
OOTBE	RIDGE		,				!					1 1		1	1	1	 	1	1						1 1		1 1				
340	UTILITIES DIVERS'N/PILING/DECK STRUCT/FINISHES	791 26FEB15A	07JUN17	26FEB15*	26APR17									<u> </u>							U	TILITI	ES DIV	ERS'I	V/PILIN	IG/DE	ж этг	RUCT/F	INISHI	ES	
350	PRACTICAL COMPLETION FOR FOOTBRIDGE	0	07JUN17		26APR17	-	PRAC	CTICA	AL COM	IPLET	ION F	OR FOO	TBRI	DGE(I	ootb	ridge	progr	amme	to be	revie	ved)🔷								1 1 1 1 1 1 1 1 1 1		

Start Date Finish Date Data Date Run Date

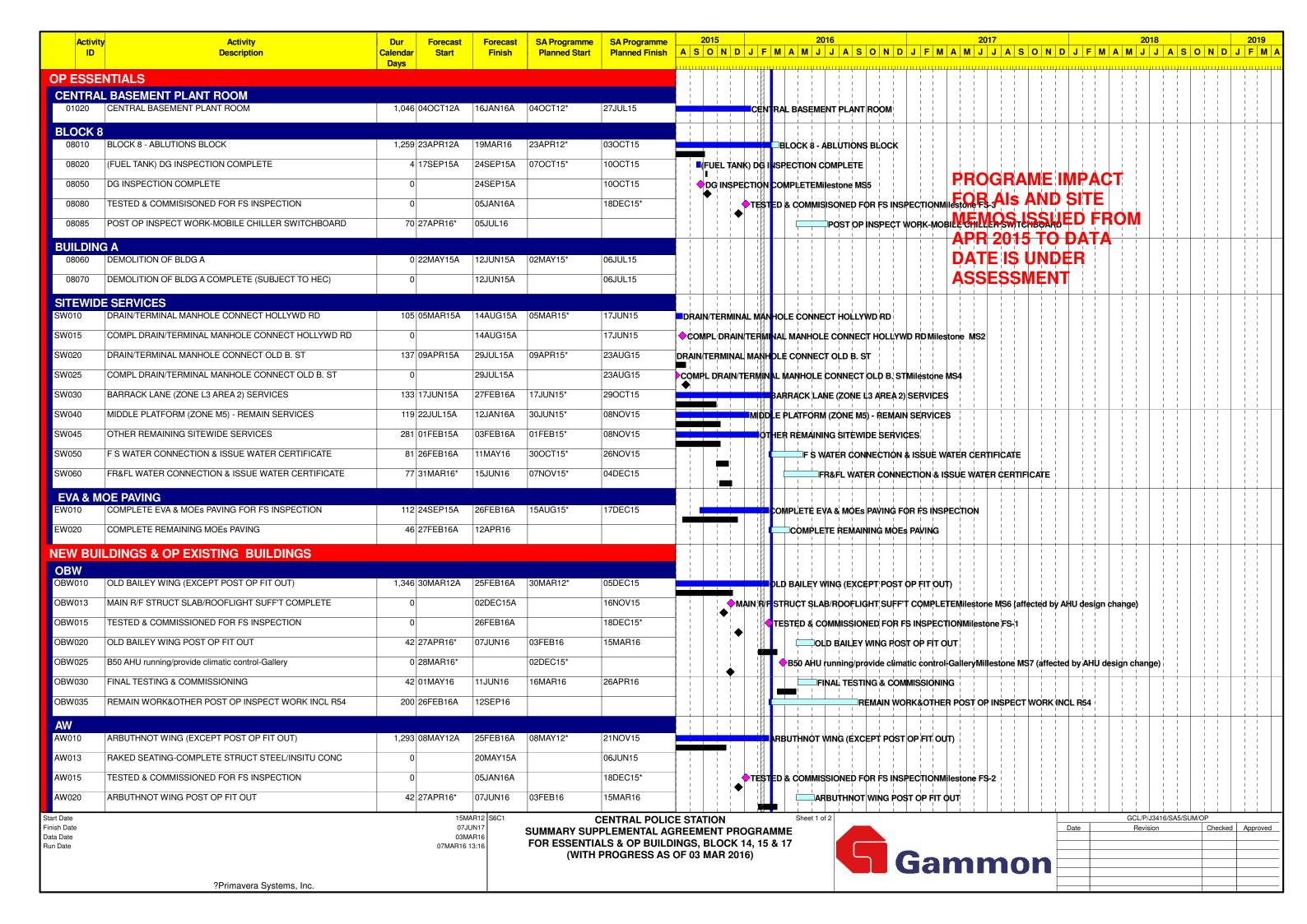
?Primavera Systems, Inc.

15MAR12 S6C1 07JUN17 03MAR16 07MAR16 13:14

Sect CENTRAL POLICE STATION
Sheet 2 of 2
SUMMARY SUPPLEMENTAL AGREEMENT PROGRAMME FOR NON-OP
BUILDINGS
& FOOTBRIDGE
(WITH PROGRESS AS OF 03 MAR 2016)



GCL/P/J3416/SA5/SUM/NOP												
Date	Revision	Checked	Approved									



Activi ID	Activity Description	Dur Forecast Calendar Start Days	Forecast Finish	SA Programme Planned Start	SA Programme Planned Finish	2015
AW030	FINAL TESTING & COMMISSIONING	42 01MAY16	11JUN16	16MAR16	26APR16	FINAL TESTING & COMMISSIONING
AW035	REMAIN WORK&OTHER POST OP INSPECT WORK	173 26FEB16A	16AUG16			REMAIN WORK&OTHER POST OF INSPECT WORK
BLOCK '	13					
13010	BLOCK 13 - C HALL	1,043 18JAN13A	15APR16	18JAN13*	26NOV15	BLOCK 13-C HALL
13020	BLOCK 13-TESTED & COMMISISONED FOR FS INSPECT'N	0	05JAN16A		18DEC15*	BLOCK 13-TESTED & COMMISISONED FOR FS INSPECT NMilestone FS-4
13030	REMAIN WORK & POST OP INSPECTION WORK	69 16APR16	23JUN16			REMAIN WORK & POST OP INSPECTION WORK
LOCK						
14010	BLOCK 14 EAST WING D HALL	1,135 22OCT12A	14APR16	22OCT12*	30NOV15	BLOCK 14 EAST WING D HALL 147525-025
14020	BLOCK 14 WEST WING D HALL	1,067 08JAN13A	07APR16	08JAN13*	10DEC15	BLOCK 14 WEST WING D HALL
14030	BLOCK 14-TESTED & COMMISISONED FOR FS INSPECT'N	0	02MAR16*		18DEC15*	BLOCK 14-TESTED & COMMISISONED FOR FS INSPECT NMilestone FS-5
14040	REMAIN WORK & POST BA14 INSPECTION WORK	72 15APR16	25JUN16			REMAIN WORK & POST BA14 INSPECTION WORK
LOCK	15					
15010	BLOCK 15 - E HALL	876 10JUN13A	08MAR16	10JUN13*	02NOV15	BLOCK 15 - E HALL
15020	BLOCK 15-TESTED & COMMISSIONED FOR FS INSPECT'N	0	02MAR16*		18DEC15*	BLOCK 15-TESTED & COMMISSIONED FOR FS INSPECT NMilestone FS-6
15030	REMAIN WORK & POST BA14 INSPECTION WORK	77 09MAR16	24MAY16			REMAIN WORK & POST BA14 INSPECTION WORK
LOCK						
17010	BLOCK 17 - F HALL	1,241 02MAY12A	18MAR16	02MAY12*	24SEP15	BLOCK 17 - F HALL
17020	BLOCK 17-TESTED & COMMISSIONED FOR FS INSPECT'N	0	02MAR16*		18DEC15*	BLOCK 17-TESTED & COMMISSIONED FOR FS INSPECT NMilestone FS-7
17030	REMAIN WORK & POST BA14 INSPECTION WORK	67 19MAR16	24MAY16			REMAIN WORK & POST BA14 INSPECTION WORK
	AL WORKS					
060	REMAINING HARD & SOFT LANDSCAPING	97 03MAR16*	07JUN16	18DEC15*	26APR16	REMAINING HARD & SOFT LANDSCAPING
)65	RESIDUAL WORKS	37 08JUN16	14JUL16	27APR16	31MAY16	RESIDUAL WORKS
	DINGS CLOSE OUT ACTIVITIES	44 04 05 04 54	00550404	0105015†	1005015	
)50	TESTING&COMMISSIONING FOR FS INSPECT (OP BLDGS)	44 21DEC15A	26FEB16A		18DEC15	TESTING&COMMISSIONING FOR F\$ INSPECT (OP BLDGS)
055	SUBMIT FORM 501 (OP BLDGS)	0 26FEB16A		18DEC15		SUBMIT FORM 501 (OP BLDGS)Milestone FS-1 to 7
75	SUBMIT FORM BA13 TO BD	0 12APR16		20JAN16		SUBMIT FORM BA13 TO BD
)90	HANDOVER INSPECTIONS, RECTIFICATION & HANODVER	77 27MAR16*	11JUN16	03FEB16	26APR16	HANDOVER INSPECTIONS, RECTIFICATION & HANODVER
093	ISSUE FR & FL WATER CETIFICATE	0	15JUN16*			SSUE FR & FL WATER CETIFICATE
096	ISSUE OP	0	15JUN16			♦ISSÜE ÓP
100	PRACTICAL COMPLETION	0	15JUN16		26APR16	PRACT(CAL COMPLETION(EXCEPT BLOCK 4 & 9)

Start Date Finish Date Data Date Run Date

?Primavera Systems, Inc.

15MAR12 S6C1 07JUN17 03MAR16 07MAR16 13:16

CENTRAL POLICE STATION

Sheet 2 of 2

SUMMARY SUPPLEMENTAL AGREEMENT PROGRAMME

FOR ESSENTIALS & OP BUILDINGS, BLOCK 14, 15 & 17

(WITH PROGRESS AS OF 03 MAR 2016)



		GCL/P/J3416/SA5/SUM/OP						
	Date	Revision	Checked	Approved				
П								
ч								

Annex J

Tree Inspection Reports



Yan Wing (Hong Kong) Environment Management Limited

香港 新界 沙頭角 新樓街 15 號 二樓

No. 15, San Lau Street, 1/F., Sha Tau Kok, N.T., Hong Kong

Tel: 9776 1987, 2486 2317 Fax: 2482 4667 E-mail: yanwinghk@netvigator.com

Our Ref.: YW/TP/GAMMON/2016/4/6

2nd May 2016

Gammon Construction Limited 28/F Devon House, TaiKoo Place 979 King's Road Hong Kong Tel. 2516 8823

Fax.2516 6260

Attn: Mr. Cliff C.H. LEUNG, Ms. Oley C.T. WONG,

Dear Madam/Sir,

Summary of Monthly Inspection Report for the Six Existing Trees at Central Police Station Compound for April 2016 (Contract Ref. : J3416/400.4/D00025)

Tree No.	Botanical Name	Date of Inspection	Overall Health Condition Good/Fair/Poor	Remarks
Tree-5	Mangifera indica 芒果	6 th April 2016	Fair	Signs of Pest have apparently increased.
Tree-6	Aleurites moluccana 石栗	6 th April 2016	Fair	Signs of Pest are found on the tree.
Tree-7	Aleurites moluccana 石栗	6 th April 2016	Fair	Signs of Pest are found on the tree.
Tree-8	Plumeria rubra 紅雞蛋花	6 th April 2016	Fair	1. No further action is required.
Tree-9	Araucaria cunninghamia 花旗杉	6 th April 2016	Fair	No further action is required.
Tree-11	Dracaena marginata 馬尾鐵	6 th April 2016	Fair	No further action is required



Yan Wing (Hong Kong) Environment Management Limited

香港 新界 沙頭角 新樓街 15號 二樓

No. 15, San Lau Street, 1/F., Sha Tau Kok, N.T., Hong Kong

Tel: 9776 1987, 2486 2317 Fax: 2482 4667 E-mail: yanwinghk@netvigator.com

Tree Inspection Reports and Tree Group Inspection Form (Form 1) are attached for your reference and record, please.

I should be much grateful if you could endorse the attached Invoice (No.1108) and fax it to my Office at 2482 4667. Thank you.

Yours faithfully

For and on behalf of Yan Wing (HK) Environment Management Ltd.

(WONG Pak Hay) Contract Manager

FORM 1: TREE GROUP INSPECTION FORM 表格 1: 樹群檢查表格

General Information 基本資料

Company 公司:	Gamm	on Construction Ltd	Name of Tree Inspection officer 巡查人員姓名: LAU Man Chung
File Ref. 檔案編號: YW/TP/GAMMON/2016/4/7			Name of Endorsement Officer 覆核人員姓名: WONG Pak Hay
Date of Inspection	巡查日期:	April 6, 2016	
Project/Contract N	lo.合約/工程	編號: J3416/400.4/D0002	5
Location Inform	ation 位置資	料	
Location 地點: Central Police Station Compound.		e Station Compound.	Nearby Utility Post No. 就近公用設施編號:
Location Types 地點類	別:	☐ Roadside 路旁	☐ Community Hall / Centre 社區會堂 / 中心
Address :		X Open space 空地	☐ Roadside Planter 路旁花圃
(multiple answers allow	ved)	Exhibition Centre 展覽中心	☑ Rain shelter / pavilion 避雨亭 / 涼亭
可選多於一項 View Poi		☐ View Point 觀景台	☐ Sitting out area 休憩處
☐ Walking / nature trail 行山徑		☐ Walking / nature trail 行山往	塑/自然徑
Others (please specify)其他 (i		☐ Others (please specify)其他	(請說明):

General Tree Information 基本樹木資料 * Delete as appropriate 請把不合適的刪除 Main tree species in the group Approx. number Range of tree Overall health Overall Other remarks (Any special tree or minority tree species of height (m) condition condition, e.g. dying/dead, of trees in the structural significant size relevant species or 該樹種高度範圍 整體健康狀況 condition pest/disease problem and structural 在群組內的主要樹種或樹幹 defects; and soil condition as a % of tree 整體結構狀況 (good, fair, 胸徑或高度或樹冠範圍較大 (good, fair, 其他評語 group poor poor好,良, (樹木狀况例如:凋謝/枯樹/病蟲害 的樹種 該樹種在群組內 好,良,差) 的百份比/數目* 或結構問題; 及泥土狀况) (Note 2) 差) Signs of Pest have apparently Mangifera indica 芒果 17%, 1 No. 16M **FAIR** FAIR increased.. Aleurites moluccana 32% 2 Nos. 10-13M **FAIR FAIR** Signs of Pest appear on the two trees.. Plumeria rubra 17% **FAIR FAIR** 1 No. 7MNo further action is required.. 紅雞蛋花 Araucaria **FAIR FAIR** 17% 1 No. 13M No further action is required... cunninghamia 花旗杉 Dracaena 17% 1 No. 8M **FAIR FAIR** No further action is required.. marginata 馬尾鐵

Target 目標

Target 目標	
TARGET (people or property potentially affected by tree/branch failure) 目標 (因樹木倒塌或枝條斷裂而受影響的人或財產)	
Does target exist? 目標是否存在? x Yes 是 No 否	
Can target be moved?能否移除目標? Yes 是 x No 否	
Can the use of site be restricted? 可否限制場地的使用? x Yes 是 No 否	
Frequency of use of location 使用該地點的頻密程度:	
□ Occasional use 偶爾使用 □ Intermittent use 間歇使用 x Frequent use 經常使用 □ Constant use 恆常使用	

Identification of Trees for Remedial Action or Detailed Tree Risk Assessment

識別下述樹木,以便採取風險緩減措施或進行詳細樹木風險評估

	ing under the following criteria 从下任何一項或多於一項類別	Number of trees 樹木數量	Remedial action or detailed tree risk assessment 綴滅措施或進行詳細樹木風險評估
(1)	Trees on complaint list with structural or health problems 投訴個案中,結構或健康問題的樹木 (Note 1)	NII	
(2)	Mature trees belonging to species with brittle wood structure and having unsatisfactory health or structural conditions with failure potential 屬木質脆弱品種並已達成熟期及有倒塌風險的樹木 (Note 1)	NII	
(3)	Tree with major defects or health problems 有明顯缺陷或健康問題的樹木 (Note 1)	NII	
(4)	Trees growing in very stressful site conditions with failure potential 生長於非常擠壓環境而有倒塌風險的樹木 (Note 1)	NII	

Signature of Tree Inspection Officer: Signature of Endorsement Officer:

Name of Contractor

Date:

Yan Wing (HK) Environment Management Ltd.

30-4-2016



Note 1: If remedial action (such as pruning) undertaken cannot mitigate the potential risk of tree or branch failure, detailed tree risk assessment (using Form 2) should be carried out.

備註 1: 若風險緩減措施(如枝幹修剪)仍未能解決倒塌或枝條斷裂的潛在風險,應爲該樹進行詳細的樹木風險評估(表格 2)。 Note 2: Please read in conjunction with TMO's Guidelines on Tree Risk Assessment and Management Arrangement (Para. 4.3. refers.)

備註 2: 請參閱樹木管理辨事處的樹木風險評估安排及管理指引(第 4.3 節)

Inspection Report for the 6 Existing Trees at Central Police Station Compound

(Contract Ref. : J3416/400.4/D00025)

I. TREE NUMBER: Tree-5 Mangifera indica 芒果

II. BASIC INFORMATION:

Height (m)	16m	Crown spread (m)	18m
DBH (mm)	1000mm	Overall Health Condition	Fair
		Good/Fair/Poor	
Date of Inspection	6 th April 2016	Last Inspection Date	4 th March 2016

III. COMMENTS:

- 1. Overall health condition of the tree is fair.
- 2. Renovation work is in progress near the tree.
- 3. Many flowers appear on the tree.
- 4. Signs of Pest (Mealy Bugs 粉狀介殼蟲) have apparently increased.

IV. RECOMMENDATIONS:

- 1. To prune/trim off the affected branches and leaves as soon as possible.
- 2. To spray pesticide for the tree as soon as possible.



Fig 2. Root collar is normal. The planter is covered with reasonable mulch.



Fig. 3 Health condition of the lower trunk is fair.





Fig. 4 Health condition of the mid trunk is fair.



Fig. 5 Health condition of the upper trunk also is fair.





Fig. 6 The crown is full of vigorous and green leaves.



Fig. 7 Many flowers appear on the tree.






Fig. 8 Signs of Pest (Mealy Bugs 粉狀介殼蟲) have apparently increased at the time of inspection.



Fig. 9 Signs of Pest (Mealy Bugs 粉狀介殼蟲) are mainly found on the lower branches. Recommend to prune/trim off the affected branches/leaves and to spray pesticide for the tree a.s.a.p.





Fig. 10 Renovation work is in progress near the tree.



Fig. 11 The access near Tree-5 appears clean and tidy.





Fig. 12 Overall view of Tree-5 during inspection on 6th April 2016.



Signature of Inspection Officer: (Mr. LAU Man-chung, ISA CA-HK0050A)
Signature of Endorsement Officer: (Mr. WONG Pak-hay, Contract Manager)

Name of Contractor:

Dated this:

Yan Wing (HK) Environment Management Ltd.

30th April 2016



Inspection Report for the 6 Existing Trees at Central Police Station Compound

(Contract Ref.: J3416/400.4/D00025)

I. TREEE NUMBER: Tree-6 Aleurites moluccana 石栗

II. BASIC INFORMATION:

Height (m)	10m	Crown spread (m)	10m
DBH (mm)	510mm	Overall Health Condition Good/Fair/Poor	Fair
Date of Inspection	6 th April 2016	Last Inspection Date	4 th March 2016

III. COMMENTS:

- 1. Overall health condition of the tree is fair.
- 2. The crown is full of vigorous and green leaves.
- 3. The access outside the cordon zone appears clean and tidy.
- 4. Signs of Pest (Mealy Bugs 粉狀介殼蟲) are found on the tree.

IV. RECOMMENDATIONS:

- 1. To prune/trim off the affected branches and leaves as soon as possible.
- 2. To spray pesticide for the tree as soon as possible.

Tree - 6
Aleurites moluccana 石栗

Maintained by:

欣榮(香港)環境管理有限公司
Tel. 9776 1987



Fig 2. Root collar is normal. The planter is covered with mulch and leaves.



Fig 3. Health condition of the lower trunk is fair.





Fig. 4 Health condition of the mid trunk is fair.



Fig. 5 Health condition of the upper trunk also is fair.





Fig. 6 The crown is full of vigorous and green leaves.



Fig. 7 Signs of Pest (Mealy Bugs 粉狀介殼蟲) are found on the leaves of Tree-6 at the time of inspection.





Fig. 8 Signs of Pest (Mealy Bugs 粉狀介殼蟲) are mainly found on the leaves of the lower branches. Recommend to prune/trim off the affected branches/leaves and to spray pesticide for the tree a.s.a.p.



Fig. 9 Several metallic sheets surrounded the planter to act as a cordon zone.





Fig. 10 Construction works are in progress near the cordon zone.



Fig. 11 The access outside the cordon zone appears clean and tidy.



Fig. 12 Overall view of Tree-6 during inspection on 6th April 2016.



Signature of Inspection Officer: (Mr. LAU Man-chung, ISA CA-HK0050A) Signature of Endorsement Officer: (Mr. WONG Pak-hay, Contract Manager)

Name of Contractor:

Dated this:

Yan Wing (HK) Environment Management Ltd.

30th April 2016



Inspection Report for the 6 Existing Trees at Central Police Station Compound

(Contract Ref. : J3416/400.4/D00025)

I. TREEE NUMBER: Tree-7 Aleurites moluccana 石栗

II. BASIC INFORMATION:

Height (m)	13m	Crown spread (m)	12m
DBH (mm)	650mm	Overall Health Condition	Fair
		Good/Fair/Poor	
Date of Inspection	6 th April 2016	Last Inspection Date	4 th March 2016

III. COMMENTS:

- 1. Overall health condition of the tree is fair.
- 2. Root collar is normal. The planter is covered with mulch and leaves.
- 3. The crown is full of vigorous and green leaves.
- 4. Signs of Pest (Mealy Bugs 粉狀介殼蟲) are found on the tree.

IV. RECOMMENDATIONS:

- 1. To prune/trim off the affected branches and leaves as soon as possible.
- 2. To spray pesticide for the tree as soon as possible.

Tree - 7
Aleurites moluccana 石果
Maintained by:
下學(香港)環境管理有限公司
Tel. 9776 1987



Fig 2. Root collar is normal. The planter is covered with mulch and leaves.



Fig 3. Health condition of the lower trunk is fair.





Fig. 4 Health condition of the mid trunk is fair.



Fig. 5 Health condition of the upper trunk also is fair.





Fig. 6 The crown is full of vigorous and green leaves.




Fig. 7 Signs of Pest (Mealy Bugs 粉狀介殼蟲) are found on the leaves of Tree-7 at the time of inspection.





Fig. 8 Signs of Pest (Mealy Bugs 粉狀介殼蟲) are mainly found on the leaves of the lower branches. Recommend to prune/trim off the affected branches/leaves and to spray pesticide for the tree a.s.a.p.



Fig. 9 The small cordon zone is in order.





Fig. 10 The site near <u>Tree-7</u> is under renovation.



Fig. 11 The access near Tree-7 is clean and tidy,



Overall view of Tree-7 during inspection on 6th April 2016. Fig. 12

Signature of Inspection Officer: (Mr. Lau Man-chung, ISA CA—HK0045A)
Signature of Endorsement Officer: (Mr. WONG Pak-hay, Contract Manager)

Name of Contractor:

Dated this:

Yan Wing (HK) Environment Management Ltd

30th April 2016



Inspection Report for the 6 Existing Trees at Central Police Station Compound

(Contract Ref. : J3416/400.4/D00025)

I. TREEE NUMBER: Tree-8 Plumeria rubra 紅雞蛋花

II. BASIC INFORMATION:

Height (m)	7m	Crown spread (m)	9m
DBH (mm)	430mm	Overall Health Condition Good/Fair/Poor	Fair
Date of Inspection	6 th April 2016	Last Inspection Date	4 th March 2016

III. COMMENTS:

- 1. Overall health condition of the tree is fair.
- 2. Root collar is normal. The planter is covered with mulch and leaves.
- 3. Leaves on the crown are sparse.
- 4. Many bulky items are placed near the tree.
- 5. Construction works are in progress outside the cordon zone.

IV. RECOMMENDATIONS:

1. No further action is required.





Fig 2. Root collar is normal. The planter is covered with mulch and leaves.



Fig. 3 Health condition of the lower trunk is fair.





Fig. 4 Health condition of the mid trunk is fair.



Fig. 5 Health condition of the upper trunk also is fair.





Fig. 6 Leaves on the crown are sparse.



Fig. 7 Many bulky items are placed near the tree.





Fig. 8 Construction works are in progress near <u>Tree 8</u>.




Fig. 9 The access near the tree appears clean and tidy.





Fig. 10 Overall view of Tree-8 during inspection on 6th April 2016.



Signature of Inspection Officer: (Mr. LAU Man-chung, ISA CA—HK0050A) Signature of Endorsement Officer: (Mr. WONG Pak-hay, Contract Manager)

Name of Contractor:

Dated this:

Yan Wing (HK) Environment Management Ltd.

30th April 2016



Inspection Report for the 6 Existing Trees at Central Police Station Compound

(Contract Ref. : J3416/400.4/D00025)

I. TREEE NUMBER: Tree - 9 Araucaria cunninghamia 花旗杉

II. BASIC INFORMATION:

Height (m)	13m	Crown spread (m)	5m
DBH (mm)	230mm	Overall Health Condition	Fair
		Good/Fair/Poor	
Date of Inspection	6 th April 2016	Last Inspection Date	4 th March 2016

III. COMMENTS:

- 1. Overall health condition of the tree is fair.
- 2. Root collar is normal. The planter is covered with mulch and leaves.
- 3. Green and vigorous leaves appear on the tree.
- 4. Many bulky items are placed near the planter.
- 5. Construction works are in progress outside the cordon zone.

IV. RECOMMENDATIONS:

1. No further action is required.

Tree - 9
Aroucaria cunninghamia
Maintained by
Tel. 9776 1987



Fig 2. Root collar is normal. The planter is covered with mulch and leaves.



Fig. 3 Health condition of the lower trunk is fair.





Fig. 4 Health condition of the mid trunk is fair.




Fig. 5 Health condition of the upper trunk also is fair.






Fig. 6 The crown is full of vigorous and green leaves .



Fig. 7 Vigorous and green leaves also appear on the lower branches.






Fig. 8 The small cordon zone is in good order.




Fig. 9 Many bulky items are placed near the planter.







Fig. 10 Construction works are in progress outside the cordon zone.



Fig. 11 Cleanliness of the access near Tree-9 is acceptable.







Signature of Inspection Officer: (Mr. LAU Man-chung, ISA CA—HK0050A) Signature of Endorsement Officer: (Mr. WONG Pak-hay, Contract Manager)

Name of Contractor:

Dated this:

Yan Wing (HK) Environment Management Ltd.

30th April 2016



Inspection Report for the 6 Existing Trees at Central Police Station Compound

(Contract Ref. : J3416/400.4/D00025)

I. TREEE NUMBER: Tree -11 Dracaena marginata 馬尾鐵

II. BASIC INFORMATION:

Height (m)	8m	Crown spread (m)	2m
DBH (mm)	170mm	Overall Health Condition Good/Fair/Poor	Fair
Date of Inspection	6 th April 2016	Last Inspection Date	4 th March 2016

III. COMMENTS:

- 1. Health condition of the tree is fair.
- 2. Cleanliness of the planter is acceptable.
- 3. Young and green leaves appear on the bottom part of Tree-11.
- 4. Renovation works are in progress near the tree.

IV. RECOMMENDATIONS:

1. No further action is required.

V. PHOTO RECORD:



Fig. 2 Root collar is normal. Cleanliness of the planter is acceptable.



Fig. 3 Young and green leaves appear on the bottom part of Tree-11.





Fig. 4 Health condition of the lower trunk is fair.



Fig. 5 Health condition of the mid trunk is fair.





Fig. 6 Health condition of the upper trunk also is fair.



Fig. 7 Many young and green leaves appear on the crown.





Fig. 8 Green and vigorous leaves also appear on the lower branches.



Fig. 9 Construction works are in progress near the <u>tree</u>.





Fig. 10 The nearby buildings are under renovation.




Fig. 11 The access near <u>Tree 11</u> is clean and tidy.





Fig. 12 Overall view of Tree 11 during inspection on 6th April 2016.



Signature of Inspection Officer: (Mr. LAU Man-chung, ISA CA-HK0050A)
Signature of Endorsement Officer: (Mr. WONG Pak-hay, Contract Manager)

Name of Contractor:

Dated this:

Yan Wing (HK) Environment Management Ltd.

30th April 2016



Annex K

Environmental Complaint, Environmental Summons and Prosecution Log

Annex K Cumulative Complaint and Summons/Prosecutions Log

Reporting Month	Number of Complaints in Reporting Month	Number of Summons/Prosecutions in Reporting Month
November 2011	0	0
December 2011	0	0
January 2012	0	0
February 2012	0	0
March 2012	4	0
April 2012	0	0
May 2012	0	0
June 2012	2	0
July 2012	1	0
August 2012	0	0
September 2012	0	0
October 2012	0	0
November 2012	2	0
December 2012	0	0
January 2013	0	0
February 2013	1	0
March 2013	1	0
April 2013	0	0

Reporting Month	Number of Complaints in Reporting Month	Number of Summons/Prosecutions in Reporting Month
May 2013	0	0
June 2013	0	0
July 2013	0	0
August 2013	0	0
September 2013	0	0
October 2013	0	0
November 2013	0	0
December 2013	0	0
January 2014	2	0
February 2014	1	0
March 2014	1	0
April 2014	1	0
May 2014	0	0
June 2014	0	0
July 2014	2	0
August 2014	3	0
September 2014	2	0
October 2014	1	0
November 2014	0	0

Reporting Month	Number of Complaints in Reporting Month	Number of Summons/Prosecutions in Reporting Month
December 2014	0	0
January 2015	0	0
February 2015	1	0
March 2015	1	0
April 2015	0	0
May 2015	1	0
June 2015	1	0
July 2015	1	0
August 2015	1	0
September 2015	0	0
October 2015	0	0
November 2015	0	0
December 2015	0	0
January 2016	0	0
February 2016	0	0
March 2016	1	0
April 2016	0	0
Overall Total	31	0

Annex L

Records of Vibration Monitoring for Piling works

Vibration Monitoring at Block & WYNDHAM 3 STREET ALL OF TOWNTUBAN Shiu Keng Cony 11SW-B/R23-7 Chief Sparses Engineer for BRILINGS ARTHORUTY 28 FEB 2612 - 11SW-B/853 115W-B/R175 **BD SUBMISSION** Drawing Status MODICAL LEGEND THE ME THE PERSON AND THE Dark and ordy photographics on it. EXISTING FROSH WATER WAY THE PARTY OF THE PARTY OF PERSONS AND PROPERTY OF THE PARTY OF THE PAR DISTRIC SALT WATER WAY 115W-8/R177 11SW-B/R55-READ THE CONTROL OF CHILDREN HERZOG & DE MEUROI CONTRACTOR STREET ROCCO ARUP Rym Project VIET
CENTRAL POLICE STATION
CONSERVATION AND REVITALISATION
PROJECT howy for E.S. ARTICS STEED WAT FRINGS (FIRST UNC)

JURISHING STEED WAT FRINGS

STEED STEED WAT FRINGS

STEED STEED STEED WAT FRINGS

FRINGS STEED STEED WAT FRINGS

FRINGS WAT FRINGS FOR A PROMISED STEED STE MONITORING LAYOUT PLAN PROPOSED RENAMING WALL SETTLEMENT PONTS/TRETVETEX SHIP TO THE MEANUR. WE SHIP TO THE SHIP THE SHIP TO THE SHIP TH L3000AI KCIG 00-0AP209674-G-001 PROPOSED GROUND SCHILLIANT PONTS Ø. PROPOSED LITERTY WONTDRING POINTS et my avera subsets ment PROPOSED VEHADON MONEGRAG POINT Cod Sie 1 80-04729571-G-001.6-9

(Block 8 Foundation)



Monitoring Check Pts.	Trigger Levels			
montoming check I is	Alert level	Alarm level	Action level	
Vibrating Monitoring	2mm/s	2.5mm/s	3mm/s	
#Vibration at largest span of highest Structural level	5.0mm/s	6.0mm/s	7.5mm/s	

Vibration Record

Project Title:	Central Po	lice Station Co	onservation &	Revitalization	Project No: W	P201	1-Apr-2016	to	30-Apr-2016
POINT	,	VM11-1#	VM11-2						
DATE	PD/(m)	mm/s	mm/s						
19-Jun-2012	(Initial)	0.13	0.19						
1-Apr-2016		0.109	0.100						
2-Apr-2016		0.103	0.092						
3-Apr-2016					Sunday	7			
4-Apr-2016					Holida	y			
5-Apr-2016		0.107	0.100						
6-Apr-2016		0.102	0.095						
7-Apr-2016		0.100	0.104						
8-Apr-2016		0.102	0.107						
9-Apr-2016		0.109	0.102						
10-Apr-2016		Sunday							
11-Apr-2016		0.102	0.105						
12-Apr-2016		0.109	0.102						
13-Apr-2016		0.105	0.102						
14-Apr-2016		0.107	0.101						
15-Apr-2016		0.103	0.107						
16-Apr-2016		0.106	0.102						
17-Apr-2016					Sunday	7	-	•	
18-Apr-2016		0.105	0.100						
19-Apr-2016		0.101	0.103						
20-Apr-2016		0.109	0.110						
21-Apr-2016		0.103	0.100						
22-Apr-2016		0.106	0.097						<u> </u>
23-Apr-2016		0.106	0.102						
24-Apr-2016					Sunday	7			
25-Apr-2016		0.105	0.100						
26-Apr-2016		0.103	0.100						
27-Apr-2016		0.110	0.102						
28-Apr-2016		0.106	0.105						
29-Apr-2016		0.103	0.101						
30-Apr-2016		0.107	0.100						

Annex M

Records of Vibration Monitoring for Other Construction Works

Structural Additions and Alterations at Block 11 WYNDHAM \$ STREET 22-3/3066/10/BLK11 (HU) (S) F.S.D. Ref No. 消防療機築編號 11SW-B/R18 11SW-B/R17 Shiu King The Centrium Gourt - 11SW-B/R806 11SW-B/R23-11SW-B/R52 GS12 - 11SW-B/R24 BS14-17 CHIONG Kam-yueng lacky Chief Structural Engineer for BUILDING AUTHORITY BS13-3 - 3 OCT 2612 ₩15-2 11SW-B/R53 11SW-B/R176 **Д**VM15−1 BS3-5/ BT3-3 11SW-B/R19 BS1-14/ BT1-7 11SW-8/R174 ₩BS14-6 DH21(S,P) BD SUBMISSION 11SW-B/R175-Drawing Status 製圖狀況 GS20 retevant consultants。 未經有歸解問公司書而同意。不包裝製此區級內任何 次交前投外 LEGEND Do not take measurements directly from 切勿直沒從雪紙上豐度尺寸。 Check and verify all dimensions on site 符有尺寸必須在工地現場按查及審核 EXISTING FRESH WATER MAIN Read this drawing in conjunction with the specification and all other related drawings.
 此匯纸必須與根格投明實及其它有關團級一併閱讀。 IN50-2 -3 — ADH4(S/P) EXISTING STREET LIGHTING NC. 33488-A1 discrepancy found herein, 如發現內容存任何朦朧之處。應立刻通知初與網問公元 BS2-3 BS3-2/ 11SW-B/R19 EXISTING STREET LIGHTING CABLE 11SW-B/R177 -11SW-B/R55 EXISTING HV ELECTRICITY CABLE EXISTING IN FLECTRICITY CARLE HERZOG & DEMEURON EXISTING TELECOMMUNICATION DUCT (HUTCHISON GLOBAL COMMUNICATIONS LIMITED)
EXISTING STORMWATER DRAIN EXISTING FOUL SEWER ROCCO PROPOSED FOUL SEWER Structural Engineer / RSE E & M Engineer JRP ARUP EXISTING RETAINING WALL Project ঘটি CENTRAL POLICE STATION CONSERVATION AND REVITALISATION PROJECT DH1(S,P) 11SW-B/R54 EXISTING DRILLHOLE WITH BS17-13 - 11SW-B/R178 STANDPIPE/PIEZONETER Drawing Title 劉名 BS1-1/BT1-1 MONITORING LAYOUT PLAN RS174-1/RT174-1 PROPOSED RETAINING WALL SETTLEMENT POINTS/TILTMETER PROPOSED INCLINOMETER TO BE BUILT IN BORED PILE WALL OR PIPE PILE WALL 1:300名1 K.C.Lai AL Revision博改版 00-0AP209674-G-001 M PROPOSED GROUND SETTLEMENT POINTS U∏1 ⊠ PROPOSED UTILITY MONITORING POINTS PROPOSED VIBRATION MONITORING POINTS ADH1(S/P) PROPOSED ADDITIONAL DRILLHOLE Cod Re : 00-0AP2095/4-G-001.deg

Vibration Monitoring Record (April)

	Block 11			
Point	VM11-1	VM11-2		
Date	mm/s	mm/s		
01-Apr-16	0.109	0.100		
02-Apr-16	0.103	0.092		
03-Apr-16	Sur	nday		
04-Apr-16	Hol	iday		
05-Apr-16	0.107	0.100		
06-Apr-16	0.102	0.095		
07-Apr-16	0.100	0.104		
08-Apr-16	0.102	0.107		
09-Apr-16	0.109	0.102		
10-Apr-16	Sur	nday		
11-Apr-16	0.102	0.105		
12-Apr-16	0.109	0.102		
13-Apr-16	0.105	0.102		
14-Apr-16	0.107 0.101			
15-Apr-16	0.103 0.107			
16-Apr-16	0.106	0.102		
17-Apr-16	Sunday			
18-Apr-16	0.105	0.100		
19-Apr-16	0.101	0.103		
20-Apr-16	0.109	0.110		
21-Apr-16	0.103	0.100		
22-Apr-16	0.106	0.097		
23-Apr-16	0.106	0.102		
24-Apr-16	Sunday			
25-Apr-16	0.105 0.100			
26-Apr-16	0.103	0.100		
27-Apr-16	0.110	0.102		
28-Apr-16	0.106	0.105		
29-Apr-16	0.103	0.101		
30-Apr-16	0.107	0.100		