MONTHLY EM&A REPORT

The Jockey Club CPS Limited

Central Police Station Conservation and Revitalisation Project: 62^{nd} Monthly EM&A Report (1 December to 31 December 2016)

Issue Date: January 2017

Environmental Resources Management

16/F Berkshire House 25 Westlands Road Quarry Bay, Hong Kong Telephone: (852) 2271 3000 Facsimile: (852) 2723 5660 E-mail: post.hk@erm.com http://www.erm.com

MONTHLY EM&A REPORT

The Jockey Club CPS Limited

Central Police Station Conservation and Revitalisation Project: 62nd Monthly EM&A Report (From 1 December to 31 December 2016)

Issue Date: January 2017

Reference 0095646

For and on behalf of				
ERM-Hong Kong, Lim	ited			
Approved by:	Frank Wan			
Signed:	arch A.J.			
Position:	Partner			
Certified by:	mar s s s			
(Environmental Team Leader – Katie Yu)				
Date: <u>10</u>	January 2017			

This report has been prepared by ERM-Hong Kong, Limited with all reasonable skill, care and diligence within the terms of the Contract with the client, incorporating our General Terms and Conditions of Business and taking account of the resources devoted to it by agreement with the client.

We disclaim any responsibility to the client and others in respect of any matters outside the scope of the above.

This report is confidential to the client and we accept no responsibility of whatsoever nature to third parties to whom this report, or any part thereof, is made known. Any such party relies on the report at their own risk.



 Your ref.
 0095646_let_Atkins_20170111 Monthly EM&A Report No.62.doc

 Our ref.
 5121189/17.20/OC114/KC/EK

Date: 12 January 2017

By Post and Email (katie.yu@erm.com)

ERM-Hong Kong Limited, 16/F Berkshire House, 25 Westlands Road, Quarry Bay, Hong Kong

Attn: Ms Katie Yu

Dear Katie,

Central Police Station Conservation and Revitalization Project Verification of Monthly EM&A Report No. 62

We refer to your letter dated 11 January 2017 regarding the Monthly EM&A Report No. 62. Atkins China Limited verifies, in the capacity of Independent Environmental Checker, that the report conforms the requirements provided in Condition 3.4 of the Environmental Permit (EP-408/2011/C).

Yours sincerely, For Atkins China Limited

Keith

Keith Chau Independent Environmental Checker

c.c. HKJC – Mr. Kenneth Lee (By Email) Rocco Design Architect – Mr. Charles Kung (By Email) **阿特金斯 ATKINS** 香港九龍尖沙咀海港城 九倉電訊中心十三樓 13/F Wharf T&T Centre Harbour City Tsim Sha Tsui Kowloon Hong Kong

 Telephone
 (852) 2972 1000

 Facsimile
 (852) 2890 6343

info.hk@atkinsglobal.com www.atkinsglobal.com

1	INTRODUCTION	1
1.1	Purpose of the Report	1
1.2	STRUCTURE OF THE REPORT	1
2	PROJECT INFORMATION	3
2.1	BACKGROUND	3
2.2	SITE DESCRIPTION	3
2.3	CONSTRUCTION ACTIVITIES	3
2.4	PROJECT ORGANISATION	4
2.5	STATUS OF ENVIRONMENTAL APPROVAL DOCUMENTS	4
3	ENVIRONMENTAL MONITORING REQUIREMENTS	9
3.1	Noise Monitoring	9
3.1.1	Monitoring Location	9
3.1.2	Monitoring Parameters, Frequency and Programme	9
3.1.3	Monitoring Equipment and Methodology	9
3.1.4	Event / Action Plan	10
3.1.5	Mitigation Measures	10
3.2	Cultural Heritage	10
3.2.1	Vibration Monitoring	10
3.2.2	Mitigation Measures	11
3.3	LANDSCAPE AND VISUAL MONITORING	12
3.3.1	Mitigation Measures	12
3.4	ENVIRONMENTAL REQUIREMENTS IN CONTRACT DOCUMENTS	12
4	IMPLEMENTATION STATUS ON ENVIRONMENTAL PROTECTIO	ON
	REQUIREMENTS	13
5	MONITORING RESULTS	14
5.1	Noise	14
5.2	Cultural Heritage	14
5.2.1	Vibration Monitoring	14
5.2.2	Heritage Site Audit	14
5.3	LANDSCAPE AND VISUAL	15
5.4	WASTE MANAGEMENT	16
6	ENVIRONMENTAL SITE INSPECTION	17
7	ENVIRONMENTAL NON-CONFORMANCE	18
7.1	SUMMARY OF MONITORING EXCEEDANCE	18
7.2	SUMMARY OF ENQUIRY	18
7.3	SUMMARY OF ENVIRONMENTAL NON-COMPLIANCE	18
7.4	SUMMARY OF ENVIRONMENTAL COMPLAINT	18

7.5	SUMMARY OF ENVIRONMENTAL SUMMONS AND SUCCESSFUL PROSECUTION	18
8	FUTURE KEY ISSUES	19
8.1	Key Issues for the Coming Month	19
8.2	MONITORING SCHEDULE FOR THE NEXT MONTH	19
8.3	CONSTRUCTION PROGRAMME FOR THE NEXT MONTH	19
9	CONCLUSIONS	20

LIST OF TABLES

Table 2.1	Summary of Construction Activities Undertaken from 1 to 31 December 2016
Table 2.2	Summary of Environmental Licensing, Notification and Permit Status
Table 3.1	Construction Phase Noise Monitoring Station
Table 3.2	Noise Monitoring Equipment
Table 3.3	Action and Limit Levels for Construction Noise Monitoring
Table 3.4	Alert, Alarm and Action (AAA) Levels for Vibration Monitoring
Table 3.5	Event and Action Plan for Vibration Monitoring
Table 4.1	Status of Required Submissions
Table 5.1	Findings of Monthly Tree Inspection in the Reporting Period
Table 5.2	Quantities of Waste Generated from the Project
Table 7.1	Summary of Complaints Received
Table 8.1	Construction Works to be Undertaken in the Coming Month

LIST OF ANNEXES

Annex A	Locations of Works Areas and the Surroundings
Annex A1	Project Location
Annex A2	Declared Monuments within the Project Site
Annex A3	Site Layout Plan marked with Works
Annex B	Project Organization Chart and Contact Detail
Annex C	Locations of Noise Monitoring Stations and Noise Sensitive Receivers
Annex D	Monitoring Schedule of the Reporting Month and the Next Month
Annex E	Calibration Reports for Calibrators and Sound Level Meters
Annex F	Event /Action Plans for Noise
Annex G	Summary of Implementation Status
Annex H	Noise Monitoring Results
Annex I	Construction Programme for the Project

Annex J	Tree Inspection Reports
Annex K	Environmental Complaint, Environmental Summons and Prosecution Log
Annex L	Records of Vibration Monitoring for Other Construction Works
Annex M	Non-compliance Reports Related to the Character Defining Elements, Historic buildings and Structures

EXECUTIVE SUMMARY

The construction works of **Central Police Station Conservation and Revitalisation Project** commenced on 24 October 2011. This is the 62nd monthly Environmental Monitoring and Audit (EM&A) report presenting the EM&A works carried out during the period from 1 to 31 December 2016 in accordance with the EM&A Manual.

Summary of Construction Works undertaken during Reporting Period

The major construction works undertaken during the reporting period include:

- Hard landscape construction;
- Timber elements repair and replacement at Blocks, 1, 2, 6 and 7;
- Metal works installation at Blocks 8 and 9;
- External façade repair at Blocks 3, 8, 10, 13, 14 and 17;
- Fitting out works at Blocks 1, 2, 19, Arbuthnot Wing and Old Bailey Wing;
- E&M fixing at Block 6, 7, 9, 11, 12, 15, Arbuthnot Wing and Old Bailey Wing; and
- Footbridge construction.

Environmental Monitoring and Audit Progress

A summary of the monitoring activities in this reporting period is listed below:

•	Construction noise monitoring during normal weekdays at each	
	monitoring station	5 times
•	Joint environmental site inspection	1 time
•	Heritage site inspections	25 times
•	Landscape & visual monitoring	1 time
•	Tree inspection	1 time
•	Vibration monitoring for other construction works	25 times

<u>Noise</u>

5 sets of 30-minute construction noise measurements were carried out at each of the monitoring stations (NM2 and NM6) during normal weekdays of the reporting period. No exceedance of the Action or Limit Level of construction noise was recorded during the reporting period.

Cultural Heritage

No vibration monitoring was carried out for demolition works, trial piling or pile/bored piling works as the aforementioned works were not conducted during the reporting period.

Vibration monitoring carried out for other construction works during the reporting period are listed below:

• 25 vibration monitoring measurements for the structural addition and alteration works at Block 11.

No exceedance of the Alert, Alarm and Action Levels was recorded during the reporting period.

Heritage site audits were conducted on every working weekday in December 2016 by the Heritage Checker during the reporting period. Following the partial collapse of the northwest corner of Block 4, construction works have resumed except for Block 4 during the reporting period. The loose and unsafe structure of Block 4 has been removed.

Major observations and recommendations during the site inspections were listed below:

19 December 2016

• It was observed that the protection to the painted sign at lower ground floor of Block 9 was missing. The Contractor was reminded to follow up.

28 December 2016

- Lack of protection was observed to the painted sign at ground floor of Block 9. The Contractor was reminded to follow up;
- A section of protection to timber floor and balustrade at first floor of Block 6 was observed missing. The Contractor was reminded to follow up.

The Contractor was urged to follow-up the necessary rectification based on the inspection findings.

The follow-up actions recommended in the heritage site audits from the last reporting period (November 2016) have generally been implemented.

Landscape & Visual

Landscape and visual monitoring has commenced since October 2011 on a monthly basis. Tree inspection was conducted on 6 December 2016 by the arborist during the reporting period. The Contractor did not inspect the Topsoil Test Report prepared by the soil suppliers before backfilling of the topsoil to the new planter of Tree 5. It was understood that topsoil that has been filled to the new planter of Tree 5 may not be up to specifications from Architectural Services Department (ASD). The Contractor should closely monitor the growth of Tree 5 in coming months. Litter was observed in the planter of Tree 8 and the Contractor was reminded to remove the litter from

the planter. Many withered leaves were observed on Tree 11 and at the planter. Renovation works were observed being carried out near Tree 11 with working platform set up adjacent to the tree. The Contractor was recommended to provide further protection measures (e.g. erect temporary shelter) to Tree 11 during the nearby renovation works. The Contractor should ensure that the nearby renovation works would not cause damage to the tree.

Waste Management

Wastes generated from this Project include inert construction and demolition (C&D) materials and non-inert C&D materials. A total of 29.61 tonnes of inert C&D materials were generated during the reporting period. 69.45 tonnes of non-inert C&D materials comprising general refuse and mixed construction waste were generated during the reporting period. No metal, paper/cardboard packaging or plastic waste was recycled during the reporting the reporting period. No chemical waste collected by licenced chemical waste collector during the reporting period.

Environmental Site Inspection

A joint environmental site inspection was carried out by the representatives of the Contractor, the IEC and the ET on 15 December 2016. No major observations and recommendations were recorded during the environmental site inspection.

Environmental Exceedance/Non-conformance/Compliant/Summons and Prosecution

No exceedance of the Action or Limit Level of construction noise was recorded at designated monitoring stations during the reporting period.

No exceedance of the Alert, Alarm and Action Levels of vibration was recorded during the reporting period.

No enquiry was received during the reporting period.

No environmental non-compliance event was recorded during the reporting period. One non-compliance report related to the character defining elements, historic buildings and structures was issued during the reporting period.

No complaint was received during the reporting period.

No summons/prosecution was received during the reporting period.

Future Key Issues

Should construction works resume and subject to the findings of the current works review, the work items to be undertaken in the next month include:

- Hard landscape construction;
- Timber elements repair and replacement at Blocks 1, 2, 6 and 7;
- Metal works installation at Blocks 8 and 9;
- External façade repair at Blocks 3, 8, 10, 13, 14 and 17;
- Fitting out works at Blocks 1, 17, Arbuthnot Wing and Old Bailey Wing;
- E&M fixing at Blocks 6, 7, 9, 11, 12, 15, Arbuthnot Wing and Old Bailey Wing; and
- Footbridge construction.

Potential environmental impacts arising from the above construction activities are mainly associated with dust, construction noise, site runoff and waste management.

ENVIRONMENTAL RESOURCES MANAGEMENT

1 INTRODUCTION

ERM-Hong Kong, Limited (ERM) was appointed by the Jockey Club CPS Limited (the CPS Ltd) as the Environmental Team (ET) to undertake the Environmental Monitoring and Audit (EM&A) programme for the **Central Police Station Conservation and Revitalisation Project** (the Project).

1.1 PURPOSE OF THE REPORT

This is the 62nd EM&A report which summarises the impact monitoring results and audit findings for the EM&A programme during the reporting period from **1** to **31 December 2016**.

1.2 STRUCTURE OF THE REPORT

The structure of the report is as follows:

Section 1 : Introduction

details the scope and structure of the report.

Section 2: Project Information

summarises background and scope of the Project, site description, project organization and contact details, construction programme, the construction works undertaken and the status of Environmental Permit(s)/License(s) during the reporting period.

Section 3: Environmental Monitoring Requirements

summarises the monitoring parameters, monitoring programmes, monitoring methodologies, monitoring frequency, monitoring locations, Action and Limit Levels, Event/Action Plans, environmental mitigation measures as recommended in the EIA report and relevant environmental requirements.

Section 4 : Implementation Status on Environmental Protection Requirements

summarises the implementation of environmental protection measures during the reporting period.

Section 5 : Monitoring Results

summarises the monitoring results obtained in the reporting period.

Section 6: **Environmental Site Inspection** summarises the audit findings of the site inspections undertaken within the reporting period.

Section 7: Environmental Non-conformance

summarises any monitoring exceedance, environmental complaints and environmental summons within the reporting period.

Section 8: Future Key Issues

summarises the impact forecast and monitoring schedule for the next reporting month.

Section 9: Conclusions

2.1 BACKGROUND

The Chief Executive (CE)'s 2007-2008 Policy Address highlighted revitalisation as the guiding principle of heritage conservation and the Project was one of the specific proposals put forward by the CE in the same Policy Address. At the meeting of the Executive Council (ExCo) on 15 July 2008, the ExCo advised and the CE ordered that Government should enter into a partnership with the Hong Kong Jockey Club (HKJC) in the form of an agreement (or agreements) to take forward the conservation and revitalisation of the CPS project based on various guiding parameters. The Project is now being undertaken in partnership with the Development Bureau of the HKSAR Government. The HKJC has taken on board the decision at the ExCo meeting and further investigated the design and implementation of the Project. The Project is now implemented by the Jockey Club CPS Limited.

2.2 SITE DESCRIPTION

The location of the Project Site is shown in *Annex A1*. The Site is bounded by Hollywood Road to the north, Arbuthnot Road to the east, Chancery Lane to the south and Old Bailey Street to the west.

The Site comprises three Declared Monuments designated under the *Antiquities and Monuments Ordinance* in 1995. They are:

- Central Police Station;
- Former Central Magistracy; and
- Victoria Prison Compound.

They are collectively named the Central Police Station (CPS). *Annex A2* shows the location of the Declared Monuments within CPS and the buildings within the CPS.

2.3 CONSTRUCTION ACTIVITIES

A summary of the major construction activities undertaken in this reporting period is shown in *Table 2.1* and illustrated in *Annex A3*.

Construction Activities Undertaken

- Hard landscape construction;
- Timber elements repair and replacement at Blocks, 1, 2, 6 and 7;
- Metal works installation at Blocks 8 and 9;
- External façade repair at Blocks 3, 8, 10, 13, 14 and 17;
- Fitting out works at Blocks 1, 2, 19, Arbuthnot Wing and Old Bailey Wing;
- E&M fixing at Block 6, 7, 9, 11, 12, 15, Arbuthnot Wing and Old Bailey Wing; and
- Footbridge construction.

2.4 **PROJECT ORGANISATION**

The Project organisation chart and contact details are shown in Annex B.

2.5 STATUS OF ENVIRONMENTAL APPROVAL DOCUMENTS

A summary of the relevant permits, licences, and/or notifications on environmental protection for this Project since the granting of the EP in April 2011 is presented in *Table 2.2*.

Permit/ Licences/ Notification	Reference	Validity Period	Remarks	
Environmental Permit (EP)	EP-408/2011	-	Superseded on 10 January 2012	
	EP-408/2011/A	-	Superseded on 22 March 2012	
	EP-408/2011/B	-	Superseded on 29 April 2016	
	EP-408/2011/C	Throughout the Contract	Permit granted on 29 April 2016	
Notification of Construction Works as required under <i>Air</i> <i>Pollution Control</i> (<i>Construction Dust</i>) <i>Regulation</i>	Ref. No. 332920	Throughout the Contract	-	
Registration of Chemical Waste Producer under Waste Disposal Ordinance	Chemical Waste Producer No.: 5213- 122-G2347-25	Throughout the Contract	-	
Disposal of C&D material/waste	Billing Account Number: 7013338	Throughout the Contract	-	
Effluent Discharge License under Water Pollution Control Ordinance	License No. WT00010633-2011	21 Oct 2011 – 31 Oct 2016	Application for renewal of the licence has been submitted to EPD.	
Notification of Commencement of Asbestos Abatement Work under <i>Air</i> <i>Pollution Control</i> <i>Ordinance</i>	-	Throughout the Contract	EPD's letter (EPD's ref.: (5) in EPAC/A/4/000/23 3 II) dated 2 December 2011 satisfied that the content of the asbestos abatement plan (Report No.: 0210/11/ED/0078A) is in accordance with the APCO	
Approval of Asbestos Abatement Work (Phase 2)	-	Earliest commencement date on 26 January 2012	EPD's letter (EPD's ref:() in EPAC/A/4/000/23 3) dated 18 January 2012.	
Construction Noise Permit (CNP)	GW-RS0734-12	11 July 2012 at 0200 hours to 2 August 2012 at 0400 hours	Expired.	
	GW-RS0839-12	13 August 2012 at 1900 hours to 31 December 2012 at 0700 hours	Expired.	
	GW-RS1162-12	1 December 2012 at 0000 hours to 28 March 2013 at 0600	Expired.	

Permit/ Licences/ Notification	Reference	Validity Period	Remarks
ouncation		hours	
	GW-RS0113-13	1 February 2013 at 0200 hours to 31 May 2013 at 0400 hours	Expired.
	GW-RS1301-12	2 January 2013 at 1900 hours to 29 June 2013 at 2300 hours	Expired.
	GW-RS0084-13	24 January 2013 at 1900 hours to 29 June 2013 at 0700 hours	Expired.
	GW-RS0638-13	16 June 2013 at 0700 hours to 15 September 2013 at 1900 hours	Expired.
	GW-RS0901-13	14 August 2013 at 0000 hours to 31 October 2013 at 0600 hours	Expired.
	GW-RS0714-13	29 June 2013 at 1900 hours to 28 December 2013 at 2400 hours	Expired.
	GW-RS0745-13	5 July 2013 at 1900 hours to 30 December 2013 at 2300 hours	Expired.
	GW-RS1110-13	7 October 2013 at 0200 hours to 31 December 2013 at 0400 hours	Expired.
	GW-RS1205-13	4 November 2013 at 0000 hours to 30 January 2014 at 2400 hours	Expired.
	GW-RS1275-13	13 November 2013 at 0000 hours to 30 April 2014 at 2400 hours	Expired.
	GW-RS0062-14	10 February 2014 at 0000 hours to 31 March 2014 at 2400 hours.	Expired.
	GW-RS1461-13	29 December 2013 at 0000 hours to 28 June 2014 at 2400 hours.	Expired.
	GW-RS0271-14	1 April 2014 at 0100 hours to 30 June 2014 at 0600 hours	Expired.
	GW-RS0434-14	8 May 2014 at 0000 hours to 30	Expired.

Permit/ Licences/ Notification	Reference	Validity Period	Remarks
		September 2014 at 2400 hours	
	GW-RS0651-14	28 July 2014 at 0000 hours to 26 September 2014 at 2400 hours	Expired.
	GW-RS0658-14	29 June 2014 at 0000 hours to 28 December 2014 at 2400 hours	Expired.
	GW-RS0918-14	29 September 2014 at 0000 hours to 31 December 2014 at 2400 hours	Expired.
	GW-RS0749-14	1 August 2014 at 0000 hours to 31 January 2015 at 2400 hours	Expired.
	GW-RS0044-15	16 March 2015 at 0100 hours to 24 April 2015 at 0500 hours	Expired.
	GW-RS0086-15	1 February 2015 at 0000 hours to 30 June 2015 at 2400 hours	Expired.
	GW-RS0280-15	27 April 2015 at 0000 hours to 26 May 2015 at 2400 hours	Expired.
	GW-RS0693-15	6 July 2015 at 0000 hours to 30 July 2015 at 2400 hours	Expired.
	GW-RS0707-15	1 July 2015 at 0000 hours to 29 December 2015 at 2400 hours	Cancelled by EPD on 31 July 2015.
	GW-RS0241-15	23 March 2015 at 0000 hours to 21 August 2015 at 2400 hours	Expired.
	GW-RS0580-15	28 May 2015 at 0000 hours to 25 August 2015 at 2400 hours	Expired.
	GW-RS0514-15	21 May 2015 at 0000 hours to 20 November 2015 at 2400 hours	Expired.
	GW-RS0696-15	28 June 2015 at 0000 hours to 29 November 2015 at 2400 hours	Expired.
	GW-RS1301-15	30 November 2015	Expired.

Permit/ Licences/ Notification	Reference	Validity Period	Remarks
		at 0000 hours to 29	
		May 2016 at 2400	
		hours	
	GW-RS0445-16	30 May 2016 at	Expired.
		0000 hours to 28	
		November 2016 at	
		2400 hours	
	GW-RS1270-16	15 December 2016	-
		at 0000 hours to 11	
		June 2017 at 2400	
		hours	

3.1 NOISE MONITORING

3.1.1 Monitoring Location

The construction noise monitoring locations are listed in *Table 3.1* and are shown in *Annex C*.

Table 3.1Construction Phase Noise Monitoring Station

Monitoring Location	Proposed Construction Noise Monitoring Station			
	ID in EM&A Manual	ID	Type of Measurement	Remark
Rooftop of Ho Fook Building	N2	NM2	Façade	-
Rooftop of Chancery Mansion		NM6	Façade	Accesses to the original proposed monitoring location in the EM&A Manual, Chancery House (N5), were denied; alternative location of Chancery Mansion (N6), were therefore proposed and approved by the Authorised Person (AP), the Independent Environmental Checker (IEC) and EPD.

The noise sensitive receivers are also shown in *Annex C*.

3.1.2 Monitoring Parameters, Frequency and Programme

Weekly construction noise monitoring was conducted in accordance with the requirements stipulated in the EM&A Manual. The monitoring programme for this reporting period is shown in *Annex D*.

The construction noise levels were measured in terms of A-weighted equivalent continuous sound pressure level (L_{eq}) in decibels dB(A). $L_{eq (30min)}$ were used as the monitoring parameter for the time period in between 0700 – 1900 hours on normal weekdays. Supplementary information for data auditing, two statistical sound levels L_{10} and L_{90} - the levels exceeded for 10 and 90 percent of the time respectively, were also recorded during the monitoring for reference. The measured noise levels were logged in every 5 minutes throughout the impact monitoring period.

3.1.3 Monitoring Equipment and Methodology

Construction noise measurements were conducted in accordance with the calibration and measurement procedures as stated in *Annex – General Calibration and Measurement Procedures* of *Technical Memorandum on Noise from Construction Work other than Percussive Piling (GW-TM)* issued under the *Noise Control Ordinance (NCO)* (Cap 400).

The sound level meters and calibrator used for the noise measurement, as listed in *Table 3.2*, complies with the IEC 651: 1979 and 804:1985 (Type 1) specifications. The calibration certificates of the sound level meters are appended in *Annex E*.

Table 3.2Noise Monitoring Equipment

Monitoring Stations	Monitoring Equipment (Sound Level Meter and Calibrator)
NM2, NM6	<u>Calibrator</u> CEL 120 (S/N 3421612)
	Sound Level Meter
	CEL-633A (S/N 3521757)

Immediately prior to and following the noise measurements, the accuracy of the measurement equipment was checked using an acoustic calibrator generating a known sound pressure level at a known frequency.

Measurements were accepted as the calibration level from before and after the noise measurement agree to within 1.0 dB(A).

3.1.4 Event / Action Plan

Table 3.3Action and Limit Levels for Construction Noise Monitoring

Noise Monitoring Location	Action Level	Limit Level, L _{eq(30mins), dB(A)}	Remark
NM2, NM6	When one documented complaint is received from any one of the sensitive receivers	75 (note)	Applicable during 0700 – 1900 hours on normal weekdays.
Notes:			
70dB(A) for sch (b) If works are to	nools and 65dB(A) dur	ing school examina restricted hours, the	A/B/C. Limit Level is reduced to tion periods. e conditions stipulated in the CNP

The Event / Action Plan (EAP) for noise monitoring is presented in Annex F.

3.1.5 *Mitigation Measures*

The mitigation measures in accordance with the EP, EIA and EM&A Manual and their implementation status are presented in *Annex G*.

3.2 CULTURAL HERITAGE

3.2.1 Vibration Monitoring

In accordance with the EM&A Manual, vibration monitoring is required and the vibration control limits and vibration monitoring proposal are defined by a specialist for AMO's approval.

Baseline Monitoring

Baseline vibration monitoring was not conducted during the reporting period.

Vibration Monitoring for Demolition Works

As no demolition works were carried out, vibration monitoring for demolition works was not conducted during the reporting period.

Vibration Monitoring for Trial Piling and Pipe/Bored Piling Works

As no trial piling or pipe/bored piling works were carried out, vibration monitoring for trial piling and piling works was not conducted during the reporting period.

Vibration Monitoring for Other Construction Works

Vibration monitoring for specific construction works other than demolition works, trial piling works and pipe/bored piling works is also required in accordance with Building Department's requirement. The monitoring location is shown in *Annex L*. The number and location of monitoring location will depend on the location of the specific construction works. The vibration monitoring should be conducted for duration of 5 minutes on a daily basis (working day) at each vibration monitoring location.

Alert, Alarm and Action Levels

The Alert, Alarm and Action (AAA) Levels are to be implemented during the vibration monitoring and shown in *Table 3.4*.

Table 3.4Alert, Alarm and Action (AAA) Levels for Vibration Monitoring

Instrument Type	Item Monitored	Alert Level	Alarm Level	Action Level
Vibration	Horizontal	2.0 mm/s	2.5 mm/s	3.0 mm/s
Monitoring	Movement			

The Event / Action Plan (EAP) for vibration monitoring is shown in Table 3.5.

Table 3.5Event and Action Plan for Vibration Monitoring

Events	Action
Exceedance of Alert Level	Notify Management Contractor
Exceedance of Alarm Level	Notify Authorised Person/ Resident Engineer
Exceedance of Action Level	Cease Works and submit mitigation

3.2.2 *Mitigation Measures*

Cultural heritage mitigation measures (including those for archaeology) in accordance with the EP, EIA and EM&A Manual were implemented by the Contractor and the implementation status is given in *Annex G*.

3.3 LANDSCAPE AND VISUAL MONITORING

In accordance with the EM&A Manual, inspections of affected trees were conducted by an experienced and appropriately trained arborist. All irregularities that deviate from the recommended tree protection measures or could impose deleterious impacts on the protected trees were reported. Besides, implementation of mitigation measures for landscape and visual resources recommended in the EIA Report were also monitored during the site inspection.

3.3.1 *Mitigation Measures*

Landscape and visual mitigation measures in accordance with the EP, EIA and EM&A Manual were implemented by the Contractor and the implementation status is given in *Annex G*.

3.4 Environmental Requirements in Contract Documents

The environmental requirements as specified in the contract documents were reviewed and were covered in the EIA's requirements.

IMPLEMENTATION STATUS ON ENVIRONMENTAL PROTECTION REQUIREMENTS

The Contractor has generally implemented the environmental mitigation measures (including those for archaeology) and requirements as stated in the EIA Report, the EP and EM&A Manual and the contract documents. The implementation status during the reporting period is summarized in *Annex G*.

Status of required submissions under the EP and EM&A Manual during the reporting period is presented in *Table 4.1*.

Table 4.1Status of Required Submissions

4

Submission		Submission Date
EP Condition		
Condition 3.4	61st Monthly EM&A Report	14 December 2016

5.1 NOISE

A total of 5 sets of 30-minute construction noise measurements were carried out at the monitoring stations (NM2 and NM6) during normal weekdays of the reporting period. The monitoring results together with graphical presentations are presented in *Annex H*. The local impacts observed near the monitoring stations of NM2 and NM6 were summarised below:

- NM2: construction noise from activities in the Project Site and traffic noise from Old Bailey Street.
- NM6: construction noise from activities in the Project Site and traffic noise from Chancery Lane.

No exceedance of the Action or Limit Level of construction noise was recorded during the reporting period.

5.2 CULTURAL HERITAGE

5.2.1 Vibration Monitoring

Trial Piling and Piling works

No vibration monitoring was carried out for the trial piling and piling works as there were no piling works conducted during the reporting period.

Other Construction Works

Vibration monitoring carried out for other construction works during the reporting period are listed below:

• 25 vibration monitoring measurements for the structural addition and alteration works at Block 11.

The monitoring results are presented in *Annex L*.

All monitoring results were below the Alert/Alarm/Action Levels.

5.2.2 Heritage Site Audit

Heritage site audits were conducted on every working weekday in December 2016 by the Heritage Checker during the reporting period. Following the partial collapse of the northwest corner of Block 4, construction works have resumed except for Block 4 during the reporting period. The loose and unsafe structure of Block 4 has been removed.

Major observations and recommendations during the site inspections were listed below:

19 December 2016

• It was observed that the protection to the painted sign at lower ground floor of Block 9 was missing. The Contractor was reminded to follow up.

28 December 2016

- Lack of protection was observed to the painted sign at ground floor of Block 9. The Contractor was reminded to follow up;
- A section of protection to timber floor and balustrade at first floor of Block 6 was observed missing. The Contractor was reminded to follow up.

The Contractor was urged to follow-up the necessary rectification based on the inspection findings.

The follow-up actions recommended in the heritage site audits from the last reporting period (November 2016) have generally been implemented.

5.3 LANDSCAPE AND VISUAL

The tree inspection was conducted by the arborist on 6 December 2016 and major observations and recommendations in the reporting period are summarised in *Table 5.1*. The tree inspection report is contained in *Annex J*.

Table 5.1Findings of Monthly Tree Inspection in the Reporting Period

Tree No.	Botanical Name	Overall Health Condition	Arborist's Observations / Recommendations
Tree -5	Mangifera indica	Fair	• The Contractor did not inspect the Topsoil Test Report prepared by the soil suppliers before backfilling of the topsoil. It was understood that the soil suppliers may have filled topsoil that is not up to specifications from Architectural Services Department (ASD) to the new planter.
			• The Contractor should closely monitor the growth of tree in coming months.
Tree -6	Aleurites moluccana	Fair	• No further action required.
Tree-7	Aleurites moluccana	Fair	• No further action required.
Tree-8	Plumeria rubra	Fair	• To remove litter from the planter.
Tree-9	Araucaria cunninghamia	Fair	• No further action required.
Tree-11	Dracaena marginata	Fair	Many withered leaves were

Tree No.	Botanical Name	Overall Health Condition	Arborist's Observations / Recommendations
			observed on the tree and at the planter;
			• Renovation works were observed being carried out near the tree with working platform set up adjacent to the tree. The Contractor was recommended to remove the working platform which may affect the growth of the tree;
			• To provide further protection measures (e.g. erect temporary shelter) to the tree during the nearby renovation works;
			• The Contractor should ensure that the nearby renovation works would not cause damage to the tree.

5.4 WASTE MANAGEMENT

Wastes generated from this Project include inert construction and demolition (C&D) materials and non-inert C&D materials. Non-inert C&D materials were made up of wastes such as general refuse and mixed construction waste. With reference to relevant handling records and trip tickets of this Project, the quantities of different types of waste generated in the reporting period are summarised in *Table 5.2*. No metal, paper/cardboard packaging or plastic waste was recycled during the reporting period. No chemical waste was collected by licenced chemical waste collector during the reporting period.

Table 5.2 Quantities of Waste Generated from the Project

Month / Year			Qı	ıantity			
-	C&D	C&D	Chemi	cal Waste	Recyc	led materi	als
	Materials (inert) ^(a)	Materials (non-inert) ^(b)	Solid	Liquid	Paper / cardboard	Plastics	Metals
December 2016	29.61 tonnes (c)	69.45 tonnes (d)	0 kg	0 L	0 kg	0 kg	0 kg

Notes:

(a) Inert C&D materials include bricks, concrete, building debris, rubble and excavated soil.

(b) Non-inert C&D materials include general refuse and mixed construction waste which were disposed of at landfill site and/or sorting facilities.

(c) 20.66 tonnes and 8.95 tonnes of inert C&D materials were sent to Chai Wan Public Fill Barging Point and Tseung Kwan O Area 137 Fill Bank, respectively.

(d) 62.3 tonnes and 7.15 tonnes of non-inert C&D materials were disposed of at SENT Landfill and Tseung Kwan O Area 137 Sorting Facility, respectively.

6 ENVIRONMENTAL SITE INSPECTION

Joint environmental site inspection was conducted by the representatives of the Contractor, IEC and the ET in the reporting period on 15 December 2016. There was no non-compliance recorded during the site inspection.

Follow-up Actions for the Last Site Audit

• Nil.

Observations and Recommendations of this Reporting Month

• Nil.

7 ENVIRONMENTAL NON-CONFORMANCE

7.1 SUMMARY OF MONITORING EXCEEDANCE

No exceedance of the Action or Limit Level of construction noise or Alert, Alarm and Action Levels of vibration was recorded during the reporting period.

7.2 SUMMARY OF ENQUIRY

No enquiry was recorded during the reporting period.

7.3 SUMMARY OF NON-COMPLIANCE

No environmental non-compliance event was recorded during the reporting period. One non-compliance report related to the character defining elements, historic buildings and structures was issued during the reporting period. The non-compliance report is presented in *Annex M*.

7.4 SUMMARY OF ENVIRONMENTAL COMPLAINT

No complaint was received during the reporting period. The cumulative number of complaints is presented in *Annex K*.

7.5 SUMMARY OF ENVIRONMENTAL SUMMONS AND SUCCESSFUL PROSECUTION

No summons/prosecution was received during the reporting period.

8.1 KEY ISSUES FOR THE COMING MONTH

Construction works at the CPS site have resumed except for Block 4. Works to be undertaken for the coming monitoring period are summarised in *Table 8.1*.

Table 8.1Construction Works to be Undertaken in the Coming Month

Work to be Undertaken

- Hard landscape construction;
- Timber elements repair and replacement at Blocks 1, 2, 6 and 7;
- Metal works installation at Blocks 8 and 9;
- External façade repair at Blocks 3, 8, 10, 13, 14 and 17;
- Fitting out works at Blocks 1, 17, Arbuthnot Wing and Old Bailey Wing;
- E&M fixing at Blocks 6, 7, 9, 11, 12, 15, Arbuthnot Wing and Old Bailey Wing; and
- Footbridge construction.

Potential environmental impacts arising from the above construction activities are mainly associated with dust, construction noise, site runoff and waste management.

8.2 MONITORING SCHEDULE FOR THE NEXT MONTH

The tentative schedule of noise monitoring for the next reporting period is presented in *Annex D*.

8.3 CONSTRUCTION PROGRAMME FOR THE NEXT MONTH

The most updated construction programme for the Project is presented in *Annex I*.

9 CONCLUSIONS

The *Environmental Monitoring and Audit (EM&A) Report* presents the EM&A works undertaken during the period from 1 to 31 December 2016 in accordance with EM&A Manual and the requirement under EP-408/2011/C.

No exceedance of the Action or Limit Level of construction noise was recorded at designated monitoring stations during the reporting period.

No exceedance of Alert, Alarm and Action Levels of vibration was recorded during the reporting period.

No enquiry was received during the reporting period.

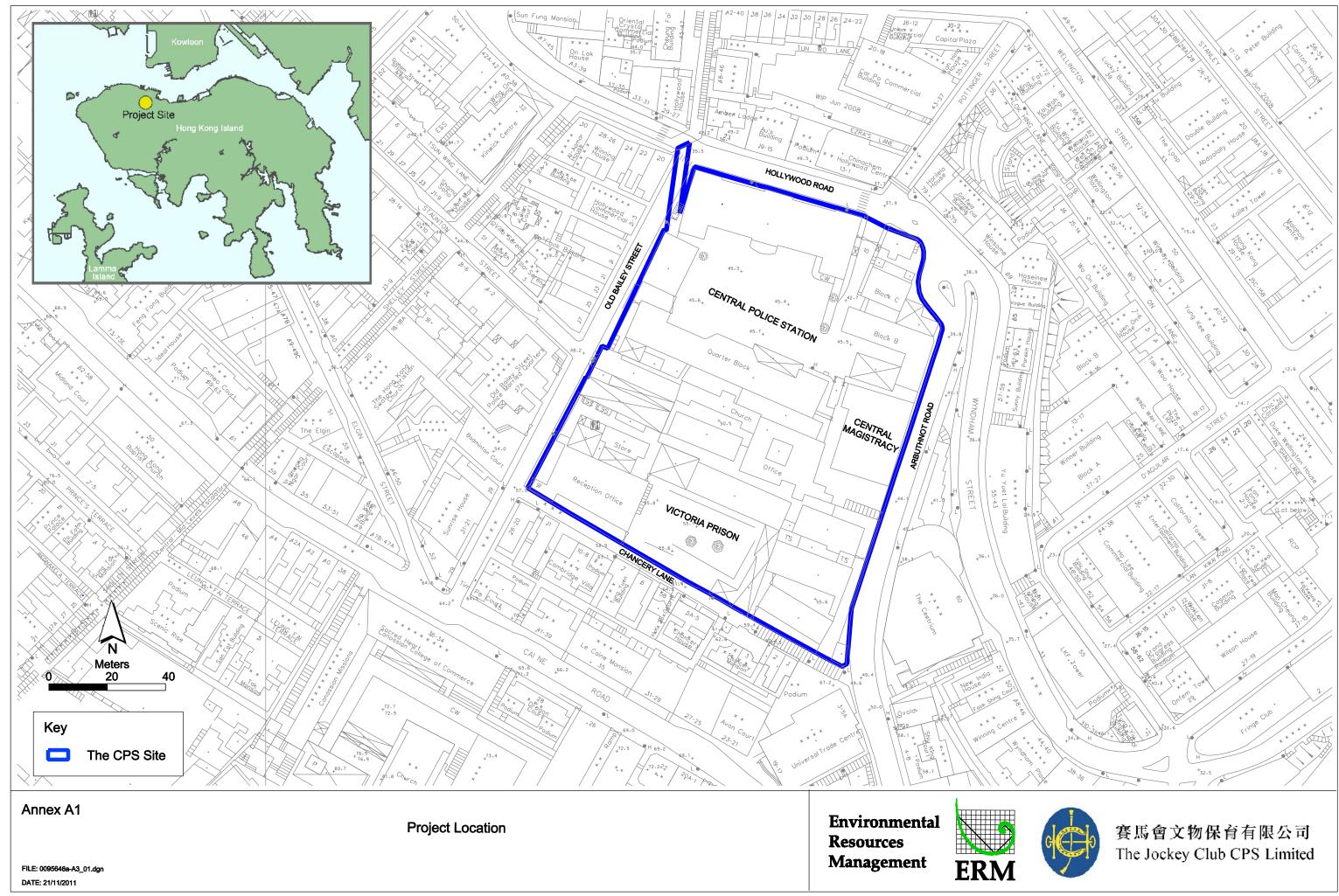
No environmental non-compliance event was recorded during the reporting period. One non-compliance report related to the character defining elements, historic buildings and structures was issued during the reporting period.

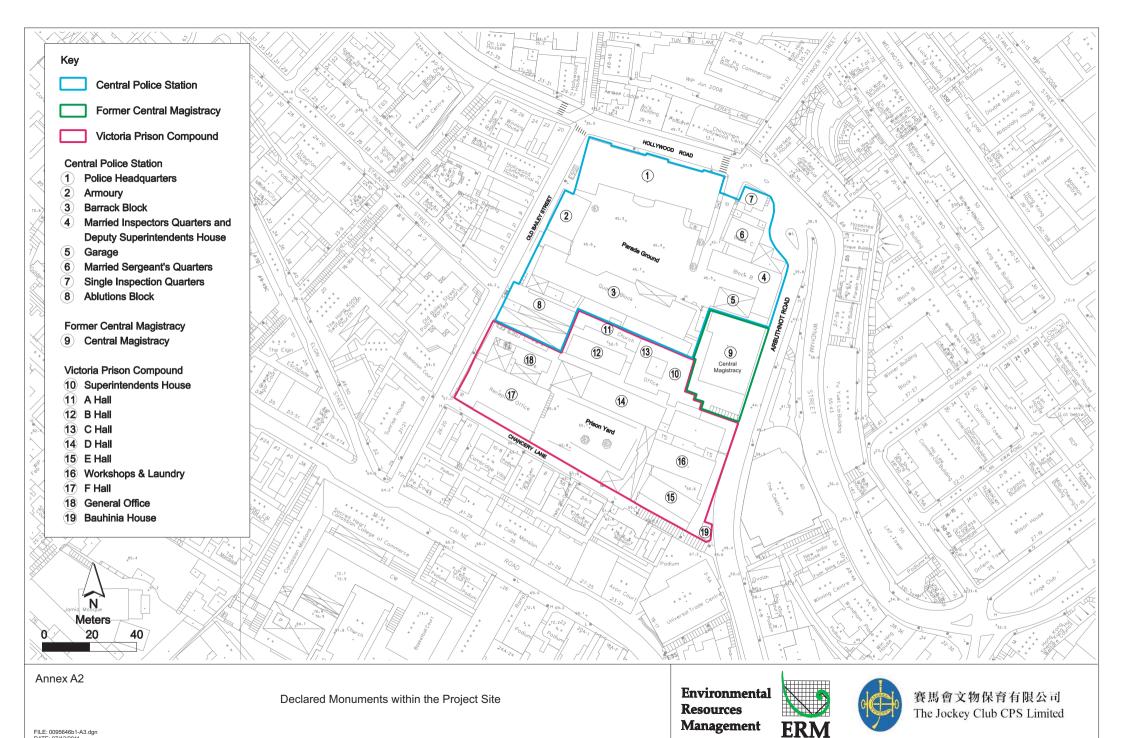
No complaint was received during the reporting period.

No summons/prosecution was received during the reporting period.

The ET will keep track on the EM&A programme to ensure compliance of environmental requirements and the proper implementation of all necessary mitigation measures. Annex A

Locations of Works Areas and the Surroundings





FILE: 0095646b1-A3.dgn DATE: 07/12/2011





- 1. E&M Installation / Opening / Conduit Transformer delivery and installation
- 2. Excavation
- 3. Internal Building Works
- 4. Permanent Steel Works Erection
- 5. Upgrading
- 6. Roof Replacement Works / New Roof / Repair
- 7. Basement Construction
- 8. Structure A&A Works
- 9. Repair Works to Timber Window, Door, Structure, Floor and Metal Elements
- **10. Demolition Works**
- 11. Facade Works / Link Bridage Repair
- **12. New Structure Construction**
- 13. Balcony Repair
- 14. Paint Stripping and Plastering Works
- 15. Core Wall Construction
- 16. Utilities Diversion and Carriageway
- 17. PBR
- 18. Removal of Needle Beams
- 19. U/G Drainage
- 20. Service trench construction
- 21. Demolition of concrete block
- 22. New Balcony Construction
- 23. Construction of terminal Manhole
- 24. Emergency Works for collasped building and BD inspection
- 25. Fitting Out Works / E&M Fixing



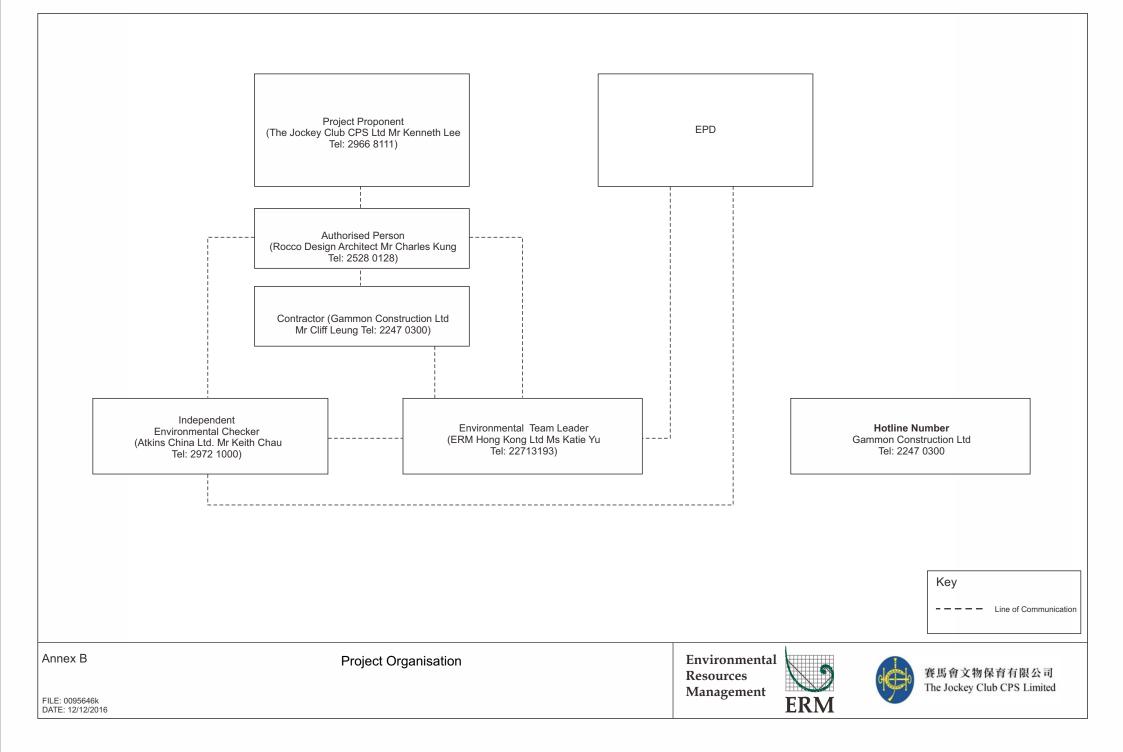
Drawing Title

SITE LAYOUT PLAN

Drawn	Scale N.T.S.
Designed	Status Marked for Enguiry & Complaint log
Checked	(CPS/E&C/09)
Approved	Drawing No.
CAD Ref	

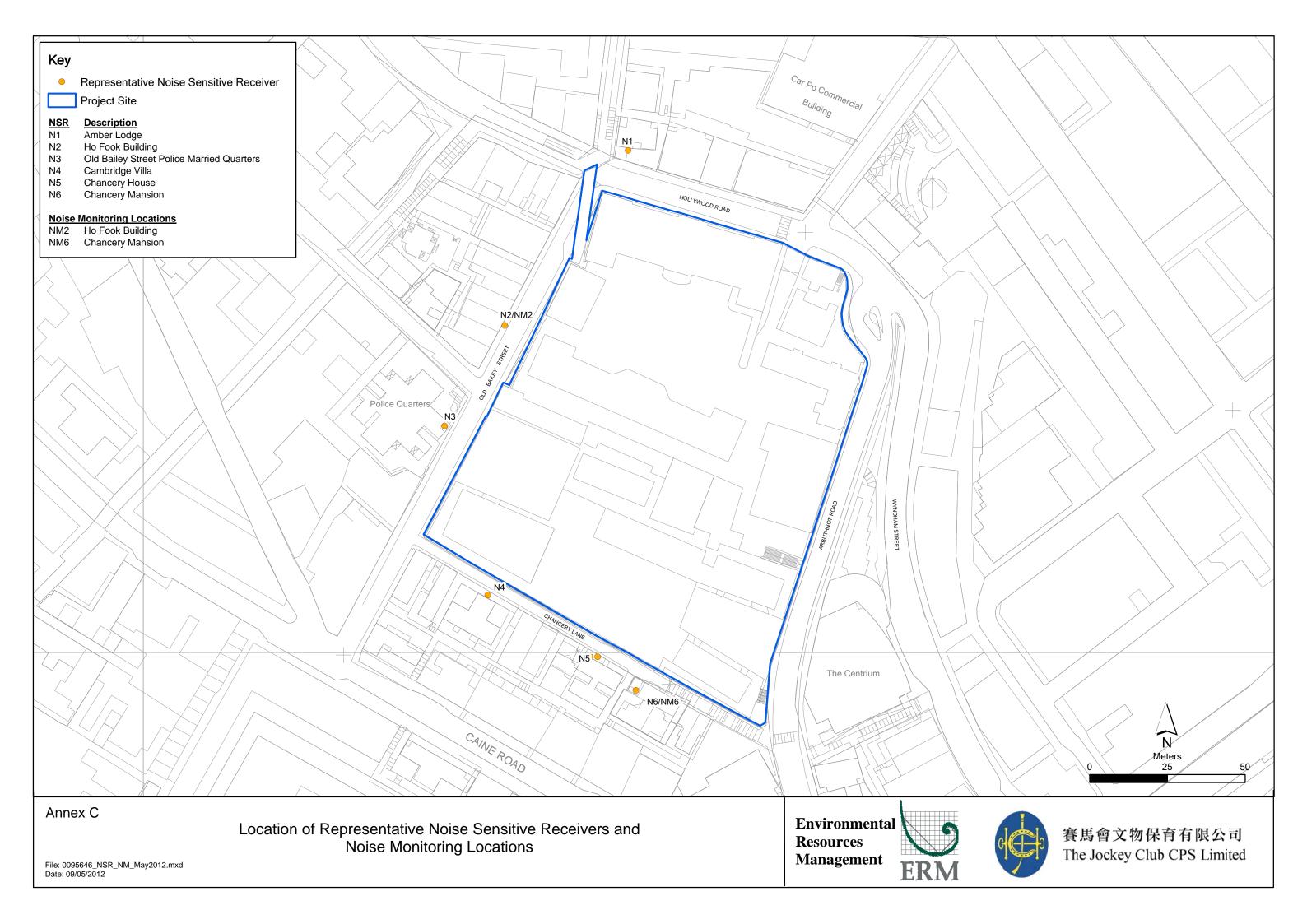
Annex B

Project Organization Chart and Contact Detail



Annex C

Locations of Noise Monitoring Stations and Noise Sensitive Receivers



Annex D

Monitoring Schedule of the Reporting Period and Next Month

Central Police Station Compound Conservation and Revitalisation (Ho Fook Building - NM2 & Chancery Mansion - NM6) Monitoring Schedule for Reporting Month - December 2016

Sunday	Monday	Tuesday	Wednesday	Thursday	Friday	Saturday
				01-Dec	02-Dec	03-Dec
04-Dec	05-Dec	06-Dec	07-Dec	08-Dec	09-Dec	10-Dec
		Noise Monitoring at NM2 & NM6				
11-Dec	12-Dec	13-Dec	14-Dec	15-Dec	16-Dec	17-Dec
	12-060	10-Dec	14-Dec	10-Dec		
	Noise Monitoring at NM2 & NM6				Noise Monitoring at NM2 & NM6	
18-Dec	19-Dec	20-Dec	21-Dec	22-Dec	23-Dec	24-Dec
				Noise Monitoring at NM2 & NM6		
25-Dec	26-Dec	27-Dec	28-Dec	29-Dec	30-Dec	31-Dec
	Public Holiday	Public Holiday	Noise Monitoring at NM2 & NM6			

Central Police Station Compound Conservation and Revitalisation (Ho Fook Building - NM2 & Chancery Mansion - NM6) Monitoring Schedule for Next Reporting Month - January 2017

Sunday	Monday	Tuesday	Wednesday	Thursday	Friday	Saturday
01-Jan	02-Jan	03-Jan	04-Jan	05-Jan	06-Jan	07-Jan
	Public Holiday	Noise Monitoring at NM2 & NM6				
08-Jan	09-Jan	10-Jan	11-Jan	12-Jan	13-Jan	14-Jan
	Noise Monitoring at NM2 & NM6					Noise Monitoring at NM2 & NM6
15-Jan	16-Jan	17-Jan	18-Jan	19-Jan	20-Jan	21-Jan
					Noise Monitoring at NM2 & NM6	
22-Jan	23-Jan	24-Jan	25-Jan	26-Jan	27-Jan	28-Jan
				Noise Monitoring at NM2 & NM6		Public Holiday
29-Jan	30-Jan	31-Jan				
	Public Holiday	Public Holiday				

Annex E

Calibration Reports for Calibrators and Sound Level Meters



0

Sun Creation Engineering Limited

Calibration and Testing Laboratory

Certificate of Calibration 校正證書

Certificate No.: C166691 證書編號

Manufacturer / 製 Model No. / 型號 Serial No. / 編號 Supplied By / 委討	ž : :	(Job No. / 序引編號: IC16- Acoustic Calibrator Casella CEL-120/1 3421612 Envirotech Services Co. Room 113, 1/F, My Loft, 9 He New Territories, Hong Kong	s.	201
TEST CONDIT Temperature / 溫 Line Voltage / 電	度: (23	式條件 3 ± 2)°C	Relative Humidity / 相對濕度 : (55 =	± 20)%
TEST SPECIFIC		/測試規範		
DATE OF TEST	Г/測試日期	月 : 30 November 2016		
The results do no	to the parti of exceed ma	cular unit-under-test only. nufacturer's specification.	-	
The results are de	etailed in the	e subsequent page(s).		
The test equipme - The Governme	ent used for ent of The H ologies / Ke varz Laborat	calibration are traceable to Nati ong Kong Special Administrati ysight Technologies ory, Germany	onal Standards via : ve Region Standard & Calibration Laboratory	
The test equipme - The Governme - Agilent Techno - Rohde & Schw	ent used for ent of The H ologies / Ke varz Laborat	calibration are traceable to Nati ong Kong Special Administrati ysight Technologies ory, Germany		

本證書所載校正用之測試器材均可溯源至國際標準。局部複印本證書需先獲本實驗所書面批准。



Sun Creation Engineering Limited

Calibration and Testing Laboratory

Certificate of Calibration 校正證書

Certificate No. : C166691 證書編號

1

3

- 1. The unit-under-test (UUT) was allowed to stabilize in the laboratory for over 12 hours before the commencement of the test.
- 2. The results presented are the mean of 3 measurements at each calibration point.
- 3. Test equipment :

Equipment ID	Description	Certificate No.
CL130	Universal Counter	C163709
CL281	Multifunction Acoustic Calibrator	PA160023
TST150A	Measuring Amplifier	C161175

- 4. Test procedure : MA100N.
- 5. Results :
- 5.1 Sound Level Accuracy

UUT Nominal Value	Measured Value (dB)	Mfr's Spec. (dB)	Uncertainty of Measured Value (dB)
94 dB, 1 kHz	94.1	± 0.25	± 0.2
114 dB, 1 kHz	114.1		

5.2 Frequency Accuracy

UUT Nominal Value	Measured Value	Mfr's	Uncertainty of Measured Value
(kHz)	(kHz)	Spec.	(Hz)
1	1.000 0	$1 \text{ kHz} \pm 5 \text{ Hz}$	± 0.1

Remark : The uncertainties are for a confidence probability of not less than 95 %.

Note :

Only the original copy or the laboratory's certified true copy is valid.

The values given in this Certificate only relate to the values measured at the time of the test and any uncertainties quoted will not include allowance for the equipment long term drift, variations with environment changes, vibration and shock during transportation, overloading, mis-handling, or the capability of any other laboratory to repeat the measurement. Sun Creation Engineering Limited shall not be liable for any loss or damage resulting from the use of the equipment.

The test equipment used for calibration are traceable to the Nation Standards as specified in this certificate. This certificate shall not be reproduced except in full, without the prior written approval of this laboratory.

本證書所載校正用之測試器材均可溯源至國際標準。局部複印本證書需先獲本實驗所書面批准。



Sun Creation Engineering Limited

Calibration and Testing Laboratory

Certificate of Calibration 校正證書

Certificate No. : C166692 證書編號

Description / 儀器 Manufacturer / 製製 Model No. / 型號 Serial No. / 編號 Supplied By / 委討	名稱 : 造商 : :	(Job No. / 序引編號: IC16-2717 Sound Level Meter Casella CEL-633A 3521757 Envirotech Services Co. Room 113, 1/F, My Loft, 9 Hoi W New Territories, Hong Kong)16
TEST CONDITIO Temperature / 溫月 Line Voltage / 電風	芰: (2	式條件 3 ± 2)°C	Relative Humidity / 相對濕度 : (55 ± 20)%
TEST SPECIFIC Calibration check	ATIONS	/ 測試規範		
DATE OF TEST	/ 測試日期	期 : 30 November 2016		ų
TEST RESULTS			-	
The results do not	exceed ma	cular unit-under-test only. anufacturer's specification. e subsequent page(s).		
- The Governmen	t of The H ogies / Ke rz Laborat	ysight Technologies tory, Germany	Standards via : gion Standard & Calibration Laboratory	
Tested By 測試	: _	H T Wong Technical Officer		
		2		



Sun Creation Engineering Limited

Calibration and Testing Laboratory

Certificate of Calibration 校正證書

Certificate No. : C166692 證書編號

- 1. The unit-under-test (UUT) was allowed to stabilize in the laboratory for over 12 hours, and switched on to warm up for over 10 minutes before the commencement of the test.
- 2. Self-calibration using the Casella Acoustic Calibrator CEL-120/1, S/N : 3421612 was performed before the test.
- 3. The results presented are the mean of 3 measurement at each calibration point.
- 4. Test equipment :

Equipment ID	Description	Certificate No.
CL280	40 MHz Arbitrary Waveform Generator	C160077
CL281	Multifunction Acoustic Calibrator	PA160023

- 5. Test procedure : MA101N.
- 6. Results :
- 6.1 Sound Pressure Level
- 6.1.1 Reference Sound Pressure Level

UUT Setting		Applied Value		UUT	IEC 61672 Class 1
Time	Frequency	Level	Freq.	Reading	Spec.
Weighting	Weighting	(dB)	(kHz)	(dB)	- (dB)
L _F	A	114.00	1	113.7	± 1.1

6.1.2 Linearity

UUT Setting		Applied Value		UUT
Time Weighting	Frequency Weighting	Level (dB)	Freq. (kHz)	Reading (dB)
L _F	A	114.00	1	113.7 (Ref.)
		104.00		103.7
1		94.00		93.5

IEC 61672 Class 1 Spec. : \pm 0.6 dB per 10 dB step and \pm 1.1 dB for overall different.

6.2 Time Weighting

UUT Setting Applied Value		UUT Setting		UUT	IEC 61672 Class 1
Time	Frequency	Level	Freq.	Reading	Spec.
Weighting	Weighting A	(dB) 114.00	(kHz)	(dB) 113.7	(dB) Ref.
L _F L _s	A	117.00	•	113.7	± 0.3

The test equipment used for calibration are traceable to the Nation Standards as specified in this certificate. This certificate shall not be reproduced except in full, without the prior written approval of this laboratory.

本證書所載校正用之測試器材均可溯源至國際標準。局部複印本證書需先獲本實驗所書面批准。

Sun Creation Engineering Limited – Calibration & Testing Laboratory c/o 4/F, Tsing Shan Wan Exchange Building, 1 Hing On Lane, Tuen Mun, New Territories, Hong Kong 輝創工程有限公司 – 校正及檢測實驗所 c/o 香港新界屯門興安里一號青山灣機樓四樓 Tel/電話: 2927 2606 Fax/傳真: 2744 8986 E-mail/電郵: callab/@suncreation.com Website'網址: www.suncreation.com



Sun Creation Engineering Limited

Calibration and Testing Laboratory

Certificate of Calibration 校正證書

Certificate No. : C166692 證書編號

6.3 Frequency Weighting

6.3.1 A-Weighting

UUT	Setting	App	lied Value	UUT	SIEC 61672 Class 1
Time Weighting	Frequency Weighting	Level (dB)	Freq.	Reading (dB)	Spec. (dB)
L _F			63 Hz	87.4	-26.2 ± 1.5
		125 Hz	97.5	-16.1 ± 1.5	
			250 Hz	105.0	-8.6 ± 1.4
			500 Hz	110.4	-3.2 ± 1.4
			1 kHz	113.7	Ref.
			2 kHz	114.9	$+1.2 \pm 1.6$
			4 kHz	114.6	$+1.0 \pm 1.6$
			8 kHz	112.2	-1.1(+2.1;-3.1)
			12.5 kHz	108.1	-4.3(+3.0;-6.0)

6.3.2 C-Weighting

UUT	Setting	App	lied Value	UUT	IEC 61672 Class 1
Time	Frequency	Level	Freq.	Reading	Spec.
Weighting	Weighting	(dB)		(dB)	(dB)
L _F	С	94.00	63 Hz	112.8	-0.8 ± 1.5
			125 Hz	113.5	-0.2 ± 1.0
			250 Hz	113.7	0.0 ± 1.0
			500 Hz	113.7	0.0 ± 1.0
			1 kHz	113.7	Ref.
			2 kHz	113.5	-0.2 ± 1.0
			4 kHz	112.8	-0.8 ± 1.0
			8 kHz	110.4	-3.0 (+1.5 ; -3.0)
			12.5 kHz	106.2	-6.2 (+3.0 ; -6.0)

The test equipment used for calibration are traceable to the Nation Standards as specified in this certificate. This certificate shall not be reproduced except in full, without the prior written approval of this laboratory.

本證書所載校正用之測試器材均可溯源至國際標準。局部複印本證書需先獲本實驗所書面批准。



Sun Creation Engineering Limited

Calibration and Testing Laboratory

Certificate of Calibration 校正證書

Certificate No. : C166692 證書編號

Remarks : - UUT Microphone Model No. : CEL-251 & S/N : 1950

- Mfr's Spec. : IEC 61672 Class 1 - Uncertainties of Applied Value : 114 dB : 63 Hz - 125 Hz $: \pm 0.45 \, dB$ 250 Hz - 500 Hz : ± 0.40 dB 1 kHz : ± 0.30 dB 2 kHz - 4 kHz : ± 0.45 dB 8 kHz $: \pm 0.55 \, dB$ 12.5 kHz $:\pm 0.80 \text{ dB}$ 104 dB : 1 kHz $: \pm 0.10 \text{ dB}$ (Ref. 114 dB) 94 dB : 1 kHz $:\pm 0.10 \text{ dB}$ (Ref. 114 dB)

- The uncertainties are for a confidence probability of not less than 95 %.

Note :

Only the original copy or the laboratory's certified true copy is valid.

The values given in this Certificate only relate to the values measured at the time of the test and any uncertainties quoted will not include allowance for the equipment long term drift, variations with environment changes, vibration and shock during transportation, overloading, mis-handling, or the capability of any other laboratory to repeat the measurement. Sun Creation Engineering Limited shall not be liable for any loss or damage resulting from the use of the equipment.

The test equipment used for calibration are traceable to the Nation Standards as specified in this certificate. This certificate shall not be reproduced except in full, without the prior written approval of this laboratory.

Annex F

Event / Action Plans for Noise

Annex F Event and Action Plan for Noise

Event				Ac	tion			
	En	vironmental Team (ET)		dependent Environmental necker (IEC)	A	uthorised Person (AP)	C	ontractor
Action Level	1. 2. 3. 4. 5.	Notify IEC and Contractor; Carry out investigation; Report the results of investigation to the IEC, AP and Contractor; Discuss with the Contractor and formulate remedial measures; Increase monitoring frequency to check mitigation effectiveness.	 1. 2. 3. 	Review the analysed results submitted by the ET; Review the proposed remedial measures by the Contractor and advise the AP accordingly; Supervise the implementation of remedial measures.	 1. 2. 3. 4. 	Confirm receipt of notification of failure in writing; Notify Contractor; Require Contractor to proposed remedial measures for the analysed noise problem; Ensure remedial measures are properly implemented.	1. 2.	Submit noise mitigation proposals to IEC; Implement noise mitigation proposals.
Limit Level	 1. 2. 3. 4. 5. 6. 7. 8. 	Identify source; Inform IEC and AP; Repeat measurements to confirm findings; Increase monitoring frequency; Carry out analysis of Contractor's working procedures to determine possible mitigation to be implemented; Inform IEC, AP and EPD the causes and actions taken for the exceedances; Assess effectiveness of Contractor's remedial actions and keep IEC, EPD and AP informed of the results; If exceedance stops, cease additional monitoring.		Discuss amongst AP, ET, and Contractor on the potential remedial actions; Review Contractors remedial actions whenever necessary to assure their effectiveness and advise the AP accordingly; Supervise the implementation of remedial measures.	 1. 2. 3. 4. 5. 	Confirm receipt of notification of failure in writing; Notify Contractor; Require Contractor to propose remedial measures for the analysed noise problem; Ensure remedial measures properly implemented; If exceedance continues, consider what portion of the work is responsible and instruct the Contractor to stop that portion of work until the exceedance is abated.	 1. 2. 3. 4. 5. 	Take immediate action to avoid further exceedance; Submit proposals for remedial actions to IEC within 3 working days of notification; Implement the agreed proposals; Resubmit proposals if problem still not under control; Stop the relevant portion of works as determined by the AP until the exceedance is abated.

Annex G

Summary of Implementation Status

Annex G Implementation Schedule for Environmental Protection Measures

EIA Ref.	EM&A Ref.	Recommended Mitigation Measures	Location	When to Implement the Measure	Status
Cultur	al Heritag	ge			
S3.9.1	S3.2.6	Subject to the outcome of the archaeological investigation, if archaeological deposits are identified to be impacted by the proposed development, appropriate mitigation measures will be recommended and agreed with AMO.	In accordance with the recommendations in the Archaeological Action Plan (AAP) issued on 21 Dec 11 and approved on 30 Dec 11 by AMO	During detailed design and construction	
S3.9.2	S3.3.1	<u>Vibration Monitoring</u> A baseline condition survey and baseline vibration impact will be conducted by a specialist for the approval of AMO and Buildings Department prior to commencement of the construction works to define the vibration control limits and recommend a vibration monitoring proposal for the concerned historic buildings and structures in and outside CPS for AMO's prior approval before commencement of the construction works.	Historic buildings and structures in CPS, the granite walls at Old Bailey Street and the proposed Grade 3 historic building (No. 20 Hollywood Road)	During detailed design and construction	~
53.9.2	53.3.3	<u>Compliance of the Approved Measures and Auditing</u> Staff training by an experience building conservation expert or relevant competent person(s) in the environmental team of the project should be provided to the on-site staffs, contractors, sub-contractors and workers of the project before commencement of works to ensure their full understanding of the approved protection schedule, restoration proposal and work methodologies related to cultural heritage, and their respective responsibilities in the implementation of the environmental protection measures. Regular site audit for cultural heritage should be carried out in the construction phase by an experience building conservation expert in the environmental team ("the Heritage Checker") to investigate the site practice of the contractors and workers and their compliance of the approved work methodologies with respect of conservation works, mitigations for cultural heritage and any related works. A detailed	Whole site	Prior to and during construction	\Leftrightarrow

EIA Ref.	EM&A Ref.	Recommended Mitigation Measures	Location	When to Implement the Measure	Status
		proposal of the regular audit such as methodology (e.g. performance and monitoring indicators, control tools, frequency of the audit, etc.) and the conservation professionals to be engaged should be agreed with AMO prior to work commencement. The Heritage Checker shall also attend the regular site meetings with			
		AMO and report the compliance and effectiveness of the mitigation measures for cultural heritage.			
S3.9.3	S3.3.4	<u>Archival Recording</u> An archival recording should be conducted to provide a detailed reference for the update of the Conservation Management Plan and inventory of historical features of the monuments, the preparation of as- built drawings showing the condition of the historic buildings and structures after the completion of the construction works. These archival records will be a reference source for future maintenance of the character defining elements, conservation of the monuments, interpretation and conservation education of the Site. The archival recording shall include but not limit to the video and photographic recording on the detailed process of the repair trials for different kinds of historical features, conservation works of character defining elements and historic fabrics of the monuments, and a written records of any new changes to the detailed design made in the construction phase illustrate with photos and drawings. A full set of the archives records (including both hard and soft copies) should be submitted to the AMO for approval after the work completion for record purpose. Any new findings related to the conservation of built heritage in the Site identified during the detailed design stage and construction phases shall be properly recorded in details for notification to the AMO and update of the Conservation Management Plan.	Whole Site	During detailed design, construction and prior to operation	N/A – Archival recording will be conducted at later stage.
S3.7.3	-	<u>General Construction Methods</u> Prior to the commencement of the modification/refurbishment works at an existing building or structure (e.g. masonry walls near the Old Bailey Wing), a site survey will be carried out by the design team, and all building dimensions and levels of the building/structure shown will be	Whole site	During construction	At around 10:05pm on 29 May 2016, the northwest corner of Block 4 partially collapsed. The collapsed area includes northwest corner roof, west elevation façade wall, north elevation façade wall west part, 1/F and 2/F verandah west part, 2/F

	EM&A Ref.	Recommended Mitigation Measures	Location	When to Implement the Measure	Status
S3.7.1 & 3.7.2		checked and confirmed by the contractor. Non-percussive piling methods will be adopted for the construction of the foundation for the new buildings. Protective and precaution measures to the existing buildings and structure adjacent to the work area (including the proposed Grade 3 historic building (No. 20 Hollywood road) and the granite boundary walls between the Ablutions Block of the police station (building no. 08) and the General Office of the prison area (building no. 18) which is adjacent to the new construction of the Old Bailey Wing and for an old granite walls at Old Bailey Street within 15m from the new construction) shall be provided to avoid damage to the existing features and to safeguard the structural integrity during the course of construction. Small scale handheld pneumatic tools with minimal vibration impact to the existing buildings/ structures are selected so as to have a better logistic and handling at the existing buildings and structures, which usually have only narrow working areas. In cases of the local demolition of structural elements, demountable platforms will be erected to temporarily support the affected area and divert the loading from above to avoid instability and create excessive cracking and settlement of the building/structure. Implementation and update of the Conservation Management Plan (CMP). Any new findings related to the conservation of the built heritage in the site identified during the detailed design and construction, a cartographic and photographic recording on the restored historic buildings, historic features and the site shall be conducted and the following records shall be included into the CMP as appendices for updating and record purpose: • one set of measured drawings and photographic records showing the as-built condition of historic buildings and structures; and • an updated inventory list of the historic features together with the cross referenced location plans and photo records. One set of updated CMP shall be submitted to the AMO for approval before	Whole site	During detailed design, construction, post- construction and operation	west balcony, floor structure in room 04/5/03. Temporary propping has been undertaken to prevent further collapse. Construction works have resumed except Block 4.

EIA Ref.	EM&A Ref.	Recommended Mitigation Measures	Location	When to Implement the Measure	Status
Landsca	pe & Visi	ıal		1	
S4.7.27	-	In-situ Tree Protection - Cordon Zone (CZ)	Whole site	During construction	\checkmark
		Cordon off each tree along its drip line (below the crown) with a chain- link fencing of 2.5 m height with padlocked gate, allowing limited access to area only to authorized persons. The base of the perimeter fence will be sealed up to 30 cm height to ensure that no construction drainage water will enter. If grouting is to be conducted less than 5 m from the edge of the CZ, a waterproof membrane will be installed below the ground to a depth of 1.5 m on the outer edge of the CZ to prevent the subsurface lateral movement of contaminated construction			
S4.7.2	-	wastewater from intruding the soil inside the CZ. In-situ Tree Protection - Advanced & Phased Root Pruning	Whole site	During construction	N/A – no root pruning has been conducted yet
		All edges of the CZ that will be affected by excavation will undergo root pruning by a trained arborist or horticulturist, in advance of the earth work. The entire affected length of the CZ, plus 3 m additional length at both ends, shall be designated as the root pruning segment (RPS). The require trench will be opened manually in the RPS, be 1.5 m deep and 1 m wide, and closed on the same day after pruning with a good soil mix. All roots with a diameter >20 mm encountered in the course of trench opening shall be cut flushed with the inner wall of the trench. If the RPS exceeds one-quarter of the CZ circumference, the root pruning should be conducted in two stages. Each phase will tackle half of the RPS length. After the first phase, the tree will be allowed to recuperate for not less than four months before the second phase root pruning is conducted. The RPS shall be protected by sheet piles along the outer edge. The rig that installs the piles and the associated operations shall not intrude into the CZ or injure the protected tree.			
S4.7.2	-	In-situ Tree Protection - Foliage cleansing system	Whole site	During construction	\checkmark
		A sprinkler cleansing system will be installed either in the crown of the tree or at a suitable location on an adjacent building to provide the			

EIA Ref.	EM&A Ref.	Recommended Mitigation Measures	Location	When to Implement the Measure	Status
		means to wash the foliage of the accumulated dust when necessary,			
		particularly in the dry season.			
S4.7.2	S4	In-situ Tree Protection - Monthly inspection	Whole site	During construction	\checkmark
		Monthly inspection of affected trees by an experienced and appropriately trained arborist or horticulturist using Form 1 – Tree Group Inspection Form and Form 2 – Tree Risk Assessment Form developed by Development Bureau (http://www.trees.gov.hk/en/doc/TRAGuideline_July2010version_combine.pdf) or a form designed by a tree expert and approved by Tree Management Office. All irregularities that deviate from the recommended tree protection measures, or could impose deleterious impacts on the protected trees, must be reported to the authorized person or the tree expert within two days.			
S4.7.2	-	<u>Light Control</u> Control of night-time lighting shall be implemented to minimise impact to adjacent VSRs.	Whole site	During construction and operation	\checkmark
S4.7.2	S4	Compensatory Tree Planting A new planting site has been identified for compensatory tree planting in the Parade Ground. The planting is to compensate for felling of T10 and T10a. The existing tree site will be enlarged to become a wide tree strip to accommodate the compensatory trees. The entire strip of land that accommodates T1 to T4 should be revamped to improve the soil condition for future tree growth. The new tree strip should be 4 m wide and covered by porous unit pavers to permit the entry of rain and irrigation water and air exchange between the soil and the atmosphere. The unit pavers should be supported by small columns to create a vault-like structure so as to avoid compaction of the underlying soil due to pedestrian trampling. The unit pavers will be movable to provide access to the soil underneath so that fertilizers and conditioners could be added on a	At identified compensatory tree planting location at the Parade Ground	During detailed design and construction	N/A – Compensatory Tree Planting will be conducted at later stage.

EIA Ref.	EM&A Ref.	Recommended Mitigation Measures	Location	When to Implement the Measure	Status
		regular basis. The air conditioner unit currently located near the proposed planting site should also be removed. This new tree planting site should also be provided with proper irrigation. Pursuant to the "Environment, Transport and Works Bureau Technical Circular (Works) No. 3/2006 Tree Preservation", the compensation ratio should preferably be 1:1 according to trunk girth. An aggregate DBH			
		of the new trees would be 60cm, the rate of compensation is beyond the requirements The replacement trees should be planted in accordance with the requirement of the landscape proposal approved by the Planning Department.			
S4.7.2	S4	<i>Existing Granite Revetment Wall</i> The inner stone face along the southern wall of the Site shall be preserved to its original historical appearance.	Inner Southern Wall	During detailed design and construction	\checkmark
S4.7.2	-	<u>New Custom Paving</u> New, Patterned, High Quality, Concrete Custom Pavers should replace most of the existing paving in the open spaces.	Whole site	During detailed design and construction	N/A – No custom paving was conducted during the reporting month.
S4.7.2	S4	<u>In-situ Tree Protection - Quarterly inspection</u> Quarterly Inspection of affected and newly planted trees by an experienced and appropriately trained arborist or horticulturist using Form 1 – Tree Group Inspection Form and Form 2 – Tree Risk Assessment Form developed by Development Bureau (<i>http://www.trees.gov.hk/en/doc/TRAGuideline_July2010version_combine.pdf</i>) or a form designed by a tree expert and approved by Tree Management Office for a period of 12 months after construction.	Whole site	During post construction and operation	N/A – The quarterly inspection will be conducted at later stage.
Noise	1	-	I		
<i>S5.9</i>	-	The following site practices should be followed during the construction of the Project:	Whole Site	During	\checkmark

EIA Ref.	EM&A Ref.	Recommended Mitigation Measures	Location	When to Implement the Measure	Status
		 Only well-maintained plant will be operated on-site and plant will be serviced regularly during the construction phase; Silencers or mufflers on construction equipment will be utilised and will be properly maintained during the construction phase; Mobile plant, if any, will be sited as far away from NSRs as possible; Machines and plant (such as trucks) that may be in intermittent use will be shut down between work periods or will be throttled down to a minimum; Plant known to emit noise strongly in one direction will, wherever possible, be orientated so that the noise is directed away from the nearby NSRs; and Material stockpiles and other structures will be effectively utilised, wherever practicable, in screening noise from on-site construction activities. 		construction	
<i>S5.9</i>	-	Noise insulating sheet would be adopted for certain PME (eg drill rig, excavator for demolition of existing structures, etc). The noise insulating sheet should be deployed such that there would be no opening or gaps on the joints.	Whole Site	During construction	N
<i>S5.9</i>	-	Use temporary noise barriers to mitigate the noise impact arising from the construction works, particularly for low-rise NSRs. Movable noise barriers of 3 m in height with skid footing should be used and located within a few metres of stationary plant and mobile plant such that the line of sight to the NSR is blocked by the barriers. The length of the barrier should be at least five times greater than its height. The noise barrier material should have a superficial surface density of at least 7 kg m ⁻² and have no openings or gaps.	Whole Site	During construction	V
<i>S5.9</i>	-	Use quiet PME as far as practicable to mitigate the construction noise impact.	Whole Site	During construction	1
<i>S5.9</i>	-	Scheduling of construction activities with identified grouping of PMEs.	Whole Site	During construction	√
S5.11	S5	Weekly noise monitoring will be undertaken at the representative NSRs N2 Ho Fook Building and N5 Chancery House. Monthly site audits will be conducted to ensure that the recommended mitigation measures	Whole Site	During construction	1

EIA Ref.	EM&A Ref.	Recommended Mitigation Measures	Location	When to Implement the Measure	Status
		are properly implemented during the construction stage.			
Air Qu	ality		·		
S6.8.1	-	Dust control measures stipulated in the <i>Air Pollution Control</i> (<i>Construction Dust</i>) <i>Regulation</i> will be implemented during the construction phase to control the potential fugitive dust emissions.	Whole Site	During construction	√
S6.8.1	-	In particular: Temporary stockpiles of dusty materials will be either covered entirely by impervious sheets; placed in an area sheltered on the top and three sides; or sprayed with water to maintain the entire surface wet at all the time.	Whole Site	During construction	N
S6.8.1	-	Impervious sheet will be provided for skip hoist for material transport.	Whole Site	During construction	√
S6.8.1	-	Vehicle washing facilities will be provided at the designated vehicle exit points.	Whole Site	During construction	\checkmark
S6.8.1	-	Every vehicle will be washed to remove any dusty materials from its chassis and wheels immediately before leaving the worksite.	Whole Site	During construction	\checkmark
S6.8.1	-	Road sections between vehicle-wash areas and vehicular entrances will be paved.	Whole Site	During construction	\checkmark
S6.8.1	-	The load carried by the trucks will be covered entirely to ensure no dust emission from the vehicles.	Whole Site	During construction	\checkmark
S6.8.1	-	Hoarding of not less than 2.4m high from ground level will be provided along the Project Site boundary adjoining a road where the new buildings (Old Bailey Wing and Arbuthnot Wing) will be constructed.	Whole Site	During construction	\checkmark
S6.8.1	-	Stockpiles of more than 20 bags of cement, dry pulverised fuel ash and dusty construction materials will be covered entirely by impervious sheeting sheltered on top and 3-sides.	Whole Site	During construction	√ √
S6.8.1	-	An effective dust screen will be provided to enclose scaffolding, if required, from the ground floor level of building for construction of superstructure of the new buildings.	Whole Site	During construction	√ √

EIA Ref.	EM&A Ref.	Recommended Mitigation Measures	Location	When to Implement the Measure	Status
S6.8.1	-	Impervious dust screen or sheeting will be implemented for demolition of structures and renovation of outer surfaces of structures that abuts or fronts open area accessible to the public to no less than 1m higher than the highest level of the structure being demolished.	Whole Site	During construction	N
S6.8.1	-	The area at which demolition work takes place will be sprayed with water or dust suppression chemical immediately prior to, during and immediately after the demolition activity.	Area for Demolition Work	During construction	\checkmark
S6.8.1	-	ULSD will be used for all construction plant on-site.	Whole Site	During construction	\checkmark
S6.8.1	-	The engine of the construction equipment or trucks during idling will be switched off.	Whole Site	During construction	\checkmark
S6.8.1	-	Site practices such as regular maintenance and checking of construction equipment deployed on-site will be conducted to avoid any black smoke emissions and to minimise gaseous emissions.	Whole Site	During construction	N/A – Not observed.
S6.10	S3.2	Monthly environmental site audits to ensure that appropriate dust control measures are properly implemented and good construction site practices are adopted throughout the construction period.	Whole Site	During construction	\checkmark
Water (Quality		I		
S7.6	-	Channels, earth bunds or sand bag barriers will be provided on site to direct stormwater to silt removal facilities. The design of silt removal facilities will make reference to the guidelines in <i>Appendix A1</i> of <i>ProPECC PN 1/94</i> . All drainage facilities and erosion and sediment control structures will be inspected on a regular basis and maintained to confirm proper and efficient operation at all times and particularly during rainstorms. Deposited silt and grit will be removed regularly.	Whole Site	During construction	\checkmark
S7.6	-	All drainage facilities and erosion and sediment control structures will be regularly inspected and maintained to ensure proper and efficient operation at all times and particularly following rainstorms. Deposited silt and grit will be removed regularly and disposed of.	Whole Site	During construction	N/A – Not observed.

EIA Ref.	EM&A Ref.	Recommended Mitigation Measures	Location	When to Implement the Measure	Status
S7.6	-	Measures will be taken to reduce the ingress of stormwater into excavation areas. If the excavation of the concrete foundation is to be carried out in wet season, they will be dug and backfilled in short sections wherever practicable. Water pumped out from trenches or foundation excavations will be discharged into stormwater drains via silt removal facilities.	Whole Site	During construction	N/A – Not observed.
S7.6	-	Open stockpiles of excavated and demolition materials will be covered with tarpaulin or similar fabric during rainstorms. Measures will be taken to prevent the washing away of residues, chemicals or debris into any drainage system.	Whole Site	During construction	1
S7.6	-	Manholes (including newly constructed ones) will always be adequately covered and temporarily sealed so as to prevent silt, construction materials or debris being washed into the drainage system.	Whole Site	During construction	N/A – Not observed.
S7.6	-	Precautions will be taken when a rainstorm is imminent or forecasted, and actions to be taken during or after rainstorms are summarised in Appendix A2 of <i>ProPECC PN 1/94</i> . Particular attention will be paid to the control of silty surface runoff during storm events.	Whole Site	During construction	N/A – Not observed.
S7.6	-	All temporary and permanent drainage pipes and culverts provided to facilitate runoff discharge will be adequately designed for the controlled release of stormwater flows. All sediment traps will be regularly cleaned and maintained. The temporary diverted drainage will be reinstated to the original condition when the construction work has finished or the temporary diversion is no longer required.	Whole Site	During construction	N/A – Not observed.
S7.6	-	Vehicle and plant servicing areas, vehicle washing bays and lubrication bays will, as far as possible, be located within roofed areas. The drainage in these covered areas will be connected to foul sewers via a petrol interceptor.	Whole Site	During construction	N/A – Not observed.
S7.6	-	Oil leakage or spillage will be contained and cleaned up immediately. Waste oil will be collected and stored for recycling or disposal.	Whole Site	During construction	N/A – Not observed.
S7.6	-	Waste streams classifiable as chemical wastes will be properly stored, collected and treated.	Whole Site	During construction	\checkmark
S7.6	-	All fuel tanks and chemical storage areas will be provided with locks and be sited on paved areas.	Whole Site	During construction	<>

EIA Ref.	EM&A Ref.	Recommended Mitigation Measures	Location	When to Implement the Measure	Status
S7.6	-	The storage areas will be surrounded by bunds with a capacity equal to 110% of the storage capacity of the largest tank to prevent spilled oil, fuel and chemicals from reaching the receiving waters.	Whole Site	During construction	\checkmark
S7.6	-	The Contractors will prepare guidelines and procedures for immediate clean-up actions following any spillages of oil, fuel or chemicals.	Whole Site	During construction	\checkmark
S7.6	-	Surface runoff from bunded areas will pass through oil/grease traps prior to discharge to the stormwater system	Whole Site	During construction	N/A – Not observed.
S7.6	-	The stormwater discharge from the site will be monitored as part of the routine monitoring under the WPCO licence, if applicable.	Whole Site	During construction	N/A – Not observed.
S7.6	-	The existing toilet facilities of the CPS will be available to the construction workforce. The sewage will be discharged to the public sewer.	Whole Site	During construction	\checkmark
S7.8	S5.2	Monthly site audits of the works areas will be carried out during the construction phase to monitor the environmental performance of the Project and to enable prompt actions to rectify any malpractice which may give rise to water pollution problem.	Whole Site	During construction	\checkmark
Waste I	Manageme	nt		·	·
S8.5	S6.3.1 & Table 6.1	<u>General</u> The Contractor shall apply for and obtain all the necessary waste disposal permits or licences are obtained prior to the commencement of the construction works.	Whole Site	During construction	√
S8.5	-	<u>Management of Waste Disposal</u> The construction contractor will open a billing account with the EPD. Every construction waste or public fill load to be transferred to the Government waste disposal facilities such as public fill reception facilities, sorting facilities, landfills will require a valid "chit" which contains the information of the account holder to facilitate waste transaction recording and billing to the waste producer.	Whole Site	During construction	\checkmark
S8.5	S6.2	A trip-ticket system will also be established to monitor the disposal of construction waste at landfill and to control fly-tipping. The trip-ticket	Whole Site	During construction	\checkmark

EIA Ref.	EM&A Ref.	Recommended Mitigation Measures	Location	When to Implement the Measure	Status
		system will be included as one of the contractual requirements and implemented by the contractor.			
S8.5	S6 & Table 6.1	A recording system for the amount of wastes generated/recycled and disposed of will be established during the construction phase.	Whole Site	During construction	\checkmark
S8.5	S6.3	<u>Reduction of Construction Waste Generation</u> C&D material will be segregated on-site into public fill and construction waste and stored in different containers or skips to facilitate reuse of the public fill and proper disposal of the construction waste. Specific areas of the work site will be designated for such segregation and storage if immediate use is not practicable.	Whole Site	During construction	\checkmark
S8.5	S6	<u>Chemical Waste</u> The contractor will register as a chemical waste producer with the EPD.	Whole Site	During construction and operation	\checkmark
S8.5	S6	 Containers used for storage of chemical waste shall: Be suitable for the substance they are holding, resistant to corrosion, maintained in a good condition, and securely closed; Have a capacity of less than 450 L unless the specifications have been approved by the EPD; and Display a label in English and Chinese in accordance with instructions prescribed in <i>Schedule 2</i> of the <i>Regulations</i>. 	Whole Site	During construction and operation	\checkmark
S8.5	S6	 Storage areas for chemical waste shall: Be clearly labelled and used solely for the storage of chemical waste; Be enclosed on at least 3 sides; Have an impermeable floor and bunding, of capacity to accommodate 110% of the volume of the largest container or 20% by volume of the chemical waste stored in that area, whichever is the greatest; Have adequate ventilation; Be covered to prevent rainfall entering (water collected within the bund must be tested and disposed of as chemical waste, if necessary); and 	Whole Site	During construction and operation	\checkmark

EIA Ref.	EM&A Ref.	Recommended Mitigation Measures	Location	When to Implement the Measure	Status
		 Be arranged so that incompatible materials are appropriately separated. 			
S8.5	S6	A licensed contractor shall be employed to collect chemical waste for delivery to a licensed treatment facility.	Chemical Waste Treatment Centre at Tsing Yi	During construction and operation	\checkmark
S8.5	S6 & Table 6.1	<u>General Refuse</u> General refuse will be stored in enclosed bins separately from construction and chemical wastes. The general refuse will be delivered to the transfer station, separately from construction and chemical wastes, on a daily basis to reduce odour, pest and litter impacts.	Whole site	During construction	√
S8.5	S6	Recycling bins will be provided at strategic locations to facilitate recovery of aluminium can and waste paper from the Site. Materials recovered will be sold for recycling.	Whole site	During construction and operation	\checkmark
S8.5	S6	<u>Staff Training</u> At the commencement of the construction works, training will be provided to workers on the concepts of site cleanliness and on appropriate waste management procedures, including waste reduction, reuse and recycling.	Whole site	Commencement of construction	\checkmark
S8.7	S6.1 & 6.3	Monthly audits of the waste management practices will be carried out during the construction phases to determine if wastes are being managed in accordance with the recommended good site practices. The audits will examine all aspects of waste management including waste generation, storage, recycling, transport and disposal.	Whole site	During construction	\checkmark

Remark:

 $\sqrt{}$ Compliance of Mitigation Measures

<> Compliance of Mitigation but need improvement

x Non-compliance of Mitigation Measures

▲ Non-compliance of Mitigation Measures but rectified by Gammon Construction Ltd

Δ Deficiency of Mitigation Measures but rectified by Gammon Construction Ltd

N/A Not Applicable in Reporting Period

Annex H

Noise Monitoring Results

Annex H Noise Monitoring Results

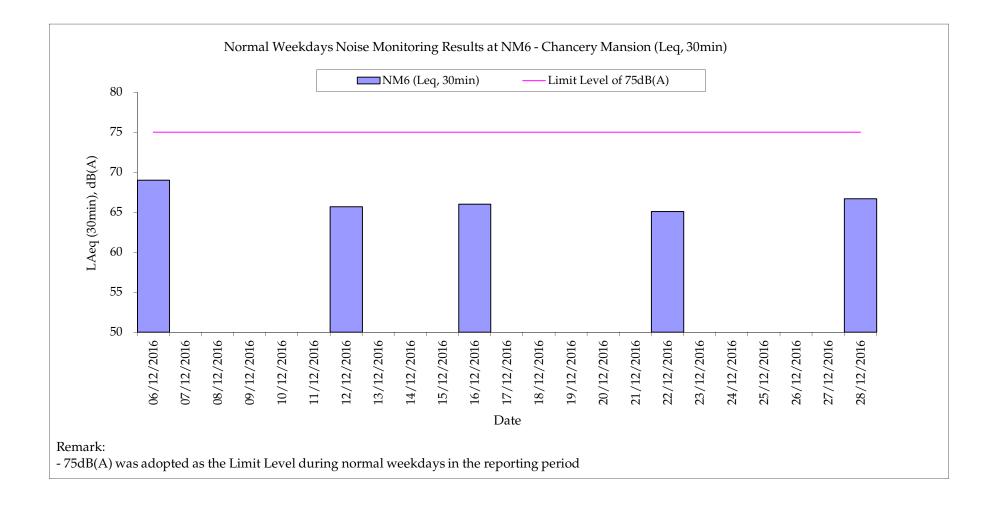
Daytime Noise Monitoring Results

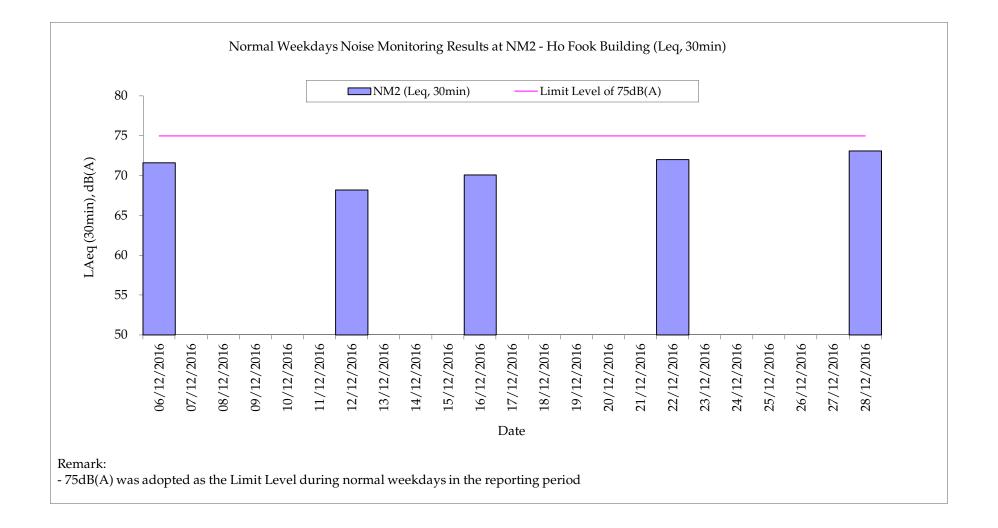
NM6 Chancery Mansion

Date	Start Time	End Time	Weather	Noise	level (dB(A)), 30 min	Major Construction Noise Source(s) Observed	Other Noise Source(s)	Remarks	Wind Speed (m/s)	Noise Meter Model / ID	Calibrator Model / ID
				Leq	L10	L90		Observed		(
06-Dec-16	9:38	10:08	Sunny	69.0	71.5	66.9	Interior fitting (within the project site)	Traffic Noise	-	0.8	CEL-633A (S/N 3521757)	CEL-120 (S/N 3421612)
12-Dec-16	13:03	13:33	Sunny	65.7	66.4	64.8	Interior fitting (within the project site)	Traffic Noise	-	0.6	CEL-633A (S/N 3521757)	CEL-120 (S/N 3421612)
16-Dec-16	10:25	10:55	Sunny	66.0	67.5	63.5	Interior fitting (within the project site)	Traffic Noise	-	0.3	CEL-633A (S/N 3521757)	CEL-120 (S/N 3421612)
22-Dec-16	8:43	9:13	Sunny	65.1	66.8	62.8	Interior fitting (within the project site)	Traffic Noise	-	0.5	CEL-633A (S/N 3521757)	CEL-120 (S/N 3421612)
28-Dec-16	10:31	11:01	Fine	66.7	67.6	65.6	Interior fitting (within the project site)	Traffic Noise	-	0.5	CEL-633A (S/N 3521757)	CEL-120 (S/N 3421612)
			Min.	65.1								
			Max.	69.0								

NM2 Ho Fook Building

				Noise	level (dB(A)), 30 min	Major Construction Noise	Other Noise		Wind Speed	Noise Meter	Calibrator
Date	Start Time	End Time	Weather	Leq	L10	L90	Source(s) Observed	Source(s) Observed	Remarks	(m/s)	Model / ID	Model / ID
06-Dec-16	10:15	10:45	Sunny	71.6	73.8	69.3	Interior fitting (within the project site)	Traffic noise	-	1.0	CEL-633A (S/N 3521757)	CEL-120 (S/N 3421612)
12-Dec-16	13:40	14:10	Sunny	68.2	70.7	64.5	Interior fitting (within the project site)	Traffic Noise	-	0.5	CEL-633A (S/N 3521757)	CEL-120 (S/N 3421612)
16-Dec-16	9:38	10:08	Sunny	70.1	72.8	67.0	Interior fitting (within the project site)	Traffic Noise	-	0.5	CEL-633A (S/N 3521757)	CEL-120 (S/N 3421612)
22-Dec-16	9:40	10:10	Sunny	72.0	74.9	68.5	Interior fitting (within the project site)	Traffic Noise	-	1.0	CEL-633A (S/N 3521757)	CEL-120 (S/N 3421612)
28-Dec-16	11:10	11:40	Fine	73.1	74.8	70.3	Interior fitting (within the project site)	Traffic Noise	-	0.5	CEL-633A (S/N 3521757)	CEL-120 (S/N 3421612)
			Min.	68.2								
			Max.	73.1								





Annex I

Construction Programme for the Project

Activity ID	Activity Description	Orig Dur	Start Date	Finish Date	Baseline Prog Rev.7	Baseline Prog Bey 7		2016				20	017					2018
	Decomption	Dui	Duic	Duic	Planned Star				FEB	MAR	APR MAY	JUN	JUL AUG	SEP	ОСТ	NOV	DEC	JAN
CENTRAL POL									- 							- 		
BLOCK 1 - POLI SB01-0010	CE HEADQUARTERS BLOCK 1 - FACADE WORK	156*	21JUL16A	23DEC16	21JUL16A	20FEB17		BLOCK 1 - FA				1				1		
SB01-0020	BLOCK 1 - FINISHES & E/M INCL TEMP SITE OFFICE				21JUL16A			BLOCK I - FA		1						1 1 1		
		243	ZIJULIOA	20101AR17	ZIJULIOA	13IVIAN17					OCK 1 - FINISHES & E/I			1		 		
BLOCK 2 - ARM SB02-0010	OURY & STORE BLOCK 2 - FACADE WORK	26*	21007164	25NOV/16	21NOV16		Ì									 		
								BLOCK 2 - FACADE WOR	1			 		I		1 		
SB02-0020	BLOCK 2 - FINISHES & E/M WORK	185^	21JUL16A	21JAN17	21JUL16A	21DEC16			OCK 2 - FI	NISHES & E	M WORK	 				 		
BLOCK 3 - BARI SB03-0010	BLOCK 3 - FACADE WORK	174*		12MAD17	21SEP16A	01EED17			 			1				 		
										BLOC	K 3 - FACADE WORK					 		
SB03-0020	BLOCK 3 - FINISHES & E/M WORK	156^	09DEC16	13MAY17	01DEC16	05MAY17	I I			1	BLOC	K 3 - FINISH	IES & E/M WORK			1 		
BLOCK 6 - DOR	BLOCK 6 - FACADE WORK			07 14 11 7	15NOV16	10 (4)(17			 	 		 				 		
						_			6 - FACAD	1		1				 		
SB06-0020	BLOCK 6 - FINISHES & E/M WORK	228*	09AUG16A	24MAR17	09AUG16A	24FEB17				B	LOCK 6 - FINISHES & E	M WORK				 		
	MITORY BLOCK D						-		 			1				1 		
SB07-0010	BLOCK 7 - FINISHES & E/M WORK	243*	09AUG16A	08APR17	09AUG16A	10MAR17					BLOCK 7 - FINISHE	S & E/M W	ORK	 		 		
BLOCK 8 - ABLU		0.01	0.0100.010	0005040	4.000/440	1005010	1		 			1				1 1		
SB08-0010	BLOCK 8 - FACADE WORK	30*			14NOV16			BLOCK 8 - FA	CADE WO	RK		1				- 		
SB08-0020	BLOCK 8 - FINISHES & E/M WORK	151*	07OCT16A	06MAR17	07OCT16A	14FEB17				BLOCK	8 - FINISHE\$ & E/M WC	RK				 		
	IRAL MAGISTRACY											1				 		
SB09-0010	BLOCK 9 - FACADE WORK				25AUG16A				BLOCI	K 9 - FACAE	DE WORK					 		
SB09-0020	BLOCK 9 - FINISHES & E/M WORK	246*	25AUG16A	27APR17	25AUG16A	30MAR17					BLOCK 9 - F	INISHES &	E/M WORK	I		1 		
SB09-0030	BLOCK 9 - STRENGTHENING WORKS & REINSTATEMENT	208*	03MAR17	26SEP17					 					-	BLOCK 9 - S	TRENGTHE	NING WOR	KS & REIN
BLOCK 10 - SUF	PERINTENDENTS HOUSE			I					 	1		t 1						
SB10-0010	BLOCK 10 - FACADE WORK	145*	06OCT16A	27FEB17	06OCT16A	27JAN17			1	BLOCK 10	FACADE WORK	1				- 		
SB10-0020	BLOCK 10 - FINISHES & E/M WORK	230*	140CT16A	31MAY17	01NOV16	09MAY17						BLOCK 10	- FINISHES & E/M V	VORK		 		
BLOCK 11 - A H	ALL			1						l I		 		I		I I I		
SB11-0010	BLOCK 11 - FACADE WORK	149*	07OCT16A	04MAR17	07OCT16A	04MAR17			1	BLOCK 1	1 - FACADE WORK	1				1		
SB11-0020	BLOCK 11 - FINISHES & E/M WORK	171*	24NOV16A	13MAY17	01NOV16	16MAY17	1		1	T	BLOC	K 11 - FINIS	HES & E/M WORK			- 		
SB11-0030	BLOCK 11 - STRENGTHENING WORKS & REINSTATEMENT	111*	09JAN17	29APR17	09JAN17	29APR17			1	T	BLOCK 11 -	STRENGT	HENING WORKS &	REINSTATEM	ENT	 		
BLOCK 12 - B H	ALL											 		 		 		
SB12-0010	BLOCK 12 - FACADE WORK	185*	14JUL16A	14JAN17	14JUL16A	23JAN17		BLOC	K 12 - FAC	CADE WOR	<					 		
SB12-0020	BLOCK 12 - FINISHES & E/M WORK	255*	14JUL16A	25MAR17	14JUL16A	27FEB17			1	B	LOCK 12 - FINISHES &	E/M WORK		I I I		 		
BLOCK 13 - C H									1			 		 		 		
SB13-0010	BLOCK 13 - FACADE WORK	113*	06OCT16A	26JAN17	060CT16A	16FEB17		B	LOCK 13	FACADE W	/ORK	1				1 1 1		
SB13-0020	BLOCK 13 - FINISHES & E/M WORK	115*	24NOV16	18MAR17	03NOV16	10MAR17				BLC	CK 13 - FINISHES & E/	M WORK				- 		
BLOCK 14 - D H												 		 		 		
SB14-0010	BLOCK 14 - FACADE WORK	174*	21SEP16A	13MAR17	21SEP16A	09MAR17			 	BLOC	K 14 - FACADE WORK	1 1 1				1 1 1		
SB14-0020	BLOCK 14 - FINISHES & E/M WORK	224*	21SEP16A	02MAY17	21SEP16A	29APR17			L		BLOCK 14	- FINISHES	& E/M WORK			 		
	ALL									· · · · · · · · · · · · · · · · · · ·				 		 		
BLOCK 15 - E H	BLOCK 15 - FACADE WORK	150*	04JUL16A	30NOV16	04JUL16A	02DEC16		BLOCK 15 - FACADE V	NORK			i I I				r I I		
SB15-0020	BLOCK 15 - FINISHES & E/M WORK	208*	04JUL16A	27JAN17	04JUL16A	23JAN17			1	- FINISHES	& E/M WORK	1 1 1				 		
BLOCK 17 - F HA	BLOCK 17 - FACADE WORK	170*	21JUL16A	06JAN17	21JUL16A	24DEC16		BLOCK 1	7 - FACAE	E WORK		1 				- 		
												I I		 		 		
Start Date Finish Date	07JUL10 06MAR18			6L2B				CE STATION	She	eet 1 of 2				Date	GCL/P/J3 Revisi	416 /SA6/SUN	1	Approved
Data Date Run Date	24NOV16 BASEL 01DEC16 18:51 Progre		gamme Rev.7 Bar		CON	SERVATIO	ON AND	REVITALIZATION			▶ 承进傘甲ム				1101131			
					SUMMA	ARY PRO	GRAMN	E TO COMPLETION	N	o	香港賽馬會 The Hong Kong							
							FOO			V	Jockey Club		ammon					
					(WITI	HPRORG	ESS AS	OF 24 NOV 2016)										
?Prima	vera Systems, Inc.																	

Activity ID	Activity Description	Orig	Start Date	Finish Date	Baseline Prog Rev.7	Baseline Prog Bey 7	2	016						2	017						2018
		20.	Duto	Duito		lanned Finis		DEC	JAN	FEB	MAR	APR	MAY	JUN	JUL	AUG	SEP	ОСТ	NOV	DEC	JAN
SB17-0020	BLOCK 17 - FINISHES & E/M WORK	213*	21JUL16A	18FEB17	21JUL16A	18FEB17		1		BL	OCK 17 - FI	NISHES & E	/M WORK	1		 	1		 	 	
BLOCK 19 - BAI	UHINIA HOUSE		1	1			1	1		1			1	1		1	1		l I	1	
SB19-0010	BLOCK 19 - FINISHES & E/M WORK	103*	11NOV16A	21FEB17	28NOV16	08FEB17				B	LOCK 19 - F	INISHES &	E/M WORK	1 []		 	 		1 1 1	 	
BLOCK 50 OLD	BAILEY WING		I	I		1				 	 		 	 		 	 		 	 	
SB50-0010	OBW FINISHES & E/M WORK	295*	20JUN16A	10APR17	20JUN16A	07APR17						OBW F	INISHES &	E/M WORK		1	1		 	1	
BLOCK 51 ARB		I	I	I		I	 	1			1		1	1		1	1		1 1	1	
SB51-0010	AW - FINISHES & E/M WORK	256*	20JUN16A	02MAR17	20JUN16A	11FEB17					AW - FINIS	SHES & E/M	WORK	 		1	 		 	1	
EXTERNAL WO	RKS		I	I		I				1	1		1	1		1	1		1	1	
SBEW-0010	EXTERNAL WORK	466*	04JUL16A	120CT17	04JUL16A	16MAY17				1				 		1	 	EXTER	NAL WOR	K	
STATUTORY IN	SPECTIONS & HANDOVER	<u> </u>	1	1		1							 			 	 		 	 	
SBST-0010	SUBMIT BA13 & BA14	0		13MAY17		02MAY17							SUB	MIT BA13 &	BA14	1	1		 	1	
SBST-0020	BD INSPECTION	28*	14MAY17	10JUN17	03MAY17	16MAY17				 	1			BD INS	PECTION	1 	1 1 1		1 	1 	
SBST-0030	ISSUE OP & BA14 ACKNOWLEDGEMENT	0		10JUN17		16MAY17				 	 			 ISSUE	OP & BA14	4 ACKNOW	LEDGEMEN	т	1 1 1	 	
SBST-0040	HANDOVER FOR PC	27*	15MAY17	10JUN17	04MAY17	31MAY17				 	 				VER FOR F	c	 		1 1 1	1	
SBST-0050	PRACTICAL COMPLETION	0		10JUN17		31MAY17		 		 	 		 		TICAL COM	PLETION	 		 	 	
FOOTBRIDGE		1	1	1	1	1		<u> </u> 		 	<u> </u> 		<u> </u> 	►		 	<u> </u> 		<u> </u> 	 	
SBFB-0010	FOOTBRIDGE (FS Only)	450	21SEP16A	06JAN18	21SEP16A	15DEC17		- I 	1	l	1		I		1		ı	1	l		FOOT

Start Date	07JUL10	Early Bar	6L2B CENTRAL POLICE STATION	Sheet 2 of 2			GCL/P/J3416 /SA6/SUN	Л/CP07	
Finish Date	06MAR18	BASELINE Progamme Rev.7 Bar				Date	Revision	Checked	Approved
Data Date	24NOV16		CONSERVATION AND REVITALIZATION						
Run Date	01DEC16 18:51	Progress Bar			香港賽馬會				
			SUMMARY PROGRAMME TO COMPLETION		The Hong Kong				
					Jockey Club Gammon				
					Joeney oldb				
			(WITH PRORGESS AS OF 24 NOV 2016)						
	?Primavera Systems, Inc.								

Activity ID	Activity Description	Dur	Start Date	Finish Date	Programme	REVISED SA Programme	% Comp	2016 OCT NOV		C JAN FI	EB MA	AR APF	MAY	2017 JUN J	UL AUG	SEP	OCT N	OV DEC	JAN	FEB MAI	8 APR	MAY
MANAGEME	NT CONTRACT / ON-SITE WORKS				Start	Finish		<u></u>			<u> </u>	<u></u>	<mark> </mark>	<u></u>	<u> </u>	<mark></mark>	,,,	1 1 1 1 1 1 1 1 1	<u></u>	<u> </u>	<u></u>	<mark>ц. ц. ц. ц.</mark>
SITE WORKS											i I											1
1	ew Footbridge										 											I I I
	otbrdige Piling & Pile Cap									1	I I				1	1	1					l l
F2300105	Footbridge const'n - piling, ELS & pile cap	602*	05OCT15A	28MAY17	05OCT15A	21MAY17	69							Footbridge o	const'n - pili	ng, ELS &	pile cap					
F2300125	STAGE 1 - PILING & PILE TEST	568*	05OCT15A	24APR17	05OCT15A	17APR17	73						STAGE	1 - PILING & P	PILE TEST	l l	i I	I I				i I
F2300135	STAGE 2 - PILE CAP CONSTRUCTION	40*	12APR17	21MAY17	05APR17	14MAY17	C				1			STAGE 2 - PIL	E CAP CON	STRUCTIO	N			l l		
F2300145	STAGE 3 - ROADWORK REINSTATEMENT	7*	22MAY17	28MAY17	15MAY17	21MAY17	C				1			STAGE 3 - R	OADWORK	REINSTAT	EMENT					- - -
WP402 - Foo	rbridge Superstructure					· · ·			1		I I				1	1	1	l I		l I		l I
F2300108	Footbridge cont'n - site access	0	29MAY17		22MAY17		C						I 🛆	Footbridge	cont'n - site	access						
F2300110	Footbridge cont'n-Pier, bridge deck&Finish/E&M	223*	29MAY17	06JAN18	22MAY17	30DEC17	C		Footbr	ridge cont'n-Pi	er, bridge	e deck&Fi	nish/E&l	N						l		i I
F2300155	Footbridge con'tn - Pier & bridge deck structure	130*	29MAY17	05OCT17	22MAY17	28SEP17	C		1		1							e con'tn - Pie	er & bridg	e deck struct	ure	l l
F2300165	Footbridge cont'n - Finishes & E/M & inspection	93*	06OCT17	06JAN18	29SEP17	30DEC17	C					Foo	otbridge	cont'n - Finish	nes & E/M &	inspection	n					
Design & WP	P Contractors Procurement				-				1	1	i I I				 	1	1	i I I				i I
F2301840	Superstruct WP - Mobilise/Lead time to commence	150	17MAR16A	28JAN17	17MAR16A	14JAN17	56			\$up	erstruct	WP - Mobi	lise/Lea	d time to com	mence	1		 				1
BD Submissi	ion & Approval	1	1	1	1	1 1														l		
F2301860	Superstructure	60	01DEC16*	29JAN17	01DEC16*	29JAN17	C			Sup	erstructu	ure			-	1	1					i
	- Foundation																					
	fini Pile (zone A)												(he a he al a									1
F2302064C			17NOV16A				80			on pile load tes	1	- mini pile	(include		ssion)	1	1			l		l l
F2302064E		4	26NOV16	30NOV16		02DEC16	0			oad test - mini	· .	ila										
F2302066		6	01DEC16	07DEC16	-	09DEC16	C			nove kentledge						I I		i I				i I
F2302075		11	06DEC16	16DEC16	08DEC16	18DEC16	C			repare & subm	nit test re	eport - min	I pile			1						+
	Bile lead test est un abase l mile	17	0755017		0055017	00140017						Dilo lood t		p - shear H pi	lo/at pilo au		I					
F2302062		17	27FEB17	15MAR17	20FEB17	08MAR17	0					Pile load t			ie(at plie cu							i I
F2302064		1	16MAR17	16MAR17	09MAR17	09MAR17	C C			1	- 1 I			je - shear H pi		1	1					
F2302064A		3	17MAR17	20MAR17	10MAR17	13MAR17	100	Dian		spended after (I 🔳		1		IC		I I					
F2302064F		0	01NOV16A	310CT16A	01NOV16A	310CT16A 17NOV16	100		15	alternative ELS	1		1		I I	l l	i I	i I		l		i I
F2302064G		17				17DEC16	100		•	st Side- protect	•	J		Accumo probo		-	ourropthy)					+
F2302064J		26	24NOV16A	09DEC16 25DEC16	18NOV16 18NOV16*	17DEC16	40			Resubmit EL	1	-	1				currentiy)					
F2302065A		30	24NOV16 28DEC16	30DEC16	19DEC16	21DEC16	0	- 1	1	Inspection F	-	-	-		l l	1	1	I I				i I
		3			22DEC16	23DEC16	0		∎					i I			1					
F2302065G		2	31DEC16	03JAN17						Inspection	1			1								- - -
F2302065K		2	04JAN17	05JAN17	24DEC16	28DEC16			1	-	Side - Pre				 	1	<u> </u>	 		<u> </u>		
F2302065N		12	06JAN17	19JAN17	29DEC16 13JAN17	12JAN17 17JAN17		- 1				ng to cap -	P6 to D	7 (1 No)			1					
F2302067 F2302070	Install planking to cap - P6 to P7 (1 No)	4	20JAN17 17MAR17	24JAN17 27MAR17	10MAR17	20MAR17	0					• •	1	nit test report	- shear H ni							i I
F2302070	Prepare & submit test report - shear H pile	5					0	- 1	1	Pro	aro cho	et pile as-	1		- snear ri pi		1	l I		 		l I
			25JAN17	29JAN17	18JAN17	22JAN17 22JAN17	0	- 1		■ [−]		14 for cha	1				I					
F2302150 F2302160		0 28	30JAN17	29JAN17 26FEB17	23JAN17	19FEB17						nit BA8 fo			 	1	i	i		i		<u> </u>
General	Submit BAG for ELS consent	20	30JAN17	ZOFEDIT	23JAN17	19FEB17									 	1	1	1				1
F2302080	BD acknowledgement	28	28MAR17*	24APR17	21MAR17*	17APR17	0				1		BD ack	nowledgement	t		1					- - -
F2302090		28	28MAR17*	24APR17		17APR17	0	- 1	1	 	I I		Apply p	ile cap conser	nt	1	1	l I		I I		1
Construction			2011/0 11 11				·				<u> </u>						<u> </u>	<u> </u> 		<u> </u>		<u> </u>
F2302095	Exc pile caps	10	21MAR17*	30MAR17	14MAR17*	23MAR17	C				- - -	Ехс рі	le caps							l I		- - -
F2302100	Construct pile cap	40	12APR17	21MAY17	05APR17	14MAY17	C	- 1			 			Construct pile	cap	1	1			1		1
F2302120	Backfilling of excavated area	7	22MAY17	28MAY17	15MAY17	21MAY17	C						¦[Backfilling o	of excavated	area				l		1
F2302130	Erection of temporary steel decking	70	29MAY17	06AUG17	22MAY17	30JUL17	C		i.		 				Erect	ion of tem	porary stee	el decking		i I		l I
F2302200	Pier Construction	56	12JUN17	06AUG17	05JUN17	30JUL17	C								Pier C	Constructio	on					1
F2302300	Footbridge Structure	60	07AUG17	050CT17	31JUL17	28SEP17	C				 		 				Footbridg	e Structure		<u> </u>	_	1
F2302310	Ex Central escalator modification work	45	07AUG17	20SEP17	31JUL17	13SEP17	C		i I		i I		i I					alator modif	fication w	ork		1 1
F2302400	Finishes & E&M	58	06OCT17	02DEC17	29SEP17	25NOV17	C											1		(assume no i	eedle gur	finish
F2302403	Curing	28	060CT17	02NOV17	29SEP17	260CT17	0								1 	¦	Cu	uring				i I I
		1	1		1		-				I.			. I				1				
Start Date Finish Date	01JUL11 16JAN18	Early		F6L2	•	-	-	DLICE STATI	-		Sheet 1 of 2	2					Da		Revision	3416 /CP06A (Footbridge)	Checked	Approved
Data Date	24NOV16		SED SA Target Ba ess Bar	ar	-	ONSERVATIO	-		-								25MAR 28APR1 22FEB1	4 amend to account	tion from public t for public objection wed	ns to Gazet		
Run Date	30NOV16 09:09	Filler	555 Ddl			F	оот	BRIDGE						~			005504	6 revised to include 16 revised to cater for	or Zone B planking			
						/ITH PROGR								Gai	mn		17NOV1	16 revised after meeti	ting on 17Nov2016			
	mavera Systems Inc					(WITH OBJE	ECTIO	ON FROM PL	JBLIC)	1												

?Primavera	Systems.	Inc.

Activity	Activity	Dur	Start	Finish	REVISED SA	REVISED SA	%		2016							20)17								2018		
ID	Description		Date		Programme			OCT	NOV	DEC	JAN	FEB	MAR	APR	MAY	JUN	JUL	AUG	SEP	OCT	NOV	DEC	JAN	FEB	MAR	APR	MAY J
					Start	Finish																					
F2302405	Dismantle of temporary steel decking	30	03NOV17	02DEC17	270CT17	25NOV17	0		i l	 		i I		Ì				i I	 			Disman	tle of ter	nporary	steel deo	cking	i
F2302410	Footpath refurbishment work	30	18NOV17	17DEC17	11NOV17	10DEC17	0		1	1				1				1	1			Foo	tpath re	furbishm	nent worl	k	1
F2302500	Statutory Inspection	35	03DEC17	06JAN18	26NOV17	30DEC17	0		i I	1		1							 				Statuto	ory Inspe	ection	I	
F2302510	Remaining roadworks at street level	30	18DEC17	16JAN18	11DEC17	09JAN18	0		1	 		i I		Ì				i I	I I		. –		Ren	naining r	oadwork	ks at stree	et level

Start Date
Finish Date
Data Date

Run Date



CENTRAL POLICE STATION CONSERVATION AND REVITALIZATION TARGET CONSTRUCTION PROGRAMME FOR FOOTBRIDGE (WITH PROGRESS AS OF 24 NOV 2016) (WITH OBJECTION FROM PUBLIC)



Date	Revision	Checked	Approved
25MAR14	assume no objection from public		
28APR14	amend to account for public objections to Gazet		
22FEB16	programme reviewed		
23FEB16	revised to include comments		
14NOV16	revised to cater for Zone B planking		
17NOV16	revised after meeting on 17Nov2016		

Annex J

Tree Inspection Reports



Yan Wing (Hong Kong) Environment Management Limited

香港 新界 沙頭角 新樓街 15號 二樓

No. 15, San Lau Street, 1/F., Sha Tau Kok, N.T., Hong Kong

Tel: 9776 1987, 2486 2317 Fax: 2482 4667 E-mail: yanwinghk@netvigator.com

Our Ref. : YW/TP/GAMMON/2016/12/1

3rd January 2017

Gammon Construction Limited 28/F Devon House, TaiKoo Place 979 King's Road Hong Kong

Attn : Mr. Cliff C.H. LEUNG, Ms. Oley C.T. WONG,

Dear Madam/Sir,

Summary of Monthly Inspection Report for the Six Existing Trees at Central Police Station Compound for Dec. 2016 (Contract Ref. : J3416/400.4/D00025)

Tree No.	Botanical Name	Date of Inspection	Overall Health Condition Good/Fair/Poor	Remarks
Tree-5	Mangifera indica 芒果	6 Dec 2016	Fair	1. Keep close monitoring on the tree.
Tree-6	Aleurites moluccana 石栗	6 Dec 2016	Fair	1. No further action is required.
Tree-7	Aleurites moluccana 石栗	6 Dec 2016	Fair	1. No further action is required.
Tree-8	Plumeria rubra 紅雞蛋花	6 Dec 2016	Fair	1. Remove the litter away from the planter.
Tree-9	Araucaria cunninghamia 花旗杉	6 Dec 2016	Fair	1. No further action is required
Tree-11	Dracaena marginata 馬尾鐵	6 Dec 2016	Fair	 Enhance more protection measures for the tree.



Tel. 2516 8823 Fax.2516 6260



Yan Wing (Hong Kong) Environment Management Limited

香港 新界 沙頭角 新樓街 15號 二樓 No. 15, San Lau Street, 1/F., Sha Tau Kok, N.T., Hong Kong

Tel: 9776 1987, 2486 2317 Fax: 2482 4667 E-mail: yanwinghk@netvigator.com

Tree Inspection Reports and Tree Group Inspection Form (Form 1) are attached for your reference and record, please.

I should be much grateful if you could endorse the attached Invoice (No.1120) and fax it to my Office at 2482 4667. Thank you.

Yours faithfully

(WONG Pak Hay) Contract Manager 2

For and on behalf of Yan Wing (HK) Environment Management Ltd.

FORM 1: TREE GROUP INSPECTION FORM 表格 1: 樹群檢查表格

General Information 基本資料

8

Company 公司:	Gammon Constr	uction Ltd	Name of Tree Inspection office	r 巡查人員姓名:	LAU Man Chung
File Ref. 檔案編號:	YW/TP/GAMMON	/2016/12//2	Name of Endorsement Officer	覆核人員姓名:	WONG Pak Hay
Date of Inspection 巡查		r 6, 2016			
Project/Contract No.合	約/工程編號:	J3416/400.4/D0002	5		

Location Information 位置資料

Location 地點:	Central Police St	ation Compound.	Nearby Utility Post No. 就近公用設施編號:
Location Types 地點類 Address : (multiple answers allow 可選多於一項)		 Roadside 路旁 X Open space 空地 Exhibition Centre 展覽中心 View Point 觀景台 Walking / nature trail 行山徑 / 自 Others (please specify)其他 (請說) 	

General Tree Information 基本樹木資料

General Tree Information	n基本樹木資料			* Delete as	appropriate 請把不合適的刪除
Main tree species in the group or minority tree species of significant size 在群組內的主要樹種或樹幹 胸徑或高度或樹冠範圍較大 的樹種 (Note 2)	Approx. number of trees in the relevant species or as a % of tree group 該樹種在群組內 的百份比/數目*	Range of tree height (m) 該樹種高度範圍	Overall health condition 整體健康狀況 (good, fair, poor 好,良,差)	Overall structural condition 整體結構狀況 (good, fair, poor 好,良, 差)	Other remarks (Any special tree condition, e.g. dying/dead, pest/disease problem and structural defects; and soil condition 其他評語 (樹木狀況例如:凋謝/枯樹/病蟲害 或結構問題;及泥土狀況)
Mangifera indica 芒果	17%, 1 No.	16M	FAIR	FAIR	Keep close monitoring the tree.
Aleurites moluccana 石栗	32% 2 Nos.	10-13M	FAIR	FAIR	No further action is required
Plumeria rubra 紅雞蛋花	17% 1 No.	7M	FAIR	FAIR	Remove the litter away from planter.
Araucaria cunninghamia 花旗杉	17% 1 No.	13M	FAIR	FAIR	No further action is required
Dracaena marginata 馬尾鐵	17% 1 No.	8M	FAIR	FAIR	Enhance more protection measure for the tree

Target 目標

TARGET (people or property potentially affected by tree/branch failure) 目標 (因樹木倒塌或枝條斷裂而受影響的人或財產)
Does target exist? 目標是否存在? x Yes 是 No 否
Can target be moved?能否移除目標?
Can the use of site be restricted? 可否限制場地的使用? X Yes 是 No 否
Frequency of use of location 使用該地點的頻密程度:
□ Occasional use 偶爾使用 □ Intermittent use 間歇使用 x Frequent use 經常使用 □ Constant use 恆常使用

Identification of Trees for Remedial Action or Detailed Tree Risk Assessment

識別下述樹木,以便採取風險緩減措施或進行詳細樹木風險評估

	ing under the following criteria 以下任何一項或多於一項類別	Number of trees 樹木數量	Remedial action or detailed tree risk assessment 緩減措施或進行詳細樹木風險評估
(1)	Trees on complaint list with structural or health problems 投訴個案中,結構或健康問題的樹木 (Note 1)	NII	
(2)	Mature trees belonging to species with brittle wood structure and having unsatisfactory health or structural conditions with failure potential 屬木質脆弱品種並已達成熟期及有倒塌風險的樹木 (Note 1)	NII	
(3)	Tree with major defects or health problems 有明顯缺陷或健康問題的樹木 (Note 1)	NII	
(4)	Trees growing in very stressful site conditions with failure potential 生長於非常擠壓環境而有倒塌風險的樹木 (Note 1)	NII	



Signature of Tree Inspection Officer Signature of Endorsement Officer:

Name of Contractor

Date:

an Wing (HK) Environment Manag	ement Ltd.
-12-2016	

- Note 1: If remedial action (such as pruning) undertaken cannot mitigate the potential risk of tree or branch failure, detailed tree risk assessment (using Form 2) should be carried out.
- 備註 1: 若風險緩減措施(如枝幹修剪)仍未能解決倒塌或枝條斷裂的潛在風險,應爲該樹進行詳細的樹木風險評估(表格 2)。 Note 2: Please read in conjunction with TMO's Guidelines on Tree Risk Assessment and Management Arrangement (Para. 4.3. refers.)
- 備註 2: 請參閱樹木管理辨事處的樹木風險評估安排及管理指引(第4.3節)

I. TREE NUMBER: Tree-5 Mangifera indica 芒果

II. BASIC INFORMATION :

Height (m)	16m	Crown spread (m)	18m	
DBH (mm)	1000mm	Overall Health Condition	Fair	
		Good/Fair/Poor		
Date of Inspection	6 th December 2016	Last Inspection Date	2 nd November 2016	

III. COMMENTS :

- 1. Overall health condition of the tree is fair.
- 2. Many flowers appear on the tree.
- 3. Top-soil has been backfilled at the newly-built planter.
- 4. The site near the tree is clean and tidy.

IV. RECOMMENDATIONS :


As the Gammon Inspectors of Work failed to inspect the Soil Test Report produced by the soil suppliers before backfilling of the top soil, they even allowed these soil suppliers to fill the disqualified top-soil at the newly-built planter. We recommend to keep close monitoring on the growth of the tree in the coming months. In case of any failure of Tree-5 in the near future, Gammon Inspectors of Work should be responsible for the damage of the tree.



































Signature of Inspection Officer : (Mr. LAU Man-chung, ISA CA–HK0050A) Signature of Endorsement Officer : (Mr. WONG Pak-hay, Contract Manager)

Name of Contractor :

Dated this :

Yan Wing (HK) Environment Management Utd.



30th December 2016

I. TREEE NUMBER: Tree-6 Aleurites moluccana 石栗

II. BASIC INFORMATION :

Height (m)	10m	Crown spread (m)	10m
DBH (mm)	510mm	Overall Health Condition Good/Fair/Poor	Fair
Date of Inspection	6 th December 2016	Last Inspection Date	2 nd November 2016

III. COMMENTS :


- 1. Overall health condition of the tree is fair.
- 2. The crown is full of vigorous and green leaves.
- 3. The site near Tree-6 appears clean and tidy.
- 4. The access near Tree-6 also is clean and tidy.

IV. RECOMMENDATIONS :

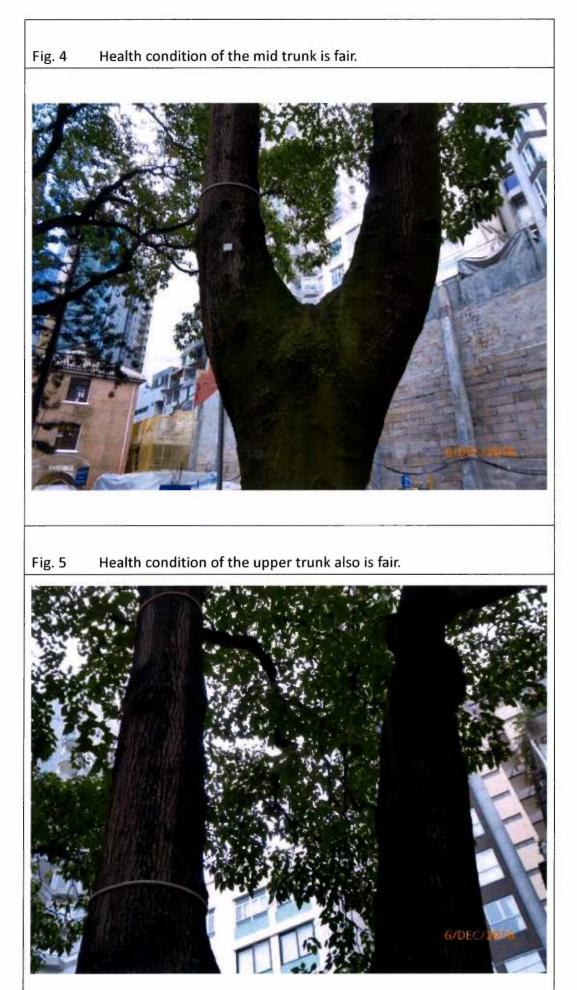
- 1. No further action is required.
- V. PHOTO RECORD :






























Signature of Inspection Officer : (Mr. LAU Man-chung, ISA CA–HK0050A) Signature of Endorsement Officer : (Mr. WONG Pak-hay, Contract Manager)

Name of Contractor :

Dated this :

Yan Wing (HK) Environment Management Ltd.



30th/December 2016

I. TREEE NUMBER: Tree-7 Aleurites moluccana 石栗

II. BASIC INFORMATION :

Height (m)	13m	Crown spread (m)	12m
DBH (mm)	650mm	Overall Health Condition Good/Fair/Poor	Fair
Date of Inspection	6 th December 2016	Last Inspection Date	2 nd November 2016

III. COMMENTS :


- 1. Overall health condition of the tree is fair.
- 2. The crown is full of vigorous and green leaves.
- 3. Signs of Pest (Mealy Bugs 粉狀介殼蟲) are rarely found on Tree-7 due to Pest Control Operation on 25th April 2016.
- 4. The site near Tree-7 appears clean and tidy.

IV. RECOMMENDATIONS :

1. No further action is required.








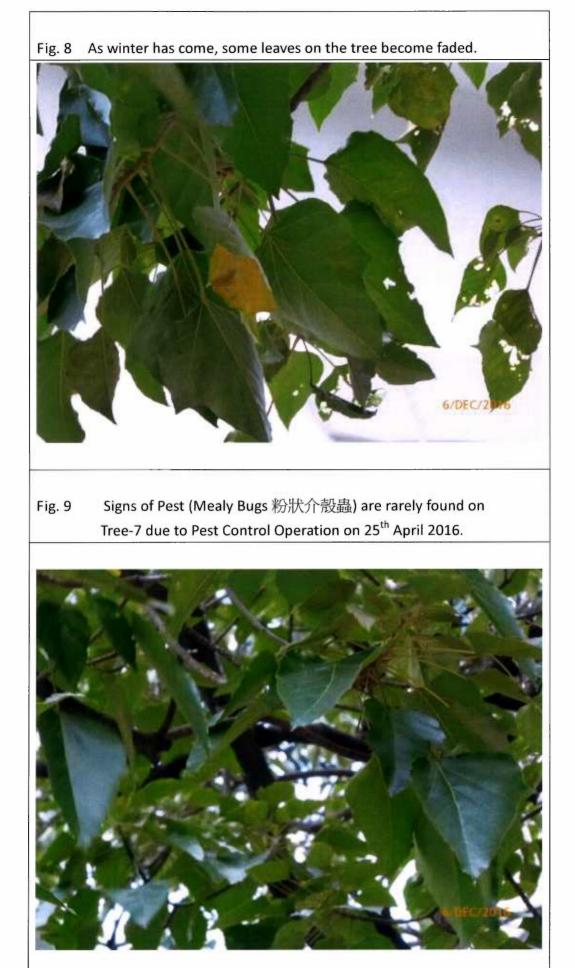





















Fig. 12 Overall view of Tree-7 during inspection on 6th December 2016.

Signature of Inspection Officer : (Mr. Lau Man-chung, ISA CA–HK0045A) Signature of Endorsement Officer : (Mr. WONG Pak-hay, Contract Manager)

Name of Contractor :

Dated this :

Yan Wing (HK) Environment Management Ltd.

30th December 2016

I. TREEE NUMBER: Tree-8 Plumeria rubra 紅雞蛋花

II. BASIC INFORMATION :

Height (m)	7m	Crown spread (m)	9m
DBH (mm)	430mm	Overall Health Condition	Fair
		Good/Fair/Poor	
Date of Inspection	6 th December 2016	Last Inspection Date	2 nd November 2016

III. COMMENTS :


- 1. Overall health condition of the tree is fair.
- 2. Root collar is normal. A few litter remains at the planter.
- 3. The crown is full of vigorous and green leaves.
- 4. The site near Tree-8 appears clean and tidy.

IV. RECOMMENDATIONS :


1. To remove the litter away from the planter.



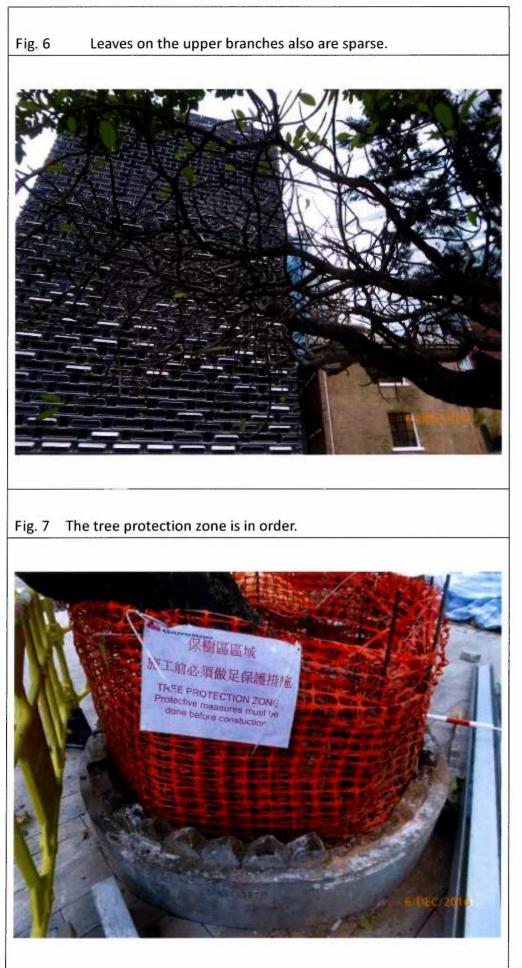






















Signature of Inspection Officer : (Mr. LAU Man-chung, ISA CA–HK0050A) Signature of Endorsement Officer : (Mr. WONG Pak-hay, Contract Manager)

Name of Contractor :

Dated this :

Yan Wing (HK) Environment Management Ltd.



30th/December 2016

I. TREEE NUMBER: Tree - 9 Araucaria cunninghamia 花旗杉

II. BASIC INFORMATION :

Height (m)	13m	Crown spread (m)	5m
DBH (mm)	230mm	Overall Health Condition Good/Fair/Poor	Fair
Date of Inspection	6 th December 2016	Last Inspection Date	2 nd November 2016

III. COMMENTS :


- 1. Overall health condition of the tree is fair.
- 2. Root collar is normal. The planter is covered with mulch and leaves.
- 3. Vigorous and green leaves appear on the tree.
- 4. The site near Tree-9 is clean and tidy.
- 5. Construction works are in progress near the tree.

IV. RECOMMENDATIONS :


1. No further action is required.






























Signature of Inspection Officer : (Mr. LAU Man-chung, ISA CA–HK0050A) Signature of Endorsement Officer : (Mr. WONG Pak-hay, Contract Manager)

Name of Contractor :

Dated this :

Yan Wing (HK) Environment Management Ltd 30th December 2016



Inspection Report for the 6 Existing Trees at Central Police Station Compound (Contract Ref. : J3416/400.4/D00025)

1. TREEE NUMBER: Tree -11 Dracaena marginata 馬尾鐵

II. BASIC INFORMATION :

Height (m)	8m	Crown spread (m)	2m
DBH (mm)	170mm	Overall Health Condition Good/Fair/Poor	Fair
Date of Inspection	6 th December 2016	Last Inspection Date	2 nd November 2016

III. COMMENTS :

- 1. Health condition of the tree is fair.
- 2. Root collar is normal.
- 3. Many withered leaves appear on the tree.
- 4. Renovation works are in progress near the planter.

IV. RECOMMENDATIONS :


To enhance more protection measures as follows:-

- 1. To remove the working platform away from the tree.
- 2. To erect a temporary shelter to protect the tree.
- 3. To pay utmost attention to the nearby renovation works.

V. PHOTO RECORD :





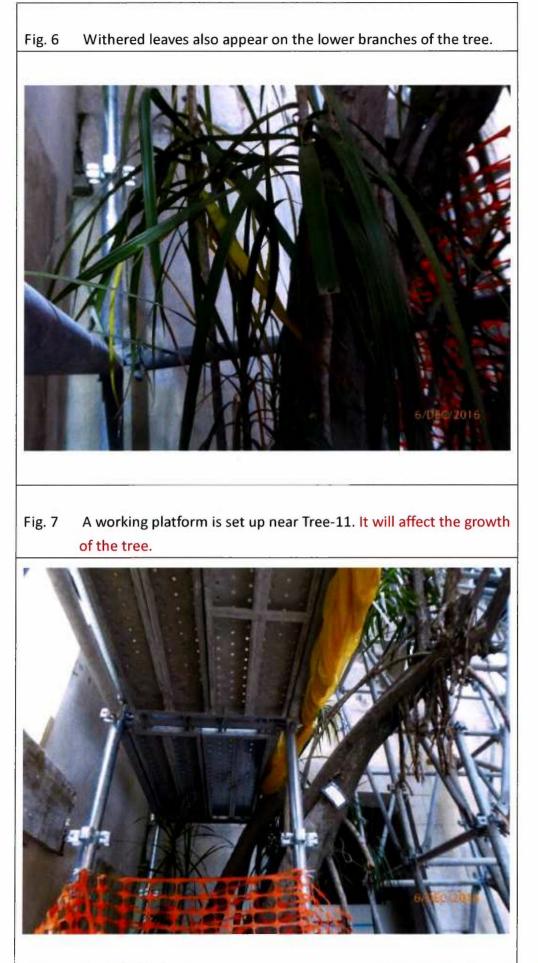







,

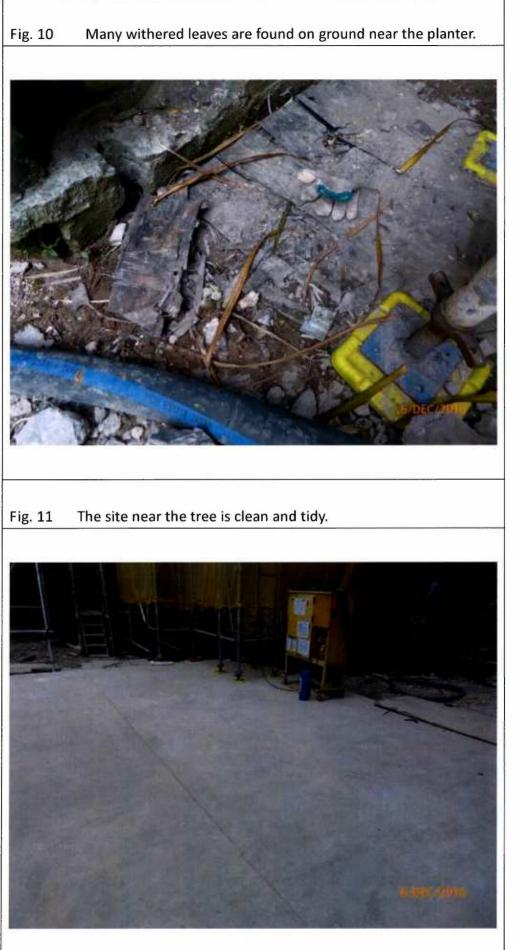
















Signature of Inspection Officer : (Mr. LAU Man-chung, ISA CA-HK0050A) Signature of Endorsement Officer : (Mr. WONG Pak-hay, Contract Manager)

Name of Contractor :

Dated this :

Yan Wing (HK) Environment Management Ltd.



30th December 2016

Annex K

Environmental Complaint, Environmental Summons and Prosecution Log

Reporting Month	Number of Complaints in Reporting Month	Number of Summons/Prosecutions in Reporting Month
November 2011	0	0
December 2011	0	0
January 2012	0	0
February 2012	0	0
March 2012	4	0
April 2012	0	0
May 2012	0	0
June 2012	2	0
July 2012	1	0
August 2012	0	0
September 2012	0	0
October 2012	0	0
November 2012	2	0
December 2012	0	0
January 2013	0	0
February 2013	1	0
March 2013	1	0
April 2013	0	0

Annex K Cumulative Complaint and Summons/Prosecutions Log

ENVIRONMENTAL RESOURCES MANAGEMENT

Reporting Month	Number of Complaints in Reporting Month	Number of Summons/Prosecutions in Reporting Month
May 2013	0	0
June 2013	0	0
July 2013	0	0
August 2013	0	0
September 2013	0	0
October 2013	0	0
November 2013	0	0
December 2013	0	0
January 2014	2	0
February 2014	1	0
March 2014	1	0
April 2014	1	0
May 2014	0	0
June 2014	0	0
July 2014	2	0
August 2014	3	0
September 2014	2	0
October 2014	1	0
November 2014	0	0

Reporting Month	Number of Complaints in Reporting Month	Number of Summons/Prosecutions in Reporting Month
December 2014	0	0
January 2015	0	0
February 2015	1	0
March 2015	1	0
April 2015	0	0
May 2015	1	0
June 2015	1	0
July 2015	1	0
August 2015	1	0
September 2015	0	0
October 2015	0	0
November 2015	0	0
December 2015	0	0
January 2016	0	0
February 2016	0	0
March 2016	1	0
April 2016	0	0
May 2016	0	0
June 2016	0	0

Reporting Month	Number of Complaints in Reporting Month	Number of Summons/Prosecutions in Reporting Month
July 2016	0	0
August 2016	0	0
September 2016	1	0
October 2016	0	0
November 2016	0	0
December 2016	0	0
Overall Total	32	0

Annex L

Records of Vibration Monitoring for Other Construction Works

Structural Additions and



0	1 2 Z	BD. Rel No. RE BREEKE
indit	10058 815700	22-3/3066/10/BLK11 (HU) (S) F.S.D. Ref. No 沿防废積聚編號
(ma)	815	Revision/Submission 性改成/級批
FT		No.编笔 Description 證明 Date 日期 Approved畫
11	the second	- BD_SUBMISSION (50) 12/11 JS A BD_SUBMISSION (01) 03/12 JS
έ/,	4	B BC SUBMISSION (17) 03/12 JS C BD SUBMISSION RW BATCH 1 03/12 JS
1	Shiu King	D FOP INFROMATION (50) 03/12 JS E B0 SUBMISSION (51) 05/12 JS
1	Court	F BD SUEMISSION (04) 05/12 JS
NE		H BD SUBMISSION (14) 05/12 JS
13		J BD SUBMISSION RW BATCH 2 06/12 JS K BD SUBMISSION (06&07) 07/12 JS
1		L BD SUBMISSION (01)(HQ)07/12 JS M BD SUBMISSION (11) 07/12 JS
1ª		
NAS-1	15-45 M	
	S & F AP - MAN	
12.4	14 AT 19	
530-51	and the second	Plan Approved
11		CHIONG Kam-yvene Jacky
2/	1 - 3°55.	Chief Structural Engineer for BUILDING AUTHORITY
3	Centre	- 3 OCT 2012
16	Jac.	
11SW	-B/R176	Key Plan 索引團 N
E.		
	Ę	0 0
7	upac	• • • • ///
		0 0 0 0 0 0 0 0 0 0 0 0 0 0 0 0 0 0 0
		0 0
A.	IR/	e la
17	AT	
H	T	BD SUBMISSION
$\langle h \rangle$	M. J.	Drawing Status 製服狀況 - This drawing and the contents berein are the copyright
180	CLAS FISTRAE MICE FINITE C	of relevant consultants. 本確紙及其內容的版框團有關線問公司所有。
19	A. N.	 No part of the drawing and the design contained herein may be reproduced without the pror written consent of relevant consultants.
	in the	未維有關關閉公司書面印度。不可控製此服紙內任何 內容或设計 - Do not take measurements directly from this crawing.
100	EXISTING FRESH WATER MAIN	切勿直視從醫統上豐度尺寸。 Check and vorify all dimensions on site 研有尺寸必须在工业現場抱意及審核。
		 Read this drawing in conjunction with the specifications and all other related drawings.
EXISTIN	EXISTING SALT WATER MAIN IG STREET LIGHTING NC. 33488-A1	此置統必須與規格致明實及其它有關團紙一份閱讀。 - Notify the relevant consultants Immediately of any discrepancy lound herein, 約發現內容有任何課紙之處。應立劑通知有關期間公司。
-11-	Construction of the second sec	刻發現內容有任何詳擬之處。應立創還如有關範疇公司。 Client 要主
250	EXISTING CAS MAIN	第几会文物保存有限公司
- 13264	EXISTING HV ELECTRICITY CABLE	The Jockey Club CPs Limited
uv	DRISTING LV ELECTRICITY CABLE	Design Consultant
- Hộc -	EXISTING TELECOMMUNICATION DUCT	
225	(HUTCHISON GLOBAL COMMUNICATIONS LIMITED)	
150	EXISTING STORYWATER DRAIN	Executive Architect / AP
150	EXISTING FOUL SEWER	ROCCO i竹宇
	PROPOSED FOUL SEWER	Structural Engineer / RSE E & M Engineer
	SITE BOUNDARY	ARUP RUIRP
A	EXISTING RETAINING WALL	Project 項目 CENTRAL POLICE STATION
	EXISTING DRILLHOLE WITH STANDPIPE/PIEZOMETER	CENTRAL POLICE STATION CONSERVATION AND REVITALISATION PROJECT
	PROPOSED BUILDING SETTLEMENT POINTS/TILTMETER	Drawing Title 雪名 MONITORING LAYOUT PLAN
4-1	PROPOSED RETAINING WALL SETTLEMENT POINTS/TILTMETER	
	PROPOSED INCLINOMETER TO BE BUILT IN	Scale HSM Drawn NEB Checked HSM
	BORED PILE WALL OR PIPE PILE WALL	1:3000A1 K.C.Loi AL Drawing No.關鍵 Revision將改版
	PROPOSED GROUND SETTLEMENT POINTS	00-0AP209674-G-001 M
	PROPOSED UTILITY MONITORING POINTS	
	PROPOSED VIBRATION MONITORING POINTS	
P)	PROPOSED ADDITIONAL DRILLHOLE	

Vibration Monitoring Record (December)

Point VM11-1 VM11-2 Date mm/s mm/s 01-Dec-16 0.100 0.099 02-Dec-16 0.099 0.102 03-Dec-16 0.101 0.104 04-Dec-16 Sunday 05-Dec-16 0.090 0.085 06-Dec-16 0.102 0.107 07-Dec-16 0.103 0.108 08-Dec-16 0.095 0.109 10-Dec-16 0.074 0.098 11-Dec-16 Sunday 12-Dec-16 12-Dec-16 0.083 0.094 13-Dec-16 0.095 0.112 15-Dec-16 0.100 0.083 16-Dec-16 0.096 0.107 17-Dec-16 0.102 0.092 20-Dec-16 0.0102 0.092 20-Dec-16 0.094 0.100 21-Dec-16 0.095 0.105 22-Dec-16 0.081 0.097 23-Dec-16 0.083 0.099 25-Dec-16		Block 11	
01-Dec-16 0.100 0.099 02-Dec-16 0.099 0.102 03-Dec-16 0.101 0.104 04-Dec-16 Sunday 05-Dec-16 0.090 0.085 06-Dec-16 0.102 0.107 07-Dec-16 0.087 0.102 09-Dec-16 0.095 0.109 10-Dec-16 0.074 0.098 11-Dec-16 Sunday 12-Dec-16 12-Dec-16 0.083 0.094 13-Dec-16 0.080 0.105 14-Dec-16 0.095 0.112 15-Dec-16 0.102 0.092 20-Dec-16 0.105 0.100 18-Dec-16 0.094 0.100 21-Dec-16 0.095 0.102 20-Dec-16 0.094 0.0092 20-Dec-16 0.095 0.105 24-Dec-16 0.083 0.099 25-Dec-16 0.083 0.099 25-Dec-16 0.097 0.100 28-Dec-16 <td< th=""><th>Point</th><th>VM11-1</th><th>VM11-2</th></td<>	Point	VM11-1	VM11-2
02-Dec-16 0.099 0.102 03-Dec-16 0.101 0.104 04-Dec-16 Sunday 05-Dec-16 0.090 0.085 06-Dec-16 0.102 0.107 07-Dec-16 0.103 0.108 08-Dec-16 0.095 0.102 09-Dec-16 0.095 0.109 10-Dec-16 0.074 0.098 11-Dec-16 Sunday 12-Dec-16 0.083 0.094 13-Dec-16 0.080 0.105 14-Dec-16 0.095 0.112 15-Dec-16 0.100 0.083 16-Dec-16 0.102 0.092 20-Dec-16 0.102 0.092 20-Dec-16 0.094 0.100 21-Dec-16 0.095 0.105 22-Dec-16 0.095 0.105 24-Dec-16 0.083 0.099 25-Dec-16 Holiday 27-Dec-16 24-Dec-16 0.071 0.105 29-Dec-16 0.097	Date	mm/s	mm/s
03-Dec-16 0.101 0.104 04-Dec-16 Sunday 05-Dec-16 0.090 0.085 06-Dec-16 0.102 0.107 07-Dec-16 0.103 0.108 08-Dec-16 0.095 0.109 10-Dec-16 0.074 0.098 11-Dec-16 Sunday 12-Dec-16 12-Dec-16 0.083 0.094 13-Dec-16 0.095 0.112 15-Dec-16 0.100 0.083 16-Dec-16 0.096 0.107 17-Dec-16 0.100 0.083 16-Dec-16 0.102 0.092 20-Dec-16 0.102 0.092 20-Dec-16 0.094 0.100 21-Dec-16 0.095 0.105 22-Dec-16 0.081 0.097 23-Dec-16 0.083 0.099 25-Dec-16 Sunday 26-Dec-16 28-Dec-16 0.097 0.100 28-Dec-16 0.097 0.100 29-Dec-16<	01-Dec-16	0.100	0.099
04-Dec-16 Sunday 05-Dec-16 0.090 0.085 06-Dec-16 0.102 0.107 07-Dec-16 0.103 0.108 08-Dec-16 0.087 0.102 09-Dec-16 0.095 0.109 10-Dec-16 0.074 0.098 11-Dec-16 Sunday 12-Dec-16 0.083 0.094 13-Dec-16 0.095 0.112 15-Dec-16 0.096 0.107 17-Dec-16 0.096 0.107 17-Dec-16 0.096 0.107 17-Dec-16 0.102 0.092 20-Dec-16 0.102 0.092 20-Dec-16 0.094 0.100 21-Dec-16 0.076 0.089 22-Dec-16 0.095 0.105 24-Dec-16 0.095 0.105 24-Dec-16 0.097 0.100 28-Dec-16 Holiday 27-Dec-16 28-Dec-16 0.097 0.100 30-Dec-16 0.097	02-Dec-16	0.099	0.102
05-Dec-16 0.090 0.085 06-Dec-16 0.102 0.107 07-Dec-16 0.103 0.108 08-Dec-16 0.095 0.102 09-Dec-16 0.095 0.109 10-Dec-16 0.074 0.098 11-Dec-16 Sunday 12-Dec-16 0.080 0.105 14-Dec-16 0.095 0.112 15-Dec-16 0.096 0.107 17-Dec-16 0.096 0.107 17-Dec-16 0.100 0.083 16-Dec-16 0.096 0.107 17-Dec-16 0.102 0.092 20-Dec-16 0.094 0.100 18-Dec-16 0.094 0.100 21-Dec-16 0.095 0.105 22-Dec-16 0.081 0.097 23-Dec-16 0.083 0.099 25-Dec-16 Sunday 26-Dec-16 24-Dec-16 0.071 0.105 29-Dec-16 0.097 0.100 30-Dec-16	03-Dec-16	0.101	0.104
06-Dec-16 0.102 0.107 07-Dec-16 0.103 0.108 08-Dec-16 0.097 0.102 09-Dec-16 0.095 0.109 10-Dec-16 0.074 0.098 11-Dec-16 Sunday 12-Dec-16 0.083 0.094 13-Dec-16 0.095 0.112 15-Dec-16 0.096 0.107 17-Dec-16 0.096 0.107 17-Dec-16 0.096 0.107 17-Dec-16 0.100 0.083 16-Dec-16 0.096 0.107 17-Dec-16 0.105 0.100 18-Dec-16 0.094 0.100 20-Dec-16 0.094 0.100 21-Dec-16 0.095 0.105 22-Dec-16 0.081 0.097 23-Dec-16 0.083 0.099 25-Dec-16 Sunday 26-Dec-16 24-Dec-16 0.071 0.105 29-Dec-16 0.097 0.100 29-Dec-16	04-Dec-16	Sun	day
07-Dec-16 0.103 0.108 08-Dec-16 0.087 0.102 09-Dec-16 0.095 0.109 10-Dec-16 0.074 0.098 11-Dec-16 Sunday 12-Dec-16 0.083 0.094 13-Dec-16 0.095 0.112 15-Dec-16 0.096 0.107 17-Dec-16 0.096 0.107 17-Dec-16 0.100 0.083 16-Dec-16 0.096 0.107 17-Dec-16 0.105 0.100 18-Dec-16 0.102 0.092 20-Dec-16 0.102 0.092 20-Dec-16 0.076 0.089 21-Dec-16 0.076 0.089 22-Dec-16 0.081 0.097 23-Dec-16 0.083 0.099 25-Dec-16 Sunday 26-Dec-16 28-Dec-16 Holiday 27-Dec-16 28-Dec-16 0.097 0.100 30-Dec-16 0.100 0.107	05-Dec-16	0.090	0.085
08-Dec-16 0.087 0.102 09-Dec-16 0.095 0.109 10-Dec-16 0.074 0.098 11-Dec-16 Sunday 12-Dec-16 0.083 0.094 13-Dec-16 0.080 0.105 14-Dec-16 0.095 0.112 15-Dec-16 0.096 0.107 17-Dec-16 0.100 0.083 16-Dec-16 0.105 0.100 18-Dec-16 0.105 0.100 18-Dec-16 0.102 0.092 20-Dec-16 0.102 0.092 20-Dec-16 0.076 0.089 22-Dec-16 0.081 0.097 23-Dec-16 0.083 0.099 25-Dec-16 Sunday 26-Dec-16 24-Dec-16 0.083 0.099 25-Dec-16 Holiday 27-Dec-16 28-Dec-16 0.097 0.100 30-Dec-16 0.100 0.107	06-Dec-16	0.102	0.107
09-Dec-16 0.095 0.109 10-Dec-16 0.074 0.098 11-Dec-16 Sunday 12-Dec-16 0.083 0.094 13-Dec-16 0.095 0.112 15-Dec-16 0.096 0.105 14-Dec-16 0.096 0.107 15-Dec-16 0.096 0.107 17-Dec-16 0.105 0.100 18-Dec-16 Sunday 19-Dec-16 0.102 0.092 20-Dec-16 0.076 0.089 21-Dec-16 0.076 0.089 22-Dec-16 0.095 0.105 23-Dec-16 0.081 0.097 23-Dec-16 0.083 0.099 25-Dec-16 Sunday 26-Dec-16 24-Dec-16 Holiday 27-Dec-16 28-Dec-16 0.097 0.100 30-Dec-16 0.097 0.100 30-Dec-16 0.100 0.107	07-Dec-16	0.103	0.108
10-Dec-16 0.074 0.098 11-Dec-16 Sunday 12-Dec-16 0.083 0.094 13-Dec-16 0.095 0.105 14-Dec-16 0.095 0.112 15-Dec-16 0.096 0.107 17-Dec-16 0.096 0.107 17-Dec-16 0.105 0.100 18-Dec-16 0.102 0.092 20-Dec-16 0.076 0.089 21-Dec-16 0.076 0.089 22-Dec-16 0.095 0.105 24-Dec-16 0.083 0.099 25-Dec-16 0.083 0.099 25-Dec-16 Holiday 27-Dec-16 28-Dec-16 0.097 0.100 30-Dec-16 0.100 0.107	08-Dec-16	0.087	0.102
11-Dec-16 Sunday 12-Dec-16 0.083 0.094 13-Dec-16 0.080 0.105 14-Dec-16 0.095 0.112 15-Dec-16 0.100 0.083 16-Dec-16 0.096 0.107 17-Dec-16 0.105 0.100 18-Dec-16 0.105 0.100 18-Dec-16 0.102 0.092 20-Dec-16 0.076 0.089 21-Dec-16 0.076 0.089 22-Dec-16 0.095 0.105 24-Dec-16 0.083 0.099 25-Dec-16 Sunday 26-Dec-16 28-Dec-16 0.071 0.105 29-Dec-16 0.097 0.100 30-Dec-16 0.100 0.107	09-Dec-16	0.095	0.109
12-Dec-16 0.083 0.094 13-Dec-16 0.080 0.105 14-Dec-16 0.095 0.112 15-Dec-16 0.100 0.083 16-Dec-16 0.096 0.107 17-Dec-16 0.105 0.100 18-Dec-16 Sunday 19-Dec-16 0.102 0.092 20-Dec-16 0.094 0.100 21-Dec-16 0.076 0.089 22-Dec-16 0.095 0.105 23-Dec-16 0.095 0.105 24-Dec-16 0.083 0.099 25-Dec-16 Sunday 26-Dec-16 Holiday 27-Dec-16 0.071 0.105 28-Dec-16 0.097 0.100 30-Dec-16 0.100 0.107	10-Dec-16	0.074	0.098
13-Dec-16 0.080 0.105 14-Dec-16 0.095 0.112 15-Dec-16 0.100 0.083 16-Dec-16 0.096 0.107 17-Dec-16 0.105 0.100 18-Dec-16 Sunday 19-Dec-16 0.102 0.092 20-Dec-16 0.076 0.089 21-Dec-16 0.076 0.089 22-Dec-16 0.095 0.105 23-Dec-16 0.095 0.105 24-Dec-16 0.083 0.099 25-Dec-16 Holiday 27-Dec-16 28-Dec-16 0.071 0.105 29-Dec-16 0.097 0.100 30-Dec-16 0.100 0.107	11-Dec-16	Sunday	
14-Dec-16 0.095 0.112 15-Dec-16 0.100 0.083 16-Dec-16 0.096 0.107 17-Dec-16 0.105 0.100 18-Dec-16 0.102 0.092 20-Dec-16 0.076 0.089 21-Dec-16 0.076 0.089 22-Dec-16 0.095 0.105 23-Dec-16 0.095 0.105 24-Dec-16 0.083 0.099 25-Dec-16 Sunday 26-Dec-16 28-Dec-16 0.071 0.105 29-Dec-16 0.097 0.100 30-Dec-16 0.100 0.107	12-Dec-16	0.083	0.094
15-Dec-16 0.100 0.083 16-Dec-16 0.096 0.107 17-Dec-16 0.105 0.100 18-Dec-16 Sunday 19-Dec-16 0.102 0.092 20-Dec-16 0.076 0.089 21-Dec-16 0.076 0.089 22-Dec-16 0.095 0.105 24-Dec-16 0.083 0.099 25-Dec-16 Sunday 26-Dec-16 Holiday 27-Dec-16 Holiday 28-Dec-16 0.071 0.105 29-Dec-16 0.097 0.100 30-Dec-16 0.100 0.107	13-Dec-16	0.080	0.105
16-Dec-16 0.096 0.107 17-Dec-16 0.105 0.100 18-Dec-16 Sunday 19-Dec-16 0.102 0.092 20-Dec-16 0.094 0.100 21-Dec-16 0.076 0.089 22-Dec-16 0.095 0.105 23-Dec-16 0.095 0.105 24-Dec-16 0.083 0.099 25-Dec-16 Sunday 26-Dec-16 Holiday 27-Dec-16 Holiday 28-Dec-16 0.097 0.105 29-Dec-16 0.097 0.100 30-Dec-16 0.100	14-Dec-16	0.095	0.112
17-Dec-16 0.105 0.100 18-Dec-16 Sunday 19-Dec-16 0.102 0.092 20-Dec-16 0.094 0.100 21-Dec-16 0.076 0.089 22-Dec-16 0.095 0.105 23-Dec-16 0.095 0.105 24-Dec-16 0.083 0.099 25-Dec-16 Sunday 26-Dec-16 Holiday 27-Dec-16 0.071 0.105 29-Dec-16 0.097 0.100 30-Dec-16 0.100 0.107	15-Dec-16	0.100	0.083
18-Dec-16 Sunday 19-Dec-16 0.102 0.092 20-Dec-16 0.094 0.100 21-Dec-16 0.076 0.089 22-Dec-16 0.081 0.097 23-Dec-16 0.095 0.105 24-Dec-16 0.083 0.099 25-Dec-16 Sunday 26-Dec-16 Holiday 27-Dec-16 Holiday 28-Dec-16 0.097 0.105 29-Dec-16 0.097 0.100 30-Dec-16 0.100 0.107	16-Dec-16	0.096	0.107
19-Dec-16 0.102 0.092 20-Dec-16 0.094 0.100 21-Dec-16 0.076 0.089 22-Dec-16 0.095 0.105 23-Dec-16 0.095 0.105 24-Dec-16 0.083 0.099 25-Dec-16 Sunday 26-Dec-16 Holiday 27-Dec-16 Holiday 28-Dec-16 0.097 0.105 29-Dec-16 0.097 0.100 30-Dec-16 0.100	17-Dec-16	0.105	0.100
20-Dec-16 0.094 0.100 21-Dec-16 0.076 0.089 22-Dec-16 0.081 0.097 23-Dec-16 0.095 0.105 24-Dec-16 0.083 0.099 25-Dec-16 Sunday 26-Dec-16 Holiday 27-Dec-16 Holiday 28-Dec-16 0.097 0.105 29-Dec-16 0.097 0.100 30-Dec-16 0.100	18-Dec-16	Sun	iday
21-Dec-16 0.076 0.089 22-Dec-16 0.081 0.097 23-Dec-16 0.095 0.105 24-Dec-16 0.083 0.099 25-Dec-16 Sunday 26-Dec-16 Holiday 27-Dec-16 Holiday 28-Dec-16 0.097 0.105 29-Dec-16 0.097 0.100 30-Dec-16 0.100	19-Dec-16	0.102	0.092
22-Dec-16 0.081 0.097 23-Dec-16 0.095 0.105 24-Dec-16 0.083 0.099 25-Dec-16 Sunday 26-Dec-16 Holiday 27-Dec-16 Holiday 28-Dec-16 0.071 0.105 29-Dec-16 0.097 0.100 30-Dec-16 0.100 0.107	20-Dec-16	0.094	0.100
23-Dec-16 0.095 0.105 24-Dec-16 0.083 0.099 25-Dec-16 Sunday 26-Dec-16 Holiday 27-Dec-16 Holiday 28-Dec-16 0.097 0.105 29-Dec-16 0.097 0.100 30-Dec-16 0.100	21-Dec-16	0.076	0.089
24-Dec-16 0.083 0.099 25-Dec-16 Sunday 26-Dec-16 Holiday 27-Dec-16 Holiday 28-Dec-16 0.071 0.105 29-Dec-16 0.097 0.100 30-Dec-16 0.100 0.107	22-Dec-16	0.081	0.097
25-Dec-16 Sunday 26-Dec-16 Holiday 27-Dec-16 Holiday 28-Dec-16 0.071 0.105 29-Dec-16 0.097 0.100 30-Dec-16 0.100 0.107	23-Dec-16	0.095	0.105
26-Dec-16 Holiday 27-Dec-16 Holiday 28-Dec-16 0.071 0.105 29-Dec-16 0.097 0.100 30-Dec-16 0.100 0.107	24-Dec-16	0.083	0.099
27-Dec-16 Holiday 28-Dec-16 0.071 0.105 29-Dec-16 0.097 0.100 30-Dec-16 0.100 0.107	25-Dec-16	Sun	day
28-Dec-16 0.071 0.105 29-Dec-16 0.097 0.100 30-Dec-16 0.100 0.107	26-Dec-16		
29-Dec-16 0.097 0.100 30-Dec-16 0.100 0.107	27-Dec-16	Holiday	
30-Dec-16 0.100 0.107	28-Dec-16	0.071	0.105
	29-Dec-16	0.097	0.100
21 Dec 10 0.077 0.002	30-Dec-16	0.100	0.107
31-Dec-16 0.077 0.083	31-Dec-16	0.077	0.083

Annex M

Non-compliance Reports Related to the Character Defining Elements, Historic buildings and Structures

PURCELL

This Site Memorandum confirms a varia oral instructions, an inspection of site op new or revised documents for constructi otherwise, it shall be treated as an Instru- authorised by Architects Instruction F-62 Where applicable, it includes provision for members of the client/design/construction and Monuments Office.	Site Memorandum No. 1011 Date: 9 th December 2016		
To: Gammon Construction Limited For	r the attention of: Cliff Leung]	
Subject: Non-Compliance, Incorrect Flagstones in Block 10 Passageway		A.I. no: F-620	
NON-COMPLIANCE WITH CONTR	ACT DOCUMENTS		
The granite flagstone in Block 10 Passageway was instructed to be labelled, carefully removed and reinstated following the installation of underground services. We have observed that the granite flagstones laid have not been installed to follow the original pattern. For example; The track on the granite flagstone near the east entrance for a former gate has not been reinstated. The solid border at the west archway has not been reinstated. The joint size is incorrect. The Management Contractor and Works Package Contractors are required to:			
 Exhaust all measures to identify and locate all the granite flagstones from this area, collect the photographic record from the Contractor who lifted up the granite flagstones, lift up the granite flagstones that have been laid incorrectly, carry out a dry lay invite conservation architect for inspection, and finally lay the granite flagstones in accordance with contract documents and specifications. All the above works to be carried out at neutral cost to the contract. Review and revise the work practices of the works package contractors especially the handover process of materials between different works package contractors. Supervise the work operations to ensure compliance with the Contract Documents. 			
Heritage Impact: N/A			
Proposed Mitigation Measures: N/A			
Justification: N/A			
Variation: N	RLB Cost estimate:	JCCPS	
Cost implication: N	HKD Initials: Date:	approved/rejected Initials: Date:	
Copies to:		i	
√ Employer JCCPS	Structural Eng Arup)	
√ Quantity Surveyor RLB	Services Eng JRF	P √ Environmental Management ERM	
√ Contract Administrator RDA	Design Consultant HdM	Antiquities & Monuments Office AMO	
√ Resident Architect RDA		V Por Purcell	

Continuation Page

For information:



Photograph taken on 8th November 2016, showing the incorrect granite laying



Photograph taken on 22nd August 2013 by the Management Contractor, showing the track on the granite flagstone at the East entrance.

PURCELL





Photograph taken on 22nd August 2013 by the Management Contractor, showing the granite border at the west archway.