MONTHLY EM&A REPORT

The Jockey Club CPS Limited

Central Police Station Conservation and Revitalisation Project: 72nd Monthly EM&A Report (1 October to 31 October 2017)

Issue Date: November 2017

Environmental Resources Management

16/F Berkshire House 25 Westlands Road Quarry Bay, Hong Kong Telephone: (852) 2271 3000 Facsimile: (852) 2723 5660 E-mail: post.hk@erm.com http://www.erm.com

MONTHLY EM&A REPORT

The Jockey Club CPS Limited

Central Police Station Conservation and Revitalisation Project: 72nd Monthly EM&A Report (From 1 October to 31 October 2017)

Issue Date: November 2017

Reference 0095646

For and on behalf of ERM-Hong Kong, Limited				
Approved b	ey: Frank Wan			
Position:	Partner			
Certified by (En	r:vironmental Team Leader - Katie Yu)			
Date: _	9 November 2017			

This report has been prepared by ERM-Hong Kong, Limited with all reasonable skill, care and diligence within the terms of the Contract with the client, incorporating our General Terms and Conditions of Business and taking account of the resources devoted to it by agreement with the client.

We disclaim any responsibility to the client and others in respect of any matters outside the scope of the above.

This report is confidential to the client and we accept no responsibility of whatsoever nature to third parties to whom this report, or any part thereof, is made known. Any such party relies on the report at their own risk.



香港九龍尖沙咀海港城 九倉電訊中心十三樓 13/F Wharf T&T Centre Harbour City Tsim Sha Tsui Kowloon Hong Kong

電話 Tel (852) 2972 1000 傳真 Fax (852) 2890 6343

info.hk@atkinsglobal.com www.atkinsglobal.com

Your ref. 0095646_let_Atkins_20171113 Monthly EM&A Report No.72.doc

Our ref. 5121189/17.20/OC130/KC/EK

Date: 13 November 2017

By Post and Email (katie.yu@erm.com)

ERM-Hong Kong Limited, 16/F Berkshire House, 25 Westlands Road, Quarry Bay, Hong Kong

Attn: Ms Katie Yu

Dear Katie,

Central Police Station Conservation and Revitalization Project Verification of Monthly EM&A Report No. 72

We refer to your letter dated 13 November 2017 regarding the Monthly EM&A Report No. 72. Atkins China Limited verifies, in the capacity of Independent Environmental Checker, that the report conforms the requirements provided in Condition 3.4 of the Environmental Permit (EP-408/2011/C).

Yours faithfully for and on behalf of Atkins China Limited

Keith Chau Independent Environmental Checker

c.c. HKJC – Mr. Kenneth Lee (By Email)
Rocco Design Architect – Mr. Charles Kung (By Email)

CONTENTS

1	INTRODUCTION	1			
1.1	PURPOSE OF THE REPORT	1			
1.2	STRUCTURE OF THE REPORT	1			
2	PROJECT INFORMATION	3			
2.1	BACKGROUND	3			
2.2	SITE DESCRIPTION	3			
2.3	CONSTRUCTION ACTIVITIES	3			
2.4	PROJECT ORGANISATION	4			
2.5	STATUS OF ENVIRONMENTAL APPROVAL DOCUMENTS	4			
3	ENVIRONMENTAL MONITORING REQUIREMENTS	6			
3.1	Noise Monitoring	6			
3.1.1	Monitoring Location	6			
3.1.2	Monitoring Parameters, Frequency and Programme	6			
3.1.3	Monitoring Equipment and Methodology	6			
3.1.4	Event/Action Plan	7			
3.1.5	Mitigation Measures	7			
3.2	CULTURAL HERITAGE	8			
3.2.1	Vibration Monitoring	8			
3.2.2	Mitigation Measures	9			
3.3	LANDSCAPE AND VISUAL MONITORING	9			
3.3.1	Mitigation Measures	9			
3.4	Environmental Requirements in Contract Documents	9			
4	IMPLEMENTATION STATUS ON ENVIRONMENTAL PROTECTION REQUIREMENTS	10			
5	MONITORING RESULTS	11			
5.1	Noise	11			
5.2	CULTURAL HERITAGE	11			
5.2.1	Vibration Monitoring	11			
5.2.2	Heritage Site Audit	11			
5.3	LANDSCAPE AND VISUAL	12			
5.4	WASTE MANAGEMENT	13			
6	ENVIRONMENTAL SITE INSPECTION	15			
7	ENVIRONMENTAL NON-CONFORMANCE	16			
7.1	SUMMARY OF MONITORING EXCEEDANCE	16			
7.2	SUMMARY OF ENQUIRY	16			
7.3	SUMMARY OF ENVIRONMENTAL NON-COMPLIANCE	16			
7.4	SUMMARY OF ENVIRONMENTAL COMPLAINT				

7.5	SUMMARY OF ENVIRONMENTAL SUMMONS AND SUCCESSFUL PROSECUTION 1				
8	FUTURE KEY ISSUES				
8.1	KEY ISSUES FOR THE COMING MONTH				
8.2	Monitori	NG SCHEDULE FOR THE NEXT MONTH	17		
8.3	Construc	TION PROGRAMME FOR THE NEXT MONTH	17		
9	CONCLUS	SIONS	18		
	LIST OF T	CABLES			
	Table 2.1	Summary of Construction Activities Undertaken from 1 to 31 October 2017	 -		
	Table 2.2	Summary of Environmental Licensing, Notification and Perr Status	nit		
	Table 3.1	Construction Phase Noise Monitoring Station			
	Table 3.2	Noise Monitoring Equipment			
	Table 3.3	Action and Limit Levels for Construction Noise Monitoring			
	Table 3.4	Alert, Alarm and Action (AAA) Levels for Vibration Monitor	ing		
	Table 3.5	Event and Action Plan for Vibration Monitoring			
	Table 4.1	Status of Required Submissions			
	Table 5.1	Findings of Monthly Tree Inspection in the Reporting Period	i		
	Table 5.2	Quantities of Waste Generated from the Project			
	Table 8.1	Construction Works to be Undertaken in the Coming Month			
	LIST OF A	NNEXES			
	Annex A	Locations of Works Areas and the Surroundings			
	Annex A1	Project Location			
	Annex A2	Declared Monuments within the Project Site			
	Annex A3	Site Layout Plan marked with Works			
	Annex B	Project Organization Chart and Contact Detail			
	Annex C	Locations of Noise Monitoring Stations and Noise Sensitive Receivers	e		
	Annex D	Monitoring Schedule of the Reporting Month and the Next Month			
	Annex E	Calibration Reports for Calibrators and Sound Level Meter	s		
	Annex F	Event/Action Plans for Noise			
	Annex G	Summary of Implementation Status			
	Annex H	Noise Monitoring Results			
	Annex I	Construction Programme for the Project			
	Annex J	Tree Inspection Reports			
	Annex K	Environmental Complaint/ Enquiry, Environmental Summand Prosecution Log	ons		

Annex L Records of Vibration Monitoring for Other Construction Works

EXECUTIVE SUMMARY

The construction works of Central Police Station Conservation and Revitalisation Project commenced on 24 October 2011. This is the 72nd monthly Environmental Monitoring and Audit (EM&A) report presenting the EM&A works carried out during the period from 1 to 31 October 2017 in accordance with the EM&A Manual.

Summary of Construction Works undertaken during Reporting Period

The major construction works undertaken during the reporting period include:

- Sitewide hard landscape construction;
- Timber elements repair and replacement at Blocks 3, 9, 10 and 14;
- Fitting out works at Blocks 3, 8, 9, 10, 11, 12, 13, 14, 17 and Old Bailey Wing;
- Metal works repair at Blocks 1, 3, 8, 9, 10, 12 and 14;
- External façade repair at Blocks 1, 3, 9, 10, 12, 13, 14 and 19;
- E&M fixing at Blocks 1, 3, 6, 7, 9, 12, 13, 14, 15, Arbuthnot Wing and Old Bailey Wing;
- Footbridge construction; and
- Enhancement works at Blocks 3, 8, 9, 10 and 14.

Environmental Monitoring and Audit Progress

A summary of the monitoring activities in this reporting period is listed below:

•	Construction noise monitoring during normal weekdays at each	
	monitoring station	6 times
•	Joint environmental site inspection	1 time
•	Heritage site inspections	23 times
•	Landscape & visual monitoring / tree inspection	1 time
•	Vibration monitoring for other construction works	23 times

Noise

6 sets of 30-minute construction noise measurements were carried out at each of the monitoring stations (NM2 and NM6) during normal weekdays of the reporting period. No exceedance of the Action or Limit Level of construction noise was recorded during the reporting period.

Cultural Heritage

No vibration monitoring was carried out for demolition works, trial piling or pile/bored piling works as the aforementioned works were not conducted during the reporting period.

Vibration monitoring carried out for other construction works during the reporting period are listed below:

• 23 vibration monitoring measurements for the structural addition and alteration works at Block 11.

No exceedance of the Alert, Alarm and Action Levels was recorded during the reporting period.

Heritage site audits were conducted on every working weekday in October 2017 by the Heritage Checker during the reporting period.

Major observations and recommendations during the site inspections were listed below:

9 October 2017

• It was observed that no protection was provided to the finished tiled floor at lower ground level of Block 1. The Contractor was reminded to provide adequate protection to the tiled floor.

12 October 2017

• It was observed that no protection was provided to the graffiti on first floor of Block 14. The Contractor was reminded to provide adequate protection.

17 October 2017

• Water ponding and re-bar rusting due to incomplete repair were observed at ladder store canopy at Block 13. The Contractor was reminded to follow up.

19 October 2017

• It was observed that window repairs at east elevation of Block 15 were not completed prior to removal of scaffold and the window was in defective condition. The Contractor was reminded to follow up.

20 October 2017

- It was observed that a worker was using electric breaker to remove paint from the wall at Block 14 and the worker was stopped immediately. The Contractor was reminded to follow up.
- It was observed that protection was not provided during concreting at Block 3. Protection was immediately provided after reminder.

31 October 2017

• Three timber doors were observed split at Block 7, indicating that the timber drying out process was not handled properly. The Contractor was reminded to carry out rectification works to the timber doors.

The Contractor was urged to follow-up the necessary rectification based on the inspection findings.

Landscape & Visual

Landscape and visual monitoring has commenced since October 2011 on a monthly basis. The tree inspection was conducted on 9 October 2017 by the arborist during the reporting period. Leaves on Tree 6 and Tree 7 were observed to be rather sparse. Four pits near each of the planter of Tree 6 and Tree 7 were created for ventilation purpose for the trees. The Contractor was reminded to keep close monitoring of the growth of Tree 6 and Tree 7. The Contractor has provided a temporary shelter for the protection of Tree 11 during the nearby renovation works. Withered leaves were observed on Tree 11. The Contractor should closely monitor the growth of Tree 11.

Waste Management

Wastes generated from this Project include inert construction and demolition (C&D) materials and non-inert C&D materials. A total of 103.07 tonnes of inert C&D materials were generated during the reporting period. 50.09 tonnes of non-inert C&D materials comprising general refuse and mixed construction waste were generated during the reporting period. No metal, paper/cardboard packaging or plastic waste was recycled during the reporting period. No chemical waste was collected by licenced chemical waste collector during the reporting period.

Environmental Site Inspection

A joint environmental site inspection was carried out by the representatives of the Contractor, the IEC and the ET on 26 October 2017. There is no major observation or recommendation during the environmental site inspection.

Environmental Exceedance/Non-conformance/Compliant/Enquiry/ Summons and Prosecution

No exceedance of the Action or Limit Level of construction noise was recorded at designated monitoring stations during the reporting period.

No exceedance of the Alert, Alarm and Action Levels of vibration was recorded during the reporting period.

No enquiry was received during the reporting period.

No environmental non-compliance event was recorded during the reporting period. No non-compliance report related to the character defining elements, historic buildings and structures was issued during the reporting period.

No complaint was received during the reporting period.

No summons/prosecution was received during the reporting period.

Future Key Issues

Work items to be undertaken in the next month include:

- Sitewide hard landscape construction;
- Timber elements repair and replacement at Blocks 3, 9, 10, 14 and 17;
- Fitting out works at Blocks 1, 3, 8, 9, 10, 11, 12, 13, 14, 17, Arbuthnot Wing and Old Bailey Wing;
- Metal works repair at Blocks 1, 3, 9, 10, 12 and 14;
- External façade repair at Blocks 3, 10, 12, 13, 14 and 19;
- E&M fixing at Blocks 1, 3, 6, 7, 9, 12, 13, 14, 15, Arbuthnot Wing and Old Bailey Wing;
- Footbridge construction; and
- Enhancement works at Block 1, 3, 8, 9, 10 and 14.

Potential environmental impacts arising from the above construction activities are mainly associated with dust, construction noise, site runoff and waste management.

1 INTRODUCTION

ERM-Hong Kong, Limited (ERM) was appointed by the Jockey Club CPS Limited (the CPS Ltd) as the Environmental Team (ET) to undertake the Environmental Monitoring and Audit (EM&A) programme for the **Central Police Station Conservation and Revitalisation Project** (the Project).

1.1 Purpose of the Report

This is the 72nd EM&A report which summarises the impact monitoring results and audit findings for the EM&A programme during the reporting period from **1** to **31 October 2017**.

1.2 STRUCTURE OF THE REPORT

The structure of the report is as follows:

Section 1: **Introduction**

details the scope and structure of the report.

Section 2: **Project Information**

summarises background and scope of the Project, site description, project organization and contact details, construction programme, the construction works undertaken and the status of Environmental Permit(s)/License(s) during the reporting period.

Section 3: Environmental Monitoring Requirements

summarises the monitoring parameters, monitoring programmes, monitoring methodologies, monitoring frequency, monitoring locations, Action and Limit Levels, Event/Action Plans, environmental mitigation measures as recommended in the EIA report and relevant environmental requirements.

Section 4: **Implementation Status on Environmental Protection Requirements**

summarises the implementation of environmental protection measures during the reporting period.

Section 5: Monitoring Results

summarises the monitoring results obtained in the reporting period.

Section 6: **Environmental Site Inspection**

summarises the audit findings of the site inspections undertaken within the reporting period.

Section 7: Environmental Non-conformance

summarises any monitoring exceedance, environmental complaints and environmental summons within the reporting period.

Section 8: Future Key Issues

summarises the impact forecast and monitoring schedule for the next reporting month.

Section 9: Conclusions

2 PROJECT INFORMATION

2.1 BACKGROUND

The Chief Executive (CE)'s 2007-2008 Policy Address highlighted revitalisation as the guiding principle of heritage conservation and the Project was one of the specific proposals put forward by the CE in the same Policy Address. At the meeting of the Executive Council (ExCo) on 15 July 2008, the ExCo advised and the CE ordered that Government should enter into a partnership with the Hong Kong Jockey Club (HKJC) in the form of an agreement (or agreements) to take forward the conservation and revitalisation of the CPS project based on various guiding parameters. The Project is now being undertaken in partnership with the Development Bureau of the HKSAR Government. The HKJC has taken on board the decision at the ExCo meeting and further investigated the design and implementation of the Project. The Project is now implemented by the Jockey Club CPS Limited.

2.2 SITE DESCRIPTION

The location of the Project Site is shown in *Annex A1*. The Site is bounded by Hollywood Road to the north, Arbuthnot Road to the east, Chancery Lane to the south and Old Bailey Street to the west.

The Site comprises three Declared Monuments designated under the *Antiquities and Monuments Ordinance* in 1995. They are:

- Central Police Station;
- Former Central Magistracy; and
- Victoria Prison Compound.

They are collectively named the Central Police Station (CPS). *Annex A2* shows the location of the Declared Monuments within CPS and the buildings within the CPS.

2.3 CONSTRUCTION ACTIVITIES

A summary of the major construction activities undertaken in this reporting period is shown in *Table 2.1* and illustrated in *Annex A3*.

Table 2.1 Summary of Construction Activities Undertaken from 1 to 31 October 2017

Construction Activities Undertaken

- Sitewide hard landscape construction;
- Timber elements repair and replacement at Blocks 3, 9, 10 and 14;
- Fitting out works at Blocks 3, 8, 9, 10, 11, 12, 13, 14, 17 and Old Bailey Wing;
- Metal works repair at Blocks 1, 3, 8, 9, 10, 12 and 14;
- External façade repair at Blocks 1, 3, 9, 10, 12, 13, 14 and 19;
- E&M fixing at Blocks 1, 3, 6, 7, 9, 12, 13, 14, 15, Arbuthnot Wing and Old Bailey Wing;
- Footbridge construction; and
- Enhancement works at Blocks 3, 8, 9, 10 and 14.

2.4 PROJECT ORGANISATION

The Project organisation chart and contact details are shown in *Annex B*.

2.5 STATUS OF ENVIRONMENTAL APPROVAL DOCUMENTS

A summary of the valid permits, licences, and/or notifications on environmental protection for this Project in the reporting period is presented in *Table 2.2*.

Table 2.2 Summary of Environmental Licensing, Notification and Permit Status

Permit/ Licences/ Notification	Reference	Validity Period	Remarks
Environmental Permit (EP)	EP-408/2011/C	Throughout the Contract	Permit granted on 29 April 2016
Notification of Construction Works as required under <i>Air</i> Pollution Control (Construction Dust) Regulation	Ref. No. 332920	Throughout the Contract	-
Registration of Chemical Waste Producer under <i>Waste</i> <i>Disposal Ordinance</i>	Chemical Waste Producer No.: 5213- 122-G2347-25	Throughout the Contract	-
Disposal of C&D material/waste	Billing Account Number: 7013338	Throughout the Contract	-
Effluent Discharge License under <i>Water</i> Pollution Control Ordinance	License No. WT00026824-2017	11 Jan 2017 - 31 Oct 2021	The renewed licence was issued on 11 January 2017
Notification of Commencement of Asbestos Abatement Work under Air Pollution Control Ordinance		Throughout the Contract	EPD's letter (EPD's ref.: (5) in EPAC/A/4/000/23 3 II) dated 2 December 2011 satisfied that the content of the asbestos abatement plan (Report No.: 0210/11/ED/0078A) is in accordance with the APCO
Approval of Asbestos Abatement Work (Phase 2)	-	Earliest commencement date on 26 January 2012	EPD's letter (EPD's ref:() in EPAC/A/4/000/23 3) dated 18 January 2012.
Construction Noise Permit (CNP)	GW-RS0599-17	17 July 2017 at 1900 hours to 16 January 2018 at 2300 hours	-
	GW-RS0662-17	4 September 2017 at 2300 hours to 3 November 2017 at 0600 hours	-

ENVIRONMENTAL MONITORING REQUIREMENTS

3.1 Noise Monitoring

3

3.1.1 Monitoring Location

The construction noise monitoring locations are listed in *Table 3.1* and are shown in *Annex C*.

Table 3.1 Construction Phase Noise Monitoring Station

Monitoring Location	Proposed Construction Noise Monitoring Station			
	ID in EM&A Manual	ID	Type of Measurement	Remark
Rooftop of Ho Fook Building	N2	NM2	Façade	-
Rooftop of Chancery Mansion		NM6	Façade	Accesses to the original proposed monitoring location in the EM&A Manual, Chancery House (N5), were denied; alternative location of Chancery Mansion (N6), were therefore proposed and approved by the Authorised Person (AP), the Independent Environmental Checker (IEC) and EPD.

The noise sensitive receivers are also shown in *Annex C*.

3.1.2 Monitoring Parameters, Frequency and Programme

Weekly construction noise monitoring was conducted in accordance with the requirements stipulated in the EM&A Manual. The monitoring programme for this reporting period is shown in *Annex D*.

The construction noise levels were measured in terms of A-weighted equivalent continuous sound pressure level (L_{eq}) in decibels dB(A). $L_{eq~(30min)}$ were used as the monitoring parameter for the time period in between 0700 – 1900 hours on normal weekdays. Supplementary information for data auditing, two statistical sound levels L_{10} and L_{90} - the levels exceeded for 10 and 90 percent of the time respectively, were also recorded during the monitoring for reference. The measured noise levels were logged in every 5 minutes throughout the impact monitoring period.

3.1.3 Monitoring Equipment and Methodology

Construction noise measurements were conducted in accordance with the calibration and measurement procedures as stated in *Annex – General Calibration and Measurement Procedures* of *Technical Memorandum on Noise from*

Construction Work other than Percussive Piling (GW-TM) issued under the Noise Control Ordinance (NCO) (Cap 400).

The sound level meters and calibrator used for the noise measurement, as listed in *Table 3.2*, complies with the IEC 651: 1979 and 804:1985 (Type 1) specifications. The calibration certificates of the sound level meters are appended in *Annex E*.

Table 3.2 Noise Monitoring Equipment

Monitoring Stations	Monitoring Equipment (Sound Level Meter and Calibrator)
NM2, NM6	<u>Calibrator</u> CEL 120 (S/N 3421612)
	Sound Level Meter
	CEL-633A (S/N 3521757)

Immediately prior to and following the noise measurements, the accuracy of the measurement equipment was checked using an acoustic calibrator generating a known sound pressure level at a known frequency.

Measurements were accepted as the calibration level from before and after the noise measurement agree to within 1.0 dB(A).

3.1.4 Event/Action Plan

Table 3.3 Action and Limit Levels for Construction Noise Monitoring

Noise Monitoring Location	Action Level	Limit Level, L _{eq(30mins), dB(A)}	Remark
NM2, NM6	When one documented complaint is received from any one of the sensitive receivers	75 (note)	Applicable during 0700 – 1900 hours on normal weekdays.

Notes:

- (a) Acceptable Noise Levels for Area Sensitivity Rating of A/B/C. Limit Level is reduced to 70dB(A) for schools and 65dB(A) during school examination periods.
- (b) If works are to be carried out during restricted hours, the conditions stipulated in the CNP issued by the NCA have to be followed.

The Event / Action Plan (EAP) for noise monitoring is presented in *Annex F*.

3.1.5 Mitigation Measures

The mitigation measures in accordance with the EP, EIA and EM&A Manual and their implementation status are presented in *Annex G*.

3.2 CULTURAL HERITAGE

3.2.1 *Vibration Monitoring*

In accordance with the EM&A Manual, vibration monitoring is required and the vibration control limits and vibration monitoring proposal are defined by a specialist for AMO's approval.

Baseline Monitoring

Baseline vibration monitoring was not conducted during the reporting period.

Vibration Monitoring for Demolition Works

As no demolition works were carried out, vibration monitoring for demolition works was not conducted during the reporting period.

Vibration Monitoring for Trial Piling and Pipe/Bored Piling Works

As no trial piling or pipe/bored piling works were carried out, vibration monitoring for trial piling and piling works was not conducted during the reporting period.

Vibration Monitoring for Other Construction Works

Vibration monitoring for specific construction works other than demolition works, trial piling works and pipe/bored piling works is also required in accordance with Building Department's requirement. The monitoring location is shown in *Annex L*. The number and location of monitoring location will depend on the location of the specific construction works. The vibration monitoring should be conducted for duration of 5 minutes on a daily basis (working day) at each vibration monitoring location.

Alert, Alarm and Action Levels

The Alert, Alarm and Action (AAA) Levels are to be implemented during the vibration monitoring and shown in *Table 3.4*.

Table 3.4 Alert, Alarm and Action (AAA) Levels for Vibration Monitoring

Instrument Type	Item Monitored	Alert Level	Alarm Level	Action Level
Vibration	Horizontal	2.0 mm/s	2.5 mm/s	3.0 mm/s
Monitoring	Movement			

The Event / Action Plan (EAP) for vibration monitoring is shown in *Table 3.5*.

Table 3.5 Event and Action Plan for Vibration Monitoring

Events	Action
Exceedance of Alert Level	Notify Management Contractor
Exceedance of Alarm Level	Notify Authorised Person/Resident Engineer
Exceedance of Action Level	Cease Works and submit mitigation

3.2.2 Mitigation Measures

Cultural heritage mitigation measures (including those for archaeology) in accordance with the EP, EIA and EM&A Manual were implemented by the Contractor and the implementation status is given in *Annex G*.

3.3 LANDSCAPE AND VISUAL MONITORING

In accordance with the EM&A Manual, inspections of affected trees were conducted by an experienced and appropriately trained arborist. All irregularities that deviate from the recommended tree protection measures or could impose deleterious impacts on the protected trees were reported. Besides, implementation of mitigation measures for landscape and visual resources recommended in the EIA Report were also monitored during the site inspection.

3.3.1 Mitigation Measures

Landscape and visual mitigation measures in accordance with the EP, EIA and EM&A Manual were implemented by the Contractor and the implementation status is given in *Annex G*.

3.4 Environmental Requirements in Contract Documents

The environmental requirements as specified in the contract documents were reviewed and were covered in the EIA's requirements.

4 IMPLEMENTATION STATUS ON ENVIRONMENTAL PROTECTION REQUIREMENTS

The Contractor has generally implemented the environmental mitigation measures (including those for archaeology) and requirements as stated in the EIA Report, the EP and EM&A Manual and the contract documents. The implementation status during the reporting period is summarized in *Annex G*.

Status of required submissions under the EP and EM&A Manual during the reporting period is presented in *Table 4.1*.

Table 4.1 Status of Required Submissions

Submission		Submission Date
EP Condition		
Condition 3.4	71st Monthly EM&A Report	13 October 2017
EM&A Manual		
Section 10.4	23 rd Quarterly EM&A Report	24 October 2017

5 MONITORING RESULTS

5.1 Noise

A total of 6 sets of 30-minute construction noise measurements were carried out at the monitoring stations (NM2 and NM6) during normal weekdays of the reporting period. The monitoring results together with graphical presentations are presented in *Annex H*. The local impacts observed near the monitoring stations of NM2 and NM6 were summarised below:

- NM2: construction noise from activities in the Project Site and traffic noise from Old Bailey Street.
- NM6: construction noise from activities in the Project Site and traffic noise from Chancery Lane.

No exceedance of the Action or Limit Level of construction noise was recorded during the reporting period.

5.2 CULTURAL HERITAGE

5.2.1 Vibration Monitoring

Trial Piling and Piling works

No vibration monitoring was carried out for the trial piling and piling works as there were no piling works conducted during the reporting period.

Other Construction Works

Vibration monitoring carried out for other construction works during the reporting period are listed below:

• 23 vibration monitoring measurements for the structural addition and alteration works at Block 11.

The monitoring results are presented in *Annex L*.

All monitoring results were below the Alert/Alarm/Action Levels.

5.2.2 Heritage Site Audit

Heritage site audits were conducted on every working weekday in October 2017 by the Heritage Checker during the reporting period.

Major observations and recommendations during the site inspections were listed below:

9 October 2017

• It was observed that no protection was provided to the finished tiled floor at lower ground level of Block 1. The Contractor was reminded to provide adequate protection to the tiled floor.

12 October 2017

• It was observed that no protection was provided to the graffiti on first floor of Block 14. The Contractor was reminded to provide adequate protection.

17 October 2017

• Water ponding and re-bar rusting due to incomplete repair were observed at ladder store canopy at Block 13. The Contractor was reminded to follow up.

19 October 2017

• It was observed that window repairs at east elevation of Block 15 were not completed prior to removal of scaffold and the window was in defective condition. The Contractor was reminded to follow up.

20 October 2017

- It was observed that a worker was using electric breaker to remove paint from the wall at Block 14 and the worker was stopped immediately. The Contractor was reminded to follow up.
- It was observed that protection was not provided during concreting at Block 3. Protection was immediately provided after reminder.

31 October 2017

• Three timber doors were observed split at Block 7, indicating that the timber drying out process was not handled properly. The Contractor was reminded to carry out rectification works to the timber doors.

The Contractor was urged to follow-up the necessary rectification based on the inspection findings.

5.3 LANDSCAPE AND VISUAL

The tree inspection was conducted by the arborist on 9 October 2017 and major observations and recommendations in the reporting period are summarised in *Table 5.1*. The tree inspection report is contained in *Annex J*.

Table 5.1 Findings of Monthly Tree Inspection in the Reporting Period and the Last Reporting Period

Tree No.	Botanical Name	Overall Health Condition	Arborist's Observations / Recommendations
Tree -5	Mangifera indica	Fair	• No further action required.
Tree -6	Aleurites moluccana	Fair	• Leaves on the crown are rather sparse.
			 Four pits near the planter were created for ventilation purpose for the tree
			 Keep monitoring on the growth of the tree.
Tree-7	Aleurites moluccana	Fair	• Leaves on the crown are rather sparse.
			 Four pits near the planter were created for ventilation purpose for the tree
			 Keep monitoring on the growth of the tree.
Tree-8	Plumeria rubra	Good	 No further action required.
Tree-9	Araucaria cunninghamia	Good	No further action required.
Tree-11	Dracaena marginata	Fair	• Withered leaves were observed on the tree.
			The Contractor should closely monitor the growth of the tree.

5.4 WASTE MANAGEMENT

Wastes generated from this Project include inert construction and demolition (C&D) materials and non-inert C&D materials. Non-inert C&D materials were made up of wastes such as general refuse and mixed construction waste. With reference to relevant handling records and trip tickets of this Project, the quantities of different types of waste generated in the reporting period are summarised in *Table 5.2*. No metal, paper/cardboard packaging or plastic waste was recycled during the reporting period. No chemical waste was collected by licenced chemical waste collector during the reporting period.

Table 5.2 Quantities of Waste Generated from the Project

Month / Year	Quantity						
	C&D	C&D Materials (non-inert) (b)	Chemical Waste		Recycled materials		
	Materials (inert) ^(a)		Solid	Liquid	Paper/cardboard	Plastics	Metals
October 2017	103.07	50.09 tonnes	0 kg	0 L	0 kg	0 kg	0 kg
	tonnes (c)	(d)					

Notes:

- (a) Inert C&D materials include bricks, concrete, building debris, rubble and excavated soil.
- (b) Non-inert C&D materials include general refuse and mixed construction waste which were disposed of at landfill site and/or sorting facilities.
- (c) 85.5 tonnes and 17.57 tonnes of inert C&D materials were sent to Chai Wan Public Fill Barging Point and Tseung Kwan O Fill Bank, respectively.
- (d) 50.09 tonnes of non-inert C&D materials were disposed of at SENT Landfill.

6 ENVIRONMENTAL SITE INSPECTION

Joint environmental site inspection was conducted by the representatives of the Contractor, IEC and the ET in the reporting period on 26 October 2017. There was no non-compliance recorded during the site inspection.

Follow-up Actions for the Last Site Audit

• Nil.

Observations and Recommendations of this Reporting Month

• Nil.

7 ENVIRONMENTAL NON-CONFORMANCE

7.1 SUMMARY OF MONITORING EXCEEDANCE

No exceedance of the Action or Limit Level of construction noise or Alert, Alarm and Action Levels of vibration was recorded during the reporting period.

7.2 SUMMARY OF ENQUIRY

No enquiry was recorded during the reporting period.

7.3 SUMMARY OF NON-COMPLIANCE

No environmental non-compliance event was recorded during the reporting period. No non-compliance report related to the character defining elements, historic buildings and structures was issued during the reporting period.

7.4 SUMMARY OF ENVIRONMENTAL COMPLAINT

No complaint was received during the reporting period. The cumulative number of complaints is presented in *Annex K*.

7.5 SUMMARY OF ENVIRONMENTAL SUMMONS AND SUCCESSFUL PROSECUTION

No summons/prosecution was received during the reporting period.

8 FUTURE KEY ISSUES

8.1 KEY ISSUES FOR THE COMING MONTH

Construction works at the CPS site have resumed except for Block 4. Works to be undertaken for the coming monitoring period are summarised in *Table 8.1*.

Table 8.1 Construction Works to be Undertaken in the Coming Month

Work to be Undertaken

- Sitewide hard landscape construction;
- Timber elements repair and replacement at Blocks 3, 9, 10, 14 and 17;
- Fitting out works at Blocks 1, 3, 8, 9, 10, 11, 12, 13, 14, 17, Arbuthnot Wing and Old Bailey Wing;
- Metal works repair at Blocks 1, 3, 9, 10, 12 and 14;
- External façade repair at Blocks 3, 10, 12, 13, 14 and 19;
- E&M fixing at Blocks 1, 3, 6, 7, 9, 12, 13, 14, 15, Arbuthnot Wing and Old Bailey Wing;
- Footbridge construction; and
- Enhancement works at Block 1, 3, 8, 9, 10 and 14.

Potential environmental impacts arising from the above construction activities are mainly associated with dust, construction noise, site runoff and waste management.

8.2 MONITORING SCHEDULE FOR THE NEXT MONTH

The tentative schedule of noise monitoring for the next reporting period is presented in *Annex D*.

8.3 CONSTRUCTION PROGRAMME FOR THE NEXT MONTH

The most updated construction programme for the Project is presented in *Annex I*.

9 CONCLUSIONS

The *Environmental Monitoring and Audit (EM&A) Report* presents the EM&A works undertaken during the period from 1 to 31 October 2017 in accordance with EM&A Manual and the requirement under EP-408/2011/C.

No exceedance of the Action or Limit Level of construction noise was recorded at designated monitoring stations during the reporting period.

No exceedance of Alert, Alarm and Action Levels of vibration was recorded during the reporting period.

No enquiry was received during the reporting period.

No environmental non-compliance event was recorded during the reporting period. No non-compliance report related to the character defining elements, historic buildings and structures was issued during the reporting period.

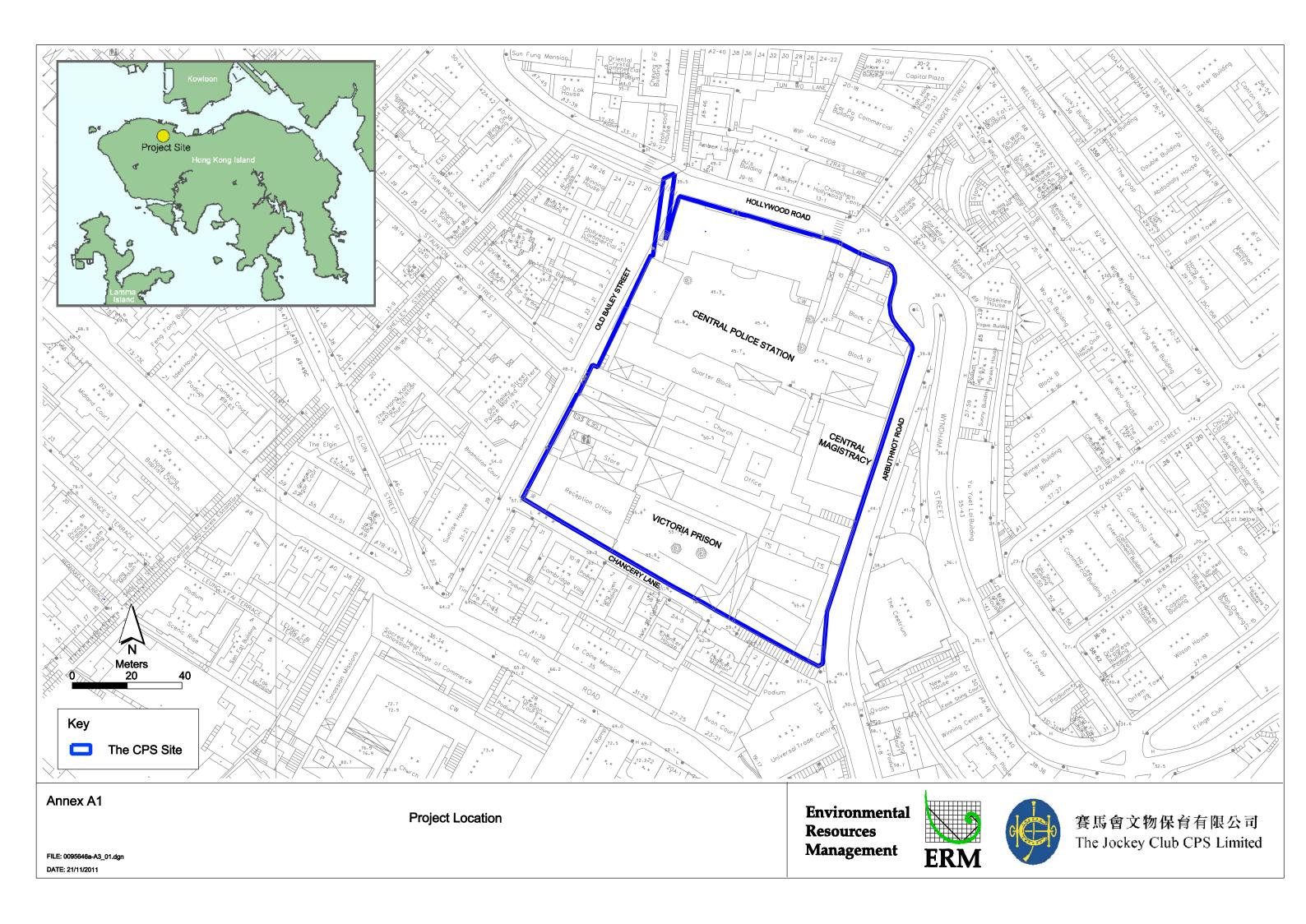
No complaint was received during the reporting period.

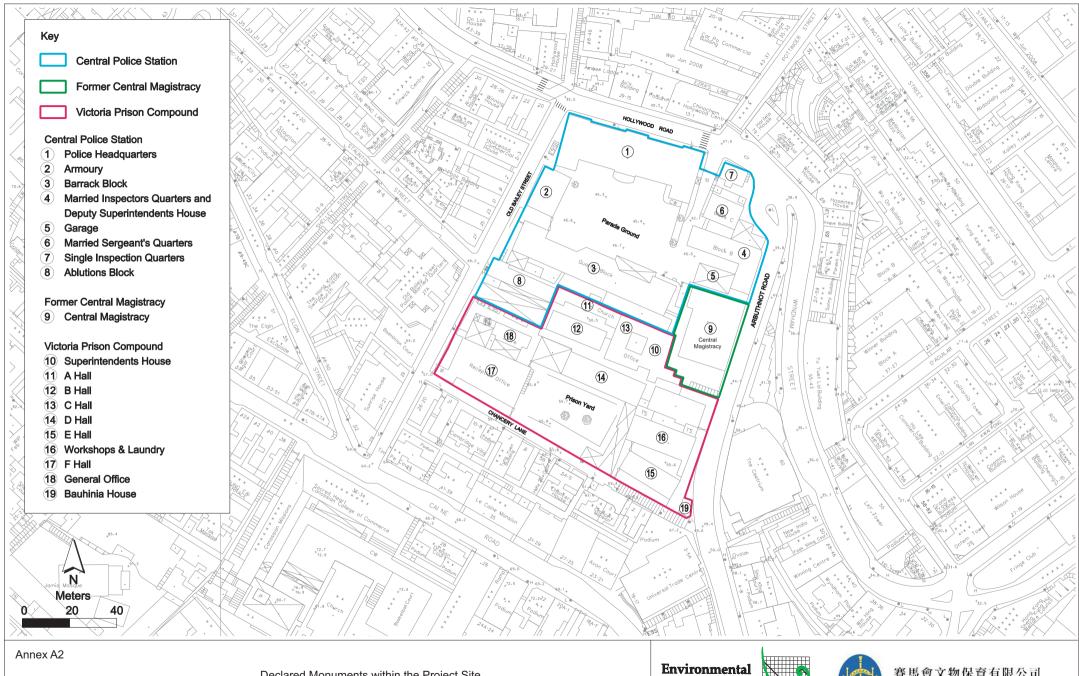
No summons/prosecution was received during the reporting period.

The ET will keep track on the EM&A programme to ensure compliance of environmental requirements and the proper implementation of all necessary mitigation measures.

Annex A

Locations of Works Areas and the Surroundings





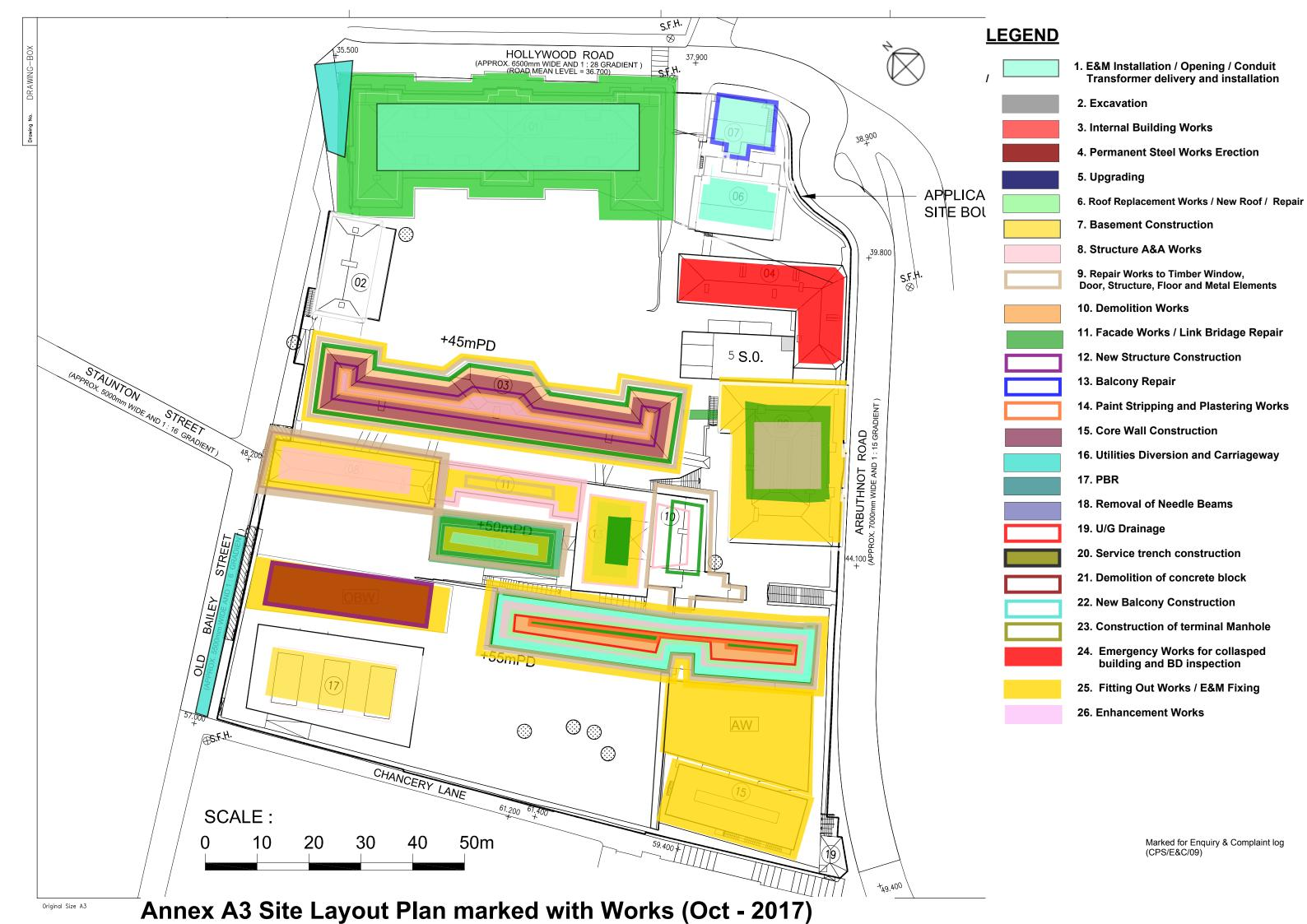
FILE: 0095646b1-A3.dgn DATE: 07/12/2011

Declared Monuments within the Project Site

Resources Management

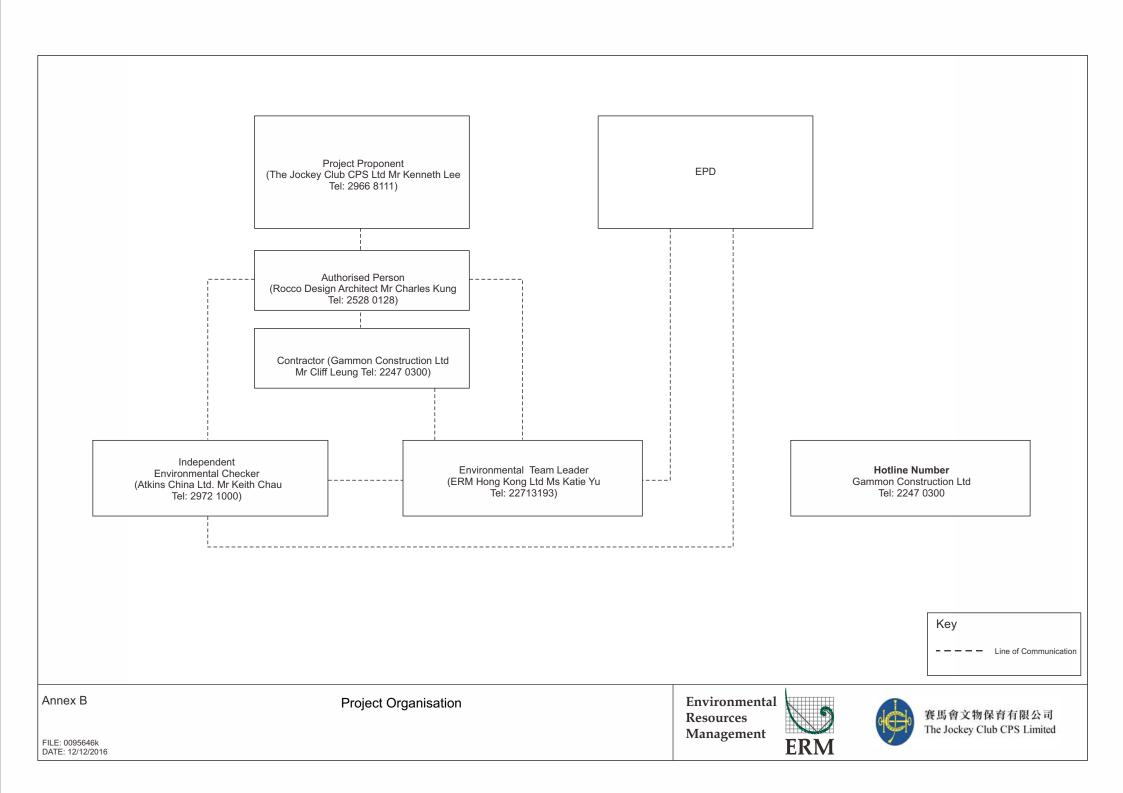






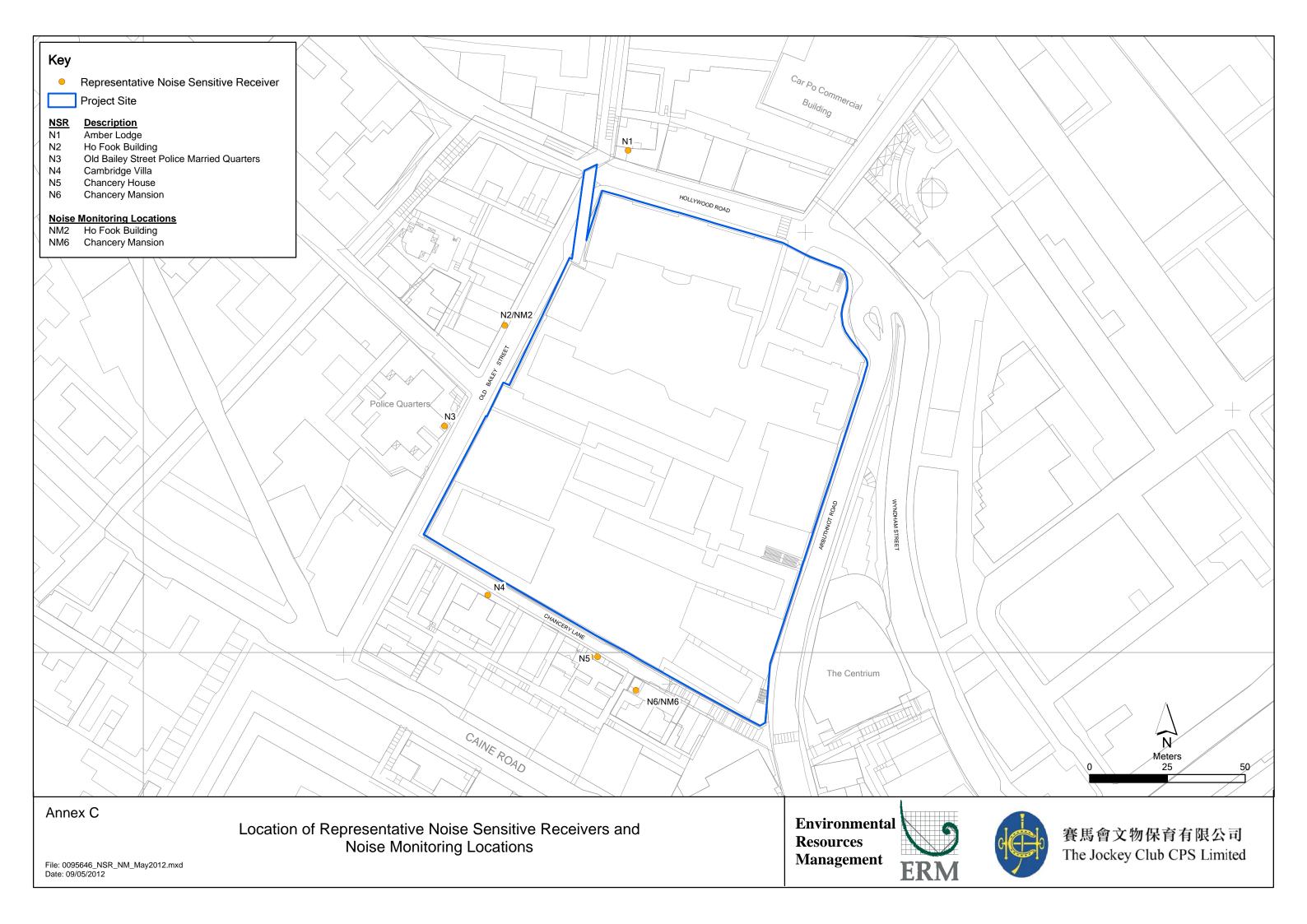
Annex B

Project Organization Chart and Contact Detail



Annex C

Locations of Noise Monitoring Stations and Noise Sensitive Receivers



Annex D

Monitoring Schedule of the Reporting Period and Next Month

Central Police Station Compound Conservation and Revitalisation (Ho Fook Building - NM2 & Chancery Mansion - NM6) Monitoring Schedule for Reporting Month - October 2017

Sunday	Monday	Tuesday	Wednesday	Thursday	Friday	Saturday
01-Oct	02-Oct	03-Oct	04-Oct	05-Oct	06-Oct	07-Oct
		Noise Monitoring at NM2 & NM6				
08-Oct	09-Oct	10-Oct	11-Oct	12-Oct	13-Oct	14-Oct
	Noise Monitoring at NM2 & NM6				Noise Monitoring at NM2 & NM6	
15-Oct	16-Oct	17-Oct	18-Oct	19-Oct	20-Oct	21-Oct
				Noise Monitoring at NM2 & NM6		
22-Oct	23-Oct	24-Oct	25-Oct	26-Oct	27-Oct	28-Oct
			Noise Monitoring at NM2 & NM6			
29-Oct	30-Oct	31-Oct				
		Noise Monitoring at NM2 & NM6				

Central Police Station Compound Conservation and Revitalisation (Ho Fook Building - NM2 & Chancery Mansion - NM6) Monitoring Schedule for Next Reporting Month - November 2017

Sunday	Monday	Tuesday	Wednesday	Thursday	Friday	Saturday
			01-Nov	02-Nov	03-Nov	04-Nov
05-Nov	06-Nov	07-Nov	08-Nov	09-Nov	10-Nov	11-Nov
	Noise Monitoring				Noise Monitoring	
	at NM2 & NM6				at NM2 & NM6	
12-Nov	13-Nov	14-Nov	15-Nov	16-Nov	17-Nov	18-Nov
12-1100	13-1100	14-1100	13-1404	10-1100	17-1100	10-1100
				Noise Monitoring		
				at NM2 & NM6		
19-Nov	20-Nov	21-Nov	22-Nov	23-Nov	24-Nov	25-Nov
			Noise Monitoring at NM2 & NM6			
			at Miviz & Mivio			
26-Nov	27-Nov	28-Nov	29-Nov	30-Nov		
		Noise Monitoring				
		at NM2 & NM6				

Annex E

Calibration Reports for Calibrators and Sound Level Meters



Sun Creation Engineering Limited

Calibration and Testing Laboratory

Certificate of Calibration 校正證書

Certificate No.:

1

C166691

證書編號

ITEM TESTED / 送檢項目 (Job No. / 序引編號: IC16-2717) Date of Receipt / 收件日期: 28 November 2016

Description / 儀器名稱

Acoustic Calibrator

Manufacturer / 製造商

Casella

Model No. / 型號

CEL-120/1 3421612

Serial No. / 編號 Supplied By / 委託者

Envirotech Services Co.

Room 113, 1/F, My Loft, 9 Hoi Wing Road, Tuen Mun,

New Territories, Hong Kong

TEST CONDITIONS / 測試條件

Temperature / 溫度 :

 $(23 \pm 2)^{\circ}$ C

Relative Humidity / 相對濕度 :

 $(55 \pm 20)\%$

Line Voltage / 電壓 :

TEST SPECIFICATIONS / 測試規範

Calibration check

DATE OF TEST / 測試日期

30 November 2016

TEST RESULTS / 測試結果

The results apply to the particular unit-under-test only.

The results do not exceed manufacturer's specification.

The results are detailed in the subsequent page(s).

The test equipment used for calibration are traceable to National Standards via:

- The Government of The Hong Kong Special Administrative Region Standard & Calibration Laboratory
- Agilent Technologies / Keysight Technologies
- Rohde & Schwarz Laboratory, Germany
- Fluke Everett Service Center, USA

Tested By 測試

HT Wong Technical Officer

Certified By

核證

Date of Issue 簽發日期

Website/網址: www.suncreation.com

7 December 2016

Project Engineer

The test equipment used for calibration are traceable to the Nation Standards as specified in this certificate. This certificate shall not be reproduced except in full, without the prior written approval of this laboratory.



Sun Creation Engineering Limited

Calibration and Testing Laboratory

Certificate of Calibration 校正證書

Certificate No.: C166691

S,

證書編號

1. The unit-under-test (UUT) was allowed to stabilize in the laboratory for over 12 hours before the commencement of the test.

2. The results presented are the mean of 3 measurements at each calibration point.

3. Test equipment:

Equipment ID CL130 CL281 TST150A <u>Description</u>

Universal Counter
Multifunction Acoustic Calibrator
Measuring Amplifier

Certificate No.

C163709 PA160023 C161175

4. Test procedure: MA100N.

5. Results:

5.1 Sound Level Accuracy

Journa Dever Treeding			
UUT	Measured Value	Mfr's Spec.	Uncertainty of Measured Value
Nominal Value	(dB)	(dB)	(dB)
94 dB, 1 kHz	94.1	± 0.25	± 0.2
114 dB, 1 kHz	114.1		

5.2 Frequency Accuracy

requested reconstant			
UUT Nominal Value	Measured Value	Mfr's	Uncertainty of Measured Value
(kHz)	(kHz)	Spec.	(Hz)
1	1.000 0	$1 \text{ kHz} \pm 5 \text{ Hz}$	± 0.1

Remark: The uncertainties are for a confidence probability of not less than 95 %.

Note:

Only the original copy or the laboratory's certified true copy is valid.

The values given in this Certificate only relate to the values measured at the time of the test and any uncertainties quoted will not include allowance for the equipment long term drift, variations with environment changes, vibration and shock during transportation, overloading, mis-handling, or the capability of any other laboratory to repeat the measurement. Sun Creation Engineering Limited shall not be liable for any loss or damage resulting from the use of the equipment.

The test equipment used for calibration are traceable to the Nation Standards as specified in this certificate. This certificate shall not be reproduced except in full, without the prior written approval of this laboratory.



Sun Creation Engineering Limited

Calibration and Testing Laboratory

Certificate of Calibration 校正證書

Certificate No.: C166692

S,

證書編號

ITEM TESTED / 送檢項目 (Job No. / 序引編號: IC16-2717) Date of Receipt / 收件日期: 28 November 2016

Description / 儀器名稱

Sound Level Meter

Manufacturer / 製造商

Casella

Model No. / 型號 Serial No./編號

CEL-633A 3521757

Supplied By / 委託者

Envirotech Services Co.

Room 113, 1/F, My Loft, 9 Hoi Wing Road, Tuen Mun,

New Territories, Hong Kong

TEST CONDITIONS / 測試條件

Temperature / 溫度 : $(23 \pm 2)^{\circ}$ C Relative Humidity / 相對濕度 :

 $(55 \pm 20)\%$

Line Voltage / 電壓

TEST SPECIFICATIONS / 測試規範

Calibration check

DATE OF TEST / 測試日期

30 November 2016

TEST RESULTS / 測試結果

The results apply to the particular unit-under-test only.

The results do not exceed manufacturer's specification.

The results are detailed in the subsequent page(s).

The test equipment used for calibration are traceable to National Standards via:

- The Government of The Hong Kong Special Administrative Region Standard & Calibration Laboratory
- Agilent Technologies / Keysight Technologies
- Rohde & Schwarz Laboratory, Germany
- Fluke Everett Service Center, USA

Tested By

測試

H T Wong

Technical Officer

Certified By

核證

K C Lee

Project Engineer

Date of Issue

7 December 2016

簽發日期

The test equipment used for calibration are traceable to the Nation Standards as specified in this certificate. This certificate shall not be reproduced except in full, without the prior written approval of this laboratory

本證書所載校正用之測試器材均可溯源至國際標準。局部複印本證書需先獲本實驗所書面批准。

E-mail/電郵: callab@suncreation.com

Website/網址: www.suncreation.com



Sun Creation Engineering Limited

Calibration and Testing Laboratory

Certificate of Calibration 校正證書

Certificate No.:

C166692

證書編號

- 1. The unit-under-test (UUT) was allowed to stabilize in the laboratory for over 12 hours, and switched on to warm up for over 10 minutes before the commencement of the test.
- 2. Self-calibration using the Casella Acoustic Calibrator CEL-120/1, S/N: 3421612 was performed before the test.
- 3. The results presented are the mean of 3 measurement at each calibration point.
- 4. Test equipment:

Equipment ID CL280 CL281

Description

Certificate No.

40 MHz Arbitrary Waveform Generator Multifunction Acoustic Calibrator C160077 PA160023

- 5. Test procedure: MA101N.
- Results:
- 6.1 Sound Pressure Level
- 6.1.1 Reference Sound Pressure Level

UUT Setting		Applie	ed Value	UUT	IEC 61672 Class 1
Time	Frequency	Level	Freq.	Reading	Spec.
Weighting	Weighting	(dB)	(kHz)	(dB)	- (dB)
L_{F}	A	114.00	1	113.7	± 1.1

6.1.2 Linearity

UUT Setting		Applie	d Value	UUT	
Time Weighting	Frequency Weighting	Level (dB)	Freq. (kHz)	Reading (dB)	
L_{F}	A	114.00	1	113.7 (Ref.)	
		104.00		103.7	
		94.00		93.5	

IEC 61672 Class 1 Spec. : \pm 0.6 dB per 10 dB step and \pm 1.1 dB for overall different.

6.2 Time Weighting

UUT	UUT Setting		d Value	UUT	IEC 61672 Class 1	
Time	Frequency	Level	Freq.	Reading	Spec.	
Weighting	Weighting	(dB)	(kHz)	(dB)	(dB)	
$L_{\rm F}$	A	114.00	1	113.7	Ref.	
Ls				113.7	± 0.3	

The test equipment used for calibration are traceable to the Nation Standards as specified in this certificate. This certificate shall not be reproduced except in full, without the prior written approval of this laboratory.



Sun Creation Engineering Limited

Calibration and Testing Laboratory

Certificate of Calibration 校正證書

Certificate No.: C166692

證書編號

6.3 Frequency Weighting

6.3.1 A-Weighting

UUT	Setting	App	lied Value	UUT	IEC 61672 Class 1	
Time	Frequency	Level	Freq.	Reading	Spec.	
Weighting	Weighting	(dB)		(dB)	(dB)	
L_{F}	A	94.00	63 Hz	87.4	-26.2 ± 1.5	
			125 Hz	97.5	-16.1 ± 1.5	
			250 Hz	105.0	-8.6 ± 1.4	
			500 Hz	110.4	-3.2 ± 1.4	
			1 kHz	113.7	Ref.	
			2 kHz	114.9	$+1.2 \pm 1.6$	
			4 kHz	114.6	$+1.0 \pm 1.6$	
			8 kHz	112.2	-1.1(+2.1; -3.1)	
			12.5 kHz	108.1	-4.3(+3.0; -6.0)	

6.3.2 C-Weighting

UUT Setting Applie		lied Value	UUT	IEC 61672 Class 1	
Time Weighting	Frequency Weighting	Level (dB)	Freq.	Reading (dB)	Spec. (dB)
$L_{\rm F}$	C	94.00	63 Hz	112.8	-0.8 ± 1.5
			125 Hz	113.5	-0.2 ± 1.0
			250 Hz	113.7	0.0 ± 1.0
			500 Hz	113.7	0.0 ± 1.0
			1 kHz	113.7	Ref.
			2 kHz	113.5	-0.2 ± 1.0
			4 kHz	112.8	-0.8 ± 1.0
			8 kHz	110.4	-3.0 (+1.5; -3.0)
			12.5 kHz	106.2	-6.2 (+3.0 ; -6.0)

The test equipment used for calibration are traceable to the Nation Standards as specified in this certificate. This certificate shall not be reproduced except in full, without the prior written approval of this laboratory.



Sun Creation Engineering Limited

Calibration and Testing Laboratory

Certificate of Calibration 校正證書

Certificate No.: C166692

證書編號

Remarks: - UUT Microphone Model No.: CEL-251 & S/N: 1950

- Mfr's Spec. : IEC 61672 Class 1

- Uncertainties of Applied Value : 114 dB : 63 Hz - 125 Hz : \pm 0.45 dB

250 Hz - 500 Hz : $\pm 0.40 \text{ dB}$ 1 kHz : $\pm 0.30 \text{ dB}$ 2 kHz - 4 kHz : $\pm 0.45 \text{ dB}$ 8 kHz : $\pm 0.55 \text{ dB}$ 12.5 kHz : $\pm 0.80 \text{ dB}$

 $104 dB : 1 kHz : \pm 0.10 dB (Ref. 114 dB)$

94 dB : 1 kHz : \pm 0.10 dB (Ref. 114 dB)

- The uncertainties are for a confidence probability of not less than 95 %.

Note:

Only the original copy or the laboratory's certified true copy is valid.

The values given in this Certificate only relate to the values measured at the time of the test and any uncertainties quoted will not include allowance for the equipment long term drift, variations with environment changes, vibration and shock during transportation, overloading, mis-handling, or the capability of any other laboratory to repeat the measurement. Sun Creation Engineering Limited shall not be liable for any loss or damage resulting from the use of the equipment.

Annex F

Event / Action Plans for Noise

Annex F Event and Action Plan for Noise

Event	Action								
	Environmental Team (ET)		dependent Environmental tecker (IEC)	A	uthorised Person (AP)	C	ontractor		
Action Level	 Notify IEC and Contractor; Carry out investigation; Report the results of investigation to the IEC, AP and Contractor; Discuss with the Contractor and formulate remedial measures; Increase monitoring frequency to check mitigation effectiveness. 	3.	Review the analysed results submitted by the ET; Review the proposed remedial measures by the Contractor and advise the AP accordingly; Supervise the implementation of remedial measures.	 2. 3. 4. 	Confirm receipt of notification of failure in writing; Notify Contractor; Require Contractor to proposed remedial measures for the analysed noise problem; Ensure remedial measures are properly implemented.	1.	Submit noise mitigation proposals to IEC; Implement noise mitigation proposals.		
Limit Level	 Identify source; Inform IEC and AP; Repeat measurements to confirm findings; Increase monitoring frequency; Carry out analysis of Contractor's working procedures to determine possible mitigation to be implemented; Inform IEC, AP and EPD the causes and actions taken for the exceedances; Assess effectiveness of Contractor's remedial actions and keep IEC, EPD and AP informed of the results; If exceedance stops, cease additional monitoring. 	2.	Discuss amongst AP, ET, and Contractor on the potential remedial actions; Review Contractors remedial actions whenever necessary to assure their effectiveness and advise the AP accordingly; Supervise the implementation of remedial measures.	 1. 2. 3. 4. 5. 	Confirm receipt of notification of failure in writing; Notify Contractor; Require Contractor to propose remedial measures for the analysed noise problem; Ensure remedial measures properly implemented; If exceedance continues, consider what portion of the work is responsible and instruct the Contractor to stop that portion of work until the exceedance is abated.	 1. 2. 3. 4. 5. 	Take immediate action to avoid further exceedance; Submit proposals for remedial actions to IEC within 3 working days of notification; Implement the agreed proposals; Resubmit proposals if problem still not under control; Stop the relevant portion of works as determined by the AP until the exceedance is abated.		

Annex G

Summary of Implementation Status

Annex G Implementation Schedule for Environmental Protection Measures

EIA Ref.	EM&A Ref.	Recommended Mitigation Measures	Location	When to Implement the Measure	Status
Cultura	ıl Heritag	ge			
S3.9.1	S3.2.6	Subject to the outcome of the archaeological investigation, if archaeological deposits are identified to be impacted by the proposed development, appropriate mitigation measures will be recommended and agreed with AMO.	In accordance with the recommendations in the Archaeological Action Plan (AAP) issued on 21 Dec 11 and approved on 30 Dec 11 by AMO	During detailed design and construction	√
S3.9.2	S3.3.1	Vibration Monitoring A baseline condition survey and baseline vibration impact will be conducted by a specialist for the approval of AMO and Buildings Department prior to commencement of the construction works to define the vibration control limits and recommend a vibration monitoring proposal for the concerned historic buildings and structures in and outside CPS for AMO's prior approval before commencement of the construction works.	Historic buildings and structures in CPS, the granite walls at Old Bailey Street and the proposed Grade 3 historic building (No. 20 Hollywood Road)	During detailed design and construction	√
S3.9.2	S3.3.3	Compliance of the Approved Measures and Auditing Staff training by an experience building conservation expert or relevant competent person(s) in the environmental team of the project should be provided to the on-site staffs, contractors, sub-contractors and workers of the project before commencement of works to ensure their full understanding of the approved protection schedule, restoration proposal and work methodologies related to cultural heritage, and their respective responsibilities in the implementation of the environmental protection measures. Regular site audit for cultural heritage should be carried out in the construction phase by an experience building conservation expert in the environmental team ("the Heritage Checker") to investigate the site practice of the contractors and workers and their compliance of the approved work methodologies with respect of conservation works, mitigations for cultural heritage and any related works. A detailed	Whole site	Prior to and during construction	<>

EIA Ref.	EM&A Ref.	Recommended Mitigation Measures	Location	When to Implement the Measure	Status
		proposal of the regular audit such as methodology (e.g. performance and monitoring indicators, control tools, frequency of the audit, etc.) and the conservation professionals to be engaged should be agreed with AMO prior to work commencement. The Heritage Checker shall also attend the regular site meetings with AMO and report the compliance and effectiveness of the mitigation measures for cultural heritage.			
S3.9.3	S3.3.4	Archival Recording An archival recording should be conducted to provide a detailed reference for the update of the Conservation Management Plan and inventory of historical features of the monuments, the preparation of asbuilt drawings showing the condition of the historic buildings and structures after the completion of the construction works. These archival records will be a reference source for future maintenance of the character defining elements, conservation of the monuments, interpretation and conservation education of the Site. The archival recording shall include but not limit to the video and photographic recording on the detailed process of the repair trials for different kinds of historical features, conservation works of character defining elements and historic fabrics of the monuments, and a written records of any new changes to the detailed design made in the construction phase illustrate with photos and drawings. A full set of the archives records (including both hard and soft copies) should be submitted to the AMO for approval after the work completion for record purpose. Any new findings related to the conservation of built heritage in the Site identified during the detailed design stage and construction phases shall be properly recorded in details for notification to the AMO and update of the Conservation Management Plan.	Whole Site	During detailed design, construction and prior to operation	N/A – Archival recording will be conducted at later stage.
S3.7.3	-	General Construction Methods Prior to the commencement of the modification/refurbishment works at an existing building or structure (e.g. masonry walls near the Old Bailey Wing), a site survey will be carried out by the design team, and all building dimensions and levels of the building/structure shown will be	Whole site	During construction	At around 10:05pm on 29 May 2016, the northwest corner of Block 4 partially collapsed. The collapsed area includes northwest corner roof, west elevation façade wall, north elevation façade wall west part, 1/F and 2/F verandah west part, 2/F

EIA Ref.	EM&A Ref.	Recommended Mitigation Measures	Location	When to Implement the Measure	Status
S3.7.1 & 3.7.2		checked and confirmed by the contractor. Non-percussive piling methods will be adopted for the construction of the foundation for the new buildings. Protective and precaution measures to the existing buildings and structure adjacent to the work area (including the proposed Grade 3 historic building (No. 20 Hollywood road) and the granite boundary walls between the Ablutions Block of the police station (building no. 08) and the General Office of the prison area (building no. 18) which is adjacent to the new construction of the Old Bailey Wing and for an old granite walls at Old Bailey Street within 15m from the new construction) shall be provided to avoid damage to the existing features and to safeguard the structural integrity during the course of construction. Small scale handheld pneumatic tools with minimal vibration impact to the existing buildings/ structures are selected so as to have a better logistic and handling at the existing buildings and structures, which usually have only narrow working areas. In cases of the local demolition of structural elements, demountable platforms will be erected to temporarily support the affected area and divert the loading from above to avoid instability and create excessive cracking and settlement of the building/structure. Implementation and update of the Conservation Management Plan (CMP). Any new findings related to the conservation of the built	Whole site	During detailed design,	west balcony, floor structure in room 04/5/03. Temporary propping has been undertaken to prevent further collapse. Construction works have resumed except Block 4. √- CMP was implemented during the reporting month. There were no updates for the CMP.
		heritage in the site identified during the detailed design and construction stage shall be properly recorded in details for the notification to the AMO and update in the CMP. After the construction, a cartographic and photographic recording on the restored historic buildings, historic features and the site shall be conducted and the following records shall be included into the CMP as appendices for updating and record purpose: • one set of measured drawings and photographic records showing the as-built condition of historic buildings and structures; and • an updated inventory list of the historic features together with the cross referenced location plans and photo records. One set of updated CMP shall be submitted to the AMO for approval before the operation stage of the project.		construction, post- construction and operation	

EIA Ref.	EM&A Ref.	Recommended Mitigation Measures	Location	When to Implement the Measure	Status
Landsca	ipe & Visu	ıal	-	•	
S4.7.27	-	Cordon off each tree along its drip line (below the crown) with a chain-link fencing of 2.5 m height with padlocked gate, allowing limited access to area only to authorized persons. The base of the perimeter fence will be sealed up to 30 cm height to ensure that no construction drainage water will enter. If grouting is to be conducted less than 5 m from the edge of the CZ, a waterproof membrane will be installed below the ground to a depth of 1.5 m on the outer edge of the CZ to prevent the subsurface lateral movement of contaminated construction wastewater from intruding the soil inside the CZ.	Whole site	During construction	The chain-link fencing for the retained trees has been removed to enable the laying of floor slab and repairing of the planters. A tree protection zone around the planter of each tree has been provided. Barricades are set up for Tree 6, 7, 8 and 9 and the barricaded zone is clear of construction materials or equipment. The vicinity of Tree 5 is also clear of construction materials or equipment. A temporary shelter has been erected around Tree 11. No major construction works in the vicinity of the trees or within the CPS site are being carried out.
S4.7.2		All edges of the CZ that will be affected by excavation will undergo root pruning by a trained arborist or horticulturist, in advance of the earth work. The entire affected length of the CZ, plus 3 m additional length at both ends, shall be designated as the root pruning segment (RPS). The require trench will be opened manually in the RPS, be 1.5 m deep and 1 m wide, and closed on the same day after pruning with a good soil mix. All roots with a diameter >20 mm encountered in the course of trench opening shall be cut flushed with the inner wall of the trench. If the RPS exceeds one-quarter of the CZ circumference, the root pruning should be conducted in two stages. Each phase will tackle half of the RPS length. After the first phase, the tree will be allowed to recuperate for not less than four months before the second phase root pruning is conducted. The RPS shall be protected by sheet piles along the outer edge. The rig that installs the piles and the associated operations shall not intrude into the CZ or injure the protected tree.	Whole site	During construction	N/A – no root pruning has been conducted yet
S4.7.2	-	In-situ Tree Protection - Foliage cleansing system A sprinkler cleansing system will be installed either in the crown of the	Whole site	During construction	N/A - The sprinkler cleansing system has been removed as major dust-generating works within the

EIA Ref.	EM&A Ref.	Recommended Mitigation Measures	Location	When to Implement the Measure	Status
		tree or at a suitable location on an adjacent building to provide the means to wash the foliage of the accumulated dust when necessary, particularly in the dry season.			CPS site have been completed.
S4.7.2	S4	In-situ Tree Protection - Monthly inspection Monthly inspection of affected trees by an experienced and appropriately trained arborist or horticulturist using Form 1 – Tree Group Inspection Form and Form 2 – Tree Risk Assessment Form developed by Development Bureau (http://www.trees.gov.hk/en/doc/TRAGuideline_July2010version_combine.pdf) or a form designed by a tree expert and approved by Tree Management Office. All irregularities that deviate from the recommended tree protection measures, or could impose deleterious impacts on the protected trees, must be reported to the authorized person or the tree expert within two days.	Whole site	During construction	✓
S4.7.2	-	Light Control Control of night-time lighting shall be implemented to minimise impact to adjacent VSRs.	Whole site	During construction and operation	✓
S4.7.2	S4	Compensatory Tree Planting A new planting site has been identified for compensatory tree planting in the Parade Ground. The planting is to compensate for felling of T10 and T10a. The existing tree site will be enlarged to become a wide tree strip to accommodate the compensatory trees. The entire strip of land that accommodates T1 to T4 should be revamped to improve the soil condition for future tree growth. The new tree strip should be 4 m wide and covered by porous unit pavers to permit the entry of rain and irrigation water and air exchange between the soil and the atmosphere. The unit pavers should be supported by small columns to create a vault-like structure so as to avoid compaction of the underlying soil due to pedestrian trampling. The unit pavers will be movable to provide access to the soil	At identified compensatory tree planting location at the Parade Ground	During detailed design and construction	√ - Planters of the compensatory trees are being built in the Parade Ground during the reporting period.

EIA Ref.	EM&A Ref.	Recommended Mitigation Measures	Location	When to Implement the Measure	Status
		underneath so that fertilizers and conditioners could be added on a regular basis. The air conditioner unit currently located near the proposed planting site should also be removed. This new tree planting site should also be provided with proper irrigation.			
		Pursuant to the "Environment, Transport and Works Bureau Technical Circular (Works) No. 3/2006 Tree Preservation", the compensation ratio should preferably be 1:1 according to trunk girth. An aggregate DBH of the new trees would be 60cm, the rate of compensation is beyond the requirements			
		The replacement trees should be planted in accordance with the requirement of the landscape proposal approved by the Planning Department.			
S4.7.2	S4	Existing Granite Revetment Wall The inner stone face along the southern wall of the Site shall be preserved to its original historical appearance.	Inner Southern Wall	During detailed design and construction	✓
S4.7.2	-	New, Patterned, High Quality, Concrete Custom Pavers should replace most of the existing paving in the open spaces.	Whole site	During detailed design and construction	√
S4.7.2	S4	In-situ Tree Protection - Quarterly inspection Quarterly Inspection of affected and newly planted trees by an experienced and appropriately trained arborist or horticulturist using Form 1 - Tree Group Inspection Form and Form 2 - Tree Risk Assessment Form developed by Development Bureau (http://www.trees.gov.hk/en/doc/TRAGuideline_July2010version_combine.pdf) or a form designed by a tree expert and approved by Tree Management Office for a period of 12 months after construction.	Whole site	During post construction and operation	N/A - The quarterly inspection will be conducted at later stage.

EIA Ref.	EM&A Ref.	Recommended Mitigation Measures	Location	When to Implement the Measure	Status
S5.9	-	 The following site practices should be followed during the construction of the Project: Only well-maintained plant will be operated on-site and plant will be serviced regularly during the construction phase; Silencers or mufflers on construction equipment will be utilised and will be properly maintained during the construction phase; Mobile plant, if any, will be sited as far away from NSRs as possible; Machines and plant (such as trucks) that may be in intermittent use will be shut down between work periods or will be throttled down to a minimum; Plant known to emit noise strongly in one direction will, wherever possible, be orientated so that the noise is directed away from the nearby NSRs; and Material stockpiles and other structures will be effectively utilised, wherever practicable, in screening noise from on-site construction activities. 	Whole Site	During construction	
S5.9	-	Noise insulating sheet would be adopted for certain PME (eg drill rig, excavator for demolition of existing structures, etc). The noise insulating sheet should be deployed such that there would be no opening or gaps on the joints.	Whole Site	During construction	
S5.9 S5.9	-	Use temporary noise barriers to mitigate the noise impact arising from the construction works, particularly for low-rise NSRs. Movable noise barriers of 3 m in height with skid footing should be used and located within a few metres of stationary plant and mobile plant such that the line of sight to the NSR is blocked by the barriers. The length of the barrier should be at least five times greater than its height. The noise barrier material should have a superficial surface density of at least 7 kg m ⁻² and have no openings or gaps. Use quiet PME as far as practicable to mitigate the construction noise	Whole Site Whole Site	During construction During	√ √
		impact.		construction	
S5.9	-	Scheduling of construction activities with identified grouping of PMEs.	Whole Site	During construction	\bigvee

EIA Ref.	EM&A Ref.	Recommended Mitigation Measures	Location	When to Implement the Measure	Status
	S5	Weekly noise monitoring will be undertaken at the representative NSRs N2 Ho Fook Building and N5 Chancery House. Monthly site audits will be conducted to ensure that the recommended mitigation measures are properly implemented during the construction stage.	Whole Site	During construction	√ ·
Air Qua	ality				
S6.8.1	-	Dust control measures stipulated in the <i>Air Pollution Control</i> (<i>Construction Dust</i>) <i>Regulation</i> will be implemented during the construction phase to control the potential fugitive dust emissions.	Whole Site	During construction	√
S6.8.1	-	In particular: Temporary stockpiles of dusty materials will be either covered entirely by impervious sheets; placed in an area sheltered on the top and three sides; or sprayed with water to maintain the entire surface wet at all the time.	Whole Site	During construction	√ ·
S6.8.1	-	Impervious sheet will be provided for skip hoist for material transport.	Whole Site	During construction	√ ·
S6.8.1	-	Vehicle washing facilities will be provided at the designated vehicle exit points.	Whole Site	During construction	√
S6.8.1	-	Every vehicle will be washed to remove any dusty materials from its chassis and wheels immediately before leaving the worksite.	Whole Site	During construction	√
S6.8.1	-	Road sections between vehicle-wash areas and vehicular entrances will be paved.	Whole Site	During construction	√ ·
S6.8.1	-	The load carried by the trucks will be covered entirely to ensure no dust emission from the vehicles.	Whole Site	During construction	√ ·
S6.8.1	-	Hoarding of not less than 2.4m high from ground level will be provided along the Project Site boundary adjoining a road where the new buildings (Old Bailey Wing and Arbuthnot Wing) will be constructed.	Whole Site	During construction	√
S6.8.1	-	Stockpiles of more than 20 bags of cement, dry pulverised fuel ash and dusty construction materials will be covered entirely by impervious sheeting sheltered on top and 3-sides.	Whole Site	During construction	√
S6.8.1	-	An effective dust screen will be provided to enclose scaffolding, if	Whole Site	During	√

EIA Ref.	EM&A Ref.	Recommended Mitigation Measures	Location	When to Implement the Measure	Status
		required, from the ground floor level of building for construction of superstructure of the new buildings.		construction	
S6.8.1	-	Impervious dust screen or sheeting will be implemented for demolition of structures and renovation of outer surfaces of structures that abuts or fronts open area accessible to the public to no less than 1m higher than the highest level of the structure being demolished.	Whole Site	During construction	√
S6.8.1	-	The area at which demolition work takes place will be sprayed with water or dust suppression chemical immediately prior to, during and immediately after the demolition activity.	Area for Demolition Work	During construction	√ ·
S6.8.1	-	ULSD will be used for all construction plant on-site.	Whole Site	During construction	√ ·
S6.8.1	-	The engine of the construction equipment or trucks during idling will be switched off.	Whole Site	During construction	√
S6.8.1	-	Site practices such as regular maintenance and checking of construction equipment deployed on-site will be conducted to avoid any black smoke emissions and to minimise gaseous emissions.	Whole Site	During construction	N/A - Not observed.
S6.10	S3.2	Monthly environmental site audits to ensure that appropriate dust control measures are properly implemented and good construction site practices are adopted throughout the construction period.	Whole Site	During construction	√ ·
Water (Quality				
S7.6	-	Channels, earth bunds or sand bag barriers will be provided on site to direct stormwater to silt removal facilities. The design of silt removal facilities will make reference to the guidelines in <i>Appendix A1</i> of <i>ProPECC PN 1/94</i> . All drainage facilities and erosion and sediment control structures will be inspected on a regular basis and maintained to confirm proper and efficient operation at all times and particularly during rainstorms. Deposited silt and grit will be removed regularly.	Whole Site	During construction	
S7.6	-	All drainage facilities and erosion and sediment control structures will be regularly inspected and maintained to ensure proper and efficient operation at all times and particularly following rainstorms. Deposited silt and grit will be removed regularly and disposed of.	Whole Site	During construction	N/A - Not observed.

EIA Ref.	EM&A Ref.	Recommended Mitigation Measures	Location	When to Implement the Measure	Status
S7.6	-	Measures will be taken to reduce the ingress of stormwater into excavation areas. If the excavation of the concrete foundation is to be carried out in wet season, they will be dug and backfilled in short sections wherever practicable. Water pumped out from trenches or foundation excavations will be discharged into stormwater drains via silt removal facilities.	Whole Site	During construction	N/A - Not observed.
S7.6	-	Open stockpiles of excavated and demolition materials will be covered with tarpaulin or similar fabric during rainstorms. Measures will be taken to prevent the washing away of residues, chemicals or debris into any drainage system.	Whole Site	During construction	√
S7.6	-	Manholes (including newly constructed ones) will always be adequately covered and temporarily sealed so as to prevent silt, construction materials or debris being washed into the drainage system.	Whole Site	During construction	N/A - Not observed.
S7.6	-	Precautions will be taken when a rainstorm is imminent or forecasted, and actions to be taken during or after rainstorms are summarised in Appendix A2 of <i>ProPECC PN 1/94</i> . Particular attention will be paid to the control of silty surface runoff during storm events.	Whole Site	During construction	N/A - Not observed.
S7.6	-	All temporary and permanent drainage pipes and culverts provided to facilitate runoff discharge will be adequately designed for the controlled release of stormwater flows. All sediment traps will be regularly cleaned and maintained. The temporary diverted drainage will be reinstated to the original condition when the construction work has finished or the temporary diversion is no longer required.	Whole Site	During construction	N/A - Not observed.
S7.6	-	Vehicle and plant servicing areas, vehicle washing bays and lubrication bays will, as far as possible, be located within roofed areas. The drainage in these covered areas will be connected to foul sewers via a petrol interceptor.	Whole Site	During construction	N/A - Not observed.
S7.6	-	Oil leakage or spillage will be contained and cleaned up immediately. Waste oil will be collected and stored for recycling or disposal.	Whole Site	During construction	N/A - Not observed.
S7.6	-	Waste streams classifiable as chemical wastes will be properly stored, collected and treated.	Whole Site	During construction	\checkmark
S7.6	-	All fuel tanks and chemical storage areas will be provided with locks and be sited on paved areas.	Whole Site	During construction	V

EIA Ref.	EM&A Ref.	Recommended Mitigation Measures	Location	When to Implement the Measure	Status
S7.6	-	The storage areas will be surrounded by bunds with a capacity equal to 110% of the storage capacity of the largest tank to prevent spilled oil, fuel and chemicals from reaching the receiving waters.	Whole Site	During construction	√ ·
S7.6	-	The Contractors will prepare guidelines and procedures for immediate clean-up actions following any spillages of oil, fuel or chemicals.	Whole Site	During construction	\checkmark
S7.6	-	Surface runoff from bunded areas will pass through oil/grease traps prior to discharge to the stormwater system	Whole Site	During construction	N/A - Not observed.
S7.6	-	The stormwater discharge from the site will be monitored as part of the routine monitoring under the WPCO licence, if applicable.	Whole Site	During construction	N/A - Not observed.
S7.6	-	The existing toilet facilities of the CPS will be available to the construction workforce. The sewage will be discharged to the public sewer.	Whole Site	During construction	√ ·
S7.8	S5.2	Monthly site audits of the works areas will be carried out during the construction phase to monitor the environmental performance of the Project and to enable prompt actions to rectify any malpractice which may give rise to water pollution problem.	Whole Site	During construction	√
	Manageme		T	T	
S8.5	\$6.3.1 & Table 6.1	<u>General</u> The Contractor shall apply for and obtain all the necessary waste disposal permits or licences are obtained prior to the commencement of the construction works.	Whole Site	During construction	√
S8.5	-	Management of Waste Disposal The construction contractor will open a billing account with the EPD. Every construction waste or public fill load to be transferred to the Government waste disposal facilities such as public fill reception facilities, sorting facilities, landfills will require a valid "chit" which contains the information of the account holder to facilitate waste transaction recording and billing to the waste producer.	Whole Site	During construction	√
S8.5	S6.2	A trip-ticket system will also be established to monitor the disposal of construction waste at landfill and to control fly-tipping. The trip-ticket	Whole Site	During construction	

EIA Ref.	EM&A Ref.	Recommended Mitigation Measures	Location	When to Implement the Measure	Status
		system will be included as one of the contractual requirements and implemented by the contractor.			
S8.5	S6 & Table 6.1	A recording system for the amount of wastes generated/recycled and disposed of will be established during the construction phase.	Whole Site	During construction	√
S8.5	S6.3	Reduction of Construction Waste Generation C&D material will be segregated on-site into public fill and construction waste and stored in different containers or skips to facilitate reuse of the public fill and proper disposal of the construction waste. Specific areas of the work site will be designated for such segregation and storage if immediate use is not practicable.	Whole Site	During construction	√
S8.5	S6	<u>Chemical Waste</u> The contractor will register as a chemical waste producer with the EPD.	Whole Site	During construction and operation	V
S8.5	S6	 Containers used for storage of chemical waste shall: Be suitable for the substance they are holding, resistant to corrosion, maintained in a good condition, and securely closed; Have a capacity of less than 450 L unless the specifications have been approved by the EPD; and Display a label in English and Chinese in accordance with instructions prescribed in <i>Schedule 2</i> of the <i>Regulations</i>. 	Whole Site	During construction and operation	√
S8.5	S6	 Storage areas for chemical waste shall: Be clearly labelled and used solely for the storage of chemical waste; Be enclosed on at least 3 sides; Have an impermeable floor and bunding, of capacity to accommodate 110% of the volume of the largest container or 20% by volume of the chemical waste stored in that area, whichever is the greatest; Have adequate ventilation; Be covered to prevent rainfall entering (water collected within the bund must be tested and disposed of as chemical waste, if necessary); and 	Whole Site	During construction and operation	

EIA Ref.	EM&A Ref.	Recommended Mitigation Measures	Location	When to Implement the Measure	Status
		Be arranged so that incompatible materials are appropriately separated.			
S8.5	S6	A licensed contractor shall be employed to collect chemical waste for delivery to a licensed treatment facility.	Chemical Waste Treatment Centre at Tsing Yi	During construction and operation	√
S8.5	S6 & Table 6.1	General Refuse General refuse will be stored in enclosed bins separately from construction and chemical wastes. The general refuse will be delivered to the transfer station, separately from construction and chemical wastes, on a daily basis to reduce odour, pest and litter impacts.	Whole site	During construction	√
S8.5	S6	Recycling bins will be provided at strategic locations to facilitate recovery of aluminium can and waste paper from the Site. Materials recovered will be sold for recycling.	Whole site	During construction and operation	\checkmark
S8.5	S6	Staff Training At the commencement of the construction works, training will be provided to workers on the concepts of site cleanliness and on appropriate waste management procedures, including waste reduction, reuse and recycling.	Whole site	Commencement of construction	√
S8.7	S6.1 & 6.3	Monthly audits of the waste management practices will be carried out during the construction phases to determine if wastes are being managed in accordance with the recommended good site practices. The audits will examine all aspects of waste management including waste generation, storage, recycling, transport and disposal.	Whole site	During construction	√

Remark:

- √ Compliance of Mitigation Measures
- Compliance of Mitigation but need improvement
- x Non-compliance of Mitigation Measures
- ▲ Non-compliance of Mitigation Measures but rectified by Gammon Construction Ltd
- Δ Deficiency of Mitigation Measures but rectified by Gammon Construction Ltd
- N/A Not Applicable in Reporting Period

Annex H

Noise Monitoring Results

Annex H Noise Monitoring Results

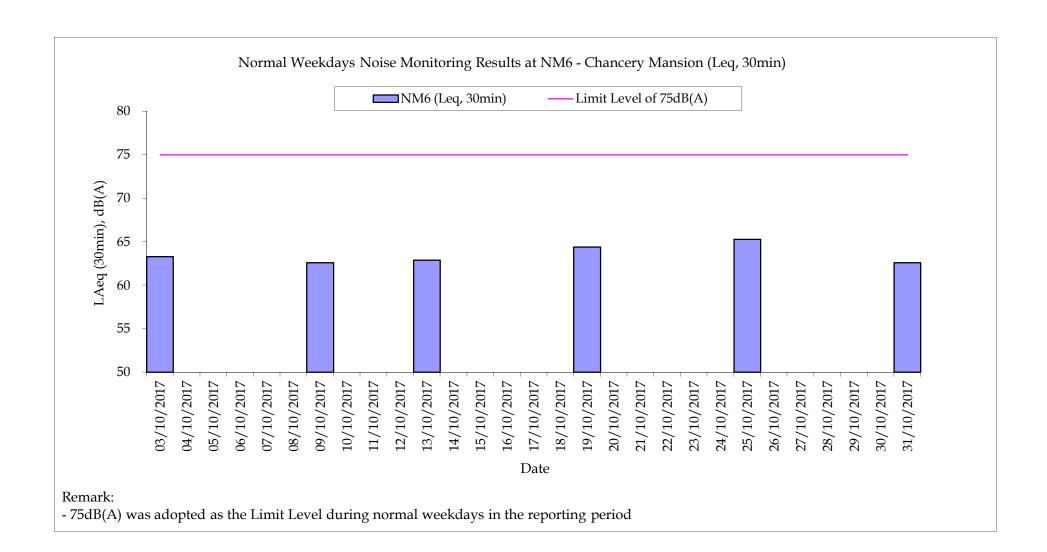
Daytime Noise Monitoring Results

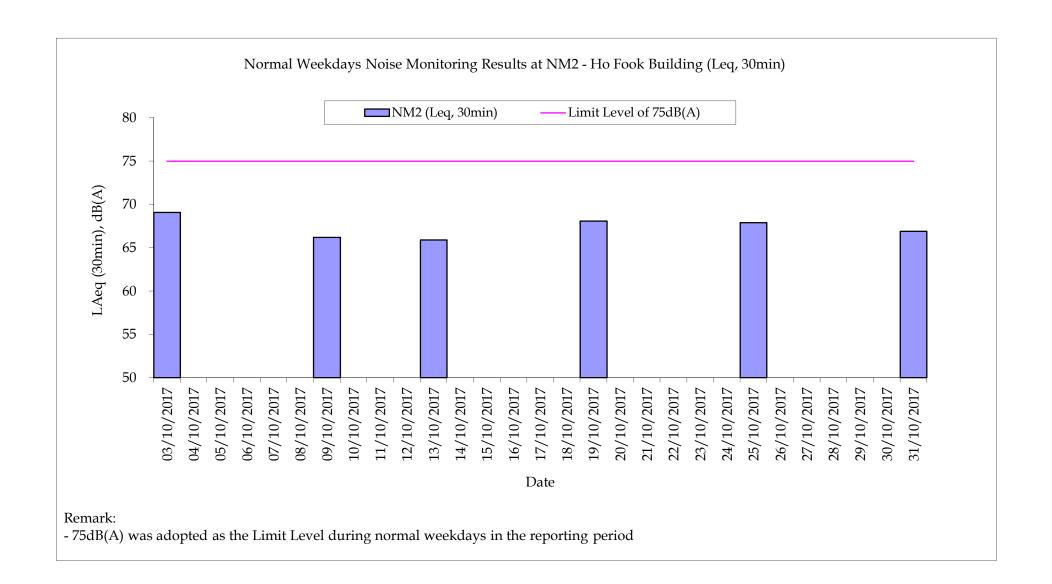
NM6 Chancery Mansion

Date	Start Time	End Time	Weather	Noise	level (dB(A)), 30 min	Major Construction Noise Source(s)	Other Noise Source(s)	Remarks	Wind Speed (m/s)	Noise Meter Model / ID	Calibrator Model / ID
				Leq	L10	L90	Observed	Observed		(1183)	model / ID	Model / ID
3-Oct-17	14:25	14:55	Sunny	63.3	65.3	61.4	Interior fitting (within the project site)	Traffic Noise	-	0.2	CEL-633A (S/N 3521757)	CEL-120 (S/N 3421612)
9-Oct-17	8:52	9:22	Cloudy	62.6	64.3	60.9	Interior fitting (within the project site)	Traffic Noise	-	0.8	CEL-633A (S/N 3521757)	CEL-120 (S/N 3421612)
13-Oct-17	8:40	9:10	Sunny	62.9	64.4	60.7	Interior fitting (within the project site)	Traffic Noise	-	0.5	CEL-633A (S/N 3521757)	CEL-120 (S/N 3421612)
19-Oct-17	8:50	9:20	Fine	64.4	65.9	62.2	Interior fitting (within the project site)	Traffic Noise	-	1.0	CEL-633A (S/N 3521757)	CEL-120 (S/N 3421612)
25-Oct-17	9:17	9:47	Sunny	65.3	67.6	62.2	Interior fitting (within the project site)	Traffic Noise	-	1.0	CEL-633A (S/N 3521757)	CEL-120 (S/N 3421612)
31-Oct-17	8:42	9:12	Sunny	62.6	64.3	60.2	Interior fitting (within the project site)	Traffic Noise	-	0.8	CEL-633A (S/N 3521757)	CEL-120 (S/N 3421612)
	•		Min.	62.6							•	
			Max.	65.3								

NM2 Ho Fook Building

				Noise	level (dB(A)), 30 min	Major Construction	Other Noise		Wind Speed	Noise Meter	Calibrator
Date	Start Time	End Time	Weather	Leq	L10	L90	Noise Source(s) Observed	Source(s) Observed	Remarks	(m/s)	Model / ID	Model / ID
3-Oct-17	15:03	15:33	Sunny	69.1	71.7	63.6	Interior fitting (within the project site)	Traffic noise	-	0.2	CEL-633A (S/N 3521757)	CEL-120 (S/N 3421612)
9-Oct-17	10:57	11:27	Cloudy	66.2	67.8	62.9	Interior fitting (within the project site)	Traffic Noise	-	0.5	CEL-633A (S/N 3521757)	CEL-120 (S/N 3421612)
13-Oct-17	9:17	9:47	Sunny	65.9	67.9	63.1	Interior fitting (within the project site)	Traffic Noise	-	0.8	CEL-633A (S/N 3521757)	CEL-120 (S/N 3421612)
19-Oct-17	9:28	9:58	Fine	68.1	69.7	63.9	Interior fitting (within the project site)	Traffic Noise	-	1.0	CEL-633A (S/N 3521757)	CEL-120 (S/N 3421612)
25-Oct-17	9:55	10:25	Sunny	67.9	70.9	64.4	Interior fitting (within the project site)	Traffic Noise	1	0.8	CEL-633A (S/N 3521757)	CEL-120 (S/N 3421612)
31-Oct-17	9:20	9:50	Sunny	66.9	68.4	63.8	Interior fitting (within the project site)	Traffic Noise	-	1.0	CEL-633A (S/N 3521757)	CEL-120 (S/N 3421612)
			Min.	65.9								-
			Max.	69.1								



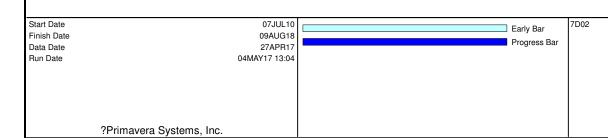


Annex I

Construction Programme for the Project

Activity	Activity	Orig Start	Finish			2017						2018	
CENTRAL DOLL	Description	Dur Date	Date	M APR	MAY JUN	JUL AUG		ОСТ	NOV	DEC	JAN	FEB	MAR
CENTRAL POLI	E HEADQUARTERS					 	1		1			1	
SB01-0010	BLOCK 1 - FACADE WORK	201* 21JUL16A	06FEB17A				i I	i i	! !				
SB01-0010 SB01-0020						BI OC	K 1 - FINISHES & F	M INCL TEMP SITE OF	FFICE				
	BLOCK 1 - FINISHES & E/M INCL TEMP SITE OFFICE	384* 21JUL16A	U8AUG17					Julitor Trial Street	1102			1	1
SB02-0010	BLOCK 2 - FACADE WORK	26* 21OCT16A	25NOV16A						 				
						İ	, 		İ				
SB02-0020	BLOCK 2 - FINISHES & E/M WORK	245* 21JUL16A	22MAR17A				1		1			+	!
BLOCK 3 - BARRA		0401 04050404	07144)/47		BLOCK 3 - FACAD	= WORK	i I		; !				
SB03-0010	BLOCK 3 - FACADE WORK	249* 21SEP16A			BLOCK 3 - FACAD			P DADT EL COD STDAD	1				
SB03-0020	BLOCK 3 - FINISHES, E/M WORK & PART FLOOR STRAP	229* 05DEC16A				BLOCK 3 - FINIS	SHES, E/W WORK O	& PART FLOOR STRAP	1		14		
SB03-0030	BLOCK 3 - 2/F FLOOR STRAP	73* 05AUG17	16OCT17					BLOCK 3 -	· 2/F FLOOR STRA	AP(AFTER OF	7)		
BLOCK 6 - DORM	ITORY BLOCK C		1										
SB06-0010	BLOCK 6 - FACADE WORK	33* 01NOV16A	03DEC16A			İ	i I	i	; ! !				
SB06-0020	BLOCK 6 - FINISHES & E/M WORK	302* 09AUG16A	06JUN17		BLOCK 6 - FI	NISHES & E/M WORK	1		<u> </u>				
BLOCK 7 - DORM	ITORY BLOCK D								i 1				
SB07-0010	BLOCK 7 - FINISHES & E/M WORK	302* 09AUG16A	06JUN17		BLOCK 7 - FI	NISHES & E/M WORK	1	1	<u> </u>				
BLOCK 8 - ABLUT	TIONS BLOCK					 	 						
SB08-0010	BLOCK 8 - FACADE WORK	178* 24NOV16A	20MAY17		BLOCK 8 - FACADE W	ORK		1	1				
SB08-0020	BLOCK 8 - FINISHES & E/M WORK	270* 07OCT16A	03JUL17			BLOCK 8 - FINISHES & E/	/M WORK		 			1 1 1	! ! !
BLOCK 9 - CENTE	RAL MAGISTRACY						1	1	1			1	1
SB09-0010	BLOCK 9 - FACADE WORK INCL SOUTH ELEVATION	406* 25AUG16A	04OCT17					BLOCK 9 - FACA	DE WORK INCL S	SOUTH ELEV	ATION	 	
SB09-0020	BLOCK 9 - FINISHES & E/M WORK	401* 25AUG16A	29SEP17				l I	BLOCK 9 - FINISHE	S & E/M WORK			1	1
SB09-0030	BLK 9-COURT RM/ CANOPY STRENGTHEN &REINSTATEMENT	223* 26MAY17	03JAN18						××××××××××××××××××××××××××××××××××××××	**********	SBLK 9-COURT	RM/ CANOPY	TRENGTHEN
BLOCK 10 - SUPE	RINTENDENTS HOUSE						1						I I
SB10-0010	BLOCK 10 - FACADE WORK INCL BALCONY REPAIR	398* 06OCT16A	07NOV17						BLOCK 10 - FAC	CADE WORK	INCL BALCONY	REPAIR	1
SB10-0020	BLOCK 10 - FINISHES & E/M WORK INCL FLOOR STRAP	387* 04OCT16A	25OCT17			<u>'</u>	1	BLOC	CK 10 - FINISHES	& E/M WORK	INCL FLOOR S	TRAP	1
BLOCK 11 - A HAI	 						1		1				1
SB11-0010	BLOCK 11 - FACADE WORK	219* 07OCT16A	13MAY17		BLOCK 11 - FACADE WOR	K							
SB11-0020	BLOCK 11 - FINISHES & E/M WORK	233* 24NOV16A	14JUL17			BLOCK 11 - FINISHI	ES & E/M WORK	1					
BLOCK 12 - B HA									T		+	1	1
SB12-0010	BLOCK 12 - FACADE WORK	376* 14JUL16A	24JUL17		i i	BLOCK 12 - FA	ACADE WORK						
SB12-0020	BLOCK 12 - FINISHES & E/M WORK	365* 14JUL16A	13JUL17			BLOCK 12 - FINISHE	ES & E/M WORK						
BLOCK 13 - C HA		000 1400L10A	1000217								 		1
SB13-0010	BLOCK 13 - FACADE WORK INCL CANOPY REMOVAL	257* 06OCT16A	10 II INI17		BLOC	K 13 - FACADE WORK INCL	L CANOPY REMOVA	AL					
SB13-0020	BLOCK 13 - FINISHES & E/M WORK	262* 06OCT16A			<u>i </u>	DCK 13 - FINISHES & E/M V	i		1			1	1
		262 06OCT16A	24JUN17				······································	1	1			1	T
BLOCK 14 - D HA SB14-0010	BLOCK 14 - FACADE WORK	281* 21SEP16A	20 11 1814 7			LOCK 14 - FACADE WORK	[1 	1 1 1
						BLOCK 14 - FINISHES 8		BOSS BRACING	 			1	1
SB14-0020	BLOCK 14 - FINISHES & E/M WORK INC CROSS BRACING	290* 21SEP16A	U/JUL17			BLOOK 14 - PINISHES (L/IVI WOOK INC C	TOOS DRACING				1	1 1
BLOCK 15 - E HA		044* 04 !! !! 40*	04145						 			1	1
SB15-0010	BLOCK 15 - FACADE WORK		04MAR17A			OK 15 FINICHEO 0 F/22 V	MODK						I I
SB15-0020	BLOCK 15 - FINISHES & E/M WORK	356* 04JUL16A	24JUN17		BL	OCK 15 - FINISHES & E/M V	WURK					i	i +
BLOCK 17 - F HA		1			PUCOUAT TAGET	E MODE NO EXTREME	N TOPIE AT	1	1			1	I I
SB17-0010	BLOCK 17 - FACADE WORK INC EXT WINDOW TOP RAIL	310* 21JUL16A				E WORK INC EXT WINDOV						1 1	I I
SB17-0020	BLOCK 17 - FINISHES & E/M WORK	335* 21JUL16A	20JUN17		BLOC	K 17 - FINISHES & E/M WO	DHK	1	1			1	1 1
BLOCK 19 - BAUH			ı				 		 			1 	1 1 1
	BLOCK 19 - FINISHES & E/M WORK	195* 11NOV16A	24MAY17		BLOCK 19 - FINISHI	S & E/M WORK	1	i				1	1
BLOCK 50 OLD B			ı						 			1 	1 1 1
SB50-0010	OBW FINISHES & E/M WORK INC R54	416* 20JUN16A	09AUG17			OBW	FINISHES & E/M W	ORK INC R54	, 			I I	I I
art Date	07JUL10	Early Bar	7D02	С	ENTRAL POLICE STATIO	Sheet 1 of 2	2					116/SUM/CP07B	
nish Date ata Date	09AUG18 27APR17	Progress Bar			RVATION AND REVITALIZ					Date	Revision	Che	cked Approved
un Date	04MAY17 13:04						香港賽	馬會					
			S	JMMARY PF	ROGRAMME TO COMPLE	TION REV 7B	The Hong	馬會 (Kong Club	mmon				
					(EXCL BLOCK 4)		Јоскеу С	Jub - Ga					
				(WITH P	ROGRESS AS OF 27 APR	IL 2017)							
	era Systems, Inc.		1	,		<i></i>	1			1 1			1

Activity ID	Activity Description	Orig Start Dur Date	Finish Date	405				2017	OFD	007	NOV			2018	MA
BLOCK 51 ARBU	· · · · · · · · · · · · · · · · · · ·	Dui Duit	Dute	M APR	MAY	JUN	JUL	AUG	SEP	OCT	NOV	DEC	JAN	FEB	<mark>- ∣ MA</mark> ⊹
SB51-0010	AW - FINISHES & E/M WORK	379* 20JUN16	A 03JUL17			AV	W - FINISHES	& E/M WORK				 		 	
EXTERNAL WOR	KS													1	
SBEW-0010	EXTERNAL WORK (INCL BLK 4 PROTECTIVE PLATFORM)	543* 04JUL16	A 28DEC17								· · · · · · · · · · · · · · · · · · ·	<u>'</u>	EXTERNAL WOR	K (INCL BLK 4	PROTEC
STATUTORY INSI	PECT & HANDOVER (EXCL BLK 09 & 10)							1						1	i i
SBST-0010	SUBMIT BA13 & BA14	0	21JUL17				♦ SUE	MIT BA13 & BA1	4			1		İ	
SBST-0020	BD INSPECTION	14* 22JUL1	7 04AUG17					BD INSPECTIO	N					 	
SBST-0030	ISSUE OP & BA14 ACKNOWLEDGEMENT	0	04AUG17					♦ISSUE OP & B	BA14 ACKNOWL	EDGEMENT				1	l l
SBST-0040	HANDOVER FOR PC	27* 22JUL1	7 17AUG17					HANDO	VER FOR PC					İ	
SBST-0050	PRACTICAL COMPLETION	0	17AUG17					◆PRACT	TICAL COMPLET	TION		 		1	
STATUTORY INSI	PECTIONS & HANDOVER (BLK 10)		<u>'</u>					İ				 		I I	i i
SBST-0170	SUBMIT BA14	0	03NOV17					 			SUBMIT BA	14		 	
SBST-0180	BD INSPECTION	28* 04NOV1	7 01DEC17									BD INSPECTIO	N	1	1
SBST-0190	ISSUE BA14 ACKNOWLEDGEMENT	0	01DEC17									♦ISSUE BA14 A	CKNOWLEDGE	WENT	
SBST-0200	HANDOVER FOR PC	28* 04NOV1	7 01DEC17		1 1			1				HANDOVER FO	R PC	1	I I
SBST-0210	PRACTICAL COMPLETION	0	01DEC17					 				PRACTICAL C	OMPLETION	1	i
STATUTORY INSI	PECTIONS & HANDOVER (BLK 9)		·					1						1	i I
SBST-0110	SUBMIT BA14	0	14DEC17					į				SUBMI	T BA14	j J	İ
SBST-0120	BD INSPECTION	28* 15DEC1	7 11JAN18					1					BD INSPE	ECTION	
SBST-0130	ISSUE BA14 ACKNOWLEDGEMENT	0	11JAN18					1			1	1	♦ISSUE B	A14 ACKNOW	LEDGEME
SBST-0140	HANDOVER FOR PC	28* 15DEC1	7 11JAN18										HANDOVI	ER FOR PC	
SBST-0150	PRACTICAL COMPLETION	0	11JAN18					1			1	1	◆PRACTION	CAL COMPLET	ION



CENTRAL POLICE STATION
CONSERVATION AND REVITALIZATION

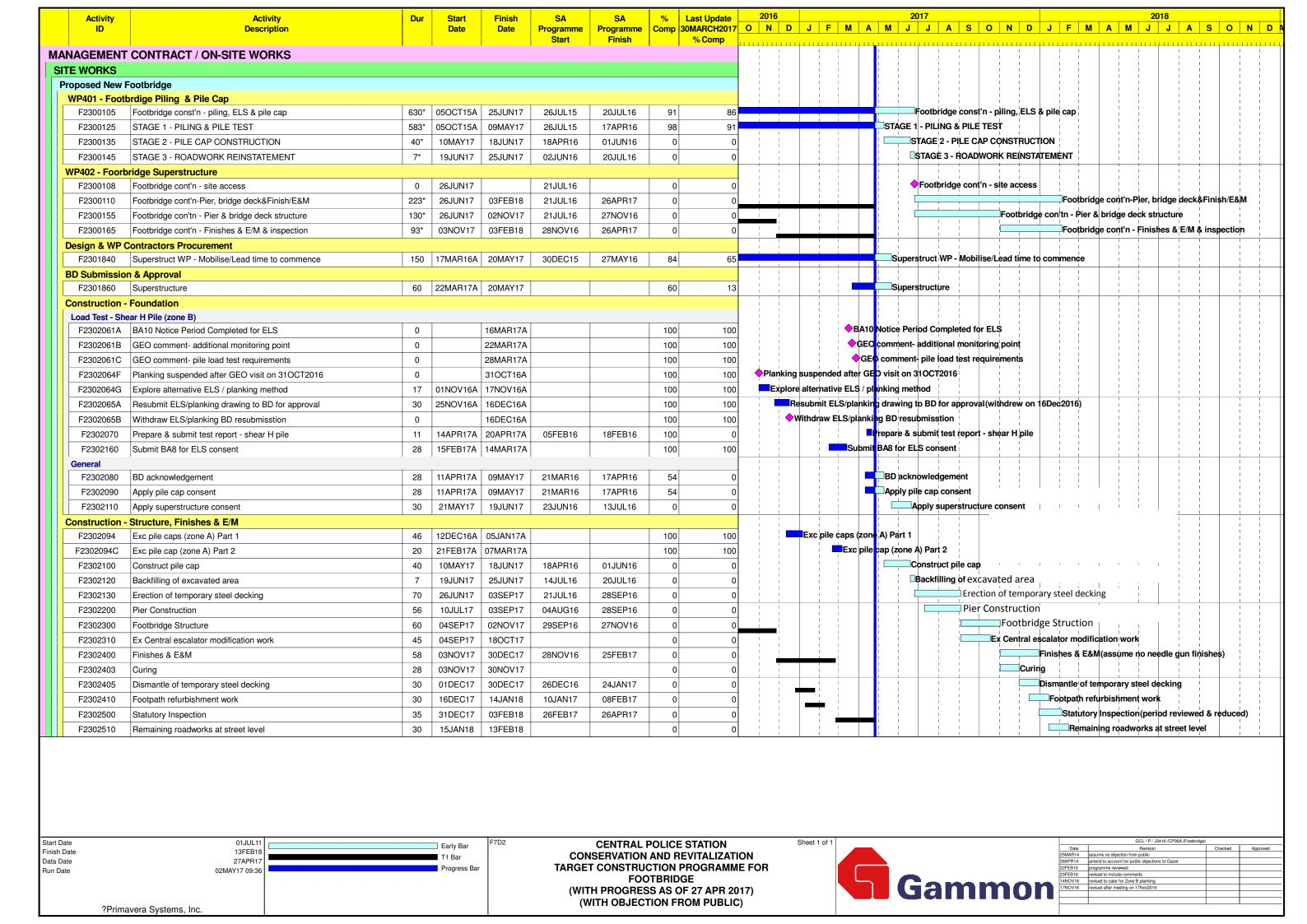
SUMMARY PROGRAMME TO COMPLETION REV 7B (EXCL BLOCK 4)

(WITH PROGRESS AS OF 27 APRIL 2017)



Sheet 2 of 2

	GCL/P/J3416/SUM/CP07	B .	
Date	Revision	Checked	Approved
		•	



Annex J

Tree Inspection Reports



Yan Wing (Hong Kong) Environment Management Limited

香港 新界 沙頭角 新樓街 15號 二樓

No. 15, San Lau Street, 1/F., Sha Tau Kok, N.T., Hong Kong

Tel: 9776 1987, 2486 2317 Fax: 2482 4667 E-mail: yanwinghk@netvigator.com

40101

Our Ref.: YW/TP/GAMMON/2017/10/1

12th Oct. 2017

Gammon Construction Limited 28/F Devon House, TaiKoo Place 979 King's Road Tel. 2516 8823 Fax.2516 6260

Hong Kong

Attn: Mr. Cliff C.H. LEUNG, Ms. Oley C.T. WONG

Dear Madam/Sir,

Summary of Monthly Inspection Report for the Six Existing Trees at Central Police Station Compound for Oct. 2017 (Contract Ref. : J3416/400.4/D00025)

Tree No.	Botanical Name	Date of	Overall Health Condition Good/Fair/Poor	Comments and Recommendations
Tree-5	Mangifera indica 芒果	9.10.2017	Fair	1. No further action is required.
Tree-6	Aleurites moluccana 石栗	9.10.2017	Fair	 Leaves on the crown are rather sparse. Keep close monitoring on the growth of the tree.
Tree-7	Aleurites moluccana 石栗	9.10.2017	Fair	 Leaves on the crown are rather sparse. Keep close monitoring on the growth of the tree.
Tree-8	Plumeria rubra 紅雞蛋花	9.10.2017	Good	1. No further action is required.
Tree-9	Araucaria cunninghamia 花旗杉	9.10.2017	Good	1. No further action is required.

ree-11	Dracaena	9.10.2017	Fair	1. Withered leaves still appear on the tree.
	marginata			2. Keep monitoring on the growth of the tree especially
	馬尾鐵 during the nearby renovation wor		during the nearby renovation works are in progress.	

Tree Inspection Reports and Tree Group Inspection Form (Form 1) are attached for your reference and record, please.

I should be much grateful if you could endorse the attached Invoice (No.1133) and fax it to my office at $2482\ 4667\ Thank$ you.

Yours faithfully

For and on behalf of Yan Wing (HK) Environment Management Ltd.

(WONG Pak Hay) Contract Manager

FORM 1: TREE GROUP INSPECTION FORM 表格 1: 樹群檢查表格

	ammon Construction		Name of Tree Inspect			LAU Man Chung	
	V/TP/GAMMON/201		Name of Endorsemer	it Officer 覆	该人員姓名:	WONG Pak Hay	
Date of Inspection 巡查日其					· ·		
Project/Contract No.合約/]		116/400.4/D00025					
ocation Information 位詞	置資料						
	Police Station Compo	und.	Nearby Utility Pos	t No. 就近年	、用設施編號:		
Location Types 地點類別:	Roadside		1 tour of ounity 1 of		ty Hall / Centre 耐		
Address :	X Open s	pace 空地			Planter 路旁花廊		
(multiple answers allowed)		n Centre 展覽中心					
可選多於一項)		View Point 翻景台			□ Rain shelter / pavilion 避雨亭 / 涼亭□ Sitting out area 休憩處		
	1=		1-1 hts 400	Sitting out	area program		
		Walking / nature trail 行山徑 / 自然徑					
- T-1-1	Others (p	lease specify)其他 (請	說明):				
General Tree Information Main tree species in the group		Damas . C:				請把不合適的刪除	
or minority tree species of	Approx. number of trees in the	Range of tree height (m)	Overall health condition	Overall		rks (Any special tree	
significant size	relevant species or	ineignt (m) 該樹種高度範圍	整體健康狀況	structural condition		e.g. dying/dead, e problem and structural	
在群組內的主要樹種或樹幹	as a % of tree	1000年间文丰庄	(good, fair,	整體結構狀況		soil condition	
胸徑或高度或樹冠範圍較大	group		poor	(good, fair,	其他評語		
的樹種	該樹種在群組內		好,良,差)	poor好,良,		例如:凋謝/枯樹/病蟲書	
(Note 2)	的百份比/數目*			差)	或結構問	題;及泥土狀况)	
Mangifera indica 芒果	17%, 1 No.	16M	FAIR	FAIR	N.F.A		
Alaunitaa malmaanna						es on the crown are rather	
Aleurites moluccana 二曲	32% 2 Nos.	10-13M	FAIR	FAIR	sparse		
石栗		The College			2. Keep of the	monitoring on the growth	
Plumeria rubra 紅雞蛋花	17% 1 No.	7M	GOOD	GOOD	N.F.A	uee.	
Araucaria	17% 1 No.	1234	COOD	COOR	NEA		
cunninghamia 花旗杉 Dracaena	1776 1110.	13M	GOOD	GOOD	N.F.A.		
marginata 馬尾鐵	17% 1 No.	8M	FAIR	FAIR	the tree.	toring on the growth of	
arget 目標							
TARGET (people or property	potentially affected by	tree/branch failure))目標 (因樹木倒場或	校條斷裂而受	影響的人或財產		
Does target exist? 目標是否		□ No 否					
Can target be moved?能否移							
Can the use of site be restrict			是 No 否				
Frequency of use of location Occasional use 偶爾使用			Erroquent was 柳常康	- C	and and REMER		
Occasional use 阿爾灰用	intermittent as	C 同似使用 【X】I	Frequent use 經常使用	- Const	ant use 恆常使	·用	
entification of Trees for	Pamadial Action	or Dotailed Tr	on Diele Accommo				
別下述樹木,以便採取風險級			ee risk Assessine	ii t			
rees falling under the follo		NAMES OF THE STREET, INC.		Number of tre	ec		
對木屬於以下任何一項或多於	•			樹木數量	remodal a	ction or detailed tree risk assessmer 或進行詳細樹木風險評估	
				2.70		A CONTRACTOR OF THE CONTRACTOR OF THE CONTRACTOR OF THE CONTRACTOR OF THE CONTRACTOR OF THE CONTRACTOR OF THE CONTRACTOR OF THE CONTRACTOR OF THE CONTRACTOR OF THE CONTRACTOR OF THE CONTRACTOR OF THE CONTRACTOR OF THE CONTRACTOR OF THE CONTRACTOR OF THE CONTRACTOR OF THE CONTRACTOR OF THE CONTRACTOR OF THE CONTRACTOR OF THE CONTRACTOR OF THE CONTRACTOR OF THE CONTRACTOR OF THE CONTRACTOR OF THE CONTRACTOR OF THE CONTRACTOR OF THE CONTRACTOR OF THE CONTRACTOR OF THE CONTRACTOR OF THE CONTRACTOR OF THE CONTRACTOR OF THE CONTRACTOR OF THE CONTRACTOR OF THE CONTRACTOR OF THE CONTRACTOR OF THE CONTRACTOR OF THE CONTRACTOR OF THE CONTRACTOR OF THE CONTRACTOR OF THE CONTRACTOR OF THE CONTRACTOR OF THE CONTRACTOR OF THE CONTRACTOR OF THE CONTRACTOR OF THE CONTRACTOR OF THE CONTRACTOR OF THE CONTRACTOR OF THE CONTRACTOR OF THE CONTRACTOR OF THE CONTRACTOR OF THE CONTRACTOR OF THE CONTRACTOR OF THE CONTRACTOR OF THE CONTRACTOR OF THE CONTRACTOR OF THE CONTRACTOR OF THE CONTRACTOR OF THE CONTRACTOR OF THE CONTRACTOR OF THE CONTRACTOR OF THE CONTRACTOR OF THE CONTRACTOR OF THE CONTRACTOR OF THE CONTRACTOR OF THE CONTRACTOR OF THE CONTRACTOR OF THE CONTRACTOR OF THE CONTRACTOR OF THE CONTRACTOR OF THE CONTRACTOR OF THE CONTRACTOR OF THE CONTRACTOR OF THE CONTRACTOR OF THE CONTRACTOR OF THE CONTRACTOR OF THE CONTRACTOR OF THE CONTRACTOR OF THE CONTRACTOR OF THE CONTRACTOR OF THE CONTRACTOR OF THE CONTRACTOR OF THE CONTRACTOR OF THE CONTRACTOR OF THE CONTRACTOR OF THE CONTRACTOR OF THE CONTRACTOR OF THE CONTRACTOR OF THE CONTRACTOR OF THE CONTRACTOR OF THE CONTRACTOR OF THE CONTRACTOR OF THE CONTRACTOR OF THE CONTRACTOR OF THE CONTRACTOR OF THE CONTRACTOR OF THE CONTRACTOR OF THE CONTRACTOR OF THE CONTRACTOR OF THE CONTRACTOR OF THE CONTRACTOR OF THE CONTRACTOR OF THE CONTRACTOR OF THE CONTRACTOR OF THE CONTRACTOR OF THE CONTRACTOR OF THE CONTRACTOR OF THE CONTRACTOR OF THE CONTRACTOR OF THE CONTRACTOR OF THE CONTRACTOR OF THE CONTRACTOR OF THE CONTRACTOR OF THE CONTRACTOR OF THE CONTRACTOR OF THE CONTRACTOR OF THE CONTRACTOR	
	es on complaint list with structural or health problems 所個案中,結構或健康問題的樹木 <i>(Note 1)</i>			NII			
(2) Mature trees be	elonging to species	with brittle wood	d structure and havi	ng NII			
unsatisfactory h	ealth or structural c	onditions with fail	lure potential		//		
	並已達成熟期及有倒		te 1)				
	defects or health pr 康問題的樹木 (Note			NII			
	n very stressful site		ilure notential	NII		-	
. ,	/ 300101 3100		Potential	1 1 4 4 4	1		

生長於非常擠壓環境而有倒塌風險的樹木 (Note 1)

Signature of Tree Inspection Officer : Signature of Endorsement Officer:

Yan Wing (HK) Environment Management Ltd.

30-10-2017

Date:

Name of Contractor

Note 1: If remedial action (such as pruning) undertaken cannot mitigate the potential risk of tree or branch failure, detailed tree risk assessment (using Form 2) should be carried out.

備註 1: 若風險緩減措施(如枝幹修剪)仍未能解決倒塌或枝條斷裂的潛在風險,應爲該樹進行詳細的樹木風險評估(表格 2)。
Note 2: Please read in conjunction with TMO's Guidelines on Tree Risk Assessment and Management Arrangement (Para. 4.3. refers.)

備註 2: 請參閱樹木管理辨事處的樹木風險評估安排及管理指引(第4.3 節)

(Contract Ref. : J3416/400.4/D00025)

I. TREE NUMBER: Tree-5 Mangifera indica 芒果

II. BASIC INFORMATION:

Height (m)	16m	Crown spread (m)	18m
DBH (mm)	1000mm	Overall Health Condition	Fair
		Good/Fair/Poor	
Date of Inspection		Last Inspection Date	5 th Sept. 2017

III. COMMENTS:

- 1. Overall health condition of the tree is fair.
- 2. The crown is full of vigorous and green leaves.
- 3. The site near the tree is clean and tidy.
- 4. Signs of Pest (Mealy Bugs 粉狀介殼蟲) are rarely found on the tree due to Pest Control Operation on 26th September 2017.

IV. RECOMMENDATIONS:

1. No further action is required.

Fig 1. Tree number.





Fig 2. The root collar is normal. The planter is covered with small pieces of pine bark.



Fig. 3 Health condition of the lower trunk is fair.





Fig. 4 Health condition of the mid trunk is fair.



Fig. 5 Health condition of the upper trunk also is fair.





Fig. 6 The crown is full of vigorous and green leaves.



Fig. 7 Vigorous and green leaves also are growing on the lower branches.






Fig. 8 Flowers still remain on the tree.



Fig. 9 Signs of Pest (Mealy Bugs 粉狀介殼蟲) are rarely found on the tree due to Pest Control Operation on 26th September 2017.




Fig. 10 The <u>overgrown branches</u> have been pruned on 26th Sept. 2017.



Fig. 11 The site near <u>Tree-5</u> is clean and tidy.







Signature of Inspection Officer: (Mr. LAU Man-chung, ISA CA–HK0050A) Signature of Endorsement Officer: (Mr. WONG Pak-hay, Contract Manager)

Name of Contractor:

Dated this:

Yan Wing (HK) Environment Management Ltd.

15th October 2017



(Contract Ref.: J3416/400.4/D00025)

I. TREEE NUMBER: Tree-6 Aleurites moluccana 石栗

II. BASIC INFORMATION:

Height (m)	10m	Crown spread (m)	10m
DBH (mm)	510mm	Overall Health Condition Good/Fair/Poor	Fair
Date of Inspection	9 th October 2017	Last Inspection Date	5 th Sept. 2017

III. COMMENTS:

- 1. Overall health condition of the tree is fair.
- 2. Flowers still remain on the branches.
- 3. Four pits have been dug near the planter for ventilation purpose.
- 4. Signs of Pest "白粉蝨" are rarely found on the leaves.
- 5. Leaves on the crown are rather sparse.

IV. RECOMMENDATIONS:

1. Keep close monitoring on the growth of the tree.



Fig 2. Root collar is normal. The planter is covered with mulch and dry leaves.



Fig 3. Health condition of the lower trunk is fair.



Fig. 4 Health condition of the mid trunk is fair.



Fig. 5 Health condition of the upper trunk also is fair.





Fig. 6 Leaves on the crown are rather sparse.



Fig. 7 Leaves on the lower branches are normal.



Fig. 8 Flowers still remain on the branches.



Fig. 9 A fresh nut appears on the tree.





Fig. 10 Signs of Pest "白粉蝨(*Trialeurodes vaporariorum*)" are rarely found on the leaves due to Pest Control Operation on 3rd & 4th Aug. 2017.



Fig. 11 Four pits have been dug near the planter for ventilation purpose.





Signature of Inspection Officer: (Mr. LAU Man-chung, ISA CA—HK0050A)
Signature of Endorsement Officer: (Mr. WONG Pak-hay, Contract Manager)

Name of Contractor:

Dated this:

Yan Wing (NK) Environment Management Ltd.

15th Oct. 2017



(Contract Ref.: J3416/400.4/D00025)

I. TREEE NUMBER: Tree-7 Aleurites moluccana 石栗

II. BASIC INFORMATION:

Height (m)	13m	Crown spread (m)	12m
DBH (mm)	650mm	Overall Health Condition	Fair
		Good/Fair/Poor	
Date of Inspection	9 th October 2017	Last Inspection Date	5 th Sept. 2017

III. COMMENTS:

- 1. Overall health condition of the tree is fair.
- 2. Flowers still remain on the branches.
- 3. Four pits have been dug near the planter for ventilation purpose.
- 4. Signs of Pest "白粉蝨" have apparently reduced on the tree.
- 5. Leaves on the crown are rather sparse.

IV. RECOMMENDATIONS:

1. Keep close monitoring on the growth of the tree.



Fig. 2 Root collar is normal. The planter is covered with mulch and dry leaves.



Fig 3. Health condition of the lower trunk is fair.



Fig. 4 Health condition of the mid trunk is fair.



Fig. 5 Health condition of the upper trunk also is fair.





Fig. 6 Leaves on the crown are rather sparse.



Fig. 7 Signs of Pest "白粉蝨 (*Trialeurodes vaporariorum*)" have apparently reduced due to Pest Control Operation on 3rd & 4th Aug. 2017.





Fig. 8 Young and green leaves are growing on the lower branches.



Fig. 9 A fresh nut appears on the top part of Tree-7.






Fig. 10 Flowers still remain on the tree.



Fig. 11 Four pits have been dug near the planter for ventilation purpose.







Signature of Inspection Officer: (Mr. Lau Man-chung, ISA CA—HK0045A) Signature of Endorsement Officer: (Mr. WONG Pak-hay, Contract Manager)

Name of Contractor:

Dated this:

Yan Wing (HK) Environment Management Ltd.

15th Oct. 2017



(Contract Ref.: J3416/400.4/D00025)

1. TREEE NUMBER: Tree-8 Plumeria rubra 紅雞蛋花

11. **BASIC INFORMATION:**

Height (m)	7m	Crown spread (m)	9m
DBH (mm)	430mm	Overall Health Condition	Good
		Good/Fair/Poor	
Date of Inspection	9 th October 2017	Last Inspection Date	5 th Sept. 2017

III. COMMENTS:

- 1. Overall health condition of the tree is good.
- 2. The crown is full of vigorous and green leaves.
- 3. Flowers still remain on the tree.
- 4. The site near the tree is clean and tidy.

IV. RECOMMENDATIONS:

1. No further action is required.



Fig. 2 Root collar is normal. The planter is covered with mulch and dry leaves.



Fig. 3 Health condition of the lower trunk is fair.





Fig. 4 Health condition of the mid trunk is fair.



Fig. 5 Health condition of the upper trunk also is fair.





Fig. 6 The crown is full of vigorous and green leaves.



Fig. 7 Vigorous and green leaves also are growing on the lower branches.





Fig. 8 Flowers still appear on the tree.



Fig. 9 Tree Protection Zone is in good order.





Fig. 10 The site near the planter is clean and tidy.




Fig. 11 The access near Tree-8 also is clean and tidy.





Fig. 12 Overall view of Tree-8 during inspection on 9th Oct. 2017.



Signature of Inspection Officer: (Mr. LAU Man-chung, ISA CA—HK0050A) Signature of Endorsement Officer: (Mr. WONG Pak-hay, Contract Manager)

Name of Contractor:

Dated this:

Yan Wing (HK) Environment Management Ltd.

15th Oct. 2017



(Contract Ref.: J3416/400.4/D00025)

I. TREEE NUMBER: Tree - 9 Araucaria cunninghamia 花旗杉

II. BASIC INFORMATION:

Height (m)	13m	Crown spread (m)	5m
DBH (mm)	230mm	Overall Health Condition Good/Fair/Poor	Good
Date of Inspection	9 th October 2017	Last Inspection Date	5 th Sept. 2017

III. COMMENTS:

- 1. Overall health condition of the tree is good.
- 2. The crown is full of vigorous and green leaves.
- 3. The tree protection zone is in good order.
- 4. The site near Tree-9 appears clean and tidy.

IV. RECOMMENDATIONS:

1. No further action is required.





Fig. 2 Root collar is normal. The planter is covered with mulch and dry leaves.



Fig. 3 Health condition of the lower trunk is fair.





Fig. 4 Health condition of the mid trunk is fair.



Fig. 5 Health condition of the upper trunk also is fair.




Fig. 6 The crown is full of vigorous and green leaves.



Fig. 7 Vigorous and green leaves also are growing on the lower branches.



Fig. 8 Some <u>young and green</u> leaves appear on the mid trunk.



Fig. 9 The tree protection zone is in good order.





Fig. 10 The site near the planter is clean and tidy.



Fig. 11 The access near <u>Tree-9</u> also is clean and tidy.





Overall view of Tree-9 during inspection on 9th October 2017. Fig. 12

Signature of Inspection Officer: (Mr. LAU Man-chung, ISA CA—HK0050A)
Signature of Endorsement Officer: (Mr. WONG Pak-hay, Contract Manager)

Name of Contractor:

Dated this:

Yan Wing (HK) Environment Management Utd.

15th Oct. 2017



Inspection Report for the 6 Existing Trees at Central Police Station Compound

(Contract Ref. : J3416/400.4/D00025)

I. TREEE NUMBER: Tree -11 Dracaena marginata 馬尾鐵

II. BASIC INFORMATION:

Height (m)	8m	Crown spread (m)	2m
DBH (mm)	170mm Overall Health Condition		Fair
		Good/Fair/Poor	
Date of Inspection	9 th October 2017	Last Inspection Date	5 th Sept. 2017

III. COMMENTS:

- 1. Health condition of the tree is fair.
- 2. Withered leaves still appear on the tree.
- 3. A large shelter is erected to protect the tree.
- 4. Renovation works near the tree are in progress.

IV. RECOMMENDATIONS

1. Keep close monitoring on the growth of Tree-11 especially during the nearby renovation works are in progress.

V. PHOTO RECORD:





Fig. 2 Root collar is normal. The planter is covered with mulch.



Fig. 3 Health condition of the lower trunk is fair.





Fig. 4 Health condition of the mid trunk is fair.



Fig. 5 Health condition of the upper trunk also is fair.





Fig. 6 A few withered leaves still remain on the tree.



Fig. 7 Withered leaves also appear on the lower branches.





Fig. 8 A working platform is set up close to <u>Tree-11</u>.



Fig. 9 A large shelter has been erected at site to protect the tree.





Fig. 10 The tree protection zone is in good order.



Fig. 11 Renovation works are in progress near <u>Tree-11</u>.





Fig. 12 Overall view of Tree-11 during inspection on 9th Oct. 2017.

Signature of Inspection Officer: (Mr. LAU Man-chung, ISA CA—HK0050A) Signature of Endorsement Officer: (Mr. WONG Pak-hay, Contract Manager)

Name of Contractor:

Dated this:

Yan Wing (HK) Environment Management Ltd.

15th Oct. 2017



Annex K

Environmental Complaint, Environmental Summons and Prosecution Log

Annex K Cumulative Complaint and Summons/Prosecutions Log

Reporting Month	Number of Complaints in Reporting Month	Number of Summons/Prosecutions in Reporting Month
November 2011	0	0
December 2011	0	0
January 2012	0	0
February 2012	0	0
March 2012	4	0
April 2012	0	0
May 2012	0	0
June 2012	2	0
July 2012	1	0
August 2012	0	0
September 2012	0	0
October 2012	0	0
November 2012	2	0
December 2012	0	0
January 2013	0	0
February 2013	1	0
March 2013	1	0
April 2013	0	0

Reporting Month	Number of Complaints in Reporting Month	Number of Summons/Prosecutions in Reporting Month
May 2013	0	0
June 2013	0	0
July 2013	0	0
August 2013	0	0
September 2013	0	0
October 2013	0	0
November 2013	0	0
December 2013	0	0
January 2014	2	0
February 2014	1	0
March 2014	1	0
April 2014	1	0
May 2014	0	0
June 2014	0	0
July 2014	2	0
August 2014	3	0
September 2014	2	0
October 2014	1	0
November 2014	0	0

Reporting Month	Number of Complaints in Reporting Month	Number of Summons/Prosecutions in Reporting Month
December 2014	0	0
January 2015	0	0
February 2015	1	0
March 2015	1	0
April 2015	0	0
May 2015	1	0
June 2015	1	0
July 2015	1	0
August 2015	1	0
September 2015	0	0
October 2015	0	0
November 2015	0	0
December 2015	0	0
January 2016	0	0
February 2016	0	0
March 2016	1	0
April 2016	0	0
May 2016	0	0
June 2016	0	0

Reporting Month	Number of Complaints in Reporting Month	Number of Summons/Prosecutions in Reporting Month
July 2016	0	0
August 2016	0	0
September 2016	1	0
October 2016	0	0
November 2016	0	0
December 2016	0	0
January 2017	0	0
February 2017	0	0
March 2017	0	0
April 2017	0	0
May 2017	0	0
June 2017	0	0
July 2017	0	0
August 2017	0	0
September 2017	0	0
October 2017	0	0
Overall Total	32	0

Annex L

Records of Vibration Monitoring for Other Construction Works

Structural Additions and Alterations at Block 11 WYNDHAM \$ STREET 22-3/3066/10/BLK11 (HU) (S) F.S.D. Ref No. 消防療機築編號 11SW-B/R18 11SW-B/R17 Shiu King The Centrium Gourt - 11SW-B/R806 11SW-B/R23-11SW-B/R52 GS12 - 11SW-B/R24 BS14-17 CHIONG Kam-yueng lacky Chief Structural Engineer for BUILDING AUTHORITY BS13-3 - 3 OCT 2612 ₩15-2 11SW-B/R53 11SW-B/R176 **Д**VM15−1 BS3-5/ BT3-3 11SW-B/R19 BS1-14/ BT1-7 11SW-8/R174 ₩BS14-6 DH21(S,P) BD SUBMISSION 11SW-B/R175-Drawing Status 製圖狀況 GS20 retevant consultants。 未經有關解問公司書而同意。不包裝製此區級內任何 次交替1954 LEGEND Do not take measurements directly from 切勿直沒從雪紙上豐度尺寸。 Check and verify all dimensions on site 符有尺寸必須在工地現場按查及審核 EXISTING FRESH WATER MAIN Read this drawing in conjunction with the specification and all other related drawings.
 此鹽纸必須與根格投明實及其它有關團級一併閱讀。 IN50-2 -3 — ADH4(S/P) EXISTING STREET LIGHTING NC. 33488-A1 discrepancy found herein, 如發現內容存任何朦朧之處。應立刻通知初聲明問公元 BS2-3 BS3-2/ 11SW-B/R19 EXISTING STREET LIGHTING CABLE 11SW-B/R177 -11SW-B/R55 EXISTING HV ELECTRICITY CABLE EXISTING IN FLECTRICITY CARLE HERZOG & DEMEURON EXISTING TELECOMMUNICATION DUCT (HUTCHISON GLOBAL COMMUNICATIONS LIMITED)
EXISTING STORMWATER DRAIN EXISTING FOUL SEWER ROCCO PROPOSED FOUL SEWER Structural Engineer / RSE E & M Engineer JRP ARUP EXISTING RETAINING WALL Project ঘটা CENTRAL POLICE STATION CONSERVATION AND REVITALISATION PROJECT DH1(S,P) 11SW-B/R54 EXISTING DRILLHOLE WITH BS17-13 - 11SW-B/R178 STANDPIPE/PIEZONETER Drawing Title 劉名 BS1-1/BT1-1 MONITORING LAYOUT PLAN RS174-1/RT174-1 PROPOSED RETAINING WALL SETTLEMENT POINTS/TILTMETER PROPOSED INCLINOMETER TO BE BUILT IN BORED PILE WALL OR PIPE PILE WALL 1:300名1 K.C.Lai AL Revision博改版 00-0AP209674-G-001 M PROPOSED GROUND SETTLEMENT POINTS U∏1 ⊠ PROPOSED UTILITY MONITORING POINTS ______VM1−1 PROPOSED VIBRATION MONITORING POINTS ADH1(S/P) PROPOSED ADDITIONAL DRILLHOLE Cod Re : 00-0AP2095/4-G-001.deg

Vibration Monitoring Record (October)

	Block 11		
Point	VM11-1	VM11-2	
Date	mm/s	mm/s	
01-Oct-17	Sun	day	
02-Oct-17	The day following	The day following National Day	
03-Oct-17	0.110	0.101	
04-Oct-17	0.104	0.106	
05-Oct-17	_	The day following the Chinese Mid-Autumn Festival	
06-Oct-17	0.113	0.107	
07-Oct-17	0.113	0.107	
08-Oct-17	Sun	day	
09-Oct-17	0.109	0.104	
10-Oct-17	0.105	0.109	
11-Oct-17	0.107	0.104	
12-Oct-17	0.109	0.103	
13-Oct-17	0.118	0.103	
14-Oct-17	0.104	0.101	
15-Oct-17	Sun	day	
16-Oct-17	0.112	0.104	
17-Oct-17	0.105	0.102	
18-Oct-17	0.109	0.109	
19-Oct-17	0.115	0.103	
20-Oct-17	0.109	0.105	
21-Oct-17	0.115	0.103	
22-Oct-17	Sun	Sunday	
23-Oct-17	0.107	0.106	
24-Oct-17	0.110	0.109	
25-Oct-17	0.116	0.104	
26-Oct-17	0.109	0.102	
27-Oct-17	0.126	0.106	
28-Oct-17	Chung Yeung Festival		
29-Oct-17	Sunday		
30-Oct-17	0.109	0.103	
31-Oct-17	0.114	0.104	