MONTHLY EM&A REPORT

The Jockey Club CPS Limited

Central Police Station Conservation and Revitalisation Project: 74th Monthly EM&A Report (1 December to 31 December 2017)

Issue Date: January 2018

Environmental Resources Management

16/F Berkshire House 25 Westlands Road Quarry Bay, Hong Kong Telephone: (852) 2271 3000 Facsimile: (852) 2723 5660 E-mail: post.hk@erm.com http://www.erm.com

MONTHLY EM&A REPORT

The Jockey Club CPS Limited

Central Police Station Conservation and Revitalisation Project: 74th Monthly EM&A Report (From 1 December to 31 December 2017)

Issue Date: January 2018

Reference 0095646

For and on behalf of					
ERM-Hong Kong, Limited					
S					
Approved b	y:Frank Wan				
Signed:	Warder .				
918110011	7				
Position:	Partner				
Certified by	. 0 8				
	vironmental Team Leader - Katie Yu)				
_					
Date: _	11 January 2018				

This report has been prepared by ERM-Hong Kong, Limited with all reasonable skill, care and diligence within the terms of the Contract with the client, incorporating our General Terms and Conditions of Business and taking account of the resources devoted to it by agreement with the client.

We disclaim any responsibility to the client and others in respect of any matters outside the scope of the above.

This report is confidential to the client and we accept no responsibility of whatsoever nature to third parties to whom this report, or any part thereof, is made known. Any such party relies on the report at their own risk.



香港九龍尖沙咀海港城 九倉電訊中心十三樓 13/F Wharf T&T Centre Harbour City Tsim Sha Tsui Kowloon Hong Kong

電話 Tel (852) 2972 1000 傳真 Fax (852) 2890 6343

info.hk@atkinsglobal.com www.atkinsglobal.com

Your ref. 0095646_let_Atkins_20180112 Monthly EM&A Report No.74.doc

Our ref. 5121189/17.20/OC132/KC/EK

Date: 12 January 2018

By Post and Email (katie.yu@erm.com)

ERM-Hong Kong Limited, 16/F Berkshire House, 25 Westlands Road, Quarry Bay, Hong Kong

Attn: Ms Katie Yu

Dear Katie,

Central Police Station Conservation and Revitalization Project Verification of Monthly EM&A Report No. 74

We refer to your letter dated 12 January 2018 regarding the Monthly EM&A Report No. 74. Atkins China Limited verifies, in the capacity of Independent Environmental Checker, that the report conforms the requirements provided in Condition 3.4 of the Environmental Permit (EP-408/2011/C).

Yours faithfully, for and on behalf of Atkins China Limited

Keith Chau Independent Environmental Checker

c.c. HKJC – Mr. Kenneth Lee (By Email)
Rocco Design Architect – Mr. Charles Kung (By Email)

CONTENTS

1	INTRODUCTION	1
1.1	PURPOSE OF THE REPORT	1
1.2	STRUCTURE OF THE REPORT	1
2	PROJECT INFORMATION	3
2.1	BACKGROUND	3
2.2	SITE DESCRIPTION	3
2.3	CONSTRUCTION ACTIVITIES	3
2.4	PROJECT ORGANISATION	4
2.5	STATUS OF ENVIRONMENTAL APPROVAL DOCUMENTS	4
3	ENVIRONMENTAL MONITORING REQUIREMENTS	6
3.1	Noise Monitoring	6
3.1.1	Monitoring Location	6
3.1.2	Monitoring Parameters, Frequency and Programme	6
3.1.3	Monitoring Equipment and Methodology	6
3.1.4	Event/Action Plan	7
3.1.5	Mitigation Measures	7
3.2	CULTURAL HERITAGE	8
3.2.1	Vibration Monitoring	8
3.2.2	Mitigation Measures	9
3.3	LANDSCAPE AND VISUAL MONITORING	9
3.3.1	Mitigation Measures	9
3.4	ENVIRONMENTAL REQUIREMENTS IN CONTRACT DOCUMENTS	g
4	IMPLEMENTATION STATUS ON ENVIRONMENTAL PROTECTION	Ī
	REQUIREMENTS	10
5	MONITORING RESULTS	11
5.1	Noise	11
5.2	CULTURAL HERITAGE	11
5.2.1	Vibration Monitoring	11
5.2.2	Heritage Site Audit	11
5.3	LANDSCAPE AND VISUAL	12
5.4	WASTE MANAGEMENT	13
6	ENVIRONMENTAL SITE INSPECTION	14
7	ENVIRONMENTAL NON-CONFORMANCE	15
7.1	SUMMARY OF MONITORING EXCEEDANCE	1 5
7.2	SUMMARY OF ENQUIRY	15
7.3	SUMMARY OF ENVIRONMENTAL NON-COMPLIANCE	1 5
7.4	SUMMARY OF ENVIRONMENTAL COMPLAINT	15

7.5	SUMMARY	OF ENVIRONMENTAL SUMMONS AND SUCCESSFUL PROSECUTION	15				
8	FUTURE KEY ISSUES						
8.1	KEY ISSUES FOR THE COMING MONTH						
8.2	Monitori	NG SCHEDULE FOR THE NEXT MONTH	16				
8.3	Construc	TION PROGRAMME FOR THE NEXT MONTH	16				
9	CONCLUS	SIONS	17				
	LIST OF T	CABLES					
	Table 2.1	Summary of Construction Activities Undertaken from 1 to 31 December 2017	-				
	Table 2.2	Summary of Environmental Licensing, Notification and Pern Status	nit				
	Table 3.1	Construction Phase Noise Monitoring Station					
	Table 3.2	Noise Monitoring Equipment					
	Table 3.3	Action and Limit Levels for Construction Noise Monitoring					
	Table 3.4	Alert, Alarm and Action (AAA) Levels for Vibration Monitor	ing				
	Table 3.5	Event and Action Plan for Vibration Monitoring					
	Table 4.1	Status of Required Submissions					
	Table 5.1	Findings of Monthly Tree Inspection in the Reporting Period	i				
	Table 5.2	Quantities of Waste Generated from the Project					
	Table 8.1	Table 8.1 Construction Works to be Undertaken in the Coming Month					
	LIST OF ANNEXES						
	Annex A	Locations of Works Areas and the Surroundings					
	Annex A1	Project Location					
	Annex A2	Declared Monuments within the Project Site					
	Annex A3	Site Layout Plan marked with Works					
	Annex B	Project Organization Chart and Contact Detail					
	Annex C	Locations of Noise Monitoring Stations and Noise Sensitive Receivers	е				
	Annex D	Monitoring Schedule of the Reporting Month and the Next Month					
	Annex E	Calibration Reports for Calibrators and Sound Level Meters	s				
	Annex F	Event/Action Plans for Noise					
	Annex G	Summary of Implementation Status					
	Annex H	Noise Monitoring Results					
	Annex I	Construction Programme for the Project					
	Annex J	Tree Inspection Reports					
	Annex K	Environmental Complaint/ Enquiry, Environmental Summo and Prosecution Log	ons				

Annex L Records of Vibration Monitoring for Other Construction Works

EXECUTIVE SUMMARY

The construction works of **Central Police Station Conservation and Revitalisation Project** commenced on 24 October 2011. This is the 74th monthly Environmental Monitoring and Audit (EM&A) report presenting the EM&A works carried out during the period from 1 to 31 December 2017 in accordance with the EM&A Manual.

Summary of Construction Works undertaken during Reporting Period

The major construction works undertaken during the reporting period include:

- Sitewide hard landscape construction;
- Timber elements repair and replacement at Blocks 3, 9, 10 and 14;
- Fitting out works at Blocks 1, 3, 9, 10, 11, 12, 13, 14, 17 and Old Bailey Wing;
- Metal works repair at Blocks 1, 3, 9, 10, 12 and 14;
- External façade repair at Blocks 3, 9, 10, 12, 13, 14, 17 and 19;
- E&M fixing at Blocks 1, 3, 6, 7, 9, 12, 13, 14, 15, Arbuthnot Wing and Old Bailey Wing;
- Footbridge construction; and
- Structural enhancement works at Blocks 3, 8, 9, 10 and 14.

Environmental Monitoring and Audit Progress

A summary of the monitoring activities in this reporting period is listed below:

•	Construction noise monitoring during normal weekdays at each	
	monitoring station	6 times
•	Joint environmental site inspection	1 time
•	Heritage site inspections	24 times
•	Landscape & visual monitoring / tree inspection	1 time
•	Vibration monitoring for other construction works	24 times

Noise

6 sets of 30-minute construction noise measurements were carried out at each of the monitoring stations (NM2 and NM6) during normal weekdays of the reporting period. No exceedance of the Limit Level of construction noise was recorded during the reporting period. The Action Level of construction noise (complaint received) was triggered once during the reporting period.

Cultural Heritage

No vibration monitoring was carried out for demolition works, trial piling or pile/bored piling works as the aforementioned works were not conducted during the reporting period.

Vibration monitoring carried out for other construction works during the reporting period are listed below:

• 24 vibration monitoring measurements for the structural addition and alteration works at Block 11.

No exceedance of the Alert, Alarm and Action Levels was recorded during the reporting period.

Heritage site audits were conducted on every working weekday in December 2017 by the Heritage Checker during the reporting period.

Major observations and recommendations during the site inspections were listed below:

28 December 2017

• It was observed that workers were using inappropriate tool during paint removal at ground floor of Block 14. Brickwork was observed damaged. The Contractor was reminded to provide proper supervision for the works.

29 December 2017

• The historic screen from Block 10 was observed on the ground without protection and labelling. The Contractor was reminded to provide protection to the historic building fabric.

The Contractor was urged to follow-up the necessary rectification based on the inspection findings.

Landscape & Visual

Landscape and visual monitoring has commenced since October 2011 on a monthly basis. The tree inspection was conducted on 1 December 2017 by the arborist during the reporting period. Leaves on Tree 6 and Tree 7 were observed to be rather sparse. Four pits near each of the planter of Tree 6 and Tree 7 were created for ventilation purpose for the trees. The exposed roots of Tree 6 and Tree 7 observed in the last inspection have been wrapped with hessian clothes for protection from sunlight. The Contractor was reminded to keep close monitoring of the growth of Tree 6 and Tree 7. The Contractor has provided a temporary shelter for the protection of Tree 11 during the nearby renovation works. Withered leaves were observed on Tree 11. Some litter were also observed at the planter of Tree 11 and the Contractor was reminded to remove the litter. The Contractor should closely monitor the growth of Tree 11 especially during the nearby renovation works are in progress.

Waste Management

Wastes generated from this Project include inert construction and demolition (C&D) materials and non-inert C&D materials. A total of 86.17 tonnes of inert C&D materials were generated during the reporting period. 106.77 tonnes of non-inert C&D materials comprising general refuse and mixed construction waste were generated during the reporting period. No metal, paper/cardboard packaging or plastic waste was recycled during the reporting period. No chemical waste was collected by licenced chemical waste collector during the reporting period.

Environmental Site Inspection

A joint environmental site inspection was carried out by the representatives of the Contractor, the IEC and the ET on 19 December 2017. Major observations during the environmental site inspection are as follows:

- A number of chemical drums were observed without drip tray outside Block 14. The Contractor was reminded to provide drip trays for the chemical drums;
- The Contractor was reminded to ensure all wastewater generated from the site would be treated prior to discharge to the stormwater drainage system.

Environmental Exceedance/Non-conformance/Compliant/Enquiry/ Summons and Prosecution

No exceedance of the Limit Level of construction noise was recorded at designated monitoring stations during the reporting period. The Action Level of construction noise (complaint received) was triggered once during the reporting period.

No exceedance of the Alert, Alarm and Action Levels of vibration was recorded during the reporting period.

No enquiry was received during the reporting period.

No environmental non-compliance event was recorded during the reporting period. No non-compliance report related to the character defining elements, historic buildings and structures was issued during the reporting period.

One complaint was received during the reporting period.

No summons/prosecution was received during the reporting period.

Future Key Issues

Work items to be undertaken in the next month include:

- Sitewide hard landscape construction;
- Timber elements repair and replacement at Blocks 3, 9, 10, 14 and 17;

- Fitting out works at Blocks 1, 3, 8, 9, 10, 11, 12, 14, 17, 19 and Old Bailey Wing;
- Metal works repair at Blocks 1, 3, 9, 10, 12, 17 and 19;
- External façade repair at Blocks 3, 10, 12 and 13;
- E&M fixing at Blocks 1, 3, 9, 10, 11, 12, 13, 14, 15, Arbuthnot Wing and Old Bailey Wing;
- Footbridge construction; and
- Structural enhancement works at Block 1, 3, 8, 9, 10 and 14.

Potential environmental impacts arising from the above construction activities are mainly associated with dust, construction noise, site runoff and waste management.

1 INTRODUCTION

ERM-Hong Kong, Limited (ERM) was appointed by the Jockey Club CPS Limited (the CPS Ltd) as the Environmental Team (ET) to undertake the Environmental Monitoring and Audit (EM&A) programme for the **Central Police Station Conservation and Revitalisation Project** (the Project).

1.1 Purpose of the Report

This is the 74th EM&A report which summarises the impact monitoring results and audit findings for the EM&A programme during the reporting period from 1 to 31 December 2017.

1.2 STRUCTURE OF THE REPORT

The structure of the report is as follows:

Section 1: **Introduction**

details the scope and structure of the report.

Section 2: **Project Information**

summarises background and scope of the Project, site description, project organization and contact details, construction programme, the construction works undertaken and the status of Environmental Permit(s)/License(s) during the reporting period.

Section 3: Environmental Monitoring Requirements

summarises the monitoring parameters, monitoring programmes, monitoring methodologies, monitoring frequency, monitoring locations, Action and Limit Levels, Event/Action Plans, environmental mitigation measures as recommended in the EIA report and relevant environmental requirements.

Section 4 : **Implementation Status on Environmental Protection Requirements**

summarises the implementation of environmental protection measures during the reporting period.

Section 5: **Monitoring Results**

summarises the monitoring results obtained in the reporting period.

Section 6: **Environmental Site Inspection**

summarises the audit findings of the site inspections undertaken within the reporting period.

Section 7: Environmental Non-conformance

summarises any monitoring exceedance, environmental complaints and environmental summons within the reporting period.

Section 8: Future Key Issues

summarises the impact forecast and monitoring schedule for the next reporting month.

Section 9: Conclusions

2 PROJECT INFORMATION

2.1 BACKGROUND

The Chief Executive (CE)'s 2007-2008 Policy Address highlighted revitalisation as the guiding principle of heritage conservation and the Project was one of the specific proposals put forward by the CE in the same Policy Address. At the meeting of the Executive Council (ExCo) on 15 July 2008, the ExCo advised and the CE ordered that Government should enter into a partnership with the Hong Kong Jockey Club (HKJC) in the form of an agreement (or agreements) to take forward the conservation and revitalisation of the CPS project based on various guiding parameters. The Project is now being undertaken in partnership with the Development Bureau of the HKSAR Government. The HKJC has taken on board the decision at the ExCo meeting and further investigated the design and implementation of the Project. The Project is now implemented by the Jockey Club CPS Limited.

2.2 SITE DESCRIPTION

The location of the Project Site is shown in *Annex A1*. The Site is bounded by Hollywood Road to the north, Arbuthnot Road to the east, Chancery Lane to the south and Old Bailey Street to the west.

The Site comprises three Declared Monuments designated under the *Antiquities and Monuments Ordinance* in 1995. They are:

- Central Police Station;
- Former Central Magistracy; and
- Victoria Prison Compound.

They are collectively named the Central Police Station (CPS). *Annex A2* shows the location of the Declared Monuments within CPS and the buildings within the CPS.

2.3 CONSTRUCTION ACTIVITIES

A summary of the major construction activities undertaken in this reporting period is shown in *Table 2.1* and illustrated in *Annex A3*.

Table 2.1 Summary of Construction Activities Undertaken from 1 to 31 December 2017

Construction Activities Undertaken

- Sitewide hard landscape construction;
- Timber elements repair and replacement at Blocks 3, 9, 10 and 14;
- Fitting out works at Blocks 1, 3, 9, 10, 11, 12, 13, 14, 17 and Old Bailey Wing;
- Metal works repair at Blocks 1, 3, 9, 10, 12 and 14;
- External façade repair at Blocks 3, 9, 10, 12, 13, 14, 17 and 19;
- E&M fixing at Blocks 1, 3, 6, 7, 9, 12, 13, 14, 15, Arbuthnot Wing and Old Bailey Wing;
- Footbridge construction; and
- Structural enhancement works at Blocks 3, 8, 9, 10 and 14.

2.4 PROJECT ORGANISATION

The Project organisation chart and contact details are shown in *Annex B*.

2.5 STATUS OF ENVIRONMENTAL APPROVAL DOCUMENTS

A summary of the valid permits, licences, and/or notifications on environmental protection for this Project in the reporting period is presented in *Table 2.2*.

Table 2.2 Summary of Environmental Licensing, Notification and Permit Status

Permit/ Licences/ Notification	Reference	Validity Period	Remarks
Environmental Permit (EP)	EP-408/2011/C	Throughout the Contract	Permit granted on 29 April 2016
Notification of Construction Works as required under <i>Air</i> Pollution Control (Construction Dust) Regulation	Ref. No. 332920	Throughout the Contract	-
Registration of Chemical Waste Producer under Waste Disposal Ordinance	Chemical Waste Producer No.: 5213- 122-G2347-25	Throughout the Contract	-
Disposal of C&D material/waste	Billing Account Number: 7013338	Throughout the Contract	-
Effluent Discharge License under Water Pollution Control Ordinance	License No. WT00026824-2017	11 Jan 2017 – 31 Oct 2021	The renewed licence was issued on 11 January 2017
Notification of Commencement of Asbestos Abatement Work under Air Pollution Control Ordinance	-	Throughout the Contract	EPD's letter (EPD's ref.: (5) in EPAC/A/4/000/23 3 II) dated 2 December 2011 satisfied that the content of the asbestos abatement plan (Report No.: 0210/11/ED/0078A) is in accordance with the APCO
Approval of Asbestos Abatement Work (Phase 2)	-	Earliest commencement date on 26 January 2012	EPD's letter (EPD's ref:() in EPAC/A/4/000/23 3) dated 18 January 2012.
Construction Noise Permit (CNP)	GW-RS0980-17	15 November 2017 at 1900 hours to 14 May 2018 at 2300 hours	-
	GW-RS0983-17	15 November 2017 at 2300 hours to 30 January 2018 at 0600 hours	-

ENVIRONMENTAL MONITORING REQUIREMENTS

3.1 Noise Monitoring

3

3.1.1 Monitoring Location

The construction noise monitoring locations are listed in *Table 3.1* and are shown in *Annex C*.

Table 3.1 Construction Phase Noise Monitoring Station

Monitoring Location	Proposed Construction Noise Monitoring Station			
	ID in EM&A Manual	ID	Type of Measurement	Remark
Rooftop of Ho Fook Building	N2	NM2	Façade	-
Rooftop of Chancery Mansion		NM6	Façade	Accesses to the original proposed monitoring location in the EM&A Manual, Chancery House (N5), were denied; alternative location of Chancery Mansion (N6), were therefore proposed and approved by the Authorised Person (AP), the Independent Environmental Checker (IEC) and EPD.

The noise sensitive receivers are also shown in *Annex C*.

3.1.2 Monitoring Parameters, Frequency and Programme

Weekly construction noise monitoring was conducted in accordance with the requirements stipulated in the EM&A Manual. The monitoring programme for this reporting period is shown in *Annex D*.

The construction noise levels were measured in terms of A-weighted equivalent continuous sound pressure level (L_{eq}) in decibels dB(A). $L_{eq~(30min)}$ were used as the monitoring parameter for the time period in between 0700 – 1900 hours on normal weekdays. Supplementary information for data auditing, two statistical sound levels L_{10} and L_{90} - the levels exceeded for 10 and 90 percent of the time respectively, were also recorded during the monitoring for reference. The measured noise levels were logged in every 5 minutes throughout the impact monitoring period.

3.1.3 Monitoring Equipment and Methodology

Construction noise measurements were conducted in accordance with the calibration and measurement procedures as stated in *Annex – General Calibration and Measurement Procedures* of *Technical Memorandum on Noise from*

Construction Work other than Percussive Piling (GW-TM) issued under the Noise Control Ordinance (NCO) (Cap 400).

The sound level meters and calibrator used for the noise measurement, as listed in *Table 3.2*, complies with the IEC 651: 1979 and 804:1985 (Type 1) specifications. The calibration certificates of the sound level meters are appended in *Annex E*.

Table 3.2 Noise Monitoring Equipment

Monitoring Stations	Monitoring Equipment (Sound Level Meter and Calibrator)
NM2, NM6	<u>Calibrator</u> CEL 120 (S/N 3421612)
	Sound Level Meter
	CEL-633A (S/N 3521757)

Immediately prior to and following the noise measurements, the accuracy of the measurement equipment was checked using an acoustic calibrator generating a known sound pressure level at a known frequency.

Measurements were accepted as the calibration level from before and after the noise measurement agree to within 1.0 dB(A).

3.1.4 Event/Action Plan

Table 3.3 Action and Limit Levels for Construction Noise Monitoring

Noise Monitoring Location	Action Level	Limit Level, L _{eq(30mins), dB(A)}	Remark
NM2, NM6	When one documented complaint is received from any one of the sensitive receivers	75 (note)	Applicable during 0700 – 1900 hours on normal weekdays.

Notes:

- (a) Acceptable Noise Levels for Area Sensitivity Rating of A/B/C. Limit Level is reduced to 70dB(A) for schools and 65dB(A) during school examination periods.
- (b) If works are to be carried out during restricted hours, the conditions stipulated in the CNP issued by the NCA have to be followed.

The Event / Action Plan (EAP) for noise monitoring is presented in *Annex F*.

3.1.5 *Mitigation Measures*

The mitigation measures in accordance with the EP, EIA and EM&A Manual and their implementation status are presented in *Annex G*.

3.2 CULTURAL HERITAGE

3.2.1 *Vibration Monitoring*

In accordance with the EM&A Manual, vibration monitoring is required and the vibration control limits and vibration monitoring proposal are defined by a specialist for AMO's approval.

Baseline Monitoring

Baseline vibration monitoring was not conducted during the reporting period.

Vibration Monitoring for Demolition Works

As no demolition works were carried out, vibration monitoring for demolition works was not conducted during the reporting period.

Vibration Monitoring for Trial Piling and Pipe/Bored Piling Works

As no trial piling or pipe/bored piling works were carried out, vibration monitoring for trial piling and piling works was not conducted during the reporting period.

Vibration Monitoring for Other Construction Works

Vibration monitoring for specific construction works other than demolition works, trial piling works and pipe/bored piling works is also required in accordance with Building Department's requirement. The monitoring location is shown in *Annex L*. The number and location of monitoring location will depend on the location of the specific construction works. The vibration monitoring should be conducted for duration of 5 minutes on a daily basis (working day) at each vibration monitoring location.

Alert, Alarm and Action Levels

The Alert, Alarm and Action (AAA) Levels are to be implemented during the vibration monitoring and shown in *Table 3.4*.

Table 3.4 Alert, Alarm and Action (AAA) Levels for Vibration Monitoring

Instrument Type	Item Monitored	Alert Level	Alarm Level	Action Level
Vibration	Horizontal	2.0 mm/s	2.5 mm/s	3.0 mm/s
Monitoring	Movement			

The Event / Action Plan (EAP) for vibration monitoring is shown in *Table 3.5*.

Table 3.5 Event and Action Plan for Vibration Monitoring

Events	Action
Exceedance of Alert Level	Notify Management Contractor
Exceedance of Alarm Level	Notify Authorised Person/Resident Engineer
Exceedance of Action Level	Cease Works and submit mitigation

3.2.2 Mitigation Measures

Cultural heritage mitigation measures (including those for archaeology) in accordance with the EP, EIA and EM&A Manual were implemented by the Contractor and the implementation status is given in *Annex G*.

3.3 LANDSCAPE AND VISUAL MONITORING

In accordance with the EM&A Manual, inspections of affected trees were conducted by an experienced and appropriately trained arborist. All irregularities that deviate from the recommended tree protection measures or could impose deleterious impacts on the protected trees were reported. Besides, implementation of mitigation measures for landscape and visual resources recommended in the EIA Report were also monitored during the site inspection.

3.3.1 Mitigation Measures

Landscape and visual mitigation measures in accordance with the EP, EIA and EM&A Manual were implemented by the Contractor and the implementation status is given in *Annex G*.

3.4 Environmental Requirements in Contract Documents

The environmental requirements as specified in the contract documents were reviewed and were covered in the EIA's requirements.

4 IMPLEMENTATION STATUS ON ENVIRONMENTAL PROTECTION REQUIREMENTS

The Contractor has generally implemented the environmental mitigation measures (including those for archaeology) and requirements as stated in the EIA Report, the EP and EM&A Manual and the contract documents. The implementation status during the reporting period is summarized in *Annex G*.

Status of required submissions under the EP and EM&A Manual during the reporting period is presented in *Table 4.1*.

Table 4.1 Status of Required Submissions

Submission		Submission Date
EP Condition		
Condition 3.4	73rd Monthly EM&A Report	14 December 2017

5 MONITORING RESULTS

5.1 Noise

A total of 6 sets of 30-minute construction noise measurements were carried out at the monitoring stations (NM2 and NM6) during normal weekdays of the reporting period. The monitoring results together with graphical presentations are presented in *Annex H*. The local impacts observed near the monitoring stations of NM2 and NM6 were summarised below:

- NM2: construction noise from activities in the Project Site and traffic noise from Old Bailey Street.
- NM6: construction noise from activities in the Project Site and traffic noise from Chancery Lane.

No exceedance of the Limit Level of construction noise was recorded during the reporting period. The Action Level of construction noise (complaint received) was triggered once during the reporting period.

5.2 CULTURAL HERITAGE

5.2.1 Vibration Monitoring

Trial Piling and Piling works

No vibration monitoring was carried out for the trial piling and piling works as there were no piling works conducted during the reporting period.

Other Construction Works

Vibration monitoring carried out for other construction works during the reporting period are listed below:

• 24 vibration monitoring measurements for the structural addition and alteration works at Block 11.

The monitoring results are presented in *Annex L*.

All monitoring results were below the Alert/Alarm/Action Levels.

5.2.2 Heritage Site Audit

Heritage site audits were conducted on every working weekday in December 2017 by the Heritage Checker during the reporting period.

Major observations and recommendations during the site inspections were listed below:

• It was observed that workers were using inappropriate tool during paint removal at ground floor of Block 14. Brickwork was observed damaged. The Contractor was reminded to provide proper supervision for the works.

29 December 2017

• The historic screen from Block 10 was observed on the ground without protection and labelling. The Contractor was reminded to provide protection to the historic building fabric.

The Contractor was urged to follow-up the necessary rectification based on the inspection findings.

5.3 LANDSCAPE AND VISUAL

The tree inspection was conducted by the arborist on 1 December 2017 and major observations and recommendations in the reporting period are summarised in *Table 5.1*. The tree inspection report is contained in *Annex J*.

Table 5.1 Findings of Monthly Tree Inspection in the Reporting Period

Tree No.	Botanical Name	Overall Health Arborist's Observations / Condition Recommendations	
Tree -5	Mangifera indica	Good	No further action required.
Tree -6	Aleurites moluccana	Fair	• Leaves on the crown are rather sparse.
			 Four pits near the planter were created for ventilation purpose for the tree.
			 Exposed roots have been wrapped with hessian clothes.
			 Keep monitoring on the growth of the tree.
Tree-7	Aleurites moluccana	Fair	 Leaves on the crown are rather sparse.
			 Four pits near the planter were created for ventilation purpose for the tree.
			 Exposed roots have been wrapped with hessian clothes.
			 Keep monitoring on the growth of the tree.
Tree-8	Plumeria rubra	Good	 No further action required.
Tree-9	Araucaria cunninghamia	Good	No further action required.
Tree-11	Dracaena marginata	Fair	 Withered leaves were observed on the tree.
			The Contractor should closely

Tree No.	Botanical Name	Overall Health Condition	Arborist's Observations / Recommendations	
			monitor the growth of the tree especially during the nearby renovation works are in progress.	
			 Some litter was observed at the planter. The Contractor was reminded to remove the litter from the planter. 	

5.4 WASTE MANAGEMENT

Wastes generated from this Project include inert construction and demolition (C&D) materials and non-inert C&D materials. Non-inert C&D materials were made up of wastes such as general refuse and mixed construction waste. With reference to relevant handling records and trip tickets of this Project, the quantities of different types of waste generated in the reporting period are summarised in *Table 5.2*. No metal, paper/cardboard packaging or plastic waste was recycled during the reporting period. No chemical waste was collected by licenced chemical waste collector during the reporting period.

Table 5.2 Quantities of Waste Generated from the Project

Month / Year	Quantity						
	C&D C&D		Chemical Waste		Recycled materials		
	Materials (inert) ^(a)	Materials (non-inert) (b)	Solid	Liquid	Paper/cardboard	Plastics	Metals
December 2017	86.17 tonnes (c)	106.77 tonnes (d)	0 kg	0 L	0 kg	0 kg	0 kg

Notes:

- (a) Inert C&D materials include bricks, concrete, building debris, rubble and excavated soil.
- (b) Non-inert C&D materials include general refuse and mixed construction waste which were disposed of at landfill site and/or sorting facilities.
- (c) 86.17 tonnes of inert C&D materials were sent to Chai Wan Public Fill Barging Point.
- (d) 106.77 tonnes of non-inert C&D materials were disposed of at SENT Landfill.

6 ENVIRONMENTAL SITE INSPECTION

Joint environmental site inspection was conducted by the representatives of the Contractor, IEC and the ET in the reporting period on 19 December 2017. There was no non-compliance recorded during the site inspection.

Follow-up Actions for the Last Site Audit

• The lock for the chemical waste store has been replaced.

Observations and Recommendations of this Reporting Month

- A number of chemical drums were observed without drip tray outside Block 14. The Contractor was reminded to provide drip trays for the chemical drums;
- The Contractor was reminded to ensure all wastewater generated from the site would be treated prior to discharge to the stormwater drainage system.

7 ENVIRONMENTAL NON-CONFORMANCE

7.1 SUMMARY OF MONITORING EXCEEDANCE

No exceedance of the Limit Level of construction noise or Alert, Alarm and Action Levels of vibration was recorded during the reporting period. The Action Level of construction noise (complaint received) was triggered once during the reporting period.

7.2 SUMMARY OF ENQUIRY

No enquiry was recorded during the reporting period.

7.3 SUMMARY OF NON-COMPLIANCE

No environmental non-compliance event was recorded during the reporting period. No non-compliance report related to the character defining elements, historic buildings and structures was issued during the reporting period.

7.4 SUMMARY OF ENVIRONMENTAL COMPLAINT

One complaint was received during the reporting period. The complaint investigation report and the cumulative number of complaints are presented in *Annex K*.

7.5 SUMMARY OF ENVIRONMENTAL SUMMONS AND SUCCESSFUL PROSECUTION

No summons/prosecution was received during the reporting period.

8 FUTURE KEY ISSUES

8.1 KEY ISSUES FOR THE COMING MONTH

Construction works at the CPS site have resumed except for Block 4. Works to be undertaken for the coming monitoring period are summarised in *Table 8.1*.

Table 8.1 Construction Works to be Undertaken in the Coming Month

Work to be Undertaken

- Sitewide hard landscape construction;
- Timber elements repair and replacement at Blocks 3, 9, 10, 14 and 17;
- Fitting out works at Blocks 1, 3, 8, 9, 10, 11, 12, 14, 17, 19 and Old Bailey Wing;
- Metal works repair at Blocks 1, 3, 9, 10, 12, 17 and 19;
- External façade repair at Blocks 3, 10, 12 and 13;
- E&M fixing at Blocks 1, 3, 9, 10, 11, 12, 13, 14, 15, Arbuthnot Wing and Old Bailey Wing;
- Footbridge construction; and
- Structural enhancement works at Block 1, 3, 8, 9, 10 and 14.

Potential environmental impacts arising from the above construction activities are mainly associated with dust, construction noise, site runoff and waste management.

8.2 MONITORING SCHEDULE FOR THE NEXT MONTH

The tentative schedule of noise monitoring for the next reporting period is presented in *Annex D*.

8.3 CONSTRUCTION PROGRAMME FOR THE NEXT MONTH

The most updated construction programme for the Project is presented in *Annex I*.

9 CONCLUSIONS

The *Environmental Monitoring and Audit (EM&A) Report* presents the EM&A works undertaken during the period from 1 to 31 December 2017 in accordance with EM&A Manual and the requirement under EP-408/2011/C.

No exceedance of the Limit Level of construction noise was recorded at designated monitoring stations during the reporting period. The Action Level of construction noise (complaint received) was triggered once during the reporting period.

No exceedance of Alert, Alarm and Action Levels of vibration was recorded during the reporting period.

No enquiry was received during the reporting period.

No environmental non-compliance event was recorded during the reporting period. No non-compliance report related to the character defining elements, historic buildings and structures was issued during the reporting period.

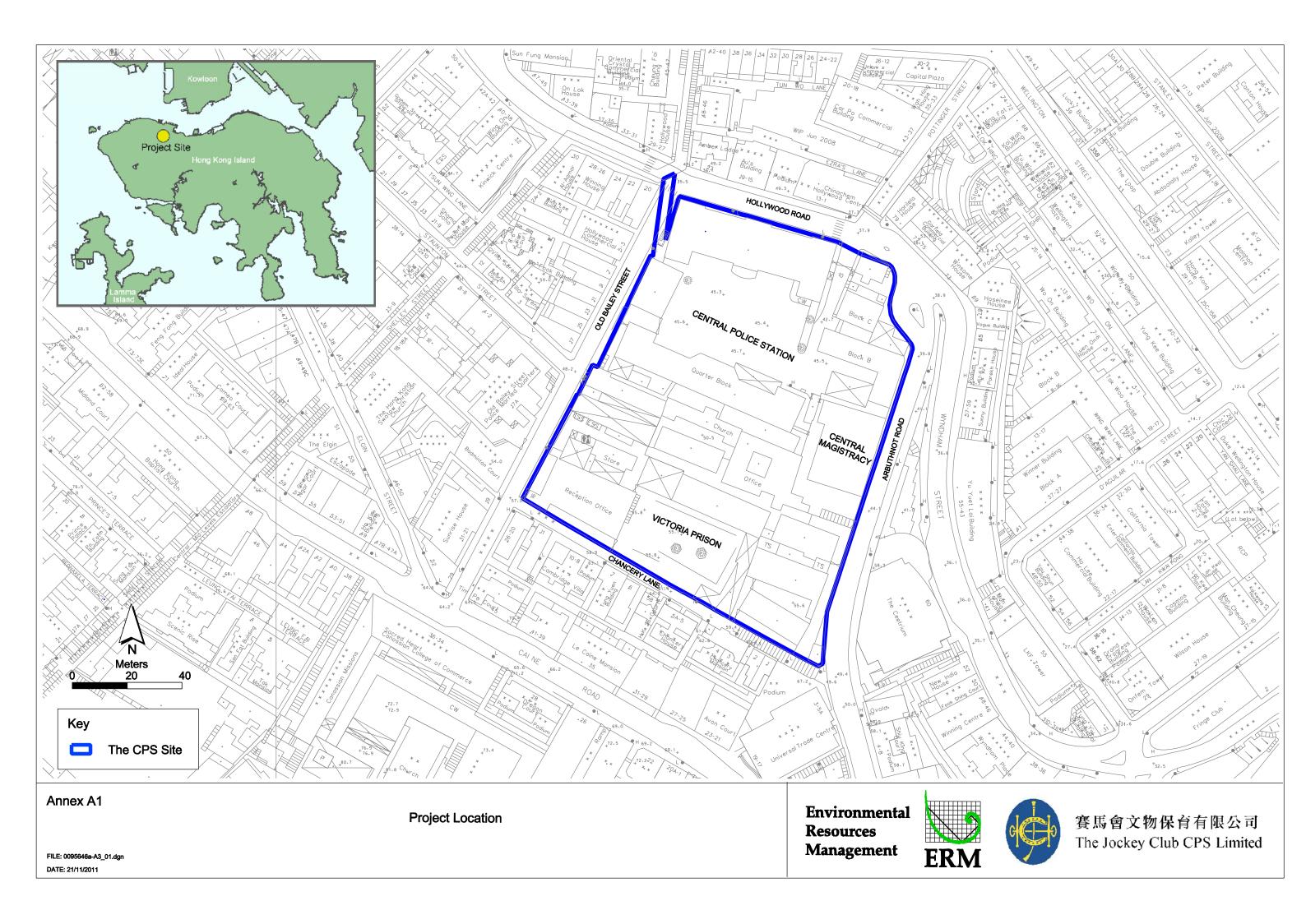
One complaint was received during the reporting period.

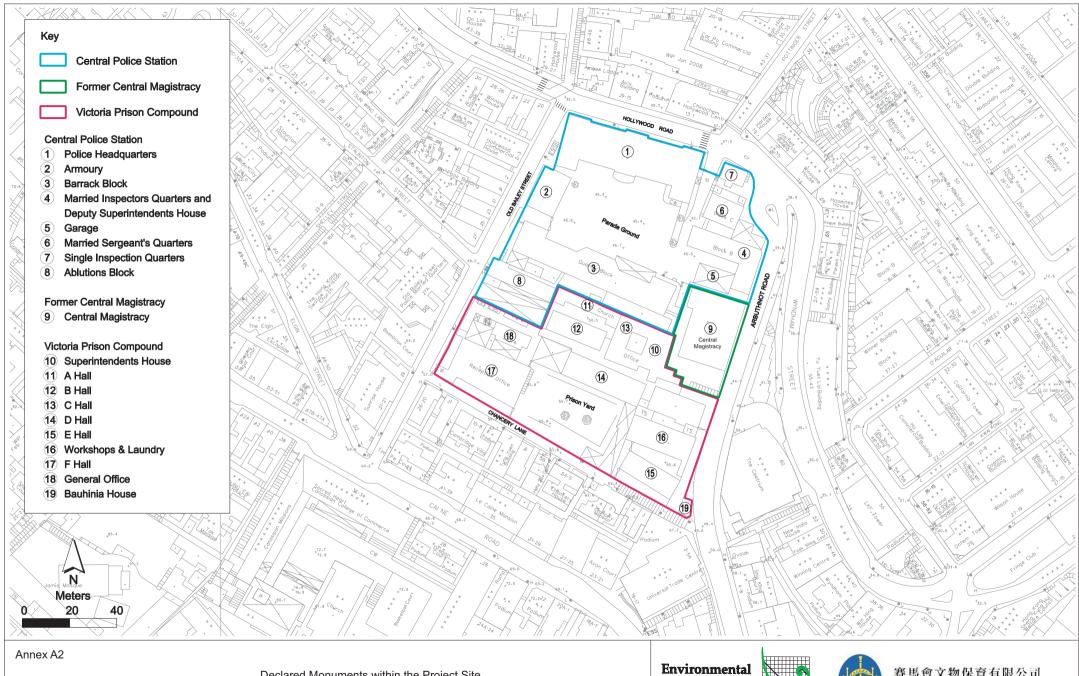
No summons/prosecution was received during the reporting period.

The ET will keep track on the EM&A programme to ensure compliance of environmental requirements and the proper implementation of all necessary mitigation measures.

Annex A

Locations of Works Areas and the Surroundings





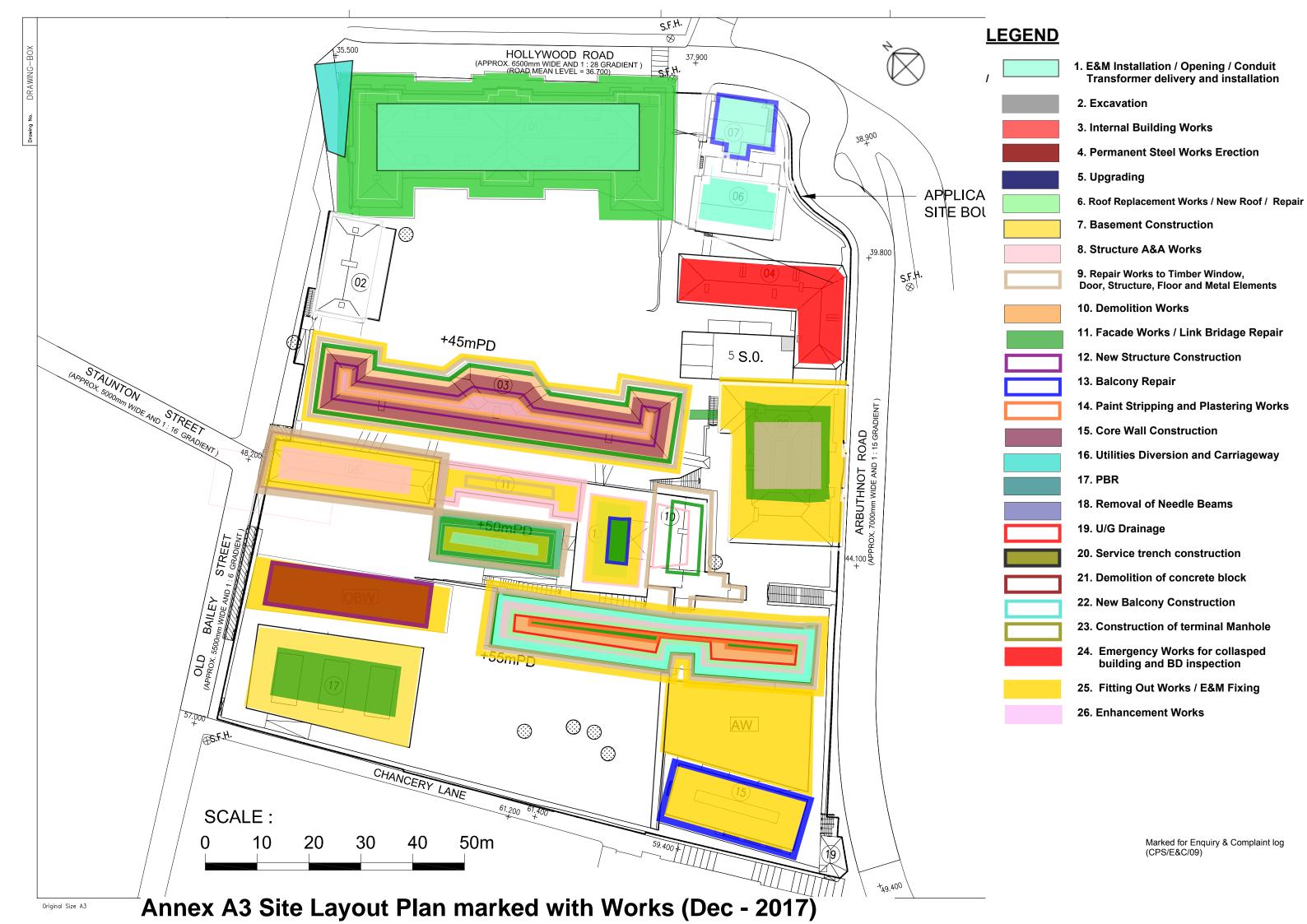
FILE: 0095646b1-A3.dgn DATE: 07/12/2011

Declared Monuments within the Project Site

Resources Management

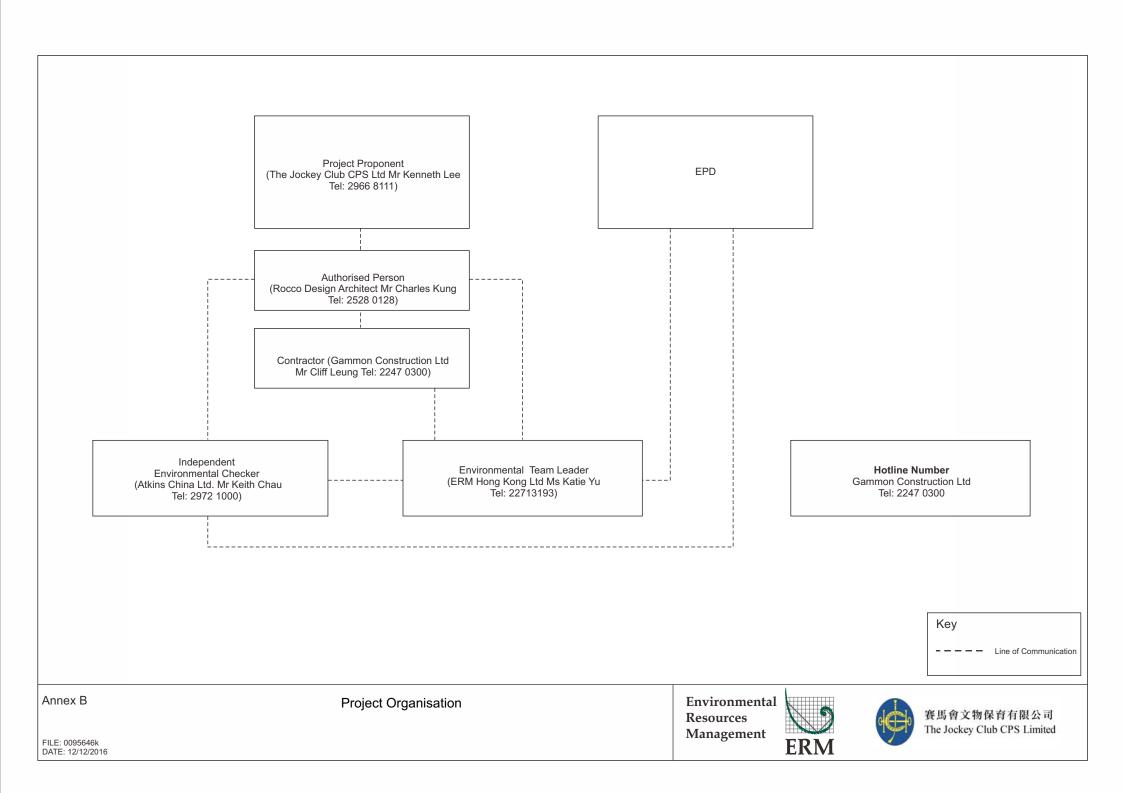






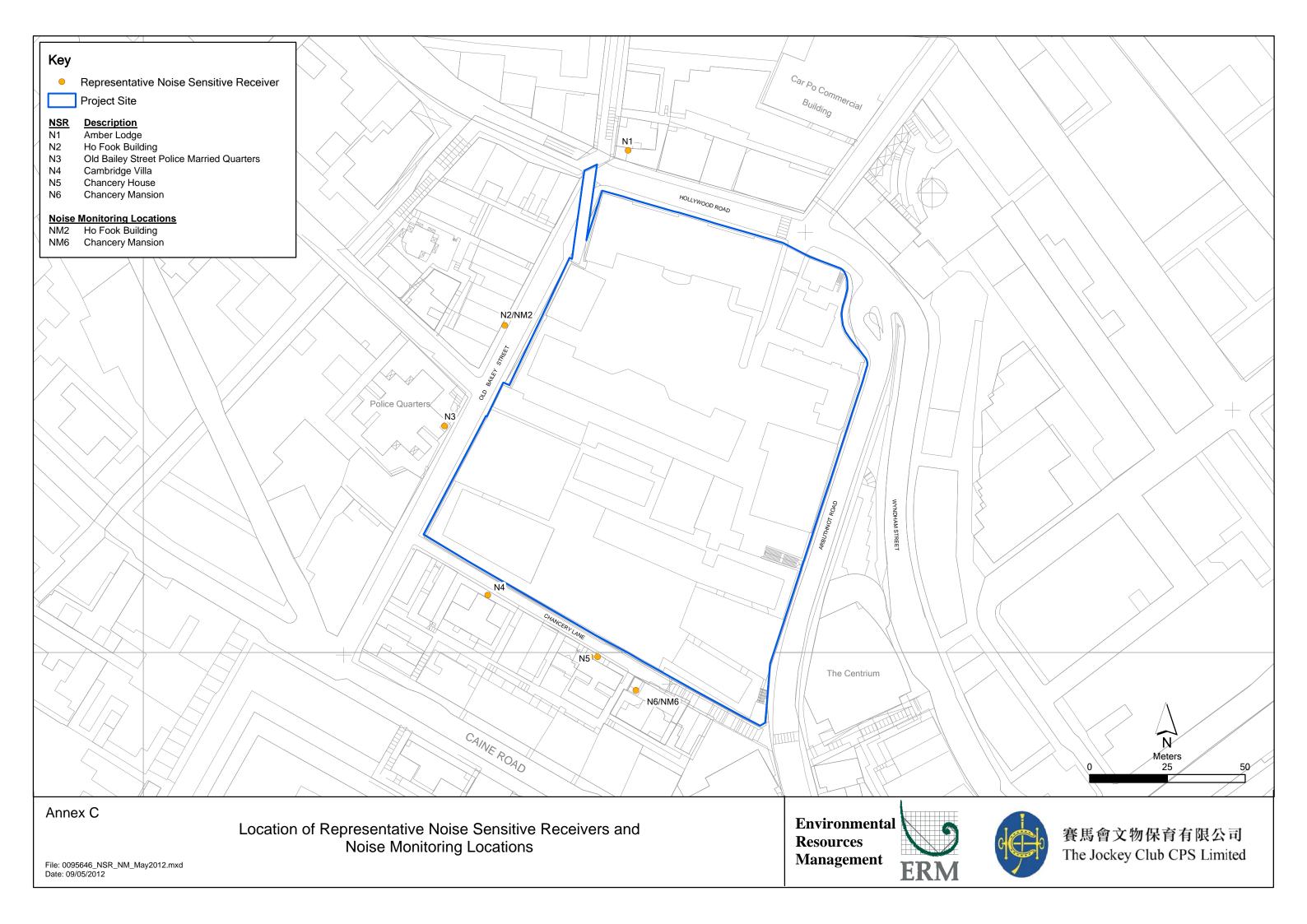
Annex B

Project Organization Chart and Contact Detail



Annex C

Locations of Noise Monitoring Stations and Noise Sensitive Receivers



Annex D

Monitoring Schedule of the Reporting Period and Next Month

Central Police Station Compound Conservation and Revitalisation (Ho Fook Building - NM2 & Chancery Mansion - NM6) Monitoring Schedule for Reporting Month - December 2017

Sunday	Monday	Tuesday	Wednesday	Thursday	Friday	Saturday
					01-Dec	02-Dec
03-Dec	04-Dec	05-Dec	06-Dec	07-Dec	08-Dec	09-Dec
	Noise Monitoring at NM2 & NM6				Noise Monitoring at NM2 & NM6	
10-Dec	11-Dec	12-Dec	13-Dec	14-Dec	15-Dec	16-Dec
				Noise Monitoring at NM2 & NM6		
17-Dec	18-Dec	19-Dec	20-Dec	21-Dec	22-Dec	23-Dec
			Noise Monitoring at NM2 & NM6			Noise Monitoring at NM2 & NM6
24-Dec	25-Dec	26-Dec	27-Dec	28-Dec	29-Dec	30-Dec
	Public Holiday	Public Holiday			Noise Monitoring at NM2 & NM6	
31-Dec						

Central Police Station Compound Conservation and Revitalisation (Ho Fook Building - NM2 & Chancery Mansion - NM6) Monitoring Schedule for Next Reporting Month - January 2018

Sunday	Monday	Tuesday	Wednesday	Thursday	Friday	Saturday
	01-Jan	02-Jan	03-Jan	04-Jan	05-Jan	06-Jan
	Public Holiday			Noise Monitoring at NM2 & NM6		
07-Jan	08-Jan	09-Jan	10-Jan	11-Jan	12-Jan	13-Jan
			Noise Monitoring at NM2 & NM6			
14-Jan	15-Jan	16-Jan	17-Jan	18-Jan	19-Jan	20-Jan
		Noise Monitoring at NM2 & NM6				
21-Jan	22-Jan	23-Jan	24-Jan	25-Jan	26-Jan	27-Jan
	Noise Monitoring at NM2 & NM6				Noise Monitoring at NM2 & NM6	
28-Jan	29-Jan	30-Jan	31-Jan			

Annex E

Calibration Reports for Calibrators and Sound Level Meters



Sun Creation Engineering Limited

Calibration and Testing Laboratory

Certificate of Calibration 校正證書

Certificate No.:

C176743

證書編號

ITEM TESTED / 送檢項目 (Job No. / 序引編號: IC17-2654) Date of Receipt / 收件日期: 14 November 2017

Description / 儀器名稱

Acoustic Calibrator

Manufacturer / 製造商

Casella

Model No. / 型號 Serial No./編號

CEL-120/1 3421612

Supplied By / 委託者

Envirotech Services Co.

Room 113, 1/F, My Loft, 9 Hoi Wing Road, Tuen Mun,

New Territories, Hong Kong

TEST CONDITIONS / 測試條件

Temperature / 溫度 :

Relative Humidity / 相對濕度 :

 $(55 \pm 20)\%$

Line Voltage / 電壓 :

TEST SPECIFICATIONS / 測試規範

Calibration check

DATE OF TEST / 測試日期

2 December 2017

TEST RESULTS / 測試結果

The results apply to the particular unit-under-test only.

The results do not exceed manufacturer's specification.

The results are detailed in the subsequent page(s).

The test equipment used for calibration are traceable to National Standards via:

- The Government of The Hong Kong Special Administrative Region Standard & Calibration Laboratory
- Agilent Technologies / Keysight Technologies
- Rohde & Schwarz Laboratory, Germany
- Fluke Everett Service Center, USA

Tested By

測試

K C Lee

Certified By

核證

H C Chan Engineer

Date of Issue

4 December 2017

簽發日期

The test equipment used for calibration are traceable to the Nation Standards as specified in this certificate. This certificate shall not be reproduced except in full, without the prior written approval of this laboratory

本證書所載校正用之測試器材均可溯源至國際標準。局部複印本證書需先獲本實驗所書面批准。

Sun Creation Engineering Limited - Calibration & Testing I aboratory

c o 4F, Tsing Shan Wan Exchange Building, 1 Hing On Lane, Tuen Mun, New Territories, Hong Kong 輝創工程有限公司 - 校正及檢測實驗所

c/o 香港新界屯門興安里一號青山灣機樓四樓

Tel/電話: 2927 2606 Fax 傳真: 2744 8986 F-mail 電郵: callab a suncreation.com

Website 網址: www.suncreation.com

Page 1 of 2



Sun Creation Engineering Limited

Calibration and Testing Laboratory

Certificate of Calibration

校正證書

Certificate No.: C176743

證書編號

The unit-under-test (UUT) was allowed to stabilize in the laboratory for over 12 hours before the commencement of the test.

2. The results presented are the mean of 3 measurements at each calibration point.

3. Test equipment:

Equipment ID

CL130

CL281 TST150A Description

Universal Counter

Multifunction Acoustic Calibrator Measuring Amplifier

Certificate No.

C173864 PA160023

C161175

4. Test procedure: MA100N.

5. Results:

Sound Level Accuracy

UUT	Measured Value	Mfr's Spec.	Uncertainty of Measured Value
Nominal Value	(dB)	(dB)	(dB)
94 dB, 1 kHz	94.0	± 0.25	± 0.2
114 dB, 1 kHz	114.1		

Frequency Accuracy

UUT Nominal Value	Measured Value	Mfr's	Uncertainty of Measured Value
(kHz)	(kHz)	Spec.	(Hz)
1	1.000 0	$1 \text{ kHz} \pm 5 \text{ Hz}$	± 0.1

Remark: The uncertainties are for a confidence probability of not less than 95 %.

Note:

Only the original copy or the laboratory's certified true copy is valid.

The values given in this Certificate only relate to the values measured at the time of the test and any uncertainties quoted will not include allowance for the equipment long term drift, variations with environment changes, vibration and shock during transportation, overloading, mis-handling, or the capability of any other laboratory to repeat the measurement. Sun Creation Engineering Limited shall not be liable for any loss or damage resulting from the use of the equipment.

The test equipment used for calibration are traceable to the Nation Standards as specified in this certificate. This certificate shall not be reproduced except in full, without the prior written approval of this laboratory

本證書所載校正用之測試器材均可溯源至國際標準。 局部複印本證書需先獲本實驗所書面批准。



Sun Creation Engineering Limited

Calibration and Testing Laboratory

Certificate of Calibration 校正證書

Certificate No.:

C176744

證書編號

ITEM TESTED / 送檢項目 (Job No. / 序引編號: IC17-2654) Date of Receipt / 收件日期: 14 November 2017

Description / 儀器名稱

Sound Level Meter

Manufacturer / 製造商

Casella

Model No. / 型號 Serial No. / 編號 CEL-633A

Supplied By / 委託者

3521757 Envirotech Services Co.

Room 113, 1/F, My Loft, 9 Hoi Wing Road, Tuen Mun,

New Territories, Hong Kong

TEST CONDITIONS/測試條件

Temperature / 温度 : (23

 $(23 \pm 2)^{\circ}$ C

Relative Humidity / 相對濕度 :

 $(55 \pm 20)\%$

Line Voltage / 電壓 : --

TEST SPECIFICATIONS / 測試規範

Calibration check

DATE OF TEST / 測試日期

2 December 2017

TEST RESULTS / 測試結果

The results apply to the particular unit-under-test only.

The results do not exceed manufacturer's specification.

The results are detailed in the subsequent page(s).

The test equipment used for calibration are traceable to National Standards via:

- The Government of The Hong Kong Special Administrative Region Standard & Calibration Laboratory
- Agilent Technologies / Keysight Technologies
- Rohde & Schwarz Laboratory, Germany
- Fluke Everett Service Center, USA

Tested By

測試

K & Lee Engineer

Certified By

核證

Chan the Chan

H C Chan Engineer Date of Issue

4 December 2017

Chan 簽發日期

The test equipment used for calibration are traceable to the Nation Standards as specified in this certificate. This certificate shall not be reproduced except in full, without the prior written approval of this laboratory.

本證書所載校正用之測試器材均可測源至國際標準。局部複印本證書需先獲本實驗所書面批准。

Sun Creation Engineering Limited - Calibration & Testing Laboratory

co 4 F, Tsing Shan Wan Exchange Building, 1 Hing On Lane, Tuen Mun, New Territories, Hong Kong 輝創工程有限公司 - 校正及檢測實驗所

co香港新界屯門興安里一號青山灣機樓四樓

Tel/電話: 2927 2606 Fax/傳真: 2744 8986 F-mail 電

F-mail 電郵: callab a suncreation.com

Website 網址: www.suncreation.com



Sun Creation Engineering Limited

Calibration and Testing Laboratory

Certificate of Calibration 校正證書

Certificate No.:

C176744

證書編號

- 1. The unit-under-test (UUT) was allowed to stabilize in the laboratory for over 12 hours, and switched on to warm up for over 10 minutes before the commencement of the test.
- 2. Self-calibration using the Casella Acoustic Calibrator CEL-120/1, S/N: 3421612 was performed before the test.
- 3. The results presented are the mean of 3 measurement at each calibration point.
- 4. Test equipment:

Equipment ID

CL280

CL281

Description

40 MHz Arbitrary Waveform Generator Multifunction Acoustic Calibrator

Certificate No. C170048

PA160023

- 5. Test procedure: MA101N.
- 6. Results:
- 6.1 Sound Pressure Level

6.1.1 Reference Sound Pressure Level

UUT Setting		Applied Value		UUT	IEC 61672 Class 1
Time Weighting	Frequency Weighting	Level (dB)	Freq. (kHz)	Reading (dB)	Spec. (dB)
L_{F}	A	114.00	1	114.0	± 1.1

6.1.2 Linearity

UUT	Setting	Applie	Applied Value		
Time Weighting	Frequency Weighting	Level (dB)	Freq. (kHz)	Reading (dB)	
L_F	A	114.00	1	114.0 (Ref.)	
		104.00		103.9	
		94.00		93.8	

IEC 61672 Class 1 Spec. : \pm 0.6 dB per 10 dB step and \pm 1.1 dB for overall different.

6.2 Time Weighting

UUT Setting		Applie	d Value	UUT	IEC 61672 Class 1	
Time Weighting	Frequency Weighting	Level (dB)	Freq. (kHz)	Reading (dB)	Spec. (dB)	
L_{F}	A	114.00	1	114.0	Ref.	
L_{S}				114.0	± 0.3	

The test equipment used for calibration are traceable to the Nation Standards as specified in this certificate. This certificate shall not be reproduced except in full, without the prior written approval of this laboratory

本證書所載校正用之測試器材均可測源至國際標準。局部複印本證書需先獲本實驗所書面批准。

Sun Creation Engineering Limited Calibration & Testing Laboratory

cio 4 F. Tsing Shan Wan Exchange Building, 1 Hing On Lane, Tuen Mun. New Territories, Hong Kong 輝創工程有限公司 - 校正及檢測實驗所

c'o 香港新界屯門興安里一號青山灣機樓四樓

Tel/電話: 2927 2606 Fax 傳真: 2744 8986

E-mail 電郵: callab a suncreation.com Website 網址: www.suncreation.com



Sun Creation Engineering Limited

Calibration and Testing Laboratory

Certificate of Calibration 校正證書

Certificate No.: C176744

證書編號

6.3 Frequency Weighting

6.3.1 A-Weighting

UUT	Setting	App	lied Value	UUT	IEC 61672 Class 1
Time Weighting	Frequency Weighting	Level (dB)	Freq.	Reading (dB)	Spec. (dB)
L_{F}	A	94.00	63 Hz	87.7	-26.2 ± 1.5
			125 Hz	97.8	-16.1 ± 1.5
			250 Hz	105.3	-8.6 ± 1.4
			500 Hz	110.8	-3.2 ± 1.4
			1 kHz	114.0	Ref.
			2 kHz	115.2	$+1.2 \pm 1.6$
			4 kHz	114.9	$+1.0 \pm 1.6$
			8 kHz	112.6	-1.1(+2.1; -3.1)
			12.5 kHz	108.4	- 4.3(+3.0; -6.0)

6.3.2 C-Weighting

UUT	Setting	App	lied Value	UUT	IEC 61672 Class 1				
Time Weighting	Frequency Weighting	Level (dB)	Freq.	Reading (dB)	Spec. (dB)				
L_{F}	C	94.00	63 Hz	113.2	-0.8 ± 1.5				
			125 Hz	113.8	-0.2 ± 1.0				
			250 Hz	114.0	0.0 ± 1.0				
			500 Hz	114.0	0.0 ± 1.0				
			1 kHz	114.0	Ref.				
			2 kHz	113.8	-0.2 ± 1.0				
							4 kHz	113.1	-0.8 ± 1.0
			8 kHz	110.7	-3.0 (+1.5; -3.0)				
			12.5 kHz	106.5	-6.2 (+3.0 ; -6.0)				

The test equipment used for calibration are traceable to the Nation Standards as specified in this certificate. This certificate shall not be reproduced except in full, without the prior written approval of this laboratory.

本證書所載校正用之測試器材均可溯源至國際標準。局部複印本證書需先獲本實驗所書面批准。



Sun Creation Engineering Limited

Calibration and Testing Laboratory

Certificate of Calibration 校正證書

Certificate No.: C176744

證書編號

Remarks: - UUT Microphone Model No.: CEL-251 & S/N: 1950

- Mfr's Spec. : IEC 61672 Class 1

- Uncertainties of Applied Value : 114 dB : 63 Hz - 125 Hz : \pm 0.45 dB

250 Hz - 500 Hz : $\pm 0.40 \text{ dB}$ 1 kHz : $\pm 0.30 \text{ dB}$ 2 kHz - 4 kHz : $\pm 0.45 \text{ dB}$ 8 kHz : $\pm 0.55 \text{ dB}$

12.5 kHz : \pm 0.80 dB

 $\begin{array}{lll} 104 \ dB & : 1 \ kHz & : \pm 0.10 \ dB \ (Ref. \ 114 \ dB) \\ 94 \ dB & : 1 \ kHz & : \pm 0.10 \ dB \ (Ref. \ 114 \ dB) \\ \end{array}$

Note:

Only the original copy or the laboratory's certified true copy is valid.

The values given in this Certificate only relate to the values measured at the time of the test and any uncertainties quoted will not include allowance for the equipment long term drift, variations with environment changes, vibration and shock during transportation, overloading, mis-handling, or the capability of any other laboratory to repeat the measurement. Sun Creation Engineering Limited shall not be liable for any loss or damage resulting from the use of the equipment.

The test equipment used for calibration are traceable to the Nation Standards as specified in this certificate. This certificate shall not be reproduced except in full, without the prior written approval of this laboratory.

本證書所載校正用之測試器材均可溯源至國際標準。 局部複印本證書需先獲本實驗所書面批准。

⁻ The uncertainties are for a confidence probability of not less than 95 %.

Annex F

Event / Action Plans for Noise

Annex F Event and Action Plan for Noise

Event	Action								
	Environmental Team (ET)		dependent Environmental tecker (IEC)	A	uthorised Person (AP)	C	ontractor		
Action Level	 Notify IEC and Contractor; Carry out investigation; Report the results of investigation to the IEC, AP and Contractor; Discuss with the Contractor and formulate remedial measures; Increase monitoring frequency to check mitigation effectiveness. 	3.	Review the analysed results submitted by the ET; Review the proposed remedial measures by the Contractor and advise the AP accordingly; Supervise the implementation of remedial measures.	 2. 3. 4. 	Confirm receipt of notification of failure in writing; Notify Contractor; Require Contractor to proposed remedial measures for the analysed noise problem; Ensure remedial measures are properly implemented.	1.	Submit noise mitigation proposals to IEC; Implement noise mitigation proposals.		
Limit Level	 Identify source; Inform IEC and AP; Repeat measurements to confirm findings; Increase monitoring frequency; Carry out analysis of Contractor's working procedures to determine possible mitigation to be implemented; Inform IEC, AP and EPD the causes and actions taken for the exceedances; Assess effectiveness of Contractor's remedial actions and keep IEC, EPD and AP informed of the results; If exceedance stops, cease additional monitoring. 	2.	Discuss amongst AP, ET, and Contractor on the potential remedial actions; Review Contractors remedial actions whenever necessary to assure their effectiveness and advise the AP accordingly; Supervise the implementation of remedial measures.	 1. 2. 3. 4. 5. 	Confirm receipt of notification of failure in writing; Notify Contractor; Require Contractor to propose remedial measures for the analysed noise problem; Ensure remedial measures properly implemented; If exceedance continues, consider what portion of the work is responsible and instruct the Contractor to stop that portion of work until the exceedance is abated.	 1. 2. 3. 4. 5. 	Take immediate action to avoid further exceedance; Submit proposals for remedial actions to IEC within 3 working days of notification; Implement the agreed proposals; Resubmit proposals if problem still not under control; Stop the relevant portion of works as determined by the AP until the exceedance is abated.		

Annex G

Summary of Implementation Status

Annex G Implementation Schedule for Environmental Protection Measures

EIA Ref.	EM&A Ref.	Recommended Mitigation Measures	Location	When to Implement the Measure	Status
Cultura	al Heritag	ge			
S3.9.1	S3.2.6	Subject to the outcome of the archaeological investigation, if archaeological deposits are identified to be impacted by the proposed development, appropriate mitigation measures will be recommended and agreed with AMO.	In accordance with the recommendations in the Archaeological Action Plan (AAP) issued on 21 Dec 11 and approved on 30 Dec 11 by AMO	During detailed design and construction	V
S3.9.2	S3.3.1	Vibration Monitoring A baseline condition survey and baseline vibration impact will be conducted by a specialist for the approval of AMO and Buildings Department prior to commencement of the construction works to define the vibration control limits and recommend a vibration monitoring proposal for the concerned historic buildings and structures in and outside CPS for AMO's prior approval before commencement of the construction works.	Historic buildings and structures in CPS, the granite walls at Old Bailey Street and the proposed Grade 3 historic building (No. 20 Hollywood Road)	During detailed design and construction	√
S3.9.2	\$3.3.3	Compliance of the Approved Measures and Auditing Staff training by an experience building conservation expert or relevant competent person(s) in the environmental team of the project should be provided to the on-site staffs, contractors, sub-contractors and workers of the project before commencement of works to ensure their full understanding of the approved protection schedule, restoration proposal and work methodologies related to cultural heritage, and their respective responsibilities in the implementation of the environmental protection measures. Regular site audit for cultural heritage should be carried out in the construction phase by an experience building conservation expert in the environmental team ("the Heritage Checker") to investigate the site practice of the contractors and workers and their compliance of the approved work methodologies with respect of conservation works, mitigations for cultural heritage and any related works. A detailed	Whole site	Prior to and during construction	♦

EIA Ref.	EM&A Ref.	Recommended Mitigation Measures	Location	When to Implement the Measure	Status
		proposal of the regular audit such as methodology (e.g. performance and monitoring indicators, control tools, frequency of the audit, etc.) and the conservation professionals to be engaged should be agreed with AMO prior to work commencement. The Heritage Checker shall also attend the regular site meetings with AMO and report the compliance and effectiveness of the mitigation measures for cultural heritage.			
S3.9.3	53.3.4	Archival Recording An archival recording should be conducted to provide a detailed reference for the update of the Conservation Management Plan and inventory of historical features of the monuments, the preparation of asbuilt drawings showing the condition of the historic buildings and structures after the completion of the construction works. These archival records will be a reference source for future maintenance of the character defining elements, conservation of the monuments, interpretation and conservation education of the Site. The archival recording shall include but not limit to the video and photographic recording on the detailed process of the repair trials for different kinds of historical features, conservation works of character defining elements and historic fabrics of the monuments, and a written records of any new changes to the detailed design made in the construction phase illustrate with photos and drawings. A full set of the archives records (including both hard and soft copies) should be submitted to the AMO for approval after the work completion for record purpose. Any new findings related to the conservation of built heritage in the Site identified during the detailed design stage and construction phases shall be properly recorded in details for notification to the AMO and update of the Conservation Management Plan.	Whole Site	During detailed design, construction and prior to operation	N/A – Archival recording will be conducted at later stage.
S3.7.3	-	General Construction Methods Prior to the commencement of the modification/refurbishment works at an existing building or structure (e.g. masonry walls near the Old Bailey Wing), a site survey will be carried out by the design team, and all building dimensions and levels of the building/structure shown will be	Whole site	During construction	At around 10:05pm on 29 May 2016, the northwest corner of Block 4 partially collapsed. The collapsed area includes northwest corner roof, west elevation façade wall, north elevation façade wall west part, 1/F and 2/F verandah west part, 2/F

EIA Ref.	EM&A Ref.	Recommended Mitigation Measures	Location	When to Implement the Measure	Status
		checked and confirmed by the contractor. Non-percussive piling methods will be adopted for the construction of the foundation for the new buildings. Protective and precaution measures to the existing buildings and structure adjacent to the work area (including the proposed Grade 3 historic building (No. 20 Hollywood road) and the granite boundary walls between the Ablutions Block of the police station (building no. 08) and the General Office of the prison area (building no. 18) which is adjacent to the new construction of the Old Bailey Wing and for an old granite walls at Old Bailey Street within 15m from the new construction) shall be provided to avoid damage to the existing features and to safeguard the structural integrity during the course of construction. Small scale handheld pneumatic tools with minimal vibration impact to the existing buildings/ structures are selected so as to have a better logistic and handling at the existing buildings and structures, which usually have only narrow working areas. In cases of the local demolition of structural elements, demountable platforms will be erected to temporarily support the affected area and divert the loading from above to avoid instability and create excessive cracking and settlement of the building/structure.			west balcony, floor structure in room 04/5/03. Temporary propping has been undertaken to prevent further collapse. Construction works have resumed except Block 4.
\$3.7.1 & 3.7.2	2	Implementation and update of the Conservation Management Plan (CMP). Any new findings related to the conservation of the built heritage in the site identified during the detailed design and construction stage shall be properly recorded in details for the notification to the AMO and update in the CMP. After the construction, a cartographic and photographic recording on the restored historic buildings, historic features and the site shall be conducted and the following records shall be included into the CMP as appendices for updating and record purpose: • one set of measured drawings and photographic records showing the as-built condition of historic buildings and structures; and • an updated inventory list of the historic features together with the cross referenced location plans and photo records. One set of updated CMP shall be submitted to the AMO for approval before the operation stage of the project.	Whole site	During detailed design, construction, post-construction and operation	√- CMP was implemented during the reporting month. There were no updates for the CMP.

EIA Ref.	EM&A Ref.	Recommended Mitigation Measures	Location	When to Implement the Measure	Status
Landsca	пре & Visı	al	<u> </u>	<u> </u>	
S4.7.27	-	In-situ Tree Protection - Cordon Zone (CZ) Cordon off each tree along its drip line (below the crown) with a chain-link fencing of 2.5 m height with padlocked gate, allowing limited access to area only to authorized persons. The base of the perimeter fence will be sealed up to 30 cm height to ensure that no construction drainage water will enter. If grouting is to be conducted less than 5 m from the edge of the CZ, a waterproof membrane will be installed below the ground to a depth of 1.5 m on the outer edge of the CZ to prevent the subsurface lateral movement of contaminated construction wastewater from intruding the soil inside the CZ.	Whole site	During construction	The chain-link fencing for the retained trees has been removed to enable the laying of floor slab and repairing of the planters. A tree protection zone around the planter of each tree has been provided. Barricades are set up for Tree 6, 7, 8 and 9 and the barricaded zone is clear of construction materials or equipment. The vicinity of Tree 5 is also clear of construction materials or equipment. A temporary shelter has been erected around Tree 11. No major construction works in the vicinity of the trees or within the CPS site are being carried out.
S4.7.2	-	All edges of the CZ that will be affected by excavation will undergo root pruning by a trained arborist or horticulturist, in advance of the earth work. The entire affected length of the CZ, plus 3 m additional length at both ends, shall be designated as the root pruning segment (RPS). The require trench will be opened manually in the RPS, be 1.5 m deep and 1 m wide, and closed on the same day after pruning with a good soil mix. All roots with a diameter >20 mm encountered in the course of trench opening shall be cut flushed with the inner wall of the trench. If the RPS exceeds one-quarter of the CZ circumference, the root pruning should be conducted in two stages. Each phase will tackle half of the RPS length. After the first phase, the tree will be allowed to recuperate for not less than four months before the second phase root pruning is conducted. The RPS shall be protected by sheet piles along the outer edge. The rig that installs the piles and the associated operations shall not intrude into the CZ or injure the protected tree.	Whole site	During construction	N/A – no root pruning has been conducted yet
S4.7.2	-	In-situ Tree Protection - Foliage cleansing system A sprinkler cleansing system will be installed either in the crown of the	Whole site	During construction	N/A – The sprinkler cleansing system has been removed as major dust-generating works within the

EIA Ref.	EM&A Ref.	Recommended Mitigation Measures	Location	When to Implement the Measure	Status
		tree or at a suitable location on an adjacent building to provide the means to wash the foliage of the accumulated dust when necessary, particularly in the dry season.			CPS site have been completed.
S4.7.2	S4	In-situ Tree Protection - Monthly inspection Monthly inspection of affected trees by an experienced and appropriately trained arborist or horticulturist using Form 1 – Tree Group Inspection Form and Form 2 – Tree Risk Assessment Form developed by Development Bureau (http://www.trees.gov.hk/en/doc/TRAGuideline_July2010version_combine.pdf) or a form designed by a tree expert and approved by Tree Management Office. All irregularities that deviate from the recommended tree protection measures, or could impose deleterious impacts on the protected trees, must be reported to the authorized person or the tree expert within two days.	Whole site	During construction	√
S4.7.2	-	<u>Light Control</u> Control of night-time lighting shall be implemented to minimise impact to adjacent VSRs.	Whole site	During construction and operation	V
S4.7.2	S4	A new planting site has been identified for compensatory tree planting in the Parade Ground. The planting is to compensate for felling of T10 and T10a. The existing tree site will be enlarged to become a wide tree strip to accommodate the compensatory trees. The entire strip of land that accommodates T1 to T4 should be revamped to improve the soil condition for future tree growth. The new tree strip should be 4 m wide and covered by porous unit pavers to permit the entry of rain and irrigation water and air exchange between the soil and the atmosphere. The unit pavers should be supported by small columns to create a vault-like structure so as to avoid compaction of the underlying soil due to pedestrian trampling. The unit pavers will be movable to provide access to the soil	At identified compensatory tree planting location at the Parade Ground	During detailed design and construction	$\sqrt{}$ - Planters of the compensatory trees are being built in the Parade Ground during the reporting period.

EIA Ref.	EM&A Ref.	Recommended Mitigation Measures	Location	When to Implement the Measure	Status	
		underneath so that fertilizers and conditioners could be added on a regular basis. The air conditioner unit currently located near the proposed planting site should also be removed. This new tree planting site should also be provided with proper irrigation.				
		Pursuant to the "Environment, Transport and Works Bureau Technical Circular (Works) No. 3/2006 Tree Preservation", the compensation ratio should preferably be 1:1 according to trunk girth. An aggregate DBH of the new trees would be 60cm, the rate of compensation is beyond the requirements				
		The replacement trees should be planted in accordance with the requirement of the landscape proposal approved by the Planning Department.				
S4.7.2	S4	Existing Granite Revetment Wall The inner stone face along the southern wall of the Site shall be preserved to its original historical appearance.	Inner Southern Wall	During detailed design and construction	√	
S4.7.2	-	New, Patterned, High Quality, Concrete Custom Pavers should replace most of the existing paving in the open spaces.	Whole site	During detailed design and construction	√ ·	
S4.7.2	S4	In-situ Tree Protection - Quarterly inspection Quarterly Inspection of affected and newly planted trees by an experienced and appropriately trained arborist or horticulturist using Form 1 – Tree Group Inspection Form and Form 2 – Tree Risk Assessment Form developed by Development Bureau (http://www.trees.gov.hk/en/doc/TRAGuideline_July2010version_combine.pdf) or a form designed by a tree expert and approved by Tree Management Office for a period of 12 months after construction.	Whole site	During post construction and operation	N/A – The quarterly inspection will be conducted at later stage.	

EIA Ref.	EM&A Ref.	Recommended Mitigation Measures	Location	When to Implement the Measure	Status
S5.9	-	 The following site practices should be followed during the construction of the Project: Only well-maintained plant will be operated on-site and plant will be serviced regularly during the construction phase; Silencers or mufflers on construction equipment will be utilised and will be properly maintained during the construction phase; Mobile plant, if any, will be sited as far away from NSRs as possible; Machines and plant (such as trucks) that may be in intermittent use will be shut down between work periods or will be throttled down to a minimum; Plant known to emit noise strongly in one direction will, wherever possible, be orientated so that the noise is directed away from the nearby NSRs; and Material stockpiles and other structures will be effectively utilised, wherever practicable, in screening noise from on-site construction activities. 	Whole Site	During construction	
S5.9	-	Noise insulating sheet would be adopted for certain PME (eg drill rig, excavator for demolition of existing structures, etc). The noise insulating sheet should be deployed such that there would be no opening or gaps on the joints.	Whole Site	During construction	
S5.9	-	Use temporary noise barriers to mitigate the noise impact arising from the construction works, particularly for low-rise NSRs. Movable noise barriers of 3 m in height with skid footing should be used and located within a few metres of stationary plant and mobile plant such that the line of sight to the NSR is blocked by the barriers. The length of the barrier should be at least five times greater than its height. The noise barrier material should have a superficial surface density of at least 7 kg m ⁻² and have no openings or gaps.	Whole Site	During construction	√ ·
S5.9	-	Use quiet PME as far as practicable to mitigate the construction noise impact.	Whole Site	During construction	√
S5.9	-	Scheduling of construction activities with identified grouping of PMEs.	Whole Site	During construction	√

EIA Ref.	EM&A Ref.	Recommended Mitigation Measures	Location	When to Implement the Measure	Status
S5.11	S5	Weekly noise monitoring will be undertaken at the representative NSRs N2 Ho Fook Building and N5 Chancery House. Monthly site audits will be conducted to ensure that the recommended mitigation measures are properly implemented during the construction stage.	Whole Site	During construction	√ ·
Air Qu	ality				
S6.8.1	-	Dust control measures stipulated in the <i>Air Pollution Control</i> (<i>Construction Dust</i>) <i>Regulation</i> will be implemented during the construction phase to control the potential fugitive dust emissions.	Whole Site	During construction	√
S6.8.1	-	In particular: Temporary stockpiles of dusty materials will be either covered entirely by impervious sheets; placed in an area sheltered on the top and three sides; or sprayed with water to maintain the entire surface wet at all the time.	Whole Site	During construction	1
S6.8.1	-	Impervious sheet will be provided for skip hoist for material transport.	Whole Site	During construction	√
S6.8.1	-	Vehicle washing facilities will be provided at the designated vehicle exit points.	Whole Site	During construction	√
S6.8.1	-	Every vehicle will be washed to remove any dusty materials from its chassis and wheels immediately before leaving the worksite.	Whole Site	During construction	√
S6.8.1	-	Road sections between vehicle-wash areas and vehicular entrances will be paved.	Whole Site	During construction	√ ·
S6.8.1	-	The load carried by the trucks will be covered entirely to ensure no dust emission from the vehicles.	Whole Site	During construction	√ ·
S6.8.1	-	Hoarding of not less than 2.4m high from ground level will be provided along the Project Site boundary adjoining a road where the new buildings (Old Bailey Wing and Arbuthnot Wing) will be constructed.	Whole Site	During construction	√
S6.8.1	-	Stockpiles of more than 20 bags of cement, dry pulverised fuel ash and dusty construction materials will be covered entirely by impervious sheeting sheltered on top and 3-sides.	Whole Site	During construction	√
S6.8.1	-	An effective dust screen will be provided to enclose scaffolding, if	Whole Site	During	$\sqrt{}$

EIA Ref.	EM&A Ref.	Recommended Mitigation Measures	Location	When to Implement the Measure	Status
		required, from the ground floor level of building for construction of superstructure of the new buildings.		construction	
S6.8.1	-	Impervious dust screen or sheeting will be implemented for demolition of structures and renovation of outer surfaces of structures that abuts or fronts open area accessible to the public to no less than 1m higher than the highest level of the structure being demolished.	Whole Site	During construction	√
S6.8.1	-	The area at which demolition work takes place will be sprayed with water or dust suppression chemical immediately prior to, during and immediately after the demolition activity.	Area for Demolition Work	During construction	√ ·
S6.8.1	-	ULSD will be used for all construction plant on-site.	Whole Site	During construction	√
S6.8.1	-	The engine of the construction equipment or trucks during idling will be switched off.	Whole Site	During construction	V
S6.8.1	-	Site practices such as regular maintenance and checking of construction equipment deployed on-site will be conducted to avoid any black smoke emissions and to minimise gaseous emissions.	Whole Site	During construction	N/A – Not observed.
S6.10	S3.2	Monthly environmental site audits to ensure that appropriate dust control measures are properly implemented and good construction site practices are adopted throughout the construction period.	Whole Site	During construction	√ ·
Water (Quality			I	
S7.6	-	Channels, earth bunds or sand bag barriers will be provided on site to direct stormwater to silt removal facilities. The design of silt removal facilities will make reference to the guidelines in <i>Appendix A1</i> of <i>ProPECC PN 1/94</i> . All drainage facilities and erosion and sediment control structures will be inspected on a regular basis and maintained to confirm proper and efficient operation at all times and particularly during rainstorms. Deposited silt and grit will be removed regularly.	Whole Site	During construction	
S7.6	-	All drainage facilities and erosion and sediment control structures will be regularly inspected and maintained to ensure proper and efficient operation at all times and particularly following rainstorms. Deposited silt and grit will be removed regularly and disposed of.	Whole Site	During construction	N/A – Not observed.

EIA Ref.	EM&A Ref.	Recommended Mitigation Measures	Location	When to Implement the Measure	Status
S7.6	-	Measures will be taken to reduce the ingress of stormwater into excavation areas. If the excavation of the concrete foundation is to be carried out in wet season, they will be dug and backfilled in short sections wherever practicable. Water pumped out from trenches or foundation excavations will be discharged into stormwater drains via silt removal facilities.	Whole Site	During construction	N/A – Not observed.
S7.6	-	Open stockpiles of excavated and demolition materials will be covered with tarpaulin or similar fabric during rainstorms. Measures will be taken to prevent the washing away of residues, chemicals or debris into any drainage system.	Whole Site	During construction	V
S7.6	-	Manholes (including newly constructed ones) will always be adequately covered and temporarily sealed so as to prevent silt, construction materials or debris being washed into the drainage system.	Whole Site	During construction	N/A – Not observed.
S7.6	-	Precautions will be taken when a rainstorm is imminent or forecasted, and actions to be taken during or after rainstorms are summarised in Appendix A2 of <i>ProPECC PN 1/94</i> . Particular attention will be paid to the control of silty surface runoff during storm events.	Whole Site	During construction	N/A – Not observed.
S7.6	-	All temporary and permanent drainage pipes and culverts provided to facilitate runoff discharge will be adequately designed for the controlled release of stormwater flows. All sediment traps will be regularly cleaned and maintained. The temporary diverted drainage will be reinstated to the original condition when the construction work has finished or the temporary diversion is no longer required.	Whole Site	During construction	N/A – Not observed.
S7.6	-	Vehicle and plant servicing areas, vehicle washing bays and lubrication bays will, as far as possible, be located within roofed areas. The drainage in these covered areas will be connected to foul sewers via a petrol interceptor.	Whole Site	During construction	N/A – Not observed.
S7.6	-	Oil leakage or spillage will be contained and cleaned up immediately. Waste oil will be collected and stored for recycling or disposal.	Whole Site	During construction	N/A – Not observed.
S7.6	-	Waste streams classifiable as chemical wastes will be properly stored, collected and treated.	Whole Site	During construction	V
S7.6	-	All fuel tanks and chemical storage areas will be provided with locks and be sited on paved areas.	Whole Site	During construction	V

EIA Ref.	EM&A Ref.	Recommended Mitigation Measures	Location	When to Implement the Measure	Status
S7.6	-	The storage areas will be surrounded by bunds with a capacity equal to 110% of the storage capacity of the largest tank to prevent spilled oil, fuel and chemicals from reaching the receiving waters.	Whole Site	During construction	V
S7.6	-	The Contractors will prepare guidelines and procedures for immediate clean-up actions following any spillages of oil, fuel or chemicals.	Whole Site	During construction	√
S7.6	-	Surface runoff from bunded areas will pass through oil/grease traps prior to discharge to the stormwater system	Whole Site	During construction	N/A – Not observed.
S7.6	-	The stormwater discharge from the site will be monitored as part of the routine monitoring under the WPCO licence, if applicable.	Whole Site	During construction	N/A – Not observed.
S7.6	-	The existing toilet facilities of the CPS will be available to the construction workforce. The sewage will be discharged to the public sewer.	Whole Site	During construction	V
S7.8	S5.2	Monthly site audits of the works areas will be carried out during the construction phase to monitor the environmental performance of the Project and to enable prompt actions to rectify any malpractice which may give rise to water pollution problem.	Whole Site	During construction	√
	Manageme	nt			
S8.5	S6.3.1 & Table 6.1	General The Contractor shall apply for and obtain all the necessary waste disposal permits or licences are obtained prior to the commencement of the construction works.	Whole Site	During construction	
S8.5	-	Management of Waste Disposal The construction contractor will open a billing account with the EPD. Every construction waste or public fill load to be transferred to the Government waste disposal facilities such as public fill reception facilities, sorting facilities, landfills will require a valid "chit" which contains the information of the account holder to facilitate waste transaction recording and billing to the waste producer.	Whole Site	During construction	N.
S8.5	S6.2	A trip-ticket system will also be established to monitor the disposal of construction waste at landfill and to control fly-tipping. The trip-ticket	Whole Site	During construction	√

EIA Ref.	EM&A Ref.	Recommended Mitigation Measures	Location	When to Implement the Measure	Status
		system will be included as one of the contractual requirements and implemented by the contractor.			
S8.5	S6 & Table 6.1	A recording system for the amount of wastes generated/recycled and disposed of will be established during the construction phase.	Whole Site	During construction	$\sqrt{}$
S8.5	S6.3	Reduction of Construction Waste Generation C&D material will be segregated on-site into public fill and construction waste and stored in different containers or skips to facilitate reuse of the public fill and proper disposal of the construction waste. Specific areas of the work site will be designated for such segregation and storage if immediate use is not practicable.	Whole Site	During construction	
S8.5	S6	<u>Chemical Waste</u> The contractor will register as a chemical waste producer with the EPD.	Whole Site	During construction and operation	V
S8.5	S6	 Containers used for storage of chemical waste shall: Be suitable for the substance they are holding, resistant to corrosion, maintained in a good condition, and securely closed; Have a capacity of less than 450 L unless the specifications have been approved by the EPD; and Display a label in English and Chinese in accordance with instructions prescribed in <i>Schedule 2</i> of the <i>Regulations</i>. 	Whole Site	During construction and operation	√
S8.5	S6	 Storage areas for chemical waste shall: Be clearly labelled and used solely for the storage of chemical waste; Be enclosed on at least 3 sides; Have an impermeable floor and bunding, of capacity to accommodate 110% of the volume of the largest container or 20% by volume of the chemical waste stored in that area, whichever is the greatest; Have adequate ventilation; Be covered to prevent rainfall entering (water collected within the bund must be tested and disposed of as chemical waste, if necessary); and 	Whole Site	During construction and operation	

EIA Ref.	EM&A Ref.	Recommended Mitigation Measures	Location	When to Implement the Measure	Status
		Be arranged so that incompatible materials are appropriately separated.			
S8.5	S6	A licensed contractor shall be employed to collect chemical waste for delivery to a licensed treatment facility.	Chemical Waste Treatment Centre at Tsing Yi	During construction and operation	V
S8.5	S6 & Table 6.1	General Refuse General refuse will be stored in enclosed bins separately from construction and chemical wastes. The general refuse will be delivered to the transfer station, separately from construction and chemical wastes, on a daily basis to reduce odour, pest and litter impacts.	Whole site	During construction	V
S8.5	S6	Recycling bins will be provided at strategic locations to facilitate recovery of aluminium can and waste paper from the Site. Materials recovered will be sold for recycling.	Whole site	During construction and operation	√
S8.5	S6	Staff Training At the commencement of the construction works, training will be provided to workers on the concepts of site cleanliness and on appropriate waste management procedures, including waste reduction, reuse and recycling.	Whole site	Commencement of construction	√
S8.7	S6.1 & 6.3	Monthly audits of the waste management practices will be carried out during the construction phases to determine if wastes are being managed in accordance with the recommended good site practices. The audits will examine all aspects of waste management including waste generation, storage, recycling, transport and disposal.	Whole site	During construction	√

Remark:

- √ Compliance of Mitigation Measures
- Compliance of Mitigation but need improvement
- x Non-compliance of Mitigation Measures
- ▲ Non-compliance of Mitigation Measures but rectified by Gammon Construction Ltd
- Δ Deficiency of Mitigation Measures but rectified by Gammon Construction Ltd
- N/A Not Applicable in Reporting Period

Annex H

Noise Monitoring Results

Annex H Noise Monitoring Results

Daytime Noise Monitoring Results

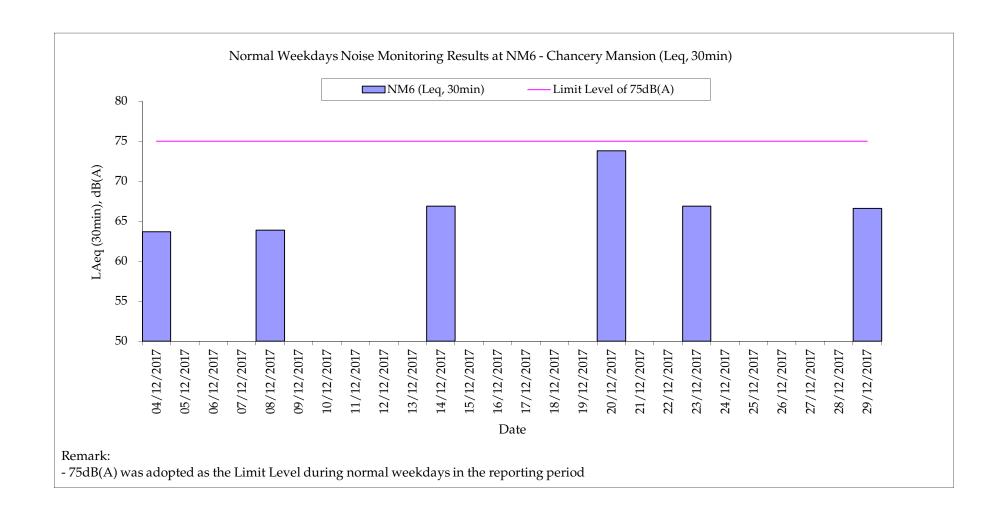
NM6 Chancery Mansion

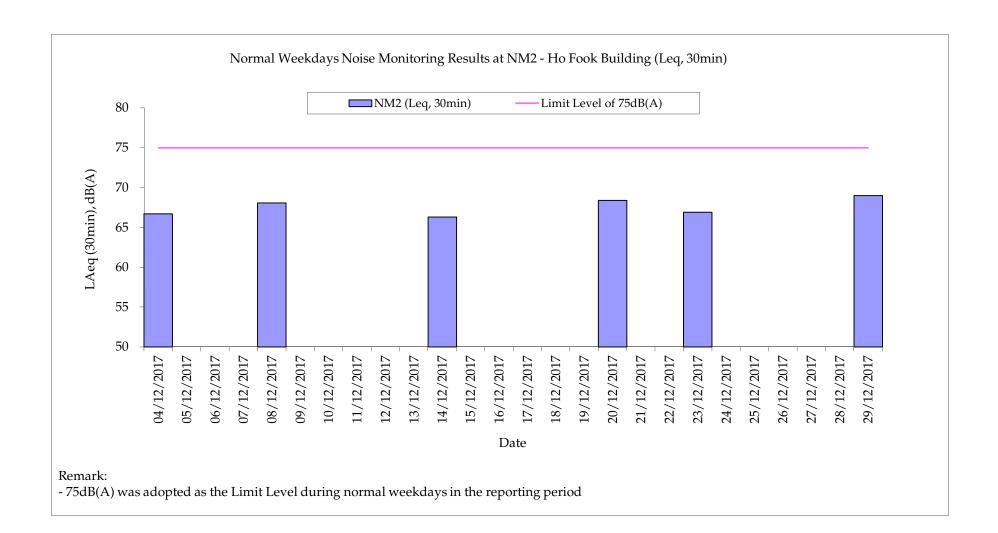
Date	Start Time	End Time	Weather	Noise	level (dB(A)), 30 min	Major Construction Noise Source(s) Observed	Other Noise Source(s)	Remarks	Wind Speed (m/s)	Noise Meter Model / ID	Calibrator Model / ID
				Leq	L10	L90		Observed		(,		
04-Dec-17	10:42	11:12	Sunny	63.7	65.2	61.8	Interior fitting (within the project site)	Traffic Noise	-	0.5	CEL-633A (S/N 3521757)	CEL-120 (S/N 3421612)
08-Dec-17	14:00	14:30	Sunny	63.9	65.4	61.5	Interior fitting (within the project site)	Traffic Noise	-	0.5	CEL-633A (S/N 3521757)	CEL-120 (S/N 3421612)
14-Dec-17	9:23	9:53	Fine	66.9	69.2	63.4	Interior fitting (within the project site)	Traffic Noise	-	0.3	CEL-633A (S/N 3521757)	CEL-120 (S/N 3421612)
20-Dec-17	13:10	13:40	Sunny	73.8	76.8	67.1	Breaking works, Interior fitting (within the project site)	Traffic Noise	-	0.5	CEL-633A (S/N 3521757)	CEL-120 (S/N 3421612)
23-Dec-17	8:30	9:00	Sunny	66.9	69.7	63.8	Interior fitting (within the project site)	Traffic Noise	-	0.5	CEL-633A (S/N 3521757)	CEL-120 (S/N 3421612)
29-Dec-17	10:40	11:10	Sunny	66.6	68.4	63.9	Interior fitting (within the project site)	Traffic Noise	-	0.3	CEL-633A (S/N 3521757)	CEL-120 (S/N 3421612)
			Min.	63.7								
			Max.	73.8								

NM2 Ho Fook Building

Date Start 1		End Time	Weather	Noise level (dB(A)), 30 min			Major Construction Noise	Other Noise		Wind Speed	Noise Meter	Calibrator
	Start Time			Leq	L10	L90	Source(s) Observed	Source(s) Observed	Remarks	(m/s)	Model / ID	Model / ID
04-Dec-17	16:02	16:32	Sunny	66.7	68.9	62.9	Interior fitting (within the project site)	Traffic noise	-	0.4	CEL-633A (S/N 3521757)	CEL-120 (S/N 3421612)
08-Dec-17	9:50	10:20	Sunny	68.1	70.5	64.5	Interior fitting (within the project site)	Traffic Noise	-	0.5	CEL-633A (S/N 3521757)	CEL-120 (S/N 3421612)
14-Dec-17	10:00	10:30	Fine	66.3	67.9	63.3	Interior fitting (within the project site)	Traffic Noise	-	0.3	CEL-633A (S/N 3521757)	CEL-120 (S/N 3421612)
20-Dec-17	13:50	14:20	Sunny	68.4	70.9	62.7	Interior fitting (within the project site)	Traffic Noise	-	0.2	CEL-633A (S/N 3521757)	CEL-120 (S/N 3421612)
23-Dec-17	9:07	9:37	Sunny	66.9	68.6	63.3	Interior fitting (within the project site)	Traffic Noise	-	0.5	CEL-633A (S/N 3521757)	CEL-120 (S/N 3421612)
29-Dec-17	10:00	10:30	Sunny	69.0	70.7	65.5	Interior fitting (within the project site)	Traffic Noise	-	0.3	CEL-633A (S/N 3521757)	CEL-120 (S/N 3421612)
			Min.	66.3								

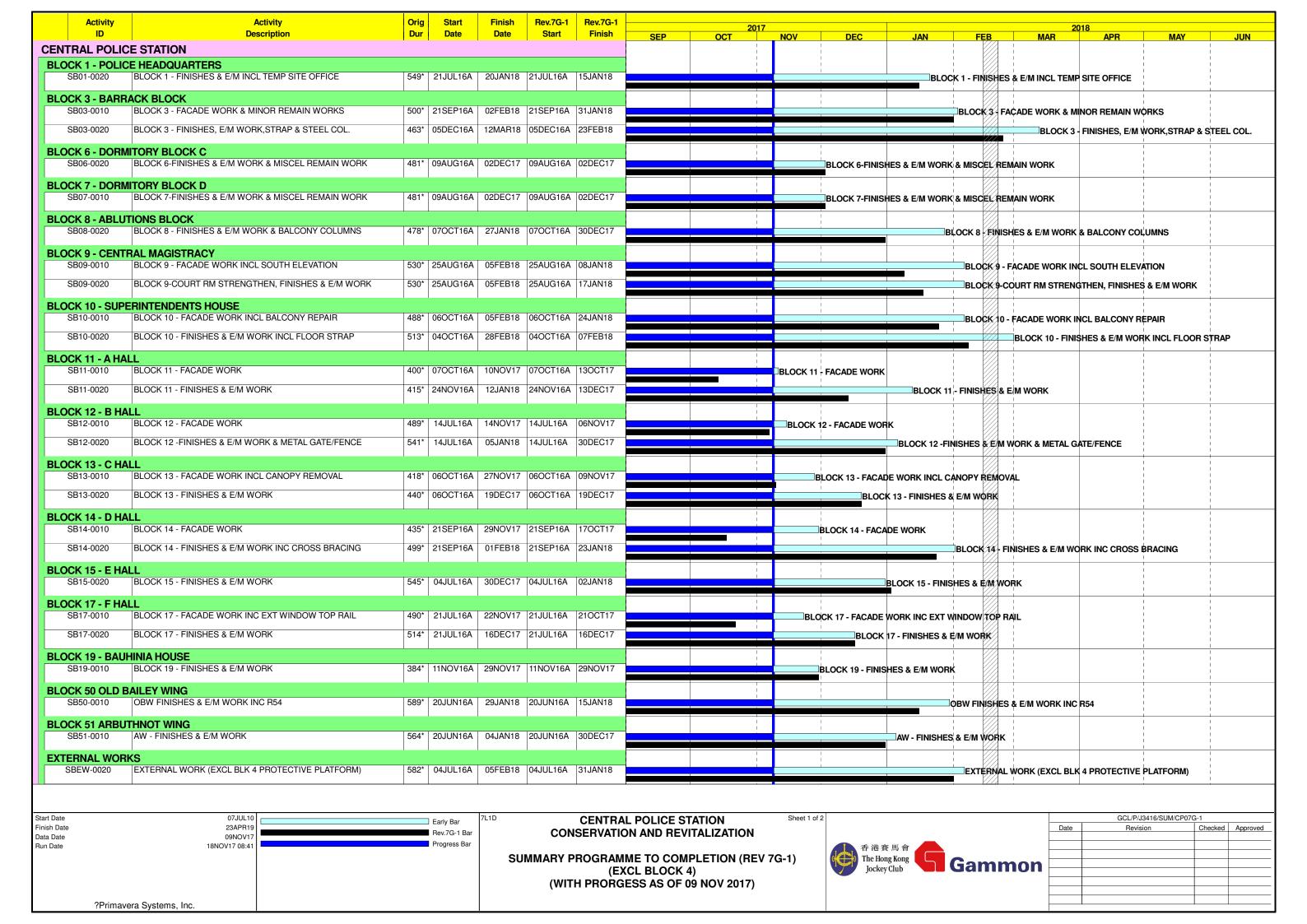
Min. 66.3 Max. 69.0

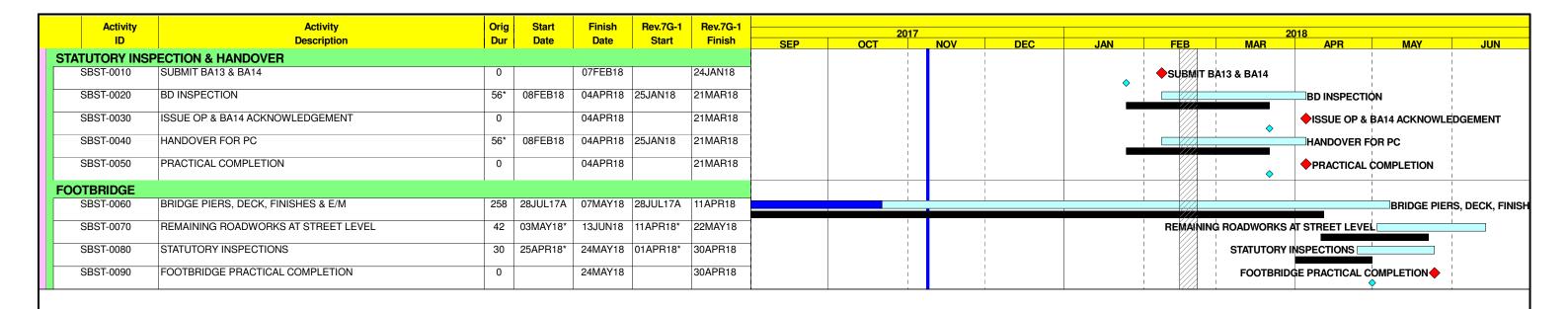


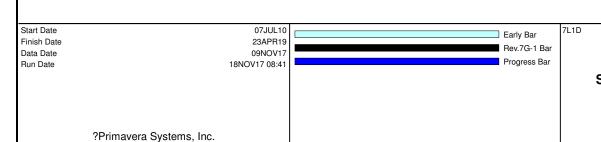


Annex I

Construction Programme for the Project








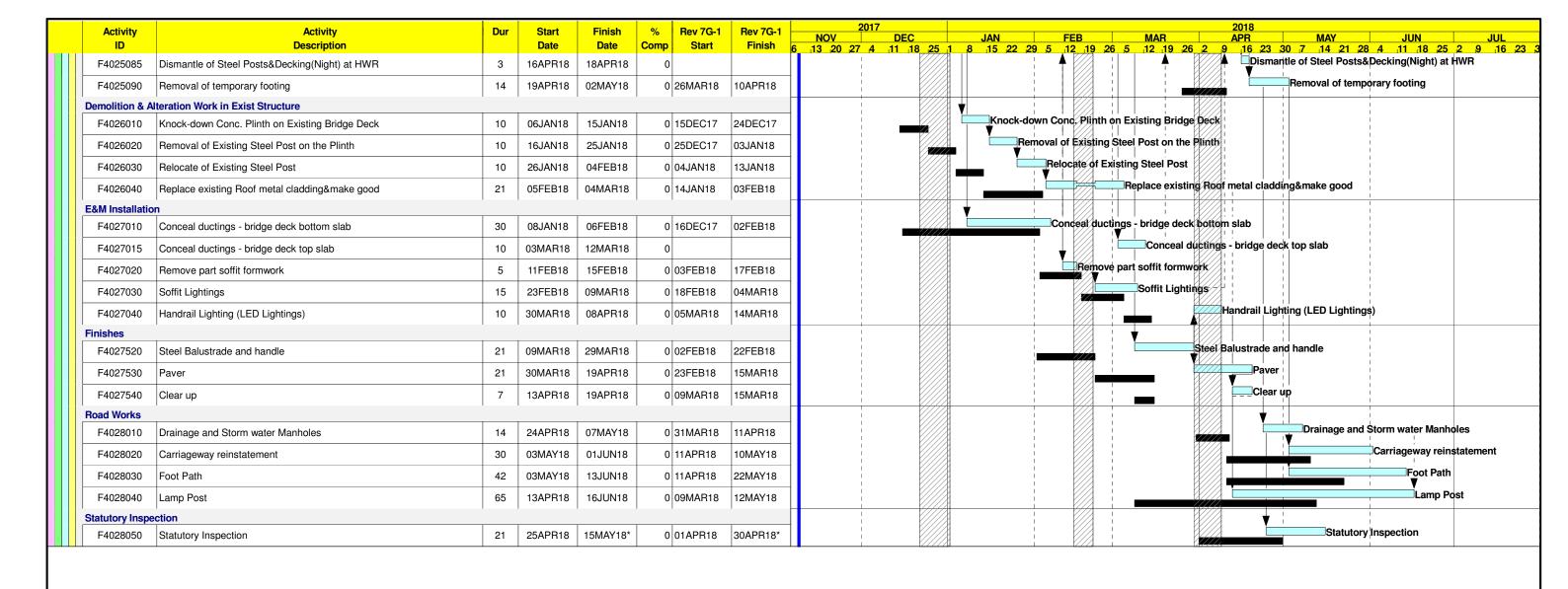
CENTRAL POLICE STATION
CONSERVATION AND REVITALIZATION

SUMMARY PROGRAMME TO COMPLETION (REV 7G-1)
(EXCL BLOCK 4)
(WITH PRORGESS AS OF 09 NOV 2017)



	GCL/P/J3416/SUM/CPU/C	ו-ג	
Date	Revision	Checked	Approved
		•	





 Start Date
 01JUL11

 Finish Date
 29JUN18

 Data Date
 09NOV17

 Run Date
 17NOV17 16:13

 Early Bar

 T1 Bar

 Progress Bar

 Critical Activity

?Primavera Systems, Inc.

CENTRAL POLICE STATION
REVISED TARGET CONSTRUCTION PROGRAMME FOR
FOOTBRIDGE
(WITH PROGRESS AS OF 09 NOV 2017)

(WITH OBJECTION FROM PUBLIC)



	GCL / P / J3416 /CP07G-1 (Footb	oridge)			
Date	Revision	Checked	Approved		
25MAR14	assume no objection from public				
28APR14	amend to account for public objections to Gazet				
22FEB16	programme reviewed				
23FEB16	revised to include comments				
14NOV16	revised to cater for Zone B planking				
17NOV16	revised after meeting on 17Nov2016				
24OCT17 revised					
31OCT17	revised		-		

Annex J

Tree Inspection Reports

R42442



Yan Wing (Hong Kong) Environment Management Limited

香港 新界 沙頭角 新樓街 15號 二樓

No. 15, San Lau Street, 1/F., Sha Tau Kok, N.T., Hong Kong

Tel: 9776 1987, 2486 2317 Fax: 2482 4667 E-mail: yanwinghk@netvigator.com

Our Ref.: YW/TP/GAMMON/2017/12/1

30th Dec. 2017

Gammon Construction Limited 28/F Devon House, TaiKoo Place 979 King's Road Tel. 2516 8823 Fax.2516 6260

Hong Kong

Attn: Mr. Cliff C.H. LEUNG, Ms. Oley C.T. WONG

Dear Madam/Sir,

Summary of Monthly Inspection Report for the Six Existing Trees at Central Police Station Compound for Dec. 2017 (Contract Ref. : J3416/400.4/D00025)

		C	Overall Health	
Tree	Botanical	Date of	Condition	
No.	Name	Inspection	Good/Fair/Poor	Comments and Recommendations
Tree-5	Mangifera	1.12.2017	Good	1. No further action is required.
	indica 芒果			
Tree-6	Aleurites	1.12.2017	Fair	1. Leaves on the crown are rather sparse.
	moluccana 石栗			2. Keep close monitoring on the growth of the tree.
Tree-7	Aleurites	1.12.2017	Fair	1. Leaves on the crown are rather sparse.
	moluccana 石栗			2. Keep close monitoring on the growth of the tree.
Tree-8	Plumeria rubra 紅雞蛋花	1.12.2017	Good	1. No further action is required.
Tree-9	Araucaria cunninghamia 花旗杉	1.12.2017	Good	1. No further action is required.



Tree-11	Dracaena	1.12.2017	Fair	1. Withered leaves still appear on the tree.	
	marginata			2. Keep monitoring on the growth of the tree especially	
	馬尾鐵			during the nearby renovation works are in progress	

Tree Inspection Reports and Tree Group Inspection Form (Form 1) are attached for your reference and record, please.

I should be much grateful if you could endorse the attached Invoice (No.1135) and fax it to my office at $2482\ 4667\ \text{Thank}$ you.

Yours faithfully

For and on behalf of Yan Wing (HK) Environment Management Ltd.

(WONG Pak Hay)

Contract Manager

FORM 1: TREE GROUP INSPECTION FORM 表格 1: 樹群檢查表格

C /\=\									
Company 公司:			Constructio		me of Tree Inspec			LAU Man Chung	
File Ref. 檔案編號: YW/TP/GAMMON/2017/12/2 Date of Inspection 巡查日期: December 1, 2017				Name of Endorsement Officer 覆核人員姓名: WONG Pak Hay					
			ecember 1, 2					·	
Project/Contract N	o.台約/工	_柱編號	: J34	16/400.4/D00025					
ocation Informa	ition 位置	置資料							
Location 地點:	Central I	Police Sta	ation Compo	und.	Nearby Utility Po	st No. 就近公月	用設施編號:		
Location Types 地點類別			Roadside	路旁		Community	Hall / Centre 社	高會堂 / 中心	
Address :			X Open sp				lanter 路旁花圃		
(tri-1				Exhibition Centre 展覽中心			Rain shelter / pavilion 避雨亭 / 涼亭		
可選多於一項)		1	=	nt 觀景台		Sitting out ar		, 1962.	
					in feb days	Sitting out an	ta 小忠庭		
			Walking /	nature trail 行山徑 / 自	目然徑				
			Others (p	lease specify)其他(濤詵	到):				
T T T	4°	. 44-1-141	Lderolest			4. 20. 1	• . ==	Elm - A Set La matrix	
eneral Tree Info				D C.	0 111 14			把不合適的刪除	
Main tree species in to or minority tree speci		of trees	. number	Range of tree height (m)	Overall health	Overall structural		ks (Any special tree	
i minority tree speci ignificant size	es 01		t species or	該樹種高度範圍	整體健康狀況 co	condition	condition, e.g. dying/dead, pest/disease problem and structural defects; and soil condition		
E群組內的主要樹種	重或樹幹	as a %	_	以		整體結構狀況			
阿徑或高度或樹冠軍		group			poor	(good, fair,	其他評語		
的樹種		該樹種	在群組內		好,良,差)	poor好,良,	(樹木狀况例	刘如:凋謝/枯樹/病蟲部	
Note 2)		的百份	·比/數目*			差)	或結構問題	夏 ;及泥土狀况)	
Mangifera indica	上 果	17%,	1 No.	16M	FAIR	GOOD	N.F.A.		
tanggera manca [_*	1770,	1110.	TOM	TAIR	ОООР		on the crown are rathe	
Aleurites molucc	ana						sparse.		
	石栗	32%	2 Nos.	10-13M	FAIR	FAIR		lose monitoring on the	
	40.0024						growth	of the two trees.	
Plumeria rubra	\$14 112 44	17%	1 No.	7M	GOOD	GOOD	N.F.A		
	維蛋花			7.1.2	0002	0002			
Araucaria unninghamia 🏾	比据长	17%	1 No.	13M	GOOD	GOOD	N.F.A.		
Dracaena	七块亿						Keen close r	nonitoring on the growt	
	尾鐵	17%	1 No.	8M	FAIR	FAIR	of the tree.	nomoring on the growt	
Tan Strata	y russy			Į.			or the tree.		
rget 目標									
ARGET (people of	r property	potential	lly affected by	tree/branch failure)	目標 (因樹木倒場	或枝條斷裂而受影	響的人或財產	9	
			x Yes 是	No 否					
	目標是否								
Ooes target exist?			Ves !	P V No 丕					
Ooes target exist? Can target be move	d?能否移	除目標?			- DN -				
Does target exist? Can target be move Can the use of site	ed?能否移 be restrict	除目標? ted?可否	否限制場地的	的使用? x Yes 爿	是 □ No 否				
ooes target exist? Can target be move can the use of site requency of use of	ed?能否移 be restrict f location	除目標? ted? 可? 使用該;	下限制場地的 地點的頻密和	的使用? x Yes 是 程度:					
Ooes target exist? Can target be move Can the use of site	ed?能否移 be restrict f location	除目標? ted? 可? 使用該;	下限制場地的 地點的頻密和	的使用? x Yes 是 程度:	是 □ No 否 requent use 經常使	用 🗌 Consta	nt use 恆常使	用	
Opes target exist? Can target be move Can the use of site requency of use of	ed?能否移 be restrict f location	除目標? ted? 可? 使用該;	下限制場地的 地點的頻密和	的使用? x Yes 是 程度:		用 🗌 Consta	nt use 恆常使	用	
Coes target exist? Can target be move Can the use of site requency of use of the coefficients of the coe	ed?能否移 be restrict f location 偶爾使用	除目標? ted?可? 使用該:	否限制場地的 地點的頻密和 ermittent us	的使用? x Yes 是程度: Ee 間歇使用 x Fr	equent use 經常使		nt use 恆常使	用	
ones target exist? In target be move In the use of site requency of use of Occasional use Contification of T	be restrict f location 偶爾使用	除目標? ted? 可否使用該: Into	否限制場地的 地點的頻密和 ermittent us dial Action	的使用? x Yes 是程度: se 間歇使用 x Fr	equent use 經常使		nt use 恆常使	用	
Does target exist? Can target be move Can the use of site requency of use of Occasional use entification of T 引下述樹木,以便	be restrict f location 偶爾使用 Trees for 宋取風險紛	除目標? ted? 可? 使用該: Into	否限制場地的 地點的頻密和 ermittent us dial Action 或進行詳細相	的使用? x Yes 是程度: se 間歇使用 x Fr	equent use 經常使	ent			
Can target exist? Can target be move Can the use of site requency of use of Occasional use entification of T Triples falling under	be restrict f location 偶爾使用 Trees for 采取風險総 r the follo	除目標? ted? 可? 使用該: Into	否限制場地的 地點的頻密和 ermittent us dial Action 或進行詳細格 riteria	的使用? x Yes 是程度: se 間歇使用 x Fr	equent use 經常使	ent Number of trees	Remedial ac	tion or detailed tree risk assessme	
Can target exist? Can target be move Can the use of site requency of use of Occasional use entification of T Triples falling under	be restrict f location 偶爾使用 Trees for 采取風險総 r the follo	除目標? ted? 可? 使用該: Into	否限制場地的 地點的頻密和 ermittent us dial Action 或進行詳細格 riteria	的使用? x Yes 是程度: se 間歇使用 x Fr	equent use 經常使	ent	Remedial ac		
Can target exist? Can target be move Can the use of site frequency of use of Occasional use entification of T III下述樹木,以便打 frees falling under	bd?能否移 be restrict f location 偶爾使用 Crees for 采取風險総 r the follo	除目標? ted? 可? 使用該。 Into Remed 缓減措施。 Dwing co 一項類別	否限制場地的 地點的頻密和 ermittent us dial Action 或進行詳細格 riteria	的使用? x Yes 是程度: se 間歇使用 x Fr n or Detailed Tre 對木風險評估	equent use 經常使 e Risk Assessm	ent Number of trees 樹木數量	Remedial ac	tion or detailed tree risk assessme	
Does target exist? Can target be move can the use of site requency of use of Occasional use entification of T D Trees Trees Occasional use	be restrict f location 偶爾使用 Trees for 采取風險総 The follo	除目標? ted? 可否使用該 使用該 Remec 減措施 wing cr 可類別	否限制場地的 地點的頻密和 ermittent us dial Action 或進行詳細格 riteria 則	的使用? x Yes 是程度: se 間歇使用 x Fr n or Detailed Tre 對木風險評估	equent use 經常使 e Risk Assessm	ent Number of trees	Remedial ac	tion or detailed tree risk assessme	
Does target exist? Can target be move Can the use of site Trequency of use of Occasional use entification of T III下述樹木,以便打 Trees falling under (1) Trees 投訴個	be restrict f location 偶爾使用 Trees for 宋取風險紛 r the folio 可或多於 on compl 國案中,結	除目標? ted? 可? 使用該: 使用該: Remed Wing cr 可類別 aint list 構或健康	否限制場地的 地點的頻密和 ermittent us dial Action 或進行詳細格 riteria 則 with structu 長問題的樹木	的使用? x Yes 是程度: se 間歇使用 x Fr n or Detailed Tre 對木風險評估	equent use 經常使e Risk Assessm	ent Number of trees 樹木數量 NII	Remedial ac	tion or detailed tree risk assessme	

NII

NII

屬木質脆弱品種並已達成熟期及有倒塌風險的樹木 (Note 1)

Trees growing in very stressful site conditions with failure potential

Tree with major defects or health problems

生長於非常擠壓環境而有倒塌風險的樹木 (Note 1)

有明顯缺陷或健康問題的樹木 (Note 1)

(3)

(4)

Signature of Tree Inspection Officer: Signature of Endorsement Officer:

Name of Contractor

Date:

Yan Wing (HK) Environment Management Ltd.

30-12-2017



Note 1: If remedial action (such as pruning) undertaken cannot mitigate the potential risk of tree or branch failure, detailed tree risk assessment (using Form 2) should be carried out.

備註 1: 若風險緩減措施(如枝幹修剪)仍未能解決倒塌或枝條斷裂的潛在風險,應爲該樹進行詳細的樹木風險評估(表格 2)。 Please read in conjunction with TMO's Guidelines on Tree Risk Assessment and Management Arrangement (Para. 4.3, refers.) Note 2:

備註 2: 請參閱樹木管理辨事處的樹木風險評估安排及管理指引(第 4.3 節)

Inspection Report for the 6 Existing Trees at Central Police Station Compound

(Contract Ref. : J3416/400.4/D00025)

I. TREE NUMBER: Tree-5 Mangifera indica 芒果

II. BASIC INFORMATION:

Height (m)	16m	Crown spread (m)	18m
DBH (mm)	1000mm	Overall Health Condition Good/Fair/Poor	Good
Date of Inspection	1 st December 2017	Last Inspection Date	7 th November 2017

III. COMMENTS:

- 1. Overall health condition of the tree is good.
- 2. The crown is full of vigorous and green leaves.
- 3. Many young and green leaves appear on the branches.
- 4. Flowers are growing on the tree.
- 5. Some mango fruits also appear on the tree.

IV. RECOMMENDATIONS:

1. No further action is required.

Tree - 5

Mangifero indica

E果

Maintained by:

欣榮(香港)環境管理有限公司

Tel. 9776 1987



Fig 2. The root collar is normal. The planter is covered with small pieces of pine bark.



Fig. 3 Health condition of the lower trunk is fair.





Fig. 4 Health condition of the mid trunk is fair.



Fig. 5 Health condition of the upper trunk also is fair.





Fig. 6 The crown is full of vigorous and green leaves.



Fig. 7 Vigorous and green leaves also are growing on the lower branches.





Fig. 8 Many young and green leaves appear on the tree.



Fig. 9 Flowers are growing on the tree.






Fig. 10 Mango fruits also appear on Tree-5.



Fig. 11 The site near Tree-5 is clean and tidy.







Signature of Inspection Officer :

(Mr. LAU Man-chung, ISA CA-HK0050A)

Signature of Endorsement Officer:

(Mr. WONG Pak-hay, Contract Manager)

Name of Contractor:

Dated this:

Yan Wing (HK) Environment Management td.

15th December 2017



Inspection Report for the 6 Existing Trees at Central Police Station Compound

(Contract Ref. : J3416/400.4/D00025)

I. TREEE NUMBER: Tree-6 Aleurites moluccana 石栗

II. BASIC INFORMATION:

Height (m)	10m	Crown spread (m)	10m
DBH (mm)	510mm	Overall Health Condition	Fair
		Good/Fair/Poor	
Date of Inspection	1 st December 2017	Last Inspection Date	7 th November 2017

III. COMMENTS:

- 1. Overall health condition of the tree is fair.
- 2. Leaves on the crown are rather sparse.
- 3. Flowers still remain on the tree.
- 4. The bare roots at the pits have been wrapped with hessian clothes.
- 5. The site near Tree-6 appears clean and tidy.

IV. RECOMMENDATIONS:

1. Keep close monitoring on the growth of the tree.





Fig 2. Root collar is normal. The planter is covered with mulch and dry leaves.



Fig 3. Health condition of the lower trunk is fair.






Fig. 4 Health condition of the mid trunk is fair.




Fig. 5 Health condition of the upper trunk also is fair.





Fig. 6 Leaves on the crown are rather sparse.



Fig. 7 Leaves on the lower branches are normal.





Fig. 8 Flowers still appear on the tree.



Fig. 9 Tree protection zone is in good order.





Fig. 10 The bare roots at the pits have been wrapped with <u>hessian clothes</u>.




Fig. 11 The site near Tree-6 is clean and tidy.





Fig. 12 Overall view of Tree-6 during inspection on 1st December 2017.



Signature of Inspection Officer: (Mr. LAU Man-chung, ISA CA—HK0050A) Signature of Endorsement Officer: (Mr. WONG Pak-hay, Contract Manager)

Name of Contractor:

Dated this:

Yan Wing (HK) Environment Management Ltd.

15th December 2017



Inspection Report for the 6 Existing Trees at Central Police Station Compound

(Contract Ref. : J3416/400.4/D00025)

I. TREEE NUMBER: Tree-7 Aleurites moluccana 石栗

II. BASIC INFORMATION:

Height (m)	13m	Crown spread (m)	12m
DBH (mm)	650mm	Overall Health Condition Good/Fair/Poor	Fair
Date of Inspection	1 st December 2017	Last Inspection Date	7 th November 2017

III. COMMENTS:

- 1. Overall health condition of the tree is fair.
- 2. Leaves on the crown are rather sparse.
- 3. Some young and green leaves appear on the tree.
- 4. Tree Protection zone is in good order.
- 5. The site near Tree-7 is clean and tidy.

IV. RECOMMENDATIONS:

1. Keep close monitoring on the growth of the tree.





Fig. 2 Root collar is normal. The planter is covered with wet hessian clothes.



Fig 3. Health condition of the lower trunk is fair.





Fig. 4 Health condition of the mid trunk is fair.




Fig. 5 Health condition of the upper trunk also is fair.





Fig. 6 Leaves on the crown are rather sparse.



Fig. 7 Leaves on the lower branches are normal.





Fig. 8 Some young and green leaves appear on the tree.



Fig. 9 Tree Protection Zone is in good order.







Fig. 10 The bare roots at the pits have been wrapped with <u>hessian clothes</u>.



Fig. 11 The site near Tree-7 is clean and tidy.







Overall view of Tree-7 during inspection on 1st December 2017. Fig. 12

Signature of Inspection Officer: (Mr. Lau Man-chung, ISA CA-HK0045A) Signature of Endorsement Officer: (Mr. WONG Pak-hay, Contract Manager)

Name of Contractor:

Dated this:

Yan Wing (HK) Environment Management Ltd.

15th December 2017



Inspection Report for the 6 Existing Trees at Central Police Station Compound

(Contract Ref. : J3416/400.4/D00025)

I. TREEE NUMBER: Tree-8 Plumeria rubra 紅雞蛋花

II. BASIC INFORMATION:

Height (m)	7m	Crown spread (m)	9m	
DBH (mm)	430mm	Overall Health Condition	Good	
		Good/Fair/Poor		
Date of Inspection	1 st December 2017	Last Inspection Date	7 th November 2017	

III. COMMENTS:

- 1. Overall health condition of the tree is good.
- 2. As dry season is drawing near, leaves on the tree become sparse.
- 3. Tree protection zone is in good order.
- 4. The site near the tree is clean and tidy.

IV. RECOMMENDATIONS:

1. No further action is required.





Fig. 2 Root collar is normal. The planter is covered with mulch and dry leaves.



Fig. 3 Health condition of the lower trunk is fair.





Fig. 4 Health condition of the mid trunk is fair.



Fig. 5 Health condition of the upper trunk also is fair.





Fig. 6 As dry season is drawing near, leaves on the tree become sparse.



Fig. 7 Sparse leaves also appear on the lower branches.





Fig. 8 Some leaves on the crown become faded.



Fig. 9 The tree protection zone is in good order.





Fig. 10 The site near the planter is clean and tidy.




Fig. 11 The access near <u>Tree-8</u> also is clean and tidy.





Fig. 12 Overall view of Tree-8 during inspection on 1st December 2017.



Signature of Inspection Officer: (Mr. LAU Man-chung, ISA CA–HK0050A) Signature of Endorsement Officer: (Mr. WONG Pak-hay, Contract Manager)

Name of Contractor:

Dated this:

Yan Wing (HK) Environment Management Ltd.

15th December 2017



Inspection Report for the 6 Existing Trees at Central Police Station Compound

(Contract Ref.: J3416/400.4/D00025)

TREEE NUMBER: Tree - 9 Araucaria cunninghamia 花旗杉 1.

BASIC INFORMATION: 11.

Height (m)	13m	Crown spread (m)	5m
DBH (mm)	230mm	Overall Health Condition	Good
		Good/Fair/Poor	
Date of Inspection	1 st December 2017	Last Inspection Date	7 th November 2017

III. COMMENTS:

- 1. Overall health condition of the tree is good.
- 2. The crown is full of vigorous and green leaves.
- 3. Some young and green leaves appear on the tree.
- The site near Tree-9 appears clean and tidy.

IV. RECOMMENDATIONS:

No further action is required.





Fig. 2 Root collar is normal. The planter is covered with mulch and dry leaves.



Fig. 3 Health condition of the lower trunk is fair.





Fig. 4 Health condition of the mid trunk is fair.




Fig. 5 Health condition of the upper trunk also is fair.






Fig. 6 The crown is full of vigorous and green leaves.




Fig. 7 Vigorous and green leaves also are growing on the lower branches.





Fig. 8 Some <u>young and green</u> leaves appear on the mid trunk.



Fig. 9 Young and green leaves also appear on the lower branches.






Fig. 10 The tree protection zone is in good order.



Fig. 11 The site near <u>Tree-9</u> is clean and tidy.







Signature of Inspection Officer: (Mr. LAU Man-chung, ISA CA–HK0050A) Signature of Endorsement Officer: (Mr. WONG Pak-hay, Contract Manager)

Name of Contractor:

Dated this:

Yan Wing (HK) Environment Management Ltd.

15th December 2017



Inspection Report for the 6 Existing Trees at Central Police Station Compound

(Contract Ref. : J3416/400.4/D00025)

I. TREEE NUMBER: Tree -11 Dracaena marginata 馬尾鐵

II. BASIC INFORMATION:

Height (m)	8m	Crown spread (m)	2m
DBH (mm)	170mm	Overall Health Condition	Fair
		Good/Fair/Poor	
Date of Inspection	1 st December 2017	Last Inspection Date	7 th November 2017

III. COMMENTS:

- 1. Health condition of the tree is fair.
- 2. Withered leaves still appear on the tree.
- 3. A few litter remain at the planter.
- 4. Renovation works near the tree are in progress.

IV. RECOMMENDATIONS

- 1. Remove the litter away from the planter.
- 2. Keep close monitoring on the growth of the tree especially during the nearby renovation works are in progress.

V. PHOTO RECORD:

Tree - 11

Dracaena marginata 馬尾鐵

Maintained by:

欣集(香港)環境管理有限公司

Tel. 9776 1987



Fig. 2 Root collar is normal. The planter is covered with mulch.



Fig. 3 A few <u>litter</u> remain at the edge of the planter.





Fig. 4 Health condition of the lower trunk is fair.



Fig. 5 Health condition of the mid trunk is fair.





Fig. 6 Health condition of the upper trunk also is fair.



Fig. 7 Withered leaves still appear on the tree.





Fig. 8 Withered leaves also appear on the lower branches.



Fig. 9 A large working platform is set up close to <u>Tree-11</u>.





Fig. 10 The tree protection zone is in good order..



Fig. 11 Renovation works are in progress near <u>Tree 11</u>





Fig. 12 Overall view of Tree-11 during inspection on 1st December 2017.

Signature of Inspection Officer: (Mr. LAU Man-chung, ISA CA—HK0050A) Signature of Endorsement Officer: (Mr. WONG Pak-hay, Contract Manager)

Name of Contractor:

Dated this:

Yan Wing (HK) Environment Management Ltd.

15th December 2017



Annex K

Environmental Complaint, Environmental Summons and Prosecution Log

Annex K Cumulative Complaint and Summons/Prosecutions Log

Reporting Month	Number of Complaints in Reporting Month	Number of Summons/Prosecutions in Reporting Month
November 2011	0	0
December 2011	0	0
January 2012	0	0
February 2012	0	0
March 2012	4	0
April 2012	0	0
May 2012	0	0
June 2012	2	0
July 2012	1	0
August 2012	0	0
September 2012	0	0
October 2012	0	0
November 2012	2	0
December 2012	0	0
January 2013	0	0
February 2013	1	0
March 2013	1	0
April 2013	0	0

Reporting Month	Number of Complaints in Reporting Month	Number of Summons/Prosecutions in Reporting Month
May 2013	0	0
June 2013	0	0
July 2013	0	0
August 2013	0	0
September 2013	0	0
October 2013	0	0
November 2013	0	0
December 2013	0	0
January 2014	2	0
February 2014	1	0
March 2014	1	0
April 2014	1	0
May 2014	0	0
June 2014	0	0
July 2014	2	0
August 2014	3	0
September 2014	2	0
October 2014	1	0
November 2014	0	0

Reporting Month	Number of Complaints in Reporting Month	Number of Summons/Prosecutions in Reporting Month
December 2014	0	0
January 2015	0	0
February 2015	1	0
March 2015	1	0
April 2015	0	0
May 2015	1	0
June 2015	1	0
July 2015	1	0
August 2015	1	0
September 2015	0	0
October 2015	0	0
November 2015	0	0
December 2015	0	0
January 2016	0	0
February 2016	0	0
March 2016	1	0
April 2016	0	0
May 2016	0	0
June 2016	0	0

Reporting Month	Number of Complaints in Reporting Month	Number of Summons/Prosecutions in Reporting Month
July 2016	0	0
August 2016	0	0
September 2016	1	0
October 2016	0	0
November 2016	0	0
December 2016	0	0
January 2017	0	0
February 2017	0	0
March 2017	0	0
April 2017	0	0
May 2017	0	0
June 2017	0	0
July 2017	0	0
August 2017	0	0
September 2017	0	0
October 2017	0	0
November 2017	0	0
December 2017	1	0
Overall Total	33	0









Central Police Station Conservation and Revitalisation Project



COMPLAINT INVESTIGATION REPORT

Basic Information of Complaint

Log Number:	2017/12/001
Date of Complaint Received	19 December 2017
Location of Complaint	Project Site
Nature of Complaint	Noise nuisance
Complaint Received by	Environmental Protection Department (EPD)
Complainant	Management office of Chancery Lane 5B in the vicinity of CPS site

Details of Complaint

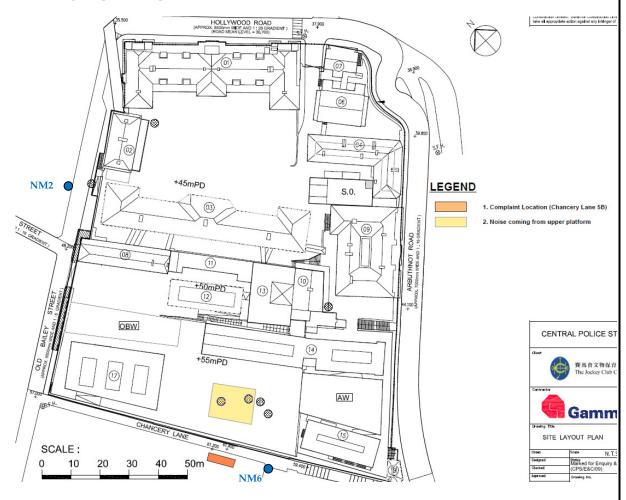
A noise complaint was transferred by the EPD to the Environmental Team (ET) on 19 December 2017. The complainant complained about noise nuisance from ground breaking activities at the CPS site recently that have persisted for about 1 week. The mentioned noise commenced at around 08:00 hour and last until the afternoon every day. The complainant is requesting the implementation of noise mitigation measure to reduce the noise impact from the CPS site.

Investigation Report

- As advised by Gammon Construction Limited (the Contractor), breaking works for removal of concrete surface are currently being carried out near Block 14. The location of the concrete breaking works is shown in the figure below.
 The concrete breaking works, which are performed during working hours, are expected to be completed on or before 3 January 2018.
- 2. Weekly noise monitoring at the two designated noise monitoring locations (NM2 and NM6) is being carried out as part of the Environmental Monitoring and Audit (EM&A) requirements. Latest noise monitoring data on 4, 8, 14 and 20 December 2017 are presented below:

Monitoring Date	Leq, 30minute (dB(A))	
	NM2	NM6
4 December 2017	66.7	63.7
8 December 2017	68.1	63.9
14 December 2017	66.3	66.9
20 December 2017	68.4	73.8
Leq, 30minute Noise Criterion:	75	75

It can be seen that recent noise measurements at NM2 and NM6 comply with the relevant noise criterion. Concrete breaking works were carried out during the noise monitoring period on 20 December 2017 and the measured noise level during that period complied with the noise criterion.



3. After receiving the complaint, the Contractor has provided acoustic blanket to the head of the breaker and such provision shall continue to be implemented when the breaker is used.

Mitigation Measures and Follow-up Actions Recommended to Contractor

All construction works are carried out strictly following the necessary requirements specified in EIA, EM&A Manual, EMP, Method Statements, General and Particular Specifications of this Project. The Contractor is recommended to provide acoustic blanket to the head of the breaker during the concrete breaking works to reduce the noise generated. As advised by the Contractor, the concrete breaking works is expected to last until 3 January 2018. As a general reminder, the concrete breaking works are only permitted during normal working hours, i.e. between 7am and 7pm on normal working days without a valid Construction Noise Permit (CNP). The Contractor should also carry out other work activities with care to avoid causing unnecessary noise nuisance as much as possible.

Date of File Closed:

21 December 2017

Approved by:

ET Leader

IEC

JCCPS's

Representative

Rocco Design Architect's

Representative

(Name: Katie Yu)

Date: 21 December 2017

(Name: Keith Chau)

Date: 22 December 2017

(Name: CW Sham)

(Name: Kung

Date: 22 December 2017 Date: 22 DEC 2017

Gammon's Representative

(Name: O

20:7-12-22

Annex L

Records of Vibration Monitoring for Other Construction Works

Structural Additions and Alterations at Block 11 WYNDHAM \$ STREET 22-3/3066/10/BLK11 (HU) (S) F.S.D. Ref No. 消防療機築編號 11SW-B/R18 11SW-B/R17 Shiu King The Centrium Gourt - 11SW-B/R806 11SW-B/R23-11SW-B/R52 GS12 - 11SW-B/R24 BS14-17 CHIONG Kam-yueng lacky Chief Structural Engineer for BUILDING AUTHORITY BS13-3 - 3 OCT 2612 ₩15-2 11SW-B/R53 11SW-B/R176 **Д**VM15−1 BS3-5/ BT3-3 11SW-B/R19 BS1-14/ BT1-7 11SW-8/R174 ₩BS14-6 DH21(S,P) BD SUBMISSION 11SW-B/R175-Drawing Status 製圖狀況 GS20 retevant consultants。 未經有關解問公司書而同意。不包裝製此區級內任何 次交替1954 LEGEND Do not take measurements directly from 切勿直沒從雪紙上豐度尺寸。 Check and verify all dimensions on site 符有尺寸必須在工地現場按查及審核 EXISTING FRESH WATER MAIN Read this drawing in conjunction with the specification and all other related drawings.
 此匯纸必須與根格投明實及其它有關團級一併閱讀。 IN50-2 -3 — ADH4(S/P) EXISTING STREET LIGHTING NC. 33488-A1 discrepancy found herein, 如發現內容存任何朦朧之處。應立刻通知初聲明問公元 BS2-3 BS3-2/ 11SW-B/R19 EXISTING STREET LIGHTING CABLE 11SW-B/R177 -11SW-B/R55 EXISTING HV ELECTRICITY CABLE EXISTING IN FLECTRICITY CARLE HERZOG & DEMEURON EXISTING TELECOMMUNICATION DUCT (HUTCHISON GLOBAL COMMUNICATIONS LIMITED)
EXISTING STORMWATER DRAIN EXISTING FOUL SEWER ROCCO PROPOSED FOUL SEWER Structural Engineer / RSE E & M Engineer JRP ARUP EXISTING RETAINING WALL Project ঘটি CENTRAL POLICE STATION CONSERVATION AND REVITALISATION PROJECT DH1(S,P) 11SW-B/R54 EXISTING DRILLHOLE WITH BS17-13 - 11SW-B/R178 STANDPIPE/PIEZONETER Drawing Title 劉名 BS1-1/BT1-1 MONITORING LAYOUT PLAN RS174-1/RT174-1 PROPOSED RETAINING WALL SETTLEMENT POINTS/TILTMETER PROPOSED INCLINOMETER TO BE BUILT IN BORED PILE WALL OR PIPE PILE WALL 1:300名1 K.C.Lai AL Revision博改版 00-0AP209674-G-001 M PROPOSED GROUND SETTLEMENT POINTS U∏1 ⊠ PROPOSED UTILITY MONITORING POINTS ______VM1−1 PROPOSED VIBRATION MONITORING POINTS ADH1(S/P) PROPOSED ADDITIONAL DRILLHOLE Cod Re : 00-0AP2095/4-G-001.deg

Vibration Monitoring Record (December)

	Block 11	
Point	VM11-1	VM11-2
Date	mm/s	mm/s
01-Dec-17	0.112	0.118
02-Dec-17	0.105	0.106
03-Dec-17	Sun	day
04-Dec-17	0.107	0.101
05-Dec-17	0.104	0.123
06-Dec-17	0.105	0.112
07-Dec-17	0.109	0.108
08-Dec-17	0.105	0.106
09-Dec-17	0.104	0.109
10-Dec-17	Sun	day
11-Dec-17	0.109	0.104
12-Dec-17	0.104	0.105
13-Dec-17	0.107	0.102
14-Dec-17	0.115	0.106
15-Dec-17	0.103	0.103
16-Dec-17	0.110	0.108
17-Dec-17	Sun	day
18-Dec-17	0.104	0.102
19-Dec-17	0.107	0.106
20-Dec-17	0.109	0.102
21-Dec-17	0.104	0.105
22-Dec-17	0.107	0.106
23-Dec-17	0.108	0.105
24-Dec-17	Sunday	
25-Dec-17	Public Holiday	
26-Dec-17	Public Holiday	
27-Dec-17	0.104	0.104
28-Dec-17	0.118	0.107
29-Dec-17	0.105	0.106
30-Dec-17	0.102	0.103
31-Dec-17	Sunday	