

Development at West Kowloon Cultural District

Monthly Environmental Monitoring and Audit (EM&A) Report for October 2018

November 2018

3/F Mapletree Bay Point 348 Kwun Tong Road Kwun Tong Kowloon Hong Kong

T +852 2828 5757 F +852 2827 1823 mottmac.hk

Development at West Kowloon Cultural District

Monthly Environmental Monitoring and Audit (EM&A) Report for October 2018

November 2018

This Monthly EM&A Report has been reviewed and certified by the Environmental Team Leader (ETL) and verified by the Independent Environmental Checker (IEC).

Certified by:

Brian Tam

Environmental Team Leader (ETL)

West Kowloon Cultural District Authority

Date 13 Nov 2018

Verified by:

Fredrick Leong

Independent Environmental Checker (IEC)

Meinhardt Infrastructure & Environment Ltd

Date [3 Nov 2018

Contents

Exe	ecutiv	ve Summary	1
1	Intr	roduction	3
	1.1	Background	3
	1.2	Project Organisation	3
	1.3	, .	4
	1.4	Summary of EM&A Requirements	4
2	Imp	pact Monitoring Methodology	6
	2.1	Introduction	6
	2.2		6
		2.2.1 Monitoring Parameters, Frequency and Duration	6
		2.2.2 Monitoring Locations	6
		2.2.3 Monitoring Equipment	6
		2.2.4 Monitoring Methodology	7
	2.3	Noise	8
		2.3.1 Monitoring Parameters, Frequency and Duration	8
		2.3.2 Monitoring Location	9
		2.3.3 Monitoring Equipment	9
		2.3.4 Monitoring Methodology	9
	2.4	Landscape and Visual	10
		2.4.1 Monitoring Program	10
3	Мо	nitoring Results	11
	3.1	Impact Monitoring	11
	3.2	Air Quality Monitoring	11
		3.2.1 1-hour TSP	11
		3.2.2 24-hour TSP	11
	3.3	Noise Monitoring	12
	3.4	Landscape and Visual Impact	12
4	Env	vironmental Site Inspection	13
	4.1	Site Inspection	13
		4.1.1 M+ Museum	13
		4.1.2 Lyric Theatre Complex	13
	4.2	· · · · · · · · · · · · · · · · · · ·	14
		4.2.1 M+ Museum	14
		4.2.2 Lyric Theatre Complex	14
	4.3		15
		4.3.1 M+ Museum	15

	4.4	4.4.1	Lyric Theatre Complex nmended Mitigation Measures M+ Museum Lyric Theatre Complex	15 15 16 16
5	Cor	mpliand	ce with Environmental Permit	17
6			Non-compliance, Complaints, Notification of Summons and Il Prosecutions	18
	6.1 6.2 6.3	Record	d on Non-compliance of Action and Limit Levels d on Environmental Complaints Received d on Notifications of Summons and Successful Prosecution	18 18 18
7	Fut	ure Ke	y Issues	19
	7.1	Constr 7.1.1 7.1.2	ruction Works for the Coming Month(s) M+ Museum Lyric Theatre Complex	19 19 19
	7.2	Key Is: 7.2.1 7.2.2	sues for the Coming Month M+ Museum Lyric Theatre Complex	19 19 19
	7.3		oring Schedule for the Coming Month	20
8	Cor	nclusio	ns and Recommendations	21
	8.1 8.2	Conclu Recom	usions nmendations	21 21
Fig	ure 1		Site Layout Plan and Monitoring Stations	
App	endi	ices		
A.	Pro	ject Or	ganisation	
B.	Ter	ntative	Construction Programme	
C.	Acti	ion and	d Limit Levels for Construction Phase	
D.	Eve	ent and	Action Plan for Air Quality, Noise, Landscape and Visual Imp	act
E.	Mor	nitoring	g Schedule	
F.	Cal	ibration	n Certifications	
G.	Gra	phical	Plots of the Monitoring Results	

- H. Meteorological Data Extracted from Hong Kong Observatory
- I. Waste Flow table
- J. Environmental Mitigation Measures Implementation Status
- K. Cumulative Statistics on Complaints, Notifications of Summons and Successful Prosecutions

Executive Summary

Mott MacDonald Hong Kong Limited (MMHK) was commissioned to undertake the Environmental Team (ET) services (including environmental monitoring and audit (EM&A)) for the construction of M+ Museum Main Works (Contract No.: CC/2015/3A/022) and Lyric Theatre Complex including the Foundation Works (Contract No.: CC/2015/3A/014) and L1 Contract (Contract No. CC/2017/3A/030) at West Kowloon Cultural District (WKCD) (The Project) as part of the WKCD development. The Project Proponent is the West Kowloon Cultural District Authority (WKCDA). The construction works and EM&A programme for M+ Museum and Lyric Theatre Complex commenced on 31 October 2015 and 1 March 2016 respectively.

1

The overall works for the WKCD fall under two separate categories of Designated Project (DP) of the Environmental Impact Assessment Ordinance (EIAO), namely an "engineering feasibility study of urban development projects with a study area covering more than 20 ha or involving a total population of more than 100 000" (Item 3 of Schedule 3) and "an underpass more than 100m in length under the built areas" (Item A.9, Part I, Schedule 2). An Environmental Permit No. EP-453/2013/B (EP) was issued with respect to the "Underpass Road and Austin Road Flyover Serving the West Kowloon Cultural District" which specifically includes the abovementioned category of DP under Item A.9, Part I, Schedule 2 of the EIAO.

Due to the situation where Hsin Chong Construction Company Limited has been determined by WKCDA on 17 August 2018 for the M+ Main Works Contract, construction works at M+ Museum have been suspended from 18 August 2018 onwards. A management contractor, Gammon Construction Limited, has been appointed on 7 September 2018 and the construction site of M+ Museum was handed over on 14 September 2018. Construction works at M+ Museum was resumed on 2 October 2018. This Monthly EM&A Report presents the monitoring works at M+ Museum from 2 October to 31 October 2018 and Lyric Theatre Complex from 1 October to 31 October 2018.

Exceedance of Action and Limit Levels

There was no breach of Action or Limit levels for Air Quality (1-hour TSP and 24-hour TSP) and Noise in this reporting month.

Implementation of Mitigation Measures

Construction phase weekly site inspections were carried out on 4, 11, 18 and 25 October 2018 for M+ Museum and 3, 10, 18, 24 and 31 October 2018 for Lyric Theatre Complex to confirm the implementation measures undertaken by the Contractors in the reporting month. The outcomes are presented in Section 4 and the status of implementation of mitigation measures in the site is shown in **Appendix J**.

Landscape and visual impact inspections were conducted as part of the abovementioned weekly site inspections during the reporting month. No adverse comment on landscape and visual aspects was made during these inspections.

Record of Complaints

No environmental complaint was recorded in the reporting month.

Record of Notification of Summons and Successful Prosecutions

No notification of summons and successful prosecution were recorded in the reporting month.

Future Key Issues

The major site works for M+ Museum scheduled to be commissioned in the coming month include:

- Structure
 - Podium GF: Falsework, formwork and rebar at K-L/7-9, E-F/11-14,K-M/4-6, Stair at J/9-10
 - Podium 2F: Scaffold & formwork dismantling
 - RDE 8F: Slab rebar & column preparation
- Facade
 - Installation of panels on M+ tower
 - Installation of 1MF panels
- MEP
 - Cast-in items as per concrete pouring schedule
 - Fix work at M+ podium, RRE and CSF
 - Remaining work at DCS plant room, Sea Water Pump Cells and Heat Exchanger plant room
- ABWF
 - RDE material delivery and block work commence

The major site works for Lyric Theatre Complex scheduled to be commissioned in the coming month include:

- Bulk excavation works at Main Cofferdam;
- Drainage work (PIW works); and
- Extended basement structure construction of Area 06

Potential environmental impacts due to the construction activities, including air quality, noise, water quality, waste, landscape and visual, will be monitored or reviewed. The recommended environmental mitigation measures shall be implemented on site and regular inspections as required will be carried out to ensure that the environmental conditions are acceptable.

1 Introduction

1.1 Background

Mott MacDonald Hong Kong Limited (MMHK) was commissioned to undertake the Environmental Team (ET) services (including environmental monitoring and audit (EM&A)) for the construction of M+ Museum Main Works (Contract No.: CC/2015/3A/022) and Lyric Theatre Complex including the Foundation Works (Contract No.: CC/2015/3A/014) and L1 Contract (Contract No. CC/2017/3A/030) at West Kowloon Cultural District (WKCD) (The Project) as part of the WKCD development. The Project Proponent is the West Kowloon Cultural District Authority (WKCDA). The construction works and EM&A programme for M+ Museum and Lyric Theatre Complex commenced on 31 October 2015 and 1 March 2016 respectively.

The overall works for the WKCD fall under two separate categories of Designated Project (DP) of the Environmental Impact Assessment Ordinance (EIAO), namely an "engineering feasibility study of urban development projects with a study area covering more than 20 ha or involving a total population of more than 100 000" (Item 3 of Schedule 3) and "an underpass more than 100m in length under the built areas" (Item A.9, Part I, Schedule 2). An Environmental Permit No. EP-453/2013/B (EP) was issued with respect to the "Underpass Road and Austin Road Flyover Serving the West Kowloon Cultural District" which specifically includes the abovementioned category of DP under Item A.9, Part I, Schedule 2 of the EIAO. The captioned projects include part of the abovementioned underpass road located within the site boundary also falls under this same category.

The M+ museum development aims to provide an iconic presence for the M+ museum, semi-transparent vertical plane, housing education facilities, a public restaurant and museum offices. At ground and lower levels, generous access will be provided to the park and other West Kowloon Cultural District facilities, alongside a public resource centre, theatres, retail and dining, and back-of-house functions.

The 1,200-seat Lyric Theatre Complex will be Hong Kong's first world-class facility for dance performances, including ballet, contemporary and Chinese dance forms. In the run up to the opening of further major performing arts venues in the WKCD, it will also be used for a wide variety of performing arts events including drama, opera and musical performances. The Lyric Theatre Complex will act as a platform for Hong Kong's leading arts organisations, and be a new major venue to show programmes from Asia and worldwide.

The Monthly EM&A Report is prepared in accordance with the Condition 3.4 of the Environmental Permit No. EP-453/2013/B. Due to the situation where Hsin Chong Construction Company Limited has been determined by WKCDA on 17 August 2018 for the M+ Main Works Contract, construction works at M+ Museum have been suspended from 18 August 2018 onwards. A management contractor, Gammon Construction Limited, has been appointed on 7 September 2018 and the construction site of M+ Museum was handed over on 14 September 2018. Construction works at M+ Museum were resumed on 2 October 2018. This Monthly EM&A Report presents the monitoring works at M+ Museum from 2 October to 31 October 2018 and Lyric Theatre Complex from 1 October to 31 October 2018. The purpose of this report is to summarise the findings in the EM&A of the project over the reporting period.

1.2 Project Organisation

The organisation chart and lines of communication with respect to the on-site environmental management structure together with the contact information of the key personnel are shown in **Appendix A**.

1.3 Environmental Status in the Reporting Period

During 2 October to 31 October 2018, construction works at M+ Museum undertaken include:

- Site Establishment
 - Extend hoarding / water barriers to ensure that there are no gaps
 - Wheel wash set up at vehicle gate
 - Make good access to toilets and replace toilets damaged during the typhoon
- Structure
 - Podium GF: Falsework, formwork and rebar at K-L/7-9, E-F/11-14, K-M/4-6, Stair at J/9-10
 - Podium 2F: Scaffold & formwork dismantling
 - RDE 8F: Slab rebar & column preparation
- Facade
 - Installation of panels on M+ tower next week
 - Installation of 1MF panels next week
- MEP
 - Cast-in items as per concrete pouring schedule
 - 1st Fix work at M+ podium, RRE and CSF
 - Remaining work at DCS plant room, Sea Water Pump Cells and Heat Exchanger plant room
- ABWF
 - RDE material delivery and block work commence

During the reporting period, construction works at Lyric Theatre Complex undertaken include:

- Grouting work at Main Cofferdam;
- Drainage work (PIW works); and
- Extended basement structure construction of Area 06

The Construction Works Programme of M+ Museum is yet to be finalised, while the Construction Works Programme of Lyric Theatre Complex is provided in **Appendix B**. A layout plan of the Project is provided in **Figure 1**. Please refer to **Table 4.3** and **Table 4.4** on the status of the environmental licenses.

1.4 Summary of EM&A Requirements

The EM&A programme requires environmental monitoring of air quality, noise, landscape and visual as specified in the approved EM&A Manual.

A summary of impact EM&A requirements is presented in Table 1.1.

Table 1.1: Summary of Impact EM&A Requirements

Parameters	Descriptions	Locations	Frequencies
Air Quality	24-Hour TSP	AM1 - International Commerce Centre	At least once every 6 days
	1-Hour TSP	AM1 - International Commerce Centre	At least 3 times every 6 days
	24-Hour TSP	AM2A – Austin Road West opposite to The Harbourside Tower 1	At least once every 6 days
	1-Hour TSP	AM2A – Austin Road West opposite to The Harbourside Tower 1	At least 3 times every 6 days

Parameters	Descriptions	Locations	Frequencies
Noise	Leq, 30 minutes	NM1A- Podium level of The Harbourside Tower 1	Weekly
Landscape & Visual	Monitor implementation of proposed mitigation measures during the construction stage	As described in Table 9.1 and 9.2 of the EM&A Manual	Bi-weekly

Given that the Project covers only a small part of the whole WKCD area (i.e. M+ Museum, Lyric Theatre Complex and respective portions of underpass road), it was proposed that the EM&A programme for the Project should only require 1 noise monitoring station and 2 air quality monitoring stations located closest to the Project area. Currently, the works under the captioned project are confined in the western part of the WKCD site. Therefore, only the monitoring stations AM1, AM2 and NM1 were set up. Other monitoring locations are too far away (i.e. AM3 to AM5 and NM2 to NM5) are not included in this EM&A programme until the construction of the corresponding area commences.

The Harbourside management office formally rejected our proposal of setting up air quality and noise monitoring equipment on its premises at the podium level of Tower 1 (AM2/NM1) on 10 November 2015. Alternative noise monitoring location was identified at The Arch (NM2), however The Arch management office formally rejected our proposal of setting up noise monitoring equipment on its premises on 23 November 2015. Nevertheless, suitable air quality monitoring location at AM2 was identified on the ground floor in front of The Harbourside Tower 1, which is at the same location as that of baseline monitoring for consistency. No management approval is required at the ground floor for conducting the air monitoring. However, the electricity supply at AM2 was suspended from 31 August 2016 and was no longer available. In order to have a more secure electricity supply, an alternative air monitoring location (AM2A) was identified at Austin Road West opposite to The Harbourside Tower 1, which is close to Lyric Theatre Complex site entrance. This alternative air monitoring location was approved by EPD on 28 September 2016. Noise monitoring at G/F of Harbourside will not be representative. Approval from the management office of the International Commerce Centre has been granted on 29 February 2016 for conducting noise monitoring at the alternative noise monitoring location identified at the podium floor (NM1A) which is free from screening to the construction activities. Therefore, 2 air quality monitoring stations and 1 noise impact monitoring station were confirmed for the impact monitoring.

The Environmental Quality Performance Limits for air quality and noise are shown in **Appendix C**.

The Event and Action Plan for air quality, construction noise. landscape and visual are shown in **Appendix D**.

The EM&A programme followed the recommended mitigation measures in the EM&A Manual. The EM&A requirements as well as the summary of implementation status of the environmental mitigation measures are provided in **Appendix J**.

2 Impact Monitoring Methodology

2.1 Introduction

For air quality and noise, the monitoring methodology, including the monitoring locations, monitoring equipment used, monitoring parameters, and frequency and duration etc., for air quality and noise are detailed in this Section. The environmental monitoring schedules for the reporting period and the tentative monitoring Schedule for the coming month are provided in **Appendix E**.

For landscape and audit impact, the relevant EM&A monitoring requirements and details are also presented in this Section.

2.2 Air Quality

2.2.1 Monitoring Parameters, Frequency and Duration

Table 2.1 summarizes the monitoring parameters, frequency and duration of the TSP monitoring.

Table 2.1: Air Quality Monitoring Parameters, Frequency and Duration

Parameter	Frequency	Duration
24-hour TSP	At least once in every six-days	24 hours
1-hour TSP	At least 3 times every six-days	60 minutes

2.2.2 Monitoring Locations

Currently, the works under the captioned project are confined in the western part of the WKCD site. Therefore, only the monitoring stations AM1 and AM2A were set up at the proposed locations in accordance with updated EM&A Manual. Location of the monitoring station is given in **Table 2.2** and shown in **Figure 1**.

Table 2.2: Air Quality Monitoring Station

Monitoring Station	Location
AM1	International Commerce Centre (ICC)
AM2A	Austin Road West opposite to The Harbourside Tower 1

2.2.3 Monitoring Equipment

Continuous 24-hour TSP air quality monitoring was conducted using High Volume Sampler (HVS) (Model: TE-5170) located at the designated monitoring station. The HVS meets all the requirements stated in of the EM&A Manual. Portable direct reading dust meter was used to carry out the 1-hour TSP monitoring. **Table 2.3** summarizes the equipment used in the impact air quality monitoring. Copies of the calibration certificates for the HVS, calibration kit and portable dust meters are attached in **Appendix F**.

Table 2.3: TSP Monitoring Equipment

Equipment	Model	
24-hour TSP monitoring		
High Volume Sampler TE-5170 (Serial No.: 0767 and 8919)		
Calibrator TE-5025A (Orifice I.D.: 2454)		
1-hour TSP monitoring		
Portable direct reading dust meter Sibata LD-5R (Serial No.: 841723 and 841724)		

Calibration of the HVS (five point calibration) using Calibration Kit was carried out every two months. The HVS calibration orifice will be calibrated annually. Calibration certificate of the TE-5025A Calibration Kit and the HVS are provided in **Appendix F**

The 1-hour TSP monitoring should be determined periodically (e.g. annually) by the HVS to check the validity and accuracy of the results measured by direct reading method.

2.2.4 Monitoring Methodology

24-hour TSP Monitoring

Installation

The HVS was installed at the site boundary. The following criteria were considered in the installation of the HVS.

- A horizontal platform with appropriate support to secure the sampler against gusty wind was provided.
- The distance between the HVS and any obstacles, such as buildings, was at least twice the height that the obstacle protrudes above the HVS.
- A minimum of 2 metres separation from walls, parapets and penthouse was required for rooftop sampler.
- A minimum of 2 metres separation from any supporting structure, measured horizontally was required.
- No furnace or incinerator flues or building vent were nearby.
- Airflow around the sampler was unrestricted.
- The sampler has been more than 20 metres from any drip line.
- Permission was obtained to set up the sampler and to obtain access to the monitoring station.
- A secured supply of electricity is needed to operate the sampler.

Preparation of Filter Papers

- Glass fibre filters were labelled and sufficient filters that were clean and without pinholes were selected.
- The filters used are specified to have a minimum collection efficiency of 99 percent for 0.3 μm (DOP) particles.
- All filters were equilibrated in the conditioning environment for 24 hours before weighing. The conditioning environment temperature was around 25 °C and not variable by more than ±3 °C with relative humidity (RH) < 50% and was not variable by more than ±5 %. A convenient working RH was 40%. All preparation of filters was done by Hong Kong Laboratory Accreditation Scheme (HOKLAS) accredited laboratory.

Field Monitoring Procedures

- The power supply was checked to ensure the HVS works properly.
- The filter holder and the area surrounding the filter were cleaned.
- The filter holder was removed by loosening the four bolts and a new filter, with stamped number upward, on a supporting screen was aligned carefully.
- The filter was properly aligned on the screen so that the gasket formed an airtight seal on the outer edges of the filter.
- The swing bolts were fastened to hold the filter holder down to the frame. The pressure applied should be sufficient to avoid air leakage at the edges.
- The shelter lid was closed and was secured with the aluminium strip.
- The HVS was warmed-up for about 5 minutes to establish run-temperature conditions.
- A new flow rate record sheet was set into the flow recorder.
- The flow rate of the HVS was checked and adjusted at around 1.3 m³/min. The range specified in the EM&A Manual was between 0.6-1.7 m³/min.

- The programmable timer was set for a sampling period of 24 hours, and the starting time, weather condition and the filter number were recorded.
- The initial elapsed time was recorded.
- At the end of sampling, the sampled filter was removed carefully and folded in half length so that only surfaces with collected particulate matter were in contact.
- It was then placed in a clean plastic envelope and sealed.
- All monitoring information was recorded on a standard data sheet.
- Filters were sent to a Hong Kong Laboratory Accreditation Scheme (HOKLAS) accredited laboratory for analysis.

Maintenance and Calibration

- The HVS and its accessories are maintained in good working condition, such as replacing motor brushes routinely and checking electrical wiring to ensure a continuous power supply.
- HVSs were calibrated upon installation and thereafter at bi-monthly intervals. The calibration kits were calibrated annually.
- Calibration records for HVS and calibration kit are shown in Appendix F.

1-hour TSP Monitoring

Field Monitoring

The measuring procedures of the 1-hour dust meter are in accordance with the Manufacturer's Instruction Manual as follows:

- Turn the power on.
- Close the air collecting opening cover.
- Push the "TIME SETTING" switch to [BG].
- Push "START/STOP" switch to perform background measurement for 6 seconds.
- Turn the knob at SENSI ADJ position to insert the light scattering plate.
- Leave the equipment for 1 minute upon "SPAN CHECK" is indicated in the display.
- Push "START/STOP" switch to perform automatic sensitivity adjustment. This measurement takes 1 minute.
- Pull out the knob and return it to MEASURE position.
- Setting time period of 1 hour for the 1-hour TSP measurement.
- Push "START/STOP" to start the 1-hour TSP measurement.
- Regular checking of the time period setting to ensure monitoring time of 1 hour.

Maintenance and Calibration

- The 1-hour dust meter would be checked at 3-month intervals and calibrated at 1-year intervals throughout all stages of the air quality monitoring.
- Calibration records for direct dust meters are shown in Appendix F.

Weather Condition

 Meteorological data extracted from Hong Kong Observatory for the reporting month is provided in **Appendix H**.

2.3 Noise

2.3.1 Monitoring Parameters, Frequency and Duration

Table 2.4 summarizes the monitoring parameters, frequency and duration of noise monitoring. The noise in A-weighted levels L_{eq} , L_{10} and L_{90} are recorded in a 30-minute interval between 0700 and 1900 hours.

Table 2.4: Noise Monitoring Parameters, Period and Frequency

Time Period	Parameters	Frequency
Daytime on normal weekdays	L _{eq} (30 min), L ₉₀ (30 min) & L ₁₀ (30 min)	Once every week
(0700-1900 hours)		

2.3.2 Monitoring Location

Currently, the works under the captioned project are confined in the western part of the WKCD site. Therefore, only the monitoring station NM1A was set up at the proposed location in accordance with updated EM&A Manual. Location of the monitoring station is given in **Table 2.5** and shown in **Figure 1**.

Table 2.5: Noise Monitoring Station

Monitoring Station	Location
NM1A	Podium floor of International Commerce Centre (ICC)

2.3.3 Monitoring Equipment

Integrating Sound Level Meter was used for noise monitoring. It was a Type 1 sound level meter capable of giving a continuous readout of the noise level readings including equivalent continuous sound pressure level (L_{Aeq}) and percentile sound pressure level (L_x). They comply with International Electrotechnical Commission Publications 651:1979 (Type 1) and 804:1985 (Type 1). **Table 2.6** summarizes the noise monitoring equipment model being used.

Table 2.6: Noise Monitoring Equipments

Monitoring Station	Equipment Model				
	Integrating Sound Level Meter	Calibrator			
NM1A	Rion NL-52 (Serial No. 00331805)	Rion NC-73 (Serial No. 10486660)			

2.3.4 Monitoring Methodology

Field Monitoring

- The microphone of the Sound Level Meter was set at least 1.2 m above the ground.
- Free Field measurement was made at the monitoring locations.
- The battery condition was checked to ensure the correct functioning of the meter.
- Parameters such as frequency weighting, the time weighting and the measurement time were set as follows:
 - frequency weighting: A
 - time weighting: Fast
 - time measurement: 30 minutes intervals (between 0700-1900 on normal weekdays)
- Prior to and after each noise measurement, the meter was calibrated using a Calibrator for 94 dB at 1 kHz. If the difference in the calibration level before and after measurement was more than 1 dB, the measurement would be considered invalid and has to be repeated after recalibration or repair of the equipment.
- During the monitoring period, the L_{eq}, L₁₀ and L₉₀ were recorded. In addition, any site observations and noise sources were recorded on a standard record sheet.
- A correction of +3dB(A) was made to the free field measurements.

Maintenance and Calibration

- The microphone head of the sound level meter and calibrator is cleaned with soft cloth at quarterly intervals.
- The sound level meter and calibrator are sent to the supplier or HOKLAS laboratory to check and calibrate at yearly intervals.
- Calibration records are shown in Appendix F.

Weather Condition

 Meteorological data extracted from Hong Kong Observatory for the reporting month is provided in **Appendix H**.

2.4 Landscape and Visual

2.4.1 Monitoring Program

Table 2.7 details the monitoring program (as proposed in the WKCD EIA report) for landscape and visual impact during the construction phase.

Table 2.7: Monitoring Program for Landscape and Visual Impact during Construction Phase

Stage	Monitoring Task	I	Frequency	Report	Approval
Construction	Monitor implementation mitigation measures construction stage.	of proposed li during the	Bi-weekly	ET to report Contractor's compliance	on Counter-signed by IEC

During the landscape and visual impact monitoring, any changes in relation to the landscape and visual amenity should be monitored with reference to the baseline conditions of the site. In addition, mitigation measures were proposed in the WKCD EIA report to minimise the landscape and visual impacts during the construction phase. The proposed mitigation measures as shown in Table 9.1 and Table 9.2 of the EM&A Manual should be checked for proper implementation.

Monitoring Results

3.1 **Impact Monitoring**

Construction impact monitoring for air quality, noise and landscape and visual impact was undertaken in compliance with the EM&A Manual during the reporting month.

3.2 **Air Quality Monitoring**

3.2.1 1-hour TSP

Results of 1-hour TSP at the monitoring location AM1 and AM2A are summarised in Table 3.1. Graphical plots of the monitoring results are shown in Appendix G.

Table 3.1: Summary of 1-hour TSP monitoring results

Monitoring Station	Monitoring	Start	1-hour TSP (μg/m³)			Range	Action	Limit
	Date	Time	1st Result	2nd Result	3rd Result	<u> </u> (μg/m³)	Level (µg/m³)	Level (µg/m³)
	05-Oct-18	8:12	77	85	93			500
	11-Oct-18	10:55	81	78	72	64-98	273.7	
AM1	16-Oct-18	8:02	64	69	72			
	22-Oct-18	7:50	75	70	68			
	27-Oct-18	8:12	91	75	98			
	05-Oct-18	8:25	80	89	97		274.2	500
AM2A	11-Oct-18	10:22	91	95	90			
	16-Oct-18	8:18	66	54	70	54-97		
	22-Oct-18	8:06	70	69	66	_		
	27-Oct-18	8:25	60	59	70			

3.2.2 24-hour TSP

Results of 24-hour TSP at the monitoring location AM1 and AM2A are summarised in **Table 3.2**. Graphical plots of the monitoring results are shown in Appendix G.

Table 3.2: Summary of 24-hour TSP monitoring results

Monitoring Station	Monitoring Date	Start Time	Monitoring Results (µg/m3)	Range (µg/m3)	Action Level (μg/m3)	Limit Level (µg/m3)	
'	05-Oct-18	08:10	53			_	
A B 4 4	11-Oct-18	10:53	65	-		260	
AM1	16-Oct-18	08:00	57	51-82	143.6		
	22-Oct-18	07:52	51				
	30-Oct-18*	08:10	82				
	05-Oct-18	08:22	54				
	11-Oct-18	10:20	79		151.1		
AM2A	16-Oct-18	08:15	47	36-79		260	
	22-Oct-18	08:03	36	-			
	27-Oct-18	08:22	49				

Remarks: * The 24hr TSP impact monitoring at AM1 station scheduled on 27/10/2018 was suspended due to electricity issue, the monitoring was rescheduled to 30/10/2018.

No exceedance of 1-hour and 24-hour TSP (Action or Limit Level) was recorded in the reporting period.

3.3 Noise Monitoring

The construction noise monitoring results at the monitoring location NM1A are summarized in **Table 3.3**. Graphical plots of the monitoring data and the station set-up of a free-field measurement are shown in **Appendix G**.

Table 3.3: Summary of noise monitoring results during normal weekdays

Monitoring Date	Start Time	End Time	Leq (30 mins)*, dB(A)	Limit Level for Leq (dB(A))
05-Oct-18	10:30	11:00	68	
11-Oct-18	10:58	11:28	67	75
16-Oct-18	10:25	10:55	69	75
22-Oct-18	10:15	10:45	68	

Remarks:

No exceedance (Action/Limit Level) of construction noise was recorded in the reporting period as no noise related environmental complaint was received during the reporting period and noise levels recorded during the monitoring period were below 75 dB(A).

3.4 Landscape and Visual Impact

Landscape and visual impact inspections were conducted as part of the weekly site inspections on 4 and 18 October 2018 for M+ Museum, and 3 and 18 October 2018 for Lyric Theatre Complex during the reporting month. As reviewed by the registered Landscape Architect, no adverse comment on landscape and visual aspects was made during these inspections.

The landscape and visual mitigation measures were implemented during the reporting period. The summary of implementation status of the environmental mitigation measures is provided in **Appendix J**.

^{* +3}dB (A) correction was applied to free-field measurement.

4 Environmental Site Inspection

4.1 Site Inspection

4.1.1 M+ Museum

Construction phase weekly site inspections were carried out on 4, 11, 18 and 25 October 2018. The joint site inspection with IEC, ET, ER and Contractor was held on 25 October 2018. All observations have been recorded in the site inspection checklist and passed to the Contractor together with the appropriate recommended mitigation measures where necessary.

The key observations from the site inspections and associated recommendations are summarized in **Table 4.1**.

Table 4.1: Summary of Site Inspections and Recommendations for M+ Museum

Inspection Date	Parameter	Observation / Recommendation	Contactor's Responses / Action(s) Undertaken	Close-out (Date)
4 Oct 2018	Air Quality	The haul road was observed as dry and dusty. The contractor was reminded to enhance water spraying to reduce dust impact.	The contractor has enhanced water spraying for haul road.	5 Oct 2018
11 Oct 2018	Air Quality	Cement bags without proper cover were found at B2. The contractor was reminded to provide impervious sheeting for the cement bags to reduce dust impact.	The contractor has covered the cement bags with impervious sheeting.	15 Oct 2018
18 Oct 2018	Water Quality	The contractor was reminded to fix the earth bund with cement near seafront area.	The contractor has fixed the earth bund with cement.	20 Oct 2018
18 Oct 2018	Waste Management	Chemicals were found without drip tray near seafront. The contractor was reminded to provide drip tray for the chemicals or remove them off site if not in use.	The contractor has removed the chemicals previously found without drip tray.	20 Oct 2018
25 Oct 2018	Air Quality	Stockpile was found without proper cover near seafront. The contractor was reminded to provide impervious sheeting for the stockpile if it is not in use.	The contractor has removed the stockpile near seafront.	31 Oct 2018
25 Oct 2018	Air Quality	No wheel washing was observed at Gate 1. The contractor was reminded to provide wheel washing if Gate 1 is used for vehicle access.	Gate 1 is closed and no vehicle access is allowed. The contractor has confirmed that wheel washing will be provided once Gate 1 is used for vehicle access.	31 Oct 2018

4.1.2 Lyric Theatre Complex

Construction phase weekly site inspections were carried out on 3, 10, 18, 24 and 31 October 2018. The joint site inspection with IEC, ET, ER and Contractor was held on 24 October 2018. All observations have been recorded in the site inspection checklist and passed to the Contractor together with the appropriate recommended mitigation measures where necessary.

The key observations from the site inspections and associated recommendations are summarized in **Table 4.2**.

Table 4.2: Summary of Site Inspections and Recommendations for Lyric Theatre Complex

Inspection Date	Parameter	Observation / Recommendation	Contactor's Responses / Action(s) Undertaken	Close-out (Date)
3 Oct 2018	Air Quality	Grouting station at AEL was observed not well covered. The contractor was reminded to properly enclose the grouting station to avoid dust impact	The grouting station at ABL was fully enclosed.	10 Oct 2018
10 Oct 2018	Water Quality	The treated wastewater at wetsep No. 2 and 3 appeared to be slightly milky. The contractor was asked to check the wetseps to ensure that treated waste water is clear in appearance.	The contractor had checked the wetsep to ensure that treated wastewater is clear in appearance.	18 Oct 2018
18 Oct 2018	Noise Impact	Noise barriers in PIW should be improved such that there are no gaps in between each noise barrier.	Noise barriers in PIW was rectified with no gaps in between each noise barrier.	24 Oct 2018
24 Oct 2018	Waste Management	Chemicals without suitable drip tray was observed at main cofferdam. The contractor was reminded to provide suitable drip tray in order to avoid chemical leakage.	Contractor had provided suitable drip tray in order to avoid chemical leakage.	29 Oct 2018
24 Oct 2018	Water Quality	The contractor was reminded to clear the algae in wetsep No. 1 in order to keep good quality of discharge water.	Contractor had cleared the algae in wetsep No. #1 in order to keep good quality of discharge water.	29 Oct 2018
31 Oct 2018	Air Quality	NRMM label is missing in a generator. Contractor was reminded to provide suitable label.	Contractor had provided suitable NRMM label in the generator.	5 Nov 2018

4.2 Advice on the Solid and Liquid Waste Management Status

The Contractors have been registered as a chemical waste producer for the Project. Construction and demolition (C&D) material sorting will be carried out on site. A sufficient number of receptacles were available for general refuse collection.

4.2.1 M+ Museum

During 2 October to 31 October 2018, 840.41 tonnes and 55.24 tonnes of inert C&D material were disposed of as public fill to Tuen Mun Area 38 and Tseung Kwan O Area 137, while 116.6 tonnes of general refuse were disposed of at SENT landfill. 0 tonne of metals, 0 tonne of paper/cardboard packaging, 0 tonne of plastic and 0 tonne of timber were collected by recycling contractors in the reporting month. 0 tonne of inert C&D materials was reused on site. 0 tonne of inert C&D materials were reused in other projects and 297.5 tonnes of inert C&D materials were disposed to sorting facility. 0 tonne of chemical waste was collected by licensed contractors in the reporting period.

The cumulative waste generation records for M+ Museum are shown in Appendix I.

4.2.2 Lyric Theatre Complex

As advised by the Contractor, 5,016.51 tonnes and 2,548.18 tonnes of inert C&D material were disposed of as public fill to Tseung Kwan O Area 137 and Tuen Mun Area 38, while 450.4 tonnes of general refuse were disposed of at SENT landfill. 106.3 tonnes of metals, 0.2 tonne of paper/cardboard packaging, 0 tonne of plastic and 0 tonne of timber were collected by recycling contractors in the reporting month. 0 tonne of inert C&D materials was reused on site. 0 tonne of fill materials was imported for use at site and 11,301.0 tonnes of inert C&D materials were reused in other projects and 156.1 tonnes of inert C&D materials were disposed to sorting facility. 0 tonne of chemical waste were collected by licensed contractors in the reporting period.

The actual amounts of different types of waste generated by the activities of construction works at Lyric Theatre Complex in the reporting month are shown in **Appendix I**.

4.3 Status of Environmental Licenses and Permits

The environmental permits, licenses, and/or notifications on environmental protection for this Project which were valid during the period are summarised in **Tables 4.3** and **4.4**.

4.3.1 M+ Museum

Table 4.3: Status of Environmental Submissions, Licenses and Permits for M+ Museum

Permit / License	Valid	Valid Period		Remarks	
No. / Notification / Reference No.	From	То	_		
Chemical Waste Produ	cer Registration				
5213-217-G2347-53	04-Oct-18		Valid		
Billing Account Constr	uction Waste Dispos	al			
7031993	03-Oct-18		Account Active		
Construction Noise Per	mit				
GW-RE0669-18	01-Oct-18	31-Dec-18	Valid		
Wastewater Discharge	License				
N/A	N/A	N/A	Application in progress		
Notification under Air F	Pollution Control (Co	nstruction Dust) Regu	ılation		
437339	12-Sep-18		Notified		

4.3.2 Lyric Theatre Complex

Table 4.4: Status of Environmental Submissions, Licenses and Permits for Lyric Theatre Complex

Permit / License	Valid	Valid Period Status From To		Remarks
No. / Notification / Reference No.	From			
Chemical Waste Produ	cer Registration			
5213-217-G2347-39	17-Feb-16		Valid	
Billing Account Constr	uction Waste Dispos	al		
7029925	22-Jan-18		Account Active	
Construction Noise Per	rmit			
GW-RE0439-18	27-Jun-18	24-Dec-18	Valid	
Wastewater Discharge	License			
WT-00030694-2018	6-Apr-18	30-Apr-23	Valid	
Notification under Air F	Pollution Control (Co	nstruction Dust) Regu	ulation	
429708	16-Jan-18		Notified	

4.4 Recommended Mitigation Measures

The EM&A programme followed the recommended mitigation measures in the EM&A Manual. The EM&A requirements as well as the summary of implementation status of the environmental mitigation measures are provided in **Appendix J**. In particular, the following mitigation measures were brought to attention during the site inspections:

4.4.1 M+ Museum

Waste Management

Drip trays should be provided to all chemicals and oil drums.

Air Quality

- Dusty materials such as stockpile and cement bags should be covered entirely by impervious sheeting to reduce dust impact.
- Regular water spraying should be provided at haul roads for dust suppression.
- Wheel washing should be provided at all site entrances.

Water Quality

 Earth bund at seafront area should be properly maintained to avoid overflow of site runoff into the sea.

4.4.2 Lyric Theatre Complex

Waste Management

Drip trays should be provided to oil drums prevent leakage of chemicals.

Air Quality

- Grouting stations should be fully enclosed to minimise the generation of fugitive dust emissions.
- Proper NRMM labels should be provided to all Non-road Mobile Machinery operating on-site.

Noise Impact

 Movable noise barriers should be provided to screen the noise from particular items of plant equipment.

Water Quality

 Regular checking and maintenance of wastewater treatment facilities should be carried out to ensure their treatment performance.

5 Compliance with Environmental Permit

The status of the required submission under the EP during the reporting period is summarized in **Table 5.1**.

Table 5.1: Status of Submissions under the Environmental Permit

EP Condition	Submission	Submission Date
Condition 3.4	Monthly EM&A Report for September 2018	12 October 2018

6 Report in Non-compliance, Complaints, Notification of Summons and Successful Prosecutions

6.1 Record on Non-compliance of Action and Limit Levels

There was no breach of Action or Limit Levels for Air Quality and Noise monitoring in the reporting month.

6.2 Record on Environmental Complaints Received

No environmental complaint was recorded in the reporting month. The cumulative statistics on complaints were provided in $\bf Appendix \ K$.

6.3 Record on Notifications of Summons and Successful Prosecution

No notifications of summons or successful prosecution were received this month. The cumulative statistics on notifications of summons and successful prosecutions were provided in **Appendix K**.

7 Future Key Issues

7.1 Construction Works for the Coming Month(s)

7.1.1 M+ Museum

The major site works for M+ Museum scheduled to be commissioned in the coming month include:

- Structure
 - Podium GF: Falsework, formwork and rebar at K-L/7-9, E-F/11-14,K-M/4-6, Stair at J/9-10
 - Podium 2F: Scaffold & formwork dismantling
 - RDE 8F: Slab rebar & column preparation
- Facade
 - Installation of panels on M+ tower
 - Installation of 1MF panels
- MEP
 - Cast-in items as per concrete pouring schedule
 - Fix work at M+ podium, RRE and CSF
 - Remaining work at DCS plant room, Sea Water Pump Cells and Heat Exchanger plant room
- ABWF
 - RDE material delivery and block work commence

7.1.2 Lyric Theatre Complex

The major site works for Lyric Theatre Complex scheduled to be commissioned in the coming month include:

- Bulk excavation works at Main Cofferdam;
- Drainage work (PIW works); and
- Extended basement structure construction of Area 06

7.2 Key Issues for the Coming Month

7.2.1 M+ Museum

Key issues to be considered in the coming month include:

- Generation of dust from construction works;
- Noise impact from operating equipment and machinery on-site;
- Generation of site surface runoffs and wastewater from activities on-site;
- Management of stockpiles and slopes, particularly on rainy days;
- Sorting, recycling, storage and disposal of general refuse and construction waste; and
- Management of chemicals and avoidance of oil spillage on-site.

7.2.2 Lyric Theatre Complex

Key issues to be considered in the coming month include:

Generation of dust from construction works:

- Noise impact from operating equipment and machinery on-site;
- Generation of site surface runoffs and wastewater from activities on-site;
- Management of stockpiles and slopes, particularly on rainy days;
- Sorting, recycling, storage and disposal of general refuse and construction waste; and
- Management of chemicals and avoidance of oil spillage on-site.

7.3 Monitoring Schedule for the Coming Month

The environmental site inspection and environmental monitoring will be continued in the coming month. Impact monitoring for air quality and noise in accordance with the approved EM&A Manual has commenced since 31 October 2015 and 5 March 2016 respectively. The tentative monitoring schedule for the coming month is shown in the **Appendix E**.

8 Conclusions and Recommendations

8.1 Conclusions

The EM&A programme as recommended in the EM&A Manual has been undertaken since the construction of M+ Museum main works commenced on 31 October 2015, and the construction of Lyric Theatre Complex commenced on 1 March 2016.

It should be noted that Hsin Chong Construction Company Limited has been determined by WKCDA on 17 August 2018 for the M+ Main Works Contract, construction works at M+ Museum have been suspended from 18 August 2018 onwards. A management contractor, Gammon Construction Limited, has been appointed on 7 September 2018 and the construction site of M+ Museum was handed over on 14 September 2018. Construction works at M+ Museum was resumed on 2 October 2018.

Monitoring of air quality and noise with respect to the Projects is underway. In particular, the 1-hour TSP, 24-hour TSP, noise level (as Leq, 30 minutes) under monitoring have been checked against established Action and Limit levels. There was no breach of Action and Limit Levels for 1-hour TSP, 24-hour TSP and noise in the reporting month.

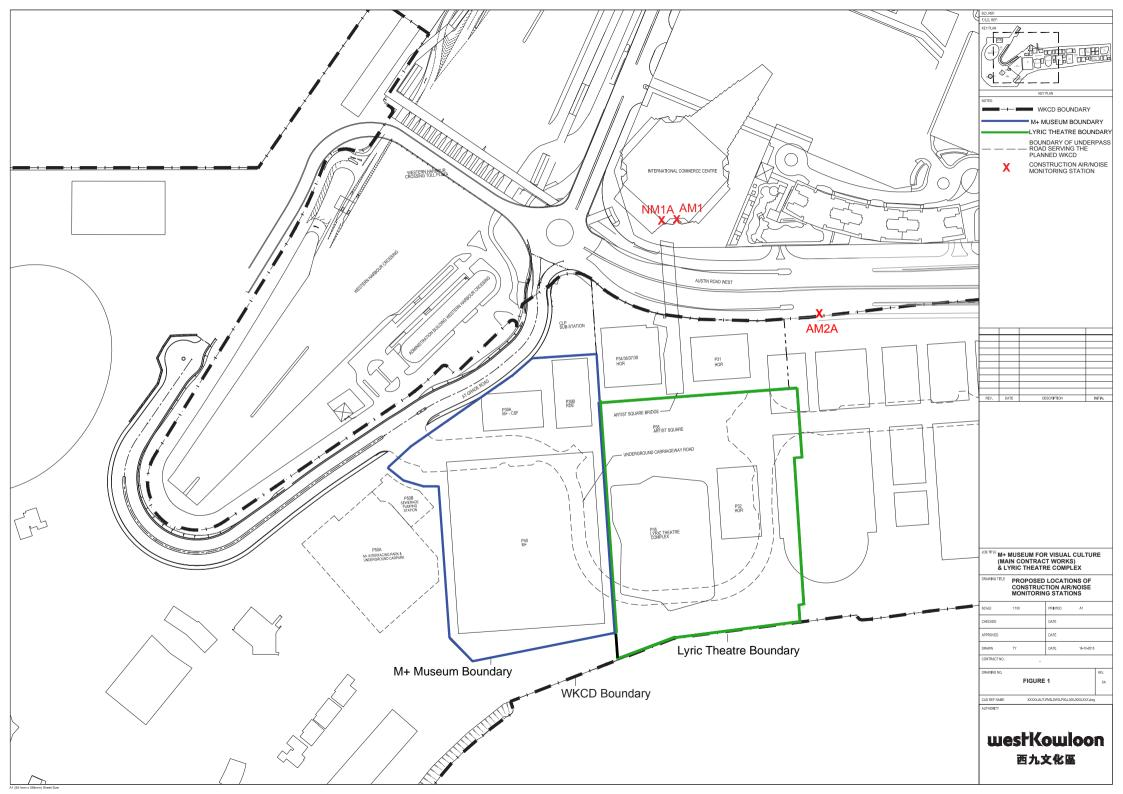
No environmental complaint, notifications of summons or successful prosecution were received during the reporting month.

Weekly construction phase site inspections and bi-weekly landscape and visual impact inspections were conducted during the reporting month as required. It was observed that the Contractors had implemented all possible and feasible mitigation measures to mitigate the potential environmental impacts during construction phase works.

8.2 Recommendations

Potential environmental impacts due to the construction activities, including air quality, noise, water quality, waste, landscape and visual, will be monitored or reviewed. The recommended environmental mitigation measures shall be implemented on site and regular inspections as required will be carried out to ensure that the environmental conditions are acceptable.

Figure 1 Site Layout Plan and Monitoring Stations



Appendices

- A. Project Organisation
- B. Tentative Construction Programme
- C. Action and Limit Levels for Construction Phase
- D. Event and Action Plan for Air Quality, Noise, Landscape and Visual Impact
- E. Monitoring Schedule
- F. Calibration Certifications
- G. Graphical Plots of the Monitoring Results
- H. Meteorological Data Extracted from Hong Kong Observatory
- I. Waste Flow table
- J. Environmental Mitigation Measures Implementation Status
- K. Cumulative Statistics on Complaints, Notifications of Summons and Successful Prosecutions

A. Project Organisation

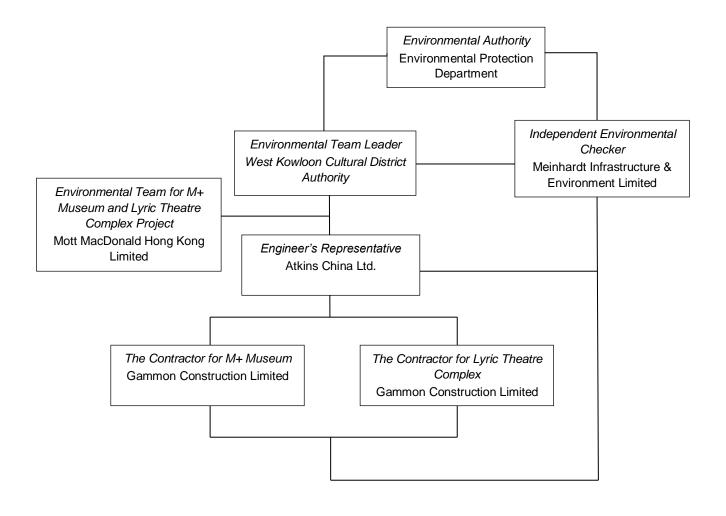
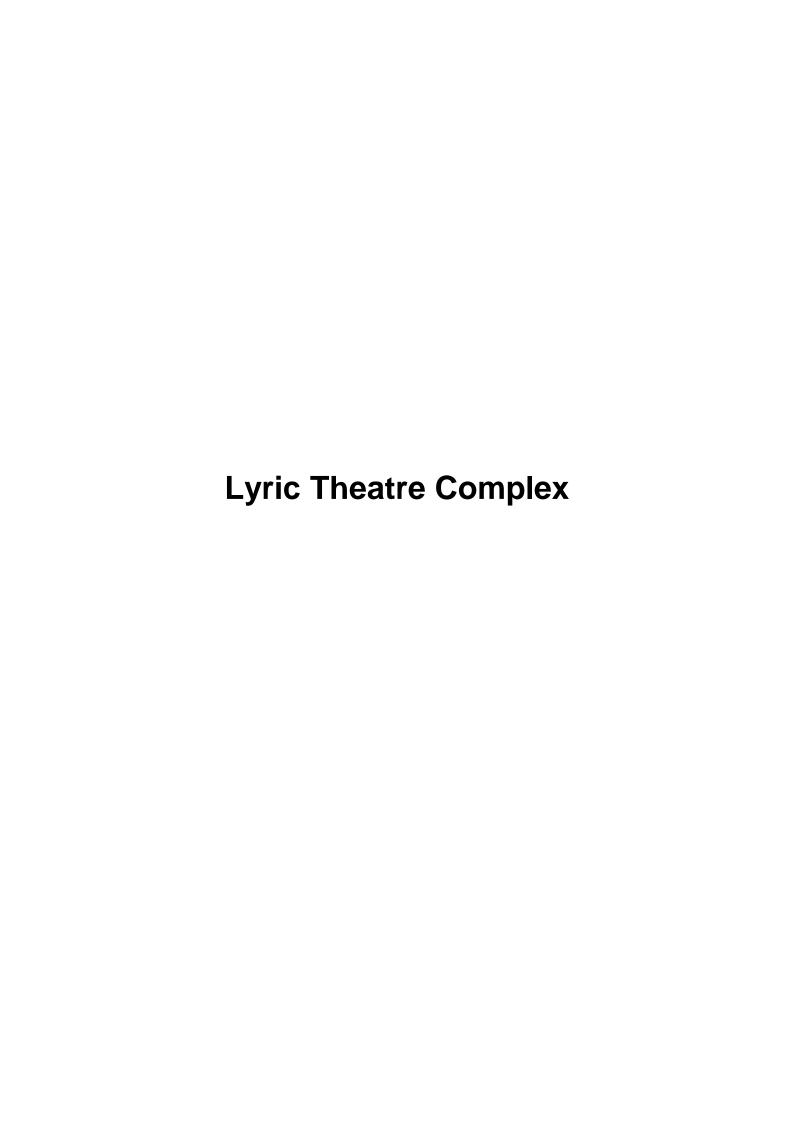


Table A-1: Contact information

Company Name	Role	Name	Telephone
Atkins China Ltd.	Assistant Resident Engineer	Ms. Gloria Lui	5506 6361
Meinhardt Infrastructure & Environment Limited	Independent Environmental Checker	Mr. Fredrick Leong	2859 1739
Gammon Construction Limited (M+ Museum)	Environmental Manager	Mr. Andy Leung	9489 0035
Gammon Construction Limited (Lyric Theatre Complex)	Environmental Manager	Ms. Sammie Chan	9864 4296
Mott MacDonald Hong Kong Ltd.	Contractor's Environmental Team Leader	Mr Brandon Wong	2828 5875
West Kowloon Cultural District Authority	Senior Environmental Specialist	Mr. Brian Tam	2200 0059

B. Tentative Construction Programme



ity ID	Activity Name	Start Date	Finish Date	2018			2019
				Oct 10	Nov 11	Dec 12	Jan 13
1 Contract	for Lyric Theatre Complex (3MRP)			10	11	12	13
	3 - Excavation and Lateral Support (ELS) Stage 2						
	nd ELS Works (Stage 2)						
Remedial Wor							
CBRW1010		00.00 10.4	05-Oct-18 A	<u></u>			
	TAM Grout (Drilling & Grouting) Stage 1	08-Sep-18 A		<u></u>			
CBRW1020	TAM Grout (Drilling & Grouting) Stage 2	20-Sep-18 A	12-Oct-18 A				
CBRW1060	BD Reiview & Approval	05-Oct-18 A	25-Oct-18 A				
Area 1				<u></u> -	<u></u>		
CB161459	Area 1: Excavate to -3.0mPD (works resume)	26-Oct-18 A	07-Nov-18				
CB161460	Area 1: Install Waling & Strut Layer S3	08-Nov-18	24-Nov-18				
CB161470	Area 1: Excavate to -6.1mPD	26-Nov-18	12-Dec-18				
CB161480	Area 1: Install Waling & Strut Layer S4	13-Dec-18	02-Jan-19				-
CB161490	Area 1: Excavate to -9.0, -11.3, -14.2 w/ soil Berm	03-Jan-19	19-Jan-19				
Area 2							
CB162459	Area 2: Excavate to -3.0mPD (works resume)	26-Oct-18 A	15-Nov-18				
CB162460	Area 2: Install Waling & Strut Layer S3	17-Nov-18	04-Dec-18			_	
CB162470	Area 2: Area 2: Excavate to -6.1mPD	05-Dec-18	21-Dec-18				
CB162480	Area 2: Install Waling & Strut Layer S4	22-Dec-18	11-Jan-19				
CB162490	Area 2: Excavate to -9.0, -11.3, -14.2 w/ soil Berm	12-Jan-19	29-Jan-19*				
Area 3							
CB163450	Area 3: Excavate to -3.0mPD	14-Nov-18	30-Nov-18				
CB163460	Area 3: Install Waling & Strut Layer S3	01-Dec-18	18-Dec-18				
CB163470	Area 3: Excavate to -6.1mPD	19-Dec-18	08-Jan-19				
CB163480	Area 3: Area 3: Install Waling & Strut Layer S4	09-Jan-19	29-Jan-19				
CB163490	Area 3 Excavate to Formation Level -9.6mPD	26-Jan-19	22-Feb-19				
Area 4							
CB164450	Area 4: Excavate to -3.0mPD	01-Dec-18	18-Dec-18				
CB164460	Area 4: Install Waling & Strut Layer S3	19-Dec-18	08-Jan-19				
CB164470	Area 4: Excavate to -6.1mPD	09-Jan-19	25-Jan-19				
CB164480	Area 4: Install Waling & Strut Layer S4	30-Jan-19	22-Feb-19				·



Project ID: L13MRP-20181031

Layout: L1-3MRP (Env)

Page: 1 of 2

West Kowloon Cultural District Authority
L1 Contract for Lyric Theatre Complex & Extended Basement
Three Month Rolling Programme (3MRP) - Status as of 31 Oct 2018



Activity ID	Activity Name	Start Date	Finish Date	2018			2019	
	,			Oct	Nov	Dec	Jan	
				10	11	12	13	
Cost Centre C								
Cost Centre C	1 - Essential Basement Structure (Excl. AET Protection & Box Culvert)					1		
CC102310	[Area 6 - L06] Pile Head Treatment (22 nr BP)	17-Jul-18 A	12-Oct-18 A					
CC102401a	[Area 6 - L06] Construct Pile Cap / B1 Slab - 1a	27-Aug-18 A	19-Oct-18 A					
CC102402a	[Area 6 - L06] Construct Pile Cap / B1 Slab - 2a	12-Sep-18 A	12-Nov-18					
CC102405	[Area 6 - L06] Construct Pile Cap / B1 Slab -5	13-Sep-18 A	17-Nov-18					
CC102401b	[Area 6 - L06] Construct Pile Cap / B1 Slab - 1b	10-Oct-18 A	15-Nov-18					
CC102402b	[Area 6 - L06] Construct Pile Cap / B1 Slab - 2B	19-Oct-18 A	17-Nov-18			1		
CC102403	[Area 6 - L06] Construct Pile Cap / B1 Slab - 3	09-Nov-18	29-Nov-18					
CC102404	[Area 6 - L06] Construct Pile Cap / B1 Slab - 4	09-Nov-18	29-Nov-18					
Cost Centre D	- Public Infrastructure Works (PIW)							
Cost Centre D	2 - Austin Road West Lay-by							
Cost Centre D	2.2 Drainage							
MC30-Ch.17	70 to MC30-Ch.00							
MC30-Ch.1	00 to MC30-Ch.60 (MH SF_1.3 to SF1.2)							
CD220144	MC30-Ch170-00: 1350mm dia Drainage (SF1.3 to SF1.2) - Excavation & ELS	14-Sep-18 A	03-Oct-18 A]				
CD220146	MC30-Ch170-00: 1350mm dia Drainage (SF1.3 to SF1.2) - Install Drainage	26-Sep-18 A	31-Oct-18 A			1		
CD220148	MC30-Ch170-00: 1350mm dia Drainage (SF1.3 to SF1.2) - Construct Manhole	10-Oct-18 A	14-Nov-18			1		
MC30-Ch.6	MC30-Ch.60 to MC30-Ch.40 (MH SF_1.2 to SF_1.2B)					 		
CD220152	MC30-Ch170-00: 1350mm dia Drainage (SF1.2 to SF1.2B) - Sheet Pile	22-Oct-18 A	14-Nov-18			1		
CD220154	MC30-Ch170-00: 1350mm dia Drainage (SF1.2 to SF1.2B) - Excavation & ELS	15-Nov-18	12-Dec-18			1		
CD220156	MC30-Ch170-00: 1350mm dia Drainage (SF1.2 to SF1.2B) - Install Drainage	13-Dec-18	05-Jan-19				_	
CD220158	MC30-Ch170-00: 1350mm dia Drainage (SF1.2 to SF1.2B) - Construct Manhole	29-Dec-18	19-Jan-19			[



Project ID: L13MRP-20181031

Layout: L1-3MRP (Env)

Page: 2 of 2

West Kowloon Cultural District Authority
L1 Contract for Lyric Theatre Complex & Extended Basement
Three Month Rolling Programme (3MRP) - Status as of 31 Oct 2018



C. Action and Limit Levels for Construction Phase

Air Quality

The Action and Limit Levels for 1-hour and 24-hour TSP for the monitoring station are presented in following tables:

Table C-1: Action and Limit Levels for 1-hour TSP

Monitoring Station	Action Level (mg/m³)	Limit Level (mg/m³)
AM1	273.7	500
AM2A	274.2	500

Table C-2: Action and Limit Levels for 24-hour TSP

Monitoring Station	Action Level (μg/m³)	Limit Level (µg/m³)
AM1	143.6	260
AM2A	151.1	260

<u>Noise</u>

The Action and Limit Levels for Noise for the monitoring stations are presented in following table:

Table C-3: Action and Limit Levels for Construction Noise

Time Period & Monitoring Locations	Action Level	Limit Level
NM1A		_
0700-1900 hours on normal weekdays	When one documented complaint is received from any one of the sensitive receivers	75 dB(A)

D. Event and Action Plan for Air Quality, Noise, Landscape and Visual Impact

Air Quality

In case the Action and Limit Levels are not complied during construction stage, the following Event and Action Plan should be followed:

Table D-1: Event and Action Plan for Air Quality

informed of the results.

Event	Action						
	ET	IEC	WKCDA	Contractor			
Action Level							
1. Exceedance for one sample	1. Identify source, investigate the causes of exceedance and propose remedial measures;	 Check monitoring data submitted by ET; Check Contractor's working method. 	1. Notify Contractor	 Rectify any unacceptable practice; Amend working methods if appropriate. 			
	2. Inform IEC and WKCDA;						
	Repeat measurement to confirm finding;)					
	 Increase monitoring frequency to daily. 						
2. Exceedance for two or more consecutive samples	 Identify source; Inform IEC and WKCDA; Advise the WKCDA on 	 Check monitoring data submitted by ET; Check Contractor's working method; 		remedial to WKCDA within three working			
	the effectiveness of the proposed remedial measures;	3. Discuss with ET and Contractor on possible remedial measures;	3. Ensure remedial measures properly implemented.	2. Implement the agree proposals;3. Amend proposal if			
	4. Repeat measurements to confirm findings;	effectiveness of the		appropriate.			
	5. Increase monitoring frequency to daily;	proposed remedial measures;					
	6. Discuss with IEC and Contractor on remedial actions required;	5. Monitor the implementation of remedial measures.					
	7. If exceedance continues, arrange meeting with IEC and WKCDA;						
	8. If exceedance stops, cease additional monitoring.						
Limit Level							
Exceedance for one sample	1. Identify source, investigate the causes of exceedance and propose	 Check monitoring data submitted by ET; Check Contractor's 		1. Take immediate action to avoid further exceedance;			
	remedial measures; 2. Inform WKCDA, Contractor and EPD;	working method; 3. Discuss with ET and	3. Ensure remedial	Submit proposals for remedial actions to IEC within three working			
	3. Repeat measurement to confirm finding;		measures properly implemented.	days of notification; 3. Implement the agree			
	4. Increase monitoring	4. Advise the WKCDA on the effectiveness of the		proposals;			
	frequency to daily; 5. Assess effectiveness of Contractor's remedial actions and keep IEC, EPD and WKCDA	proposed remedial measures; 5. Monitor the implementation of remedial measures.		4. Amend proposal if appropriate.			

Event Action

- two or more consecutive samples
- 2. Exceedance for 1. Notify IEC, WKCDA, Contractor and EPD;
 - 2. Identify source;
 - 3. Repeat measurement to working method; confirm findings;
 - 4. Increase monitoring frequency to daily;
 - 5. Carry out analysis of Contractor's working procedures to determine possible mitigation to be implemented;
 - 6. Arrange meeting with IEC and WKCDA to discuss the remedial actions to be taken:
 - 7. Assess effectiveness of Contractor's remedial actions and keep IEC. EPD and WKCDA informed of the results;
 - 8. If exceedance stops, cease additional monitoring.

- 1. Check monitoring data 1. Confirm receipt of 1. Take immediate submitted by ET;
- 2. Check Contractor's
- 3. Discuss amongst WKCDA, ET, and Contractor on the potential with the Contractor remedial actions;
- 4. Review Contractor's remedial actions whenever necessary to assure their effectiveness measures properly and advise the WKCDA accordingly;
- 5. Monitor the implementation of remedial measures.

- in writing;
- 2. Notify Contractor; 2. Submit proposals for
- 3. In consolidation with the IEC, agree on the remedial measures to be implemented;
- 4. Ensure remedial implemented;
- 5. If exceedance continues, consider what portion of the work is responsible and instruct the Contractor to stop that portion of work until the exceedance is abated.

- notification of failure action to avoid further exceedance;
 - remedial actions to IEC within three working days of notification;
 - 3. Implement the agreed proposals;
 - 4. Resubmit proposals if problem still not under control;
 - 5. Stop the relevant portion of works as determined by the WKCDA until the exceedance is abated.

Construction Noise

In case the Action and Limit Levels are not complied during construction stage, the following Event and Action Plan should be followed:

Table D-2: Event and Action Plan for Construction Noise

Event	Action					
	ET	IEC	WKCDA	Contractor		
Action Level	Notify WKCDA, IEC and Contractor; Carry out investigation; Report the results of investigation to the IEC, WKCDA and Contractor; Discuss with the IEC and Contractor on remedial measures required; Increase monitoring frequency to check mitigation effectiveness.	investigation results	in writing;2. Notify Contractor;3. In consolidation	mitigation proposals to IEC and WKCDA;		
Limit Level	1. Inform IEC, WKCDA, Contractor and EPD; 2. Repeat measurements to confirm findings; 3. Increase monitoring frequency; 4. Identify source and investigate the cause of exceedance; 5. Carry out analysis of Contractor's working procedures; 6. Discuss with the IEC, Contractor and WKCDA on remedial measures required; 7. Assess effectiveness of Contractor's remedial actions and keep IEC, EPD and WKCDA informed of the results; 8. If exceedance stops, cease additional monitoring.	1. Discuss amongst WKCDA, ET, and Contractor on the potential remedial actions; 2. Review Contractor's remedial actions whenever necessary to assure their effectiveness and advise the WKCDA accordingly.	lin writing; 2. Notify Contractor; 3. In consolidation with the IEC, agree with the Contractor on the remedial measures to be implemented; 4. Supervise the implementation of remedial measures; 5. If exceedance continues, consider stopping the Contractor to	action to avoid further exceedance; 2. Submit proposals for remedial actions to IEC and WKCDA within 3 working days of notification; 3. Implement the agreed proposals; 4. Submit further proposal if problem still not under control; 5. Stop the relevant portion of works as instructed by the WKCDA until the exceedance is abated.		

Landscape and Visual Impact

In case of non-compliance of landscape and visual impacts, procedures in accordance with the Event and Action Plan should be followed:

Table D-3: Event and Action Plan for Landscape and Visual Impact

Event	Action					
	ET	IEC	WKCDA	Contractor		
Design Check	Design check to make sure the design complies with all the proposed mitigation measures in the EIA report; Prepare and submit	 Check report submitted by ET; Recommend remedial design if necessary. 	Undertake remedial design if necessary.	-		
Non-conformity on one occasion	report. 1. Identify source of non-conformity;	Check and verify source of non-conformity;	Notify Contractor; Ensure remedial	Amend working method as necessary;		
	 Report to IEC and WKCDA; Discuss remedial actions with IEC, WKCDA and Contractor; Monitor remedial actions until rectification 	2. Discuss remedial actions with ET and	actions are properly implemented. 2. Rectify day undertake not replacement remedial actions are properly implemented.	2. Rectify damage and undertake necessary		
		Contractor; 3. Advise WKCDA on effectiveness of proposed		replacement and remedial actions.		
		remedial actions; 4. Check implementation of remedial actions.				
Repeated non conformity	-1. Identify source of non-conformity; 2. Report to IEC and WKCDA; 3. Increase monitoring frequency; 4. Discuss remedial actions with IEC, WKCDA and Contractor; 5. Monitor remedial actions until rectification has been completed; 6. If non-conformity rectified, reduce monitoring frequency back to normal.	effectiveness of proposed remedial actions; 5. Supervise implementation of remedial actions.	Notify Contractor; Ensure remedial actions are properly implemented.	Amend working method as necessary; Rectify damage and undertake necessary replacement and remedial actions.		

E. Monitoring Schedule

OCTOBER 2018

Sunday	Monday	Tuesday	Wednesday	Thursday	Friday	Saturday
	1	2	3	4	5 AM1, AM2A - 24hrTSP, 1hr TSP x3 NM1A - Noise Impact Monitoring	6
7	8	9	10	11 AM1, AM2A - 24hrTSP, 1hr TSP x3 NM1A - Noise Impact Monitoring		13
14	15	16 AM1, AM2A - 24hrTSP, 1hr TSP x3 NM1A - Noise Impact Monitoring		18	19	20
21	AM1, AM2A - 24hrTSP, 1hr TSP x3 NM1A - Noise Impact Monitoring		24	25	26	27 AM1, AM2A - 24hrTSP*, 1hr TSP x3
28	29	30 AM1 - 24hr TSP*	31			
		Notes: AM1 - International Co AM2A - Austin Road \ NM1A - International (*24hr TSP impact mo monitoring was resch	West (Opposite to The Commerce Centre (IC nitoring at AM1 statio	e Harbourside) CC) n on 27/10/2018 was su	spended due to electri	city issue, the

NOVEMBER 2018

Sunday	Monday	Tuesday	Wednesday	Thursday	Friday	Saturday
				1	2 AM1, AM2A - 24hrTSP, 1hr TSP x3 NM1A - Noise Impact Monitoring	3
4	5	6	7	8 AM1, AM2A - 24hrTSP, 1hr TSP x3 NM1A - Noise Impact Monitoring		10
11	12	13	14 AM1, AM2A - 24hrTSP, 1hr TSP x3 NM1A - Noise Impact Monitoring		16	17
18	19	20 AM1, AM2A - 24hrTSP, 1hr TSP x3 NM1A - Noise Impact Monitoring		22	23	24
25	26 AM1, AM2A - 24hrTSP, 1hr TSP x3 NM1A - Noise Impact Monitoring		28	29	30 AM1, AM2A - 24hrTSP, 1hr TSP x3	
		AM2A - Austin Road \	ommerce Centre (ICC) West (Opposite to The Commerce Centre (ICC	Harbourside)		

F. Calibration Certifications

<u>High-Volume TSP Sampler</u> 5-Point Calibration Record

Location : AM1(ICC)
Calibrated by : K.T.Ho
Date : 12/08/2018

Sampler

Model : TE-5170 Serial Number : S/N 0767

Calibration Orifice and Standard Calibration Relationship

Serial Number : 2454

 Service Date
 :
 19 Mar 2018

 Slope (m)
 :
 2.05242

 Intercept (b)
 :
 -0.01383

 Correlation Coefficient(r)
 :
 0.99994

Standard Condition

Pstd (hpa) : 1013 Tstd (K) : 298.18

Calibration Condition

Pa (hpa) : 996 Ta(K) : 301

Resistance Plate		dH [green liquid]	Z	X=Qstd	IC	Y
		(inch water)		(cubic meter/min)	(chart)	(corrected)
1	18 holes	10.2	3.151	1.542	58	57.22
2	13 holes	7.0	2.610	1.279	48	47.36
3	10 holes	5.2	2.250	1.103	36	35.52
4	7 holes	3.8	1.923	0.944	26	25.65
5	5 holes	2.6	1.591	0.782	18	17.76

 $Notes: Z = SQRT\{dH(Pa/Pstd)(Tstd/Ta)\}, X = Z/m-b, Y(Corrected\ Flow) = IC*\{SQRT(Pa/Pstd)(Tstd/Ta)\}$

Sampler Calibration Relationship

Slope(m): <u>53.735</u> Intercept(b): <u>-24.01</u> Correlation Coefficient(r): <u>0.9946</u>

Checked by: _____ Date: 14/08/2018

Magnum Fan

<u>High-Volume TSP Sampler</u> <u>5-Point Calibration Record</u>

Location : AM1 (ICC)
Calibrated by : K.T.Ho
Date : 04/10/2018

Sampler

Model : TE-5170 Serial Number : S/N 0767

Calibration Orifice and Standard Calibration Relationship

Serial Number : 2454

 Service Date
 :
 19 Mar 2018

 Slope (m)
 :
 2.05242

 Intercept (b)
 :
 -0.01383

 Correlation Coefficient(r)
 :
 0.99994

Standard Condition

Pstd (hpa) : 1013 Tstd (K) : 298.18

Calibration Condition

Pa (hpa) : 1014 Ta(K) : 301

Resistance Plate		dH [green liquid]	Z	X=Qstd	IC	Y
		(inch water)		(cubic meter/min)	(chart)	(corrected)
1	18 holes	10.2	3.179	1.556	60	59.73
2	13 holes	7.6	2.744	1.344	50	49.77
3	10 holes	5.9	2.418	1.185	42	41.81
4	7 holes	4.0	1.991	0.977	28	27.87
5	5 holes	2.6	1.605	0.789	16	15.93

 $Notes: Z = SQRT\{dH(Pa/Pstd)(Tstd/Ta)\}, X = Z/m-b, Y(Corrected\ Flow) = IC*\{SQRT(Pa/Pstd)(Tstd/Ta)\}$

Sampler Calibration Relationship

Slope(m): <u>57.628</u> Intercept(b): <u>-28.405</u> Correlation Coefficient(r): <u>0.9967</u>

Checked by: Date: 07/10/2018

Magnum Fan

<u>High-Volume TSP Sampler</u> <u>5-Point Calibration Record</u>

Location : AM2A (Harbourside)

Calibrated by : K.T.Ho
Date : 12/08/2018

<u>Sampler</u>

Model : TE-5170 Serial Number : S/N 8919

Calibration Orifice and Standard Calibration Relationship

Serial Number : 2454

 Service Date
 :
 19 Mar 2018

 Slope (m)
 :
 2.05242

 Intercept (b)
 :
 -0.01383

 Correlation Coefficient(r)
 :
 0.99994

Standard Condition

Pstd (hpa) : 1013 Tstd (K) : 298.18

Calibration Condition

Pa (hpa) : 996 Ta(K) : 301

Resi	stance Plate	dH [green liquid]	Z	X=Qstd	IC	Y
		(inch water)		(cubic meter/min)	(chart)	(corrected)
1	18 holes	12.2	3.446	1.686	62	61.17
2	13 holes	8.8	2.927	1.433	52	51.30
3	10 holes	6.4	2.496	1.223	40	39.46
4	7 holes	4.0	1.973	0.968	32	31.57
5	5 holes	2.6	1.591	0.782	20	19.73

 $Notes: Z = SQRT\{dH(Pa/Pstd)(Tstd/Ta)\}, \ X = Z/m-b, \ Y(Corrected\ Flow) = IC*\{SQRT(Pa/Pstd)(Tstd/Ta)\}$

Sampler Calibration Relationship

Slope(m): $\underline{44.962}$ Intercept(b): $\underline{-14.128}$ Correlation Coefficient(r): $\underline{0.9954}$

Checked by: _____ Date: <u>14/08/2018</u>

Magnum Fan

<u>High-Volume TSP Sampler</u> <u>5-Point Calibration Record</u>

Location : AM2A (Harbourside)

 Calibrated by
 :
 K.T.Ho

 Date
 :
 04/10/2018

Sampler

Model : TE-5170 Serial Number : S/N 8919

Calibration Orifice and Standard Calibration Relationship

Serial Number : 2454

 Service Date
 : 19 Mar 2018

 Slope (m)
 : 2.05242

 Intercept (b)
 : -0.01383

 Correlation Coefficient(r)
 : 0.99994

Standard Condition

Pstd (hpa) : 1013 Tstd (K) : 298.18

Calibration Condition

Pa (hpa) : 1014 Ta(K) : 301

Resi	stance Plate	dH [green liquid]	Z	X=Qstd	IC	Y
		(inch water)		(cubic meter/min)	(chart)	(corrected)
1	18 holes	12.2	3.477	1.701	60	59.73
2	13 holes	8.6	2.919	1.429	50	49.77
3	10 holes	6.0	2.438	1.195	40	39.82
4	7 holes	4.0	1.991	0.977	28	27.87
5	5 holes	2.6	1.605	0.789	16	15.93

 $Notes: Z = SQRT\{dH(Pa/Pstd)(Tstd/Ta)\}, X = Z/m-b, Y(Corrected\ Flow) = IC*\{SQRT(Pa/Pstd)(Tstd/Ta)\}$

Sampler Calibration Relationship

Checked by: _____ Date: <u>07/10/2018</u>

Magnum Fan



TE-5025A

RECALIBRATION **DUE DATE:**

March 19, 2019

ertificate of

Calibration Certification Information

Cal. Date:

March 19, 2018

Rootsmeter S/N: 438320

Ta: 294

°K

Operator: Jim Tisch Calibration Model #:

Calibrator S/N: 2454

Pa: 746.8 mm Hg

Run	Vol. Init (m3)	Vol. Final (m3)	ΔVol. (m3)	ΔTime (min)	ΔP (mm Hg)	ΔH (in H2O)
1	1	2	1	1.4300	3.2	2.00
2	3	4	1	1.0040	6.4	4.00
3	5	6	1	0.9030	7.9	5.00
4	7	8	1	0.8590	8.7	5.50
5	9	10	1	0.7080	12.8	8.00

	Data Tabulation								
Vstd (m3)	Qstd (x-axis)	$\sqrt{\Delta H\left(\frac{Pa}{Pstd}\right)\left(\frac{Tstd}{Ta}\right)}$ (y-axis)	Va	Qa (x-axis)	$\sqrt{\Delta H(Ta/Pa)}$ (y-axis)				
0.9917	0.6935	1.4113	0.9957	0.6963	0.8874				
0.9874	0.9835	1.9959	0.9914	0.9875	1.2549				
0.9854	1.0913	2.2315	0.9894	1.0957	1.4030				
0.9843	1.1459	2.3405	0.9883	1.1506	1,4715				
0.9789	1.3826	2.8227	0.9829	1.3882	1.7747				
	m=	2.05242		m=	1.28519				
QSTD[b=	-0.01383	QA	b=	-0.00869				
and the state of t	r=	0.99994	- ·	r=	0.99994				

9	Calculation	ıs		
Vstd=	ΔVol((Pa-ΔP)/Pstd)(Tstd/Ta)	Va=	ΔVol((Pa-ΔP)/Pa)	
Qstd= Vstd/ΔTime			Va/ΔTime	
	For subsequent flow rat	e calculation	s:	
Qstd=	$1/m\left(\left(\sqrt{\Delta H\left(\frac{Pa}{Pstd}\right)\left(\frac{Tstd}{Ta}\right)}\right)-b\right)$	Qa=	$1/m\left(\left(\sqrt{\Delta H\left(Ta/Pa\right)}\right)-b$	

Security of the second	Standard Conditions
Tstd:	298.15 °K
Pstd:	760 mm Hg
2015111081781-1-1	Key
ΔH: calibrator	manometer reading (in H2O)
ΔP: rootsmete	er manometer reading (mm Hg)
	olute temperature (°K)
Pa: actual bar	ometric pressure (mm Hg)
b: intercept	
m: slope	

RECALIBRATION

US EPA recommends annual recalibration per 1998 40 Code of Federal Regulations Part 50 to 51, Appendix B to Part 50, Reference Method for the Determination of Suspended Particulate Matter in the Atmosphere, 9.2.17, page 30



SIBATA SCIENTIFIC TECHNOLOGY LTD.

1-1-62, Nakane, Soka, Saitama, 340-0005 Japan

TEL: 048-933-1582 FAX: 048-933-1591

CALIBRATION CERTIFICATE

Date: April 6th, 2018

Equipment Name

: Digital Dust Indicator, Model LD-5R

Code No.

: 080000-72

Quantity

: - 1 unit

Serial No.

: 841723

Sensitivity

: 0.001 mg/m3

Sensitivity Adjustment

: 615CPM

Scale Setting

: April 2rd, 2018

We hereby certify that the avobe mentioned instrment has been calibrated satisfactory.

Sincerely

SIBATA SCIENTIFIC TECHNOLOGY LTD.

Tong Zhang

Overseas Sales Division



REPORT OF EQUIPMENT PERFORMANCE CHECK / CALIBRATION

: HK180419

REPORT NO. PROJECT NAME DATE OF ISSUE

PERFORMANCE CHECK / CALIBRATION OF DUST METER : 2/5/2018

CUSTOMER

: Envirotech Services Company

ADDRESS

: Rm. 113, 1/F., MY LOFT, 9 HOI WING ROAD, TUEN MUN, N.T.

REPORT NO.

HK180419 HK180419-01

PROJECT ITEM NO. PERFORMANCE CHECK / CALIBRATED EQUIPMENT

MANUFACTURER

Digital Dust Indicator SIBATA

MODEL NO.

LD-5R

SERIAL NO. EQUIPMENT NO. : 841723

RECEIPT DATE

27/4/2018

PERFORMANCE CHECK / CALIBRATION DATE: 28/4/2018

PERFORMANCE CHECK / CALIBRATION Information

CODE	Calibration Parameter	Method Procedure	Reference Method
Dust PC/CAL	Performance Check / Calibration of Dust Meter	CAL003	General Technical Requirements of Environmental Monitoring, Environmental Monitoring & Audit Guidelines for Development Projects in HK

Notes: 1. This report shall not be reproduced, except in full, without prior approval from Pilot Testing Limited.

2. Performance Check / Calibration result relates to performance check / calibration item(s) as received.

Approved Signatory

Wong Po Yan Pauline (Assistant Laboratory Manager) Issue Date:

2/5/2018



REPORT OF PERFORMANCE CHECK / CALIBRATION

PROJECT NAME DATE OF ISSUE PERFORMANCE CHECK / CALIBRATION OF DUST METER 2/5/2018

REPORT NO. HK180419

PERFORMANCE CHECK / CALIBRATED EQUIPMENT

MANUFACTURER

Digital Dust Indicator SIBATA

MODEL NO.

LD-5R

841723

SERIAL NO. EQUIPMENT NO. SENSITIVITY ADJUSTMENT (CPM) PERFORMANCE CHECK / CALIBRATION DATE

615 28/4/2018

STANDARD EQUIPMENT TYPE

HIGH VOLUME AIR SAMPLER TISCH

MANUFACTURER MODEL NO. EQUIPMENT REF NO.

TE-5170 PTL_HV002

LAST CALIBRATION DATE

27/4/2018

EQUIPMENT PERFORMANCE CHECK / CALIBRATION RESULTS:

Sensitivity Adjustment Scale Setting (Before Performance check / Calibration): Sensitivity Adjustment Scale Setting (After Performance check / Calibration):

615 CPM 615 CPM

	Time		Mean Pressure (hPa)	Concentration in ug/m ³	Total	Concentration in Count/Minute ³
Trial no. in 1-hr period		Mean Temp (°C)		(Standard equipment)	Count ²	(Performance Check / Calibrated equipment)
				(Y - Axis)	(Performance Check / Calibrated equipment)	(X - Axis)
Zero Check ¹	28/4/2018,9:50:00 AM	24.9	1015	_ 0	0	0
1	28/4/2018,11:32:00 AM	24.9	1015	53	3926	65
2	28/4/2018,12:38:00 PM	24.9	1015	58	4121	69
3	28/4/2018,1:46:00 PM	24.9	1015	16	618	10

Linear Regression of Y on X

Slope (K- factor)

Correlation Coefficient

0.8 0.9914 28/4/2019

Validity of Performance Check / Calibration Record

70.0 measurement from standard 60.0 40.0 30.0 10.0 0.0 10.0 20.0 30.0 40.0 50.0 60,0 70.0 80.0 ce check/calibrated equipment (count/minute)

Zero check conducted as per CAL003 SOP and manufacturer's manual as appropriate. Notes: 1.

- 2. Total Count was measured by Digital Dust Indicator.
- 3. Count/minute was calcuated by (Total Count/60)
- 4. This report shall not be reproduced, except in full, without prior approval from Pilot Testing Limited.
- Performance Check / Calibration result relates to performance check / calibration item(s) as received. 5.

Operator:

MA Ching Him, Jackey

Signature:

Date:

28/4/2018

Checked by:

Wong Po Yan, Pauline

Signature

2/5/2018



SIBATA SCIENTIFIC TECHNOLOGY LTD.

1-1-62, Nakane, Soka, Saitama, 340-0005 Japan

TEL: 048-933-1582 FAX: 048-933-1591

CALIBRATION CERTIFICATE

Date: April 6th, 2018

Equipment Name

: Digital Dust Indicator, Model LD-5R

Code No.

: 080000-72

Quantity

:- 1 unit

Serial No.

: 841724

Sensitivity

: 0.001 mg/m3

Sensitivity Adjustment

: 618CPM

Scale Setting

: April 2rd, 2018

We hereby certify that the avobe mentioned instrment has been calibrated satisfactory.

Sincerely

SIBATA SCIENTIFIC TECHNOLOGY LTD.

Tong Zhang

Overseas Sales Division



REPORT OF EQUIPMENT PERFORMANCE CHECK / CALIBRATION

REPORT NO. PROJECT NAME DATE OF ISSUE

: HK180420 : PERFORMANCE CHECK / CALIBRATION OF DUST METER : 2/5/2018

CUSTOMER

: Envirotech Services Company

ADDRESS

: Rm. 113, 1/F., MY LOFT, 9 HOI WING ROAD, TUEN MUN, N.T.

REPORT NO.

: HK180420 : HK180420-01

PROJECT ITEM NO. PERFORMANCE CHECK / CALIBRATED EQUIPMENT

MANUFACTURER

Digital Dust Indicator SIBATA

MODEL NO. SERIAL NO.

LD-5R : 841724

EQUIPMENT NO.

RECEIPT DATE PERFORMANCE CHECK / CALIBRATION DATE: 28/4/2018

27/4/2018

PERFORMANCE CHECK / CALIBRATION Information

CODE	Calibration Parameter	Method Procedure	Reference Method
Dust PC/CAL	Performance Check / Calibration of Dust Meter	CAL003	General Technical Requirements of Environmental Monitoring, Environmental Monitoring & Audit Guidelines for Development Projects in HK

Notes: 1. This report shall not be reproduced, except in full, without prior approval from Pilot Testing Limited.

2. Performance Check / Calibration result relates to performance check / calibration item(s) as received.

Approved Signatory

Wong Po Yan Pauline (Assistant Laboratory Manager) Issue Date:

2/5/2018



REPORT OF PERFORMANCE CHECK / CALIBRATION PROJECT NAME : DATE OF ISSUE :

PERFORMANCE CHECK / CALIBRATION OF DUST METER 2/5/2018

REPORT NO. HK180420

PERFORMANCE CHECK / CALIBRATED EQUIPMENT

MANUFACTURER

Digital Dust Indicator SIBATA

MODEL NO. SERIAL NO. EQUIPMENT NO. LD-5R 841724

SENSITIVITY ADJUSTMENT (CPM) PERFORMANCE CHECK / CALIBRATION DATE

618 28/4/2018

STANDARD EQUIPMENT

HIGH VOLUME AIR SAMPLER TISCH

MANUFACTURER MODEL NO. EQUIPMENT REF NO. LAST CALIBRATION DATE

TE-5170 PTL_HV002 27/4/2018

EQUIPMENT PERFORMANCE CHECK / CALIBRATION RESULTS:

Sensitivity Adjustment Scale Setting (Before Performance check / Calibration): Sensitivity Adjustment Scale Setting (After Performance check / Calibration):

617 CPM 617 СРМ

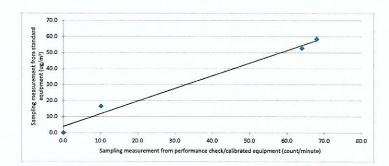
	Time	Mean Temp (°C)	Mean Pressure (hPa)	Concentration in ug/m ³	Total	Concentration in Count/Minute ³
Trial no. in 1-hr period				(Standard equipment)	Count ²	(Performance Check / Calibrated equipment)
				(Y - Axis)	(Performance Check / Calibrated equipment)	(X - Axis)
Zero Check ¹	28/4/2018,9:50:00 AM	24.9	1015	_ 0	0	0
1	28/4/2018,11:32:00 AM	24.9	1015	53	3840	64
2	28/4/2018,12:38:00 PM	24.9	1015	58	4079	68
3	28/4/2018,1:46:00 PM	24.9	1015	16	604	10

Linear Regression of Y on X Slope (K- factor)

Correlation Coefficient

8.0 0.9916 28/4/2019

Validity of Performance Check / Calibration Record



Zero check conducted as per CAL003 SOP and manufacturer's manual as appropriate. Notes: 1.

- 2. Total Count was measured by Digital Dust Indicator.
- 3. Count/minute was calcuated by (Total Count/60)
- 4. This report shall not be reproduced, except in full, without prior approval from Pilot Testing Limited.
- Performance Check / Calibration result relates to performance check / calibration item(s) as received. 5.

Operator: MA Ching Him, Jackey Signature: Date: 28/4/2018

Checked by: Wong Po Yan, Pauline Signature Date: 2/5/2018



Sun Creation Engineering Limited

Calibration & Testing Laboratory

Certificate of Calibration

校正證書

Certificate No.: C183089

證書編號

ITEM TESTED / 送檢項目 (Job No. / 序引編號: IC18-1132)

Date of Receipt / 收件日期: 31 May 2018

Description / 儀器名稱

Sound Level Meter

Manufacturer / 製造商

Rion

Model No. / 型號 Serial No. / 編號

NL-52

00331805

Supplied By / 委託者

Envirotech Services Co.

Room 113, 1/F, My Loft, 9 Hoi Wing Road, Tuen Mun,

New Territories, Hong Kong

TEST CONDITIONS/測試條件

Temperature / 溫度 :

 $(23 \pm 2)^{\circ}$ C

Relative Humidity / 相對濕度 :

 $(50 \pm 25)\%$

Line Voltage / 電壓 :

TEST SPECIFICATIONS / 測試規範

Calibration check

10 June 2018

TEST RESULTS / 測試結果

DATE OF TEST / 測試日期

The results apply to the particular unit-under-test only.

The results do not exceed manufacturer's specification.

The results are detailed in the subsequent page(s).

The test equipment used for calibration are traceable to National Standards via:

- The Government of The Hong Kong Special Administrative Region Standard & Calibration Laboratory
- Agilent Technologies / Keysight Technologies
- Rohde & Schwarz Laboratory, Germany
- Fluke Everett Service Center, USA

Tested By 測試

Certified By

H C Chan

Date of Issue 簽發日期

Website/網址: www.suncreation.com

14 June 2018

核證

written approval of this laboratory.

Engineer

The test equipment used for calibration are traceable to the Nation Standards as specified in this certificate. This certificate shall not be reproduced except in full, without the prior

本證書所載校正用之測試器材均可溯源至國際標準。局部複印本證書需先獲本實驗所書面批准。



Sun Creation Engineering Limited Calibration & Testing Laboratory

Certificate of Calibration 校正證書

Certificate No.:

C183089

證書編號

1. The unit-under-test (UUT) was allowed to stabilize in the laboratory for over 12 hours, and switched on to warm up for over 10 minutes before the commencement of the test.

2. Self-calibration was performed before the test.

3. The results presented are the mean of 3 measurements at each calibration point.

4. Test equipment:

Equipment ID

Description

Certificate No.

CL280

40 MHz Arbitrary Waveform Generator

C180024

CL281

Multifunction Acoustic Calibrator

PA160023

5. Test procedure: MA101N.

6. Results:

6.1 Sound Pressure Level

6.1.1 Reference Sound Pressure Level

	UUT Setting				d Value	UUT	IEC 61672
Range (dB)	Function	Frequency Weighting	Time Weighting	Level (dB)	Freq. (kHz)	Reading (dB)	Class 1 Spec.
30 - 130	L _A	A	Fast	94.00	1	94.2	± 1.1

6.1.2 Linearity

	UU'	T Setting		Applied	d Value	UUT	
Range (dB)	Function	Frequency Weighting	Time Weighting	Level (dB)	Freq. (kHz)	Reading (dB)	
30 - 130	L_{A}	A	Fast	94.00	1	94.2 (Ref.)	
				104.00		104.2	
				114.00		114.2	

IEC 61672 Class 1 Spec. : ± 0.6 dB per 10 dB step and ± 1.1 dB for overall different.

6.2 Time Weighting

	UUT	Setting		Applie	d Value	UUT	IEC 61672	
Range (dB)	Function	Frequency Weighting	Time Weighting	Level (dB)	Freq. (kHz)	Reading (dB)	Class 1 Spec. (dB)	
30 - 130 L _A	A	Fast	94.00	1	94.2	Ref.		
			Slow			94.2	± 0.3	

The test equipment used for calibration are traceable to the Nation Standards as specified in this certificate. This certificate shall not be reproduced except in full, without the prior written approval of this laboratory.

本證書所載校正用之測試器材均可溯源至國際標準。局部複印本證書需先獲本實驗所書面批准。

Fax/傳真: (852) 2744 8986

Tel/電話: (852) 2927 2606



Sun Creation Engineering Limited Calibration & Testing Laboratory

Certificate of Calibration

校正證書

Certificate No.: C183089

證書編號

6.3 Frequency Weighting

6.3.1 A-Weighting

		Setting		Appl	ied Value	UUT	IEC 61672		
Range (dB)	Function	Frequency Weighting	Time Weighting	Level (dB)	Freq.	Reading (dB)	Class 1 Spec.		
30 - 130	L_A	A	Fast	94.00	63 Hz	67.9	-26.2 ± 1.5		
			MEDIVE		125 Hz	78.0	-16.1 ± 1.5		
					250 Hz	85.5	-8.6 ± 1.4		
					500 Hz	91.0	-3.2 ± 1.4		
					1 kHz	94.2	Ref.		
					2 kHz	95.4	$+1.2 \pm 1.6$		
					4 kHz	95.2	$+1.0 \pm 1.6$		
					8 kHz	93.2	-1.1 (+2.1; -3.1		
					12.5 kHz	89.8	-4.3 (+3.0 : -6.0		

6.3.2 C-Weighting

	UUT	Setting		Appl	ied Value	UUT	IEC 61672
Range (dB)	Function	Frequency Weighting	Time Weighting	Level (dB)	Freq.	Reading (dB)	Class 1 Spec.
30 - 130	L_{C}	C	Fast	94.00	63 Hz	93.3	-0.8 ± 1.5
					125 Hz	94.0	-0.2 ± 1.5
					250 Hz	94.2	0.0 ± 1.4
					500 Hz	94.2	0.0 ± 1.4
					1 kHz	94.2	Ref.
					2 kHz	94.1	-0.2 ± 1.6
					4 kHz	93.4	-0.8 ± 1.6
					8 kHz	91.3	-3.0 (+2.1; -3.1)
					12.5 kHz	87.9	-6.2 (+3.0; -6.0)

Remarks: - UUT Microphone Model No.: UC-59 & S/N: 04870

- Mfr's Spec. : IEC 61672 Class 1

- Uncertainties of Applied Value: 94 dB : 63 Hz - 125 Hz $: \pm 0.35 \text{ dB}$

250 Hz - 500 Hz : ± 0.30 dB : ± 0.20 dB 1 kHz 2 kHz - 4 kHz $: \pm 0.35 \text{ dB}$ 8 kHz $: \pm 0.70 \text{ dB}$

12.5 kHz

104 dB : 1 kHz 114 dB : 1 kHz : ± 0.10 dB (Ref. 94 dB) : ± 0.10 dB (Ref. 94 dB)

- The uncertainties are for a confidence probability of not less than 95 %.

Only the original copy or the laboratory's certified true copy is valid.

The values given in this Certificate only relate to the values measured at the time of the test and any uncertainties quoted will not include allowance for the equipment long term drift, variations with environment changes, vibration and shock during transportation, overloading, mis-handling, or the capability of any other laboratory to repeat the measurement. Sun Creation Engineering Limited shall not be liable for any loss or damage resulting from the use of the equipment. damage resulting from the use of the equipment.

The test equipment used for calibration are traceable to the Nation Standards as specified in this certificate. This certificate shall not be reproduced except in full, without the prior written approval of this laboratory.

本證書所載校正用之測試器材均可溯源至國際標準。局部複印本證書需先獲本實驗所書面批准。

Sun Creation Engineering Limited - Calibration & Testing Laboratory c/o 4/F, 1 Hing On Lane, Tuen Mun, New Territories, Hong Kong 輝創工程有限公司 一 校正及檢測實驗所

c/o 香港新界屯門興安里一號四樓 Tel/電話: (852) 2927 2606

Fax/傳真: (852) 2744 8986

E-mail/電郵: callab@suncreation.com

Website/網址: www.suncreation.com



Sun Creation Engineering Limited

Calibration & Testing Laboratory

Certificate of Calibration

校正證書

Certificate No.:

C181755

證書編號

ITEM TESTED / 送檢項目 (Job No. / 序引編號: IC18-0616)

Date of Receipt / 收件日期: 20 March 2018

Description / 儀器名稱

Sound Level Calibrator

Manufacturer / 製造商

Rion

Model No./型號

NC-73

Serial No./編號 Supplied By / 委託者 10486660

Envirotech Services Co.

Room 113, 1/F, My Loft, 9 Hoi Wing Road, Tuen Mun,

New Territories, Hong Kong

TEST CONDITIONS / 測試條件

Temperature / 温度: $(23 \pm 2)^{\circ}$ C

Relative Humidity / 相對濕度 :

 $(50 \pm 25)\%$

Line Voltage / 電壓 :

TEST SPECIFICATIONS / 測試規範

Calibration check

DATE OF TEST / 測試日期

5 April 2018

TEST RESULTS / 測試結果

The results apply to the particular unit-under-test only.

The results do not exceed manufacturer's specification.

The results are detailed in the subsequent page(s).

The test equipment used for calibration are traceable to National Standards via:

- The Government of The Hong Kong Special Administrative Region Standard & Calibration Laboratory
- Agilent Technologies / Keysight Technologies
- Rohde & Schwarz Laboratory, Germany
- Fluke Everett Service Center, USA

Tested By 測試

Engineer

Certified By

核證

Tel/電話: (852) 2927 2606

H C Chan

Date of Issue 簽發日期

11 April 2018

Engineer

The test equipment used for calibration are traceable to the Nation Standards as specified in this certificate. This certificate shall not be reproduced except in full, without the prior written approval of this laboratory

E-mail/電郵: callab@suncreation.com

本證書所載校正用之測試器材均可溯源至國際標準。局部複印本證書需先獲本實驗所書面批准。

Fax/傳真: (852) 2744 8986



Sun Creation Engineering Limited

Calibration & Testing Laboratory

Certificate of Calibration 校正證書

Certificate No.:

C181755

證書編號

1. The unit-under-test (UUT) was allowed to stabilize in the laboratory for over 12 hours before the commencement of the test.

2. The results presented are the mean of 3 measurements at each calibration point.

3. Test equipment:

Equipment ID CL130 CL281 TST150A <u>Description</u>
Universal Counter
Multifunction Acoustic Calibrator
Measuring Amplifier

Certificate No. C173864 PA160023 C181288

4. Test procedure: MA100N.

5. Results:

5.1 Sound Level Accuracy

UUT Nominal Value	Measured Value (dB)	Mfr's Spec.	Uncertainty of Measured Value (dB)				
94 dB, 1 kHz	93.7	± 0.5	± 0.2				

5.2 Frequency Accuracy

UUT Nominal Value (kHz)	Measured Value (kHz)	Mfr's Spec.	Uncertainty of Measured Value (Hz)
1	0.988	1 kHz ± 2 %	± 1

Remark: The uncertainties are for a confidence probability of not less than 95 %.

Note:

Only the original copy or the laboratory's certified true copy is valid.

The values given in this Certificate only relate to the values measured at the time of the test and any uncertainties quoted will not include allowance for the equipment long term drift, variations with environment changes, vibration and shock during transportation, overloading, mis-handling, or the capability of any other laboratory to repeat the measurement. Sun Creation Engineering Limited shall not be liable for any loss or damage resulting from the use of the equipment.

The test equipment used for calibration are traceable to the Nation Standards as specified in this certificate. This certificate shall not be reproduced except in full, without the prior written approval of this laboratory.

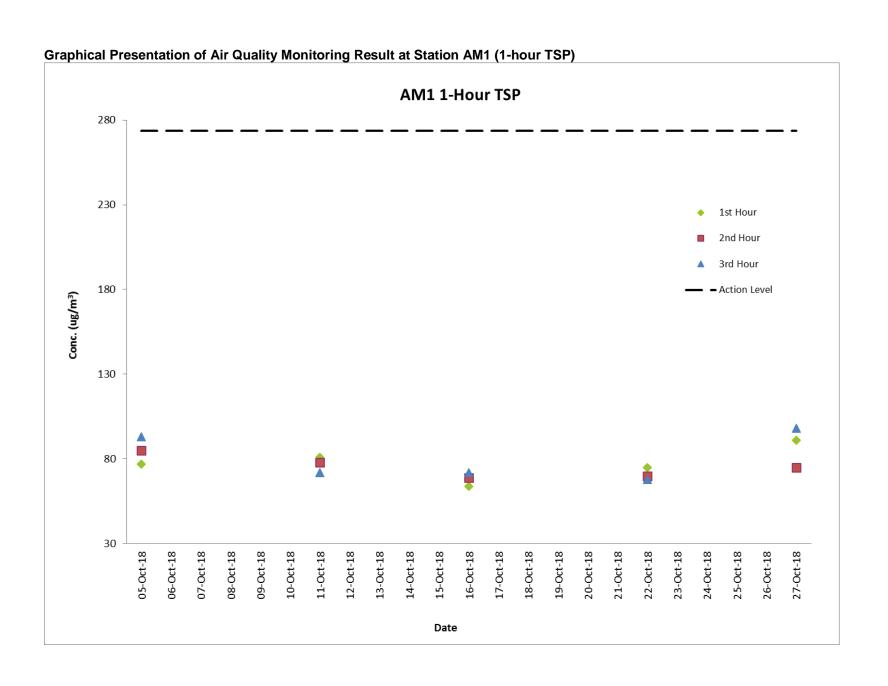
Website/網址: www.suncreation.com

本證書所載校正用之測試器材均可溯源至國際標準。局部複印本證書需先獲本實驗所書面批准。

G. Graphical Plots of the Monitoring Results

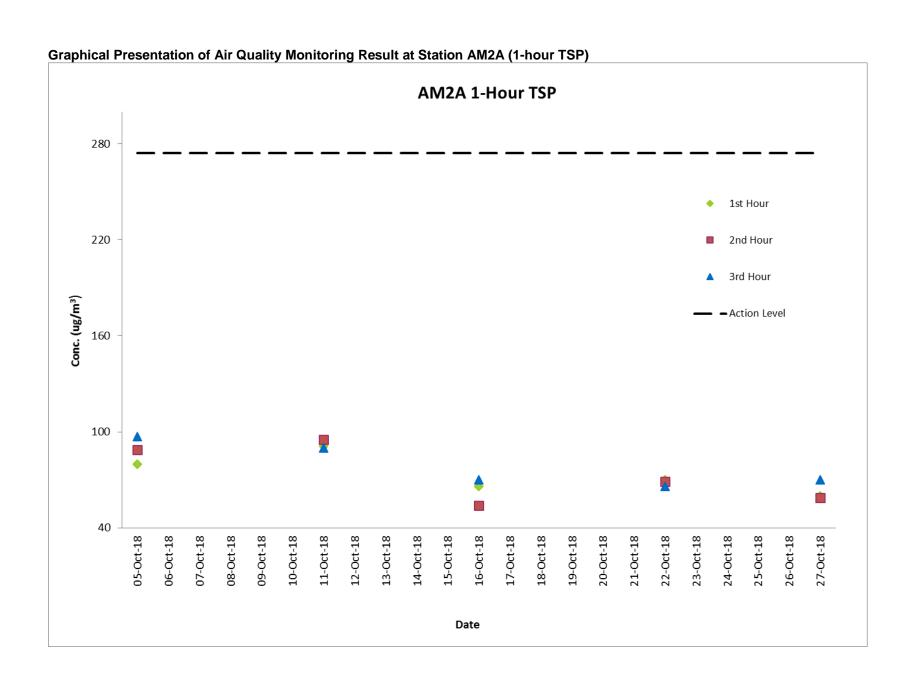
Air Quality Monitoring Result at Station AM1 (1-hour TSP)

					Conc. (µg/m³	Action	Limit	
	Weather						Level	Level
Date	Condition	Ti	me	1 st Hour	2 nd Hour	3 rd Hour	$(\mu g/m^3)$	$(\mu g/m^3)$
05-Oct-18	Sunny	8:12 -	- 11:12	77	85	93	273.7	500
11-Oct-18	Cloudy	10:55	- 13:55	81	78	72	273.7	500
16-Oct-18	Cloudy	8:02 -	- 11:02	64	69	72	273.7	500
22-Oct-18	Sunny	7:50 -	- 10:50	75	70	68	273.7	500
27-Oct-18	Fine	8:12 -	- 11:12	91	75	98	273.7	500



Air Quality Monitoring Result at Station AM2A (1-hour TSP)

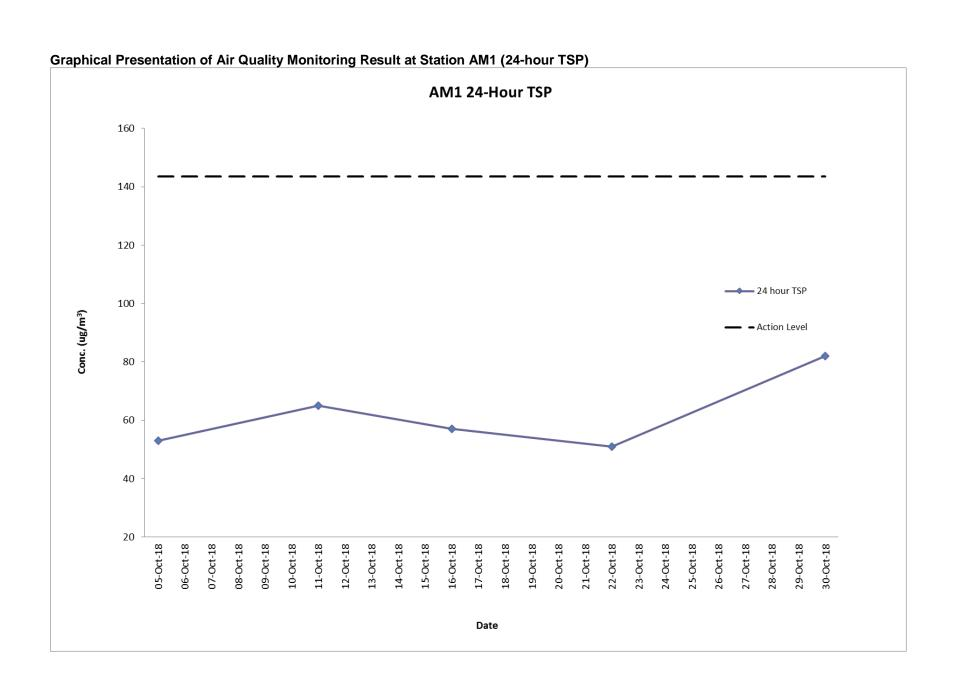
						Conc. (µg/m³)	Action	Limit	
	Weather							Level	Level
Date	Condition	Time			1 st Hour	2 nd Hour	3 rd Hour	$(\mu g/m^3)$	$(\mu g/m^3)$
05-Oct-18	Sunny	8:25	-	11:25	80	89	97	274.2	500
11-Oct-18	Cloudy	10:22	-	13:22	91	95	90	274.2	500
16-Oct-18	Cloudy	8:18	-	11:18	66	54	70	274.2	500
22-Oct-18	Sunny	8:06	-	11:06	70	69	66	274.2	500
27-Oct-18	Fine	8:25	-	11:25	60	59	70	274.2	500



Air Quality Monitoring Result at Station AM1 (24-hour TSP)

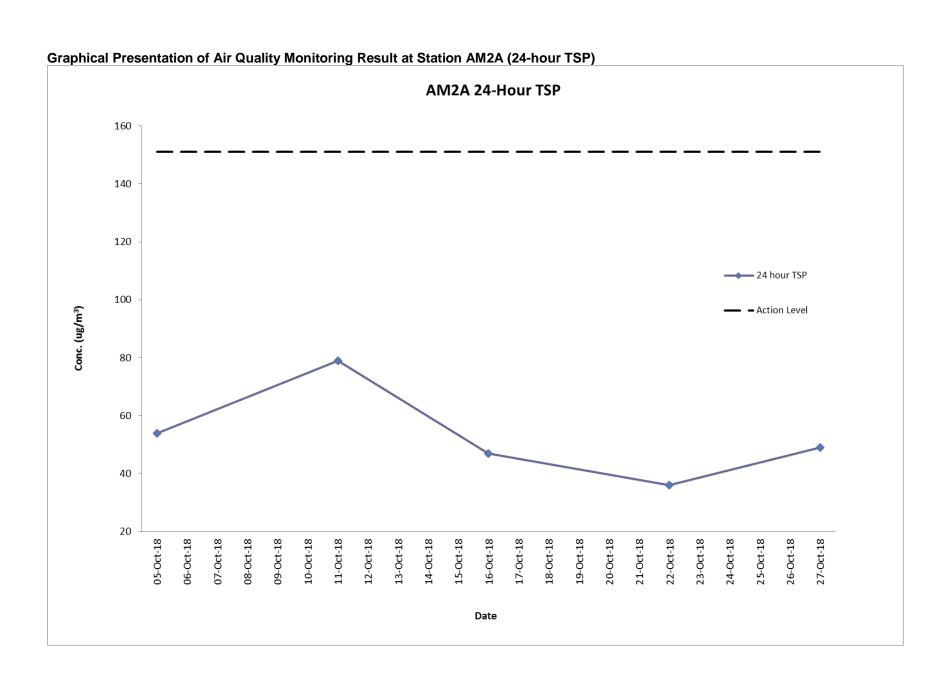
Star	rt	Finis	sh	Filter W	eight (g)	Elapsed Time Reading		Sampling	Flow	Flow Rate (m ³ /min)		Conc.	Weather	Action	Limit
Date	Time	Date	Time	Initial	Final	Initial	Final	Time (hrs)	Initial	Final	Average	(µg/m ³)	Condition	Level	Level
05-Oct-18	08:10	06-Oct-18	08:10	2.7101	2.8024	23256.38	23280.38	24	1.22	1.22	1.22	53	Sunny	143.6	260
11-Oct-18	10:53	12-Oct-18	10:53	2.6753	2.7889	23280.38	23304.38	24	1.22	1.22	1.22	65	Cloudy	143.6	260
16-Oct-18	08:00	17-Oct-18	08:00	2.7006	2.8006	23304.38	23328.38	24	1.22	1.22	1.22	57	Cloudy	143.6	260
22-Oct-18	07:52	23-Oct-18	07:52	2.6906	2.7805	23328.38	23352.38	24	1.22	1.22	1.22	51	Sunny	143.6	260
30-Oct-18	08:10	31-Oct-18	08:10	2.6824	2.8271	23352.38	23376.38	24	1.22	1.22	1.22	82	Fine	143.6	260

Remarks: The 24hr TSP impact monitoring at AM1 station scheduled on 27/10/2018 was suspended due to electricity issue, the monitoring was rescheduled to 30/10/2018.



Air Quality Monitoring Result at Station AM2A (24-hour TSP)

Star	rt	Finis	sh	Filter W	eight (g)		d Time ding	Sampling	Flow	Rate (m ³ /	min)	Conc.	Weather	Action	Limit
Date	Time	Date	Time	Initial	Final	Initial	Final	Time (hrs)	Initial	Final	Average	(µg/m ³)	Condition	Level	Level
05-Oct-18	08:22	06-Oct-18	08:22	2.6822	2.7819	18911.59	18935.59	24	1.29	1.29	1.29	54	Sunny	151.1	260
11-Oct-18	10:20	12-Oct-18	10:20	2.6707	2.8180	18935.59	18959.59	24	1.29	1.29	1.29	79	Cloudy	151.1	260
16-Oct-18	08:15	17-Oct-18	08:15	2.6911	2.7780	18959.59	18983.59	24	1.29	1.29	1.29	47	Cloudy	151.1	260
22-Oct-18	08:03	23-Oct-18	08:03	2.6962	2.7623	18983.59	19007.59	24	1.29	1.29	1.29	36	Sunny	151.1	260
27-Oct-18	08:22	28-Oct-18	08:22	2.6874	2.7793	19007.59	19031.59	24	1.29	1.29	1.29	49	Fine	151.1	260



Noise Monitoring Result at Station NM1A

Date	Time	Measured L ₁₀ , dB(A)	Measured L ₉₀ , dB(A)	L _{eq} (30 min.)*, dB(A)
05-Oct-18	10:30	66.4	62.4	
05-Oct-18	10:35	65.8	61.7	
05-Oct-18	10:40	67.9	63.9	68
05-Oct-18	10:45	67.7	63.4	08
05-Oct-18	10:50	65.8	61.5	
05-Oct-18	10:55	66.0	61.7	
11-Oct-18	10:58	66.0	62.7	
11-Oct-18	11:03	67.1	63.4	
11-Oct-18	11:08	65.8	61.5	67
11-Oct-18	11:13	66.5	62.4	67
11-Oct-18	11:18	65.4	61.7	
11-Oct-18	11:23	65.7	61.5	
16-Oct-18	10:25	68.4	64.7	
16-Oct-18	10:30	67.9	63.4	
16-Oct-18	10:35	66.7	62.5	CO
16-Oct-18	10:40	67.0	63.4	69
16-Oct-18	10:45	67.8	63.5	
16-Oct-18	10:50	68.4	64.1	
22-Oct-18	10:15	67.4	63.4	
22-Oct-18	10:20	68.5	64.7	
22-Oct-18	10:25	66.7	62.5	60
22-Oct-18	10:30	67.9	63.4	68
22-Oct-18	10:35	66.5	62.7	
22-Oct-18	10:40	68.0	64.9	

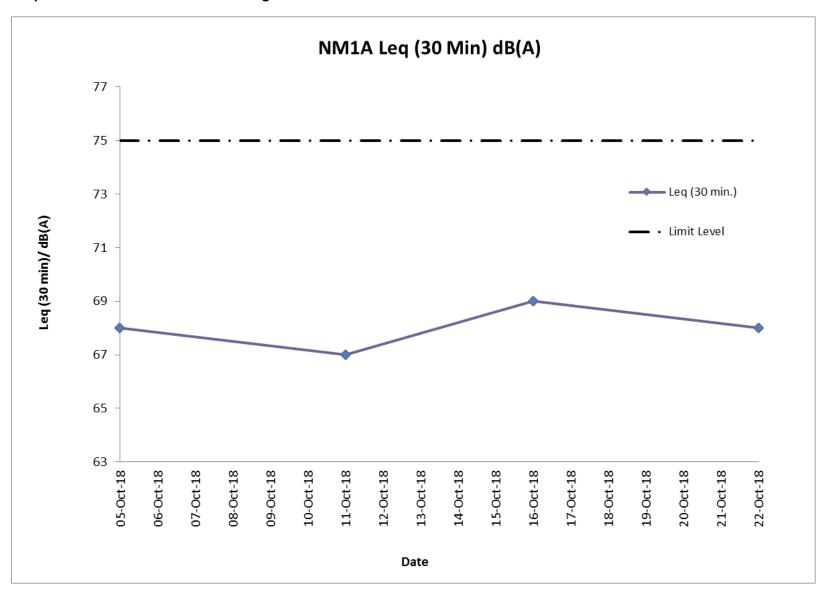
Remarks:

* +3dB (A) correction was applied to free-field measurement.

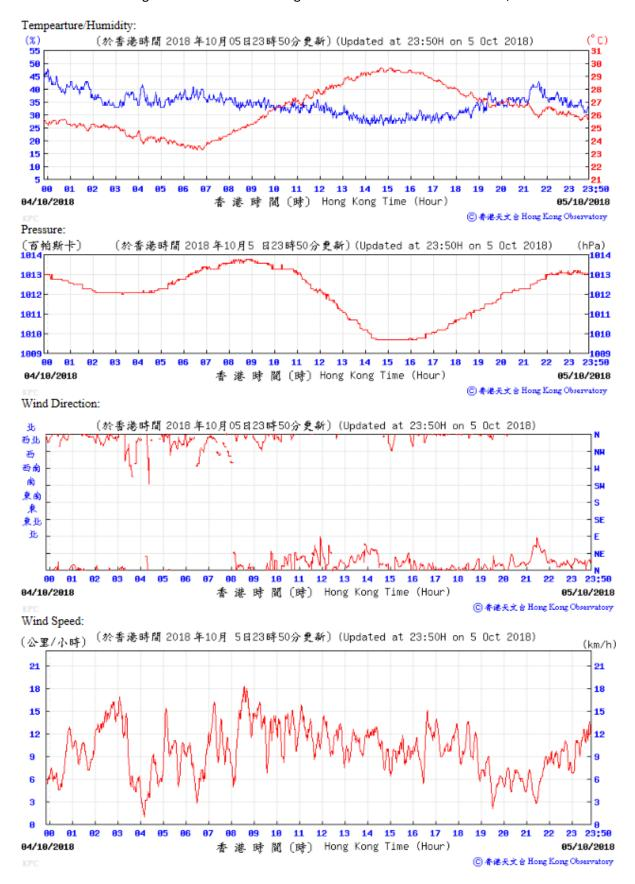


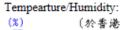


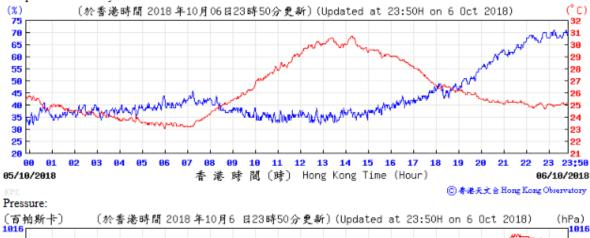
The station set-up of a free-field measurement at Station NM1A.

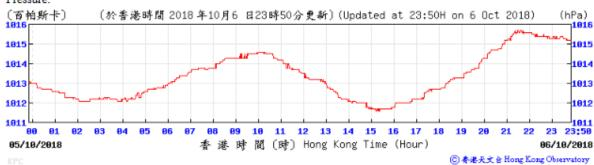


H. Meteorological Data Extracted from Hong Kong Observatory





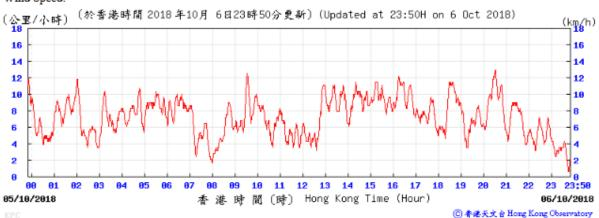


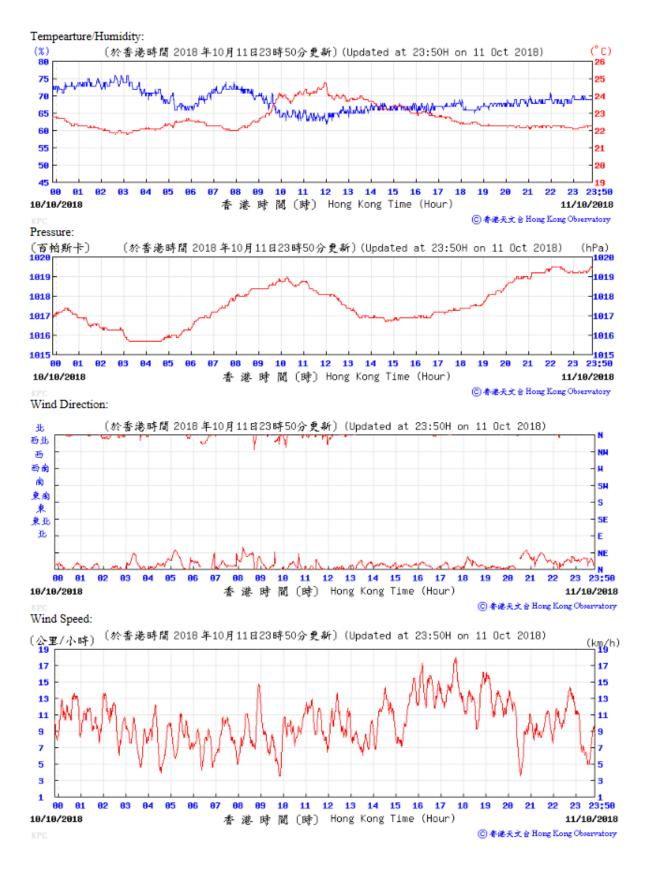


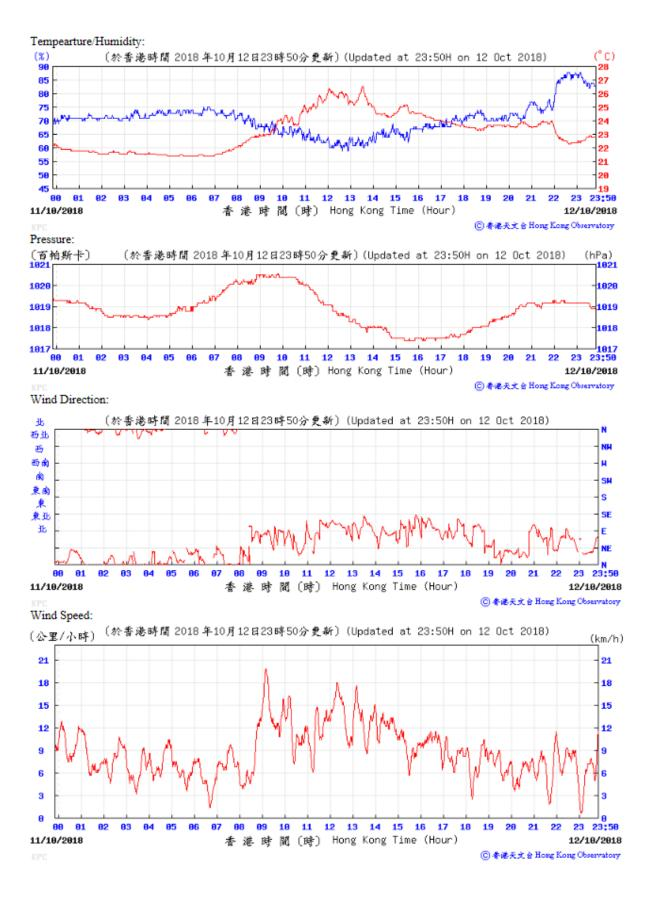
Wind Direction:

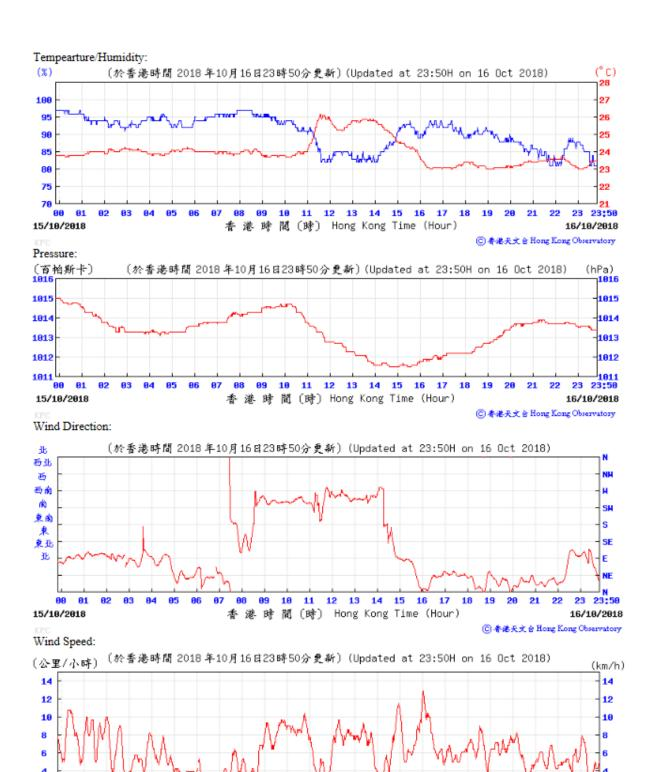


Wind Speed:









01

15/10/2018

8

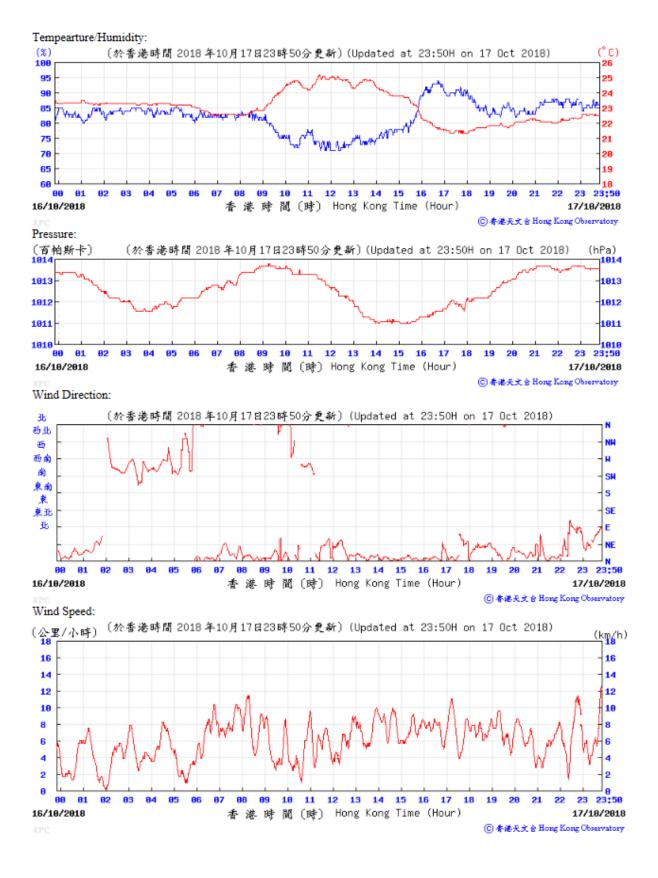
11 12 13 14 15 16 17 18

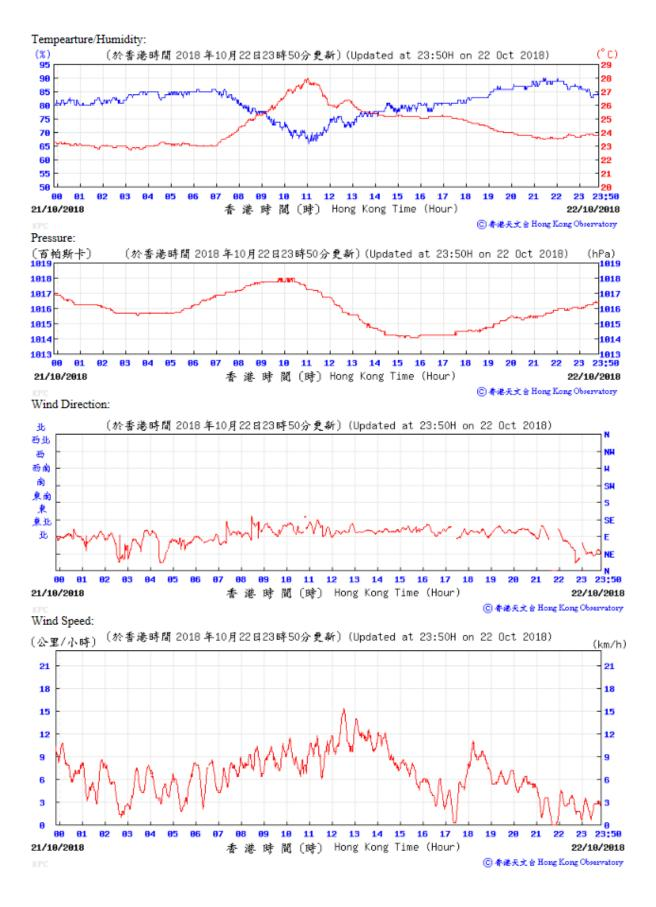
香港時間(時) Hong Kong Time (Hour)

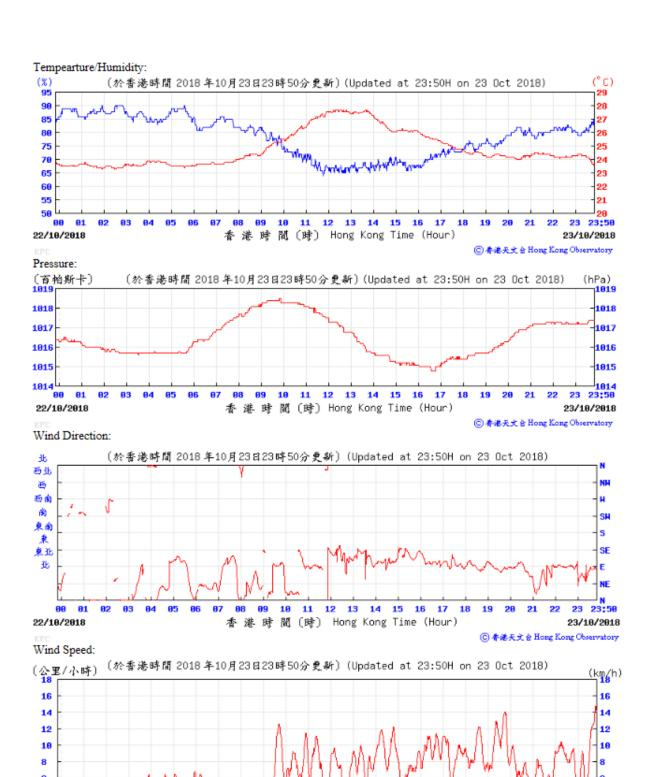
23 23:50

16/10/2018

② 香港天文台 Hong Kong Observatory







10 11 12 13 14

15 16

港時間(時) Hong Kong Time (Hour)

17 18 19

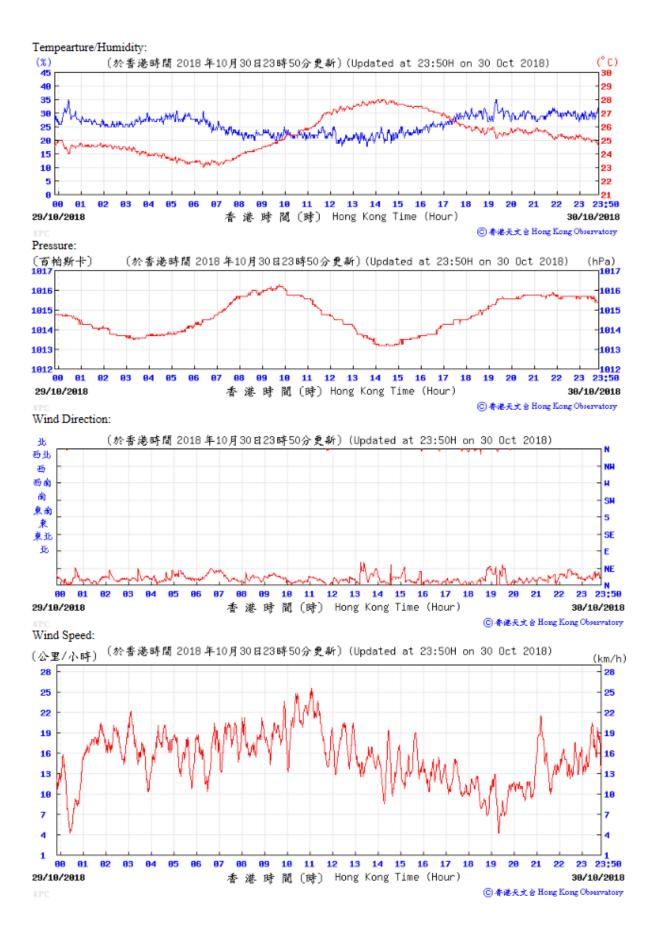
23 23:50

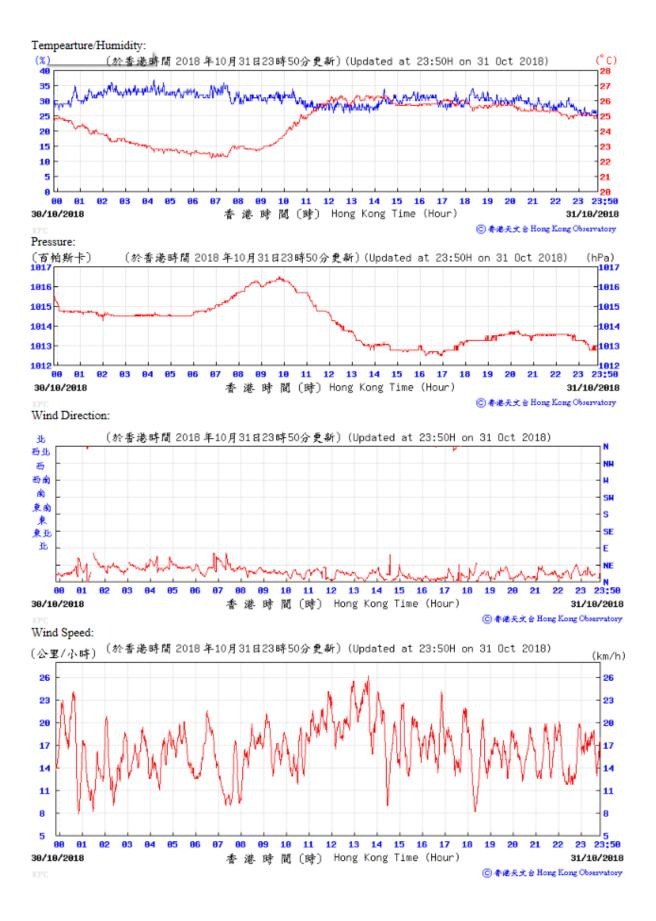
⑥ 春港天文台 Hong Kong Observatory

23/10/2018

00 01 02 03

22/10/2018





I. Waste Flow table

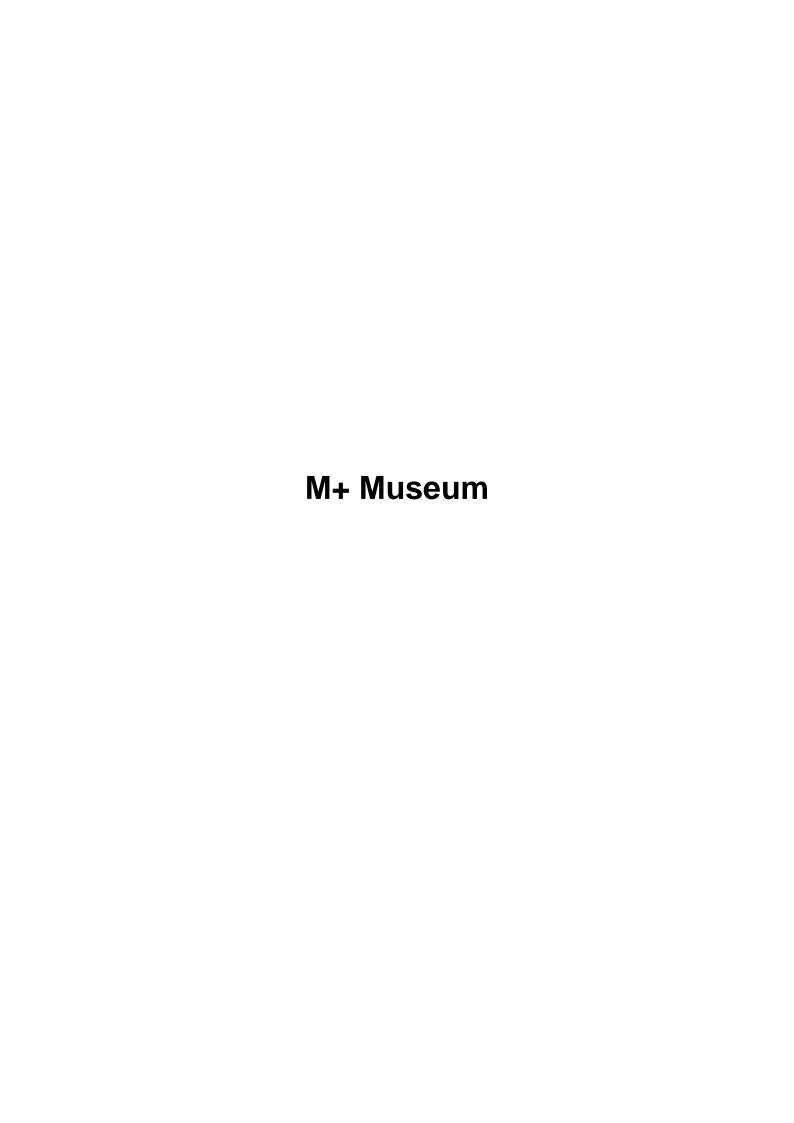


Table I-1: Monthly Waste Flow Table for M+ Museum

Table I-1. I	violitily was		le for MI+ MI			184 (11					N/ / O		
		Actual Qua	antities of Ine	rt C&D Mate	ials Generat	ed Monthly		/	Actual Quanti	ties of C&D V	Vastes Gene	rated Month	y
Month	Total Quantity Generated	Hard Rocks and Large Broken Concrete	Reused in the Contract	Reused in other Projects	Disposed as Public Fill	Disposed to Sorting Facility	Imported Fill	Metals	Paper/ Cardboard Packaging	Plastics	Wood/ Timber	Chemical Waste	Others, e.g. General Refuse
	(in tonnes)	(in tonnes)	(in tonnes)	(in tonnes)	(in tonnes)	(in tonnes)	(in tonnes)	(in tonnes)	(in tonnes)	(in tonnes)	(in tonnes)	(in tonnes)	(in tonnes)
2015	(, , , , , , , , , , , , , , , , , , ,	(((((((11 11)	((,,,,,,,,,,,,,,,,,,,,,,,,,,,,,,,,,,,,,	(13 3 3 7	(
Nov	46607.4	0.0	0.0	8240.0	38367.4	0.0	0.0	76.2	0.0	0.0	0.0	0.0	67.6
Dec	29652.9	0.0	0.0	29621.4	31.5	0.0	0.0	26.3	0.0	0.0	0.0	1.0	66.0
Sub-total (2015)	76260.3	0.0	0.0	37861.4	38398.9	0.0	0.0	102.5	0.0	0.0	0.0	1.0	133.6
2016													
Jan	21077.4	0.0	6352.0	14576.0	149.4	0.0	0.0	18.8	0.0	0.0	0.0	0.0	23.2
Feb	7626.2	0.0	3424.0	4048.0	154.2	0.0	0.0	59.8	0.0	0.0	0.0	0.0	20.5
Mar	10442.5	0.0	1600.0	7888.0	954.5	0.0	0.0	29.7	0.0	0.0	0.0	0.0	46.3
Apr	30413.2	0.0	6352.0	23408.0	653.2	0.0	0.0	25.8	0.1	0.0	27.8	0.0	34.5
May	24083.5	0.0	112.0	23216.0	755.5	0.0	0.0	61.5	0.4	0.0	33.6	0.0	62.3
Jun	7880.1	0.0	4736.0	2384.0	760.1	0.0	0.0	106.6	0.1	0.0	14.6	0.0	52.8
Jul	5893.1	0.0	2656.0	2240.0	997.1	0.0	0.0	77.6	0.0	0.0	33.6	0.0	83.1
Aug	13709.6	0.0	0.0	12432.0	1277.6	0.0	0.0	111.3	0.2	0.0	38.5	0.0	104.9
Sep	6702.0	0.0	0.0	5648.0	1000.1	53.9	0.0	104.2	0.0	0.0	45.5	0.2	107.9
Oct	2103.6	0.0	0.0	496.0	1595.4	12.2	0.0	83.0	0.4	0.0	73.5	0.0	108.2
Nov	3302.7	0.0	0.0	2384.0	855.5	63.2	0.0	88.4	0.6	0.0	63.0	0.0	129.1
Dec	899.8	0.0	0.0	736.0	126.8	37.0	0.0	48.3	0.6	0.0	70.0	0.0	89.0
Sub-total (2016)	134133.5	0.0	25232.0	99456.0	9279.3	166.3	0.0	814.9	2.3	0.0	400.1	0.2	861.8
2017													
Jan	675.2	0.0	0.0	432.0	237.9	5.3	0.0	79.5	1.0	0.0	70.0	0.0	79.7
Feb	927.7	0.0	0.0	768.0	125.6	34.0	0.0	70.5	0.6	0.0	84.0	0.0	81.4
Mar	1856.7	0.0	0.0	1280.0	466.9	109.8	0.0	62.8	0.4	0.0	98.0	0.0	148.5
Apr	642.4	0.0	0.0	160.0	324.9	157.5	0.0	87.5	0.7	0.0	175.0	0.0	102.5
May	1118.2	0.0	0.0	528.0	416.4	173.7	0.0	118.3	0.0	0.0	280.0	0.0	139.0
Jun	650.0	0.0	0.0	0.0	451.6	198.4	0.0	199.7	1.4	0.0	350.0	0.0	98.7
Jul	1762.0	0.0	0.0	0.0	1466.6	295.4	0.0	36.9	1.2	0.0	244.0	0.0	164.2
Aug	1231.5	0.0	0.0	0.0	867.5	364.0	0.0	50.9	0.9	0.0	59.0	0.0	186.9
Sep	1681.7	0.0	0.0	0.0	1342.0	339.7	0.0	52.3	0.7	0.0	77.0	0.0	265.3
Oct	483.6	0.0	0.0	0.0	242.5	241.1	0.0	374.8	0.6	0.0	24.1	0.0	128.5
Nov	822.8	0.0	0.0	0.0	344.5	478.3	0.0	948.5	0.7	0.0	140.0	0.2	219.1
Dec	601.3	0.0	0.0	0.0	236.2	365.1	0.0	903.6	0.8	0.0	320.0	0.0	241.9

		Actual Qua	antities of Ine	rt C&D Mater	ials Generat	ed Monthly		F	Actual Quanti	ties of C&D V	Vastes Gene	rated Monthl	У
Month	Total Quantity Generated	Hard Rocks and Large Broken Concrete	Reused in the Contract	Reused in other Projects	Disposed as Public Fill	Disposed to Sorting Facility	Imported Fill	Metals	Paper/ Cardboard Packaging	Plastics	Wood/ Timber	Chemical Waste	Others, e.g. General Refuse
	(in tonnes)	(in tonnes)	(in tonnes)	(in tonnes)	(in tonnes)	(in tonnes)	(in tonnes)	(in tonnes)	(in tonnes)	(in tonnes)	(in tonnes)	(in tonnes)	(in tonnes)
Sub-total (2017)	12453.0	0.0	0.0	3168.0	6522.6	2762.4	0.0	2985.3	8.9	0.0	1921.1	0.2	1855.5
2018													-
Jan	1015.3	0.0	0.0	0.0	574.1	441.2	0.0	773.3	1.5	0.0	100.0	0.0	183.6
Feb	847.6	0.0	0.0	0.0	608.3	239.3	0.0	34.0	1.0	0.0	25.0	0.0	154.9
Mar	1507.0	0.0	0.0	0.0	1102.1	404.9	0.0	39.5	1.5	0.0	120.0	0.0	264.1
Apr	2942.8	0.0	0.0	0.0	2542.4	400.4	0.0	60.1	0.3	0.0	100.0	0.0	252.5
May	2109.2	0.0	0.0	0.0	1593.3	515.9	0.0	37.0	0.4	0.0	70.0	0.0	311.4
Jun	1697.6	0.0	0.0	0.0	1162.4	535.2	0.0	47.0	0.3	0.0	105.0	0.0	188.2
Jul	945.5	0.0	0.0	0.0	646.1	299.4	0.0	15.2	0.4	0.0	100.0	0.0	277.6
Aug			No da			ractor for cor			August 2018 t				
Sep	0.0	0.0	0.0	0.0	0.0	0.0	0.0	0.0	0.0	0.0	0.0	0.0	0.0
Oct	1193.1	0.0	0.0	0.0	895.7	297.5	0.0	0.0	0.0	0.0	0.0	0.0	116.6
Sub-total (2018)	12257.9	0.0	0.0	0.0	9124.2	3133.7	0.0	1006.1	5.4	0.0	620.0	0.0	1748.9
Total	235104.8	0.0	25232.0	140485.4	63324.9	6062.4	0.0	4908.8	16.7	0.0	2941.2	1.4	4599.8

Note:

840.41 tonnes and 55.24 tonnes of inert C&D material were disposed of as public fill to Tuen Mun Area 38 and Tseung Kwan O Area 137 Public Fill respectively in the reporting month.

-For inert C&D materials reused in other projects, the projects refer to (1) Green Valley; (2) Advance Works for Shek Wu Hui Sewage Treatment Works (3) Design and Construction of Kai Tak Cable Tunnel, CLP; (4) MTR Contract 1002 Whampoa Station and Overrun Tunnel; (5) CEDD Tuen Mun Area 54 Contract No. CV/2015/03; (6) Union Construction Ltd.'s site; (7) Foundation Works at Marriot Hotel at Ocean Park.




Table I-2: Monthly Waste Flow Table for Lyric Theatre Complex

		Actual Qu	uantities of Ine	ert C&D Mater	ials Generate	d Monthly			Actual Quant	ities of C&D \	Wastes Gener	ated Monthly	
Month	Total Quantity Generated	Hard Rocks and Large Broken Concrete	Reused in the Contract	Reused in other Projects	Disposed as Public Fill	Disposed to Sorting Facilty	Imported Fill	Metals	Paper/ Cardboard Packaging	Plastics	Wood/ Timber	Chemical Waste	Others, e.g. General Refuse
	(in tonnes)	(in tonnes)	(in tonnes)	(in tonnes)	(in tonnes)	(in tonnes)	(in tonnes)	(in tonnes)	(in tonnes)	(in tonnes)	(in tonnes)	(in tonnes)	(in tonnes)
2016					•								
Mar	2702.1	0.0	0.0	0.0	2702.1	0.0	0.0	4.5	0.1	0.0	0.0	0.0	30.6
Apr	8631.5	0.0	0.0	0.0	8631.5	0.0	0.0	16.0	0.0	0.0	0.0	0.0	19.2
May	12487.8	0.0	0.0	0.0	12487.8	0.0	0.0	34.0	0.0	0.0	0.0	0.7	60.5
Jun	8600.8	0.0	0.0	0.0	8600.8	0.0	0.0	31.4	0.2	0.0	0.0	0.5	13.5
Jul	12624.2	0.0	0.0	0.0	12624.2	0.0	0.0	19.6	0.0	0.0	0.0	2.0	9.9
Aug	14419.9	0.0	0.0	0.0	14419.9	0.0	0.0	43.9	0.0	0.0	0.0	0.0	11.1
Sep	13671.3	0.0	0.0	0.0	13671.3	0.0	0.0	59.8	0.0	0.0	0.0	1.6	12.4
Oct	13088.9	0.0	0.0	0.0	13088.9	0.0	0.0	36.9	0.2	1.5	0.0	0.0	15.2
Nov	12424.7	0.0	0.0	0.0	12424.7	0.0	0.0	74.7	0.0	0.0	0.0	1.4	10.2
Dec	12487.6	0.0	0.0	0.0	12487.6	0.0	0.0	13.9	0.0	0.0	0.0	1.3	9.0
Sub-total (2016)	111138.8	0.0	0.0	0.0	111138.8	0.0	0.0	334.5	0.4	1.5	0.0	7.6	191.6
2017													
Jan	9607.8	0.0	0.0	0.0	9607.8	0.0	0.0	29.5	0.0	0.0	0.0	0.0	7.3
Feb	9108.2	0.0	0.0	0.0	9108.2	0.0	0.0	50.2	0.2	0.0	0.0	0.7	9.8
Mar	11361.7	0.0	0.0	0.0	11361.7	0.0	0.0	16.1	0.0	0.0	0.0	1.4	8.5
Apr	2591.5	0.0	0.0	0.0	2591.5	0.0	0.0	35.7	0.0	0.0	0.0	0.0	4.7
May	2579.3	0.0	0.0	99.0	2480.3	0.0	0.0	20.9	0.1	0.0	0.0	0.5	10.0
Jun	476.0	0.0	0.0	341.0	129.7	5.3	0.0	0.0	0.0	0.0	0.0	0.0	7.6
Jul	3419.0	0.0	0.0	804.0	2615.0	0.0	0.0	0.0	0.0	0.0	0.0	0.0	17.8
Aug	3730.9	0.0	0.0	1377.5	2353.4	0.0	0.0	0.0	0.0	0.0	0.0	0.0	4.4
Sep	2108.2	0.0	0.0	1133.5	974.7	0.0	0.0	34.6	0.2	0.0	0.0	0.0	10.8
Oct	9159.0	0.0	0.0	7868.0	1291.0	0.0	0.0	0.0	0.0	0.0	0.0	0.7	9.3
Nov	5095.4	0.0	0.0	4352.0	725.2	18.1	0.0	0.0	0.0	0.0	0.0	0.0	38.8
Dec	3856.2	0.0	0.0	3076.0	780.2	0.0	0.0	0.0	0.2	0.0	0.0	0.4	8.4
Sub-total (2017)	63093.1	0.0	0.0	19051.0	44018.7	23.4	0.0	187.1	0.7	0.0	0.0	3.8	137.3

		Actual Qu	uantities of Ine	ert C&D Mater	ials Generate	d Monthly			Actual Quant	ities of C&D \	Vastes Gener	ated Monthly	
Month	Total Quantity Generated	Hard Rocks and Large Broken Concrete	Reused in the Contract	Reused in other Projects	Disposed as Public Fill	Disposed to Sorting Facilty	Imported Fill	Metals	Paper/ Cardboard Packaging	Plastics	Wood/ Timber	Chemical Waste	Others, e.g. General Refuse
	(in tonnes)	(in tonnes)	(in tonnes)	(in tonnes)	(in tonnes)	(in tonnes)	(in tonnes)	(in tonnes)	(in tonnes)	(in tonnes)	(in tonnes)	(in tonnes)	(in tonnes)
2018													
Jan	4083.7	0.0	0.0	1455.0	2628.7	0.0	0.0	0.0	0.0	0.0	0.0	0.0	2.9
Feb	0.0	0.0	0.0	0.0	0.0	0.0	0.0	0.0	0.0	0.0	0.0	0.0	1.2
Mar	6120.2	0.0	0.0	5782.0	338.2	0.0	0.0	0.0	0.0	1.0	0.0	0.5	17.6
Apr	14460.3	0.0	0.0	12484.1	1976.3	0.0	0.0	0.0	0.0	0.2	0.0	0.0	7.6
May	59783.7	0.0	0.0	46989.0	12794.7	0.0	0.0	59.3	0.0	0.0	0.0	0.0	9.4
Jun	53117.5	0.0	0.0	37642.8	15474.7	0.0	0.0	51.2	0.2	0.0	0.0	0.0	12.8
Jul	89901.5	0.0	0.0	85317.1	4584.4	0.0	165.1	114.6	0.0	0.0	0.0	0.0	41.3
Aug	35050.8	0.0	0.0	33645.1	1405.7	0.0	214.3	148.1	0.0	0.0	0.0	0.0	48.5
Sep	4815.3	0.0	0.0	4619.1	109.2	87.0	174.6	40.0	0.0	0.0	0.0	0.0	179.2
Oct	19021.9	0.0	0.0	11301.0	7564.7	156.1	0.0	106.3	0.2	0.0	0.0	0.0	450.4
Sub-total (2018)	286354.8	0.0	0.0	239235.2	46876.5	243.1	553.9	519.5	0.4	1.2	0.0	0.5	770.8
Total	461140.6	0.0	0.0	258286.2	202034.0	266.5	553.9	1041.0	1.5	2.7	0.0	11.9	1099.6

Note:

^{-5,016.51} tonnes and 2,548.18 tonnes of inert C&D material were disposed of as public fill to Tseung Kwan O Area 137 and Tuen Mun Area 38 Public Fill respectively in the reporting month.

⁻Quantities of waste materials generated for the previous reporting months have been updated by Contractor.

J. Environmental Mitigation Measures – Implementation Status

Table J-1: Environmental Mitigation Measures Implementation Status

site where the exposed earth lies.

Loading, Unloading or Transfer of Dusty Materials

EM&A Ref. **Recommendation Measures Lyric Theatre Complex** M+ Museum Air Quality Impact (Construction) 2.1 & **General Dust Control Measures** 10.3.1 Obs Frequent water spraying for active construction areas (12 times a day or once every one hour), including Heavy construction activities such as construction of buildings or roads, drilling, ground excavation, cut and fill operations (i.e., earth moving) 2.1 & **Best Practice For Dust Control** 10.3.1 The relevant best practices for dust control as stipulated in the Air Pollution Control (construction Dust) Regulation should be adopted to further reduce the construction dust impacts from the Project. These best practices include: Good Site Management Good site management is important to help reducing potential air quality impact down to an acceptable level. As a general guide, the Contractor should maintain high standard of housekeeping to prevent Obs Obs emission of fugitive dust. Loading, unloading, handling and storage of raw materials, wastes or byproducts should be carried out in a manner so as to minimise the release of visible dust emission. Any piles of materials accumulated on or around the work areas should be cleaned up regularly. Cleaning, repair and maintenance of all plant facilities within the work areas should be carried out in a manner minimising generation of fugitive dust emissions. The material should be handled properly to prevent fugitive dust emission before cleaning. Disturbed Parts of the Roads Each and every main temporary access should be paved with concrete, bituminous hardcore materials or metal plates and kept clear of dusty materials; or Unpaved parts of the road should be sprayed with water or a dust suppression chemical so as to keep the entire road surface wet. Exposed Earth Exposed earth should be properly treated by compaction, hydroseeding, vegetation planting or seating N/A N/A with latex, vinyl, bitumen within six months after the last construction activity on the site or part of the

Implementation Stage

All dusty materials should be sprayed with water immediately prior to any loading or transfer operation

EM&A Ref.	Recommendation Measures	M+ Museum	Lyric Theatre Complex
	so as to keep the dusty material wet.		
	Debris Handling		
	 Any debris should be covered entirely by impervious sheeting or stored in a debris collection area sheltered on the top and the three sides. 	✓	✓
	 Before debris is dumped into a chute, water should be sprayed so that it remains wet when it is dumped. 	✓	✓
	Transport of Dusty Materials	./	./
	 Vehicle used for transporting dusty materials/spoils should be covered with tarpaulin or similar material. The cover should extend over the edges of the sides and tailboards. 	·	·
	Wheel washing	0.	
	 Vehicle wheel washing facilities should be provided at each construction site exit. Immediately before leaving the construction site, every vehicle should be washed to remove any dusty materials from its body and wheels. 	Obs	✓
	Use of vehicles		
	 The speed of the trucks within the site should be controlled to about 10km/hour in order to reduce adverse dust impacts and secure the safe movement around the site. 	✓	✓
	 Immediately before leaving the construction site, every vehicle should be washed to remove any dusty materials from its body and wheels. 	✓	✓
	 Where a vehicle leaving the construction site is carrying a load of dusty materials, the load should be covered entirely by clean impervious sheeting to ensure that the dusty materials do not leak from the vehicle. 	✓	✓
	Site hoarding		
	 Where a site boundary adjoins a road, street, service lane or other area accessible to the public, hoarding of not less than 2.4m high from ground level should be provided along the entire length of that portion of the site boundary except for a site entrance or exit. 	✓	✓
2.1 &	Best Practicable Means for Cement Works (Concrete Batching Plant)		
10.3.1	The relevant best practices for dust control as stipulated in the Guidance Note on the Best Practicable Means for Cement Works (Concrete Batching Plant) BPM 3/2(93) should be followed and implemented to further reduce the construction dust impacts of the Project. These best practices include:		
	Exhaust from Dust Arrestment Plant		

EM&A Ref.	Recommendation Measures	M+ Museum	Lyric Theatre Complex
	 Wherever possible the final discharge point from particulate matter arrestment plant, where is not necessary to achieve dispersion from residual pollutants, should be at low level to minimise the effect on the local community in the case of abnormal emissions and to facilitate maintenance and inspection 	√	✓
	Emission Limits		
	 All emissions to air, other than steam or water vapour, shall be colourless and free from persistent mist or smoke 	✓	✓
	Engineering Design/Technical Requirements		
	 As a general guidance, the loading, unloading, handling and storage of fuel, raw materials, products, wastes or by-products should be carried out in a manner so as to prevent the release of visible dust and/or other noxious or offensive emissions 	✓	✓
-	Non-Road Mobile Machinery (NRMM):		
	All NRMMs operating on-site which are subject to emission control of Air Pollution Control (Non-road Mobile Machinery) (Emission) Regulation are approved/exempted (as the case may be) and affixed with the requisite approval/exemption labels.	✓	Obs
Noise Impa	ct (Construction)		
3.1 & 10.4.1	Good Site Practice Good site practice and noise management can significantly reduce the impact of construction site activities on nearby NSRs. The following package of measures should be followed during each phase of construction:		
	 only well-maintained plant to be operated on-site and plant should be serviced regularly during the construction works; 	✓	✓
	 machines and plant that may be in intermittent use to be shut down between work periods or should be throttled down to a minimum: 	✓	✓
	 plant known to emit noise strongly in one direction, should, where possible, be orientated to direct noise away from the NSRs; 	✓	✓
	 mobile plant should be sited as far away from NSRs as possible; and 	✓	✓
	 material stockpiles and other structures to be effectively utilised, where practicable, to screen noise from on-site construction activities. 	✓	✓
3.1 &	Adoption of Quieter PME		
10.4.1	The recommended quieter PME adopted in the assessment were taken from the EPD's QPME Inventory and "Sound Power Levels of Other Commonly Used PME" are presented in Table 4.26 in the EIA report. It should be noted that the silenced PME selected for assessment can be found in Hong Kong.	✓	✓

EM&A Ref.	Recommendation Measures	M+ Museum	Lyric Theatre Complex
3.1 & 10.4.1	Use of Movable Noise Barriers Movable noise barriers can be very effective in screening noise from particular items of plant when constructing the Project. Noise barriers located along the active works area close to the noise generating component of a PME could produce at least 10 dB(A) screening for stationary plant and 5 dB(A) for mobile plant provided the direct line of sight between the PME and the NSRs is blocked.	N/A	Obs
3.1 & 10.4.1	Use of Noise Enclosure/ Acoustic Shed The use of noise enclosure or acoustic shed is to cover stationary PME such as air compressor and concrete pump. With the adoption of the noise enclosure, the PME could be completely screened, and noise reduction of 15 dB(A) can be achieved according to the EIAO Guidance Note No.9/2010.	N/A	N/A
3.1 & 10.4.1	Use of Noise Insulating Fabric Noise insulating fabric can also be adopted for certain PME (e.g. drill rig, pilling machine etc). The fabric should be lapped such that there are no openings or gaps on the joints. According to the approved Tsim Sha Tsui Station Northern Subway EIA report (AEIAR-127/2008), a noise reduction of 10 dB(A) can be achieved for the PME lapped with the noise insulating fabric.	N/A	✓
3.1 & 10.4.1	Scheduling of Construction Works outside School Examination Periods During construction phase, the contractor should liaise with the educational institutions (including NSRs LCS and CRGPS) to obtain the examination schedule and avoid the noisy construction activities during school examination periods.	N/A	N/A
Water Quali	ty Impact (Construction)		
4.1 & 10.5.1	Construction site runoff and drainage The site practices outlined in ProPECC Note PN 1/94 should be followed as far as practicable in order to minimise surface runoff and the chance of erosion. The following measures are recommended to protect water quality and sensitive uses of the coastal area, and when properly implemented should be sufficient to adequately control site discharges so as to avoid water quality impacts:		
	• At the start of site establishment, perimeter cut-off drains to direct off-site water around the site should be constructed with internal drainage works and erosion and sedimentation control facilities implemented. Channels, earth bunds or sand bag barriers should be provided on site to direct storm water to silt removal facilities. The design of the temporary on-site drainage system should be undertaken by the WKCDA's Contractor prior to the commencement of construction;	Rem	✓
	 Sand/silt removal facilities such as sand/silt traps and sediment basins should be provided to remove sand/silt particles from runoff to meet the requirements of the TM standards under the WPCO. The design of efficient silt removal facilities should be based on the guidelines in Appendix A1 of ProPECC Note PN 1/94. Sizes may vary depending upon the flow rate. The detailed design of the sand/silt traps should be undertaken by the WKCDA's Contractor prior to the commencement of construction. All drainage facilities and erosion and sediment control structures should be regularly inspected and 	✓	✓ Obs/ Rem

EM&A Ref.	Recommendation Measures	M+ Museum	Lyric Theatre Complex
	 maintained to ensure proper and efficient operation at all times and particularly during rainstorms. Deposited silt and grit should be regularly removed, at the onset of and after each rainstorm to ensure that these facilities are functioning properly at all times. Measures should be taken to minimize the ingress of site drainage into excavations. If excavation of trenches in wet periods is necessary, they should be dug and backfilled in short sections wherever practicable. Water pumped out from foundation excavations should be discharged into storm drains via silt removal facilities. 	√	✓
	 All vehicles and plant should be cleaned before leaving a construction site to ensure no earth, mud, debris and the like is deposited by them on roads. An adequately designed and sited wheel washing facility should be provided at construction site exit where practicable. Wash-water should have sand and silt settled out and removed regularly to ensure the continued efficiency of the process. The section of access road leading to, and exiting from, the wheel-wash bay to the public road should be paved with sufficient backfall toward the wheel-wash bay to prevent vehicle tracking of soil and silty water to public roads and drains. 	~	✓
	 Open stockpiles of construction materials or construction wastes on-site should be covered with tarpaulin or similar fabric during rainstorms. Measures should be taken to prevent the washing away of construction materials, soil, silt or debris into any drainage system. 	✓	✓
	 Manholes (including newly constructed ones) should be adequately covered and temporarily sealed so as to prevent silt, construction materials or debris being washed into the drainage system and stormwater runoff being directed into foul sewers. 	✓	✓
	 Precautions should be taken at any time of the year when rainstorms are likely. Actions should be taken when a rainstorm is imminent or forecasted and actions to be taken during or after rainstorms are summarized in Appendix A2 of ProPECC Note PN 1/94. Particular attention should be paid to the control of silty surface runoff during storm events, especially for areas located near steep slopes. 	✓	✓
	 Bentonite slurries used in piling or slurry walling should be reconditioned and reused wherever practicable. Temporary enclosed storage locations should be provided on-site for any unused bentonite that needs to be transported away after all the related construction activities are completed. The requirements in ProPECC Note PN 1/94 should be adhered to in the handling and disposal of bentonite slurries. 	N/A	N/A
	Barging facilities and activities		
	Recommendations for good site practices during operation of the proposed barging point include:		
	 All vessels should be sized so that adequate clearance is maintained between vessels and the seabed in all tide conditions, to ensure that undue turbidity is not generated by turbulence from vessel movement or propeller wash; 	N/A	N/A
	 Loading of barges and hoppers should be controlled to prevent splashing of material into the surrounding water. Barges or hoppers should not be filled to a level that will cause the overflow of 	N/A	N/A

EM&A Ref.	Recommendation Measures	M+ Museum	Lyric Theatre Complex
	 materials or polluted water during loading or transportation; All hopper barges should be fitted with tight fitting seals to their bottom openings to prevent leakage of material; and Construction activities should not cause foam, oil, grease, scum, litter or other objectionable matter to be present on the water within the site. 	N/A N/A	N/A N/A
4.1 &	Sewage effluent from construction workforce		
10.5.1	Temporary sanitary facilities, such as portable chemical toilets, should be employed on-site where necessary to handle sewage from the workforce. A licensed contractor should be employed to provide appropriate and adequate portable toilets and be responsible for appropriate disposal and maintenance.	✓	✓
4.1 &	General construction activities		
10.5.1	 Construction solid waste, debris and refuse generated on-site should be collected, handled and disposed of properly to avoid entering any nearby storm water drain. Stockpiles of cement and other construction materials should be kept covered when not being used. 	✓	✓
	 Oils and fuels should only be stored in designated areas which have pollution prevention facilities. To prevent spillage of fuels and solvents to any nearby storm water drain, all fuel tanks and storage areas should be provided with locks and be sited on sealed areas, within bunds of a capacity equal to 110% of the storage capacity of the largest tank. The bund should be drained of rainwater after a rain event. 	√	✓
Waste Mana	agement Implications (Construction)		
6.1 &	Good Site Practices		
10.7.1	Recommendations for good site practices during the construction activities include:		
	 Nomination of an approved person, such as a site manager, to be responsible for good site practices, arrangements for collection and effective disposal to an appropriate facility, of all wastes generated at the site 	✓	✓
	Training of site personnel in proper waste management and chemical handling procedures	✓	✓
	Provision of sufficient waste disposal points and regular collection of waste	✓	✓
	 Appropriate measures to minimise windblown litter and dust/odour during transportation of waste by either covering trucks or by transporting wastes in enclosed containers 	✓	✓
	Provision of wheel washing facilities before the trucks leaving the works area so as to minimise dust	✓	√
	 introduction to public roads Well planned delivery programme for offsite disposal such that adverse environmental impact from transporting the inert or non-inert C&D materials is not anticipated 	✓	✓
6.1 &	Waste Reduction Measures		
10.7.1	Recommendations to achieve waste reduction include:		

		Impleme	entation Stage
EM&A Ref.	Recommendation Measures	M+ Museum	Lyric Theatre Complex
	Sort inert C&D material to recover any recyclable portions such as metals	✓	✓
	 Segregation and storage of different types of waste in different containers or skips to enhance reuse or recycling of materials and their proper disposal 	✓	✓
	 Encourage collection of recyclable waste such as waste paper and aluminium cans by providing separate labelled bins to enable such waste to be segregated from other general refuse generated by the work force 	✓	✓
	Proper site practices to minimise the potential for damage or contamination of inert C&D materials	✓	✓
	 Plan the use of construction materials carefully to minimise amount of waste generated and avoid unnecessary generation of waste 	✓	✓
6.1 &	Inert and Non-inert C&D Materials		
10.7.1	In order to minimise impacts resulting from collection and transportation of inert C&D material for off-site disposal, the excavated materials should be reused on-site as fill material as far as practicable. In addition, inert C&D material generated from excavation works could be reused as fill materials in local projects that require public fill for reclamation.	✓	✓
	 The surplus inert C&D material will be disposed of at the Government's PFRFs for beneficial use by other projects in Hong Kong. 	✓	✓
	 Liaison with the CEDD Public Fill Committee (PFC) on the allocation of space for disposal of the inert C&D materials at PFRF is underway. No construction work is allowed to proceed until all issues on management of inert C&D materials have been resolved and all relevant arrangements have been endorsed by the relevant authorities including PFC and EPD. 	✓	✓
	 The C&D materials generated from general site clearance should be sorted on site to segregate any inert materials for reuse or disposal of at PFRFs whereas the non-inert materials will be disposed of at the designated landfill site. 	✓	✓
	 In order to monitor the disposal of inert and non-inert C&D materials at respectively PFRFs and the designated landfill site, and to control fly-tipping, it is recommended that the Contractor should follow the Technical Circular (Works) No.6/2010 for Trip Ticket System for Disposal of Construction & Demolition Materials issued by Development Bureau. In addition, it is also recommended that the Contractor should prepare and implement a Waste Management Plan detailing their various waste arising and waste management practices in accordance with the relevant requirements of the Technical Circular (Works) No. 19/2005 Environmental Management on Construction Site. 	~	✓
6.1 &	Chemical Waste		
10.7.1	 If chemical wastes are produced at the construction site, the Contractor will be required to register with the EPD as a chemical waste producer and to follow the guidelines stated in the "Code of Practice on 		

EM&A Ref.	Recommendation Measures	M+ Museum	Lyric Theatre Complex
	the Packaging Labelling and Storage of Chemical Wastes". Good quality containers compatible with the chemical wastes should be used, and incompatible chemicals should be stored separately. Appropriate labels should be securely attached on each chemical waste container indicating the corresponding chemical characteristics of the chemical waste, such as explosive, flammable, oxidizing, irritant, toxic, harmful, corrosive, etc. The Contractor should use a licensed collector to transport and dispose of the chemical wastes at the approved Chemical Waste Treatment Centre or other licensed recycling facilities, in accordance with the Waste Disposal (Chemical Waste) (General) Regulation.	Obs	Obs
	 Potential environmental impacts arising from the handling activities (including storage, collection, transportation and disposal of chemical waste) are expected to be minimal with the implementation of appropriate mitigation measures as recommended. 	√	✓
6.1 &	General Refuse		
10.7.1	General refuse should be stored in enclosed bins or compaction units separated from inert C&D materials. A reputable waste collector should be employed by the Contractor to remove general refuse from the site, separately from inert C&D materials. Preferably an enclosed and covered area should be provided to reduce the occurrence of 'wind blown' light material.	✓	✓
Land Contai	mination (Construction)		
7.1 & 10.8.1	The potential for land contamination issues at the TST Fire Station due to its future relocation will be confirmed by site investigation after land acquisition. Where necessary, mitigation measures for minimising potential exposure to contaminated materials (if any) or remediation measures will be identified. If contaminated land is identified (e.g., during decommissioning of fuel oil storage tanks) after the commencement of works, mitigation measures are proposed in order to minimise the potentially adverse effects on the health and safety of construction workers and impacts arising from the disposal of potentially contaminated materials.		
	The following measures are proposed for excavation and transportation of contaminated material:		
	 To minimize the chance for construction workers to come into contact with any contaminated materials, bulk earth-moving excavation equipment should be employed; 	N/A	N/A
	 Contact with contaminated materials can be minimised by wearing appropriate clothing and personal protective equipment such as gloves and masks (especially when interacting directly with contaminated material), provision of washing facilities and prohibition of smoking and eating on site; Stockpiling of contaminated excavated materials on site should be avoided as far as possible; The use of contaminated soil for landscaping purpose should be avoided unless pre-treatment was carried out; 	N 1/A	21/2
		N/A	N/A
		N/A N/A	N/A N/A
		1 1 1/1	I W/A
	Vehicles containing any contaminated excavated materials should be suitably covered to reduce dust	N/A	N/A

EM&A Ref.	Recommendation Measures	M+ Museum	Lyric Theatre Complex
	emissions and/or release of contaminated wastewater;	N/A	N/A
	 Truck bodies and tailgates should be sealed to stop any discharge; Only licensed waste haulers should be used to collect and transport contaminated material to treatment/disposal site and should be equipped with tracking system to avoid fly tipping; 	N/A	N/A
	 Speed control for trucks carrying contaminated materials should be exercised; 	N/A	N/A
	 Observe all relevant regulations in relation to waste handling, such as Waste Disposal Ordinance (Cap 354), Waste Disposal (Chemical Waste) (General) Regulation (Cap 354) and obtain all necessary permits where required; and 	N/A	N/A
	Maintain records of waste generation and disposal quantities and disposal arrangements.	N/A	N/A
Ecological I	mpact (Construction)		
	No mitigation measure is required.		
Landscape a	and Visual Impact (Construction)		
Table 9.1 & 10.8 (CM1)	Trees should be retained in situ on site as far as possible. Should tree removal be unavoidable due to construction impacts, trees will be transplanted or felled with reference to the stated criteria in the Tree Removal Applications to be submitted to relevant government departments for approval in accordance to ETWB TCW No. 29/2004 and 3/2006.	N/A	N/A
Table 9.1 & 10.8 (CM2)	Compensatory tree planting shall be incorporated to the proposed project and maximize the new tree, shrubs and other vegetation planting to compensate tree felled and vegetation removed. Also, implementation of compensatory planting should be of a ratio not less than 1:1 in terms of quality and quantity within the site.	N/A	N/A
Table 9.1 & 10.8 (CM3)	Buffer trees for screening purposes to soften the hard architectural and engineering structures and facilities.	N/A	N/A
Table 9.1 & 10.8 (CM4)	Softscape treatments such as vertical green wall panel /planting of climbing and/or weeping plants, etc, to maximize the green coverage and soften the hard architectural and engineering structures and facilities.	N/A	N/A
Table 9.1 & 10.8 (CM5)	Roof greening by means of intensive and extensive green roof to maximize the green coverage and improve aesthetic appeal and visual quality of the building/structure.	N/A	N/A
Table 9.1 & 10.8 (CM6)	Sensitive streetscape design should be incorporated along all new roads and streets.	N/A	N/A
Table 9.1 & 10.8 (CM7)	Structure, ornamental planting shall be provided along amenity strips to enhance the landscape quality.	N/A	N/A
Table 9.1 & 10.8 (CM8)	Landscape design shall be incorporated to architectural and engineering structures in order to provide aesthetically pleasing designs.	N/A	N/A

EM&A Ref.	Recommendation Measures	M+ Museum	Lyric Theatre Complex
Table 9.1 (CM9)	Minimize the structure of marine facilities to be built on the seabed and foreshore in order to minimize the affected extent to the waterbody	N/A	N/A
Table 9.2 & 10.9 (MCP1)	Use of decorative screen hoarding/boards	✓	✓
Table 9.2 & 10.9 (MCP2)	Early introduction of landscape treatments	N/A	N/A
Table 9.2 & 10.9 (MCP3)	Adoption of light colour for the temporary ventilation shafts for the basement during the transition period.	N/A	N/A
Table 9.2 & 10.9 (MCP4)	Control of night time lighting	✓	✓
Table 9.2 & 10.9 (MCP5)	Use of greenery such as grass cover for the temporary open areas will help achieve the visual balance and soften the hard edges of the structures.	N/A	N/A

N/A - Not Applicable

✓ - Implemented

Obs - Observed

Rem - Reminder

K. Cumulative Statistics on Complaints, Notifications of Summons and Successful Prosecutions

Cumulative statistics for complaints, notifications of summons and successful prosecutions for the Project account for period starting from the date of commencement of construction works (i.e. 31 October 2015 for M+ Museum main works and 1 March 2016 for Lyric Theatre Complex) to the end of the reporting month and are summarised in the **Table K-1** and **Table K-2** below respectively.

Table K-1: Statistics for complaints, notifications of summons and successful prosecutions for M+ Museum Main Works

Reporting Period Cumulative Statistics

Complaints Notifications of summons Successful prosecutions

This reporting month

	Complaints	Notifications of summons	Successful prosecutions
This reporting month	0	0	0
From 31 October 2015 to end of the reporting month	4	1	0

Table K-2: Statistics for complaints, notifications of summons and successful prosecutions for Lyric Theatre Complex

Reporting Period	Cumulative Statistics		
	Complaints	Notifications of summons	Successful prosecutions
This reporting month	0	0	0
From 1 March 2016 to end of the reporting month	5	0	0