FUGRO TECHNICAL SERVICES LIMITED Fugro Development Centre, Tel 5 Lok Yi Street, Tai Lam, Tuen Mun, N.T., Fax

: +852 2450 8233 : +852 2450 6138 E-mail : matlab@fugro.com Website : www.fugro.com



Report No.: 0064/18/ED/0663

Hong Kong.

MONTHLY EM&A REPORT

May 2022

Client	:	Civil Engineering and Development Department, HKSAR
Contract No.	:	NDO 03/2018
Contract Name :		Road Widening and Retrofitting Noise Barriers on Tai Po Road (Sha Tin Section)
Report No.	:	0064/18/ED/0670A

Prepared by 2 Toby Wan

Reviewed by 2

1

Certified by

David Hung

Yort

David Hung **Environmental Team Leader** Fugro Technical Services Limited

A Fugro Group Company





Our ref: PL-202206010

Unit 2320, Level 23, Tower I, Metroplaza, 223 Hing Fong Road, Kwai Fong, N.T., Hong Kong.

Attention: Mr. Joseph YAN

14 June 2022

Dear Joseph,

NE/2017/05 Road Widening and Retrofitting Noise Barriers on Tai Po Road (Sha Tin Section) Monthly EM&A Report for May 2022

I refer to the email of the ET regarding to the captioned Monthly EM&A Report with report No. 0064/18/ED/0670A, I have no adverse comment on it and verify this monthly report according to section 1.9 of the Environmental Permit with Permit No. EP- 463/2013/B.

Yours faithfully,

Li Wai Ming Kevin Independent Environmental Checker

cc. CRE – Mr. YU Albert (by email only: albert.yu@aecom.com) CEDD – Mr. YAN Joseph (by email only: jkcyan@cedd.gov.hk)



TABLE OF CONTENTS

EXE	CUTIVE SUMMARY	
1.	INTRODUCTION	1
2.	AIR QUALITY	5
3.	NOISE	9
4.	LANDSCAPE AND VISUAL	14
5.	WASTE MANAGEMENT	15
6.	SITE INSPECTION	16
7.	ENVIRONMENTAL COMPLAINT AND NON-COMPLIANCE	17
8.	IMPLEMENTATION STATUS OF ENVIRONMENTAL MITIGATION MEASURES	18
9.	FUTURE KEY ISSUES	19
10.	CONCLUSIONS	20

FIGURES

Figure 1	Project General Layout
Figure 2a	Air Monitoring Locations

Figure 2b Noise Monitoring Locations

LIST OF APPENDICES

- Appendix A Construction Programme
- Appendix B Project Organization Chart
- Appendix C Action and Limit Levels for Air Quality and Noise
- Appendix D Calibration Certificates of Monitoring Equipment
- Appendix E Environmental Monitoring Schedules, Examination Schedules and Arrangements on Deferral of Class Resumption for All Schools
- Appendix F Air Quality Monitoring Data
- Appendix G Noise Monitoring Data
- Appendix H Event Action Plans
- Appendix I Waste Flow Table
- Appendix J Environmental Mitigation Implementation Schedule (EMIS)
- Appendix K Weather and Meteorological Conditions during Reporting Month
- Appendix L Cumulative statistics on Environmental Complaints, Notifications of Summons and Successful Prosecutions
- Appendix M Summary of Site Audit in the Reporting Month



EXECUTIVE SUMMARY

- i. The Civil Engineering and Development Department HKSAR has appointed Fugro Technical Services Limited (FTS) to undertake the Environmental Team services for the Project and implement the EM&A works.
- ii. This Monthly EM&A report presents the environmental monitoring and audit works for the period between 1 May2022 and 31 May 2022. As informed by the Contractor, major activities in the reporting month were summarized as below table:

Zone 1	Zone 2	Zone 3	Zone 4	Zone 5
 Trial pits excavation Tree Works (Including preservation/felli ng/pruning/trans plantation) Road surface Maintenance Noise Barrier Foundation Works Piling Construction Works 	 Trial pits excavation Tree Works (Including preservation/felli ng/pruning/trans plantation) Road surface Maintenance Noise Barrier Foundation Works 	 Tree Works (Including preservation/felling/prun ing/transplantation) Road surface Maintenance Retaining Wall Construction Works Construction of Cycle Track Subway and Pump Room Demolition of Existing Parapet Piling Construction Works, including Pre bore H Pile, Mini Pile Staircase Construction Works for Lift no.2 and SR5 Foundation Works for Lift no.2 and SR5 Foundation Works for N263 & N264 Bridge Deck Widening Construction Works for RW5 Extension Column Construction Works Removal of Existing Staircase 	 Road surface Maintenance NF40 Footbridge Construction Works Noise Barrier Stem Wall, Road and Drainage Works Noise Barrier Foundation and Erection Works 	 Road surface Maintenance NF66 Bridge Construction Works Noise Barrier Stem Wall, Road and Drainage Works Noise Barrier Foundation and Erection Works Slope Works including ELS, Drainage Works

Breaches of the Action and Limit Levels

- iii. 24-hour and 1-hour TSP impact monitoring were carried out in the reporting month, no Action / Limit Level exceedance was recorded during the period.
- iv. Day time construction noise monitoring was carried out in the reporting month, no Action / Limit Level exceedance was recorded during the period.
- v. Regular night time noise monitoring was carried out on 3, 12, 17, 26 and 31 May 2022 respectively and no exceedance case was recorded between 2300 and 0700 of the next day during the reporting month.

Complaint, Notification of Summons and Successful Prosecution

vi. No complaint case was received during the reporting period.



Reporting Changes

vii. There was no reporting change in the reporting month.

Future Key Issues

viii. The key issues to be considered in the coming reporting month include:

Potential environmental impacts arising from the above construction activities are mainly associated with construction dust, construction noise, water quality, waste management and landscape and visual impact.



1. INTRODUCTION

1.1 Background

- 1.1.1 Contract No. NE/2017/05 Road Widening and Retrofitting Noise Barriers on Tai Po Road (Sha Tin Section) (TPR-ST) (hereafter referred as "the Contract"), is the Works Contract involved the construction of road widening and retrofitting noise barriers on TPR-ST.
- 1.1.2 The Works of road widening on TPR-ST is classified as a designated project (DP) under the Part I of Schedule 2 of the Environmental Impact Assessment Ordinance (EIAO) (Cap. 499). The scale and scope of DP is classified as below:
 - Widening and reconstruction of an approximate 1.2 km long of the existing Tai Po Road (Sha Tin Section) from dual 2-lane to dual 3-lane carriageway; and improvement of the existing Sha Tin Rural Committee Road and its junctions.
- 1.1.3 The Environmental Monitoring and Audit (EM&A) programme under this Contract is governed by the Environmental Permit (EP) (EP No: EP-463/2013/B) and the updated EM&A Manual (Reference No.: 0064/18/ED/0122D). The Works to be executed under this Contract and corresponding EPs include but not be limited to the following main items:
 - (i) Road widening works of TPR-ST:
 - a. widening of TPR-ST of about 1.1 kilometres between Sha Tin Rural Committee Road (STRCR) and Fo Tan Road from dual two-lane to dual three-lane;
 - b.modification to the existing diamond interchange at TPR-ST / STRCR (STRCR Interchange);
 - c. provision of two pedestrian lifts, re-provision of staircase and cycle track ramp at the modified STRCR Interchange;
 - d. modification of existing cycle track subway no. NS30 near Sha Tin Plaza;
 - e. modification of the existing footbridge no. NF40 across TPR-ST near Wo Che Street;
 - f. modification of the existing footbridge no. NF66 near Fung Wo Lane;
 - g. installation of noise mitigation measures between Citylink Plaza and Mei Wo House of Wo Che Estate;
 - h.associated drainage works, waterworks, street lighting works and traffic control and surveillance system (TCSS).
 - (ii) Retrofitting of noise barriers along TPR-ST:
 - (a) western section between Citylink Plaza and Scenery Court;
 - (b) eastern section between Mei Wo House of Wo Che Estate and Fo Tan Road; and
 - (c) associated drainage works, waterworks and street lighting works.
 - (iii) Associated street furniture, road marking, traffic signs, directional signs, services and utilities, and
 - (iv) Associated landscaping works.
- 1.1.4 The location and boundary of the site is shown in **Figure 1**.



- 1.1.5 This Monthly EM&A report is required under EP-463/2013/B Condition 3.4. It is to report the results and findings of the EM&A programme required in the updated EM&A Manual.
- 1.1.6 This is the 42nd monthly EM&A Report which summarized the impact monitoring results and audit findings for the construction of the road widening and retrofitting noise barriers on Tai Po Road (Sha Tin Section) (TPR-ST) (hereafter referred as "the Project") within the period between 1 May 2022 and 31 May 2022.

1.2 **Project Organization**

- 1.2.1 The project proponent was the Civil Engineering and Development Department, HKSAR (CEDD). AECOM Asia Co. Ltd. (AECOM) was commissioned by CEDD as the Engineer for the Project. Acuity Sustainability Consulting Limited Nature & Technologies (HK) Limited Joint Venture was commissioned as the Independent Environmental Checker (IEC). China railway China Railway First Group Zhen Hua Engineering Joint Venture (CCZJV) was appointed as the main contractor for the construction works under the contract NE/2017/05. Fugro Technical Services Limited (FTS) was appointed as the Environmental Team (ET) by CEDD to implement the EM&A programme for the Project.
- 1.2.2 The organization structure is shown in **Appendix B**. The key personnel contact names and numbers for the Project are summarized in **Table 1.1**.

Party	Position	Name	Telephone	
Project Proponent (CEDD)	Senior Engineer	Mr. Joseph Yan	3152 3551	
Engineer's Representative (AECOM)	Chief Resident Engineer	Mr. Albert Yu	2276 0618	
IEC (Acuity Sustainability Consulting Limited – Nature & Technologies (HK) Limited Joint Venture)	Independent Environmental Checker	Mr. Kevin Li	9779 2247	
	Site Agent	Mr. Anthony Poon	9811 5135	
Main Contractor (CCZJV)	Environmental Officer	Ms. Kimberly Wong	5222 4603	
	Environmental Team Leader	Mr. David Hung	3565 4371	
ET (FTS)	Environmental Consultant	Mr. Toby Wan	3656 4450	

 Table 1.1
 Contact Information of Key Personnel



1.3 Construction Programme and Activities

- 1.3.1 This project was commenced on 29 November 2018 and the construction works is expected to be completed in year 2023. The construction programme is shown in **Appendix A.**
- 1.3.2 A summary of the major construction activities undertaken in the reporting month were shown in below table:

Zone 1	Zone 2	Zone 3	Zone 4	Zone 5
 Trial pits excavation Tree Works (Including preservation/fellin g/pruning/transpl antation) Road surface Maintenance Noise Barrier Foundation Works Piling Construction Works 	 Trial pits excavation Tree Works (Including preservation/felling/ pruning/transplanta tion) Road surface Maintenance Noise Barrier Foundation Works 	 Tree Works (Including preservation/felling/prun ing/transplantation) Road surface Maintenance Retaining Wall Construction Works Construction of Cycle Track Subway and Pump Room Demolition of Existing Parapet Piling Construction Works, including Pre bore H Pile, Mini Pile Staircase Construction Works for Lift no.2 and SR5 Foundation Works for N263 & N264 Bridge Deck Widening Construction Works for RW5 Extension Column Construction Works Removal of Existing Staircase 	 Road surface Maintenance NF40 Footbridge Construction Works Noise Barrier Stem Wall, Road and Drainage Works Noise Barrier Foundation and Erection Works 	 Road surface Maintenance NF66 Bridge Construction Works Noise Barrier Stem Wall, Road and Drainage Works Noise Barrier Foundation and Erection Works Slope Works including ELS, Drainage Works

1.4 Status of Environmental Licenses, Notifications and Permits

1.4.1 A summary of the relevant environmental licenses, permits and/or notifications on environmental protection for this Contract is presented in **Table 1.2**.

Fugro Development Centre, 5 Lok Yi Street, Tai Lam, Tuen Mun, N.T., Hong Kong. Tel : +852 2450 8233 Fax : +852 2450 6138 E-mail : matlab@fugro.com Website : www.fugro.com



Table 1.2 Relevant Environmental Licenses, Permits and/or Notifications

Environmental License / Permit / Notification	Reference Number	Valid From	Valid Till
Environmental Permit for whole project	EP-463/2013/B	20/12/2016	Nil
Receipt of the notification of construction dust production	Form NA	27/7/2018	Nil
Construction Waste Disposal Account	7031619	17/8/2018	Nil
Chemical Waste Producer Registration	5318-758-C4314-01	06/11/2018	Nil
Effluent Discharge License (Zone 1 – 5)	WT00032446-2018	09/11/2018	30/11/2023
Effluent Discharge License (Shui Chong Street)	WT00033829-2019	25/06/2019	30/06/2024
Construction Noise Permit for Road Closure, General Night Works (Zone $1 - 5$)	GW-RN0185-22	29/03/2022	28/06/2022
Construction Noise Permit for the Operation of Water Pump (Zone $1 - 5$)	GW-RN0241-22	01/04/2022	30/09/2022



2. AIR QUALITY

2.1 Monitoring Requirement

In accordance with the updated EM&A Manuals, 24-hour & 1-hour Total Suspended Particulates (TSP) level at the designated air quality monitoring station are required. Impact 24-hour and 1-hour TSP monitoring should be carried out at least once every 6 days. The Action and Limit Levels of the air quality monitoring are given in **Appendix C**.

2.2 Monitoring Equipment

The 24-hour and 1-hour TSP air quality monitoring was performed using High Volume Air Samplers (HVS) and portable TSP Monitors located at each of the designated monitoring station respectively.

 Table 2.1 and 2.2 summarizes the equipment used in air quality monitoring.

Item	Location	Brand	Model	Equipment	Serial Number
1	AMS4A	*Sibata	Model LD-3B	Sibata Portable TSP Monitors	882189
2	AMS7A	*Sibata	Model LD-5R	Sibata Portable TSP Monitors	892187
3	AMS12	*Sibata	Model LD-3B	Sibata Portable TSP Monitors	476783
4	AMS17	*Sibata	Model LD-3B	Sibata Portable TSP Monitors	466711

 Table 2.1
 24-hour TSP Monitoring Equipment

*Notes: As electricity supply is not available and accessible for the High Volume Samplers (HVS) at AMS 5, 7A, 14 and 15 portable Laser Particle Photometer Monitors will be utilized for 24-hour TSP monitoring instead of High Volume samplers (HVS). The correlation between HVS and the portable Laser Particle Photometer Monitors are presented in Appendix D.

Table 2.2	1-hour TSP Monitoring Equipment
-----------	---------------------------------

-	Item	Location	Brand	Model	Equipment	Serial Number
l	1	AMS4A	Sibata	Model LD-3B	Sibata Portable TSP Monitors	882189
	2	AMS7A	Sibata	Model LD-5R	Sibata Portable TSP Monitors	892187
	3	AMS12	Sibata	Model LD-3B	Sibata Portable TSP Monitors	476783
	4	AMS17	Sibata	Model LD-3B	Sibata Portable TSP Monitors	466711

2.3 Monitoring Methodology

2.3.1 24-hour TSP air quality monitoring by High Volume Air Samplers (HVS)

HVS Installation

The following guidelines were adopted during the installation of HVS:

- Sufficient support is provided to secure the samplers against gusty wind.
- No two samplers are placed less than 2 meters apart.
- The distance between the sampler and an obstacle, such as buildings, is at least twice the height that the obstacle protrudes above the sampler.
- A minimum of 2 meters of separation from walls, parapets and penthouses is required for rooftop samples.
- A minimum of 2 meters separation from any supporting structure, measured horizontally is required.
- No furnaces or incineration flues are nearby.

5



- Airflow around the samplers is unrestricted.
- The samplers are more than 20 meters from the drip line.
- Any wire fence and gate, to protect the sampler, should not cause any obstruction during monitoring.

Filters Preparation

Fiberglass filters (provided by the HOKLAS accredited laboratory) shall be used (Note: these filters have a collection efficiency of larger than 99% for particles of 0.3 µm diameter). A HOKLAS accredited laboratory (Fugro Technical Services Limited) is responsible for the preparation of 24-hr conditioned and pre-weighed filter papers for monitoring team.

All filters are equilibrated in the conditioning environment for 24 hours before weighing. The conditioning environment temperature is around 25°C and not variable by more than ± 3 °C; the relative humidity (RH) is < 50% and not variable by more than ± 5 %. A convenient working RH is 40%.

Operating / Analytical Procedures

Operating / analytical procedures for the air quality monitoring are highlighted as follows:

- Prior to the commencement of the dust sampling, the flow rate of the HVS are properly set (between 0.6 m³/min and 1.7 m³/min) in accordance with the EM&A manual. The flow rate shall be indicated on the flow rate chart.
- The power supply shall be checked to ensure the samplers worked properly.
- On sampling, the samplers shall be operated for 5 minutes to establish thermal equilibrium before placing any filter media at the designated air quality monitoring station.
- The filter holding frame is then removed by loosening the four nuts and carefully a weighted and conditioned filter is centered with the stamped number upwards, on a supporting screen.
- The filter shall be aligned on the screen so that the gasket formed an airtight seal on the outer edges of the filter. Then the filter holding frame is tightened to the filter holder with swing bolts. The applied pressure should be sufficient to avoid air leakage at the edges.
- The shelter lid shall be closed and secured with the aluminum strip.
- The timer is then programmed. Information shall be recorded on the record sheet, which included the starting time, the weather condition and the filter number (the initial weight of the filter paper can be found out by using the filter number).
- After sampling, the filter shall be removed and sent to laboratory for weighing. The elapsed time is also recorded.
- Before weighing, all filters are equilibrated in a conditioning environment for 24 hours. The conditioning environment temperature should be between 25°C and 30°C and not vary by more than ±3°C; the relative humidity (RH) should be < 50% and not vary by more than ±5%. A convenient working RH is 40%. Weighing results are returned to MCL for further analysis of TSP concentrations collected by each filter.



2.3.2 24-hour TSP air quality monitoring by portable Laser Particle Photometer Monitors

Operating / Analytical Procedures

The measuring procedures of the 24-hr dust meter are in accordance with the Manufacturer's instruction Manual as follows:

- Pull up the air sampling inlet cover
- Change the Mode 0 to BG once
- Push Start/Stop switch once
- Turn the knob to SENSI.ADJ and press it
- Push Start/Stop switch once
- Return the knob to the position MEASURE slowly
- Push the timer set switch to set measuring time
- Remove the cap and make a measurement

Calculation of the value of 24-hr TSP concentration is given by the average of 24 calculated 1hr TSP concentration, where the calculated 1-hr TSP concentration is given by the product of the direct reading and the K-factor based on the correlation results between the direct reading meter and high volume sampler.

2.3.3 1-hour TSP air quality monitoring

Operating / Analytical Procedures

The measuring procedures of the 1-hr dust meter are in accordance with the Manufacturer's instruction Manual as follows:

- Pull up the air sampling inlet cover
- Change the Mode 0 to BG once
- Push Start/Stop switch once
- Turn the knob to SENSI.ADJ and press it
- Push Start/Stop switch once
- Return the knob to the position MEASURE slowly
- Push the timer set switch to set measuring time
- Remove the cap and make a measurement

2.4 Maintenance / Calibration

2.4.1 24-hour TSP air quality monitoring

The following maintenance / calibration are required for the HVS:

- The high volume motors and their accessories are properly maintained. Appropriate maintenance such as routine motor brushes replacement and electrical wiring checking are made to ensure that the equipment and necessary power supply are in good working condition.
- All HVS shall be calibrated (five point calibration) using Calibration Kit upon installation and thereafter in every 3 months.
- A copy of the calibration certificates for the HVS and calibrator are provided in Appendix D.



- 2.4.2 1-hour TSP air quality monitoring
 - The portable TSP monitor should be calibrated at 1-year intervals.

2.5 Monitoring Locations

2.5.1 The Impact Air Monitoring Stations to be monitored should be selected based on the prevailing wind direction and their proximity to the active construction works. According to the Hong Kong Observatory, wind direction in May 2022 were east and southwest. The most updated locations are summarized in **Table 2.3** and shown in **Figure 2a**.

Table 2.3	Location of Air Quality Monitoring St	ation

Monitoring Station	Location	Land uses
AMS4A	Wai Wah Centre	Residential Village
AMS7A	Sheung Wo Che	Residential Village
AMS12	Fung Wo Estate	Residential Village
AMS17	Wo Che Estate	Residential Village

2.6 Results and Observations

- 2.6.1 The schedule of air quality monitoring in reporting month is provided in **Appendix E**.
- 2.6.2 No Action / Limit Level exceedance was recorded for 24-hr and 1-hr TSP at AMS 4A, 7A, 12 and 17 in the reporting month.
- 2.6.3 During the reporting month, major dust sources included trial pits excavation, piling works, demolition of existing parapet, removal of existing staircase, road surface maintenance and ELS works were observed in the site. Other factors such as road traffic along Tai Po Road may affect the monitoring results.
- 2.6.4 The weather conditions during the monitoring are provided in **Appendix K**.
- 2.6.5 The monitoring data of 24-hr and 1-hr TSP are summarized in **Table 2.4 and 2.5**. Detailed monitoring data are presented in **Appendix F**.

			ing results		
Parameter	Monitoring Station	Average (μg/m³)	Range (µg/ m³)	Action Level (µg/ m ³)	Limit Level (µg/ m ³)
	AMS4A	43	38 - 48	200	
24-hr TSP	AMS7A	46	40 - 54	171	260
in µg/m³	AMS12	47	41 - 57	168	200
	AMS17	46	41 - 52	171	

Table 2.4Summary of 24-hr TSP Monitoring Results

Table 2.5

Summary of 1-hr TSP Monitoring Results

Parameter	Monitoring Station	Average (µg/m³)	Range (µg/ m³)	Action Level (µg/ m ³)	Limit Level (µg/ m ³)
	AMS4A	48	38 – 59	348	
1-hr TSP	AMS7A	50	42 – 64	344	500
in µg/m³	AMS12	52	43 – 66	296	500
	AMS17	51	42 – 64	338	

2.6.6 The Event and Action Plan for air quality is given in **Appendix H**.

The copyright of this document is owned by Fugro Technical Services Limited. It may not be reproduced except with prior written approval from the Company.



3. NOISE

3.1 Monitoring Requirement

3.1.1 In accordance with the updated EM&A Manuals, L_{eq} (30min) monitoring is conducted for at least once a week during the construction phase between 0700 and 1900 on normal weekdays at the designated monitoring locations.

3.2 Monitoring Equipment

- 3.2.1 The sound level meter used in noise monitoring will comply with the International Electrotechnical Commission Publication 651:1979 (Type 1) and 804:1985 (Type 1) specifications as referred to in the Technical Memorandum issued under the Noise Control Ordinance (NCO).
- 3.2.2 Sound level calibrator will be used for the on-site calibration of the meter. This calibrator complies with the IEC Publication 942 (1988) Class 1 and ANSI S1.40 1984. Noise measurements were only accepted to be valid if the calibration levels from before and after the measurement agree to within 1.0dB.
- 3.2.3 Measurements shall be recorded to the nearest 0.1dB. Sound level meters are programmed to measure A-weighted equivalent continuous sound pressure level at 30-minute intervals between 0700 and 1900 on normal weekdays at least once a week when construction activities are underway.

Table 3.1 summarizes the noise monitoring equipment model being used for this project.

Item	Brand	Model	Equipment	Serial Number
1	Casella	CEL-63X Series	Integrating Sound Level Meter	1488270
2	Casella	CEL-63X Series	Integrating Sound Level Meter	1488272
3	Casella	CEL-63X Series	Integrating Sound Level Meter	1488295
4	Casella	CEL-63X Series	Integrating Sound Level Meter	4181568
5	Casella	CEL-120 Series	Calibrator	2383707
6	Casella	CEL-120 Series	Calibrator	4358250
7	Casella	CEL-120 Series	Calibrator	5230736
8	Casella	CEL-120 Series	Calibrator	5230950

 Table 3.1
 Noise Monitoring Equipment

3.3 Monitoring Parameters and Frequency

Table 3.2 presents the noise monitoring parameters and frequencies.

Table 3.2 Monitoring Parameters and Frequencies of Noise Monitoring

Parameter	Frequency and Period
LAeq (30min)	At each station at 0700-1900 hours on normal weekdays at a frequency
L ₁₀ and L ₉₀ will be recorded for reference	of once a week



3.4 Monitoring Methodology

- 3.4.1 The monitoring procedures are as follows:
 - The monitoring station is set at a point 1m from the exterior of the sensitive receivers building façade and set at a position 1.2m above the ground.
 - The battery condition is checked to ensure good functioning of the meter.
 - Parameters such as frequency weighting, the time weighting and the measurement time are set as follows:
 - frequency weighting : A
 - time weighting : Fast
 - measurement time : Weekly 30 minutes between 0700-1900 on normal weekdays
 - Prior to and after noise measurement, the meter shall be calibrated using the calibrator for 94.0 dB at 1000 Hz. If the difference in the calibration level before and after measurement is more than 1.0 dB, the measurement will be considered invalid and repeat of noise measurement is required after re-calibration or repair of the equipment.
 - Noise monitoring should be cancelled in the presence of fog, rain, and wind with a steady speed exceeding 5 m/s, or wind with gusts exceeding 10 m/s.
 - Noise measurement should be paused during periods of high intrusive noise if possible and observation shall be recorded when intrusive noise is not avoided.
 - At the end of the monitoring period, the Leq, L10 and L90 are recorded. In addition, site conditions and noise sources are recorded on a standard record sheet.

3.5 Maintenance / Calibration

- 3.5.1 Maintenance and Calibration procedures are as follows:
 - The microphone head of the sound level meter and calibrator should be cleaned with a soft cloth at quarterly intervals.
 - The sound level meter and calibrator should be calibrated annually by a HOKLAS laboratory.
 - Relevant calibration certificates are provided in Appendix D.

3.6 Monitoring Locations

3.6.1 According to the updated EM&A Manual, 25 noise monitoring locations were included during the noise monitoring. The monitoring locations are summarized in **Table 3.3** and shown in **Figure 2b**.

Fugro Development Centre, 5 Lok Yi Street, Tai Lam, Tuen Mun, N.T., Hong Kong. Tel : +852 2450 8233 Fax : +852 2450 6138 E-mail : matlab@fugro.com Website : www.fugro.com



Monitoring StationLocationLand UsesType of MeasurementNMS1Scenery CourtResidentialFaçadeNMS2Villa Le ParcResidentialFaçadeNMS3Hilton PlazaResidentialFaçadeNMS4Tin LiuResidential VillageFaçadeNMS5AWai Wah Centre (Site Boundary)ResidentialFaçadeNMS6AWai Wah Centre (Site Boundary)ResidentialFaçadeNMS7Tin LiuResidentialFaçadeNMS8Shatin PlazaResidentialFaçadeNMS9Lek Yuen EstateResidentialFaçadeNMS10AShatin Tsung Tsin SchoolSchoolFaçadeNMS11Sheung Wo CheResidential VillageFaçadeNMS12SKH Holy Spirit Primary SchoolSchoolFaçadeNMS13Lek Yuen EstateResidentialFaçadeNMS14Sheung Wo CheResidentialFaçadeNMS14Sheung Wo CheResidential VillageFaçade
NMS2Villa Le ParcResidentialFaçadeNMS3Hilton PlazaResidentialFaçadeNMS4Tin LiuResidential VillageFaçadeNMS5AWai Wah Centre (Site Boundary)ResidentialFaçadeNMS6AWai Wah Centre (Site Boundary)ResidentialFaçadeNMS7Tin LiuResidentialFaçadeNMS7Tin LiuResidentialFaçadeNMS8Shatin PlazaResidentialFaçadeNMS9Lek Yuen EstateResidentialFaçadeNMS10AShatin Tsung Tsin SchoolSchoolFaçadeNMS11Sheung Wo CheResidential VillageFaçadeNMS12SKH Holy Spirit Primary SchoolSchoolFaçadeNMS13Lek Yuen EstateResidentialFaçade
NMS3Hilton PlazaResidentialFaçadeNMS4Tin LiuResidential VillageFaçadeNMS5AWai Wah Centre (Site Boundary)ResidentialFaçadeNMS6AWai Wah Centre (Site Boundary)ResidentialFaçadeNMS7Tin LiuResidential VillageFaçadeNMS8Shatin PlazaResidentialFaçadeNMS9Lek Yuen EstateResidentialFaçadeNMS10AShatin Tsung Tsin SchoolSchoolFaçadeNMS11Sheung Wo CheResidential VillageFaçadeNMS12SKH Holy Spirit Primary SchoolSchoolFaçadeNMS13Lek Yuen EstateResidentialFaçade
NMS4Tin LiuResidential VillageFaçadeNMS5AWai Wah Centre (Site Boundary)ResidentialFaçadeNMS6AWai Wah Centre (Site Boundary)ResidentialFaçadeNMS7Tin LiuResidential VillageFaçadeNMS8Shatin PlazaResidentialFaçadeNMS9Lek Yuen EstateResidentialFaçadeNMS10AShatin Tsung Tsin SchoolSchoolFaçadeNMS11Sheung Wo CheResidential VillageFaçadeNMS12SKH Holy Spirit Primary SchoolSchoolFaçadeNMS13Lek Yuen EstateResidentialFaçade
NMS5AWai Wah Centre (Site Boundary)ResidentialFaçadeNMS6AWai Wah Centre (Site Boundary)ResidentialFaçadeNMS7Tin LiuResidential VillageFaçadeNMS8Shatin PlazaResidentialFaçadeNMS9Lek Yuen EstateResidentialFaçadeNMS10AShatin Tsung Tsin SchoolSchoolFaçadeNMS11Sheung Wo CheResidential VillageFaçadeNMS12SKH Holy Spirit Primary SchoolSchoolFaçadeNMS13Lek Yuen EstateResidentialFaçade
NMS6AWai Wah Centre (Site Boundary)ResidentialFaçadeNMS7Tin LiuResidential VillageFaçadeNMS8Shatin PlazaResidentialFaçadeNMS9Lek Yuen EstateResidentialFaçadeNMS10AShatin Tsung Tsin SchoolSchoolFaçadeNMS11Sheung Wo CheResidential VillageFaçadeNMS12SKH Holy Spirit Primary SchoolSchoolFaçadeNMS13Lek Yuen EstateResidentialFaçade
NMS7Tin LiuResidential VillageFaçadeNMS8Shatin PlazaResidentialFaçadeNMS9Lek Yuen EstateResidentialFaçadeNMS10AShatin Tsung Tsin SchoolSchoolFaçadeNMS11Sheung Wo CheResidential VillageFaçadeNMS12SKH Holy Spirit Primary SchoolSchoolFaçadeNMS13Lek Yuen EstateResidentialFaçade
NMS8Shatin PlazaResidentialFaçadeNMS9Lek Yuen EstateResidentialFaçadeNMS10AShatin Tsung Tsin SchoolSchoolFaçadeNMS11Sheung Wo CheResidential VillageFaçadeNMS12SKH Holy Spirit Primary SchoolSchoolFaçadeNMS13Lek Yuen EstateResidentialFaçade
NMS9Lek Yuen EstateResidentialFaçadeNMS10AShatin Tsung Tsin SchoolSchoolFaçadeNMS11Sheung Wo CheResidential VillageFaçadeNMS12SKH Holy Spirit Primary SchoolSchoolFaçadeNMS13Lek Yuen EstateResidentialFaçade
NMS10AShatin Tsung Tsin SchoolSchoolFaçadeNMS11Sheung Wo CheResidential VillageFaçadeNMS12SKH Holy Spirit Primary SchoolSchoolFaçadeNMS13Lek Yuen EstateResidentialFaçade
NMS11Sheung Wo CheResidential VillageFaçadeNMS12SKH Holy Spirit Primary SchoolSchoolFaçadeNMS13Lek Yuen EstateResidentialFaçade
NMS12SKH Holy Spirit Primary SchoolSchoolFaçadeNMS13Lek Yuen EstateResidentialFaçade
NMS13 Lek Yuen Estate Residential Façade
· · · · · · · · · · · · · · · · · · ·
NMS14 Sheung Wo Che Residential Village Facade
NMS15 Ha Wo Che Residential Village Façade
NMS16 Ha Wo Che Residential Village Façade
NMS17 Shatin Pui Ying College School Façade
NMS18 Ha Wo Che Residential Village Façade
NMS19 Wo Che Estate Residential Façade
NMS20 Wo Che Estate Residential Façade
NMS23 Pai Tau Residential Village Façade
NMS24 Shatin Plaza Residential Façade
NMS25A Sheung Wo Che Residential Village Façade
NMS26 Wo Che Estate Residential Façade
NMS27 Jockey Club Ti-I College School Façade

Table 3.3 Location of Noise Monitoring Station

3.7 Results and Observations

- 3.7.1 The schedule of noise monitoring in reporting month is provided in Appendix E.
- 3.7.2 The exam schedules of the schools and Arrangements on Deferral of Class Resumption for All Schools are provided in **Appendix E**.
- 3.7.3 During the monitoring month, road traffic along Tai Po Road was observed which may affect the monitoring results.
- 3.7.4 According to the onsite observation, no raining was observed and no wind speed over 5 m/s was measured during the noise monitoring. The weather conditions during the monitoring month are provided in **Appendix K**.
- 3.7.5 The day time noise monitoring data are summarized in **Table 3.4**. Detailed monitoring data are presented in **Appendix G**.

Fugro Development Centre, 5 Lok Yi Street, Tai Lam, Tuen Mun, N.T., Hong Kong. Tel : +852 2450 8233 Fax : +852 2450 6138 E-mail : matlab@fugro.com Website : www.fugro.com



Table 3.4	Summary of Day	Time Noise Impact	Monitoring Results
-----------	----------------	--------------------------	--------------------

Monitoring Station	L _{eq (30min)} Range, dB(A) Construction Noise Level	L _{eq (30min)} Limit Level, dB(A)
NMS1	59.8 - 67.3	75
NMS2	51.8 – 69.4	75
NMS3	65.5 – 70.8	75
NMS4	61.8 – 71.3	75
NMS5A	67.0 - 72.4	75
NMS6A	66.0 - 73.9	75
NMS7	63.8 - 70.8	75
NMS8	64.2 - 67.9	75
NMS9	65.4 - 68.6	75
NMS10A	59.6 – 67.1	65 & 70 ^[2,3]
NMS11	56.3 - 66.0	75
NMS12	60.6 - 64.4	70 [2]
NMS13	59.3 - 63.6	75
NMS14	60.9 - 67.0	75
NMS15	58.1 – 70.9	75
NMS16	57.9 – 68.7	75
NMS17	60.6 - 63.6	70 [2]
NMS18	58.4 - 67.0	75
NMS19	61.8 - 64.8	75
NMS20	59.3 - 63.6	75
NMS23	63.4 - 68.0	75
NMS24	62.7 – 68.2	75
NMS25A	63.7 - 66.7	75
NMS26	68.0 - 71.4	75
NMS27	60.8 - 68.5	65 & 70 ^[2,4]

Note: 1. L_{eq (30min)} was measured at day-time (0700-1900) on normal weekdays.
2. 70 dB (A) for schools and 65 dB (A) for schools during examination period. The school calendar are provided in **Appendix E**.

3. The limit level was 65 dB (A) for Shatin Tsung Tsin School (NMS 10A) on 31 May 2022.

4. The limit level was 65 dB (A) for Jockey Club Ti-I College (NMS 27) on 30 May 2022.

3.7.6 Regular night time noise monitoring were conducted on 3, 12, 17, 26 and 31 May 2022 and the results are summarized in **Table 3.5**. Detailed monitoring data are presented in **Appendix G.**

Fugro Development Centre, 5 Lok Yi Street, Tai Lam, Tuen Mun, N.T., Hong Kong.

Т

Tel : +852 2450 8233 Fax : +852 2450 6138 E-mail : matlab@fugro.com Website : www.fugro.com



Table 3.5	Summary of Night Time Noise	Impact Monitoring	Results
Monitoring Station	L _{eq (15min)} Range, dB(A) Construction Noise Level	L _{eq (15min)} Limit Level, dB(A)	L _{eq (15min)} Baseline, dB(A)
NMS1	57.3 - 60.0	55	61.4
NMS2	50.4 - 53.5	55	49.7
NMS3	58.9 - 64.5	55	70.9
NMS4	53.7 – 61.8	55	62.6
NMS5A	64.1 - 67.8	55	67.9
NMS6A	66.0 - 71.2	55	71.5
NMS7	53.1 – 58.7 ^[2]	55	59.0
NMS8	60.5 - 63.4	55	64.4
NMS9	52.0 - 55.0 ^[2]	55	53.5
NMS11	52.3 – 54.8 ^[2]	55	53.2
NMS13	49.0 – 56.9 ^[2]	55	57.3
NMS14	49.9 - 54.7 ^[2]	55	54.1
NMS15	51.2 – 56.6	55	58.8
NMS16	53.7 – 60.9	55	60.1
NMS18	52.0 - 60.4	55	63.2
NMS19	45.4 – 59.1 ^[2]	55	61.7
NMS20	50.5 - 55.2	55	57.7
NMS23	46.6 - 59.9 ^[2]	55	59.9
NMS24	51.6 – 57.9 ^[2]	55	58.0
NMS25A	52.9 – 58.5	55	59.7
NMS26	51.0 – 61.0 ^[2]	55	61.2

able 3.5	Summary of Night Time Noise Impact Monitoring Results

Note: 1. Leq (15min) was measured at night-time (2300-0700).

2. If measured noise level (Leq) > limit level, Corrected noise level (CNL) is calculated as:

 $10 \times \log \left[\left(10^{\frac{\text{Measured noise level, Leq}}{10}} \right) - \left(10^{\frac{\text{Baseline noise level}}{10}} \right) \right]$

- 3. Detailed analysis of each monitoring location is provided in Appendix G.
- 3.7.7 Day time construction noise monitoring was carried out in the reporting month, no Action / Limit Level exceedance was recorded during the period. For night time noise monitoring, no exceedance case due to construction activity was recorded between 2300 and 0700 of the next day during the reporting month.
- 3.7.8 The Action and Limit Levels for noise impact monitoring have been set and are presented in Appendix C.
- 3.7.9 The Event and Action Plan for noise is given in **Appendix H**.



4. LANDSCAPE AND VISUAL

4.1 Audit Requirements

- 4.1.1 In accordance with the EM&A Manual, the landscape and visual mitigation measures during the construction phase are primarily due to those associated temporary works for the construction of retrofitting noise barriers/enclosures. To ensure compliance with the intended aims of the measures, weekly site inspections are undertaken throughout the construction period.
- 4.1.2 According to the updated EM&A Manual, measures to mitigate landscape and visual impacts during construction should be checked to ensure compliance with the intended aims of the measures. The progress of the engineering works shall be regularly reviewed onsite to identify the earliest practical opportunities for the landscape works to be undertaken. The ET shall report on the Contractor's compliance on a weekly basis.

4.2 Results and Observations

- 4.2.1 Site audits were carried out to monitor and audit the implementation of landscape and visual mitigation measures. The summary of the site audits is given in **Appendix M**.
- 4.2.2 No non-compliance of the landscape and visual impact was recorded in the reporting month.



5. WASTE MANAGEMENT

5.1 Audit Requirements

- 5.1.1 The effective management of waste arising during the construction phase will be monitored through the site audit programme. Regular audits and site inspections should be carried out to ensure that the recommended good site practices and other mitigation measures are implemented by the Contractor.
- 5.1.2 The audit should look at all aspects of on-site waste management practices including the waste generation, storage, recycling, transport and disposal. The aims of waste audit are:
 - to ensure the waste arising from the works are handled, stored, collected, transferred and disposed of in an environmentally acceptable manner;
 - verify the implementation status and evaluate the effectiveness of the mitigation measures; and
 - to encourage the reuse and recycling of material.

5.2 Results and Observations

- 5.2.1 C&D materials and wastes sorting were carried out on site. Receptacles were available for C&D wastes and general refuse collection.
- 5.2.2 The amount of wastes generated by the site activities in the reporting month is shown in **Appendix I**.



6. SITE INSPECTION

6.1 Site Inspection

- 6.1.1 Site inspections were carried out weekly to monitor the implementation of proper environmental pollution control and mitigation measures for the Project. A summary of the mitigation measures implementation schedule is provided in **Appendix J**.
- 6.1.2 In the reporting month, 4 site inspections were carried out on 5, 12, 19 and 23 May 2022. The site inspection held on 23 May 2022 was joint inspection with the IEC, ER, the Contractor and the ET during the reporting period.
- 6.1.3 The follow-up actions requested by ET and IEC during the site inspections were completed as reported by the Contractor. All the rectifications during the reporting period were fulfilled with the requirement of Proposal of Site Inspection, Deficiency and Remedial Action. No outstanding issues were reported during the reporting month. Details of observations recorded during the site inspections are summarized in **Appendix M**.



7. ENVIRONMENTAL COMPLAINT AND NON-COMPLIANCE

7.1 Environmental Exceedance

- 7.1.1 24-hour and 1-hour TSP impact monitoring were carried out in the reporting month, no Action / Limit Level exceedance was recorded during the period.
- 7.1.2 Day time construction noise monitoring was carried out in the reporting month, no Action / Limit Level exceedance was recorded during the period. Regular night time noise monitoring was carried out on 3, 12, 17, 26 and 31 May 2022 and no exceedance case was recorded between 2300 and 0700 of the next day during the reporting month.

7.2 Complaints, Notification of Summons and Prosecution

- 7.2.1 No complaint case was received during the reporting period.
- 7.2.2 Cumulative complaint log, summaries of complaints, notification of summons and successful prosecutions are presented in **Appendix L.**



8. IMPLEMENTATION STATUS OF ENVIRONMENTAL MITIGATION MEASURES

8.1 Implementation Status

- 8.1.1 The Contractor has implemented environmental mitigation measures and requirements as stated in the EIA Review Report, the EP and the updated EM&A Manuals. The implementation status of the mitigation measures during the reporting month is summarized in **Appendix J**.
- 8.1.2 According to the environmental audit performed in the reporting month, the following recommendations were made:

Air Quality Impact

• No specific observation was identified in the reporting month.

Construction Noise Impact

• No specific observation was identified in the reporting month.

Water Quality Impact

- Water getting outside from the construction site should be cleared as soon as possible, the contractor is reminded to provide sandbag and tarpaulin along the water barriers. (Zone 3, SB, RW1)
- Sandbags should be provided around the gullies. (Zone 4, NB, near NF66)
- More sandbags should be provided along the water barrier to prevent muddy water from getting outside the construction site. (Zone 5, NB, Portion E)

Chemical and Waste Management

- The contractor is reminded the drip tray should be cleared to prevent chemical leakage. (Zone 3, NB, Lt1)
- The contractor is reminded to provide drip tray. (Zone 3, SB)
- Stagnant water in the drip tray should be cleared to prevent chemical overflow. (Zone 3, SB)
- Chemical should be removed or placed on the drip tray. (Zone 2, SB)
- General refuse should be removed regularly. (Zone 3, SB)

Land Contamination

• No specific observation was identified in the reporting month.

Landscape and Visual Impact

• No specific observation was identified in the reporting month.

General Condition

• No specific observation was identified in the reporting month.

Permit / Licenses

• EP should be provided at the site entrance. (Zone 2, SB + Zone 1, SB)

FUGRO TECHNICAL SERVICES LIMITED Fugro Development Centre, Tel : +852 2450 8233 5 Lok Yi Street, Tai Lam, : +852 2450 6138 Fax Tuen Mun, N.T.,

E-mail : matlab@fugro.com Website : www.fugro.com



FUTURE KEY ISSUES 9.

Hong Kong.

Construction Programme for the Next Month 9.1

During the coming reporting month, the principal work activities within the site include:

- (1) Trial pits excavation in Zone 1 and 2.
- (2) Tree Preservation, Felling, Pruning, Transplantation in Zone 1, 2 and 3.
- (3) Road surface Maintenance in Zone 1, 2, 3, 4 and 5.
- (4) Noise Barrier Foundation Works in Zone 1, 2, 4 and 5.
- (5) Piling Construction Works in Zone 1, 3, 4 and 5.
- (6) Slope Works in Zone 1 and 5.
- (7) Road Diversion and Asphalt Works in Zone 3.
- (8) Retaining Wall Construction Works in Zone 3.
- (9) Construction of Cycle Track Subway and Pump Room in Zone 3.
- (10) Erection of Parapet in Zone 3.
- (11) Staircase Construction Works for Lift no.2 and SR5 Foundation Work in Zone 3.
- (12) Construction Works for N263 & N264 Bridge Deck Widening in Zone 3
- (13) Construction Works for RW5 Extension in Zone 3
- (14) Construction Works N262 Bridge Deck Widening in Zone 3.
- (15) NF40 Footbridge Construction Works in Zone 4.
- (16) Road and Drainage Works in Zone 4.
- (17) NF66 Bridge Construction Works in Zone 5.

9.2 Key Issues for the Coming Month

9.2.1 Potential environmental impacts arising from the above construction activities are mainly associated with construction dust, construction noise, water quality, waste management and landscape and visual impact.

9.3 Monitoring Schedules for the Next Month

9.3.1 The tentative schedules for environmental monitoring in the coming month are provided in Appendix E.



10. CONCLUSIONS

- 10.1.1 24-hour and 1-hour TSP impact monitoring were carried out in the reporting month, no Action / Limit Level exceedance was recorded during the period.
- 10.1.2 Day time construction noise monitoring was carried out in the reporting month, no Action / Limit Level exceedance was recorded during the period.
- 10.1.3 Regular night time noise monitoring was carried out on 3, 12, 17, 26 and 31 May 2022, respectively and no exceedance case was recorded between 2300 and 0700 of the next day during the reporting month.
- 10.1.4 4 site inspections were carried out on 5, 12, 19 and 23 May 2022. Recommendations on mitigation measures on water quality, chemical and waste management and permit / licenses were given to the Contractor for remediating the deficiencies identified during the site inspections.
- 10.1.5 No complaint case was received during the reporting period.

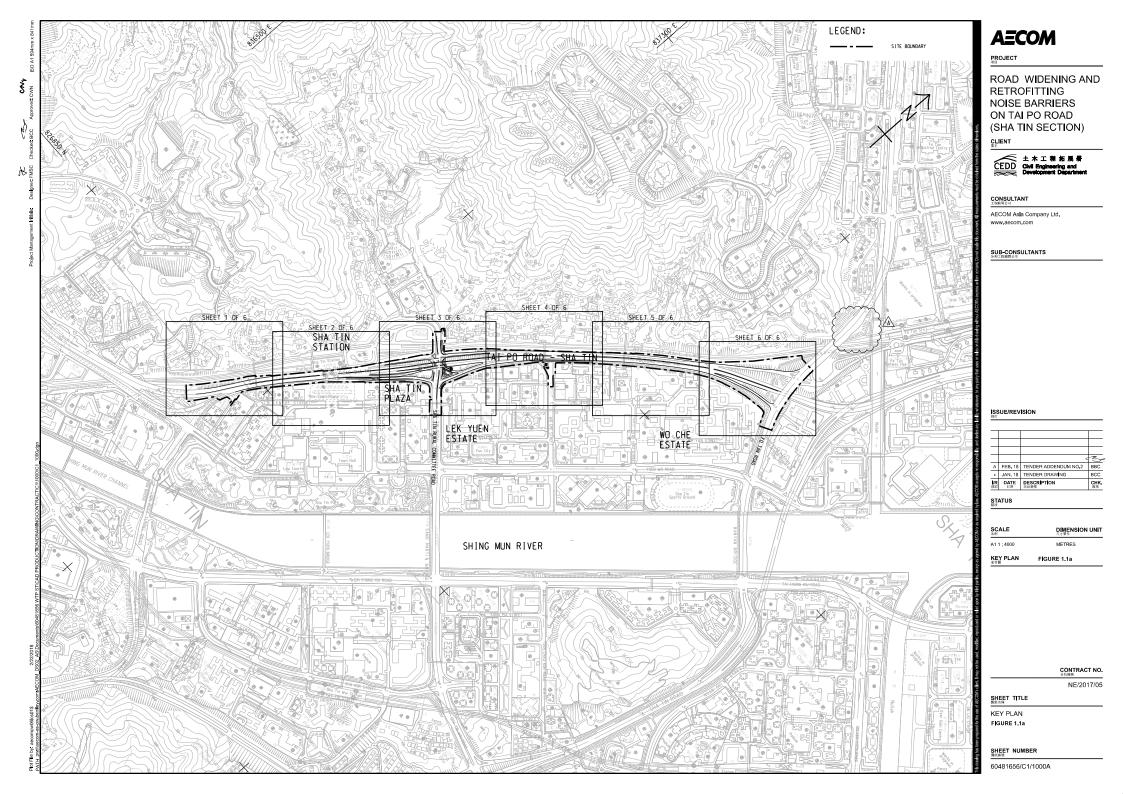
Fugro Development Centre, 5 Lok Yi Street, Tai Lam, Tuen Mun, N.T., Hong Kong.

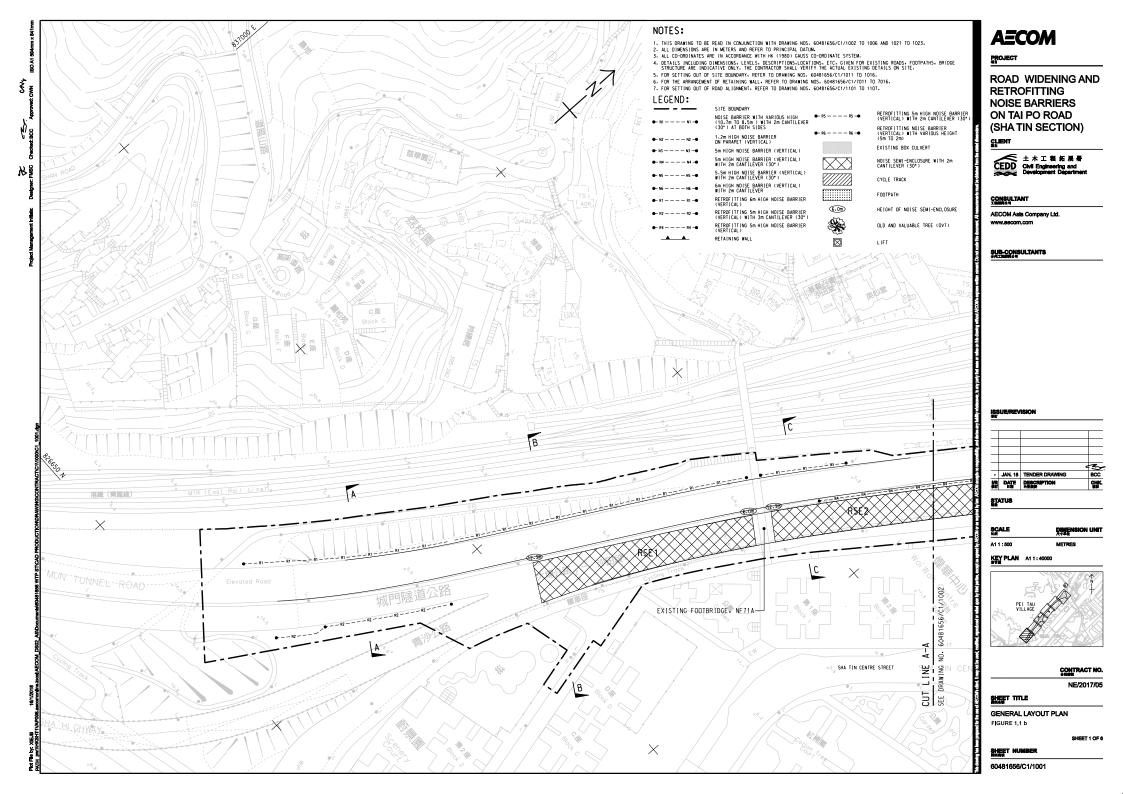
Tel : +852 2450 8233 Fax : +852 2450 6138 E-mail : matlab@fugro.com Website : www.fugro.com

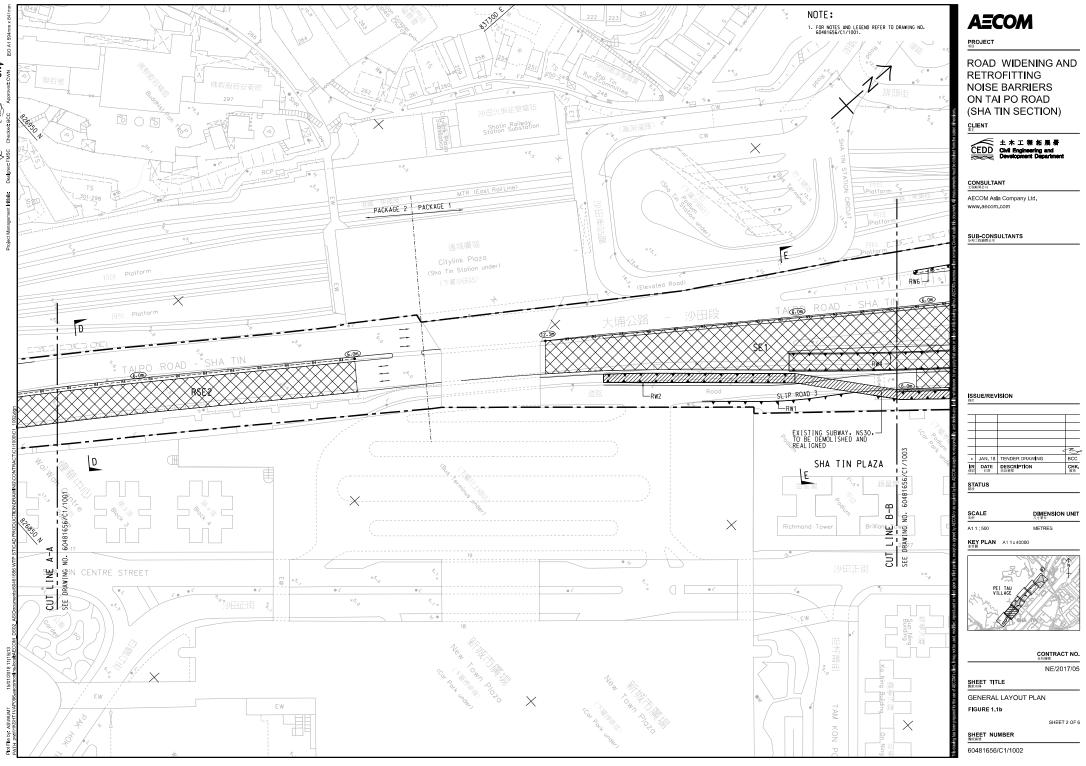


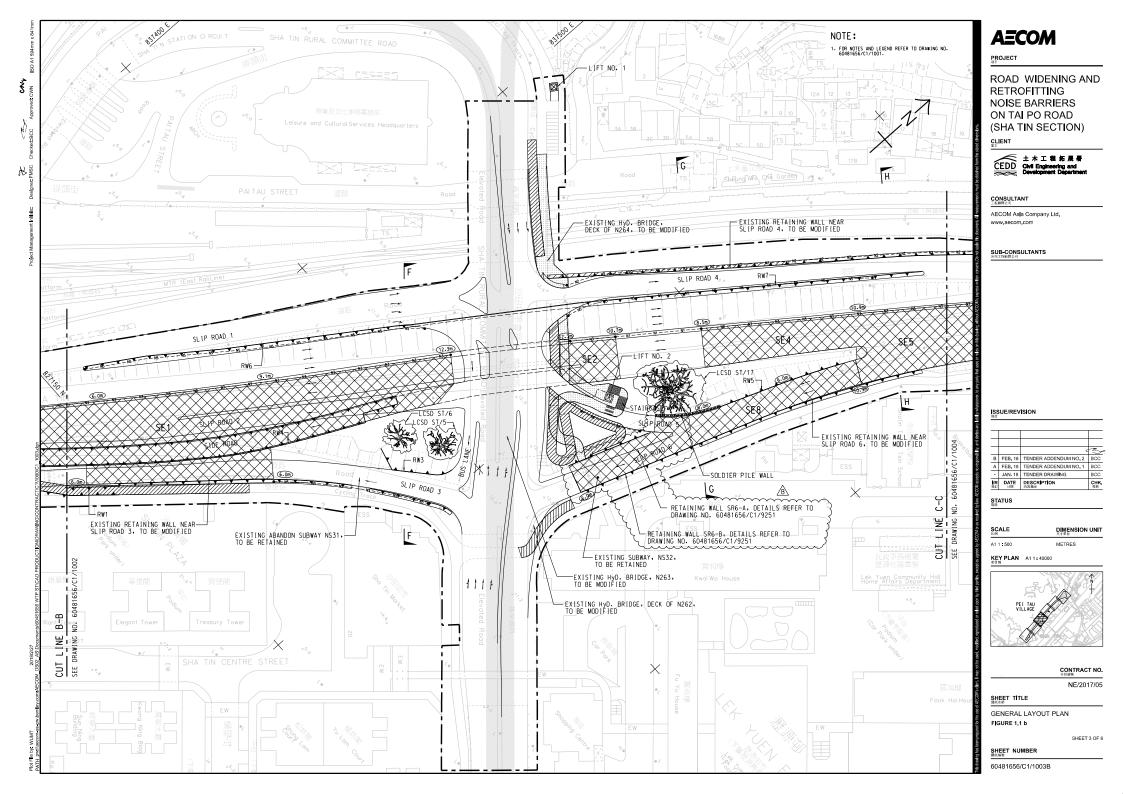
Figure 1

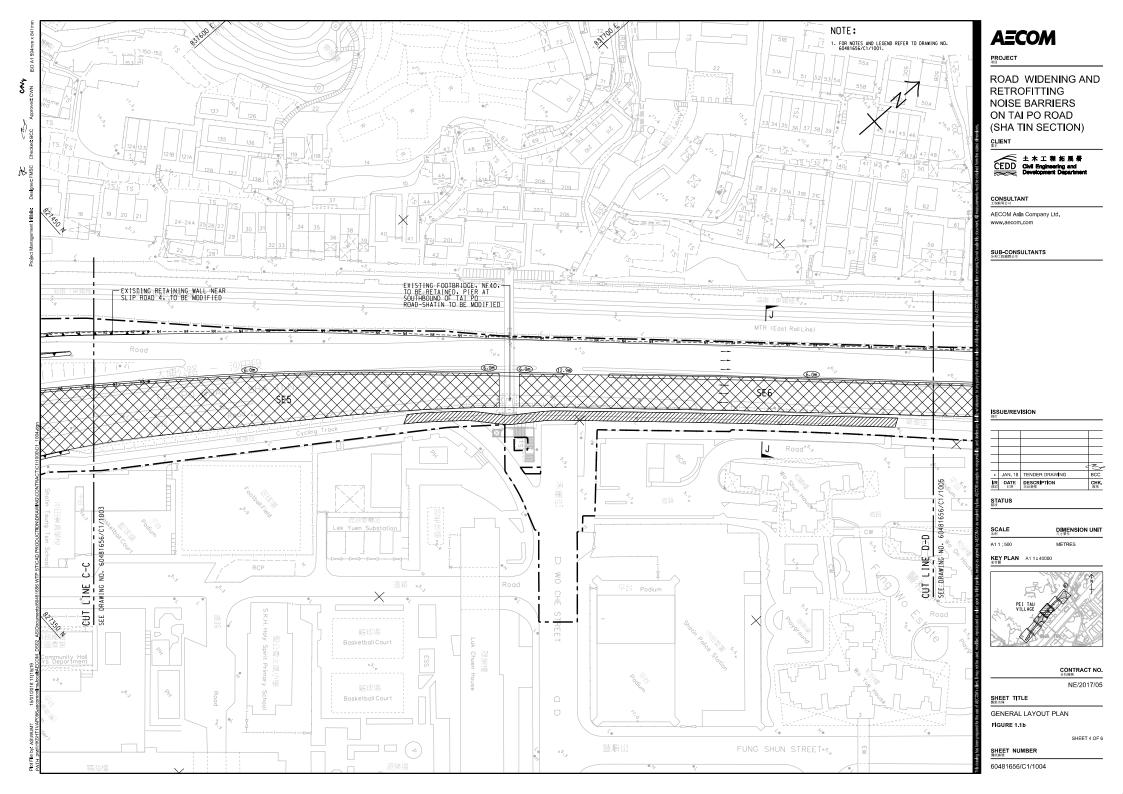
Project General Layout

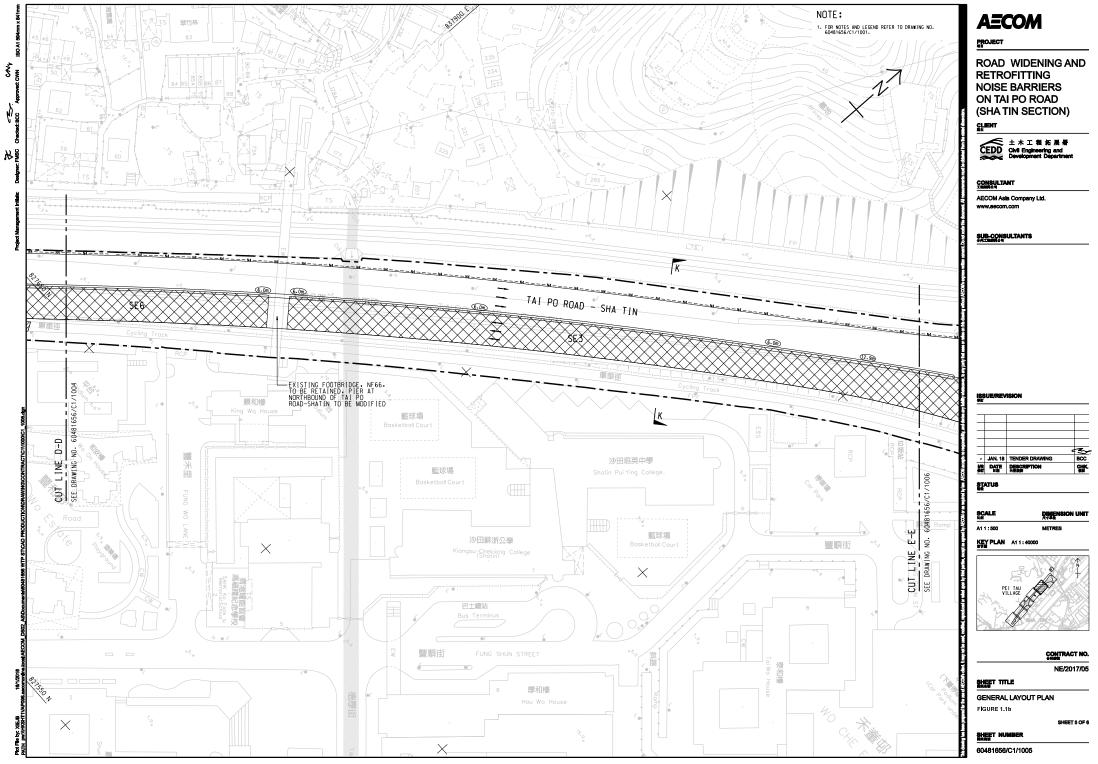


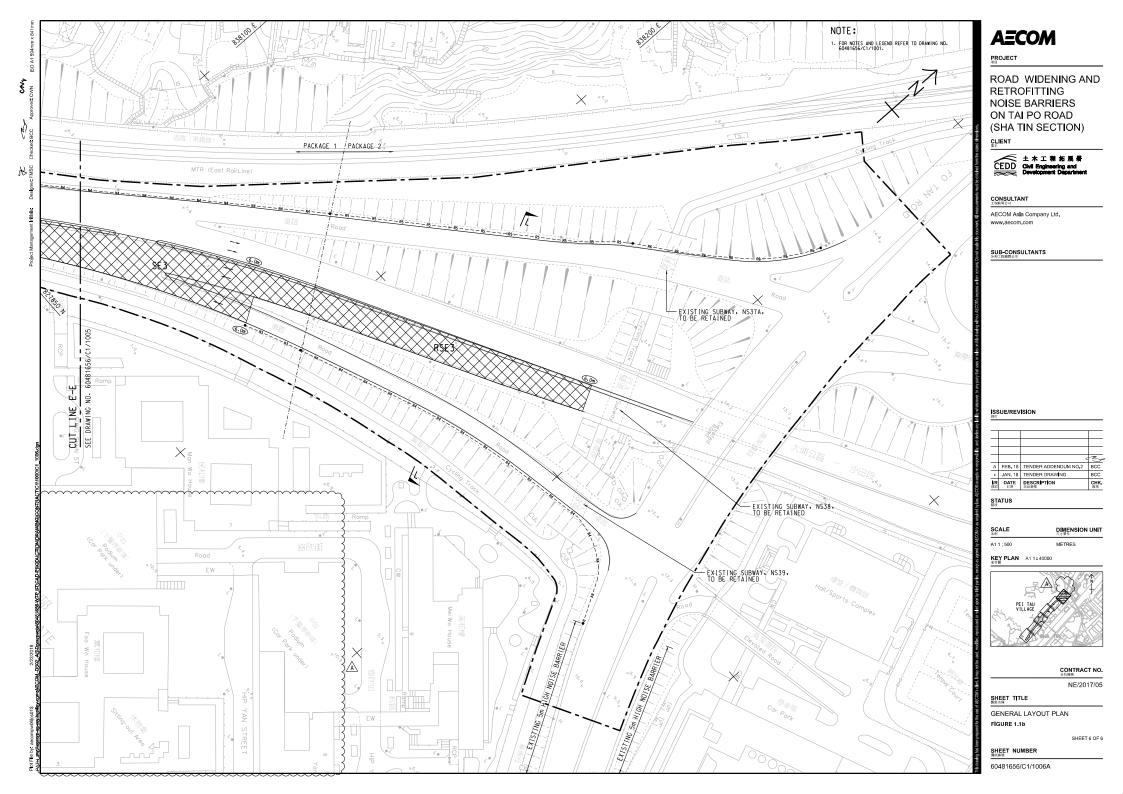












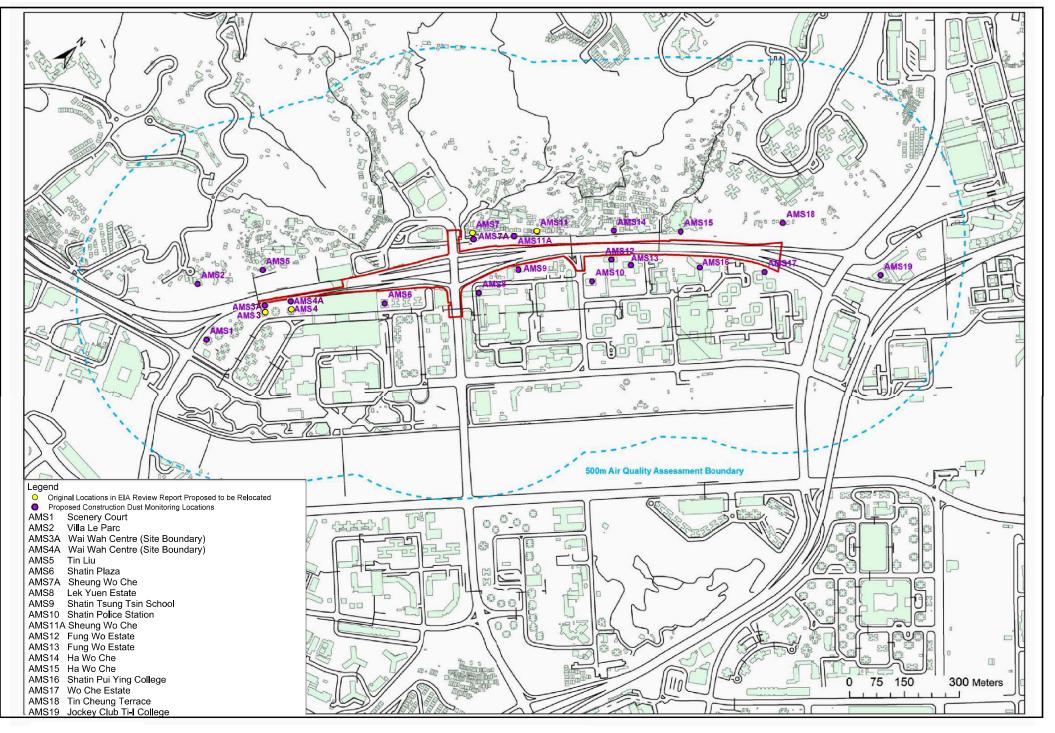
Fugro Development Centre, 5 Lok Yi Street, Tai Lam, Tuen Mun, N.T., Hong Kong.

Tel : +852 2450 8233 Fax : +852 2450 6138 E-mail : matlab@fugro.com Website : www.fugro.com



Figure 2a

Air Monitoring Locations





Fugro Development Centre, 5 Lok Yi Street, Tai Lam, Tuen Mun, N.T., Hong Kong.

Tel : +852 2450 8233 Fax : +852 2450 6138 E-mail : matlab@fugro.com Website : www.fugro.com



Figure 2b

Noise Monitoring Locations

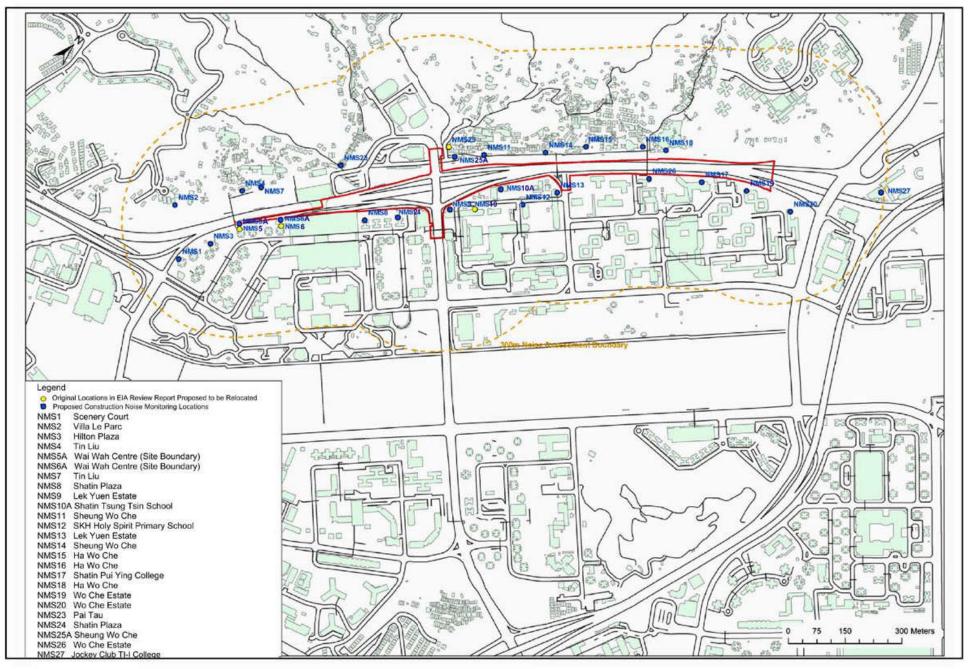


Figure 2b Noise Monitoring Locations



Fugro Development Centre, 5 Lok Yi Street, Tai Lam, Tuen Mun, N.T., Hong Kong.

Tel : +852 2450 8233 Fax : +852 2450 6138 E-mail : matlab@fugro.com Website : www.fugro.com



Appendix A

Construction Programme

	Activity mane	Original Ren Duration Du	aning Swift Stan	JMRP Finian	AP12 Start	AP12 Finition		Jun	jul .	1 '
ontract I	E/2017/05 Road Widening and Retrofitti	ng Noi	se Barriers	on Tai l	Po Road	111 2			-	_
	KEY DATES							4 S		100
ROJECTCO										
KEY1130	Contract Completion of Section 3	0	0	30-Apr-22*	1	29-Dec-21	Contract Completion of Section 3			3
KEY1140	Target Completion of Section 3	0	0	08-Jul-22	-	04-May-22	10 100 10 10 10 10 10 10 10 10 10 10 10		Target Completion of Section 3	- Sum
RELIMI	NARIES & GENERAL REQUIREMENT									81
ENERAL DA	ITP's for Lighting Luminaires and System	0	0 30-Apr-22*		12-Nov-21		> ITP's for Lighting Luminaires and System			3
SUB1405	All Lighting Designs	0	0 30-Apr-22*		12-Nov-21		: All Lighting Designs			3
SUB1410	Combined Services Drawings (CSD)	0	0 30-Apr-22*	_	12-Nov-21		Combined Services Drawings (CSD)			
ESIGN	SUBMISSION						10 E	i		18
Orie have a	INCH MEASURES									1
DES1260 DES1270	Re-submit Foundation Design of Noise Mitigation Measures in Zone 3 PM Consent for Construction	23	1 29-Mar-21 A 28 01-May-22	30-Apr-22 28-May 22	31-Mar-21 13-Nov-21	22-Apr-21 10-Dec-21	Re-submit Foundation Design of Noise Mitigation Measu			1
DES1270 DES1290	PM consent for Construction PM review & comment	28	1 07-Aug-19 A	a series and a series of the	13-Nov-21 31-Aug-19		PM review & comment	M Consent for Construction	Access to a state of the second	
DES1300	Re-submit Superstructure Design of Noise Mitigation Measures in Zon	20	1 25-Aug-19 A		12-Sep-21		Re-submit Superstructure Design of Noise Mitigation	Measures in Zone 1 & 2 w/Design Certificate		·····
DES1310	PM Consent for Construction	28	1 16-Sep-19 A	03-May-22	03-Sep-21		PM Consent for Construction	3		1
DES1330	PM review & comment	28	11 07-Aug-19 A		31-Aug-19		PM review & comment	2		1
DES1340 DES1350	Re-submit Superstructure Design of Noise Mitigation Measures in Zon PM Consent for Construction	21	11 31-Jan-22 A 28 22-May-22	22-May-22 18-Jun-22		15-Dec-21 12-Jan-22	Re-submit Su	perstructure Design of Noise Mitigation Measures in Zone 3 PM Consent for Co		
DES1370	PM review & comment	28	11 07-Aug-19 A		31-Aug-19		PM review & comment	r w consent of Co		an far e
DES1380	Re-submit Superstructure Design of Noise Mitigation Measures in Zon	20	10 31-Jan-22 A					perstructure Design of Noise Mitigation Measures in Zones 4	& 5 w/Design Certificate	
DES1390	PM Consent for Construction	29	28 22-May-22	19-Jun-22	14-Dec-21	11-Jan-22	Stationer and	PM Consent for Con	struction	1
DES1490	PM review & comment	28	1 25-Jan-19 A	30-Anr-22	04-Aug-19	01-Sep-19	Phi routen & commont			3
DES1500	Re-submit Foundation Design of Pedestrian Lift 1 & 2, Lift 2 Staircase,	35	1 13-Apr-20 A		02-Jun-20		PM review & comment Be-submit Foundation Design of Pedestrian Lift 1 & 2	t, Lift 2 Staircase, Cycle Track Ramp & Sign Gantry w/Design	Certific	·····
DES1510	PM Consent for Construction	28		30-May-22				PM Consent for Construction		
DES1530	PM review & commont	28	1 02-Jan-19 A		31-Jan-19		PM review & comment			31
DES1540	Re-submit Design of Watermain & Irrigation System w/Design Certifica	32	1 02-Jan-19 A 35 30-Apr-22		02-Apr-19 12-Nov-21	03-May-19 16-Dec-21	Re-submit Design of Watermain & Irrigation System w/D			
DES1560 DES1570	Prepare & submit Design of E&M System (E&M & Road Lighting) w/De PM review & comment	28	28 04-Jun-22	03-Jun-22 01-Jul-22		13-Jan-22		Prepare & submit Design of E&M System (E&M & I	load Lighting) w/Design Certilicate PM review & comment	
DES1580	Re-submit Design of E&M System (E&M & Road Lighting) w/Design Cr	32	32 03-Jul-22	03-Aug-22		15-Feb-22			Finitevew & Comment	1
DES1590	PM Consent for Construction	28	28 04-Aug-22	31-Aug-22	16-Feb-22	15-Mar-22		(d)		: 6
VORK B	ETWEEN SHING MUN TUNNELS ROAD A	AND FO	OT BRIDG	E NF71.	A (ZONE	1)		8		
TELBANAL	IS WORKS									
Z1SU1032	Zone 1 Stage 1 R1 structure R1-01 to 05	268	0 28-Jul-20 A	30. Apr. 22	31-Jul-20	26. Jun. 21	Zono 1 Store 1 P1 structure P1 01 to 05			: :::::::::::::::::::::::::::::::::::::
Z1SU1034	Zone 1 Stage 1 R2 structure	435	39 20-Feb-20 A		20-Mar-20		Zone 1 Stage 1 R1 structure R1-01 to 05	Zone 1 Stage 1 R2 struct	ure .	10
Z1SU1040	Zone 1 Stage 2 RES1 SB foundation/stern wall	216	164 19-Jan-22 A		07-Feb-22	26-Oct-22				
OBE RANK	ER AND SEME ENCLOSURE									
SOUTHBOU					_	_		and the second s		1
Z1_1540	RSE1_mini piles for RSE1-51P to 56P (40nr ver)	80	28 19-Jan-22 A	02-Jun-22	07-Feb-22	16-May-22		RSE1_mini piles for RSE1-51P to 56P (40nr ver)		4
NORTHBOU	POOTING					_				
Z1_1002	R1_cap/footing/stern wall construction R1-01 to R1-04 (4nr)	84	11 27-Nov-20 A	13-May-22	21-Dec-20	07-Apr-21	R1_cap/footing/stem wall cons	ruction R1-01 to R1-04 (4nr)		
Z1_1011	R1_ELS for footing/cap construction R1-05 to R1-17 (153m_1 side)	43	38 22-Jan-22 A	28-Jun-22	10-Feb-22	01-Apr-22			L_ELS for footing/cap construction R1-05 to R1-17 (153	Im_1 side)
Z1_1012	R1_footing/stem wall construction R1-05 to R1-17 (9nr)	90	80 01-Apr-22 A	17-Aug-22	08-Mar-22	28-Jun-22				
SOUTHBOUN Z1_1092	ID R2_footing/cap/stem wall construction R2-01 to R2-05P (5nr)	105	21 23-Oct-20 A	25-May-22	23-Apr-21	28-Aug-21	P0 for	ind (cap/etem wall construction R2-01 to R2-050 (5)		24
Z1_1092 Z1_1100	R2_backfill & remove ELS	12	10 15-Dec-20 A	,		23-Sep-21	H2_100	ting/cap/stem wall construction R2-01 to R2-05P (5nr) R2_backfill & remove ELS		
Z1_1160	RSE1_ELS for pile cap construction RSE1-51P to 56P (83m_2 side)	42		09-Sep-22	04-Jul-22					196
SOUTHBOUN	ITTEL: FRANK	<u> </u>						11 (C)		0 7 0
Z1_1110	R2_erect steel posts PB1 to PB19 (19nr)	4	4 07-Jun-22	13-Jun-22	23-Mar-22	29-Mar-22		R2_erect steel posts PB1 to PE	(19nr)	(11) (11)
where the second	IN Reveal.								17	100 A. 1990
SOUTHBOUR	P R2 install noise barrier panel PB1 to PB19 (514 sg.m)	3	3 13-Jun-22	16- Jun-22	29-Mar-22	01-Apr-22				1
		,	0 10 301-22	10 0011-22	CO 11/01-22	51 141-22		R2_install noise barrier p	หมาย เขายาง (อา4 sq.m)	4
EOTECHNIC	AL WORKS							1		181
NORTHBOU		<i>C</i> 0	E0 10 Mar 00	16 1.2 00	10 Ech of	12 45- 05			Contraction of the second s	1.1.1
Z1_1320	Zone 1_fill replacement by no-fines concrete 7SW-D/FF156 (open exc	52	52 13-May-22	15-JUI-22	10-Feb-22	13-Apr-22			Zone 1_fill replacement I	oy no-fines c
Z1_1310	Zone 1_fill replacement by no-fines concrete 7SW-D/F454 (pit by pit) N	16	16 18-May-22	07-Jun-22	04-Mar-22	23-Mar-22		Zone 1_fill replacement by no-fines concret	e 7SW-D/F454 (pit by pit) NB_R2	
ORK B	TWEEN FOOT BRIDGE NF71A AND CIT	YLINE	PLAZA (ZC	ONE 2)						
0.00		and the set of the							Revision Checked A	1

Activity Reme	Duration Di	naming Serie Start	SWITP PINTER	APTE Start	APTZ Pinbih	Terrando and a second and as second and a second and as
Characteristic Manufact		1	-	1	1	
MARY PROGRAMME						
SU1010 Construction Zone 2_Stage 2 RSE2 SB foundation/stem wall	204	55 22-Dec-21	A 06-Jul-22	20-Dec-21	30-Aug-22	Construction Zone 2, Stage 2 RSE2 SB found
SU1020 Construction Zone 2_Stage 3 RSE2 Arch beam & panel	83	83 11-Jul-22	18-Oct-22	31-Aug-22	12-Dec-22	
E RANNER AND SEMI-ENCLOSURE				-		
CAP MID FOOTING						
UTHBOUND 2008 RSE2_ELS for footing/cap construction RSE2-51 to RSE2-65P (174m,	87	68 19-Jan-22.	A 00 kd 00	07 Eab 00	24-May-22	
P_1080 RSE2_ELS for footing/cap construction RSE2-51 to RSE2-65P (174m] P_1092 RSE2_pile cap/stem wall construction RSE2-51P to RSE2-65 (14nr)	90	71 11-Feb-22			27-Jul-22	n SE2_ELS for a second s
	29	29 16-May-22			12-Aug-22	
	20	Lo To may LL	TO DUIT EE	TI QUI EL	TE Hug LE	
UTHBOUND						
1130 RSE2_erect steel posts PD23a to PD67 (46nr)	12	12 20-Jun-22			30-Aug-22	
1140 RSE2_erect steel arch beam PC/D23 to PC/D67 (45nr)	23	23 11-Jul-22	30+Aug-22	31-Aug-22	25-Oct-22	
DWORKS AND REMAINING WORKS						
NTRAL BARRIER						
1195 Lane shift at Zone 1 & 2 S/B	0	0	30-Apr-22	1	01-Dec-21	Lane shift at Zone 1 & 2 S/B
	and the second second			-		
RK BETWEEN CITYLINE PLAZA AND FOOTB	HIDGE	NF40 (20	NE 3)			
LINIHARIES WORKS						and a set of the set o
SU5000 Zone 3a (TPR area) Stage 1 RW6, RW7 & SR4	354	137 20-Nov-19	A 13-Del-22	02-Sam 10	10-Nov-20	
SU5040 Zone 3b (SB near SR6) Stage 1 Construct Lift Tower 2 & staircase	256	130, 31-Mar-20		29-Jun-20		
SU5050 Zone 3b (near SR6) Stage 1 SE8 and SR6 foundation and N262 bridge		337 02-Jun-20			25-Mar-22	
SU5060 Zone 3b (near SR6) Stage 2 N263 bridge deck construction	487	385 31-Mar-21			30-Jan-23	
SU5070 Zone 3b (near SR6) Stage 3 Construct SR5	682	428 28-Oct-20		01-Dec-20	21-Mar-23	
SU5100 Zone 3c (near SR3) Stage 1 construct RW1, SR3 & subway NS30	162	51 02-Dec-20			22-Jun-21	Zone 3c (near SR3) Stage 1 construct RW1, SR3 & subv
SU5110 Zone 3c (near SR3) Stage 1 SR2 foundation & RW4 410 to 414	106	396 07-Sep-20	A 28-Aug-23	30-Jan-21	15-Jun-21	
PAULOCRY WORKS						
DIFICATION EXISTING ROAD/TEMPORARY ROAD		10.00.1115	40.1100	00.11	10.14	
9_5765 Zone 3 Realign SR3 (After complete RW1, NS30 & SR3)	12	12 02-Jul-22	15-Jul-22		16-Mar-22	Zone 3 Realign SR3 (After o
3_5770 Zone 3 TPR Southbound temporary road for Zone 3a Stage 1 TTA (atta	30	30 16-Jul-22	19-Aug-22	10-Mar-22	25-Apr-22	
FOUNDATION WORKS						
RTHBOUND					_	
9_0910 N4_socket H-piles for N4-10 to N4-11 (12 nr ver)	36	36 10-Jun-22	23-Jul-22	19-Feb-22	02-Apr-22	N4_socket H
UTHBOUND SLIP ROAD						
3_1765 SE8-socket H piles for SR6 1-B & 2-B (19nr ver)	54	14 29-Oct-21	A 28-May-22	21-Dec-21	01-Mar-22	SE8-socket H piles for SR6 1-B & 2-B (19nr ver)
CAP NID FODTING						
ATTHBOUND B_1000 N4_ELS for footing construction N4-01 to N4-11 (130m_2 side)	72	72 23-Jul-22	19-Oct-22	02-Apr-22	04. Jul. 22	
	1	12 20 00 22	10 001 22	or ren er	OT DUI LL	
5650 SE2_ELS for cap construction 52E1-52P (10m_2 side)	6	0 04-Jan-22	A 07-Apr-22 A	13-Dec-21	18-Dec-21	SE2 ELS for cap construction S2E1-52P (10m 2 side)
5660 SE2_ple cap construction S2E1-62P (1nr)	21	18 08-Apr-22	A 21-Jun-22	20-Dec-21	15-Jan-22	SE2_pile cap construction S2E1-52P (1nr)
5670 SE2_backill & remove ELS	2	2 21-Jun-22	23-Jun-22	17-Jan-22	18-Jan-22	SE2_back@iaremove ELS
UTHBOUND SLIP ROAD					_	and the second
3_1770 SE8-1_ELS for footing/cap construction SR6 1-B to SR6 2-B (24m_2 s		14 30-May-22			05-Feb-22	SE8-1_ELS for footing/cap construction SR6 1-B to SR6 2-B (24m_2 side)
SE8-1_cap/stern wall construction SR6 1-B to SR6 2-B (2nr) SE8 2 ELS for feature construction SR6 3 B to SR6 2 B (20m 2 cide)	36	36 22-Jun-22			25-Mar-22 25-Feb-22	
B_1810 SEB-2_ELS for faating construction SR6 3-B to SR6 5-B (30m_2 side) B_1820 SEB-2_footing/stem wall construction SR6 3-B to SR6 5-B (3nr)	17	17 16-Jun-22 54 07-Jul-22	06-Jul-22 07-Sep-22		25-Feb-22 05-May-22	SE8-2_ELS for footing construction SR6 3-8 I
5_1820 SE8-2_looting/stem was construction SH6 3-B to SH6 5-B (318)	04	J4 07-JUI-22	07-360-22	20-1-00-22	JJ-Way-22	
ZWORKS						
RTHBOUND						
_2740 Drainage construction MN26 to MN29 145m	45	45 13-Jun-22	05-Aug-22	01-Mar-22	26-Apr-22	
_2750 Drainage construction MN45 to MN47 & MN66 to MN67 126m	40	40 23-Jul-22	08-Sep-22	23-Apr-22	11-Jun-22	
UTHBOUND SLIP ROAD		F (A F)		10.5		
_3160 Drainage construction MP01 to MP02 100m	51	51 30-Apr-22	30-Jun-22	16-Dec-21	21-Feb-22	Drainage construction MP01 to MP02 100m
GE AND STRUCTURE WORKS						
LITIES DIVERSION						
UTHEOUND						na n
3_3080 UU_CLP-abandoned 11kv cable for SR6 CH1850-1950 100m	19	19 14-Jun-22	06-Jul-22	31-Jan-22	25-Feb-22	UL_CLP-abandoned 11kv cable for SR6 CH1
3_3090 UU_HGC-slew cable for SR6 CH1800-1870 70m	8	8 27-Jun-22			25-Feb-22	UL_HGC-slave cable for SR6 CH1800-1870
3_3100 UU_HKBN-slew cable for N262 CH1800-1810 10m	1	1 30-Apr-22	30-Apr-22	12-Nov-21	12-Nov-21	UU_HKBN-slew cable for N262 CH1800-1810 10m
3_5680 UU_Construct combine UU trough between cycle track and RW1 Stag			A 10-May-22		29-Oct-20	UU_Construct combine UU trough between cycle track and RW1 Stage 1
3_5685 UU_Construct combine UU trough between RW1 to SR3 Stage 2	60	12 08-Jun-20	A 14-May-22	02-Jun-21	13-Aug-21	UL_Construct combine UU trough between RW1 to SR3 Stage 2
DRING FOR HORTH HOLLOW ADUTWENT (N264)		10.15.1	00.1100	40.5	10.12	
4210 C01_cloumn construction	18	18 10-Jun-22			12-Mar-22	CO1_clourn construction
4230 N264_construct in-situ section for widening N264	35	35 02-Jul-22		12-Mar-22	27-Apr-22 12-Mar-22	
4240 N264_temporary protection MTRC cable 4250 N264_demolish existing parapet wall	18	18 10-Jun-22 24 02-Jul-22			12-Mar-22 11-Apr-22	N254_temporary protection MTRC cable
4250 N264_demolish existing parapet wall	24	24 02-301-22	30-301-22	12-Mar-22	11+Apr-22	
CONSTRUCTION ABUTMENT WALL AT NHA		_				
8_4195 NAW-1_construct new abutment wall & remaining part between NAW1	75	34 07-Oct-21	A 10-Jun-22	12-Nov-21	14-Feb-22	NAW-1_construct new abutment wall'& romaining part between NAW1 & 2
				-	_	
Bemaining Level of Effort Remaining Work	<	♦ Milestone		F	NOAD WI	DENING & RETROFITTING NOISE BARRIERS ON TAI PO ROAD (SHA TIN SECTION)
		 Baseline i 		· · ·		3 Months Rolling Programme (30/04/22)
Actual Level of Effort Actual Work Critical Remaining Wo Primary Baseline						Page 2 of 5

	ALTONY MENT	Orginal R	emeining / search Start	1 June Carloo	I APTIC STAT	1 77 12 110 100	Net State St
		Original R Duration	emeining 344 RP Statt Duration				- Ági - Hay - Jahn - Aug Mar - Gran - Aug Mar - Gran - Aug
MODIFICATION	EXISTING SOUTH HOLLOW ABUTMENT WALL	1. 1.					
Z3_3950	SHA_pling works for pier SHA6 nos. Socket H-pile	24	24 30-Apr-22*	30-May-22	17-Jan-22	17-Feb-22	SHA_piling works for pier SHA6 nos. Socket H-pile
Z3_3960	SHA_ELS & ple cap construction	35	35 30-May-22	12-Jui-22	17-Feb-22	30-Mar-22	SHA_ELS & pile cap construction
Z3_3970	SHA_abutment wall construction	30	30 12-Jul-22	16-Aug-22	30-Mar-22	10-May-22	
Z3_4039	SHW_TTA divert existing stakcase user to temporary stakcase	0	0 30-Apr-22		31-Dec-21		p SHW_TTA divert existing staircase user to temporary staircase
Z3_4040	SHW_demolish of existing staircase & curved side wall	18	18 30-Apr-22	21-May-22	31-Dec-21	21-Jan-22	SHW. demolish of existing stalicase & curved side wall
Z3_4060	SHW_looting construction	18	18 23-May-22	13-Jun-22	22-Jan-22	15-Feb-22	
23 4070	SHW_abutment wall & stab construction	24	24 14-Jun-22	12-Jul-22	16-Feb-22	15-Mar-22	
23 4072	SHW_erect remaining temporary deck for STRCR stage 2 TTA	12	12 13-Jul-22	26-Jul-22		29-Mar-22	SHW_abutment wall & stab construction
DECK CONSTR		16	TE 13-JUI-EE	20-30-22	10-Mainte	52-MM-52	SHW_ejectremat
Z3 3885	N263_erect temporary working platform for deck construction (widen /	40	40 30-Apr-22	17-Jun-22	10-Dec-21	28-Jan-22	
Z3_3886	N263_erect temporary working platform for deck construction (betwee	35	35 10-Jun-22	22-Jul-22		08-Apr-22	Resource temporary working platform for deck construction (widen Area Stage 2-between TF
		60				13-Apr-22	N263_erect temporary wor
Z3_3980	Construct the widen deck area PB-128a/b to 132a/b (Stage 1)	00	20 22-Jan-22/	12-301-22	23*341*22	13-7401-22	Construct the widen deck area PB-j28a/o to 1
70.0500			0.01 Mar 00.4	4 04-Apr-22 A	10 14-2 00	04 4== 50	
Z3_3530	C02_column construction	21					
Z3_3560	C03_column construction	21	8 25-Jan-22			10-Mar-22	
Z3_5470	N262_bridge deck construction between C03 and C02	30	30 09-Jun-22	15-Jul-22		14-May-22	N262_bridge deck construction between
Z3_5475	N262_bridge deck construction between C04 and C03	30	30 15-Jul-22	19-Aug-22	14-May-22	20-Jun-22	
HIR SLIP HON	2						
Z3_5360	SR2-1_column construction	21	12 27-Dec-21/	A 03-Jun-23	15-Feb-23	11-Mar-23	
LIFT TOWER 1							
Z3_3610	L1-PC1_ELS & footing construction	60	60 30-Apr-22*	12-Jul-22	03-Jan-22	17-Mar-22	L1-PC1_ELS & tooting construction
Z3_3620	Lift Tower 1_erect steel structure	35	35 13-Jul-22	22-Aug-22	17-Mar-22	03-May-22	
UPT TOWER 2.	II/ARGASE						
Z3_3700	Lift Tower 2_external finishing	45	45 30-May-22	23-Jui-22	18-Jan-22	14-Mar-22	
Z3_3710	Lift Tower 2_lift installation	75	75 30-May-22	27-Aug-22	18-Jan-22	22-Apr-22	
Z3_3720	Lift Tower 2_remaining E&M works	30	30 23-Jul-22	27-Aug-22		22-Apr-22	
Z3_3730	Lift Tower 2_finishing works	30	30 23-Jul-22	27-Aug-22		22-Apr-22	
Z3_3802	Lift Tower 2_Pier 2 column construction	21	21 23-Jun-22	19-Jui-22		15-Feb-22	
Z3_3804	Lift Tower 2_Pier 1 column construction	21	21 23-Jun-22	19-Jui-22		15-Feb-22	
	Staircase_staircase construction between Pier 3 and Pier 2						Lift Tower 2_Pier 1 column const
23_3820		30	50 19-Jul-22	23-Aug-22		22-Mar-22	
Z3_3830	Staircase_bridge deck construction between Pier 2 and Pier 1	30	30 19-Jul-22	23-Aug-22	16-Feb-22	22-Mar-22	
NEW CLIP HOLE							
Z3_5500	SR5-3_ELS & pile cap construction	45	36 04-Apr-22 A		19-Jan-22		
Z3_5540	SR5-2_ELS & pile cap construction	45	45 14-Jun-22	05-Aug-22	16-Mar-22	13-May-22	
PRE TABWEND WAS	L & Sciewar						
RETAINING WA							
Z3_4590	RW1_remove ELS & backfill for Bay 101 to Bay 104	10	10 20-Jun-22	30-Jun-22	09-Feb-22		RW1_remove ELS & backfill for Bay 101 to Bay 104
Z3_4640	RW1_remove ELS & backfill for Bay 105 to Bay 107	5	5 25-Jun-22	30-Jun-22	21-Feb-22	26-Feb-22	RW1_remove ELS & backfill for Bay 105 to Bay 107
RETAINING WA							
Z3_1218_1050	RW6_base slab construction for Bay 613 & Bay 614	20	20 10-Jun-22	05-Jul-22	26-Feb-22	21-Mar-22	RW6_base slab construction for Bay 613 & Bay 614
Z3_1218_1060	RW6_retaining wall construction for Bay 613 to 614	20	20 05-Jul-22	28-Jul-22	22-Mar-22	14-Apr-22	
RETAINING WA	LL NO.7						
Z3_1218_2000	RW7_ELS works for Bay 706 to Bay 711 (54m_2 side)	30	30 13-May-22	18-Jun-22	09-Feb-22	16-Mar-22	RW7_ELS works for Bay 711 (54m_2 side)
Z3_1218_2010	RW7_base slab construction for Bay 706 to Bay 711	42	42 31-May-22	21-Jul-22	26-Feb-22	21-Apr-22	FW7_base slab construction
	RW7_retaining wall construction for Bay 706 to Bay 711	60	60 29-Jun-22	08-Sep-22	26-Mar-22	11-Jun-22	
	RW7_base slab construction for Bay 701 & Bay 704	60	12 23-Nov-21			10-Aug-21	
	RW7_retaining wall construction for Bay 701 to Bay 704	60	42 27-Dec-21		18-Jan-22		
	NG RETAINING WALL SR3					or mar ee	RW7_retaining wall construction for Bay 701 to Bay 704
Z3 4920	SR3_ELS works for Bay SR301 to Bay SR306 (67m_1 side)	19	0 31-Aug-21/	A 02-Apr-22 A	31-Aug-21	22-Sep-21	S works for Bay SR301 to Bay SR306 (67m 1/side)
Z3_4940	SR3_base slab construction for Bay SR301 to Bay SR306	42		A 11-Apr-22 A		11-Jan-22	
Z3_4950	SR3_retaining wall construction for Bay SR301 to SR306	84		A 22-Apr-22 A		31-Mar-22	SR3 base slab construction for By SR301 to Bay SR306
Z3_4950 Z3_4960		84				31-Mar-22 02-Mar-22	
	SR3_remove ELS & backfill for Bay SR301 to SR304	-	9 07-May-22				SFI3_remove ELS & back ill for Bay SFI301 to SFI304
Z3_5060	SR3_remove ELS & backfill for Bay SR307 to SR310	5	5 30-Apr-22	06-May-22	09-Dec-21	15-Dec-21	SR3_remove ELS & backfill for Bay SR307 to SR310
	NG RETAINING WALL SRA			10.14			
Z3_5100	SR4_remove ELS & backfill for Bay SR401 to SR405	10	10 30-Apr-22	13-May-22		09-Feb-22	
Z3_5130	SR4_retaining wall construction for Bay SR406 to SR409	56	22 01-Feb-21/			09-Aug-21	SR4_retaining wall construction for Bay SR406 to SR409
Z3_5140	SR4_remove ELS & backfill for Bay SR406 to SR409	10	10 28-May-22	10-Jun-22	08-Feb-22	19-Feb-22	SR4_remove ELS & backfill for Bay SR406 to SR409
	NG RETAINING WALL SR6						
Z3_5150	SR6_ELS works for Bay SR601 to Bay SR609 (87m_1 side)	24	24 07-Jul-22	03-Aug-22	25-Feb-22	25-Mar-22	SR S
Z3_5160	SR6_demotish existing wall toe between Bay SR601 and SR609	28	28 21-Jul-22	22-Aug-22	11-Mar-22	14-Apr-22	
MODIFY EXIST	NG SUBWAY NS30						
Z3_4542	Demolish existing subway & construct NS30	160	8 02-Dec-20	A 10-May-22	01-Feb-21	19-Aug-21	Enclish existing subway & construct 19530
	TWEEN FOOTBRIDGE NF40 AND NF66	_					
		LON	- 4)				
PRULIMENARI	WORKS						
SUMMARY PROP	ILAMME						
	Zone 4 Stage 1 NB & SB foundation/stem wall	434	220 06-Mar-20/	4 21-Jan-23	31-Mar-20	16-Sep-21	
Z4SU1005	Zone 4 NF66 Construction	220	111 20-Jul-20 A	09-Sep-22	31-Aug-20	31-May-21	
Z4SU1005 Z4SU1100		387	30 12-Oct-19 A				Zone 4 NF40 Construction
Z4SU1100	Zone 4 NF40 Construction						
Z4SU1100							
Z4SU1100 Z4SU1110	Zone 4 NF40 Construction		-				
Z4SU1100 Z4SU1110 HORTHBOUND	Zone 4 NF40 Construction	25	25 06-Jul-22	03-Aua-22	10-Mar-22	09-Apr-22	
Z4SU1100 Z4SU1110 HORTHBOUND Z4_1280	Zone 4 NF40 Construction	25	25 06-Jul-22	03-Aug-22	10-Mar-22	09-Apr-22	
Z4SU1100 Z4SU1110 UTUTHES ONE HORTHBOUND	Zone 4 NF40 Construction	25	25 06-Jul-22	03-Aug-22	10-Mar-22	09-Apr-22	
Z4SU1100 Z4SU1110 NORTHBOUND Z4_1280 SOUTHBOUND	Zone 4 NF40 Construction			_			
Z4SU1100 Z4SU1110 HORTHBOUND Z4_1280 SOUTHBOUND	Zone 4 NF40 Construction	25	25 06-Jul-22 ♦ Milestone	_			IDENING & RETROFITTING NOISE BARRIERS ON TAI PO ROAD (SHA TIN SECTION)
Z4SU1100 Z4SU1110 NORTHBOUND Z4_1280 SOUTHBOUND	Zone 4 NF40 Construction UU_CATV-slew cable for N4 CH2190-2400 210m ining Level of Effort Remaining Work	•	♦ Milestone				IDENING & RETROFITTING NOISE BARRIERS ON TAI PO ROAD (SHA TIN SECTION)
Z4SU1100 Z4SU1110 WORTHBOUNC Z4_1280 SOUTHBOUND	Zone 4 NF40 Construction UU_CATV-slew cable for N4 CH2190-2400 210m ining Level of Effort Remaining Work Level of Effort Critical Remaining Work	•					IDENING & RETROFITTING NOISE BARRIERS ON TAI PO ROAD (SHA TIN SECTION)
Z4SU1100 Z4SU1110 HORTHBOUND Z4_1280 SOUTHBOUND	Zone 4 NF40 Construction UU_CATV-siew cable for N4 CH2190-2400 210m ining Level of Effort Remaining Work Level of Effort Critical Remaining Work	•	♦ Milestone				IDENING & RETROFITTING NOISE BARRIERS ON TAI PO ROAD (SHA TIN SECTION)

		Duration	Duration				470 Jun	1
Z4_1380	UU_Salt watermain for SE6 CH2275-2345 56m 700mm	20	20 19-May-22	13-Jun-22	08-Feb-22	03-Mar-22	UU_Salt watermain for SE6 CH2275-2345 56m 700mm	1
ISE BARRIER	AND GEMEENCLOSURE							18
LE POUNDATION	N WORKS							10
ORTHBOUND		_						19.12
	MTRC consent to resume Zone 4 piling works	0	0	30-Apr-22*		03-Jan-22	MTRC consent to resume Zone 4 piling works	5
4_1520	N4_socket H-piles for N4-12P to N4-27P (110 nr ver)	111	111 30-Apr-22	09-Sep-22	03-Jan-22	21-May-22		÷
ECIPAND FO	OTINS			_				1
A 1122	SE6_ELS for footing/cap construction S6E1-51P to S6E1-57P (86m_2	19	8 12-Mar-21	11 May 22	00 km 21	00 400 01		<u>.</u>
		48					SE6_ELS for footing/cap construction S6E1-51P to S6E1-57P (86m_2 side)	1
-	SE6_footing/cap/stem wall construction S6E1-51P to S6E1-57P (6nr)		6 13-May-21			31-Aug-21	SE6_footing/cap/stem walk construction S6E1-51P to S6E1-57P (6nr)	2
	SE6_footing/cap/stem wall construction S6E1-58P to S6E1-69P (12nr)	72	7 18-Jun-21 A			05-Feb-22	SE6_footing/cap/stem wall construction S6E1-58P to S6E1-69P (12pr)	10
.4_1160 :	SE6_backfill & remove ELS	39	35 14-Jan-22 A	20-Jun-22	04-Feb-22	22-Mar-22	SE6_backfill & remove ELS	1
UTHBOUND								Sec.
	SE6_erect steel posts PV1 to PV59 (59nr)	15	15 20-Jun-22	08-10-22	22.Mar.22	09-407-22		31
the state of the s	O REMAINING WORKS	10	TO LO DUIT LE	00.001.24	EC WED EE	007401-22	SE6_erect steel posts PV1 to PV59 (59m)	(4)
ADWORKS								122
UTHBOUND				_	_	-		-
	Drainage construction MS83 to MS87 279m	88	88 30-Apr-22	13-Aug-22	02-Dec-21	22-Mar-22		*****
DOE MO STR						and they be		-
COLUMN STREAM WAS	CHIKE FOR NEAD							1
40_1087	Constrduct remaining column	35	18 01-Mar-22 /	21-May-22	11-Feb-22	23-Mar-22	Construction and the section	÷.
	Install new bearing and load transfer to new column	12	12 21-May-22			07-Apr-22	Construct remaining column	1
OFFICIATION W	ONKS FOR HEAL						Install new bearing and load transfer to new column	
66_1019	MTRC consent to erect NF66 steel tower	0	0	30-Apr-22*		03-Jan-22	S MTRC consent to erect NF66 steel tower	Ŧ
	Fabrication of temporary statel tower	21	0 14-Feb-22 A		06-Dec-21		pinning on sent to see the observe and the sector of the s	2
	Installation of temporary steel tower	14	14 30-Apr-22	17-May-22		19-Jan-22		÷.
	Installation temporary jacking system	5	5 06-Jun-22	11-Jun-22		13-Apr-22	Installation of temporary steel tower	÷.
	Load transfer existing bridge to temporary steel tower	3	3 11-Jun-22	15-Jun-22		20-Apr-22	Installation temporary jacking system	
		21	21 15-Jun-22	11-Jul-22		16-May-22	Load transfer existing bridge to temporary steel tower	1.1
	Remove existing cloumin	6	6 11-Jul-22				Remove existing cloumn	
	Remove existing bearing			18-Jul-22		23-May-22	Remove existing bearing	ng
Contraction of the local division of the loc	Construct remaining cloumn & columnhead	30	30 18-Jul-22		24-May-22	28-Jun-22		-
ORK BET	WEEN FOOTBRIDGE NF66 AND FO T	AN RO	AD (ZONE	5)				3
LIMINARIES V	WORKS							··
MARY PROGA								4
SU1005	Zone 5 Stage 1 NB & SB foundation/stern wall	467	183 10-Feb-20 A	06-Dec-22	31-Mar-20	28-Oct-21		3
	Zone 5 Stage 2 CM foundation/stem wall	265	and the second s	15-Jun-23				
ILTHIS OWERS	ION							
ORTHBOUND	the second s							· • • • • • • • •
5_1630 0	UU_HGC-slew cable for N4 CH2575-2650 75m	9	5 01-Feb-21 A	A 22-Feb-25	30-Jun-21	10-Jul-21		1
UTHBOUND								3
5_1860 0	UU_Salt watermain for SE3 CH2360-2530 179m 700mm	60	60 13-Jun-22	23-Aug-22	03-Mar-22	18-May-22		<u>i</u>
RE SARRIER /	AND SEAS ENCLOSURE							1
EFOUNDATION	NWORKS							10.0
RTHBOUND								
5_1010 1	N4_mini plies for N4-42P (8nr ver)	16	16 19-May-22	08-Jun-22	12-Mar+22	31-Mar-22	N4_mini piles for N4-42P (8nr ver)	8
INTRAL BARRI								
	SE3-2_site investigation for S3E2-11P (1nr)	5	5 04-Jul-22	08-Jul-22		25-Mar-22	SE3-2_site investigation for S3E2-11P (1nr	r):
	SE3-2_mini piles for S3E2-11P (6nr ver)	12	12 23-Jul-22	05-Aug-22	09+Apr-22	27-Apr-22		
UTHBOUND								-
5_1180 \$	SE3-1_mini piles for S3E1-51P to S3E1-74P (126nr ver)	126	15 24-Jul-21 A	19-May-22	31-Aug-21	31-Jan-22	SE3-1_mini piles for S3E1-51P to S3E1-74P (126nr ver)	8 -
CAP AND FOI	CETTING							3
RTHBOUND							manual fraction contractions and contractional of the first states states of the first states of the first	1
	N4_ELS for footing/cap construction N4-29P to N4-53 (322m_2 side)	89	75 01-Feb-21 A		11-May-21			44_ELS
	N4_cap/looting/stem wall construction N4-29 to N4-53 (25nr)	162	146 27-Mar-21 A			04-Dec-21		
	N4_backfill & remove ELS	54	53 14-Apr-21 A	06-Dec-22	24-May-22	27-Jul-22		8
CINUOBHTU			and the second se					9
	SE3-1_ELS for footing/cap construction S3E1-51P to S3E1-74P (313m	58	47 03-Jan-22 A			21-Apr-22	SE31 ELS for feeding/cap or	onstruct
	SE3-1_backfill & remove ELS	52	52 26-Jul-22	26-Sep-22	16-Jul-22	16-Sep-22		
	SE3-2_ELS for footing construction S3E2-51 to S3E2-61P (131m_2 sk	73	16 20-Mar-21 A				SE3-2_ELS for footing construction S3E2-51 to S3E2-61P (131m_2 side)	-
	SE3-2_looting/cap/stem wall construction S3E2-51 to 61P (9nr)	105	29 13-May-21 A		31-May-21		SE3-2_footing/cap/stern wall construction S3E2-51 to 61P (9nr)	1
	SE3-2_backIII & remove ELS	22	22 07-Jun-22	02-Jul-22	22-Feb-22	19-Mar-22	SE3-2_backfill & remove ELS	1
	LIP ROAD					-		
	N3_ELS for loating construction N3-01 to N3-02 (30m_2 side)	17	9 01-Oct-20 A	11-May-22	26-Feb-21	17-Mar-21	N3_ELS for footing construction N3-03 to N3-02 (30m_2 side)	÷
	N3_looting construction N3-01 to N3-02 (2nr)	42	21 24-Oct-20 A	06-Jun-22	08-Apr-21	31-May-21	N_footing construction N3-01 to N3-02 (2m)	3
	N3_backfill & remove ELS	5	3 23-Jan-21 A	08-Jun-22	07-Apr-21	14-Apr-21		1
_1310 F	R4_ELS for footing/cap construction R4-01 to R4-12P (158m_1 side)	44	5 08-Sep-20 A		18-Mar-21		R4_ELS for footing/cap construction R4-01 to R4-12P (158m_1 side)	1
	R4_cap/looting construction R4-01 to R4-12P (9nr)	162	45 08-Oct-20 A		21-May-21	02-Dec-21		1
	R4_backfil & remove ELS	14	11 23-Jan-21 A			02-Jun-22		, R
UCTURE STEE	IL FRAME							: 📼
UTHBOUND								3
	SE3-2_erect steel posts PY79 to PY112 (34nr)	9	9 04-Jul-22	14-Jul-22	21-Mar-22	31-Mar-22		In Dires
	D REMAINING WORKS						SE3-2_erect steel posts PY79	to PY1
ADWORKS								
								3
Bemain	ing Level of Effort	♦	Milestone		0		TTING NOISE BARRIERS ON TAI PO ROAD (SHA TIN SECTION) Date Revision Checked Appr	oved
	•					OND WIL	THING NOISE BARNIERS ON TAI PO ROAD (SHA TIN SECTION)	
		< 🖝	Baseline N	niesione	1		onths Rolling Programme (30/04/22)	_
 Actual L Actual V 	· · ·						ontria rionnig i rogramme (30/04/22)	

WRY ID	Activity reame	Duration	Instation Start	SHATP FINISO	AP12 SAMT	AP12 Finish	Aor I May	avaa I Jun	1 Jun I Aug
_				-	1	1	45 47		49 50
SOUTHBOUN	Drainage construction MS109 to MS112 & MS123 to MS124 246m	77	77 17-Jun-22	17-Sep-22	00 1 00	07.0 00		6 G	
Z5_1550								6	
Z5_1560	Drainage construction MS126 to MS128 144m	45	45 30-Apr-22	23-Jun-22	14-Jan-22	11-Mar-22	Chinese and the second s	Draina	age construction MS126 to MS128 144m
OECTECHNIC									
Z5 1740	VD SLIP ROAD Zone 5 fill replacement by no-fines concrete 7SE-A/F166 (open excav	29	21 12-Mar-21 A	00 0 00	07 4++ 00	14 14-00			
-		29	21 12-Mar-21 F	08-Sep-22	07-Apr-22	14-May-22		13	
PORTION	IE (ZONE 5)							400 M	
PRIMA	EL WORKS								1 I I I I I I I I I I I I I I I I I I I
GUMMLERY PRO									
TPR NORTHE	BOUND	_		_	_		and the second sec	the state of the state of which we define	te per de sur state destantations de par source
PESU1000	Construction Zone 5 Portion E_Northbound structure	336	56 11-May-20 A	08-Jul-22	31-Jul-20	16-Sep-21	ri		Construction Zone 5 Portion E_Northbound structure
NOISE GAHILI	EH AND SEAR FINDLOSURE	-							the second s
PILECAP AND	FOOTING								1
NORTHBOW	ND SLIP ROAD							A line of high states and the second	the state of the second state of the second state of the
Z5E_1020	N4, R5 & R6_ELS for cap/footing construction N4-54P to R6-06P (225	62	5 15-Apr-21 A	07-May-22	08-Sep-21	23-Nov-21	N4, R5 & R6_ELS	for cap/looting construction N4-54P to R6-06P (225m_1 side)	
Z5E_1030	R5_footing/cap/stem wall construction N4-54P to R6-06P (13nr)	126	19 04-Aug-21 /	25-May-22	17-Sep-21	22-Feb-22		R5_footing/cap/stern wall construction N4-54P to R6-06P (13nr	
Z5E_1040	R5_backfill & remove ELS	30	30 04-May-22	09-Jun-22	12-Mar-22	21-Apr-22		R5 backfill & remove ELS	
STRUCTURE	STEEL FRAME				1111111111111111				
NORTHBOU	ND SLIP ROAD						ana mananana serana an ang ang ang ang ang ang ang ang a	i the second stands all all the second second the second second	en landerske skrikte is die der state in die s
Z5E_1090	R5_erect steel posts PK301 to PK328 (28nr)	7	7 20-Jun-22	28-Jun-22	04-Apr-22	13-Apr-22			R5 erect steel posts PK301 to PK328 (28nr)
Z5E_1100	R6_erect steel posts PK401 to PK420 (20nr)	5	0 06-Jan-22 A	29-Jun-22	14-Apr-22	22-Apr-22			R6_erect steel posts PK401 to PK420 (20nr)
NOISE GARME	ER PANE.								
NORTHBOUN	ND SLIP ROAD	-		-		_		1	
Z5E_1110	R5_install noise barrier wall panel PK301 to PK328 (685 sq.m)	4	4 29-Jun-22	06-Jul-22	25-Apr-22	28-Apr-22		a metatori Ma Atarbait Mathematica Marina	R5_install noise barrier wall panel PK301 to PK328 (685 sq.m)
Z5E_1120	R6_install noise barrier wall panel PK401 to PK420 (271 sq.m)	2	2 06-Jul-22	08-Jul-22	29-Apr-22	03-May-22			R6_install noise barrier wall panel PK401 to PK420 (271 sq
NOADWORKS	S AND REMARKING WORKS								
ROACHNORIES	the second se							÷	10 k
NORTHBOUN	ND SLIP ROAD								
Z5E_1130	Zone 5 Portion E_road surfacing with flexible pavement Type 2 982m2	7	7 28-Jun-22	08-Jul-22	22-Apr-22	03-May-22			Zone 5 Portion E_road surfacing with flexible pavement Typ
OBOTECHINGS	AL WORKS								
NORTHBOU	ND SLIP ROAD								
Z5E_1150	Zone 5 Portion E_fill replacement by no-fines concrete 7SE-A/F163 (or	50	24 10-Sep-20 /	4 28-May-22	09-Dec-20	09-Feb-21		Zone 5 Portion E_fill replacement by no-fines concrete 7S	E-A/F163 (open excavation)
Z5E_1160	Zone 5 Portion E_fill replacement by no-fines concrete 7SE-A/FR136 (-	50	5 03-Jun-21 A	04-Jun-22	09-Jul-21	06-Sep-21		Zone 5 Portion E_fill replacement by no-fine	s concrete 7SE-A/FR136 (open excavation)
Z5E 1170	Zone 5 Portion E fill replacement by no-fines concrete 7SE-A/F133 (or	38	6 10-Feb-207	11-Jun-22	11-Sep-20	28-Oct-20			ent by:no-lines concrete 7SE-A/F133 (open excavation)

Remaining Level of Effort Remaining Work	Milestone	ROAD WIDENING & RETROFITTING NOISE BARRIERS ON TAI PO ROAD (SHA TIN SECTION)	Date	Revision	Checked	Approved
	Baseline Milestone	3 Months Rolling Programme (30/04/22)	10-May-22	3MRP DWP 2204	Tim	
	Daseine Milestone					
Actual Work Primary Baseline		Page 5 of 5				
Actual Work Primary Baseline		Page 5 of 5				

Fugro Development Centre, 5 Lok Yi Street, Tai Lam, Tuen Mun, N.T., Hong Kong.

Tel : +852 2450 8233 Fax : +852 2450 6138 E-mail : matlab@fugro.com Website : www.fugro.com

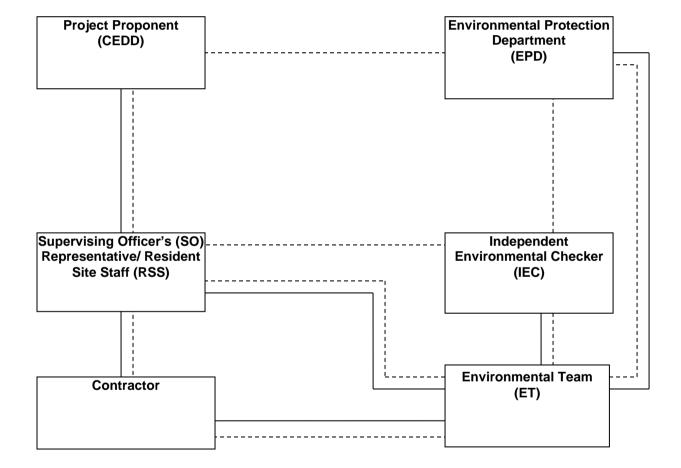


Appendix B

Project Organization Chart

Fugro Development Centre, 5 Lok Yi Street, Tai Lam, Tuen Mun, N.T., Hong Kong. Tel : +852 2450 8233 Fax : +852 2450 6138 E-mail : matlab@fugro.com Website : www.fugro.com





Legend:								
Line of Reporting								
Line of Communication								

Fugro Development Centre, 5 Lok Yi Street, Tai Lam, Tuen Mun, N.T., Hong Kong.

Tel : +852 2450 8233 Fax : +852 2450 6138 E-mail : matlab@fugro.com Website : www.fugro.com



Appendix C

Action and Limit Levels for Air Quality and Noise

Fugro Development Centre, 5 Lok Yi Street, Tai Lam, Tuen Mun, N.T., Hong Kong. Tel : +852 2450 8233 Fax : +852 2450 6138 E-mail : matlab@fugro.com Website : www.fugro.com



Action and Limit Levels for 24-hr TSP and 1-hr TSP

Parameter	Monitoring Station	Action Level (μg/m³)	Limit Level (µg/ m³)		
	AMS4A	200			
24-hr TSP	AMS7A	171	260		
(µg/m³)	AMS12	168	200		
	AMS17	171			
	AMS4A	348			
1-hr TSP	AMS7A	344	500		
(µg/m³)	AMS12	296	500		
	AMS17	338			

Action and Limit Levels for Construction Noise, Leq (30min), dB(A)

Time Period	Location	Action	Limit
0700-1900 hrs on normal weekdays	NMS1 NMS2 NMS2 NMS3 NMS4 NMS5A NMS6A NMS7 NMS7 NMS10A* NMS10A* NMS10A* NMS10A* NMS10A* NMS12* NMS11 NMS12* NMS13 NMS14 NMS15 NMS16 NMS15 NMS16 NMS15 NMS16 NMS17* NMS18 NMS19 NMS20 NMS23 NMS24 NMS25A NMS26 NMS27*	When one documented complaint is received	75 dB(A)

* For NMS 10A, 12, 17 and 27, the Limit Level is reduced to 70 dB(A) for schools and 65 dB(A) during school examination periods.

Fugro Development Centre, 5 Lok Yi Street, Tai Lam, Tuen Mun, N.T., Hong Kong. Tel : +852 2450 8233 Fax : +852 2450 6138 E-mail : matlab@fugro.com Website : www.fugro.com



Appendix D

Calibration Certificates of Monitoring Equipment



Report no.: 940891CA211924(3)

Page 1 of 1

CALIBRATION CERTIFICATE OF DUST METER

Client : Fugro Technical Services Limited Project : Calibration Services

Client Supplied Information

Details of Unit Under Test, UUT

Description	: Laser dust monitor
Manufacturer	: SIBATA
Model No.	: LD-3B
Serial No.	: 882189
Specification Limit	: NA
Next Calibration Date	: 11-Jul-2022

Laboratory Information

Description	: 1. Balance	2. TSP high volume air sampler
Equipment ID. / Seria	al no. : 1. C-065-9	2. 4350
Date of Calibration	: 12-Jul-2021	Ambient Temperature : 25 ± 10 °C
Calibration Location	: General Chemical L	aboratory of FTS and Ma Wan A1 Site Boundary
Method Used	: By direct compariso	n the weight of dust particle trapped in a filter paper using high
	volume sampler (TS	P method) for a certain period, with the reading of the UUT. They
	should be placed at	the same location and powered on and off at the same time.

Calibration Results :

Reference concentration (mg/m ³)	Total count for 1 hour	CPM (Count per minute)		
0.0424	1498	24.97		
0.0194	1052	17.53		
0.0230	1088	18.13		

Remarks:

1. The equipment being used in this calibration is traceable to recognized National Standards.

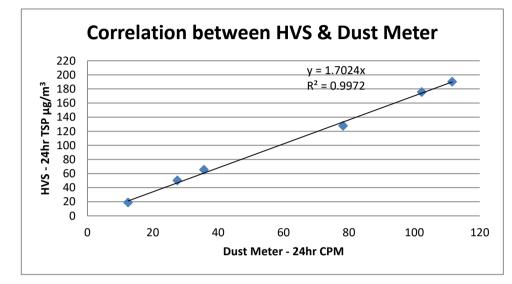
- 2. The interpolation equation : Concentration $(mg/m^3) = K \times [UUT reading (CPM)]$, where K = 0.001400
- 3. Correlation coefficient (r): 0.9973

Checked by :	Crany	_ Date :	12-8-2021	Certified by :_	K J. Lung	_ Date : <u>13 - 8 - 2011</u>
CA-R-297 (22/07/2009)				Leung	Kwok Tai (Assist	ant Manager)

** End of Report **

Correlation between HVS & Dust Meter		
Model:	Sibata LD-3B	
Serial No:	882189	

HVS - 24hr TSP μg/m ³	18.96	50.23	65.32	127.68	175.63	190.24
Dust Meter - 24hr CPM	12.4	27.5	35.7	78.2	102.3	111.5



K factor = 1.7024



Report no.: 940891CA211924(2)A

Page 1 of 1

Hong Kong

CALIBRATION CERTIFICATE OF DUST METER

Client : Fugro Technical Services Limited

Project : Calibration Services

Client Supplied Information

Details of Unit Under Test, UUT

Description	: Laser dust monitor
Manufacturer	: SIBATA
Model No.	: LD-5R
Serial No.	: 892187
Specification Limit	: NA
Next Calibration Date	: 11-Jul-2022

Laboratory Information

Description	: 1. Balance	2. TSP high volume air sampler
Equipment ID. / Seri	al no.: 1. C-065-9	2. 4350
Date of Calibration	: 12-Jul-2021	Ambient Temperature : 25 ± 10 °C
Calibration Location	: General Chemical La	aboratory of FTS and Ma Wan A1 Site Boundary
Method Used	: By direct comparisor	n the weight of dust particle trapped in a filter paper using high
	volume sampler (TS	P method) for a certain period, with the reading of the UUT. They
	should be placed at	the same location and powered on and off at the same time.

Calibration Results :

Reference concentration (mg/m ³)	Total count for 1 hour	CPM (Count per minute)
0.0424	1512	25.20
0.0194	1041	17.35
0.0230	1090	18.17

Remarks:

1. The equipment being used in this calibration is traceable to recognized National Standards.

- 2. The interpolation equation : Concentration $(mg/m^3) = K \times [UUT reading (CPM)]$, where K = 0.001398
- 3. Correlation coefficient (r): 0.9987
- 4. This is to supersede the previous report no. 940891CA211924(2).

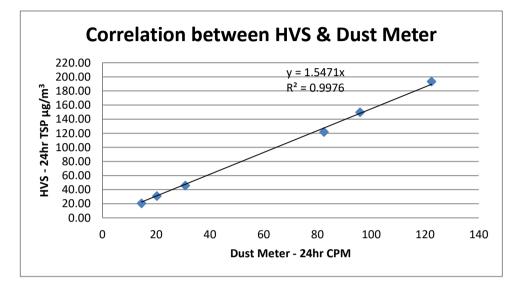
Checked by :	_Date :	<u>3-9-2021</u> Certified by: <u>k J. Journal</u> Date: <u>6-9-7071</u>		
CA-R-297 (22/07/2009)		Leung Kwok Tai (Assistant Manager)		
		** End of Report **		

The copyright of this report is owned by Fugro Technical Services Limited. This report shall not be reproduced except in full.

T +852 2450 8233 | **F** +852 2450 6138 | **E** matlab@fugro.com | **W** fugro.com

Correlation between HVS & Dust Meter		
Model:	Sibata LD-5R	
Serial No:	892187	

HVS - 24hr TSP μg/m ³	20.48	30.83	45.65	121.56	149.65	193.22
Dust Meter - 24hr CPM	14.5	20.2	30.9	82.5	95.8	122.5



K factor = 1.5471



Report no.: 940891CA211924(1)

Page 1 of 1

CALIBRATION CERTIFICATE OF DUST METER

Client : Fugro Technical Services Limited

Project : Calibration Services

Client Supplied Information

Details of Unit Under Test, UUT

Description	: Laser dust monitor
Manufacturer	: SIBATA
Model No.	: LD-3B
Serial No.	: 476783
Specification Limit	: NA
Next Calibration Date	: 11-Jul-2022

Laboratory Information

Description	: 1. Balance	2. TSP high volume air sampler
Equipment ID. / Seri	al no.: 1. C-065-9	2. 4350
Date of Calibration	: 12-Jul-2021	Ambient Temperature : 25 ± 10 °C
Calibration Location	: General Chemical	Laboratory of FTS and Ma Wan A1 Site Boundary
Method Used	: By direct compariso	on the weight of dust particle trapped in a filter paper using high
	volume sampler (T	SP method) for a certain period, with the reading of the UUT. They
	should be placed a	t the same location and powered on and off at the same time.

Calibration Results :

Reference concentration (mg/m ³)	Total count for 1 hour	CPM (Count per minute)
0.0424	1586	26.43
0.0194	1012	16.87
0.0230	1055	17.58

Remarks:

1. The equipment being used in this calibration is traceable to recognized National Standards.

2. The interpolation equation : Concentration $(mg/m^3) = K \times [UUT reading (CPM)]$, where K = 0.001394

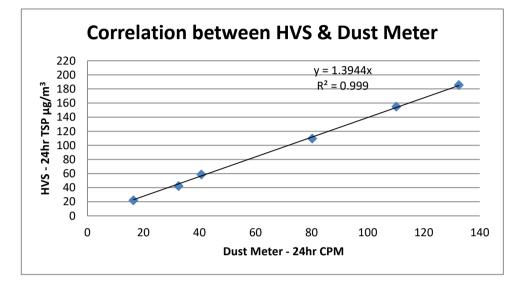
3. Correlation coefficient (r) : 0.9969

Checked by :	Cum	_Date :	12-8-202			Date : 13 - 8 - 2011
CA-R-297 (22/07/20	09)			Leung I	Kwok Tai (Assista	nt Manager)

** End of Report **

Correlation between HVS &	k Dust Meter
Model:	Sibata LD-3B
Serial No:	476783

HVS - 24hr TSP μg/m ³	21.89	42.35	58.70	109.56	154.83	185.54
Dust Meter - 24hr CPM	16.4	32.5	40.7	80.2	110.3	132.5



K factor = 1.3940



Report no. : 940891CA211924

Page 1 of 1

Hong Kong

CALIBRATION CERTIFICATE OF DUST METER

Client : Fugro Technical Services Limited

Project : Calibration Services

Client Supplied Information

Details of Unit Under Test, UUT

Description	: Laser dust monitor
Manufacturer	: SIBATA
Model No.	: LD-3B
Serial No.	: 466711
Specification Limit	: NA
Next Calibration Date	: 11-Jul-2022

Laboratory Information

Description	: 1. Balance	2. TSP high volume air sampler
Equipment ID. / Serial	no.: 1.C-065-9	2. 4350
Date of Calibration :	12-Jul-2021	Ambient Temperature : 25 ± 10 °C
		aboratory of FTS and Ma Wan A1 Site Boundary
Method Used		n the weight of dust particle trapped in a filter paper using high
	volume sampler (TS	P method) for a certain period, with the reading of the UUT. They
	should be placed at t	the same location and powered on and off at the same time.

Calibration Results :

Reference concentration (mg/m ³)	Total count for 1 hour	CPM (Count per minute)	
0.0424	1296	21.60	
0.0194	1022	17.03	
0.0230	1081	18.02	

Remarks:

1. The equipment being used in this calibration is traceable to recognized National Standards.

2. The interpolation equation : Concentration $(mg/m^3) = K \times [UUT reading (CPM)]$, where K = 0.001498

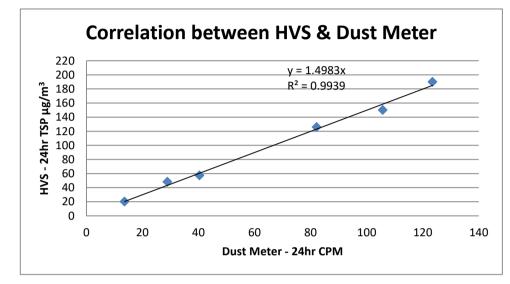
3. Correlation coefficient (r) : 0.9982

Checked by :	Date : 12-8-2021 Certified by : ATrong Date : 13-8-201
CA-R-297 (22/07/2009)	Leung Kwok Tai (Assistant Manager)

** End of Report **

Correlation between HVS &	& Dust Meter
Model:	Sibata LD-3B
Serial No:	466711

HVS - 24hr TSP μg/m ³	20.21	48.24	57.29	125.95	150.20	190.00
Dust Meter - 24hr CPM	13.6	28.9	40.3	82.1	105.7	123.5



K factor = 1.498



Page 1 of 1

Report no.: 212769CA212069(1)

CALIBRATION CERTIFICATE OF SOUND LEVEL METER

Client Supplied Information

Client : Fugro Technical Services Ltd.

Address : Room 723 & 725, 7/F., Block B Profit Industrial Building, 1-15 Kwai Fung Crescent, Kwai Chung, N.T. Project : Calibration Services

Details of Unit Under Test, UUT

Description Sound Level Meter Manufacturer : Casella Preamplifier Meter Microphone Model No. CEL-63X CE-251 **CEL-495** 004030 1488270 04228 Serial No. : Equipment ID N-53 : Next Calibration Date 1 25-Aug-2022 Specification Limit EN 61672-1: 2003 Class 1 •

Laboratory Information

Details of Reference Equipment -

Description	:	B & K Acoustic Multifunction Calibrator 4226 (Traditional free field setting)	
Equipment ID.	:	R-108-1	

Date of Calibration	:	26-Aug-2021
Calibration Location	:	Calibration Laboratory of FTS
Method Used	:	By direct comparison

Ambient Temperature	:	20±2 °C
Relative Humidity	:	<80% R.H.

Calibration Results :

Parame	ters	Mean Value (dB)	Specification Limit(
	4000Hz	1.2	2.6	to	-0.6
	2000Hz	1.3	2.8	to	-0.4
Auroiathing	1000Hz	0.0	1.1	to	-1.1
A-weigthing frequency	500Hz	-3.3	-1.8	to	-4.6
	250Hz	-8.7	-7.2	to	-10.0
response	125Hz	-16.1	-14.6	to	-17.6
	63Hz	-26.1	-24.7	to	-27.7
	31.5Hz	-38.8	-37.4	to	-41.4
Differential level	94dB-104dB	0.3		± 0.6	6
linearity	104dB-114dB	-0.3		± 0.6	3

Remarks:

- 1. The equipment used in this calibration is traceable to recognized National Standards.
- 2. The mean value is the average of four measurements.
- 3. The expanded uncertainty is 0.3 dB with a coverage factor of 2 at a confidence level of 95%.
- 4. For calibration: Reference SPL are 94, 104 & 114dB, range setting is 20-140dB & time weighting is fast
- 5. The UUT does comply with EN 61672-1: 2003 Class 1 sound level meter for the above measurement.
- 6. The values given in this Calibration Certificate only relate to unit under test and the values measured at the time of the test. Any uncertainties will not include allowance for the equipment long term drift, variations with environment changes, vibration and shock during transportation, overloading, mis-handling or the capability of any other laboratory to repeat the measurement.

Checked by :	_ Date : _	27-8-2021 Certified by: <u>kJ. Journa</u> Date: <u>27-8-2021</u>
CA-R-297 (22/07/2009)		Leung Kwok Tai (Assistant Manager)
		** End of Report **



Page 1 of 1

Report no.: 212769CA212463(1)

CALIBRATION CERTIFICATE OF SOUND LEVEL METER

Client Supplied Information

Client : Fugro Technical Services Ltd. Project : Calibration Services

Details of Unit Under Test, UUT

Description		Sound Level Meter		
Manufacturer	:	Casella		
		Meter	Microphone	Preamplifier
Model No.	:	CEL-63X	CE-251	CEL-495
Serial No.	:	1488272	03876	002752
Equipment ID	:	N/A		
Next Calibration Date	:	27-Oct-2022		
Specification Limit	:	EN 61672-1: 2003 Class	; 1	

Laboratory Information

Details of Reference Equipment -

Description :		B & K Acoustic Multifunction Calib	rator 4226 (Traditional fre	ee '	field setting)
Equipment ID. :	i.	R-108-1			
Date of Calibration	•	28-Oct-2021			
Calibration Location	:	Calibration Laboratory of FTS	Ambient Temperature	÷	20±2 °C
Method Used	÷	By direct comparison	Relative Humidity	:	<80% R.H.

Calibration Results :

Parame	ters	Mean Value (dB)	Specification Limit(c		
	4000Hz	1.8	2.6	to	-0.6
	2000Hz	1.5	2.8	to	-0.4
A-weigthing	1000Hz	0.2	1.1	to	-1.1
frequency response	500Hz	-3.2	-1.8	to	-4.6
	250Hz	-8.7	-7.2	to	-10.0
	125Hz	-16.1	-14.6	to	-17.6
	63Hz	-26.2	-24.7	to	-27.7
Differential level linearity	94dB-104dB	0.0		± 0.6	3
	104dB-114dB	0.0		± 0.6	3

Remarks:

- 1. The equipment used in this calibration is traceable to recognized National Standards.
- 2. The mean value is the average of four measurements.
- 3. For calibration: Reference SPL are 94, 104 & 114dB, range setting is 20-140dB & time weighting is fast
- 4. The UUT does comply with EN 61672-1: 2003 Class 1 sound level meter for the above measurement.
- 5 The values given in this Calibration Certificate only relate to unit under test and the values measured at the time of the test. Any uncertainties will not include allowance for the equipment long term drift, variations with environment changes, vibration and shock during tranportation, overloading, mis-handling or the capability of a

Checked by :	_ Date : _	3-11-2021	_ Certified by : _	K.J. Zeung Date :	4.11-2021
CA-R-297 (22/07/2009)			Leung K	(wok Tai (Assistant Manage	er)
		** E	End of Report **	\bigcirc	



20±2 °C

<80% R.H.

Fugro Development Centre 5 Lok Yi Street, Tai Lam Tuen Mun, NT Hong Kong

Page 1 of 1

Report no.: 212769CA212069(2)

CALIBRATION CERTIFICATE OF SOUND LEVEL METER

Client Supplied Information

Client : Fugro Technical Services Ltd.

Address : Room 723 & 725, 7/F., Block B Profit Industrial Building, 1-15 Kwai Fung Crescent, Kwai Chung, N.T. Project : Calibration Services

Details of Unit Under Test, UUT

Description	:	Sound Level Meter		
Manufacturer	:	Casella		
		Meter	Microphone	Preamplifier
Model No.	:	CEL-63X	CE-251	CEL-495
Serial No.	:	1488295	01163	004064
Equipment ID	:	N-54		
Next Calibration Date	:	25-Aug-2022		
Specification Limit	:	EN 61672-1: 2003 Class	1	

Laboratory Information

Details of Reference Equipment -

Description	1	B & K Acoustic Multifunction Calibrator 4226 (Traditional free field setting)
Equipment ID.	:	R-108-1

Date of Calibration	:	26-Aug-2021		
Calibration Location	÷	Calibration Laboratory of FTS	Ambient Temperature	:
Method Used	;	By direct comparison	Relative Humidity	:

Calibration Results :

Parame	ters	Mean Value (dB)	Specification Limit(
	4000Hz	2.3	2.6	to	-0.6
	2000Hz	1.5	2.8	to	-0.4
Auvoiathing	1000Hz	0.0	1.1	to	-1.1
A-weigthing frequency	500Hz	-3.4	-1.8	to	-4.6
	250Hz	-8.8	-7.2	to	-10.0
response	125Hz	-16.3	-14.6	to	-17.6
	63Hz	-26.3	-24.7	to	-27.7
	31.5Hz	-39.0	-37.4	to	-41.4
Differential level	94dB-104dB	0.1		± 0.6	3
linearity	104dB-114dB	0.1		± 0.6	6

Remarks:

- 1. The equipment used in this calibration is traceable to recognized National Standards.
- 2. The mean value is the average of four measurements.
- 3. The expanded uncertainty is 0.3 dB with a coverage factor of 2 at a confidence level of 95%.
- 4. For calibration: Reference SPL are 94, 104 & 114dB, range setting is 20-140dB & time weighting is fast
- 5. The UUT does comply with EN 61672-1: 2003 Class 1 sound level meter for the above measurement.
- 6. The values given in this Calibration Certificate only relate to unit under test and the values measured at the time of the test. Any uncertainties will not include allowance for the equipment long term drift, variations with environment changes, vibration and shock during tranportation, overloading, mis-handling or the capability of any other laboratory to repeat the measurement.

Checked by :	_ Date : _	27-8-2021	_ Certified by : _	KJ Joung	Date :	27-8-2021
CA-R-297 (22/07/2009)			Leung	Kwok Tai (Assistan	it Manage	r)
		** E	nd of Report **			

The copyright of this report is owned by Fugro Technical Services Limited. This report shall not be reproduced except in full.



Report no.: 212769CA212463

Page 1 of 1

CALIBRATION CERTIFICATE OF SOUND LEVEL METER

Client Supplied Information

Client : Fugro Technical Services Ltd. Project : Calibration Services

Details of Unit Under Test, UUT

Description	:	Sound Level Meter		
Manufacturer	:	Casella		
		Meter	Microphone	Preamplifier
Model No.	1	CEL-63X	CE-251	CEL-495
Serial No.	:	4181568	03133	003967
Equipment ID	:	N/A		
Next Calibration Date	:	27-Oct-2022		
Specification Limit	:	EN 61672-1: 2003 Class	; 1	

Laboratory Information

Details of Reference Equipment -

Description :		B & K Acoustic Multifunction Calib	rator 4226 (Traditional fi	ree	field setting)
Equipment ID. :		R-108-1			
Date of Calibration		28-Oct-2021			
	•	Calibration Laboratory of FTS	Ambient Temperature	:	20±2 °C
		By direct comparison	Relative Humidity	:	<80% R.H.

Calibration Results :

Parameters		Mean Value (dB)	Specific	ation	Limit(dB)
	4000Hz	1.6	2.6	to	-0.6
A-weigthing frequency response	2000Hz	1.4	2.8	to	-0.4
	1000Hz	0.1	1.1	to	-1.1
	500Hz	-3.3	-1.8	to	-4.6
	250Hz	-8.6	-7.2	to	-10.0
	125Hz	-16.1	-14.6	to	-17.6
	63Hz	-26.1	-24.7	to	-27.7
Differential level linearity	94dB-104dB	0.1		± 0.6	3
	104dB-114dB	0.0		± 0.6	3

Remarks :

- 1. The equipment used in this calibration is traceable to recognized National Standards.
- 2. The mean value is the average of four measurements.
- 3. For calibration: Reference SPL are 94, 104 & 114dB, range setting is 20-140dB & time weighting is fast
- 4. The UUT does comply with EN 61672-1: 2003 Class 1 sound level meter for the above measurement.
- 5 The values given in this Calibration Certificate only relate to unit under test and the values measured at the time of the test. Any uncertainties will not include allowance for the equipment long term drift, variations with environment changes, vibration and shock during tranportation, overloading, mis-handling or the capability of :

Checked by :	🖌 Date : _	3-11-2021	_ Certified by : _	K.T. Leung	_Date : _	4.11.2021
CA-R-297 (22/07/2009)			Leung I	Kwok Tai (Assistan	it Manager)	
		** [End of Report **			

The copyright of this report is owned by Fugro Technical Services Limited. This report shall not be reproduced except in full. **T** +852 2450 8233 | **F** +852 2450 6138 | **E** matlab@fugro.com | **W** fugro.com



Report no.: 212769CA212069(3)

CALIBRATION CERTIFICATE OF SOUND CALIBRATOR

Page 1 of 1

Client : Fugro Technical Services Ltd.

Project : Calibration Services

Client Supplied Information

Details of Unit Under Test, UUT

Description		: 8	Sound Calibrator
Manufacturer		: (Casella (Model CEL-120/1)
Serial No.		: 2	2383707
Equipment ID		: 1	N/A
Next Calibration Date	:	25-A	Aug-2022
Specification Limit	:	ΕN	60942: 2003 Class 1

Laboratory Information

Details of Calibration Equipment

Description :	Reference Sound level meter
Equipment ID. :	R-119-2
Date of Calibration :	26-Aug-2021
Calibration Location :	Calibration Laboratory of FTS
Method Used :	By direct comparison

Ambient Temperature : 20±2 °C Relative Humidity : <80% R.H.

Calibration Results :

Parameters (Setting of UUT)	Mean Value (error of measurement)	Specification Limit(dB)	
94dB	-0.4 dB	±0.4dB	
114dB	-0.3 dB	±0.40B	

Remarks :

- 1. The equipment used in this calibration is traceable to recognized National Standards.
- 2. The mean value is the average of four measurements.
- 3. The unit under test complies with the specification limit.
- 4. The values given in this Calibration Certificate only relate to the unit-under-test and the values measured at the time of the test. Any uncertainties quoted will not include allowances for the environmental changes, variation and shock during transportation, or the capability of any other laboratory to repeat the measurement.

Checked by : Carmy	Date : <u>27 - 8 - 202</u> Certified	d by: KThenng Date: 27-8-2021
CA-R-297 (22/07/2009)		Leung Kwok Tai (Assistant Manager)
	CARDENS THE REAL PROPERTY AND	10 - 500 C M

** End of Report **



Report no.: 212769CA220043(2)

Page 1 of 1

CALIBRATION CERTIFICATE OF SOUND CALIBRATOR

Client Supplied Information

Client : Fugro Technical Services Ltd.

Project : Calibration Services

Details of Unit Under Test, UUT

:	Sound Calibrator
;	Casella (Model CEL-120/1)
;	4358250
:	N/A
:	05-Jan-2023
:	EN 60942: 2003 Class 1
	:

Laboratory Information

:	Reference Sound level meter
:	R-119-1
ion	: 06-Jan-2022
atior	: Calibration Laboratory of FTS
:	By direct comparison
	: ion atior

Ambient Temperature : 22 °C Relative Humidity : <80% R.H.

Calibration Results :

Parameters (Setting of UUT)	Mean Value (error of measurement)	Specification Limit(dB)		
94dB	-0.2 dB			
114dB	-0.3 dB	±0.4dB		

Remarks:

- 1. The equipment used in this calibration is traceable to recognized National Standards.
- 2. The mean value is the average of four measurements.
- 3. The equipment does comply with the specification limit.
- 4. The values given in this Calibration Certificate only relate to the values at the time of the test and any uncertainties will not include allowance for the equipment long term drift, variations with environment changes, vibration and shock during tranportation, overloading, mis-handling or the capability of any other laboratory to repeat the measurement.

	_ Date : <u>/0-1-2022</u> Certified by : <u>Choung</u> Date : <u>11-1-vovv</u>
CA-R-297 (22/07/2009)	Leung Kwok Tai (Assistant Manager)
	** End of Report **



Report no.: 212769CA212279(2)

Page 1 of 1

CALIBRATION CERTIFICATE OF SOUND CALIBRATOR

Client : Fugro Technical Services Ltd.

Project : Calibration Services

Client Supplied Information

Details of Unit Under Test, UUT

Description		: Sound Calibrator
Manufacturer		: Casella (Model CEL-120/1)
Serial No.		: 5230736
Equipment ID		: N/A
Next Calibration Date	;	12-Sep-2022
Specification Limit		EN 60942: 2003 Class 1

Laboratory Information

Details of Calibration Equipment

Description :	Reference Sound level meter	
Equipment ID. :	R-119-2	
Date of Calibration :	13-Sep-2021	
Calibration Location :	Calibration Laboratory of FTS	Ambient Temperature : 20±2 °C
Method Used :	By direct comparison	Relative Humidity : <80% R.H.

Calibration Results :

Parameters (Setting of UUT)	Mean Value (error of measurement)	Specification Limit(dB)
94dB	-0.1 dB	±0.4dB
114dB	-0.1 dB	±0.40B

Remarks:

- 1. The equipment used in this calibration is traceable to recognized National Standards.
- 2. The mean value is the average of four measurements.
- 3. The unit under test complies with the specification limit.
- 4. The values given in this Calibration Certificate only relate to the unit-under-test and the values measured at the time of the test. Any uncertainties quoted will not include allowances for the environmental changes, variation and shock during transportation, or the capability of any other laboratory to repeat the measurement.

Checked by :	_ Date : <u>17-9-2021</u>	Certified by: <u>C.T. Journe</u> Date: <u>17-9-707</u>
CA-R-297 (22/07/2009)		Leung Kwok Tai (Assistant Manager)
	**	End of Report **

End of Report



Report no.: 212769CA211553(1)

CALIBRATION CERTIFICATE OF SOUND CALIBRATOR

Page 1 of 1

Client : Fugro Technical Services Ltd.

Project : Calibration Services

Client Supplied Information

Details of Unit Under Test, UUT

Description		: Sound Calibrator	
Manufacturer		: Casella (Model CEL-12)	C/1)
Serial No.		: 5230950	
Equipment ID		: N/A	
Next Calibration Date	:	05-Jul-2022	
Specification Limit	:	EN 60942: 2003 Class 1	

Laboratory Information

Details of Calibration Equipment

Description :		Reference Sound level meter	
Equipment ID.	:	R-119-2	
Date of Calibration :		06-Jul-2021	
Calibration Location :		Calibration Laboratory of FTS	
Method Used	:	By direct comparison	

Ambient Temperature : 20±2 °C Relative Humidity : <80% R.H.

Calibration Results :

Parameters (Setting of UUT)	Mean Value (error of measurement)	Specification Limit(dB)
94dB	-0.4 dB ±0.4dB	
114dB	-0.3 dB	±0.40D

Remarks:

- 1. The equipment used in this calibration is traceable to recognized National Standards.
- 2. The mean value is the average of four measurements.
- 3. The unit under test complies with the specification limit.
- 4. The values given in this Calibration Certificate only relate to the unit-under-test and the values measured at the time of the test. Any uncertainties quoted will not include allowances for the environmental changes, variation and shock during transportation, or the capability of any other laboratory to repeat the measurement.

Checked by :	Lillion Date: 7-7-2021 Certified by: KJ. Joung Date: 7-7-2071	
CA-R-297 (22/07/2009)	Leung Kwok Tai (Assistant Manager)	
	** End of Report **	

The copyright of this report is owned by Fugro Technical Services Limited. This report shall not be reproduced except in full. **T** +852 2450 8233 | **F** +852 2450 6138 | **E** matlab@fugro.com | **W** fugro.com

Fugro Development Centre, 5 Lok Yi Street, Tai Lam, Tuen Mun, N.T., Hong Kong. Tel : +852 2450 8233 Fax : +852 2450 6138 E-mail : matlab@fugro.com Website : www.fugro.com



Appendix E

Environmental Monitoring Schedules, Examination Schedules and Arrangements on Deferral of Class Resumption for All Schools

	Sunday	Monday	Project: Contract No.: NE/2017/ Tuesday				Saturday
	Junuay	Nonday	2	weathesday	Finitistiay	riuay	7
	-	2				AMS4A Wai Wah Centre	,
						AMS7A Sheung Wo Che	
						AMS12 Fung Wo Estate	
						AMS17 Wo Che Estate	
							NMS 8, NMS9, NMS 10A, NMS 11, NMS 12,
							NMS 13, NMS 14, NMS17, NMS 19, NMS 20,
	0		10	11	12	18,NMS 23, NMS 27	NMS 24, NMS 25A, NMS 26
	0	9	10		AMS4A Wai Wah Centre	13	14
					AMS4A wai wan Centre AMS7A Sheung Wo Che		
					AMS12 Fung Wo Estate		
					AMS17 Wo Che Estate		
					NMS 1, NMS 2, NMS 3, NMS 4, NMS 5A,	NMS 8, NMS9, NMS 10A, NMS 11, NMS 12,	
						NMS 13, NMS 14, NMS17, NMS 19, NMS 20,	
					18,NMS 23, NMS 27	NMS 24, NMS 25A, NMS 26	
	15	16	17		19	20	21
				AMS4A Wai Wah Centre			
				AMS7A Sheung Wo Che			
May-22				AMS12 Fung Wo Estate AMS17 Wo Che Estate			
					NMS 8, NMS9, NMS 10A, NMS 11, NMS 12,		
					NMS 13, NMS 14, NMS17, NMS 19, NMS 20,		
					NMS 24, NMS 25A, NMS 26		
	22	23	24			27	28
			AMS4A Wai Wah Centre				
			AMS7A Sheung Wo Che				
			AMS12 Fung Wo Estate				
			AMS17 Wo Che Estate				
			NMS 1, NMS 2, NMS 3, NMS 4, NMS 5A,	NMS 8, NMS9, NMS 10A, NMS 11, NMS 12,			
			NMS 6A, NMS 7, NMS 15, NMS 16, NMS	NMS 13, NMS 14, NMS17, NMS 19, NMS 20,			
			18,NMS 23, NMS 27	NMS 24, NMS 25A, NMS 26			
	29	30	31				
		AMS4A Wai Wah Centre AMS7A Sheung Wo Che					
		AMS12 Fung Wo Estate					
		AMS17 Wo Che Estate					
			NMS 8, NMS9, NMS 10A, NMS 11, NMS 12,				
			NMS 13, NMS 14, NMS17, NMS 19, NMS 20,				
			NMS 24, NMS 25A, NMS 26				
Remark	1 Actual mon	itering may be subjected to shange due to any	safety concern or adverse weather condition.				•

Remark 1. Actual monitoring may be subjected to change due to any safety concern or adverse weather condition.

2. The Impact Air Monitoring Stations to be monitored should be selected based on the prevailing wind direction and their proximity to the active construction works.

3. According to the Hong Kong Observatory, anticipated wind directions in May 2022 are east and southwest.

4. According to the Contractor, the anticipated major construction activities in the reporting month includes:

(1) Trial Pits Excavation in Zone 1 and 2.

(2) Tree Preservation, Felling, Pruning, Transplantation in Zone 1, 2 and 3.

(3) Road Surface Maintenance in Zone 1, 2, 3, 4 and 5.

(4) Noise Barrier Foundation Works in Zone 1, 2, 4 and 5.

(5) Piling Construction Works in Zone 1, 4 and 5.

(6) Slope Works in Zone 1.

(7) Noise Barrier Erection works in Zone 2.

(8) Road Diversion and Asphalt Works in Zone 3.

(9) Retaining Wall and Lagging Wall Construction Works in Zone 3.

(10) Construction of Cycle Track Subway and Pump Room in Zone 3.

(11) Demolition of Existing Parapet in Zone 3.

(12) Pilling Construction Works, including Pre Bore H Pile and Mini Pile in Zone 3.

(13) Staircase Construction Works for Lift no.2 and SR5 Foundation Works in Zone 3.(14) Construction Works for N263 & N264 Bridge Deck Widening in Zone 3.

(14) Construction Works for N265 & N264 Bridge Deck (15) Construction Works for RW5 Extension in Zone 3.

(15) Column Construction Works in XWS Extension II 2016 (16) Column Construction Works in Zone 3.

(17) NF40 Footbridge Construction Works in Zone 4.

(18) Road and Drainage Works in Zone 4.

(19) Retaining Wall Construction Works in Zone 5.

(20) Slope Works including ELS, drainage works in Zone 5.

(21) Landscaping Works in Zone 5.

	Sunday	Monday	Tuesday	Wednesday	Thursday	Friday	Saturday
				1	2	3	4
							AMS4A Wai Wah Centre AMS7A Sheung Wo Che AMS12 Fung Wo Estate AMS17 Wo Che Estate
	5	6	7	8	9	10	11
						AMS4A Wai Wah Centre AMS7A Sheung Wo Che AMS12 Fung Wo Estate AMS17 Wo Che Estate	
						23, NMS 27	NMS 13, NMS 14, NMS17, NMS 19, NMS 20, NMS 24, NMS 25A, NMS 26
	12	13	14	15	16	17	18
Jun-22					AMS4A Wai Wah Centre AMS7A Sheung Wo Che AMS12 Fung Wo Estate AMS17 Wo Che Estate		
					NMS 1, NMS 2, NMS 3, NMS 4, NMS 5A, NMS 6A, NMS 7, NMS 15, NMS 16, NMS 18,NMS	NMS 8, NMS 9, NMS 10A, NMS 11, NMS 12, NMS 13, NMS 14, NMS17, NMS 19, NMS 20, NMS 24, NMS 25A, NMS 26	
	19	20	21	22	23	24	25
				AMS4A Wai Wah Centre AMS7A Sheung Wo Che AMS12 Fung Wo Estate AMS17 Wo Che Estate			
				6A, NMS 7, NMS 15, NMS 16, NMS 18,NMS	NMS 8, NMS 9, NMS 10A, NMS 11, NMS 12, NMS 13, NMS 14, NMS17, NMS 19, NMS 20, NMS 24, NMS 25A, NMS 26		
	26	27		29	30		
			AMS4A Wai Wah Centre AMS7A Sheung Wo Che AMS12 Fung Wo Estate AMS17 Wo Che Estate				
		toring may be subjected to change due to any	6A, NMS 7, NMS 15, NMS 16, NMS 18,NMS 23, NMS 27	NMS 8, NMS 9, NMS 10A, NMS 11, NMS 12, NMS 13, NMS 14, NMS17, NMS 19, NMS 20, NMS 24, NMS 25A, NMS 26			

Remark 1. Actual monitoring may be subjected to change due to any safety concern or adverse weather condition.

2. The Impact Air Monitoring Stations to be monitored should be selected based on the prevailing wind direction and their proximity to the active construction works.

3. According to the Hong Kong Observatory, anticipated wind directions in June 2022 are southwest.

4. According to the Contractor, the anticipated major construction activities in the reporting month includes:

(1) Trial pits excavation in Zone 1 and 2.

(2) Tree Preservation, Felling, Pruning, Transplantation in Zone 1, 2 and 3.

(3) Road surface Maintenance in Zone 1, 2, 3, 4 and 5.

(4) Noise Barrier Foundation Works in Zone 1, 2, 4 and 5.

(5) Piling Construction Works in Zone 1, 3, 4 and 5.

(6) Slope Works in Zone 1 and 5.

(7) Road Diversion and Asphalt Works in Zone 3.

(8) Retaining Wall Construction Works in Zone 3.

(9) Construction of Cycle Track Subway and Pump Room in Zone 3.

(10) Erection of Parapet in Zone 3.

(11) Staircase Construction Works for Lift no.2 and SR5 Foundation Work in Zone 3.

(12) Construction Works for N263 & N264 Bridge Deck Widening in Zone 3

(13) Construction Works for RW5 Extension in Zone 3

(14) Construction Works N262 Bridge Deck Widening in Zone 3.

(15) NF40 Footbridge Construction Works in Zone 4.

(16) Road and Drainage Works in Zone 4.

(17) NF66 Bridge Construction Works in Zone 5.

Room 723 & 725, 7/F, Block B,
Profit Industrial Building,
1-15 Kwai Fung Crescent, Kwai Fong,
Hong Kong

Tel : (852)-24508238 Fax : (852)-24508032 Email : mcl@fugro.com



Project: Road Widening and Retrofitting Noise Barriers on Tai Po Road (Sha Tin Section)

Tentative Regular Night Time Noise Monitoring Schedule (May 2022)

Sun	Mon	Tue	Wed	Thu	Fri	Sat
1	2	3	4	5	6	7
		Regular night time noise monitoring				
8	9	10	11	12	13	14
				Regular night time noise monitoring		
15	16	17	18	19	20	21
		Regular night time noise monitoring				
22	23	24	25	26	27	28
				Regular night time noise monitoring		
29	30	31				
		Regular night time noise monitoring				

Remarks

- 1. Due to safety concern, 2 staffs will carry out the night time noise monitoring together at all 21 monitoring stations on the same monitoring night of each week.
- 2. Actual monitoring schedule may be subjected to change due to any safety concern or adverse weather condition.

Room 723 & 725, 7/F, Block B,
Profit Industrial Building,
1-15 Kwai Fung Crescent, Kwai Fong,
Hong Kong

Tel : (852)-24508238 Fax : (852)-24508032 Email : mcl@fugro.com



Project: Road Widening and Retrofitting Noise Barriers on Tai Po Road (Sha Tin Section)

Tentative Regular Night Time Noise Monitoring Schedule (June 2022)

Sun	Mon	Tue	Wed	Thu	Fri	Sat
			1	2	3	4
5	6	7	8	9 Regular night time noise monitoring	10	11
12	13	14 Regular night time noise monitoring	15	16	17	18
19	20	21	22	23 Regular night time noise monitoring	24	25
26	27	28 Regular night time noise monitoring	29	30		

Remarks

- 1. Due to safety concern, 2 staffs will carry out the night time noise monitoring together at all 21 monitoring stations on the same monitoring night of each week.
- 2. Actual monitoring schedule may be subjected to change due to any safety concern or adverse weather condition.

沙田崇真學校 2021-22年度校曆表 27/8/2021更新

		2021-22 平度校暦衣 2//8/2021 更新															
	Ħ	١		Ξ	四	五	六	假期/事項		Ħ	١		11	四	五	六	假期/事項
				1	2	3	4	上學期開始(1/9)							1	2	家長日(2/4)
九	5	6	7	8	9	10	11	P.2-6半天上課(1-8/9) P.1半天上課(1-10/9)	四	3	4	X	6	7	8	9	清明節(5/4)
	12	13	14	15	16	17	18			10	X	X	X	X	X	X	福音周及復活節崇拜(7-8/4) 復活節假期(11/4-19/4)
月	19	20	21	×	23	24	25	中秋節翌日(22/9)	月	X	×	X	20	21	22	23	
	26	27	28	29	30					24	25	26	27	28	29	30	綵排日(28/4)校慶崇拜及晚會(29/4)
						X	2	國慶日(1/10)		1	X	3	4	5	6	7	勞動節(1/5)勞動節補假(2/5)
+	3	4	5	6	7	8	9		五	8	$\overline{\mathbf{x}}$	10	11	12	13	14	零功課日(5/5) 佛誕補假(9/5)
	10	11	12	13	M	15	16			15	16	17	18	19	20	21	
月	17	18	19	20	21	22	23	零功課日(11/10)重陽節(14/10)	月	22	23	24	25	26	27	28	
		25	26	27	28	29	30			29	30	31					預考周(23/5-30/5)
	31																一至六年級考試(31/5-7/6)
\vdash		1	2	3	4	5	6		-				<u>1</u>	2	\checkmark	4	
+	7	8	2 9		-	12			六	5	<u>6</u>	7	<u>1</u> 8	<u>2</u> 9	/ 10	- 11	端午節(3/6)
_	, 14	15	16					預考周(8/11-16/11) 一至六年級考試(17/11-23/11)			<u> </u>		15	-	10		全港性系統評估(8-9/6)
月		<u>22</u>	23			<u>1</u> 26			月	12	20		22				教師專業發展日(13/6)
	21	<u>22</u> 29	<u>25</u> 30	- '						26	20 27		22 29		- '		畢業禮(30/6)
	20	2)	50	1	2	3	4	全方位活動日(2/12)		20	21	20	2)	50	\checkmark	2	香港特區成立紀念日(1/7)
+	5	6	7	8	2 9	ر 10		學校假期(3/12)	セ	3	4	5	6	7	$\overset{\wedge}{8}$	2 9	
т -	12	13	' 14	-	-	10			τ		4 11	_	13		0 15	و کل	教師專業發展日(15/7)
-							10	聖誕崇拜(17/12) 中社 全界観羽 日 / 11 (90/19)				12			\leftarrow		暑假(16/7-31/8)
月	19	20	21	\leftarrow	23	24	R	立法會選舉翌日假期(20/12) 陸運會(21/12)	月)×	$\left(\rightarrow \right)$	$\left(\rightarrow \right)$	X	$\left(\rightarrow \right)$	Ř	
	20	X	28	29	30	X		聖誕及新年假期(22/12-2/1)		\mathbb{A}	25	26	X	28	29	30	
										×							
-				_	-	/	X			~_7	X	$\left \right\rangle$	$\left \right\rangle$	\leftrightarrow	$\left \right\rangle$	$(\!$	
零	X	3	4	5	6	7		六年級教育營(3-5/1) 一至五級專題研習周(3-6/1)		\land	$\left \right\rangle$	$\left \right\rangle$	$\overset{)0}{\longrightarrow}$	\bowtie	\searrow	$\overset{\mathbf{k}}{\longleftrightarrow}$	
	9	10	11	12	13	14		教師專業發展日(7/1) P.6家長日(8/1)		\downarrow		16	X		$\overset{)0}{\sim}$	$\stackrel{20}{\longleftrightarrow}$	
年	16	17	18	19	20	21	22	P.1-5 家長日(15/1)	月	$\stackrel{\mathtt{M}}{\longrightarrow}$	$\overset{\mathfrak{A}}{\longrightarrow}$	23	24	25	26	X	
-	23	24	25	26	27	28	<u>29</u>	零功課日(19/1)		28	ÞÝ	30	X				
月	X	X				ļ		跨學科活動日(27/1)									
		,	\mathbb{X}	imes	X	X	X	曲 15 th th 111 (00 /1 0 /0)		色為			-	E	橙	色為	5延伸學習活動課(周三)
-	X	X	X	9	10	11	12	農曆新年假期(28/1-8/2) 下學期開始(9/2)		色為	•	•		. 10	0 -		
	13	14	15	16	17	18		預考周(14/2-22/2)		年度	-	-		• 19	υH		
月	20	21	22	<u>23</u>	<u>24</u>	<u>25</u>	26	六年級報分試(23/2-1/3) 一至五年級主科考試(28/2-1/3)		校住				58			
	27	<u>28</u>								六月					月):	81	日
			<u>1</u>	2	3	4	5			師真							
Ξ	6	7	8	9	10	11	12		合	·計:	365	5日					
	13	14	15	16	17	18	19	學校旅行(17/3) 舉於知知(19/2)	學校假期 學校自決假期							學校自決假期	
月	20	21	22	23	24	25	26	學校假期(18/3)	7.	1 13	16 1	51 7 ż	教師	專業	芪發	展日	
	27	28	29	30	31			學校籌款日(27/3) 學校假期(28/3)									
	新	界	少田	瀝源	亰邨	1	約	月址:www.stts.edu.hk	1	電話	: 35	576	3344	1	,	傳真	: 2609 0597
	1.2	EI	1 /7	• •	L 4	म 1	,	校長簽署:									1 期:27-8-2021

校長姓名:洪細君女士 校長簽署:_____

日期:<u>27-8-2021</u>

聖公會主風小學 2021-2022 年度下學期校曆表


週	月			屋	<u> </u>	朝			行事要項	假 期
次	份	E		_	=	匹	Ŧī.	六		日數
	2022							1	1/1 元旦	<u><u></u></u>
		2	3	4	5	6	7	8		
		9	10	11	12	13	14	15		
	月	16	17*			20	21	22	17/1 下學期開始	
2		23	24	25	26*	27*	28	29	18/1、26/1 及 27/1 教育日營(J.6) 27/1 旅行日(J.1-J.5)	
(3)		30	31						31/1-10/2 農曆新年假期	1
\bigcirc				1	2	3	4	5		5
4	1 1	6	7	8	9	10	11	12		5
5	月	13	14	15	16	17	18	19		
6 (7)		20	21	22	23	24	25	26		
(7)		27	28	1	~		4	_		
		(7		2	3	4	5		
8	ם ۱	6	7	8	9	10	11	12		
9	月	13	14	15	16	17	18 25	19 26	22/2 25/2 独园桃河佳(1(日八头)	
10 (11)		20	21	<u>22</u>	$\frac{23}{20}$		<u>25</u>	26	22/3-25/3 進展性評估(J.6 呈分試)	
(11)		27	28	29	30	31	1	2		
(12)	四	3	4	5	6	7	1	2 9	5/4 清明節	1
12 13 14	四月	10	4 11*	12	13*	14	15	9	5/4 / 月 · 月 · 月 · 月 · 月 · 月 · 月 · 月 · 月 · 月	1 3
	Л	17	18	12	20	21	22	23		3 7
(15)		24	25	26	20		29 *		13/4教師專業發展日 14/4-23/4 復活節假期 29/4下學期家長日(J.1-J.5)	/
		$\frac{2\pi}{1}$	$\frac{23}{2}$	3	4	5	6	7	1/5 勞動節 2/5 勞動節翌日	1
16 (17)	五	8	2 9	10	- 11	12	13	, 14	8/5 佛誕 9/5 佛誕翌日	1
	五月	15	16	17	18	12	20	21		
	L V	22	23	24	25	26	27	28		
18 19 20		29	30	31			_,			
					<u>1</u>	<u>2</u>	3	4	3/6 端午節	1
(21)	六	5	<u>6</u>	<u>7</u>	8	9	10	11	1/6-2/6 及 6/6-7/6 下學期學期試(J.5 呈分試)	
	月	12	13	14	15	16	17	18		
23		19	20	21	22	23	24	25		
21 22 23 24		26	27	28	29	30				
							1	2	1/7 香港特別行政區成立紀念日	1
25 26	セ	3	4	5	6	7	8	9*	9/7 畢業典禮	
26	月	10	11	12	13	14	15	16	15/7-31/8 暑假	48
		17	18	19	20	21	22	23		
附註	::[一代	表假	期	*代	表特	別事	宜		

培英中學2021至2022年度校曆表

	[Ħ	-	11	Ξ	四	五	六	假期及注意事項
				Mar					
27	Ξ	27	28	1	2	3	4	5	(5/3)家長日暨中三升中四選科講座
28		6	7	8	9	10	(11)	12	(10/3)中六級習禮及威恩惜別會
		-	-	-			0		(11/3)「學校起動」聯校教師專業發展日
29		13	14	15	16	17	18	19	(14/3)中六級開始溫習應付公開試 (中旬/3-20/5)香港中學文憑考試
	月	15	14	15	10	17	10		(18/3)頒獎禮
30		20	21	22	23	24	25	26	(21-25/3)科學周
31		27	28 ^T	29 ^т	30 ^т	31 ^T	Apr 1 ^T	2	(28/3-1/4)中一至中五級統一測驗
	四		-	-					(2015-11-4)1 主+五級紀 內城 (5/4)清明節假期 (6/4或7/4)中三級全港性系統評估口試
32		3	4	(5)	6	7	8	9	(8/4)復活節崇拜會 (8/4)TSA口試後備日
33		10	11	12	13	(14)	(15)	(16)	
									(14-19/4)復活節假期共6天
34	月	(17)	(18)	(19)	20	21	$22^{ riangle}$	23	(22/4)校祖日感恩崇拜暨慶祝活動
	~	24	25	26	07	20	a a ^	20	(25-28/4)种技周
35		24	25	26	27	28	29△	30	(29/4)全方位學習日
	_	May						_	
36	五	(1)	(2)	3	4	5	6	7	(2/5)券動節翌日假期
37		(8)	(9)	10	11	12	13	14	(9/5)佛誕日翌日假期
38		15	16	17	10	10	200	21	
30	月	15	16	17	18	19	$20^{ riangle}$	21	(20/5下午)畢業典禮 (20/5晚上)歡送畢業生暨校友會迎新晚會
39		22	23	24	25	26	27	28	
					Jun				(23-27/5)體育周 (27/5)畢業禮後備日
40	六	29	30	31	1	2	(3)	4	(3/6)端午節假期
41		5	6 ^E	7 ^E	8 ^E	9 ^E	10 ^E	11	
		-			Ű	-	10		(6-15/6)中一至中五級下學期考試共8天
42		12	13 ^e	14 ^E	15 ^E	16	17	18	(16-20/6)中一至中四級試後回饋日 (16-30/6)中五級試後上課周 (15-16/6)中三級全港性系統評估(中英數)
		12	10		10	10	17	10	(17/6下午)中五級學習概覽寫作工作坊
43		19	20	21	22	23	24	25	(20/6)中三級全港性系統評估(後備日)
		17	20	21		20		20	(21-23/6)中一至中五級溫習及補考
44	月	26	27	28	29	30	Jul (1)	2	(1/7)香港特別行政區成立紀念日假期 (27/6-8/7)暑期英語營
44 45		3	4	20 5	29 6	30 7	(1) 8	2 9	(2110-011)相对式的资格。
Ħ	セ	-		-	-		-	-	(12/7)中六級中學文憑考試放榜輔導講座
46		10	11	12	13	(14)	(15)	(16)	(13/7)結業禮 (13/7)接見家長及學生
40		10	11	12	15	(14)	(15)	(10)	(14/7-31/8)暑假共49天
47		(17)	(10)	(10)	(20)	(07)	(22)	(22)	(2017) 子子母 尸涯 女子子子 4
47 48			(18)		(20)			(23) (30)	(20/7)香港中學文憑考試放榜
40		(24)	(25) Aug	(26)	(27)	(28)	(29)	(30)	
49	へ	(31)	(1)	(2)	(3)	(4)	(5)	(6)	
50		(7)	(8)	(9)	(10)	(11)		(13)	(8-19/8)中六級香港中學文憑考試備試課程
51		(14)	(15)	(16)	(17)	(18)	(19)	(20)	(15/8)學生註冊及領取書籍校服
Ľ	月		/	/	()		()	(-*)	(15-26/8)升中導向課程
52		(21)	(22)	(23)	(24)	(25)	(26)	(27)	
	九					Sept			
53		(28)	(29)	(30)	(31)	1	2	3	(1/9)開學禮 (2/9)正式上課

.1	CTI	С	Stud	lent	Cal	lenda	r
0		\mathbf{O}	oruo	CIII	oa	ullua	

```
2022年5月 (香港標準時間)
```



Fugro Development Centre, 5 Lok Yi Street, Tai Lam, Tuen Mun, N.T., Hong Kong. Tel : +852 2450 8233 Fax : +852 2450 6138 E-mail : matlab@fugro.com Website : www.fugro.com



Appendix F

Air Quality Monitoring Data

1-hour TSP Impact Monitoring Result for NOD 03-2018 Road Widening and Retrofitting Noise Barriers on Tai Po Road (Sha Tin Section)

AMS4A - Wai Wah Centre

	1-hour TSP (µg/m³)										
Date	Start Time	1st hr	2nd hr	3rd hr	Average	Action Level	Limit Level	Weather			
6-May-22	12:04	44	50	50	48			Fine			
12-May-22	16:07	48	46	48	47			Overcast			
18-May-22	17:14	38 45		42	42	348	500	Fine			
24-May-22	17:14	56	59	50	55			Fine			
30-May-22	15:16	53	56	57	55			Fine			
	Average		48								
	Max		59								
	Min		38								

AMS7A - Sheung Wo Che

Date	Start Time	1st hr	2nd hr	3rd hr	Average	Action Level	Limit Level	Weather
6-May-22	12:14	51	49	49	50			Fine
12-May-22	14:00	43	49	46	46			Overcast
18-May-22	11:02	42	42	48	44	344	500	Fine
24-May-22	16:25	59	63	64	62			Fine
30-May-22	17:29	56	57	57	57			Fine
	Average		50					
	Max		64					
	Min		42					

AMS12 - Fung Wo Estate

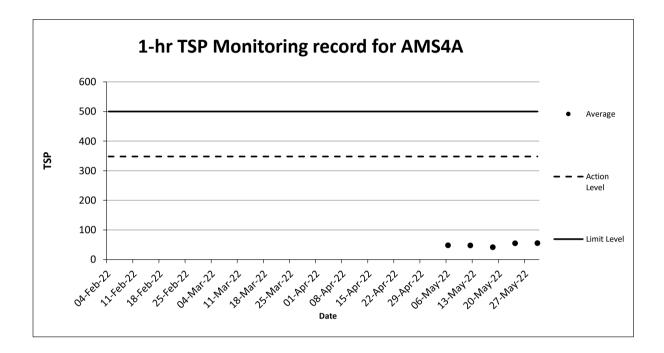
	1-hour TSP (μg/m³)											
Date	Start Time	1st hr	2nd hr	3rd hr	Average	Action Level	Limit Level	Weather				
6-May-22	13:20	55	55	49	53			Fine				
12-May-22	13:48	49	50	47	49			Overcast				
18-May-22	16:49	46	43	45	45	296	500	Fine				
24-May-22	15:39	66	60	63	63			Fine				
30-May-22	08:42	49	50	47	49			Fine				
	Average		52									
	Max		66									
	Min		43									

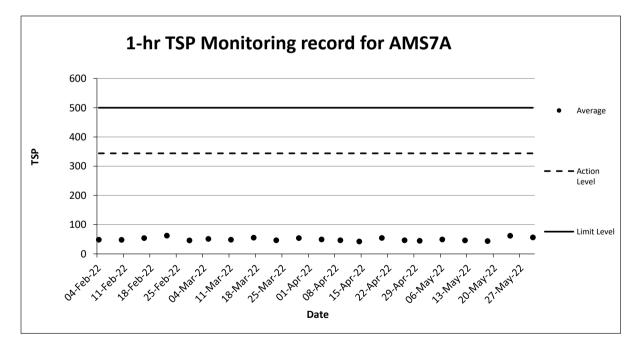
AMS17 - Wo Che Estate

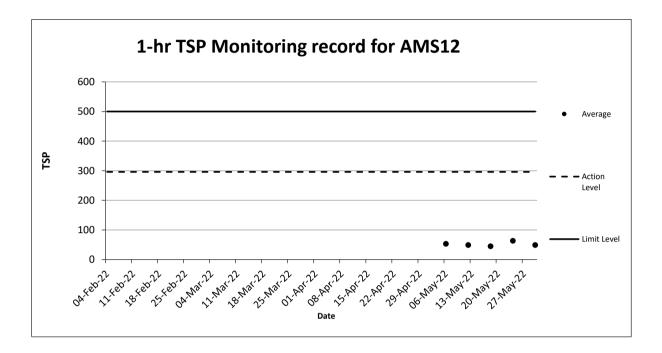
	1-hour TSP (μg/m³)											
Date	Start Time	1st hr	2nd hr	3rd hr	Average	Action Level	Limit Level	Weather				
6-May-22	10:31	50	51	51	51			Fine				
12-May-22	09:38	46	49	46	47			Overcast				
18-May-22	14:40	42 45		46	44	338	500	Fine				
24-May-22	07:50	62	64	62	63			Fine				
30-May-22	16:56	51	52	52	52			Fine				
	Average		51									
	Max		64									
	Min		42									

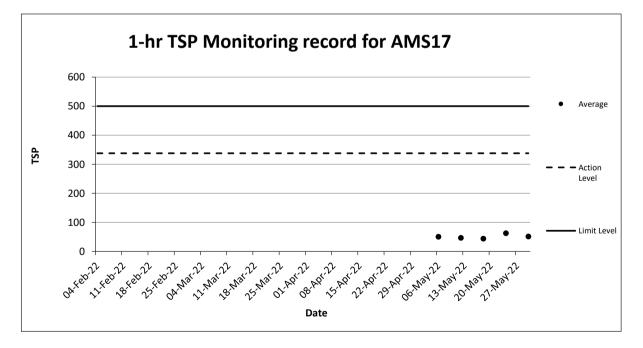
Remark 1. Actual monitoring may be subjected to change due to any safety concern or adverse weather condition.

2. The Impact Air Monitoring Stations to be monitored should be selected based on the prevailing wind direction and their proximity to the active construction works.









Date and Time	ntre (Site Boundary) TSP Concentration (μg/m³)	Date and Time	TSP Concentration (µg/m ³)
6/5/2022 08:04	45	12/5/2022 08:07	
6/5/2022 09:04	45	12/5/2022 08:07	
6/5/2022 10:04	41 40	12/5/2022 10:07	
6/5/2022 10:04	40	12/5/2022 10:07	
6/5/2022 11:04	40		
6/5/2022 12:04	50	12/5/2022 12:07	
		12/5/2022 13:07	
6/5/2022 14:04	50	12/5/2022 14:07	
6/5/2022 15:04	38	12/5/2022 15:07	
6/5/2022 16:04	38	12/5/2022 16:07	
6/5/2022 17:04	47	12/5/2022 17:07	
6/5/2022 18:04	51	12/5/2022 18:07	
6/5/2022 19:04	51	12/5/2022 19:07	
6/5/2022 20:04	35	12/5/2022 20:07	
6/5/2022 21:04	38	12/5/2022 21:07	
6/5/2022 22:04	38	12/5/2022 22:07	
6/5/2022 23:04	45	12/5/2022 23:07	
7/5/2022 00:04	40	13/5/2022 00:07	38
7/5/2022 01:04	40	13/5/2022 01:07	38
7/5/2022 02:04	38	13/5/2022 02:07	46
7/5/2022 03:04	38	13/5/2022 03:07	42
7/5/2022 04:04	43	13/5/2022 04:07	39
7/5/2022 05:04	35	13/5/2022 05:07	42
7/5/2022 06:04	35	13/5/2022 06:07	
7/5/2022 07:04	31	13/5/2022 07:07	42
Average	41	Average	
Action Level	200	Action Leve	1 200
Limit Level	260	Limit Leve	1 260
Limit Level Date and Time	260 TSP Concentration (μg/m³)	Limit Leve	I 260 TSP Concentration (μg/m ³)
			TSP Concentration (μg/m³)
Date and Time	TSP Concentration (µg/m ³)	Date and Time	TSP Concentration (μg/m ³) 5 53
Date and Time 24/5/2022 07:14	TSP Concentration (μg/m³) 42	Date and Time 30/5/2022 08:16	TSP Concentration (μg/m ³) 5 53 5 50
Date and Time 24/5/2022 07:14 24/5/2022 08:14 24/5/2022 09:14	TSP Concentration (µg/m³) 42 45	Date and Time 30/5/2022 08:16 30/5/2022 09:16 30/5/2022 10:16	TSP Concentration (μg/m³) 5 53 50 50 50 50
Date and Time 24/5/2022 07:14 24/5/2022 08:14 24/5/2022 09:14 24/5/2022 10:14	TSP Concentration (μg/m³) 42 45 50 48	Date and Time 30/5/2022 08:16 30/5/2022 09:16 30/5/2022 10:16 30/5/2022 11:16	TSP Concentration (μg/m³) 53 50 50 50 50 50 50 50 50 50 50 50 50 50 53
Date and Time 24/5/2022 07:14 24/5/2022 08:14 24/5/2022 09:14 24/5/2022 10:14 24/5/2022 11:14	TSP Concentration (μg/m³) 42 45 50	Date and Time 30/5/2022 08:16 30/5/2022 09:16 30/5/2022 10:16 30/5/2022 12:16 30/5/2022 12:16	TSP Concentration (μg/m³) 53 50 50 50 50 53 50 53 53 53 53 53 53 53 53 53 53
Date and Time 24/5/2022 07:14 24/5/2022 08:14 24/5/2022 09:14 24/5/2022 10:14 24/5/2022 11:14 24/5/2022 12:14	TSP Concentration (µg/m³) 42 45 50 48 45 38	Date and Time 30/5/2022 08:16 30/5/2022 08:16 30/5/2022 09:16 30/5/2022 10:16 30/5/2022 11:16 30/5/2022 12:16 30/5/2022 13:16	TSP Concentration (μg/m³) 53 50 50 50 53 50 53 50 53 53 53 53 53 53 53 53 53 53 52
Date and Time 24/5/2022 07:14 24/5/2022 08:14 24/5/2022 09:14 24/5/2022 10:14 24/5/2022 11:14 24/5/2022 11:14	TSP Concentration (µg/m³) 42 45 50 48 45 38 35	Date and Time 30/5/2022 09:16 30/5/2022 09:16 30/5/2022 09:16 30/5/2022 10:16 30/5/2022 11:16 30/5/2022 12:16 30/5/2022 12:16 30/5/2022 14:16 30/5/2022 14:16	TSP Concentration (μg/m³) 53 50 50 50 50 53 53 53 53 53 53 53 53 53 53 52 52
Date and Time 24/5/2022 07:14 24/5/2022 08:14 24/5/2022 09:14 24/5/2022 10:14 24/5/2022 11:14 24/5/2022 12:14 24/5/2022 13:14	TSP Concentration (μg/m³) 42 45 50 48 45 38 35 41	Date and Time 30/5/2022 08:16 30/5/2022 09:16 30/5/2022 10:16 30/5/2022 11:16 30/5/2022 12:16 30/5/2022 12:16 30/5/2022 13:16 30/5/2022 14:16 30/5/2022 15:16	TSP Concentration (μg/m³) 53 50 50 50 50 50 50 53 53 53 53 53 53 53 53 52 52 53 53
Date and Time 24/5/2022 07:14 24/5/2022 08:14 24/5/2022 09:14 24/5/2022 10:14 24/5/2022 11:14 24/5/2022 12:14 24/5/2022 13:14 24/5/2022 15:14	TSP Concentration (μg/m³) 42 45 50 48 45 38 35 41 39	Date and Time 30/5/2022 08:16 30/5/2022 09:16 30/5/2022 10:16 30/5/2022 11:16 30/5/2022 12:16 30/5/2022 12:16 30/5/2022 12:16 30/5/2022 12:16 30/5/2022 12:16 30/5/2022 14:16 30/5/2022 15:16 30/5/2022 15:16	TSP Concentration (μg/m³) 53 50 50 50 50 50 50 50 50 50 50 50 53 53 53 52 52 53 53 52 53 56
Date and Time 24/5/2022 07:14 24/5/2022 08:14 24/5/2022 09:14 24/5/2022 10:14 24/5/2022 11:14 24/5/2022 12:14 24/5/2022 13:14 24/5/2022 14:14 24/5/2022 15:14	TSP Concentration (μg/m³) 42 45 50 48 45 38 35 41 39 38	Date and Time 30/5/2022 08:16 30/5/2022 08:16 30/5/2022 10:16 30/5/2022 11:16 30/5/2022 12:16 30/5/2022 13:16 30/5/2022 13:16 30/5/2022 13:16 30/5/2022 13:16 30/5/2022 13:16 30/5/2022 13:16 30/5/2022 13:16 30/5/2022 13:16 30/5/2022 13:16 30/5/2022 13:16 30/5/2022 13:16 30/5/2022 13:16	TSP Concentration (μg/m³) 53 50 50 50 50 50 50 53 53 53 53 53 53 52 53 53 52 53 56 57
Date and Time 24/5/2022 07:14 24/5/2022 08:14 24/5/2022 09:14 24/5/2022 10:14 24/5/2022 11:14 24/5/2022 13:14 24/5/2022 13:14 24/5/2022 15:14 24/5/2022 15:14	TSP Concentration (μg/m³) 42 45 50 48 45 38 35 41 39 38 56	Date and Time 30/5/2022 08:16 30/5/2022 08:16 30/5/2022 09:16 30/5/2022 10:16 30/5/2022 11:16 30/5/2022 14:16 30/5/2022 14:16 30/5/2022 14:16 30/5/2022 14:16 30/5/2022 14:16 30/5/2022 14:16 30/5/2022 14:16 30/5/2022 15:16 30/5/2022 15:16 30/5/2022 15:16 30/5/2022 15:16 30/5/2022 15:16	TSP Concentration (μg/m³) 53 50 50 50 50 53 50 53 53 53 53 53 53 53 52 52 53 56 57 53
Date and Time 24/5/2022 07:14 24/5/2022 09:14 24/5/2022 09:14 24/5/2022 10:14 24/5/2022 11:14 24/5/2022 12:14 24/5/2022 13:14 24/5/2022 15:14 24/5/2022 15:14 24/5/2022 15:14	TSP Concentration (μg/m³) 42 45 50 48 45 38 35 41 39 38 56 59	Date and Time 30/5/2022 09:16 30/5/2022 09:16 30/5/2022 10:16 30/5/2022 12:16 30/5/2022 12:16 30/5/2022 14:16 30/5/2022 14:16 30/5/2022 14:16 30/5/2022 14:16 30/5/2022 14:16 30/5/2022 14:16 30/5/2022 14:16 30/5/2022 14:16 30/5/2022 14:16 30/5/2022 14:16 30/5/2022 14:16 30/5/2022 14:16 30/5/2022 14:16 30/5/2022 14:16 30/5/2022 14:16	TSP Concentration (μg/m³) 53 50 50 50 53 53 53 53 53 53 53 53 53 53 53 52 53 56 57 53 52 53
Date and Time 24/5/2022 07:14 24/5/2022 08:14 24/5/2022 09:14 24/5/2022 10:14 24/5/2022 11:14 24/5/2022 12:14 24/5/2022 13:14 24/5/2022 15:14 24/5/2022 15:14 24/5/2022 16:14 24/5/2022 18:14	TSP Concentration (μg/m³) 42 45 50 48 45 38 35 41 39 38 56 59 50	Date and Time 30/5/2022 08:16 30/5/2022 10:16 30/5/2022 11:16 30/5/2022 12:16 30/5/2022 12:16 30/5/2022 12:16 30/5/2022 12:16 30/5/2022 14:16 30/5/2022 15:16 30/5/2022 17:16 30/5/2022 17:16 30/5/2022 17:16 30/5/2022 17:16 30/5/2022 19:16 30/5/2022 19:16 30/5/2022 19:16 30/5/2022 19:16 30/5/2022 19:16 30/5/2022 19:16	TSP Concentration (μg/m³) 53 50 50 50 50 50 50 53 50 53 53 53 53 53 52 52 53 56 57 53 52 53 52 53 52 49
Date and Time 24/5/2022 07:14 24/5/2022 08:14 24/5/2022 09:14 24/5/2022 10:14 24/5/2022 11:14 24/5/2022 12:14 24/5/2022 13:14 24/5/2022 13:14 24/5/2022 15:14 24/5/2022 15:14 24/5/2022 19:14 24/5/2022 19:14	TSP Concentration (μg/m³) 42 45 50 48 45 38 35 41 39 38 56 59 50 52	Date and Time 30/5/2022 08:16 30/5/2022 09:16 30/5/2022 10:16 30/5/2022 11:16 30/5/2022 12:16 30/5/2022 13:16 30/5/2022 14:16 30/5/2022 14:16 30/5/2022 15:16 30/5/2022 18:16 30/5/2022 18:16 30/5/2022 18:16 30/5/2022 19:16 30/5/2022 19:16 30/5/2022 19:16 30/5/2022 19:16 30/5/2022 19:16 30/5/2022 19:16 30/5/2022 19:16 30/5/2022 19:16	TSP Concentration (μg/m³) 53 50 50 50 50 50 50 50 50 50 50 50 53 53 52 53 56 57 53 52 53 52 49 49
Date and Time 24/5/2022 07:14 24/5/2022 09:14 24/5/2022 09:14 24/5/2022 10:14 24/5/2022 11:14 24/5/2022 12:14 24/5/2022 13:14 24/5/2022 13:14 24/5/2022 15:14 24/5/2022 18:14 24/5/2022 19:14 24/5/2022 20:14	TSP Concentration (μg/m³) 42 45 50 48 45 38 35 41 39 38 56 59 50 52 49	Date and Time 30/5/2022 08:16 30/5/2022 08:16 30/5/2022 10:16 30/5/2022 11:16 30/5/2022 12:16 30/5/2022 13:16 30/5/2022 13:16 30/5/2022 13:16 30/5/2022 13:16 30/5/2022 13:16 30/5/2022 14:16 30/5/2022 19:16 30/5/2022 19:16 30/5/2022 19:16 30/5/2022 21:16 30/5/2022 21:16 30/5/2022 21:16 30/5/2022 21:16 30/5/2022 21:16 30/5/2022 21:16 30/5/2022 21:16 30/5/2022 21:16 30/5/2022 21:16 30/5/2022 21:16 30/5/2022 21:16	TSP Concentration (μg/m³) 53 50 50 50 50 53 50 53 53 53 53 53 53 52 53 56 57 53 52 53 56 57 53 52 49 49 48
Date and Time 24/5/2022 07:14 24/5/2022 09:14 24/5/2022 09:14 24/5/2022 10:14 24/5/2022 12:14 24/5/2022 13:14 24/5/2022 13:14 24/5/2022 15:14 24/5/2022 15:14 24/5/2022 15:14 24/5/2022 19:14 24/5/2022 19:14 24/5/2022 20:14 24/5/2022 21:14	TSP Concentration (μg/m³) 42 45 50 48 45 38 35 41 39 38 56 59 50 49 48	Date and Time 30/5/2022 08:16 30/5/2022 08:16 30/5/2022 01:16 30/5/2022 11:16 30/5/2022 12:16 30/5/2022 13:16 30/5/2022 14:16 30/5/2022 14:16 30/5/2022 14:16 30/5/2022 14:16 30/5/2022 14:16 30/5/2022 19:16 30/5/2022 19:16 30/5/2022 19:16 30/5/2022 20:16 30/5/2022 21:16 30/5/2022 21:16 30/5/2022 21:16 30/5/2022 21:16 30/5/2022 21:16 30/5/2022 21:16 30/5/2022 21:16 30/5/2022 21:16 30/5/2022 21:16 30/5/2022 21:16 30/5/2022 21:16 30/5/2022 21:16 30/5/2022 21:16 30/5/2022 21:16	TSP Concentration (μg/m³) 53 50 50 50 50 53 50 53 53 53 53 53 53 52 53 56 57 53 52 53 56 57 53 52 49 48 45
Date and Time 24/5/2022 07:14 24/5/2022 08:14 24/5/2022 09:14 24/5/2022 10:14 24/5/2022 11:14 24/5/2022 12:14 24/5/2022 13:14 24/5/2022 15:14 24/5/2022 15:14 24/5/2022 15:14 24/5/2022 19:14 24/5/2022 20:14 24/5/2022 20:14	TSP Concentration (μg/m³) 42 45 50 48 45 38 35 41 39 38 56 59 50 49 48 42	Date and Time 30/5/2022 08:16 30/5/2022 09:16 30/5/2022 10:16 30/5/2022 12:16 30/5/2022 12:16 30/5/2022 14:16 30/5/2022 14:16 30/5/2022 14:16 30/5/2022 14:16 30/5/2022 14:16 30/5/2022 14:16 30/5/2022 14:16 30/5/2022 14:16 30/5/2022 14:16 30/5/2022 14:16 30/5/2022 12:16 30/5/2022 12:16 30/5/2022 12:16 30/5/2022 12:16 30/5/2022 12:16 30/5/2022 12:16 30/5/2022 12:16 30/5/2022 12:16 30/5/2022 12:16 30/5/2022 12:16 30/5/2022 12:16 30/5/2022 21:16 30/5/2022 21:16 30/5/2022 21:16 30/5/2022 02:16 30/5/2022 02:16 30/5/2022 02:16 30/5/2022 02:16 30/5/2022 02:16 30/5/2022 02:16 30/5/2022 02:16 30/5/2022 02:16 30/5/2022 02:16 <	TSP Concentration (μg/m³) 53 50 50 50 50 50 50 50 50 50 50 53 53 52 52 53 56 57 53 52 49 49 48 45 42
Date and Time 24/5/2022 07:14 24/5/2022 08:14 24/5/2022 09:14 24/5/2022 10:14 24/5/2022 11:14 24/5/2022 13:14 24/5/2022 13:14 24/5/2022 15:14 24/5/2022 15:14 24/5/2022 15:14 24/5/2022 15:14 24/5/2022 10:14 24/5/2022 20:14 24/5/2022 20:14	TSP Concentration (μg/m³) 42 45 50 48 45 38 35 41 39 38 56 59 50 48 41 39 38 56 59 50 52 49 48 42 38	Date and Time 30/5/2022 08:16 30/5/2022 09:16 30/5/2022 10:16 30/5/2022 11:16 30/5/2022 12:16 30/5/2022 12:16 30/5/2022 13:16 30/5/2022 14:16 30/5/2022 14:16 30/5/2022 17:16 30/5/2022 17:16 30/5/2022 17:16 30/5/2022 19:16 30/5/2022 21:16 30/5/2022 21:16 30/5/2022 21:16 30/5/2022 21:16 30/5/2022 21:16 31/5/2022 01:16 31/5/2022 01:16	TSP Concentration (μg/m³) 53 50 50 50 50 53 50 53 53 53 53 53 53 52 52 53 56 57 53 52 49 49 48 45 42
Date and Time 24/5/2022 07:14 24/5/2022 08:14 24/5/2022 09:14 24/5/2022 10:14 24/5/2022 11:14 24/5/2022 12:14 24/5/2022 13:14 24/5/2022 13:14 24/5/2022 13:14 24/5/2022 13:14 24/5/2022 13:14 24/5/2022 21:14 24/5/2022 21:14 24/5/2022 21:14 25/5/2022 01:14	TSP Concentration (μg/m³) 42 45 50 48 45 38 35 41 39 38 56 59 50 52 49 48 42 38 41	Date and Time 30/5/2022 08:16 30/5/2022 09:16 30/5/2022 10:16 30/5/2022 11:16 30/5/2022 12:16 30/5/2022 13:16 30/5/2022 13:16 30/5/2022 14:16 30/5/2022 15:16 30/5/2022 15:16 30/5/2022 17:16 30/5/2022 18:16 30/5/2022 19:16 30/5/2022 20:16 30/5/2022 20:16 30/5/2022 20:16 30/5/2022 20:16 30/5/2022 20:16 30/5/2022 20:16 30/5/2022 20:16 31/5/2022 00:16 31/5/2022 00:16 31/5/2022 00:16 31/5/2022 00:16	TSP Concentration (μg/m³) 53 50 50 50 50 50 50 50 50 50 53 53 52 52 53 56 57 53 52 53 52 49 49 48 45 42 39
Date and Time 24/5/2022 07:14 24/5/2022 09:14 24/5/2022 09:14 24/5/2022 10:14 24/5/2022 11:14 24/5/2022 12:14 24/5/2022 13:14 24/5/2022 13:14 24/5/2022 15:14 24/5/2022 15:14 24/5/2022 10:14 24/5/2022 10:14 24/5/2022 21:14 24/5/2022 21:14 25/5/2022 00:14 25/5/2022 01:14	TSP Concentration (μg/m³) 42 45 50 48 45 38 35 41 39 38 56 59 50 52 49 48 41 39 38 41 39 38 41 39	Date and Time 30/5/2022 08:16 30/5/2022 08:16 30/5/2022 10:16 30/5/2022 11:16 30/5/2022 12:16 30/5/2022 13:16 30/5/2022 13:16 30/5/2022 13:16 30/5/2022 14:16 30/5/2022 15:16 30/5/2022 18:16 30/5/2022 18:16 30/5/2022 19:16 30/5/2022 19:16 30/5/2022 21:16 30/5/2022 21:16 30/5/2022 21:16 30/5/2022 21:16 30/5/2022 21:16 30/5/2022 21:16 30/5/2022 21:16 30/5/2022 21:16 30/5/2022 21:16 31/5/2022 21:16 31/5/2022 01:16 31/5/2022 01:16 31/5/2022 01:16 31/5/2022 01:16 31/5/2022 01:16	TSP Concentration (μg/m³) 53 50 50 50 50 50 50 53 53 53 53 53 52 53 56 57 53 52 49 49 48 42 39 35
Date and Time 24/5/2022 07:14 24/5/2022 08:14 24/5/2022 09:14 24/5/2022 10:14 24/5/2022 11:14 24/5/2022 12:14 24/5/2022 13:14 24/5/2022 15:14 24/5/2022 16:14 24/5/2022 16:14 24/5/2022 19:14 24/5/2022 21:14 24/5/2022 21:14 24/5/2022 21:14 25/5/2022 00:14 25/5/2022 00:14	TSP Concentration (μg/m³) 42 45 50 48 45 38 35 41 39 38 56 59 50 48 42 38 56 59 50 52 49 48 42 38 41 39 49	Date and Time 30/5/2022 08:16 30/5/2022 10:16 30/5/2022 11:16 30/5/2022 12:16 30/5/2022 12:16 30/5/2022 14:16 31/5/2022 04:16 31/5/2022 04:16 31/5/2022 04:16 31/5/2022 04:16 31/5/2022 04:16	TSP Concentration (μg/m³) 53 50 50 50 50 50 50 50 50 50 53 53 52 53 52 53 56 57 53 52 49 49 48 45 42 39 35 38
Date and Time 24/5/2022 07:14 24/5/2022 09:14 24/5/2022 09:14 24/5/2022 10:14 24/5/2022 11:14 24/5/2022 12:14 24/5/2022 13:14 24/5/2022 13:14 24/5/2022 15:14 24/5/2022 10:14 24/5/2022 10:14 24/5/2022 20:14 24/5/2022 21:14 24/5/2022 21:14 25/5/2022 00:14 25/5/2022 01:14	TSP Concentration (μg/m³) 42 45 50 48 45 38 35 41 39 38 56 59 50 52 49 48 41 39 38 41 39 38 41 39	Date and Time 30/5/2022 08:16 30/5/2022 08:16 30/5/2022 10:16 30/5/2022 11:16 30/5/2022 12:16 30/5/2022 13:16 30/5/2022 13:16 30/5/2022 13:16 30/5/2022 14:16 30/5/2022 15:16 30/5/2022 18:16 30/5/2022 18:16 30/5/2022 19:16 30/5/2022 19:16 30/5/2022 21:16 30/5/2022 21:16 30/5/2022 21:16 30/5/2022 21:16 30/5/2022 21:16 30/5/2022 21:16 30/5/2022 21:16 30/5/2022 21:16 30/5/2022 21:16 31/5/2022 21:16 31/5/2022 01:16 31/5/2022 01:16 31/5/2022 01:16 31/5/2022 01:16 31/5/2022 01:16	TSP Concentration (μg/m³) 53 50 50 50 50 50 50 50 50 50 53 53 52 53 52 53 56 57 53 52 49 49 48 45 42 39 35 38
Date and Time 24/5/2022 07:14 24/5/2022 08:14 24/5/2022 09:14 24/5/2022 10:14 24/5/2022 11:14 24/5/2022 12:14 24/5/2022 13:14 24/5/2022 15:14 24/5/2022 16:14 24/5/2022 16:14 24/5/2022 19:14 24/5/2022 21:14 24/5/2022 21:14 24/5/2022 21:14 25/5/2022 00:14 25/5/2022 00:14	TSP Concentration (μg/m³) 42 45 50 48 45 38 35 41 39 38 56 59 50 48 42 38 56 59 50 52 49 48 42 38 41 39 49	Date and Time 30/5/2022 08:16 30/5/2022 10:16 30/5/2022 11:16 30/5/2022 12:16 30/5/2022 12:16 30/5/2022 14:16 31/5/2022 04:16 31/5/2022 04:16 31/5/2022 04:16 31/5/2022 04:16 31/5/2022 04:16	TSP Concentration (μg/m³) 53 50 50 50 50 50 50 53 53 53 53 52 52 53 56 57 53 52 49 49 48 45 42 39 35 38 38
Date and Time 24/5/2022 07:14 24/5/2022 08:14 24/5/2022 09:14 24/5/2022 10:14 24/5/2022 11:14 24/5/2022 11:14 24/5/2022 13:14 24/5/2022 13:14 24/5/2022 13:14 24/5/2022 13:14 24/5/2022 13:14 24/5/2022 13:14 24/5/2022 20:14 24/5/2022 20:14 24/5/2022 21:14 24/5/2022 21:14 25/5/2022 01:14 25/5/2022 01:14 25/5/2022 01:14	TSP Concentration (μg/m³) 42 45 50 48 45 38 35 41 39 38 56 59 50 49 48 42 38 41 39 38 56 59 50 52 49 52	Date and Time 30/5/2022 08:16 30/5/2022 10:16 30/5/2022 11:16 30/5/2022 12:16 30/5/2022 12:16 30/5/2022 12:16 30/5/2022 14:16 30/5/2022 14:16 30/5/2022 14:16 30/5/2022 14:16 30/5/2022 17:16 30/5/2022 14:16 30/5/2022 12:16 30/5/2022 12:16 30/5/2022 12:16 30/5/2022 12:16 30/5/2022 12:16 30/5/2022 12:16 30/5/2022 12:16 30/5/2022 21:16 30/5/2022 21:16 30/5/2022 21:16 30/5/2022 21:16 30/5/2022 21:16 30/5/2022 21:16 30/5/2022 21:16 30/5/2022 21:16 31/5/2022 01:16 31/5/2022 01:16 31/5/2022 01:16 31/5/2022 01:16 31/5/2022 01:16 31/5/2022 01:16 31/5/2022 01:16 31/5/2022 01:16 31/5/2022 01:16 31/5/2022 01:16 31/5/2022 01:16 <	TSP Concentration (μg/m³) 53 50 50 50 50 50 50 50 50 50 50 53 52 52 53 56 57 53 56 57 53 52 53 52 53 52 53 52 53 52 49 48 45 42 39 35 38 39
Date and Time 24/5/2022 07:14 24/5/2022 08:14 24/5/2022 09:14 24/5/2022 10:14 24/5/2022 11:14 24/5/2022 12:14 24/5/2022 13:14 24/5/2022 15:14 24/5/2022 15:14 24/5/2022 15:14 24/5/2022 15:14 24/5/2022 11:14 24/5/2022 21:14 24/5/2022 21:14 24/5/2022 21:14 25/5/2022 00:14 25/5/2022 01:14 25/5/2022 01:14 25/5/2022 01:14 25/5/2022 01:14	TSP Concentration (μg/m³) 42 45 50 48 45 38 35 41 39 38 56 59 50 48 42 38 56 59 50 52 49 48 42 38 41 39 49 49 49 49 46	Date and Time 30/5/2022 08:16 30/5/2022 10:16 30/5/2022 11:16 30/5/2022 12:16 30/5/2022 12:16 30/5/2022 14:16 30/5/2022 14:16 30/5/2022 14:16 30/5/2022 14:16 30/5/2022 14:16 30/5/2022 14:16 30/5/2022 14:16 30/5/2022 14:16 30/5/2022 14:16 30/5/2022 14:16 30/5/2022 14:16 30/5/2022 14:16 30/5/2022 14:16 30/5/2022 14:16 30/5/2022 14:16 30/5/2022 14:16 31/5/2022 00:16 31/5/2022 01:16 31/5/2022 01:16 31/5/2022 01:16 31/5/2022 01:16 31/5/2022 01:16 31/5/2022 01:16 31/5/2022 01:16 31/5/2022 01:16 31/5/2022 01:16 31/5/2022 01:16 31/5/2022 01:16 31/5/2022 01:16 31/5/2022 01:16 31/5/2022 01:16 31/5/2022 01:16 31/5/2022 01:16 <	TSP Concentration (μg/m³) 53 50 50 50 50 50 50 53 53 53 53 53 52 53 52 53 56 57 53 52 49 49 48 42 39 35 38 39 42 48
Date and Time 24/5/2022 07:14 24/5/2022 09:14 24/5/2022 09:14 24/5/2022 01:14 24/5/2022 11:14 24/5/2022 12:14 24/5/2022 13:14 24/5/2022 13:14 24/5/2022 13:14 24/5/2022 13:14 24/5/2022 13:14 24/5/2022 13:14 24/5/2022 21:14 24/5/2022 21:14 24/5/2022 01:14 25/5/2022 01:14 25/5/2022 01:14 25/5/2022 01:14 25/5/2022 01:14 25/5/2022 01:14 25/5/2022 01:14	TSP Concentration (μg/m³) 42 45 50 48 45 38 35 41 39 38 56 59 50 52 49 48 41 39 38 41 39 50 52 49 48 42 38 41 39 42 38 41 39 49 49 52 55 49	Date and Time 30/5/2022 08:16 30/5/2022 08:16 30/5/2022 10:16 30/5/2022 11:16 30/5/2022 12:16 30/5/2022 13:16 30/5/2022 13:16 30/5/2022 14:16 30/5/2022 15:16 30/5/2022 15:16 30/5/2022 15:16 30/5/2022 13:16 30/5/2022 13:16 30/5/2022 13:16 30/5/2022 21:16 30/5/2022 22:16 30/5/2022 22:16 30/5/2022 22:16 30/5/2022 22:16 30/5/2022 22:16 31/5/2022 03:16 31/5/2022 03:16 31/5/2022 03:16 31/5/2022 03:16 31/5/2022 03:16 31/5/2022 03:16 31/5/2022 03:16 31/5/2022 03:16 31/5/2022 03:16 31/5/2022 03:16 31/5/2022 03:16 31/5/2022 03:16 31/5/2022 03:16 31/5/2022 03:16 31/5/2022 03:16 31/5/2022 03:16 31/5/2022 03:16 31/5/2022 03:16 <	TSP Concentration (μg/m³) 53 50 50 50 50 50 50 53 52 52 53 52 53 52 53 56 57 53 52 49 49 48 42 33 38 38 39 42 48 200

n³)	Date and Time	TSP Concentration (µg/m ³)
	18/5/2022 08:14	36
	18/5/2022 09:14	34
	18/5/2022 10:14	39
	18/5/2022 11:14	43
	18/5/2022 12:14	35
	18/5/2022 13:14	38
	18/5/2022 14:14	41
	18/5/2022 15:14	41
	18/5/2022 16:14	38
	18/5/2022 17:14	38
	18/5/2022 18:14	45
	18/5/2022 19:14	42
	18/5/2022 20:14	35
	18/5/2022 21:14	41
	18/5/2022 22:14	38
	18/5/2022 23:14	39
	19/5/2022 00:14	34
	19/5/2022 01:14	32
	19/5/2022 02:14	36

19/5/2022 02:14 19/5/2022 03:14 19/5/2022 04:14 19/5/2022 05:14 19/5/2022 06:14

19/5/2022 07:14

Average Action Level

Limit Level

38

38 200

260

24-hour TSP Impact Monitoring Result for NOD 03-2018 Road Widening and Retrofitting Noise Barriers on Tai Po Road (Sha Tin Section)

Remark

Actual monitoring may be subjected to change due to any safety concern or adverse weather condition.
 The Impact Air Monitoring Stations to be monitored should be selected based on the prevailing wind direction and their proximity to the active construction works.

Date and Time	TSP Concentration (µg/m ³)	Date and Time	TSP Concentration (µg/m ³)
6/5/2022 08:14	47	12/5/2022 08:00	43
6/5/2022 09:14	47	12/5/2022 09:00	41
6/5/2022 10:14	44	12/5/2022 10:00	42
6/5/2022 11:14	44	12/5/2022 11:00	45
6/5/2022 12:14	51	12/5/2022 12:00	42
6/5/2022 13:14	49	12/5/2022 13:00	45
6/5/2022 14:14	49	12/5/2022 14:00	43
6/5/2022 15:14	45	12/5/2022 15:00	49
6/5/2022 16:14	44	12/5/2022 16:00	46
6/5/2022 17:14	42	12/5/2022 17:00	
6/5/2022 18:14	42	12/5/2022 18:00	
6/5/2022 19:14	49	12/5/2022 19:00	
6/5/2022 20:14	47	12/5/2022 20:00	
6/5/2022 21:14	48	12/5/2022 21:00	
6/5/2022 22:14	45	12/5/2022 22:00	
6/5/2022 23:14	45	12/5/2022 23:00	
7/5/2022 23:14	39	13/5/2022 00:00	
7/5/2022 00:14	39	13/5/2022 00:00	
7/5/2022 02:14	49	13/5/2022 01:00	
7/5/2022 02:14	43	13/5/2022 03:00	
7/5/2022 03:14	44 38	13/5/2022 03:00	
	38		
7/5/2022 05:14		13/5/2022 05:00	
7/5/2022 06:14	41	13/5/2022 06:00	
7/5/2022 07:14	41	13/5/2022 07:00	
Average	44	Average	
Action Level	171	Action Leve	
Action Level Limit Level	171 260	Limit Leve	
Limit Level	260	Limit Leve	260 TSP Concentration (μg/m³)
Limit Level Date and Time	260 TSP Concentration (μg/m³)	Limit Leve Date and Time	260 TSP Concentration (μg/m³) 50
Limit Level Date and Time 24/5/2022 07:25 24/5/2022 08:25	260 TSP Concentration (μg/m³) 40	Limit Leve Date and Time 30/5/2022 08:29 30/5/2022 09:29	260 TSP Concentration (μg/m³) 50 50
Limit Level Date and Time 24/5/2022 07:25 24/5/2022 08:25 24/5/2022 09:25	260 TSP Concentration (μg/m³) 40 53	Limit Leve Date and Time 30/5/2022 08:25 30/5/2022 09:25 30/5/2022 10:25	260 TSP Concentration (μg/m³) 50 50 50 50
Limit Level Date and Time 24/5/2022 07:25 24/5/2022 08:25 24/5/2022 09:25 24/5/2022 10:25	260 TSP Concentration (µg/m³) 40 53 57	Limit Leve Date and Time 30/5/2022 08:25 30/5/2022 09:25 30/5/2022 10:25 30/5/2022 11:25	260 TSP Concentration (µg/m³) 50 50 50 49
Limit Level Date and Time 24/5/2022 07:25 24/5/2022 09:25 24/5/2022 09:25 24/5/2022 10:25 24/5/2022 11:25	260 TSP Concentration (μg/m³) 40 53 57 53	Limit Leve Date and Time 30/5/2022 08:29 30/5/2022 09:29 30/5/2022 10:29 30/5/2022 11:29 30/5/2022 12:29	260 TSP Concentration (μg/m³) 50 50 50 49 50 50
Limit Level Date and Time 24/5/2022 07:25 24/5/2022 08:25 24/5/2022 10:25 24/5/2022 11:25 24/5/2022 11:25 24/5/2022 12:25	260 TSP Concentration (µg/m³) 40 53 57 53 46 52	Limit Leve Date and Time 30/5/2022 08:25 30/5/2022 09:25 30/5/2022 11:25 30/5/2022 11:25 30/5/2022 12:25 30/5/2022 13:25	260 TSP Concentration (μg/m³) 50 50 50 49 50 50 52
Limit Level Date and Time 24/5/2022 07:25 24/5/2022 08:25 24/5/2022 09:25 24/5/2022 10:25 24/5/2022 11:25 24/5/2022 12:25 24/5/2022 13:25	260 TSP Concentration (µg/m³) 40 53 57 53 46 52 59	Limit Leve Date and Time 30/5/2022 08:25 30/5/2022 09:25 30/5/2022 11:25 30/5/2022 11:25 30/5/2022 12:25 30/5/2022 13:25 30/5/2022 13:25	260 TSP Concentration (μg/m³) 50 50 49 50 52 52
Limit Level Date and Time 24/5/2022 07:25 24/5/2022 08:25 24/5/2022 09:25 24/5/2022 10:25 24/5/2022 11:25 24/5/2022 12:25 24/5/2022 13:25 24/5/2022 14:25	260 TSP Concentration (µg/m³) 40 53 57 53 46 52	Limit Leve Date and Time 30/5/2022 08:25 30/5/2022 09:25 30/5/2022 11:25 30/5/2022 12:25 30/5/2022 12:25 30/5/2022 14:25 30/5/2022 15:25	260 TSP Concentration (μg/m³) 50 50 50 49 50 52 52 52 52
Limit Level Date and Time 24/5/2022 07:25 24/5/2022 08:25 24/5/2022 08:25 24/5/2022 08:25 24/5/2022 10:25 24/5/2022 11:25 24/5/2022 12:25 24/5/2022 13:25 24/5/2022 14:25 24/5/2022 13:25 24/5/2022 15:25	260 TSP Concentration (μg/m³) 40 53 57 53 46 52 59 60 60 64	Limit Leve Date and Time 30/5/2022 08:25 30/5/2022 09:25 30/5/2022 11:25 30/5/2022 12:25 30/5/2022 12:25 30/5/2022 13:25 30/5/2022 14:25 30/5/2022 15:25 30/5/2022 15:25	260 TSP Concentration (μg/m³) 50 50 50 49 50 52 52 52 52 52 53
Limit Level Date and Time 24/5/2022 07:25 24/5/2022 08:25 24/5/2022 09:25 24/5/2022 10:25 24/5/2022 11:25 24/5/2022 13:25 24/5/2022 13:25 24/5/2022 13:25 24/5/2022 13:25 24/5/2022 13:25 24/5/2022 13:25 24/5/2022 13:25 24/5/2022 13:25 24/5/2022 13:25 24/5/2022 13:25 24/5/2022 13:25 24/5/2022 15:25 24/5/2022 16:25	260 TSP Concentration (μg/m³) 40 53 57 53 46 52 59 60 64 59	Limit Leve Date and Time 30/5/2022 08:25 30/5/2022 09:25 30/5/2022 10:25 30/5/2022 11:25 30/5/2022 13:25 30/5/2022 13:25 30/5/2022 13:25 30/5/2022 15:25 30/5/2022 15	260 TSP Concentration (μg/m³) 50 50 50 49 50 52 52 52 52 52 52 53 56
Limit Level Date and Time 24/5/2022 07:25 24/5/2022 08:25 24/5/2022 09:25 24/5/2022 10:25 24/5/2022 11:25 24/5/2022 13:25 24/5/2022 13:25 24/5/2022 13:25 24/5/2022 13:25 24/5/2022 13:25 24/5/2022 15:25 24/5/2022 15:25 24/5/2022 15:25 24/5/2022 17:25	260 TSP Concentration (µg/m³) 40 53 57 53 46 52 59 60 64 59 63	Limit Leve Date and Time 30/5/2022 08:25 30/5/2022 09:25 30/5/2022 10:25 30/5/2022 11:25 30/5/2022 13:25 30/5/2022 14:25 30/5/2022 14:25 30/5/2022 14:25 30/5/2022 17:25 30/5/2022 18:25 30/5/2022 18:25	260 TSP Concentration (μg/m³) 50 50 50 49 50 52 52 52 52 52 52 52 52 52 52
Limit Level Limit Level 24/5/2022 07:25 24/5/2022 09:25 24/5/2022 10:25 24/5/2022 11:25 24/5/2022 11:25 24/5/2022 12:25 24/5/2022 13:25 24/5/2022 15:25 24/5/2022 15:25 24/5/2022 16:25 24/5/2022 17:25 24/5/2022 17:25 24/5/2022 18:25	260 TSP Concentration (µg/m³) 40 53 57 53 46 52 59 60 64 59 63 63 64	Limit Leve Date and Time 30/5/2022 08:25 30/5/2022 01:25 30/5/2022 11:25 30/5/2022 11:25 30/5/2022 12:25 30/5/2022 13:25 30/5/2022 16:25 30/5/2022 16:25 30/5/2022 16:25 30/5/2022 18:25 30/5/2022 19:25 30/5/2022 19:25	260 TSP Concentration (μg/m³) 50 50 50 49 50 52 52 52 52 52 52 52 52 52 52
Limit Level Date and Time 24/5/2022 07:25 24/5/2022 08:25 24/5/2022 09:25 24/5/2022 10:25 24/5/2022 11:25 24/5/2022 12:25 24/5/2022 13:25 24/5/2022 14:25 24/5/2022 16:25 24/5/2022 16:25 24/5/2022 16:25 24/5/2022 16:25 24/5/2022 16:25 24/5/2022 16:25 24/5/2022 16:25 24/5/2022 16:25 24/5/2022 16:25 24/5/2022 16:25 24/5/2022 16:25 24/5/2022 16:25 24/5/2022 16:25 24/5/2022 16:25 24/5/2022 16:25 24/5/2022 16:25 24/5/2022 16:25 24/5/2022 16:25 24/5/2022 16:25 24/5/2022 18:25 24/5/2022 18:25 24/5/2022 18:25 24/5/2022 18:25 24/5/2022 19:25	260 TSP Concentration (μg/m³) 40 53 57 53 46 52 59 60 64 59 63 64 52	Limit Leve Date and Time 30/5/2022 08:25 30/5/2022 09:25 30/5/2022 11:25 30/5/2022 12:25 30/5/2022 12:25 30/5/2022 13:25 30/5/2022 15:25 30/5/2022 17:25 30/5/2022 17:25 30/5/2022 17:25 30/5/2022 19:25 30/5/2022 19:	260 TSP Concentration (μg/m ³) 50 50 50 49 50 52 52 52 52 52 52 52 52 52 53 56 57 56
Limit Level Date and Time 24/5/2022 07:25 24/5/2022 09:25 24/5/2022 10:25 24/5/2022 11:25 24/5/2022 13:25 24/5/2022 13:25 24/5/2022 13:25 24/5/2022 13:25 24/5/2022 15:25 24/5/2022 17:25 24/5/202 20:25 20:25 2	260 TSP Concentration (μg/m³) 40 53 57 53 46 52 59 60 64 59 63 64 52 59 63 64 52 53	Limit Leve Date and Time 30/5/2022 08:25 30/5/2022 09:25 30/5/2022 11:25 30/5/2022 12:25 30/5/2022 12:25 30/5/2022 14:25 30/5/2022 15:25 30/5/2022 18:25 30/5/2022 18:25 30/5/2022 18:25 30/5/2022 18:25 30/5/2022 19:25 30/5/2022 19:55 30/5/2022 19:	260 TSP Concentration (μg/m³) 50 50 50 49 50 52 52 52 52 52 52 52 52 52 52
Limit Level Date and Time 24/5/2022 07:25 24/5/2022 09:25 24/5/2022 10:25 24/5/2022 11:25 24/5/2022 11:25 24/5/2022 13:25 24/5/2022 13:25 24/5/2022 14:25 24/5/2022 14:25 24/5/2022 15:25 24/5/2022 16:25 24/5/2022 18:25 24/5/2022 18:25 24/5/2022 18:25 24/5/2022 18:25 24/5/2022 18:25 24/5/2022 18:25 24/5/2022 18:25 24/5/2022 19:25 24/5/202 19:25 24/5/2022 19:25 24/5/202 19:25 24/5/2022 19:25 24/5/2022 19:25 24/5/2022 19:25 24/5/202 19:25 24/5/2022 19:25 24/5/	260 TSP Concentration (μg/m³) 40 53 57 53 46 52 59 60 64 59 63 64 52 59 63 64 52 53 55 53 56	Limit Leve Date and Time 30/5/2022 08:25 30/5/2022 09:25 30/5/2022 10:25 30/5/2022 11:25 30/5/2022 13:25 30/5/2022 13:25 30/5/2022 13:25 30/5/2022 15:25 30/5/2022 18:25 30/5/2022 18:25 30/5/2022 18:25 30/5/2022 19:25 30/5/2022 19:25 30/5/2022 21:25 30/5/2022 10:25 30/5/2022 20:25 30/5/2022 20:	260 TSP Concentration (μg/m³) 50 50 50 49 50 52 52 52 52 52 52 53 56 57 56 56 56 56 56
Limit Level	260 TSP Concentration (µg/m³) 40 53 57 53 46 52 59 60 64 59 63 64 52 59 63 64 52 53 55 50	Limit Leve 30/5/2022 08:25 30/5/2022 08:25 30/5/2022 01:25 30/5/2022 11:25 30/5/2022 11:25 30/5/2022 12:25 30/5/2022 15:25 30/5/2022 20:25 30/5/2022 2	260 TSP Concentration (μg/m³) 50 50 49 50 52 52 52 52 53 56 57 57 56 56 56 56 52
Limit Level Date and Time 24/5/2022 07:25 24/5/2022 08:25 24/5/2022 09:25 24/5/2022 10:25 24/5/2022 11:25 24/5/2022 13:25 24/5/2022 13:25 24/5/2022 13:25 24/5/2022 15:25 24/5/2022 16:25 24/5/2022 17:25 24/5/2022 17:25 24/5/2022 18:25 24/5/2022 19:25 24/5/2022 19:25 24/5/2022 19:25 24/5/2022 19:25 24/5/2022 19:25 24/5/2022 19:25 24/5/2022 19:25 24/5/2022 19:25 24/5/2022 19:25 24/5/2022 19:25 24/5/2022 19:25 24/5/2022 20:25 24/5/2022 20:25 24/5/2022 23:25 24/5/2022 23:25	260 TSP Concentration (μg/m³) 40 53 57 53 46 52 59 60 64 59 63 64 52 53 56 50 54	Limit Leve 30/5/2022 08:25 30/5/2022 08:25 30/5/2022 11:25 30/5/2022 11:25 30/5/2022 12:25 30/5/2022 12:25 30/5/2022 16:25 30/5/2022 16:25 30/5/2022 16:25 30/5/2022 16:25 30/5/2022 16:25 30/5/2022 16:25 30/5/2022 12:25 30/5/2022 12:25 30/5/2022 21:25 30/5/2022 10:25 30/5/2022 21:25 30/5/2022 2	260 TSP Concentration (μg/m³) 50 50 50 49 50 52 52 52 52 52 52 52 52 53 56 57 56 56 56 56 56 56 52 52 55 57 56 56 57 57 56 56 57 57 56 56 57 57 56 56 57 57 56 56 57 57 56 56 57 57 56 56 56 56 56 56 56 56 56 56
Limit Level Date and Time 24/5/2022 07:25 24/5/2022 09:25 24/5/2022 10:25 24/5/2022 11:25 24/5/2022 11:25 24/5/2022 11:25 24/5/2022 13:25 24/5/2022 14:25 24/5/2022 16:25 24/5/2022 16:25 24/5/2022 16:25 24/5/2022 16:25 24/5/2022 16:25 24/5/2022 16:25 24/5/2022 19:25 24/5/2022 19:25 24/5/2022 19:25 24/5/2022 21:25 24/5/2022 21:25 24/5/2022 21:25 24/5/2022 21:25 24/5/2022 21:25 24/5/2022 21:25 24/5/2022 21:25 24/5/2022 21:25 24/5/2022 21:25 24/5/2022 21:25 24/5/2022 21:25 24/5/2022 21:25 24/5/2022 21:25 24/5/2022 21:25 24/5/2022 21:25 25/5/2022 00:25	260 TSP Concentration (μg/m³) 40 53 57 53 46 52 59 60 64 59 63 64 52 53 56 50 54 53	Limit Leve Date and Time 30/5/2022 08:25 30/5/2022 09:25 30/5/2022 11:25 30/5/2022 12:25 30/5/2022 12:25 30/5/2022 13:25 30/5/2022 14:25 30/5/2022 17:25 30/5/2022 17:25 30/5/2022 19:25 30/5/2022 19:25 30/5/2022 19:25 30/5/2022 21:25 30/5/2022 21:25 30/5/2022 21:25 30/5/2022 21:25 30/5/2022 21:25 30/5/2022 21:25 30/5/2022 21:25 30/5/2022 19:25 30/5/2022 19:25 30/5/2022 19:25 30/5/2022 19:25 30/5/2022 31/5/2022 01:25 31/5/2022 01:25 3	260 TSP Concentration (μg/m³) 50 50 50 49 50 52 52 52 52 52 52 52 52 52 52
Limit Level Date and Time 24/5/2022 07:25 24/5/2022 08:25 24/5/2022 08:25 24/5/2022 09:25 24/5/2022 10:25 24/5/2022 12:25 24/5/2022 13:25 24/5/2022 13:25 24/5/2022 13:25 24/5/2022 13:25 24/5/2022 15:25 24/5/2022 15:25 24/5/2022 15:25 24/5/2022 18:25 24/5/2022 19:25 24/5/2022 19:25 24/5/2022 19:25 24/5/2022 19:25 24/5/2022 12:25 24/5/2022 20:25 24/5/2022 22:25 24/5/2022 23:25 24/5/2022 23:25 24/5/2022 23:25 24/5/2022 10:25 24/5/2022 23:25 24/5/2022 23:25 24/5/2022 23:25 25/5/2022 01:25	260 TSP Concentration (μg/m³) 40 53 57 53 46 52 59 60 64 59 63 64 59 63 64 52 53 56 50 54 53 56	Limit Leve Date and Time 30/5/2022 08:25 30/5/2022 09:25 30/5/2022 11:25 30/5/2022 12:25 30/5/2022 12:25 30/5/2022 12:25 30/5/2022 14:25 30/5/2022 18:25 30/5/2022 18:25 30/5/2022 18:25 30/5/2022 19:25 30/5/2022 21:25 30/5/2022 21:25 30/5/2022 21:25 30/5/2022 21:25 30/5/2022 22:25 30/5/2022 22:25 31/5/2022 02:25 31/5/2022 02:25 31/5/2022 02:25	260 TSP Concentration (μg/m³) 50 50 50 49 50 52 52 52 52 52 52 52 52 52 52
Limit Level	260 TSP Concentration (µg/m³) 40 53 57 53 46 52 59 60 64 59 63 64 52 53 63 64 52 53 56 50 54 53 56 52	Limit Leve 30/5/2022 08:25 30/5/2022 08:25 30/5/2022 09:25 30/5/2022 11:25 30/5/2022 11:25 30/5/2022 12:25 30/5/2022 15:25 30/5/2022 15:25 30/5/2022 15:25 30/5/2022 15:25 30/5/2022 17:25 30/5/2022 19:25 30/5/2022 19:25 30/5/2022 19:25 30/5/2022 21:25 30/5/2022 21:25 30/5/2022 19:25 30/5/2022 21:25 30/5/2022 21:25 30/5/2022 21:25 30/5/2022 21:25 30/5/2022 21:25 30/5/2022 21:25 30/5/2022 21:25 30/5/2022 11:25 30/5/2022 12:25 30/5/2022 21:25 30/5/2022 21:25 30/5/2022 21:25 30/5/2022 21:25 30/5/2022 21:25 30/5/2022 21:25 30/5/2022 21:25 31/5/2022 01:25 31/5/2022 01:25 31/5/2020 01:25 31/5/2022 0	260 TSP Concentration (μg/m³) 50 50 49 50 52 52 52 52 52 53 56 57 57 56 56 56 56 56 56 56 56 56 56
Limit Level Limit Level 24/5/2022 07:25 24/5/2022 07:25 24/5/2022 09:25 24/5/2022 10:25 24/5/2022 11:25 24/5/2022 13:25 24/5/2022 13:25 24/5/2022 13:25 24/5/2022 16:25 24/5/2022 16:25 24/5/2022 19:25 24/5/2022 19:25 24/5/2022 19:25 24/5/2022 19:25 24/5/2022 19:25 24/5/2022 20:25 24/5/2022 21:25 24/5/2022 21:25 24/5/2022 21:25 24/5/2022 21:25 24/5/2022 21:25 24/5/2022 21:25 24/5/2022 21:25 24/5/2022 21:25 24/5/2022 21:25 24/5/2022 21:25 25/5/2022 01:25 25/5/2022 01:25 25/5/2022 01:25 25/5/2022 03:25 25/5/2022 03:25	260 TSP Concentration (μg/m³) 40 53 57 53 46 52 59 60 64 59 63 64 52 53 63 64 52 53 56 50 54 53 56 50 54 53 56 52 55 56 52 55 56 52 55 56 55 57 53 59 60 63 64 52 53 56 56 52 53 56 56 52 53 56 56 50 52 53 56 50 52 53 56 50 54 52 53 56 50 52 53 56 50 52 53 56 56 52 53 56 50 52 53 56 56 52 55 56 56 56 52 55 56 56 56 52 55 56 56 56 56 56 56 56 56 56	Limit Leve Date and Time 30/5/2022 08:25 30/5/2022 01:25 30/5/2022 11:25 30/5/2022 11:25 30/5/2022 12:25 30/5/2022 13:25 30/5/2022 15:25 30/5/2022 16:25 30/5/2022 16:25 30/5/2022 16:25 30/5/2022 19:25 30/5/2022 19:25 30/5/2022 19:25 30/5/2022 20:25 30/5/2022 20:25 30/5/2022 20:25 30/5/2022 20:25 30/5/2022 10:25 30/5/2022 20:25 31/5/2022 00:25 31/5/2022 01:25 31/5/2022 0	260 TSP Concentration (μg/m³) 50 50 50 50 50 50 50 50 50 50 50 52 52 52 52 53 56 56 56 56 56 56 56 56 56 56 56 56 56 56 56 56 52 50 49 48 42
Limit Level Limit Level 24/5/2022 07:25 24/5/2022 07:25 24/5/2022 09:25 24/5/2022 10:25 24/5/2022 11:25 24/5/2022 11:25 24/5/2022 13:25 24/5/2022 13:25 24/5/2022 16:25 24/5/2022 16:25 24/5/2022 17:25 24/5/2022 17:25 24/5/2022 17:25 24/5/2022 17:25 24/5/2022 19:25 24/5/2022 19:25 24/5/2022 19:25 24/5/2022 19:25 24/5/2022 19:25 24/5/2022 19:25 24/5/2022 20:25 24/5/2022 20:25 24/5/2022 20:25 24/5/2022 20:25 25/5/2022 00:25 25/5/2022 01:25 25/5/2022 01:25 25/5/2022 01:25 25/5/2022 01:25 25/5/2022 01:25 25/5/2022 01:25 25/5/2022 01:25 25/5/2022 01:25 25/5/2022 01:25 25/5/2022 01:25 25/5/2022 01:25 25/5/2022 01:25 25/5/2022 01:25 <tr< td=""><td>260 TSP Concentration (μg/m³) 40 53 57 53 46 52 59 60 64 59 63 64 52 53 56 50 54 53 56 52 53 56 52 56 60</td><td>Limit Leve Date and Time 30/5/2022 08:25 30/5/2022 09:25 30/5/2022 11:25 30/5/2022 11:25 30/5/2022 12:25 30/5/2022 12:25 30/5/2022 16:25 30/5/2022 16:25 30/5/2022 16:25 30/5/2022 16:25 30/5/2022 16:25 30/5/2022 12:25 30/5/2022 12:25 30/5/2022 21:25 30/5/2022 21:25 31/5/2022 00:25 31/5/2022 01:25 31/5/2022 0</td><td>260 TSP Concentration (μg/m³) 50 50 50 49 50 52 52 52 52 52 52 53 56 56 56 56 56 56 56 56 56 56</td></tr<>	260 TSP Concentration (μg/m³) 40 53 57 53 46 52 59 60 64 59 63 64 52 53 56 50 54 53 56 52 53 56 52 56 60	Limit Leve Date and Time 30/5/2022 08:25 30/5/2022 09:25 30/5/2022 11:25 30/5/2022 11:25 30/5/2022 12:25 30/5/2022 12:25 30/5/2022 16:25 30/5/2022 16:25 30/5/2022 16:25 30/5/2022 16:25 30/5/2022 16:25 30/5/2022 12:25 30/5/2022 12:25 30/5/2022 21:25 30/5/2022 21:25 31/5/2022 00:25 31/5/2022 01:25 31/5/2022 0	260 TSP Concentration (μg/m³) 50 50 50 49 50 52 52 52 52 52 52 53 56 56 56 56 56 56 56 56 56 56
Limit Level Date and Time 24/5/2022 07:25 24/5/2022 09:25 24/5/2022 10:25 24/5/2022 11:25 24/5/2022 11:25 24/5/2022 13:25 24/5/2022 13:25 24/5/2022 14:25 24/5/2022 16:25 24/5/2022 16:25 24/5/2022 16:25 24/5/2022 16:25 24/5/2022 16:25 24/5/2022 16:25 24/5/2022 19:25 24/5/2022 19:25 24/5/2022 19:25 24/5/2022 19:25 24/5/2022 19:25 24/5/2022 19:25 24/5/2022 19:25 24/5/2022 19:25 24/5/2022 19:25 24/5/2022 20:25 24/5/2022 01:25 25/5/2022 01:25 25/5/2022 02:25 25/5/2022 03:25 25/5/2022 03:25 25/5/2022 05:25	260 TSP Concentration (μg/m³) 40 53 57 53 46 52 59 60 64 59 63 64 52 53 56 50 54 53 56 52 56 52 56 60 46 46 52 53 56 50 54 53 56 52 56 50 56 50 57 53 57 53 57 53 57 53 57 53 57 53 57 53 57 53 57 53 57 53 57 53 57 53 57 53 57 53 57 53 57 53 57 53 59 60 64 52 53 53 56 53 57 53 59 60 64 52 53 53 53 56 53 56 52 53 53 56 56 52 53 53 56 50 53 56 50 53 56 50 55 53 56 50 56 50 55 53 56 50 55 55 55 55 55 55 55 55 55	Limit Leve Date and Time 30/5/2022 08:25 30/5/2022 08:25 30/5/2022 01:25 30/5/2022 11:25 30/5/2022 12:25 30/5/2022 12:25 30/5/2022 14:25 30/5/2022 17:25 30/5/2022 17:25 30/5/2022 17:25 30/5/2022 12:25 30/5/2022 12:25 30/5/2022 21:25 30/5/2022 21:25 30/5/2022 21:25 30/5/2022 21:25 30/5/2022 21:25 30/5/2022 21:25 30/5/2022 21:25 30/5/2022 21:25 30/5/2022 21:25 30/5/2022 21:25 31/5/2022 01:25 31/5/2022 01:	260 TSP Concentration (μg/m³) 50 50 50 49 50 52 52 52 52 52 53 56 57 57 56 56 56 56 56 56 56 56 56 56
Limit Level Date and Time 24/5/2022 07:25 24/5/2022 09:25 24/5/2022 10:25 24/5/2022 11:25 24/5/2022 13:25 25/5/2022 03:25 25/5/2022 03:25 25/5/2022 03:25 25/5/2022 04:25 25/5/2022 05:25 25/5/2022 05:25 25/5/2022 05:25 25/5/2022 05:25 25/5/2022 05:25 25/5/2022 05:25 25/5/2022 05:25 25/5/2022 05:25 <	260 TSP Concentration (μg/m³) 40 53 57 53 46 52 59 60 64 59 63 64 59 63 64 52 53 56 50 54 53 56 50 54 53 56 52 56 60 64 52 53 56 50 54 52 53 56 50 50 54 53 56 50 50 54 55 50 50 53 56 50 56 57 53 57 53 57 53 57 53 57 53 57 53 57 53 57 53 57 53 57 53 56 56 50 52 59 63 64 52 53 55 55 55 55 55 55 55 55 55	Limit Leve Date and Time 30/5/2022 08:25 30/5/2022 08:25 30/5/2022 01:25 30/5/2022 11:25 30/5/2022 12:25 30/5/2022 12:25 30/5/2022 14:25 30/5/2022 17:25 30/5/2022 17:25 30/5/2022 12:25 30/5/2022 12:25 30/5/2022 12:25 30/5/2022 21:25 30/5/2022 21:25 30/5/2022 21:25 30/5/2022 21:25 30/5/2022 21:25 30/5/2022 21:25 30/5/2022 21:25 30/5/2022 21:25 30/5/2022 21:25 31/5/2022 02:25 31/5/2022 02:25 31/5/2022 03:25 31/5/2022 03:25 31/5/2022 05:25 31/5/2022 05:	260 TSP Concentration (μg/m³) 50 50 50 49 50 52 52 52 53 56 57 57 56 56 56 56 56 56 56 56 56 56
Limit Level Limit Level 24/5/2022 07:25 24/5/2022 09:25 24/5/2022 10:25 24/5/2022 11:25 24/5/2022 11:25 24/5/2022 11:25 24/5/2022 11:25 24/5/2022 11:25 24/5/2022 15:25 24/5/2022 15:25 24/5/2022 16:25 24/5/2022 18:25 24/5/2022 19:25 24/5/2022 19:25 24/5/2022 19:25 24/5/2022 20:25 24/5/2022 00:25 25/5/2022 00:25 <tr< td=""><td>260 TSP Concentration (µg/m³) 40 53 57 53 46 52 59 60 64 59 63 64 52 53 63 64 52 53 56 50 54 53 56 50 54 52 56 60 46 52 53 56 50 54 52 56 60 52 59 63 63 64 52 53 56 50 56 50 56 50 56 50 56 50 56 50 57 53 59 63 63 64 52 59 63 63 64 52 53 56 50 50 53 56 50 50 50 56 50 50 50 53 56 50 52 56 50 56 50 56 50 56 50 56 50 56 50 56 50 56 50 56 50 52 56 50 56 50 56 50 56 50 56 50 56 50 56 50 56 50 56 50 56 50 56 50 56 50 56 50 56 50 56 50 56 50 52 56 50 56 50 56 50 56 50 56 50 56 50 56 50 56 50 56 50 56 50 56 50 50 56 50 50 56 50 50 56 50 50 56 50 50 50 50 50 50 50 50 50 50</td><td>Limit Leve 30/5/2022 08:25 30/5/2022 08:25 30/5/2022 01:25 30/5/2022 11:25 30/5/2022 12:25 30/5/2022 12:25 30/5/2022 15:25 30/5/2022 15:25 30/5/2022 15:25 30/5/2022 15:25 30/5/2022 16:25 30/5/2022 19:25 30/5/2022 19:25 30/5/2022 20:25 30/5/2022 20:25 31/5/2022 00:25 31/5/2022 01:25 31/5/2022 05:25 31/5/2022 05:25 31/5/2022 05:25 31/5/2022 05:25 31/5/2022 05:25 31/5/2022 07:25 31/5/2022 0</td><td>260 TSP Concentration (μg/m³) 50 50 50 49 50 52 52 52 52 53 56 57 57 56 56 56 56 56 56 56 56 56 56</td></tr<>	260 TSP Concentration (µg/m³) 40 53 57 53 46 52 59 60 64 59 63 64 52 53 63 64 52 53 56 50 54 53 56 50 54 52 56 60 46 52 53 56 50 54 52 56 60 52 59 63 63 64 52 53 56 50 56 50 56 50 56 50 56 50 56 50 57 53 59 63 63 64 52 59 63 63 64 52 53 56 50 50 53 56 50 50 50 56 50 50 50 53 56 50 52 56 50 56 50 56 50 56 50 56 50 56 50 56 50 56 50 56 50 52 56 50 56 50 56 50 56 50 56 50 56 50 56 50 56 50 56 50 56 50 56 50 56 50 56 50 56 50 56 50 56 50 52 56 50 56 50 56 50 56 50 56 50 56 50 56 50 56 50 56 50 56 50 56 50 50 56 50 50 56 50 50 56 50 50 56 50 50 50 50 50 50 50 50 50 50	Limit Leve 30/5/2022 08:25 30/5/2022 08:25 30/5/2022 01:25 30/5/2022 11:25 30/5/2022 12:25 30/5/2022 12:25 30/5/2022 15:25 30/5/2022 15:25 30/5/2022 15:25 30/5/2022 15:25 30/5/2022 16:25 30/5/2022 19:25 30/5/2022 19:25 30/5/2022 20:25 30/5/2022 20:25 31/5/2022 00:25 31/5/2022 01:25 31/5/2022 05:25 31/5/2022 05:25 31/5/2022 05:25 31/5/2022 05:25 31/5/2022 05:25 31/5/2022 07:25 31/5/2022 0	260 TSP Concentration (μg/m³) 50 50 50 49 50 52 52 52 52 53 56 57 57 56 56 56 56 56 56 56 56 56 56
Limit Level Date and Time 24/5/2022 07:25 24/5/2022 08:25 24/5/2022 08:25 24/5/2022 10:25 24/5/2022 11:25 24/5/2022 13:25 25/5/2022 03:25 25/5/2022 03:25 25/5/2022 03:25 25/5/2022 04:25 25/5/2022 04:25 25/5/2022 04:25 25/5/2022 05:25 25/5/2022 05:25 25/5/2022 05:25 25/5/2022 05:25 25/5/2022 05:25 25/5/2022 05:25 <	260 TSP Concentration (μg/m³) 40 53 57 53 46 52 59 60 64 59 63 64 59 63 64 52 53 56 50 54 53 56 50 54 53 56 52 56 60 64 52 53 56 50 54 52 53 56 50 50 54 53 56 50 50 54 55 50 50 53 56 50 56 57 53 57 53 57 53 57 53 57 53 57 53 57 53 57 53 57 53 57 53 56 56 50 52 59 63 64 52 53 55 55 55 55 55 55 55 55 55	Limit Leve Date and Time 30/5/2022 08:25 30/5/2022 08:25 30/5/2022 01:25 30/5/2022 11:25 30/5/2022 12:25 30/5/2022 12:25 30/5/2022 14:25 30/5/2022 17:25 30/5/2022 17:25 30/5/2022 12:25 30/5/2022 12:25 30/5/2022 12:25 30/5/2022 21:25 30/5/2022 21:25 30/5/2022 21:25 30/5/2022 21:25 30/5/2022 21:25 30/5/2022 21:25 30/5/2022 21:25 30/5/2022 21:25 30/5/2022 21:25 31/5/2022 02:25 31/5/2022 02:25 31/5/2022 03:25 31/5/2022 03:25 31/5/2022 05:25 31/5/2022 05:	260 TSP Concentration (μg/m³) 50 50 50 49 50 52 52 52 52 53 56 56 56 56 56 56 56 56 56 56

24-hour TSP Impact Monitoring Result for NOD 03-2018 Road Widening and Retrofitting Noise Barriers on Tai Po Road (Sha Tin Section)

> Date and Time 18/5/2022 08:02 TSP Concentration (µg/m³) 39 18/5/2022 09:02 42 18/5/2022 10:02 41 18/5/2022 11:02 42 18/5/2022 12:02 42 18/5/2022 13:02 18/5/2022 14:02 18/5/2022 15:02 48 39 35 18/5/2022 16:02 38 18/5/2022 17:02 35 18/5/2022 18:02 41 18/5/2022 19:02 42 18/5/2022 20:02 43 18/5/2022 21:02 18/5/2022 22:02 42 39 18/5/2022 23:02 38 19/5/2022 00:02 39 19/5/2022 01:02 43 19/5/2022 02:02 43 19/5/2022 03:02 39 19/5/2022 04:02 19/5/2022 05:02 19/5/2022 06:02 36 43 41 19/5/2022 07:02 41 40 Average Action Level 171 Limit Level 260

Remark 1. Actual monitoring may be subjected to change due to any safety concern or adverse weather condition.

2. The Impact Air Monitoring Stations to be monitored should be selected based on the prevailing wind direction and their proximity to the active construction works.

Date and Time	TSP Concentration (µg/m ³)	Date and Time	TSP Concentration (µg/m ³)
6/5/2022 08:20	38	12/5/2022 07:48	45
6/5/2022 09:20	35	12/5/2022 08:48	46
6/5/2022 10:20	35	12/5/2022 09:48	43
6/5/2022 11:20	44	12/5/2022 10:48	43
6/5/2022 12:20	45	12/5/2022 11:48	45
6/5/2022 13:20	55	12/5/2022 12:48	43
6/5/2022 14:20	55	12/5/2022 13:48	49
6/5/2022 15:20	49	12/5/2022 14:48	50
6/5/2022 16:20	49	12/5/2022 15:48	47
6/5/2022 17:20	42	12/5/2022 16:48	49
6/5/2022 18:20	46	12/5/2022 17:48	47
6/5/2022 19:20	46	12/5/2022 18:48	47
6/5/2022 20:20	54	12/5/2022 19:48	47
6/5/2022 21:20	54	12/5/2022 20:48	49
6/5/2022 22:20	38	12/5/2022 21:48	40
6/5/2022 23:20	41	12/5/2022 22:48	42
7/5/2022 00:20	42	12/5/2022 23:48	42
7/5/2022 01:20	42	13/5/2022 00:48	46
7/5/2022 02:20	45	13/5/2022 01:48	46
7/5/2022 02:20	46	13/5/2022 02:48	45
7/5/2022 04:20	46	13/5/2022 03:48	42
7/5/2022 05:20	41	13/5/2022 04:48	49
7/5/2022 06:20	39	13/5/2022 05:48	43
7/5/2022 07:20	39	13/5/2022 06:48	43
Average	44	Average	45
	168	Action Level	168
Action Level Limit Level	168 260	Action Level Limit Level	168 260
Action Level			
Action Level Limit Level	260 TSP Concentration (μg/m³)	Limit Level Date and Time	260 TSP Concentration (μg/m³)
Action Level Limit Level	260	Limit Level	260 TSP Concentration (μg/m³) 49
Action Level Limit Level	260 TSP Concentration (μg/m³)	Limit Level Date and Time	260 TSP Concentration (μg/m³)
Action Level Limit Level ate and Time 24/5/2022 07:39	260 TSP Concentration (μg/m³) 43	Limit Level Date and Time 30/5/2022 08:42	260 TSP Concentration (μg/m³) 49
Action Level Limit Level 24/5/2022 07:39 24/5/2022 08:39 24/5/2022 09:39 24/5/2022 10:39	260 TSP Concentration (μg/m³) 43 60 57 51	Limit Level Date and Time 30/5/2022 08:42 30/5/2022 09:42 30/5/2022 10:42 30/5/2022 11:42	260 TSP Concentration (µg/m³) 49 50 47 47 47
Action Level Limit Level 24/5/2022 07:39 24/5/2022 08:39 24/5/2022 09:39 24/5/2022 10:39 24/5/2022 11:39	260 TSP Concentration (μg/m³) 43 60 57 51 51 58	Limit Level Date and Time 30/5/2022 08:42 30/5/2022 10:42 30/5/2022 11:42 30/5/2022 11:42	260 TSP Concentration (µg/m³) 49 50 47 47 47 47
Action Level Limit Level 24/5/2022 07:39 24/5/2022 08:39 24/5/2022 09:39 24/5/2022 10:39	260 TSP Concentration (μg/m³) 43 60 57 51	Limit Level Date and Time 30/5/2022 08:42 30/5/2022 09:42 30/5/2022 10:42 30/5/2022 11:42	260 TSP Concentration (µg/m³) 49 50 47 47 47
Action Level Limit Level 24/5/2022 07:39 24/5/2022 08:39 24/5/2022 09:39 24/5/2022 10:39 24/5/2022 11:39 24/5/2022 13:39	260 TSP Concentration (μg/m³) 43 60 57 51 58 51 45	Limit Level Date and Time 30/5/2022 08:42 30/5/2022 09:42 30/5/2022 10:42 30/5/2022 11:42 30/5/2022 12:42 30/5/2022 12:42 30/5/2022 12:42 30/5/2022 12:42	260 TSP Concentration (µg/m³) 49 50 47 47 47 50 47 50 47
Action Level Limit Level 24/5/2022 07:39 24/5/2022 08:39 24/5/2022 09:39 24/5/2022 10:39 24/5/2022 11:39 24/5/2022 13:39	260 TSP Concentration (μg/m³) 43 60 57 51 58 51 58 51	Limit Level Date and Time 30/5/2022 08:42 30/5/2022 09:42 30/5/2022 10:42 30/5/2022 11:42 30/5/2022 12:42 30/5/2022 13:42	260 TSP Concentration (µg/m³) 49 50 47 47 47 50
Action Level Limit Level 24/5/2022 07:39 24/5/2022 08:39 24/5/2022 09:39 24/5/2022 10:39 24/5/2022 11:39 24/5/2022 13:39 24/5/2022 14:39	260 TSP Concentration (μg/m³) 43 60 57 51 58 51 45	Limit Level Date and Time 30/5/2022 08:42 30/5/2022 09:42 30/5/2022 10:42 30/5/2022 11:42 30/5/2022 12:42 30/5/2022 12:42 30/5/2022 12:42 30/5/2022 12:42	260 TSP Concentration (µg/m³) 49 50 47 47 47 50 47 50 47
Action Level Limit Level 24/5/2022 07:39 24/5/2022 08:39 24/5/2022 09:39 24/5/2022 10:39 24/5/2022 12:39 24/5/2022 13:39 24/5/2022 14:39 24/5/2022 15:39	260 TSP Concentration (μg/m³) 43 60 57 51 58 51 45 61	Limit Level Date and Time 30/5/2022 08:42 30/5/2022 09:42 30/5/2022 10:42 30/5/2022 11:42 30/5/2022 12:42 30/5/2022 13:42 30/5/2022 13:42 30/5/2022 15:42	260 TSP Concentration (µg/m³) 49 50 47 47 47 50 47 47 47 47 50 47 47
Action Level Limit Level 24/5/2022 07:39 24/5/2022 08:39 24/5/2022 09:39 24/5/2022 10:39 24/5/2022 11:39 24/5/2022 12:39 24/5/2022 13:39 24/5/2022 15:39 24/5/2022 16:39	260 TSP Concentration (μg/m³) 43 60 57 51 58 51 45 61 61 66	Limit Level Date and Time 30/5/2022 08:42 30/5/2022 09:42 30/5/2022 10:42 30/5/2022 11:42 30/5/2022 12:42 30/5/2022 13:42 30/5/2022 15:42 30/5/2022 16:42	260 TSP Concentration (µg/m³) 49 50 47 47 47 50 47 47 47 47 49
Action Level Limit Level 24/5/2022 07:39 24/5/2022 08:39 24/5/2022 09:39 24/5/2022 11:39 24/5/2022 12:39 24/5/2022 13:39 24/5/2022 14:39 24/5/2022 16:39 24/5/2022 16:39 24/5/2022 17:39	260 TSP Concentration (μg/m³) 43 60 57 51 58 51 45 61 61 66 60	Limit Level Date and Time 30/5/2022 08:42 30/5/2022 10:42 30/5/2022 11:42 30/5/2022 11:42 30/5/2022 12:42 30/5/2022 13:42 30/5/2022 15:42 30/5/2022 16:42 30/5/2022 17:42	260 TSP Concentration (µg/m³) 49 50 47 47 47 50 47 47 47 47 47 47 47 47 47 47
Action Level Limit Level 24/5/2022 07:39 24/5/2022 08:39 24/5/2022 09:39 24/5/2022 11:39 24/5/2022 12:39 24/5/2022 13:39 24/5/2022 14:39 24/5/2022 15:39 24/5/2022 15:39 24/5/2022 17:39 24/5/2022 18:39	260 TSP Concentration (μg/m³) 43 60 57 51 58 51 45 61 66 60 63	Limit Level Date and Time 30/5/2022 08:42 30/5/2022 09:42 30/5/2022 10:42 30/5/2022 12:42 30/5/2022 13:42 30/5/2022 13:42 30/5/2022 15:42 30/5/2022 16:42 30/5/2022 16:42 30/5/2022 17:42 30/5/2022 16:42 30/5/2022 18:42	260 TSP Concentration (µg/m³) 49 50 47 47 50 47 50 47 47 49 47 49 45
Action Level Limit Level 24/5/2022 07:39 24/5/2022 08:39 24/5/2022 09:39 24/5/2022 10:39 24/5/2022 11:39 24/5/2022 13:39 24/5/2022 14:39 24/5/2022 15:39 24/5/2022 15:39 24/5/2022 17:39 24/5/2022 18:39 24/5/2022 18:39	260 TSP Concentration (μg/m³) 43 60 57 51 58 51 45 61 66 60 63 55	Limit Level Date and Time 30/5/2022 08:42 30/5/2022 09:42 30/5/2022 10:42 30/5/2022 11:42 30/5/2022 12:42 30/5/2022 12:42 30/5/2022 12:42 30/5/2022 13:42 30/5/2022 15:42 30/5/2022 15:42 30/5/2022 17:42 30/5/2022 17:42 30/5/2022 17:42 30/5/2022 18:42 30/5/2022 18:42 30/5/2022 19:42	260 TSP Concentration (µg/m³) 49 50 47 47 47 50 47 47 47 47 47 47 47 47 49 47 49 47 45 49
Action Level Limit Level 24/5/2022 07:39 24/5/2022 08:39 24/5/2022 09:39 24/5/2022 10:39 24/5/2022 11:39 24/5/2022 12:39 24/5/2022 13:39 24/5/2022 15:39 24/5/2022 16:39 24/5/2022 17:39 24/5/2022 19:39 24/5/2022 19:39 24/5/2022 19:39	260 TSP Concentration (μg/m³) 43 60 57 51 58 51 45 61 66 60 63 55 49	Limit Level Date and Time 30/5/2022 08:42 30/5/2022 09:42 30/5/2022 10:42 30/5/2022 11:42 30/5/2022 12:42 30/5/2022 13:42 30/5/2022 13:42 30/5/2022 16:42	260 TSP Concentration (µg/m³) 49 50 47 47 47 50 47 47 47 49 47 49 47 49 49 49 49 49 49 49
Action Level Limit Level 24/5/2022 07:39 24/5/2022 08:39 24/5/2022 10:39 24/5/2022 11:39 24/5/2022 11:39 24/5/2022 13:39 24/5/2022 15:39 24/5/2022 15:39 24/5/2022 16:39 24/5/2022 18:39 24/5/2022 18:39 24/5/2022 19:39 24/5/2022 20:39 24/5/2022 21:39	260 TSP Concentration (μg/m³) 43 60 57 51 58 51 45 61 66 60 63 55 49 66	Limit Level Date and Time 30/5/2022 08:42 30/5/2022 09:42 30/5/2022 10:42 30/5/2022 11:42 30/5/2022 11:42 30/5/2022 13:42 30/5/2022 13:42 30/5/2022 15:42 30/5/2022 16:42 30/5/2022 17:42 30/5/2022 17:42 30/5/2022 19:42 30/5/202 30/5/202 30/5/202 30/5/202 30/5/202 30/5/202 30/5/202 30/5/202 30/5/202 30/	260 TSP Concentration (µg/m³) 49 50 47 47 47 50 47 47 49 47 49 47 49 47 49 47 49 47 45 49 49 49 47 49 49 49 47 47 47 47 47 47 47 47 47 47
Action Level Limit Level 24/5/2022 07:39 24/5/2022 08:39 24/5/2022 08:39 24/5/2022 10:39 24/5/2022 11:39 24/5/2022 12:39 24/5/2022 13:39 24/5/2022 16:39 24/5/2022 16:39 24/5/2022 18:39 24/5/2022 19:39 24/5/2022 21:39 24/5/2022 21:39	260 TSP Concentration (μg/m³) 43 60 57 51 58 51 45 61 66 60 63 55 49 66 61	Limit Level Date and Time 30/5/2022 08:42 30/5/2022 10:42 30/5/2022 11:42 30/5/2022 11:42 30/5/2022 12:42 30/5/2022 13:42 30/5/2022 15:42 30/5/2022 15:42 30/5/2022 16:42 30/5/2022 16:42 30/5/2022 19:42 30/5/2022 19:42 30/5/2022 21:42 30/5/2022 42 30/5/2022 42 30/5/2022 42 30/5/2022 42 30/5/202 30/5/2022 42 30/5/202 30/5/202 30/5/202 30/5/202 30/5/202 30/5/202 30/5/202 30/5/202 30/5/202 30/5/202 30/5/202 30/5/20	260 TSP Concentration (µg/m³) 49 50 47 47 47 50 47 47 47 49 47 49 47 49 49 47 45 49 49 49 49 45
Action Level Limit Level 24/5/2022 07:39 24/5/2022 08:39 24/5/2022 09:39 24/5/2022 10:39 24/5/2022 11:39 24/5/2022 13:39 24/5/2022 13:39 24/5/2022 15:39 24/5/2022 17:39 24/5/2022 17:39 24/5/2022 19:39 24/5/2022 19:39 24/5/2022 20:39 24/5/2022 21:39 24/5/2022 23:39	260 TSP Concentration (μg/m³) 43 60 57 51 58 51 45 61 66 60 63 55 49 66 61 57	Limit Level Date and Time 30/5/2022 08:42 30/5/2022 09:42 30/5/2022 10:42 30/5/2022 11:42 30/5/2022 12:42 30/5/2022 12:42 30/5/2022 13:42 30/5/2022 13:42 30/5/2022 15:42 30/5/2022 15:42 30/5/2022 17:42 30/5/2022 17:42 30/5/2022 18:42 30/5/2022 19:42 30/5/2022 19:42 30/5/2022 21:42 <t< td=""><td>260 TSP Concentration (µg/m³) 49 50 47 47 50 47 47 47 49 47 49 47 45 49 49 47 45 49 49 47 45 49 49 47 45 42</td></t<>	260 TSP Concentration (µg/m³) 49 50 47 47 50 47 47 47 49 47 49 47 45 49 49 47 45 49 49 47 45 49 49 47 45 42
Action Level Limit Level 24/5/2022 07:39 24/5/2022 08:39 24/5/2022 08:39 24/5/2022 10:39 24/5/2022 11:39 24/5/2022 13:39 24/5/2022 13:39 24/5/2022 16:39 24/5/2022 18:39 24/5/2022 18:39 24/5/2022 18:39 24/5/2022 18:39 24/5/2022 18:39 24/5/2022 18:39 24/5/2022 18:39 24/5/2022 18:39 24/5/2022 28:39 24/5/2022 28:39 24/5/2022 28:39 24/5/2022 28:39	260 TSP Concentration (μg/m³) 43 60 57 51 58 51 45 61 66 60 63 55 49 66 61 57 42	Limit Level Date and Time 30/5/2022 08:42 30/5/2022 09:42 30/5/2022 10:42 30/5/2022 11:42 30/5/2022 12:42 30/5/2022 13:42 30/5/2022 13:42 30/5/2022 13:42 30/5/2022 15:42 30/5/2022 15:42 30/5/2022 17:42 30/5/2022 17:42 30/5/2022 18:42 30/5/2022 18:42 30/5/2022 19:42 30/5/2022 21:42 30/5/2022 21:42 30/5/2022 22:42 30/5/2022 23:42 30/5/2022 23:42 31/5/2022 00:42	260 TSP Concentration (µg/m³) 49 50 47 47 47 50 47 47 49 47 49 47 45 49 49 47 45 49 49 42 42
Action Level Limit Level 24/5/2022 07:39 24/5/2022 08:39 24/5/2022 08:39 24/5/2022 10:39 24/5/2022 11:39 24/5/2022 12:39 24/5/2022 13:39 24/5/2022 15:39 24/5/2022 16:39 24/5/2022 16:39 24/5/2022 18:39 24/5/2022 19:39 24/5/2022 20:39 24/5/2022 21:39 24/5/2022 21:39 24/5/2022 21:39 24/5/2022 21:39 24/5/2022 21:39 24/5/2022 20:39 25/5/2022 01:39	260 TSP Concentration (μg/m³) 43 60 57 51 58 51 45 61 66 60 63 55 49 66 61 57 42 49	Limit Level Date and Time 30/5/2022 08:42 30/5/2022 09:42 30/5/2022 10:42 30/5/2022 11:42 30/5/2022 11:42 30/5/2022 13:42 30/5/2022 13:42 30/5/2022 13:42 30/5/2022 16:42 30/5/2022 16:42 30/5/2022 16:42 30/5/2022 16:42 30/5/2022 18:42 30/5/2022 19:42 30/5/2022 21:42 30/5/2022 21:42 30/5/2022 21:42 30/5/2022 21:42 30/5/2022 21:42 30/5/2022 21:42 30/5/2022 21:42 30/5/2022 21:42 30/5/2022 21:42 30/5/2022 20:42 31/5/2022 00:42 31/5/2022 01:42	260 TSP Concentration (µg/m³) 49 50 47 47 47 47 47 49 47 49 47 45 49 49 47 45 49 49 49 47 45 49 49 49 49 40 40 40 40 40 40 40 40 40 40
Action Level Limit Level 24/5/2022 07:39 24/5/2022 08:39 24/5/2022 08:39 24/5/2022 10:39 24/5/2022 11:39 24/5/2022 13:39 24/5/2022 13:39 24/5/2022 16:39 24/5/2022 16:39 24/5/2022 18:39 24/5/2022 18:39 24/5/2022 18:39 24/5/2022 18:39 24/5/2022 20:39 24/5/2022 20:39 24/5/2022 20:39 25/5/2022 01:39 25/5/2022 02:39	260 TSP Concentration (μg/m³) 43 60 57 51 58 51 45 61 66 60 63 55 49 66 61 57 42 49 55	Limit Level Date and Time 30/5/2022 08:42 30/5/2022 09:42 30/5/2022 10:42 30/5/2022 11:42 30/5/2022 13:42 30/5/2022 13:42 30/5/2022 13:42 30/5/2022 13:42 30/5/2022 16:42 30/5/2022 16:42 30/5/2022 18:42 30/5/2022 19:42 30/5/2022 21:42 30/5/2022 21:42 30/5/2022 21:42 30/5/2022 21:42 30/5/2022 21:42 30/5/2022 21:42 30/5/2022 21:42 30/5/2022 10:42 31/5/2022 01:42 31/5/2022 01:42 31/5/2022 01:42 31/5/2022 01:42 31/5/2022 01:42 31/5/2022 01:42 31/5/2022 01:42 31/5/2022 01:42 31/5/2022 01:42 31/5/2022 01:42 31/5/2022 01:42 31/5/2022 01:42 31/5/2022 01:42 31/5/2022 01:42 31/5/2022 01:42 31/5/2022 01:42 31/5/2022 01:42	260 TSP Concentration (µg/m³) 49 50 47 47 47 47 47 47 49 47 49 47 49 47 45 49 49 49 47 45 49 49 42 42
Action Level Limit Level 24/5/2022 07:39 24/5/2022 08:39 24/5/2022 08:39 24/5/2022 10:39 24/5/2022 11:39 24/5/2022 13:39 24/5/2022 13:39 24/5/2022 16:39 24/5/2022 16:39 24/5/2022 16:39 24/5/2022 19:39 24/5/2022 19:39 24/5/2022 21:39 24/5/2022 21:39 24/5/2022 21:39 24/5/2022 21:39 24/5/2022 21:39 24/5/2022 21:39 25/5/2022 01:39 25/5/2022 03:39	260 TSP Concentration (μg/m³) 43 60 57 51 58 51 45 61 66 60 63 55 49 66 61 57 42 49 55 64	Limit Level Date and Time 30/5/2022 08:42 30/5/2022 09:42 30/5/2022 10:42 30/5/2022 11:42 30/5/2022 12:42 30/5/2022 12:42 30/5/2022 13:42 30/5/2022 13:42 30/5/2022 15:42 30/5/2022 16:42 30/5/2022 17:42 30/5/2022 19:42 30/5/2022 19:42 30/5/2022 21:42 30/5/2022 21:42 30/5/2022 21:42 30/5/2022 21:42 30/5/2022 21:42 30/5/2022 21:42 30/5/2022 10:42 31/5/2022 01:42 31/5/2022 01:42 31/5/2022 01:42 31/5/2022 01:42 31/5/2022 01:42 31/5/2022 01:42 31/5/2022 01:42 31/5/2022 01:42 31/5/2022 01:42 31/5/2022 01:42 31/5/2022 01:42 31/5/2022 01:42 31/5/2022 01:42 31/5/2022 01:42 31/5/2022 01:42 31/5/2022 01:42 31/5/2022 01:42 31/5/2022 01:42 <t< td=""><td>260 TSP Concentration (µg/m³) 49 50 47 47 50 47 47 49 47 49 47 45 49 49 47 45 49 49 47 45 49 40 42 40</td></t<>	260 TSP Concentration (µg/m³) 49 50 47 47 50 47 47 49 47 49 47 45 49 49 47 45 49 49 47 45 49 40 42 40
Action Level Limit Level 24/5/2022 07:39 24/5/2022 08:39 24/5/2022 09:39 24/5/2022 10:39 24/5/2022 11:39 24/5/2022 12:39 24/5/2022 13:39 24/5/2022 17:39 24/5/2022 17:39 24/5/2022 17:39 24/5/2022 17:39 24/5/2022 17:39 24/5/2022 17:39 24/5/2022 17:39 24/5/2022 17:39 24/5/2022 21:39 24/5/2022 21:39 24/5/2022 22:39 25/5/2022 01:39 25/5/2022 03:39 25/5/2022 03:39	260 TSP Concentration (μg/m³) 43 60 57 51 58 51 45 61 66 60 63 55 49 66 61 57 42 49 55 64 61	Limit Level Date and Time 30/5/2022 08:42 30/5/2022 09:42 30/5/2022 10:42 30/5/2022 11:42 30/5/2022 12:42 30/5/2022 12:42 30/5/2022 13:42 30/5/2022 13:42 30/5/2022 15:42 30/5/2022 16:42 30/5/2022 17:42 30/5/2022 18:42 30/5/2022 18:42 30/5/2022 19:42 30/5/2022 21:42 30/5/2022 21:42 30/5/2022 21:42 30/5/2022 21:42 30/5/2022 21:42 30/5/2022 10:42 31/5/2022 00:42 31/5/2022 01:42 31/5/2022 01:42 31/5/2022 01:42 31/5/2022 01:42 31/5/2022 01:42 31/5/2022 01:42 31/5/2022 01:42 31/5/2022 01:42 31/5/2022 01:42 31/5/2022 01:42 31/5/2022 01:42 31/5/2022 01:42 31/5/2022 01:42 31/5/2022 01:42 31/5/2022 01:42 31/5/2022 01:42	260 TSP Concentration (µg/m³) 49 50 47 47 50 47 47 47 49 47 45 49 49 47 45 49 49 47 45 49 49 47 45 49 49 40 40 40 40 40 40 40 40 40 40
Action Level Limit Level 24/5/2022 07:39 24/5/2022 08:39 24/5/2022 09:39 24/5/2022 10:39 24/5/2022 11:39 24/5/2022 12:39	260 TSP Concentration (μg/m³) 43 60 57 51 58 51 45 61 66 60 63 55 49 66 61 57 42 49 55 64 61 60 61 61 60 63 55 49 66 61 57 42 49 55 64 61 60 63 57 55 61 66 66 60 63 55 55 49 66 66 66 60 63 55 49 66 66 66 60 63 55 49 66 66 66 60 63 55 49 66 66 66 60 63 55 49 66 66 66 60 61 57 49 66 66 61 57 42 45 61 66 66 61 55 49 66 61 57 42 42 49 55 61 61 57 42 42 45 61 66 66 61 57 42 42 45 61 66 66 61 66 66 61 57 42 45 61 66 66 61 57 42 45 61 66 66 61 57 42 42 49 55 64 66 66 61 55 61 66 61 55 61 66 61 57 42 49 55 64 66 66 61 55 66 61 55 66 61 55 66 61 57 66 61 55 66 66 61 57 66 61 55 66 61 55 66 61 55 66 61 55 64 61 61 66 61 55 64 61 61 61 60 61 61 61 61 61 61 61 61 61 61	Limit Level Date and Time 30/5/2022 08:42 30/5/2022 09:42 30/5/2022 10:42 30/5/2022 11:42 30/5/2022 13:42 30/5/2022 13:42 30/5/2022 13:42 30/5/2022 13:42 30/5/2022 13:42 30/5/2022 15:42 30/5/2022 13:42 30/5/2022 13:42 30/5/2022 13:42 30/5/2022 13:42 30/5/2022 13:42 30/5/2022 21:42 30/5/2022 21:42 30/5/2022 21:42 30/5/2022 21:42 30/5/2022 21:42 30/5/2022 21:42 31/5/2022 01:42 31/5/2022 01:42 31/5/2022 01:42 31/5/2022 01:42 31/5/2022 01:42 31/5/2022 01:42 31/5/2022 01:42 31/5/2022 01:42 31/5/2022 01:42 31/5/2022 01:42 31/5/2022 01:42 31/5/2022 01:42 31/5/2022 01:42 31/5/2022 01:42 31/5/2022 01:42 31/5/2022 01:42 31/5/2022 01:42 <t< td=""><td>260 TSP Concentration (µg/m³) 49 50 47 47 47 47 47 49 47 45 49 47 45 49 49 47 45 49 49 49 47 45 49 49 49 40 42 40 42</td></t<>	260 TSP Concentration (µg/m³) 49 50 47 47 47 47 47 49 47 45 49 47 45 49 49 47 45 49 49 49 47 45 49 49 49 40 42 40 42
Action Level Limit Level 24/5/2022 07:39 24/5/2022 08:39 24/5/2022 08:39 24/5/2022 10:39 24/5/2022 11:39 24/5/2022 11:39 24/5/2022 13:39 24/5/2022 15:39 24/5/2022 16:39 24/5/2022 17:39 24/5/2022 17:39 24/5/2022 19:39 24/5/2022 21:39 24/5/2022 21:39 24/5/2022 21:39 24/5/2022 21:39 24/5/2022 21:39 24/5/2022 21:39 24/5/2022 01:39 25/5/2022 01:39 25/5/2022 01:39 25/5/2022 03:39 25/5/2022 05:39	260 TSP Concentration (μg/m³) 43 60 57 51 58 51 45 61 66 60 63 55 49 66 61 57 42 49 55 64 61 61 61 57 42 49 55 64 61 60 72	Limit Level Date and Time 30/5/2022 08:42 30/5/2022 09:42 30/5/2022 10:42 30/5/2022 11:42 30/5/2022 11:42 30/5/2022 13:42 30/5/2022 13:42 30/5/2022 13:42 30/5/2022 16:42 30/5/2022 16:42 30/5/2022 16:42 30/5/2022 16:42 30/5/2022 19:42 30/5/2022 21:42 30/5/2022 21:42 30/5/2022 21:42 30/5/2022 21:42 30/5/2022 21:42 30/5/2022 21:42 30/5/2022 21:42 30/5/2022 21:42 31/5/2022 01:42 31/5/2022 01:42 31/5/2022 01:42 31/5/2022 01:42 31/5/2022 01:42 31/5/2022 01:42 31/5/2022 01:42 31/5/2022 01:42 31/5/2022 01:42 31/5/2022 01:42 31/5/2022 01:42 31/5/2022 01:42 31/5/2022 01:42 31/5/2022 01:42 31/5/2022 01:42 31/5/2022 01:42 31/5/2022 01:42 <t< td=""><td>260 TSP Concentration (µg/m³) 49 50 47 47 47 47 47 49 47 45 49 49 47 45 49 49 49 47 45 49 49 49 40 40 42 40 40 42 45</td></t<>	260 TSP Concentration (µg/m³) 49 50 47 47 47 47 47 49 47 45 49 49 47 45 49 49 49 47 45 49 49 49 40 40 42 40 40 42 45
Action Level Limit Level 24/5/2022 07:39 24/5/2022 08:39 24/5/2022 08:39 24/5/2022 10:39 24/5/2022 11:39 24/5/2022 11:39 24/5/2022 11:39 24/5/2022 15:39 24/5/2022 15:39 24/5/2022 16:39 24/5/2022 16:39 24/5/2022 16:39 24/5/2022 10:39 24/5/2022 20:39 24/5/2022 20:39 25/5/2022 01:39 25/5/2022 01:39 25/5/2022 03:39 25/5/2022 03:39 25/5/2022 03:39 25/5/2022 05:39 25/5/2022 05:39	260 TSP Concentration (μg/m³) 43 60 57 51 58 51 45 61 66 60 63 55 49 66 61 57 42 49 55 64 61 61 57 42 49 55 64 61 57 53 55 55 55 55 55 55 55 55 55	Limit Level Date and Time 30/5/2022 08:42 30/5/2022 09:42 30/5/2022 10:42 30/5/2022 10:42 30/5/2022 11:42 30/5/2022 11:42 30/5/2022 11:42 30/5/2022 11:42 30/5/2022 11:42 30/5/2022 11:42 30/5/2022 11:42 30/5/2022 11:42 30/5/2022 11:42 30/5/2022 11:42 30/5/2022 11:42 30/5/2022 11:42 30/5/2022 11:42 30/5/2022 11:42 30/5/2022 11:42 30/5/2022 11:42 30/5/2022 11:42 30/5/2022 21:42 30/5/2022 21:42 30/5/2022 12:42 31/5/2022 01:42 31/5/2022 01:42 31/5/2022 01:42 31/5/2022 01:42 31/5/2022 01:42 31/5/2022 01:42 31/5/2022 01:42 31/5/2022 01:42 31/5/2022 01:42 31/5/2022 01:42 31/5/2022 01:42 31/5/2022 01:42 31/5/2022 01:42 31/5/2022 01:42 <t< td=""><td>260 TSP Concentration (µg/m³) 49 50 47 47 50 47 47 49 47 45 49 49 49 49 47 45 49 49 49 49 40 42 40 40 42 45 45 45 45 45</td></t<>	260 TSP Concentration (µg/m³) 49 50 47 47 50 47 47 49 47 45 49 49 49 49 47 45 49 49 49 49 40 42 40 40 42 45 45 45 45 45

NOD 03-2018 Road Widening and Retrofitting Noise Barriers on Tai Po Road (Sha Tin Section)

24-hour TSP Impact Monitoring Result for

Date and Time TSP Concentration (µg/m³) 18/5/2022 07:49 38 18/5/2022 08:49 42 18/5/2022 09:49 40 18/5/2022 10:49 39 18/5/2022 11:49 42 18/5/2022 12:49 39 18/5/2022 13:49 39 18/5/2022 14:49 38 18/5/2022 15:49 39 18/5/2022 16:49 46 18/5/2022 17:49 43 18/5/2022 18:49 45 18/5/2022 19:49 42 18/5/2022 20:49 18/5/2022 21:49 43 42 18/5/2022 22:49 39 18/5/2022 23:49 40 19/5/2022 00:49 40 19/5/2022 01:49 39 19/5/2022 02:49 42 43 19/5/2022 03:49 19/5/2022 04:49 19/5/2022 05:49 39 43 19/5/2022 06:49 40 41 Average Action Level 168 Limit Level 260


2. The Impact Air Monitoring Stations to be monitored should be selected based on the prevailing wind direction and their proximity to the active construction works.

Date and Time	TSP Concentration (µg/m ³)	Date and Time	TSP Concentration (µg/m ³
6/5/2022 08:31	44	12/5/2022 07:38	42
6/5/2022 09:31	50	12/5/2022 08:38	41
6/5/2022 10:31	50	12/5/2022 09:38	46
6/5/2022 11:31	51	12/5/2022 10:38	49
6/5/2022 12:31	51	12/5/2022 11:38	46
6/5/2022 13:31	47	12/5/2022 12:38	43
6/5/2022 13:31	45	12/5/2022 12:38	43
6/5/2022 15:31	45	12/5/2022 14:38	40
6/5/2022 16:31	39	12/5/2022 15:38	48
6/5/2022 17:31	41	12/5/2022 16:38	46
6/5/2022 18:31	41	12/5/2022 17:38	43
6/5/2022 19:31	50	12/5/2022 18:38	43
6/5/2022 20:31	42	12/5/2022 19:38	46
6/5/2022 21:31	42	12/5/2022 20:38	46
6/5/2022 22:31	42	12/5/2022 21:38	43
6/5/2022 23:31	41	12/5/2022 22:38	42
7/5/2022 00:31	41	12/5/2022 23:38	43
7/5/2022 01:31	45	13/5/2022 00:38	45
7/5/2022 02:31	45	13/5/2022 01:38	45
7/5/2022 03:31	41	13/5/2022 02:38	48
7/5/2022 04:31	50	13/5/2022 03:38	51
7/5/2022 05:31	50	13/5/2022 04:38	45
7/5/2022 06:31	47	13/5/2022 05:38	43
7/5/2022 07:31	45	13/5/2022 05:38	40
Average	45	Average	45
Action Level	171	Action Level	171
Limit Level	260	Limit Level	260
Limit Level	260	Limit Level	260
Limit Level Date and Time 24/5/2022 07:50	260 TSP Concentration (μg/m³)	Limit Level Date and Time 30/5/2022 08:56	260 TSP Concentration (µg/m³
Limit Level Date and Time 24/5/2022 07:50 24/5/2022 08:50	260 TSP Concentration (µg/m³) 62	Limit Level Date and Time 30/5/2022 08:56 30/5/2022 09:56	260 TSP Concentration (μg/m ³ 43
Limit Level	260 TSP Concentration (µg/m ³) 62 64 62 62	Limit Level Date and Time 30/5/2022 08:56 30/5/2022 09:56 30/5/2022 10:56	260 TSP Concentration (μg/m ³ 43 43 45
Limit Level Date and Time 24/5/2022 07:50 24/5/2022 08:50 24/5/2022 09:50 24/5/2022 10:50	260 TSP Concentration (µg/m³) 62 64 62 35	Limit Level Date and Time 30/5/2022 08:56 30/5/2022 09:56 30/5/2022 10:56 30/5/2022 11:56	260 TSP Concentration (µg/m ³ 43 43 45 45 45
Limit Level	260 TSP Concentration (μg/m³) 62 64 62 35 41	Limit Level Date and Time 30/5/2022 08:56 30/5/2022 09:56 30/5/2022 10:56 30/5/2022 11:56 30/5/2022 12:56	260 TSP Concentration (µg/m ³ 43 43 45 45 48
Limit Level 24/5/2022 07:50 24/5/2022 08:50 24/5/2022 10:50 24/5/2022 10:50 24/5/2022 11:50 24/5/2022 12:50	260 TSP Concentration (μg/m³) 62 64 62 35 41 46	Limit Level Date and Time 30/5/2022 08:56 30/5/2022 09:56 30/5/2022 10:56 30/5/2022 11:56 30/5/2022 12:56 30/5/2022 13:56	260 TSP Concentration (µg/m³ 43 43 45 45 45 48 48
Limit Level	260 TSP Concentration (μg/m³) 62 64 62 35 41 46 49	Limit Level Date and Time 30/5/2022 08:56 30/5/2022 10:56 30/5/2022 10:56 30/5/2022 11:56 30/5/2022 12:56 30/5/2022 13:56 30/5/2022 13:56 30/5/2022 14:56	260 TSP Concentration (μg/m ³ 43 43 45 45 45 48 48 48 48
Limit Level	260 TSP Concentration (µg/m³) 62 64 62 35 41 46 49 56	Limit Level Date and Time 30/5/2022 08:56 30/5/2022 09:56 30/5/2022 10:56 30/5/2022 11:56 30/5/2022 12:56 30/5/2022 13:56 30/5/2022 14:56 30/5/2022 15:56	260 TSP Concentration (μg/m ³ 43 45 45 45 48 48 48 51
Limit Level 24/5/2022 07:50 24/5/2022 08:50 24/5/2022 09:50 24/5/2022 10:50 24/5/2022 12:50 24/5/2022 12:50 24/5/2022 13:50 24/5/2022 13:50 24/5/2022 13:50	260 TSP Concentration (µg/m³) 62 64 62 35 41 46 49 56 52	Limit Level Date and Time 30/5/2022 08:56 30/5/2022 09:56 30/5/2022 10:56 30/5/2021 11:56 30/5/2022 11:56 30/5/2022 13:56 30/5/2022 15:56 30/5/2022 15:56 30/5/2022 16:56	260 TSP Concentration (µg/m ³ 43 43 45 45 45 48 48 48 48 51 52
Limit Level 24/5/2022 07:50 24/5/2022 09:50 24/5/2022 09:50 24/5/2022 10:50 24/5/2022 11:50 24/5/2022 12:50 24/5/2022 13:50 24/5/2022 15:50 24/5/2022 16:50	260 TSP Concentration (μg/m³) 62 64 62 35 41 46 49 56 52 45	Limit Level Date and Time 30/5/2022 08:56 30/5/2022 09:56 30/5/2022 10:56 30/5/2022 11:56 30/5/2022 12:56 30/5/2022 13:56 30/5/2022 14:56 30/5/2022 15:56 30/5/2022 15:56 30/5/2022 16:56 30/5/2022 17:56	260 TSP Concentration (µg/m ³ 43 45 45 45 48 48 48 51 52 52 52
Limit Level 24/5/2022 07:50 24/5/2022 07:50 24/5/2022 07:50 24/5/2022 07:50 24/5/2022 10:50 24/5/2022 12:50 24/5/2022 12:50 24/5/2022 13:50 24/5/2022 16:50 24/5/2022 16:50 24/5/2022 17:50	260 TSP Concentration (μg/m³) 62 64 62 35 41 46 49 56 52 45 53	Limit Level Date and Time 30/5/2022 08:56 30/5/2022 09:56 30/5/2022 10:56 30/5/2022 11:56 30/5/2022 12:56 30/5/2022 13:56 30/5/2022 14:56 30/5/2022 16:56 30/5/2022 16:56 30/5/2022 17:56 30/5/2022 17:56 30/5/2022 17:56 30/5/2022 17:56 30/5/2022 17:56 30/5/2022 17:56 30/5/2022 17:56 30/5/2022 17:56 30/5/2022 17:56 30/5/2022 17:56 30/5/2022 17:56 30/5/2022 17:56	260 TSP Concentration (μg/m ³ 43 43 45 45 48 48 48 48 51 52 52 51
Limit Level	260 TSP Concentration (µg/m³) 62 64 62 35 41 46 49 56 52 45 53 56	Limit Level Date and Time 30/5/2022 08:56 30/5/2022 09:56 30/5/2022 10:56 30/5/2022 11:56 30/5/2022 12:56 30/5/2022 13:56 30/5/2022 13:56 30/5/2022 15:56 30/5/2022 15:56 30/5/2022 15:56 30/5/2022 17:56 30/5/2022 17:56 30/5/2022 18:56 30/5/2022 18:56 30/5/2022 18:56 30/5/2022 18:56 30/5/2022 19:56	260 TSP Concentration (μg/m ³ 43 45 45 45 48 48 48 51 52 52 51 49
Limit Level 24/5/2022 07:50 24/5/2022 08:50 24/5/2022 08:50 24/5/2022 10:50 24/5/2022 11:50 24/5/2022 12:50 24/5/2022 13:50 24/5/2022 13:50 24/5/2022 13:50 24/5/2022 18:50 24/5/2022 18:50 24/5/2022 18:50	260 TSP Concentration (µg/m³) 62 64 62 35 41 46 49 56 52 45 53 56 57	Limit Level Date and Time 30/5/2022 08:56 30/5/2022 09:56 30/5/2022 10:56 30/5/2022 11:56 30/5/2022 12:56 30/5/2022 13:56 30/5/2022 14:56 30/5/2022 15:56 30/5/2022 15:56 30/5/2022 17:56 30/5/2022 18:56 30/5/2022 19:56 30/5/2022 19:56 30/5/2022 19:56 30/5/2022 20:56	260 TSP Concentration (μg/m ³ 43 45 45 45 48 48 48 51 52 52 52 51 49 51
Limit Level 24/5/2022 07:50 24/5/2022 08:50 24/5/2022 08:50 24/5/2022 10:50 24/5/2022 12:50 24/5/2022 12:50 24/5/2022 13:50 24/5/2022 13:50 24/5/2022 13:50 24/5/2022 13:50 24/5/2022 19:50 24/5/2022 19:50 24/5/2022 19:50 24/5/2022 19:50	260 TSP Concentration (µg/m³) 62 64 62 35 41 46 49 56 52 45 53 56 57 52	Limit Level Date and Time 30/5/2022 09:56 30/5/2022 09:56 30/5/2022 10:56 30/5/2021 10:56 30/5/2022 11:56 30/5/2022 13:56 30/5/2022 13:56 30/5/2022 15:56 30/5/2022 16:56 30/5/2022 16:56 30/5/2022 18:56 30/5/2022 18:56 30/5/2022 19:56 30/5/2022 20:56 30/5/2022 20:56 30/5/2022 21:56	260 TSP Concentration (µg/m ³ 43 45 45 45 48 48 48 48 51 52 52 51 49 51 51
Limit Level 24/5/2022 07:50 24/5/2022 08:50 24/5/2022 08:50 24/5/2022 10:50 24/5/2022 11:50 24/5/2022 12:50 24/5/2022 13:50 24/5/2022 13:50 24/5/2022 13:50 24/5/2022 18:50 24/5/2022 18:50 24/5/2022 18:50	260 TSP Concentration (µg/m³) 62 64 62 35 41 46 49 56 52 45 53 56 57	Limit Level Date and Time 30/5/2022 08:56 30/5/2022 09:56 30/5/2022 10:56 30/5/2022 11:56 30/5/2022 12:56 30/5/2022 13:56 30/5/2022 14:56 30/5/2022 15:56 30/5/2022 15:56 30/5/2022 17:56 30/5/2022 18:56 30/5/2022 19:56 30/5/2022 19:56 30/5/2022 19:56 30/5/2022 20:56	260 TSP Concentration (μg/m ³ 43 45 45 45 48 48 48 51 52 52 52 51 49 51
Limit Level 24/5/2022 07:50 24/5/2022 08:50 24/5/2022 08:50 24/5/2022 10:50 24/5/2022 12:50 24/5/2022 12:50 24/5/2022 13:50 24/5/2022 13:50 24/5/2022 13:50 24/5/2022 13:50 24/5/2022 19:50 24/5/2022 19:50 24/5/2022 19:50 24/5/2022 19:50	260 TSP Concentration (µg/m³) 62 64 62 35 41 46 49 56 52 45 53 56 57 52	Limit Level Date and Time 30/5/2022 09:56 30/5/2022 09:56 30/5/2022 10:56 30/5/2021 10:56 30/5/2022 11:56 30/5/2022 13:56 30/5/2022 13:56 30/5/2022 15:56 30/5/2022 16:56 30/5/2022 16:56 30/5/2022 18:56 30/5/2022 18:56 30/5/2022 19:56 30/5/2022 20:56 30/5/2022 20:56 30/5/2022 21:56	260 TSP Concentration (µg/m ³ 43 45 45 45 48 48 48 48 51 52 52 51 49 51 51
Limit Level 24/5/2022 07:50 24/5/2022 09:50 24/5/2022 09:50 24/5/2022 10:50 24/5/2022 11:50 24/5/2022 12:50 24/5/2022 13:50 24/5/2022 14:50 24/5/2022 14:50 24/5/2022 14:50 24/5/2022 19:50 24/5/2022 19:50 24/5/2022 20:50 24/5/2022 20:50	260 TSP Concentration (µg/m³) 62 64 62 35 41 46 49 56 52 45 53 56 57 52 49	Limit Level Date and Time 30/5/2022 08:56 30/5/2022 09:56 30/5/2022 10:56 30/5/2022 11:56 30/5/2022 12:56 30/5/2022 13:56 30/5/2022 14:56 30/5/2022 15:56 30/5/2022 16:56 30/5/2022 16:56 30/5/2022 17:56 30/5/2022 18:56 30/5/2022 19:56 30/5/2022 19:56 30/5/2022 19:56 30/5/2022 19:56 30/5/2022 10:56 30/5/2022 19:56 30/5/2022 20:56 30/5/2022 21:56 30/5/2022 20:56	260 TSP Concentration (µg/m ³ 43 45 45 48 48 48 51 52 52 51 49 51 51 51
Limit Level 24/5/2022 07:50 24/5/2022 08:50 24/5/2022 08:50 24/5/2022 10:50 24/5/2022 12:50 24/5/2022 12:50 24/5/2022 13:50 24/5/2022 21:50 24/5/2022	260 TSP Concentration (μg/m³) 62 64 62 35 41 46 49 56 52 45 53 56 57 52 49 62	Limit Level Date and Time 30/5/2022 08:56 30/5/2022 09:56 30/5/2022 10:56 30/5/2022 11:56 30/5/2022 13:56 30/5/2022 13:56 30/5/2022 13:56 30/5/2022 15:56 30/5/2022 16:56 30/5/2022 17:56 30/5/2022 18:56 30/5/2022 18:56 30/5/2022 19:56 30/5/2022 19:56 30/5/2022 19:56 30/5/2022 19:56 30/5/2022 19:56 30/5/2022 21:56 30/5/2022 22:56 30/5/2022 23:56	260 TSP Concentration (µg/m ³ 43 45 45 48 48 48 48 51 52 52 52 51 49 51 51 51 49
Limit Level 24/5/2022 07:50 24/5/2022 08:50 24/5/2022 08:50 24/5/2022 08:50 24/5/2022 10:50 24/5/2022 12:50 24/5/2022 13:50 24/5/2022 23:50	260 TSP Concentration (µg/m³) 62 64 62 35 41 46 49 56 52 45 53 56 57 52 49 62 50	Limit Level Date and Time 30/5/2022 08:56 30/5/2022 09:56 30/5/2022 10:56 30/5/2022 11:56 30/5/2022 13:56 30/5/2022 14:56 30/5/2022 14:56 30/5/2022 15:56 30/5/2022 15:56 30/5/2022 17:56 30/5/2022 18:56 30/5/2022 19:56 30/5/2022 19:56 30/5/2022 19:56 30/5/2022 20:56 30/5/2022 20:56 30/5/2022 23:56 31/5/2022 03:56	260 TSP Concentration (μg/m ³ 43 45 45 48 48 48 51 52 52 51 49 51 51 51 49 48 48
Limit Level 24/5/2022 07:50 24/5/2022 08:50 24/5/2022 08:50 24/5/2022 10:50 24/5/2022 11:50 24/5/2022 13:50 24/5/2022 13:50 24/5/2022 13:50 24/5/2022 13:50 24/5/2022 13:50 24/5/2022 18:50 24/5/2022 18:50 24/5/2022 19:50 24/5/2022 19:50 24/5/2022 21:50 24/5/2022 22:50 24/5/2022 22:50 25/5/2022 00:50	260 TSP Concentration (µg/m³) 62 64 62 35 41 46 49 56 52 45 53 56 57 52 49 62 50 49	Limit Level Date and Time 30/5/2022 09:56 30/5/2022 09:56 30/5/2022 10:56 30/5/2022 11:56 30/5/2022 12:56 30/5/2022 13:56 30/5/2022 13:56 30/5/2022 14:56 30/5/2022 14:56 30/5/2022 15:56 30/5/2022 18:56 30/5/2022 19:56 30/5/2022 20:56 30/5/2022 20:56 30/5/2022 20:56 30/5/2022 23:56 31/5/2022 01:56 31/5/2022 01:56 31/5/2022 02:56	260 TSP Concentration (µg/m ³ 43 45 45 45 48 48 48 51 52 52 51 49 51 51 51 51 49 48 48 48 49 51 51 49 51 51 49 51 51 51 49 51 51 51 51 51 51 52 52 51 52 52 51 52 52 51 52 52 51 52 52 53 54 54 55 55 55 55 55 55 55 55
Limit Level 24/5/2022 07:50 24/5/2022 08:50 24/5/2022 08:50 24/5/2022 10:50 24/5/2022 12:50 24/5/2022 12:50 24/5/2022 12:50 24/5/2022 12:50 24/5/2022 12:50 24/5/2022 12:50 24/5/2022 12:50 24/5/2022 21:50 24/5/2022 21:50 24/5/2022 21:50 24/5/2022 21:50 24/5/2022 21:50 24/5/2022 21:50 25/5/2022 01:50 25/5/202 25/5/202 25/5/202 25/5/202 25/5/202 25/5/202 25/5/202 25/	260 TSP Concentration (μg/m³) 62 64 62 35 41 46 49 56 52 45 53 56 57 52 49 62 50 49 62 50 49 57 55	Limit Level Date and Time 30/5/2022 08:56 30/5/2022 09:56 30/5/2022 10:56 30/5/2022 11:56 30/5/2022 13:56 30/5/2022 13:56 30/5/2022 13:56 30/5/2022 15:56 30/5/2022 15:56 30/5/2022 15:56 30/5/2022 17:56 30/5/2022 17:56 30/5/2022 17:56 30/5/2022 17:56 30/5/2022 17:56 30/5/2022 12:56 30/5/2022 20:56 30/5/2022 21:56 30/5/2022 21:56 30/5/2022 21:56 30/5/2022 21:56 30/5/2022 21:56 30/5/2022 21:56 30/5/2022 21:56 30/5/2022 21:56 30/5/2022 21:56 30/5/2022 21:56 31/5/2022 01:56 31/5/2022 01:56 31/5/2022 02:56 31/5/2022 03:56	260 TSP Concentration (µg/m ³ 43 45 45 48 48 48 48 51 52 52 51 49 51 51 51 51 49 49 49 51 51 51 49 49 51 51 51 49 48 48 48 48 48 49 51 52 52 51 49 51 51 51 51 51 51 51 51 51 51
Limit Level 24/5/2022 07:50 24/5/2022 08:50 24/5/2022 08:50 24/5/2022 10:50 24/5/2022 12:50 24/5/2022 12:50 24/5/2022 12:50 24/5/2022 13:50 24/5/2022 17:50 24/5/2022 17:50 24/5/2022 17:50 24/5/2022 17:50 24/5/2022 21:50 24/5/2022 21:50 24/5/2022 21:50 24/5/2022 21:50 24/5/2022 21:50 24/5/2022 21:50 24/5/2022 21:50 24/5/2022 21:50 24/5/2022 21:50 25/5/2022 01:50 25/5/2022 02:50 25/5/202 25/5/202 25/5/202 25/5/202 25/5/202 25/5/202 25/5/202 25/	260 TSP Concentration (µg/m³) 62 64 62 35 41 46 49 56 52 45 53 56 57 52 49 62 50 49 55 49	Limit Level Date and Time 30/5/2022 08:56 30/5/2022 09:56 30/5/2022 10:56 30/5/2022 11:56 30/5/2022 13:56 30/5/2022 13:56 30/5/2022 13:56 30/5/2022 13:56 30/5/2022 13:56 30/5/2022 13:56 30/5/2022 13:56 30/5/2022 13:56 30/5/2022 13:56 30/5/2022 13:56 30/5/2022 13:56 30/5/2022 13:56 30/5/2022 13:56 30/5/2022 13:56 30/5/2022 13:56 30/5/2022 13:56 30/5/2022 13:56 30/5/2022 13:56 30/5/2022 13:56 30/5/2022 23:56 31/5/2022 03:56 31/5/2022 03:56 31/5/2022 03:56 31/5/2022 03:56 31/5/2022 03:56 31/5/2022 03:56 31/5/2022 03:56 31/5/2022 04:56	260 TSP Concentration (μg/m ³ 43 45 45 48 48 48 48 51 52 52 51 49 51 51 51 51 49 48 48 43 43 43
Limit Level 24/5/2022 07:50 24/5/2022 08:50 24/5/2022 08:50 24/5/2022 10:50 24/5/2022 11:50 24/5/2022 12:50 24/5/2022 13:50 24/5/2022 13:50 24/5/2022 13:50 24/5/2022 13:50 24/5/2022 13:50 24/5/2022 13:50 24/5/2022 13:50 24/5/2022 13:50 24/5/2022 13:50 24/5/2022 13:50 24/5/2022 13:50 24/5/2022 13:50 24/5/2022 13:50 24/5/2022 13:50 24/5/2022 13:50 24/5/2022 13:50 25/5/2022 03:50 25/5/202 25/5/202	260 TSP Concentration (µg/m³) 62 64 62 35 41 46 49 56 52 45 53 56 57 52 49 62 50 49 57 55 49 43	Limit Level Date and Time 30/5/2022 08:56 30/5/2022 09:56 30/5/2022 10:56 30/5/2022 11:56 30/5/2022 13:56 30/5/2022 13:56 30/5/2022 13:56 30/5/2022 14:56 30/5/2022 13:56 30/5/2022 15:56 30/5/2022 17:56 30/5/2022 18:56 30/5/2022 19:56 30/5/2022 19:56 30/5/2022 19:56 30/5/2022 19:56 30/5/2022 19:56 30/5/2022 19:56 30/5/2022 19:56 30/5/2022 19:56 30/5/2022 19:56 31/5/2022 00:56 31/5/2022 00:56 31/5/2022 03:56 31/5/2022 03:56 31/5/2022 03:56 31/5/2022 03:56 31/5/2022 03:56	260 TSP Concentration (µg/m ³ 43 45 45 48 48 48 48 51 52 52 51 49 51 51 51 51 49 49 48 45 43 43 43 43
Limit Level 24/5/2022 07:50 24/5/2022 08:50 24/5/2022 08:50 24/5/2022 10:50 24/5/2022 13:50 24/5/2022 13:50 24/5/2022 13:50 24/5/2022 13:50 24/5/2022 13:50 24/5/2022 13:50 24/5/2022 13:50 24/5/2022 13:50 24/5/2022 13:50 24/5/2022 13:50 24/5/2022 13:50 24/5/2022 23:50 24/5/2022 23:50 25/5/2022 03:50 25	260 TSP Concentration (µg/m³) 62 64 62 35 41 46 49 56 52 45 53 56 57 52 49 62 50 49 62 50 49 57 55 49 49 57 55 49 43 45	Limit Level Date and Time 30/5/2022 09:56 30/5/2022 09:56 30/5/2022 10:56 30/5/2022 11:56 30/5/2022 12:56 30/5/2022 13:56 30/5/2022 14:56 30/5/2022 15:56 31/5/2022 00:56 31/5/2022 00:56 31/5/2022 05:56 31/5/2022 05:56 31/5/2022 05:56 31/5/2022 05:56 31/5/2022 05:56 31/5/2022 05:56 31/5/2022 05:56 31/5/2022 05:56 31/5/2022 05:56 <t< td=""><td>260 TSP Concentration (µg/m³ 43 45 45 45 48 48 48 51 52 52 51 49 51 51 51 51 49 51 51 49 48 48 43 43 43 43 43 43 43 43 43</td></t<>	260 TSP Concentration (µg/m ³ 43 45 45 45 48 48 48 51 52 52 51 49 51 51 51 51 49 51 51 49 48 48 43 43 43 43 43 43 43 43 43
Limit Level 24/5/2022 07:50 24/5/2022 08:50 24/5/2022 08:50 24/5/2022 10:50 24/5/2022 12:50 24/5/2022 12:50 24/5/2022 13:50 24/5/2022 13:50 24/5/2022 16:50 24/5/2022 16:50 24/5/2022 16:50 24/5/2022 16:50 24/5/2022 20:50 24/5/2022 20:50 25/5/2022 00:50 25	260 TSP Concentration (µg/m³) 62 64 62 35 41 46 49 56 52 45 53 56 57 52 49 62 50 49 62 50 49 57 55 49 49 57 55 49 49 57 55 49 49 57 55 49 49 57 55 49 52 49 52 53 52 52 52 52 52 52 52 52 52 52	Limit Level Date and Time 30/5/2022 09:56 30/5/2022 09:56 30/5/2022 10:56 30/5/2022 11:56 30/5/2022 12:56 30/5/2022 13:56 30/5/2022 14:56 30/5/2022 15:56 31/5/2022 00:56 31/5/2022 00:56 31/5/2022 03:56 31/5/2022 04:56 31/5/2022 05:56 31/5/2022 05:56 31/5/2022 05:56 31/5/2022 05:56 31/5/2022 05:56 31/5/2022 05:56 31/5/2022 05:56 <t< td=""><td>260 TSP Concentration (µg/m³ 43 45 45 48 48 48 48 48 51 52 52 51 49 51 51 51 51 51 49 49 49 51 51 51 51 49 48 48 43 43 43 43 43 43 43 45 45 45 45 45 48 48 48 48 48 48 48 48 48 48</td></t<>	260 TSP Concentration (µg/m ³ 43 45 45 48 48 48 48 48 51 52 52 51 49 51 51 51 51 51 49 49 49 51 51 51 51 49 48 48 43 43 43 43 43 43 43 45 45 45 45 45 48 48 48 48 48 48 48 48 48 48
Limit Level 24/5/2022 07:50 24/5/2022 08:50 24/5/2022 08:50 24/5/2022 10:50 24/5/2022 12:50 24/5/2022 12:50 24/5/2022 13:50 24/5/2022 13:50 24/5/2022 13:50 24/5/2022 13:50 24/5/2022 13:50 24/5/2022 13:50 24/5/2022 13:50 24/5/2022 21:50 24/5/2022 21:50 24/5/2022 21:50 24/5/2022 21:50 24/5/2022 21:50 24/5/2022 21:50 24/5/2022 21:50 24/5/2022 21:50 25/5/2022 01:50 25/5/2022 01:50 25/5/2022 01:50 25/5/2022 01:50 25/5/2022 02:50 25/5/2022 03:50 25/5/2022 06:50 25/5/2022 06:50 25/5/2022 06:50 25/5/2022 06:50 25/5/2022 06:50	260 TSP Concentration (µg/m³) 62 64 62 35 41 46 49 56 52 45 53 56 57 52 49 62 50 49 62 50 49 62 50 49 55 49 43 43 45 55 49 55 55 49 55 55 49 55 55 49 55 55 55 55 55 55 55 55 55 5	Limit Level Date and Time 30/5/2022 08:56 30/5/2022 01:56 30/5/2022 11:56 30/5/2022 13:56 30/5/2022 13:56 30/5/2022 13:56 30/5/2022 13:56 30/5/2022 13:56 30/5/2022 13:56 30/5/2022 13:56 30/5/2022 13:56 30/5/2022 13:56 30/5/2022 13:56 30/5/2022 13:56 30/5/2022 13:56 30/5/2022 13:56 30/5/2022 13:56 30/5/2022 13:56 30/5/2022 23:56 31/5/2022 03:56 31/5/2020 00:50 31/5/2022 03:56 31/5/2022 03:56 31	260 TSP Concentration (µg/m ³ 43 45 45 48 48 48 48 51 52 52 51 49 51 51 51 51 51 51 49 48 43 43 43 43 43 43 45 45 47
Limit Level 24/5/2022 07:50 24/5/2022 08:50 24/5/2022 08:50 24/5/2022 10:50 24/5/2022 12:50 24/5/2022 12:50 24/5/2022 13:50 24/5/2022 13:50 24/5/2022 16:50 24/5/2022 16:50 24/5/2022 16:50 24/5/2022 16:50 24/5/2022 20:50 24/5/2022 20:50 25/5/2022 00:50 25	260 TSP Concentration (µg/m³) 62 64 62 35 41 46 49 56 52 45 53 56 57 52 49 62 50 49 62 50 49 57 55 49 49 57 55 49 49 57 55 49 49 57 55 49 43 53 54 53 52 49 52 52 52 52 53 52 52 52 52 52 52 52 52 52 52	Limit Level Date and Time 30/5/2022 09:56 30/5/2022 09:56 30/5/2022 10:56 30/5/2022 11:56 30/5/2022 12:56 30/5/2022 13:56 30/5/2022 14:56 30/5/2022 15:56 31/5/2022 00:56 31/5/2022 00:56 31/5/2022 03:56 31/5/2022 04:56 31/5/2022 05:56 31/5/2022 05:56 31/5/2022 05:56 31/5/2022 05:56 31/5/2022 05:56 31/5/2022 05:56 31/5/2022 05:56 <t< td=""><td>260 TSP Concentration (µg/m³ 43 45 45 48 48 48 48 48 51 52 52 51 49 51 51 51 51 51 49 49 49 51 51 51 49 48 43 43 43 43 43 43 43 45 45 45 45 45 45 45 48 48 48 48 48 48 48 48 48 48</td></t<>	260 TSP Concentration (µg/m ³ 43 45 45 48 48 48 48 48 51 52 52 51 49 51 51 51 51 51 49 49 49 51 51 51 49 48 43 43 43 43 43 43 43 45 45 45 45 45 45 45 48 48 48 48 48 48 48 48 48 48

24-hour TSP Impact Monitoring Result for NOD 03-2018 Road Widening and Retrofitting Noise Barriers on Tai Po Road (Sha Tin Section)

1. Actual monitoring may be subjected to change due to any safety concern or adverse weather condition.
 2. The Impact Air Monitoring Stations to be monitored should be selected based on the prevailing wind direction and their proximity to the active construction works.

· · · · · · · · · · · · · · · · · · ·	
Date and Time	TSP Concentration (µg/m ³)
18/5/2022 07:40	39
18/5/2022 08:40	39
18/5/2022 09:40	42
18/5/2022 10:40	42
18/5/2022 11:40	39
18/5/2022 12:40	36
18/5/2022 13:40	39
18/5/2022 14:40	42
18/5/2022 15:40	45
18/5/2022 16:40	46
18/5/2022 17:40	42
18/5/2022 18:40	46
18/5/2022 19:40	45
18/5/2022 20:40	43
18/5/2022 21:40	43
18/5/2022 22:40	42
18/5/2022 23:40	42
19/5/2022 00:40	39
19/5/2022 01:40	36
19/5/2022 02:40	39
19/5/2022 03:40	40
19/5/2022 04:40	43
19/5/2022 05:40	43
19/5/2022 06:40	39
Average	41
Action Level	171
Limit Level	260



22.War

29-Mar

_

05-APT

- Action Level

Date

22.00

19-201

03.11.24

26 APT

10:May

Limit Level

17.1.1.24

24,10,84 31,10,84

15 Mar

0

01,xex

095ED

15-Feb

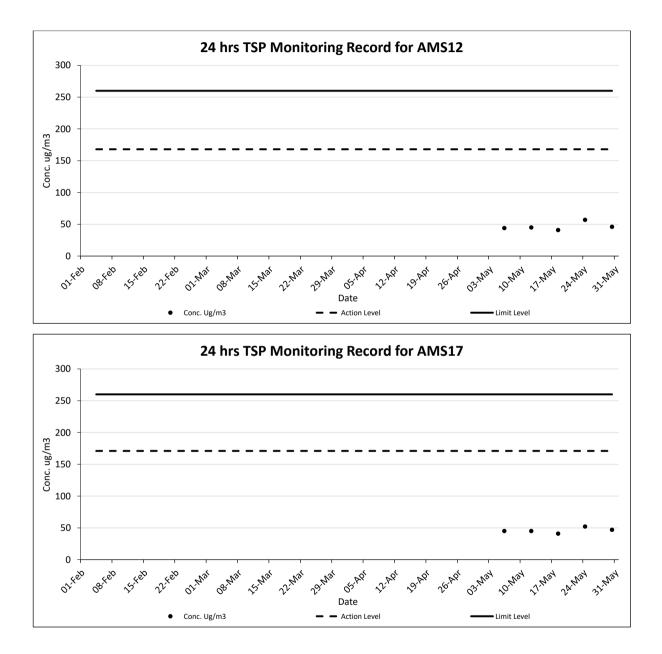
22.400

•

01-11/21

Conc. Ug/m3

08-Mat



Fugro Development Centre, 5 Lok Yi Street, Tai Lam, Tuen Mun, N.T., Hong Kong. Tel : +852 2450 8233 Fax : +852 2450 6138 E-mail : matlab@fugro.com Website : www.fugro.com



Appendix G

Noise Monitoring Data

Impact Noise Monitoring Result for NOD 03-2018 Road Widening and Retrofitting Noise Barriers on Tai Po Road (Sha Tin Section)

NMS 1 Scenery Court

		Meas	ured Noise	Level	Limit Level	Construction Noise Level		Wind
Date Start Tir		L _{eq}	L ₉₀	L ₁₀	Linni Lever	Construction Noise Level	Weather	Speed
				Uni	t: dB(A) 30 Mi	dB(A) 30 Mins		(m/s)
6-May-22	08:34	59.8	57.5	63.0	75	59.8	Fine	0.7
12-May-22	08:32	64.5	61.0	72.0	75	64.5	Overcast	0.8
18-May-22	10:50	63.8	60.5	65.5	75	63.8	Fine	0.6
24-May-22	11:26	63.2	59.5	65.5	75	63.2	Fine	0.8
30-May-22	09:16	67.3	62.0	70.0	75	67.3	Fine	0.6

NMS 2 Villa Le Parc

		Meas	ured Noise	Level	Limit Level	Construction Noise Level		Wind
Date	Start Time	L_{eq}	L ₉₀	L ₁₀	Linni Lever	Construction Noise Level	Weather	Speed
		Unit: dB(A) 30 Mins						(m/s)
6-May-22	10:48	51.8	50.0	55.5	75	51.8	Fine	0.6
12-May-22	09:07	69.4	60.0	73.0	75	69.4	Overcast	0.6
18-May-22	13:11	53.6	51.0	55.0	75	53.6	Fine	0.7
24-May-22	13:04	52.1	50.0	54.0	75	52.1	Fine	0.8
30-May-22	14:23	60.5	57.0	64.0	75	60.5	Fine	0.2

NMS 3 Hilton Plaza

		Meas	ured Noise	Level	Limit Level	Construction Noise Level		Wind
Date	Start Time	L _{eq}	L ₉₀	L ₁₀	Linni Lever	Construction Noise Level	Weather	Speed
				Uni	t: dB(A) 30 Mii	ns		(m/s)
6-May-22	10:12	66.8	63.5	68.5	75	66.8	Fine	0.7
12-May-22	15:10	70.8	64.5	74.0	75	70.8	Overcast	0.8
18-May-22	11:33	68.5	65.0	70.0	75	68.5	Fine	0.8
24-May-22	10:43	67.6	65.0	69.0	75	67.6	Fine	0.5
30-May-22	09:50	65.5	59.0	69.0	75	65.5	Fine	0.0

NMS 4 Tin Liu

		Meas	ured Noise	Level	Limit Level	Construction Noise Level		Wind
Date	Start Time	L_{eq}	L ₉₀	L ₁₀	Linit Level	Construction Noise Lever	Weather	Speed
				Uni	t: dB(A) 30 Mii	ns		(m/s)
6-May-22	11:34	61.8	58.0	63.5	75	61.8	Fine	0.6
12-May-22	09:39	71.3	59.5	74.5	75	71.3	Overcast	0.9
18-May-22	13:58	64.9	61.5	66.5	75	64.9	Fine	0.7
24-May-22	13:47	65.4	62.0	67.0	75	65.4	Fine	1.0
30-May-22	13:34	63.0	59.0	67.0	75	63.0	Fine	0.3

NMS 5A Wai Wah Centre (Site Boundary)

		Meas	ured Noise	Level	Limit Level	Construction Noise Level		Wind	
Date	Start Time	L_{eq}	L ₉₀	L ₁₀	Linni Lever	Construction Noise Level	Weather	Speed	
			Unit: dB(A) 30 Mins						
6-May-22	08:59	70.1	68.0	73.5	75	70.1	Fine	0.7	
12-May-22	14:37	72.4	60.5	76.0	75	72.4	Overcast	0.5	
18-May-22	10:12	70.3	68.0	72.0	75	70.3	Fine	0.6	
24-May-22	10:08	69.8	66.0	71.5	75	69.8	Fine	0.5	
30-May-22	10:29	67.0	64.0	73.0	75	67.0	Fine	0.0	

NMS 6A Wai Wah Centre (Site Boundary)

		Meas	ured Noise	Level	Limit Level	Construction Noise Level		Wind
Date	Start Time	L_{eq}	L ₉₀	L ₁₀	Linni Lever	Construction Noise Level	Weather	Speed
				Uni	t: dB(A) 30 Mi	ns		(m/s)
6-May-22	09:36	70.2	69.0	73.5	75	70.2	Fine	0.7
12-May-22	14:03	70.9	63.0	74.5	75	70.9	Overcast	0.6
18-May-22	09:36	71.1	68.5	73.0	75	71.1	Fine	0.5
24-May-22	09:32	73.9	71.5	75.5	75	73.9	Fine	0.8
30-May-22	11:05	66.0	63.0	70.0	75	66.0	Fine	0.0

NMS 7 Tin Liu

	••							
		Meas	ured Noise	Level	Limit Level	Construction Noise Level		Wind
Date	Start Time	L _{eq}	L ₉₀	L ₁₀	Limit Level	Construction Noise Level	Weather	Speed
				Uni	t: dB(A) 30 Mi	ns		(m/s)
6-May-22	12:20	63.8	59.0	65.5	75	63.8	Fine	0.9
12-May-22	10:14	70.8	63.0	74.0	75	70.8	Overcast	0.5
18-May-22	14:35	66.0	62.5	68.5	75	66.0	Fine	0.2
24-May-22	14:22	65.5	61.0	67.0	75	65.5	Fine	0.4
30-May-22	13:00	64.5	60.0	68.0	75	64.5	Fine	0.0

NMS 8 Shatin Plaza

		Meas	ured Noise	Level	Limit Level	Construction Noise Level		Wind
Date	Start Time	L _{eq}	L ₉₀	L ₁₀	Linit Level	Construction Noise Level	Weather	Speed
				Uni	t: dB(A) 30 Mii	ns		(m/s)
7-May-22	08:30	64.2	60.5	66.5	75	64.2	Sunny	0.4
13-May-22	08:23	64.5	60.5	66.0	75	64.5	Sunny	0.8
19-May-22	16:01	67.3	64.5	68.5	75	67.3	Fine	0.5
25-May-22	15:58	67.9	66.5	69.5	75	67.9	Fine	0.4
31-May-22	08:00	67.0	62.0	72.0	75	67.0	Fine	0.0

NMS 9 Lek Yuen Estate

		Meas	ured Noise	Level	Limit Level	Construction Noise Level		Wind
Date	Start Time	L _{eq}	L ₉₀	L ₁₀	LIIIII Level	Construction Noise Level	Weather	Speed
				ns		(m/s)		
7-May-22	09:42	65.4	60.0	68.0	75	65.4	Sunny	0.4
13-May-22	09:43	66.5	62.0	68.5	75	66.5	Sunny	0.6
19-May-22	14:13	67.1	64.5	68.5	75	67.1	Fine	0.6
25-May-22	14:47	68.6	62.0	70.0	75	68.6	Fine	0.8
31-May-22	08:38	67.0	61.0	69.0	75	67.0	Fine	0.0

NMS 10A Shatin Tsung Tsin School

		Meas	ured Noise	Level	Limit Level	Construction Noise Level		Wind
Date	Start Time	L _{eq}	L ₉₀	L ₁₀	Linit Level	Construction Noise Level	Weather	Speed
				Uni	t: dB(A) 30 Mi	ns		(m/s)
7-May-22	10:22	63.8	60.0	65.5	70	63.8	Sunny	0.6
13-May-22	10:25	63.9	61.0	65.0	70	63.9	Sunny	0.8
19-May-22	13:37	59.6	56.0	62.5	70	59.6	Fine	0.6
25-May-22	14:14	67.1	65.0	69.0	70	67.1	Fine	0.9
31-May-22	09:45	64.2	61.0	66.5	65	64.2	Fine	0.0

For Shatin Tsung Tsin School, 70 dB(A) noise level is set for school on normal days. The examination period was 31 May to 7 June 2022. Hence, the daytime noise level changed from 70 to 65 dB(A).

NMS 11 Sheung Wo Che

		Meas	ured Noise	Level	Limit Level	Construction Noise Level		Wind
Date	Start Time	L_{eq}	L ₉₀	L ₁₀	Linit Level	Construction Noise Level	Weather	Speed
				(m/s)				
7-May-22	16:02	60.7	59.0	67.0	75	60.7	Sunny	0.5
13-May-22	17:10	59.5	54.5	61.5	75	59.5	Sunny	0.4
19-May-22	14:49	59.4	57.0	63.0	75	59.4	Fine	0.2
25-May-22	13:04	56.3	53.0	59.0	75	56.3	Fine	0.4
31-May-22	13:33	66.0	60.0	68.0	75	66.0	Fine	0.1

NMS 12 SKH Holy Spirit Primary School

		Meas	ured Noise	Level	Limit Level	Construction Noise Level		Wind Speed (m/s) 0.6 1.0 0.8 0.6
Date	Start Time	L _{eq}	L ₉₀	L ₁₀	Linin Level	Construction Noise Level	Weather	Speed
				Uni	t: dB(A) 30 Mir	าร		(m/s)
7-May-22	11:02	60.6	58.5	62.0	70	60.6	Sunny	0.6
13-May-22	11:04	63.2	60.5	65.0	70	63.2	Sunny	1.0
19-May-22	13:03	63.2	56.5	67.0	70	63.2	Fine	0.8
25-May-22	13:39	64.4	62.0	67.0	70	64.4	Fine	0.6
31-May-22	10:20	61.0	59.0	64.0	70	61.0	Fine	0.4

*Note: The school calender was provide in Appendix E.

NMS 13 Lek Yuen Estate

		Meas	ured Noise	Level	Limit Level	Construction Noise Level		Wind
Date	Start Time	L_{eq}	L ₉₀	L ₁₀	Limit Levei	Construction Noise Level	Weather	Speed
				Uni		(m/s)		
7-May-22	11:36	59.3	56.5	61.0	75	59.3	Sunny	0.3
13-May-22	13:05	60.7	57.0	62.0	75	60.7	Sunny	0.4
19-May-22	10:58	60.5	57.5	62.0	75	60.5	Fine	0.7
25-May-22	10:54	63.6	60.5	66.0	75	63.6	Fine	0.3
31-May-22	10:59	60.5	59.0	63.0	75	60.5	Fine	0.5

NMS 14 Sheung Wo Che

		Meas	ured Noise	Level	Limit Level	Construction Noise Level		Wind
Date	Start Time	L_{eq}	L ₉₀	L ₁₀	Linni Levei	Construction Noise Level	Weather	Speed
				Uni	t: dB(A) 30 Mii	ns		(m/s)
7-May-22	15:26	61.9	58.0	63.5	75	61.9	Sunny	0.4
13-May-22	16:29	61.7	57.0	63.0	75	61.7	Sunny	0.5
19-May-22	11:34	60.9	57.5	62.0	75	60.9	Fine	0.4
25-May-22	11:28	62.4	61.0	66.0	75	62.4	Fine	0.5
31-May-22	14:05	67.0	60.0	70.0	75	67.0	Fine	0.0

NMS 15 Ha Wo Che

		Meas	ured Noise	Level	Limit Level	Construction Noise Level		Wind
Date	Start Time	L_{eq}	L ₉₀	L ₁₀		Construction Noise Level	Weather	Speed
				Uni	t: dB(A) 30 Mi	ns		(m/s)
6-May-22	13:44	58.1	52.5	60.5	75	58.1	Fine	0.4
12-May-22	10:46	70.9	62.5	74.0	75	70.9	Overcast	0.8
18-May-22	15:58	62.9	58.5	64.5	75	62.9	Fine	0.2
24-May-22	15:43	63.2	60.0	65.0	75	63.2	Fine	0.6
30-May-22	15:12	66.0	61.0	70.0	75	66.0	Fine	0.0

NMS 16 Ha Wo Che

		Meas	ured Noise	Level	Limit Level	Construction Noise Level		Wind				
Date	Start Time	L_{eq}	L ₉₀	L ₁₀	Linni Levei	Construction Noise Level	Weather	Speed				
				Uni	t: dB(A) 30 Mii	ns						
6-May-22	14:21	57.9	55.0	60.5	75	57.9	Fine	0.6				
12-May-22	11:20	68.7	62.0	72.0	75	68.7	Overcast	0.6				
18-May-22	16:34	60.9	57.0	63.0	75	60.9	Fine	0.3				
24-May-22	16:20	61.8	56.5	63.0	75	61.8	Fine	0.6				
30-May-22	15:48	65.0	62.0	69.0	75	65.0	Fine	0.2				

NMS 17 Shatin Pui Ying College

Date	Start Time	Meas L _{eq}	ured Noise L ₉₀	Level	Limit Level	Construction Noise Level	Weather	Wind Speed
				Uni	t: dB(A) 30 Mii	ns		(m/s)
7-May-22	13:00	60.6	58.5	62.0	70	60.6	Sunny	0.4
13-May-22	13:49	63.6	61.0	65.0	70	63.6	Sunny	0.8
19-May-22	09:46	61.3	59.5	62.5	70	61.3	Fine	0.3
25-May-22	09:43	63.1	59.5	64.5	70	63.1	Fine	0.7
31-May-22	15:20	62.0	59.0	65.0	70	62.0	Fine	0.0

*Note: The school calender was provide in Appendix E.

NMS 18 Ha Wo Che

		Meas	ured Noise	Level	Limit Level	Construction Noise Level		Wind
Date	Start Time	L _{eq}	L ₉₀	L ₁₀		Construction Noise Lever	Weather	Speed
				Uni	t: dB(A) 30 Mii	ns		(m/s)
6-May-22	15:00	58.4	55.0	60.5	75	58.4	Fine	1.0
12-May-22	11:51	66.5	56.0	70.0	75	66.5	Overcast	0.6
18-May-22	17:12	61.6	58.0	63.5	75	61.6	Fine	0.2
24-May-22	16:56	64.0	60.5	65.5	75	64.0	Fine	0.7
30-May-22	16:24	67.0	63.0	72.0	75	67.0	Fine	0.0

NMS 19 Wo Che Estate

		Meas	ured Noise	Level	Limit Level	Construction Noise Level		Wind
Date	Start Time	L_{eq}	L ₉₀	L ₁₀	Linni Levei	Construction Noise Level	Weather	Speed
				Uni	t: dB(A) 30 Mii	ns		(m/s)
7-May-22	13:35	63.1	61.5	65.0	75	63.1	Sunny	0.4
13-May-22	14:32	64.8	59.5	66.5	75	64.8	Sunny	0.6
19-May-22	09:12	61.8	59.0	65.0	75	61.8	Fine	0.2
25-May-22	09:08	62.7	60.5	65.0	75	62.7	Fine	0.5
31-May-22	15:53	62.0	58.0	65.0	75	62.0	Fine	0.0

NMS 20 Wo Che Estate

		Meas	ured Noise	Level	Limit Level	Construction Noise Level		Wind
Date	Start Time	L_{eq}	L ₉₀	L ₁₀	Linni Levei	Construction Noise Level	Weather	Speed
				Uni	t: dB(A) 30 Mi	ns		(m/s)
7-May-22	14:10	63.6	60.5	65.5	75	63.6	Sunny	0.5
13-May-22	15:06	62.1	59.0	64.0	75	62.1	Sunny	0.6
19-May-22	08:37	59.3	55.5	60.5	75	59.3	Fine	0.3
25-May-22	08:33	60.4	59.0	63.0	75	60.4	Fine	1.0
31-May-22	16:27	63.0	58.0	66.0	75	63.0	Fine	0.0

NMS 23 Pai Tau

		Meas	ured Noise	Level	Limit Level	Construction Noise Level		Wind
Date	Start Time	L_{eq}	L ₉₀	L ₁₀	Linnit Level	Construction Noise Level	Weather	Speed
				Uni	t: dB(A) 30 Mii	ns		(m/s)
6-May-22	13:08	63.4	60.5	65.5	75	63.4	Fine	0.7
12-May-22	16:00	66.5	57.0	71.5	75	66.5	Overcast	0.6
18-May-22	15:13	67.0	64.0	68.5	75	67.0	Fine	0.2
24-May-22	15:00	66.2	62.5	68.5	75	66.2	Fine	0.6
30-May-22	17:09	68.0	63.0	74.0	75	68.0	Fine	0.0

NMS 24 Shatin Plaza

		Meas	ured Noise	Level	Limit Level	Construction Noise Level		Wind
Date	Start Time	L_{eq}	L ₉₀	L ₁₀	Linni Levei	Construction Noise Level	Weather	Speed
				Uni	t: dB(A) 30 Mii	ns		(m/s)
7-May-22	09:04	63.6	61.5	66.0	75	63.6	Sunny	0.4
13-May-22	09:00	62.7	60.0	64.0	75	62.7	Sunny	0.9
19-May-22	16:34	66.7	64.0	67.5	75	66.7	Fine	0.8
25-May-22	16:32	68.2	66.0	70.0	75	68.2	Fine	0.5
31-May-22	11:39	66.0	61.0	70.0	75	66.0	Fine	0.3

NMS 25A Sheung Wo Che

		Meas	ured Noise	Level	Limit Level	Construction Noise Level		Wind
Date	Start Time	L _{eq}	L ₉₀	L ₁₀	Linit Level	Construction Noise Level	Weather	Speed
				Uni	t: dB(A) 30 Mi	ns		(m/s)
7-May-22	16:38	64.9	60.0	67.5	75	64.9	Sunny	0.5
13-May-22	17:47	64.9	60.0	67.0	75	64.9	Sunny	0.9
19-May-22	15:22	63.7	62.0	68.0	75	63.7	Fine	0.3
25-May-22	15:21	66.7	61.5	69.5	75	66.7	Fine	0.4
31-May-22	13:00	65.9	61.0	70.0	75	65.9	Fine	0.2

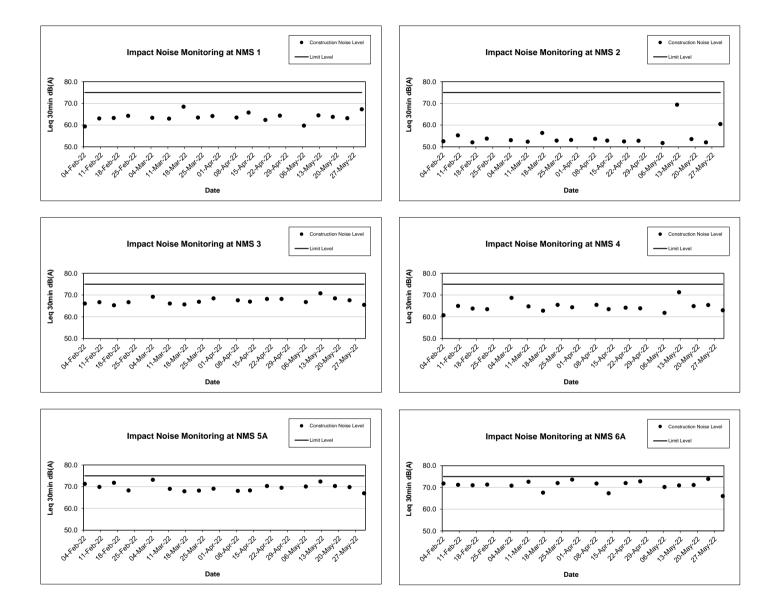
NMS 26 Wo Che Estate

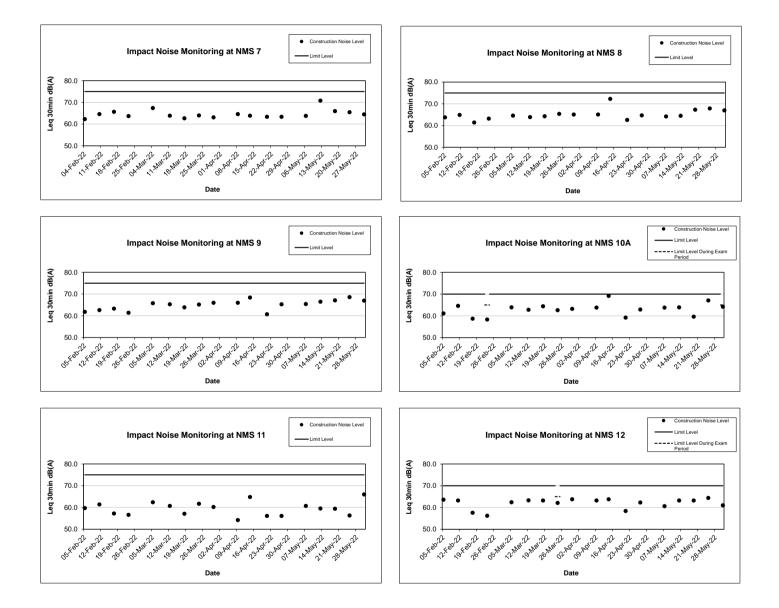
		Meas	ured Noise	Level	Limit Level	Construction Noise Level		Wind
Date	Start Time	L_{eq}	L ₉₀	L ₁₀	Linnit Level	Construction Noise Level	Weather	Speed
				Uni	t: dB(A) 30 Mi	ns		(m/s)
7-May-22	14:47	70.6	68.0	72.0	75	70.6	Sunny	0.5
13-May-22	15:46	69.3	66.5	71.0	75	69.3	Sunny	0.8
19-May-22	10:21	70.8	67.5	73.5	75	70.8	Fine	0.8
25-May-22	10:19	71.4	68.0	74.0	75	71.4	Fine	0.4
31-May-22	14:46	68.0	62.0	71.0	75	68.0	Fine	0.3

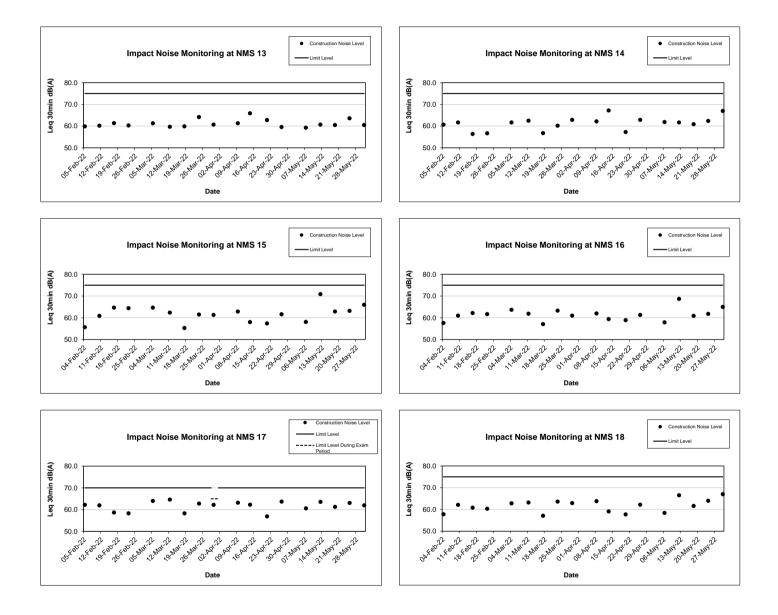
NMS 27 Jockey Club Ti-I College

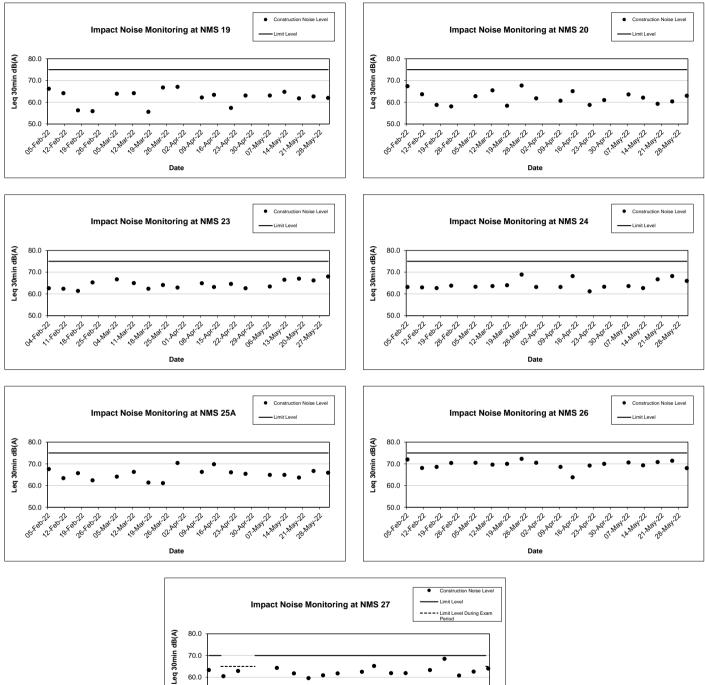
	Meas	ured Noise	Level	Limit Loval	Construction Noise Lovel		Wind
Start Time	L_{eq}	L ₉₀	L ₁₀	Linni Levei	Construction Noise Level	Weather	Speed
			Uni	t: dB(A) 30 Mii	ns		(m/s)
15:41	63.3	61.0	66.5	70	63.3	Fine	0.5
13:01	68.5	62.0	71.0	70	68.5	Overcast	0.8
08:40	60.8	58.0	62.5	70	60.8	Fine	0.4
08:38	62.6	59.0	64.0	70	62.6	Fine	0.6
08:30	64.0	59.0	69.0	65	64.0	Fine	0.3
	15:41 13:01 08:40 08:38	Start Time L _{eq} 15:41 63.3 13:01 68.5 08:40 60.8 08:38 62.6	Start Time L _{eq} L ₉₀ 15:41 63.3 61.0 13:01 68.5 62.0 08:40 60.8 58.0 08:38 62.6 59.0	Leeq Leeq <thleq< th=""> <thleeq< th=""> Leeq Le</thleeq<></thleq<>	Start Time L _{eq} L ₉₀ L ₁₀ Limit Level Unit: dB(A) 30 Min 15:41 63.3 61.0 66.5 70 13:01 68.5 62.0 71.0 70 08:40 60.8 58.0 62.5 70 08:38 62.6 59.0 64.0 70	Start Time L _{eq} L ₉₀ L ₁₀ Limit Level Construction Noise Level Unit: dB(A) 30 Mins 15:41 63.3 61.0 66.5 70 63.3 13:01 68.5 62.0 71.0 70 68.5 08:40 60.8 58.0 62.5 70 60.8 08:38 62.6 59.0 64.0 70 62.6	Start Time L _{eq} L ₉₀ L ₁₀ Limit Level Construction Noise Level Weather 15:41 63.3 61.0 66.5 70 63.3 Fine 13:01 68.5 62.0 71.0 70 68.5 Overcast 08:40 60.8 58.0 62.5 70 60.8 Fine 08:38 62.6 59.0 64.0 70 62.6 Fine

For Jockey Club Ti-I College, 70 dB(A) noise level is set for school on normal days. The examination period was 31 May 2022. Hence, the daytime noise level changed from 70 to 65 dB(A).









60.0

04.Feb.22 50.0

8.787 BDD2 25F8D22 of Maril

1148022

Narth Aprili North 25Mar.22 * 08 APT22 Date

ar.22 Nar.22 Nar.22 N

29 A9122

1.57 APT 22 APT 23.4

What BARA

-13May22

100 20 May 22 27.1.183422

Night Time Noise Monitoring Result for NOD 03-2018 Road Widening and Retrofitting Noise Barriers on Tai Po Road (Sha Tin Section)

NMS 1 Scenery Court

Date	Start Time	Average Leq (15 min) (dB(A))	Baseline (dB(A))	Baseline Range (dB(A))	Limit Level (dB(A))	Corrected Noise Level (dB(A))	Weather	Wind Speed (m/s)
3-May-22	23:00	59.6			55	Measured Noise Level <baseline< td=""><td>Fine</td><td>0.8</td></baseline<>	Fine	0.8
12-May-22	23:04	59.9			55	Measured Noise Level <baseline< td=""><td>Overcast</td><td>1.0</td></baseline<>	Overcast	1.0
17-May-22	23:00	57.3	61.4	52.8 - 66.3	55	Measured Noise Level <baseline< td=""><td>Fine</td><td>0.7</td></baseline<>	Fine	0.7
26-May-22	23:07	60.0			55	Measured Noise Level <baseline< td=""><td>Fine</td><td>0.4</td></baseline<>	Fine	0.4
31-May-22	23:00	59.2			55	Measured Noise Level <baseline< td=""><td>Overcast</td><td>1.2</td></baseline<>	Overcast	1.2

NMS 2 Villa Le Parc

Date	Start Time	Average Leq (15 min) (dB(A))	Baseline (dB(A))	Baseline Range (dB(A))	Limit Level (dB(A))	Corrected Noise Level (dB(A))	Weather	Wind Speed (m/s)
3-May-22	23:00	53.5			55	Measured Noise Level <limit level<="" td=""><td>Fine</td><td>1.6</td></limit>	Fine	1.6
12-May-22	23:02	51.5			55	Measured Noise Level <limit level<="" td=""><td>Overcast</td><td>0.9</td></limit>	Overcast	0.9
17-May-22	23:08	52.8	49.7	40.1 - 58.2	55	Measured Noise Level <limit level<="" td=""><td>Fine</td><td>0.4</td></limit>	Fine	0.4
26-May-22	23:22	51.0			55	Measured Noise Level <limit level<="" td=""><td>Fine</td><td>1.6</td></limit>	Fine	1.6
31-May-22	23:00	50.4			55	Measured Noise Level <limit level<="" td=""><td>Overcast</td><td>1.7</td></limit>	Overcast	1.7

NMS 3 Hilton Plaza

Date	Start Time	Average Leq (15 min) (dB(A))	Baseline (dB(A))	Baseline Range (dB(A))	Limit Level (dB(A))	Corrected Noise Level (dB(A))	Weather	Wind Speed (m/s)
3-May-22	23:22	64.5			55	Measured Noise Level <baseline< td=""><td>Fine</td><td>0.6</td></baseline<>	Fine	0.6
12-May-22	23:30	64.0			55	Measured Noise Level <baseline< td=""><td>Overcast</td><td>1.1</td></baseline<>	Overcast	1.1
17-May-22	23:21	58.9	70.9	60.2 - 78.9	55	Measured Noise Level <baseline< td=""><td>Fine</td><td>0.6</td></baseline<>	Fine	0.6
26-May-22	23:34	62.8			55	Measured Noise Level <baseline< td=""><td>Fine</td><td>0.3</td></baseline<>	Fine	0.3
31-May-22	23:19	64.0			55	Measured Noise Level <baseline< td=""><td>Overcast</td><td>1.4</td></baseline<>	Overcast	1.4

NMS 4 Tin Liu

Date	Start Time	Average Leq (15 min) (dB(A))	Baseline (dB(A))	Baseline Range (dB(A))	Limit Level (dB(A))	Corrected Noise Level (dB(A))	Weather	Wind Speed (m/s)
3-May-22	23:30	61.8			55	Measured Noise Level <baseline< td=""><td>Fine</td><td>1.7</td></baseline<>	Fine	1.7
12-May-22	23:22	53.7			55	Measured Noise Level <limit level<="" td=""><td>Overcast</td><td>1</td></limit>	Overcast	1
17-May-22	23:30	60.7	62.6	53.1 - 68.1	55	Measured Noise Level <baseline< td=""><td>Fine</td><td>0.7</td></baseline<>	Fine	0.7
26-May-22	23:00	54.3			55	Measured Noise Level <limit level<="" td=""><td>Fine</td><td>0.7</td></limit>	Fine	0.7
31-May-22	23:27	57.4			55	Measured Noise Level <baseline< td=""><td>Overcast</td><td>1.0</td></baseline<>	Overcast	1.0

NMS 5A Wai Wah Centre (Site Boundary)

Date	Start Time	Average Leq (15 min) (dB(A))	Baseline (dB(A))	Baseline Range (dB(A))	Limit Level (dB(A))	Corrected Noise Level (dB(A))	Weather	Wind Speed (m/s)
3-May-22	23:43	67.8			55	Measured Noise Level <baseline< td=""><td>Fine</td><td>0.6</td></baseline<>	Fine	0.6
12-May-22	23:49	66.9			55	Measured Noise Level <baseline< td=""><td>Overcast</td><td>0.8</td></baseline<>	Overcast	0.8
17-May-22	23:41	66.5	67.9	62.0 - 75.2	55	Measured Noise Level <baseline< td=""><td>Fine</td><td>1.2</td></baseline<>	Fine	1.2
26-May-22	23:59	64.1			55	Measured Noise Level <baseline< td=""><td>Fine</td><td>0.4</td></baseline<>	Fine	0.4
31-May-22	23:42	66.3			55	Measured Noise Level <baseline< td=""><td>Overcast</td><td>0.9</td></baseline<>	Overcast	0.9

NMS 6A Wai Wah Centre (Site Boundary)

Date	Start Time	Average Leq (15 min) (dB(A))	Baseline (dB(A))	Baseline Range (dB(A))	Limit Level (dB(A))	Corrected Noise Level (dB(A))	Weather	Wind Speed (m/s)
4-May-22	00:02	67.6			55	Measured Noise Level <baseline< td=""><td>Fine</td><td>0.4</td></baseline<>	Fine	0.4
13-May-22	00:15	71.1			55	Measured Noise Level <baseline< td=""><td>Overcast</td><td>0.6</td></baseline<>	Overcast	0.6
17-May-22	23:59	66.7	71.5	65.0 - 85.9	55	Measured Noise Level <baseline< td=""><td>Fine</td><td>0.9</td></baseline<>	Fine	0.9
27-May-22	00:26	71.2			55	Measured Noise Level <baseline< td=""><td>Fine</td><td>0.6</td></baseline<>	Fine	0.6
1-Jun-22	00:01	66.0			55	Measured Noise Level <baseline< td=""><td>Overcast</td><td>0.9</td></baseline<>	Overcast	0.9

NMS 7 Tin Liu

Date	Start Time	Average Leq (15 min) (dB(A))	Baseline (dB(A))	Baseline Range (dB(A))	Limit Level (dB(A))	Corrected Noise Level (dB(A))	Weather	Wind Speed (m/s)
3-May-22	23:49	58.7			55	Measured Noise Level <baseline< td=""><td>Fine</td><td>1.9</td></baseline<>	Fine	1.9
12-May-22	23:41	56.8			55	Measured Noise Level <baseline< td=""><td>Overcast</td><td>0.6</td></baseline<>	Overcast	0.6
17-May-22	23:49	60.0	59.0	51.4 - 65.5	55	53.1*	Fine	0.6
26-May-22	23:43	55.9			55	Measured Noise Level <baseline< td=""><td>Fine</td><td>0.9</td></baseline<>	Fine	0.9
31-May-22	23:45	58.7			55 M	Measured Noise Level <baseline< td=""><td>Overcast</td><td>1.4</td></baseline<>	Overcast	1.4

Note:

*Corrected Noise Level in Leq (15min) dB(A) was/were lower than Limit level: 55 dB(A).

NMS 8 Shatin Plaza

Date	Start Time	Average Leq (15 min) (dB(A))	Baseline (dB(A))	Baseline Range (dB(A))	Limit Level (dB(A))	Corrected Noise Level (dB(A))	Weather	Wind Speed (m/s)
4-May-22	00:29	63.4			55	Measured Noise Level <baseline< td=""><td>Fine</td><td>0.4</td></baseline<>	Fine	0.4
13-May-22	00:41	62.1			55	Measured Noise Level <baseline< td=""><td>Overcast</td><td>1.0</td></baseline<>	Overcast	1.0
18-May-22	00:27	60.6	64.4	55.6 - 72.8	55	Measured Noise Level <baseline< td=""><td>Fine</td><td>0.7</td></baseline<>	Fine	0.7
27-May-22	00:50	62.6			55	Measured Noise Level <baseline< td=""><td>Fine</td><td>0.3</td></baseline<>	Fine	0.3
1-Jun-22	00:23	60.5			55	Measured Noise Level <baseline< td=""><td>Overcast</td><td>1.0</td></baseline<>	Overcast	1.0

NMS 9 Lek Yuen Estate

Date	Start Time	Average Leq (15 min) (dB(A))	Baseline (dB(A))	Baseline Range (dB(A))	Limit Level (dB(A))	Corrected Noise Level (dB(A))	Weather	Wind Speed (m/s)
4-May-22	01:14	55.0			55	Measured Noise Level <baseline*< td=""><td>Fine</td><td>1.3</td></baseline*<>	Fine	1.3
13-May-22	01:24	57.0			55	54.4*	Overcast	1.0
18-May-22	01:14	52.0	53.5	39.5 - 63.1	55	Measured Noise Level <limit level<="" td=""><td>Fine</td><td>1.1</td></limit>	Fine	1.1
27-May-22	01:41	56.2			55	52.9*	Fine	0.4
1-Jun-22	01:08	57.0			55	54.4*	Overcast	0.7

Note: *Corrected Noise Level in Leq (15min) dB(A) was/were lower than Limit level: 55 dB(A).

NMS 11 Sheung Wo Che

Date	Start Time	Average Leq (15 min) (dB(A))	Baseline (dB(A))	Baseline Range (dB(A))	Limit Level (dB(A))	Corrected Noise Level (dB(A))	Weather	Wind Speed (m/s)
4-May-22	00:55	52.3			55	Measured Noise Level <limit level<="" td=""><td>Fine</td><td>0.9</td></limit>	Fine	0.9
13-May-22	00:43	54.0			55	Measured Noise Level <limit level<="" td=""><td>Overcast</td><td>2.9</td></limit>	Overcast	2.9
18-May-22	00:55	54.2	53.2	46.1 - 62.8	55	Measured Noise Level <limit level<="" td=""><td>Fine</td><td>0.9</td></limit>	Fine	0.9
27-May-22	01:14	53.6			55	Measured Noise Level <limit level<="" td=""><td>Fine</td><td>0.9</td></limit>	Fine	0.9
1-Jun-22	00:54	54.8			55	Measured Noise Level <limit level<="" td=""><td>Overcast</td><td>1.1</td></limit>	Overcast	1.1

NMS 13 Lek Yuen Estate

Date	Start Time	Average Leq (15 min) (dB(A))	Baseline (dB(A))	Baseline Range (dB(A))	Limit Level (dB(A))	Corrected Noise Level (dB(A))	Weather	Wind Speed (m/s)
4-May-22	01:38	53.3			55	Measured Noise Level <limit level<="" td=""><td>Fine</td><td>0.9</td></limit>	Fine	0.9
13-May-22	01:50	56.9			55	Measured Noise Level <baseline< td=""><td>Overcast</td><td>0.7</td></baseline<>	Overcast	0.7
18-May-22	01:37	50.7	57.3	45.4 - 72.5	55	Measured Noise Level <limit level<="" td=""><td>Fine</td><td>0.9</td></limit>	Fine	0.9
27-May-22	02:07	57.9			55	49.0*	Fine	0.4
1-Jun-22	01:32	55.1			55 Mea	Measured Noise Level <baseline< td=""><td>Overcast</td><td>0.7</td></baseline<>	Overcast	0.7

Note:

*Corrected Noise Level in Leq (15min) dB(A) was/were lower than Limit level: 55 dB(A).

NMS 14 Sheung Wo Che

Date	Start Time	Average Leq (15 min) (dB(A))	Baseline (dB(A))	Baseline Range (dB(A))	Limit Level (dB(A))	Corrected Noise Level (dB(A))	Weather	Wind Speed (m/s)
3-May-22	01:14	57.0			55	53.9*	Fine	1.1
13-May-22	01:02	54.7			55	Measured Noise Level <limit level<="" td=""><td>Overcast</td><td>0.8</td></limit>	Overcast	0.8
17-May-22	01:17	55.5	54.1	46.1 - 62.8	55	49.9*	Fine	0.6
26-May-22	01:33	54.5			55	Measured Noise Level <limit level<="" td=""><td>Fine</td><td>1.0</td></limit>	Fine	1.0
31-May-22	01:14	55.6			55	50.3*	Overcast	1.6

*Corrected Noise Level in Leq (15min) dB(A) was/were lower than Limit level: 55 dB(A). Note:

NMS 15 Ha Wo Che

Date	Start Time	Average Leq (15 min) (dB(A))	Baseline (dB(A))	Baseline Range (dB(A))	Limit Level (dB(A))	Corrected Noise Level (dB(A))		Wind Speed (m/s)
4-May-22	01:32	56.6			55	Measured Noise Level <baseline< td=""><td>Fine</td><td>1.7</td></baseline<>	Fine	1.7
13-May-22	01:22	52.9			55	Measured Noise Level <limit level<="" td=""><td>Overcast</td><td>0.6</td></limit>	Overcast	0.6
18-May-22	01:42	59.5	58.8	48.4 - 69.7	55	51.2*	Fine	0.8
27-May-22	01:52	53.0			55	Measured Noise Level <limit level<="" td=""><td>Fine</td><td>1.3</td></limit>	Fine	1.3
1-Jun-22	01:32	53.8			55	Measured Noise Level <limit level<="" td=""><td>Overcast</td><td>1.4</td></limit>	Overcast	1.4

Note: *Corrected Noise Level in Leq (15min) dB(A) was/were lower than Limit level: 55 dB(A).

NMS 16 Ha Wo Che

Date	Start Time	Average Leq (15 min) (dB(A))	Baseline (dB(A))	Baseline Range (dB(A))	Limit Level (dB(A))	Corrected Noise Level (dB(A))		Wind Speed (m/s)
4-May-22	01:51	58.8			55	Measured Noise Level <baseline< td=""><td>Fine</td><td>1.0</td></baseline<>	Fine	1.0
13-May-22	01:40	53.7			55	Measured Noise Level <limit level<="" td=""><td>Overcast</td><td>0.7</td></limit>	Overcast	0.7
18-May-22	02:00	60.9	60.1	51.4 - 69.5	55	Measured Noise Level=Baseline	Fine	0.5
27-May-22	02:13	53.8			55	Measured Noise Level <limit level<="" td=""><td>Fine</td><td>0.7</td></limit>	Fine	0.7
1-Jun-22	01:49	54.2			55	Measured Noise Level <limit level<="" td=""><td>Overcast</td><td>1.3</td></limit>	Overcast	1.3

*Corrected Noise Level in Leq (15min) dB(A) was/were lower than Limit level: 55 dB(A). Note:

NMS 18 Ha Wo Che

Date	Start Time	Average Leq (15 min) (dB(A))	Baseline (dB(A))	Baseline Range (dB(A))	Limit Level (dB(A))	Corrected Noise Level (dB(A))		Wind Speed (m/s)
4-May-22	02:11	59.6			55	Measured Noise Level <baseline< td=""><td>Fine</td><td>1.4</td></baseline<>	Fine	1.4
13-May-22	01:59	52.8			55	Measured Noise Level <limit level<="" td=""><td>Overcast</td><td>1.2</td></limit>	Overcast	1.2
18-May-22	02:19	60.4	63.2	56.0 - 72.1	55	Measured Noise Level <baseline< td=""><td>Fine</td><td>0.5</td></baseline<>	Fine	0.5
27-May-22	02:33	52.0			55	Measured Noise Level <limit level<="" td=""><td>Fine</td><td>1.3</td></limit>	Fine	1.3
1-Jun-22	02:07	53.2			55	Measured Noise Level <limit level<="" td=""><td>Overcast</td><td>0.8</td></limit>	Overcast	0.8

NMS 19 Wo Che Estate

Date	Start Time	Average Leq (15 min) (dB(A))	Baseline (dB(A))	Baseline Range (dB(A))	Limit Level (dB(A))	Corrected Noise Level (dB(A))	Weather	Wind Speed (m/s)
4-May-22	02:11	61.8			55	45.4*	Fine	1.2
13-May-22	02:17	56.9			55	Measured Noise Level <baseline< td=""><td>Overcast</td><td>0.0</td></baseline<>	Overcast	0.0
18-May-22	02:00	59.1	61.7	53.8 - 72.8	55	Measured Noise Level <baseline< td=""><td>Fine</td><td>1.0</td></baseline<>	Fine	1.0
27-May-22	02:29	57.3			55	Measured Noise Level <baseline< td=""><td>Fine</td><td>0.5</td></baseline<>	Fine	0.5
1-Jun-22	01:58	58.9			55	Measured Noise Level <baseline< td=""><td>Overcast</td><td>0.6</td></baseline<>	Overcast	0.6
Note:	*Corrected N	oise Level in Leg (1	5min) dB(A) was/were lower	than Limit level	l: 55 dB(A).		

*Corrected Noise Level in Leq (15min) dB(A) was/were lower than Limit level: 55 dB(A).

NMS 20 Wo Che Estate

Date	Start Time	Average Leq (15 min) (dB(A))	Baseline (dB(A))	Baseline Range (dB(A))	Limit Level (dB(A))	Corrected Noise Level (dB(A))		Wind Speed (m/s)
4-May-22	02:30	54.0			55	Measured Noise Level <limit level<="" td=""><td>Fine</td><td>1.1</td></limit>	Fine	1.1
13-May-22	02:38	53.9			55	Measured Noise Level <limit level<="" td=""><td>Overcast</td><td>0.0</td></limit>	Overcast	0.0
18-May-22	02:18	50.5	57.7	48.6 - 71.7	55	Measured Noise Level <limit level<="" td=""><td>Fine</td><td>1.0</td></limit>	Fine	1.0
27-May-22	02:55	55.2			55	Measured Noise Level <baseline< td=""><td>Fine</td><td>0.2</td></baseline<>	Fine	0.2
1-Jun-22	02:19	51.2			55	Measured Noise Level <limit level<="" td=""><td>Overcast</td><td>0.8</td></limit>	Overcast	0.8

NMS 23 Pai Tau

Date	Start Time	Average Leq (15 min) (dB(A))	Baseline (dB(A))	Baseline Range (dB(A))	Limit Level (dB(A))	Corrected Noise Level (dB(A))		Wind Speed (m/s)
4-May-22	00:12	60.1			55	46.6*	Fine	2.0
13-May-22	00:02	56.7			55	Measured Noise Level <baseline< td=""><td>Overcast</td><td>1.3</td></baseline<>	Overcast	1.3
18-May-22	00:13	59.0	59.9	47.8 - 69.8	55	Measured Noise Level <baseline< td=""><td>Fine</td><td>0.4</td></baseline<>	Fine	0.4
27-May-22	00:06	56.7			55	Measured Noise Level <baseline< td=""><td>Fine</td><td>0.3</td></baseline<>	Fine	0.3
1-Jun-22	00:12	59.9			55	Measured Noise Level <baseline< td=""><td>Overcast</td><td>1.2</td></baseline<>	Overcast	1.2

Note: *Corrected Noise Level in Leq (15min) dB(A) was/were lower than Limit level: 55 dB(A).

NMS 24 Shatin Plaza

Date	Start Time	Average Leq (15 min) (dB(A))	Baseline (dB(A))	Baseline Range (dB(A))	Limit Level (dB(A))	Corrected Noise Level (dB(A))		Wind Speed (m/s)
4-May-22	01:10	59.3			55	53.4*	Fine	0.4
13-May-22	00:58	58.9			55	51.6*	Overcast	0.7
18-May-22	00:46	57.4	58.0	50.2 - 66.7	55	Measured Noise Level <baseline< td=""><td>Fine</td><td>0.8</td></baseline<>	Fine	0.8
27-May-22	01:12	57.9			55	Measured Noise Level <baseline< td=""><td>Fine</td><td>0.4</td></baseline<>	Fine	0.4
1-Jun-22	00:40	57.5			55	Measured Noise Level <baseline< td=""><td>Overcast</td><td>0.7</td></baseline<>	Overcast	0.7

Note:

*Corrected Noise Level in Leq (15min) dB(A) was/were lower than Limit level: 55 dB(A).


NMS 25A Sheung Wo Che


Date	Start Time	Average Leq (15 min) (dB(A))	Baseline (dB(A))	Baseline Range (dB(A))	Limit Level (dB(A))	Corrected Noise Level (dB(A))		Wind Speed (m/s)
4-May-22	00:36	55.8			55	Measured Noise Level <baseline< td=""><td>Fine</td><td>1.7</td></baseline<>	Fine	1.7
13-May-22	00:24	57.8			55	Measured Noise Level <baseline< td=""><td>Overcast</td><td>1.2</td></baseline<>	Overcast	1.2
18-May-22	00:32	52.9	59.7	50.3 - 68.4	55	Measured Noise Level <limit level<="" td=""><td>Fine</td><td>0.6</td></limit>	Fine	0.6
27-May-22	00:26	58.5			55	Measured Noise Level <baseline< td=""><td>Fine</td><td>1.1</td></baseline<>	Fine	1.1
1-Jun-22	00:36	58.0			55	Measured Noise Level <baseline< td=""><td>Overcast</td><td>1.1</td></baseline<>	Overcast	1.1

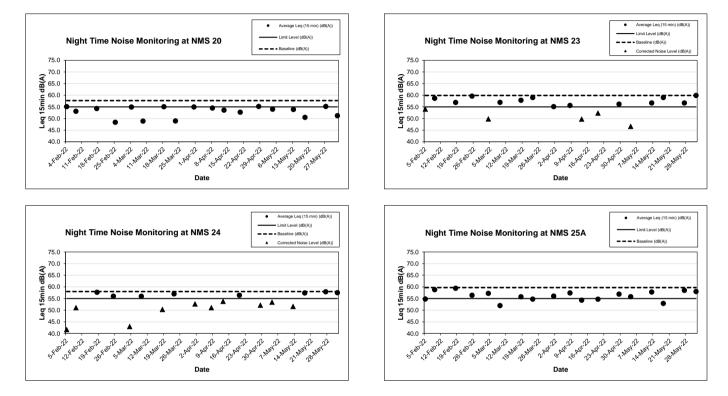
NMS 26 Wo Che Estate

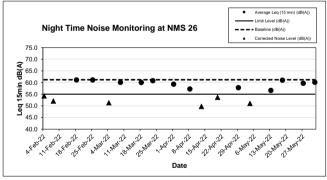
Date	Start Time	Average Leq (15 min) (dB(A))	Baseline (dB(A))	Baseline Range (dB(A))	Limit Level (dB(A))	Corrected Noise Level (dB(A))	Weather	Wind Speed (m/s)
4-May-22	02:38	61.6			55	51.0*	Fine	2.1
13-May-22	02:30	56.6			55	Measured Noise Level <baseline< td=""><td>Overcast</td><td>0.9</td></baseline<>	Overcast	0.9
18-May-22	02:44	61.0	61.2	45.7 - 70.1	55	Measured Noise Level <baseline< td=""><td>Fine</td><td>0.6</td></baseline<>	Fine	0.6
27-May-22	00:51	59.7			55	Measured Noise Level <baseline< td=""><td>Fine</td><td>1.2</td></baseline<>	Fine	1.2
1-Jun-22	02:36	60.1			55	Measured Noise Level <baseline< td=""><td>Overcast</td><td>1.6</td></baseline<>	Overcast	1.6
Noto:	*Corrocted N	oico Lovolin Log (1	Emin) dD(A) was/wara lower	than Limit laval			

*Corrected Noise Level in Leq (15min) dB(A) was/were lower than Limit level: 55 dB(A). Note:









Fugro Development Centre, 5 Lok Yi Street, Tai Lam, Tuen Mun, N.T., Hong Kong. Tel : +852 2450 8233 Fax : +852 2450 6138 E-mail : matlab@fugro.com Website : www.fugro.com



Appendix H

Events and Action Plan

Fugro Development Centre, 5 Lok Yi Street, Tai Lam, Tuen Mun, N.T., Hong Kong. Tel : +852 2450 8233 Fax : +852 2450 6138 E-mail : matlab@fugro.com Website : www.fugro.com



EVENT							
	ET Leader	IEC	SO	Contractor			
Action Level 1. Exceedance for one sample	 Identify the source. Inform the IEC and the SO. Repeat measurement to confirm findings. Increase monitoring frequency to daily. 	 Check monitoring data submitted by the ET Leader. Check Contractor's working method. 	1. Notify Contractor.	 Rectify any unacceptable practice. Amend working methods if appropriate. 			
2. Exceedance for two or more consecutive samples	 Identify the source. Inform the IEC and the SO. Repeat measurement to confirm findings. Increase monitoring frequency to daily. Discuss with the IEC and the Contractor on remedial actions required. If exceedance continues, arrange meeting with the IEC and the SO. If exceedance stops, cease additional monitoring. 	 Check monitoring data submitted by the ET Leader. Check the Contractor's working method. Discuss with the ET Leader and the Contractor on possible remedial measures. Advise the SO on the effectiveness of the proposed remedial measures. Supervisor implementation of remedial measures. 	 Confirm receipt of notification of failure in writing. Notify the Contractor. Ensure remedial measures properly implemente d. 	 Submit proposals for remedial actions to IEC within 3 working days of notification. Implement the agreed proposals. Amend proposal if appropriate. 			
Limit Level							
1. Exceedance for one sample	 Identify the source. Inform the SO and the EPD. Repeat measurement to confirm findings. Increase monitoring frequency to daily. Assess effectiveness of Contractor's remedial actions and keep the IEC, the EPD and the SO informed of the results. 	 Check monitoring data submitted by the ET Leader. Check Contractor's working method. Discuss with the ET Leader and the Contractor on possible remedial measures. Advise the SO on the effectiveness of the proposed remedial measures. Supervisor implementation of remedial measures. 	 Confirm receipt of notification of failure in writing. Notify the Contractor. Ensure remedial measures are properly implemented. 	 Take immediate action to avoid further exceedance. Submit proposals for remedial actions to IEC within 3 working days of notification. Implement the agreed proposals. Amend proposal if appropriate. 			
2. Exceedance	 Notify the IEC, the SO and the EPD and the 	1. Discuss amongst the SO, ET	 Confirm receipt of 	1. Take immediate action to avoid			

Event and Action Plan for Construction Dust Monitoring

Fugro Development Centre, 5 Lok Yi Street, Tai Lam, Tuen Mun, N.T., Hong Kong. Tel : +852 2450 8233 Fax : +852 2450 6138 E-mail : matlab@fugro.com Website : www.fugro.com



EVENT				
	ET Leader	IEC	SO	Contractor
for two or more consecutive samples	 Contractor. Identify the source. Repeat measurement to confirm findings. Increase monitoring frequency to daily. Carry out analysis of the Contractor's working procedures to determine possible mitigation to be implemented. Arrange meeting with the IEC and the SO to discuss the remedial actions to be taken. Assess effectiveness of Contractor's remedial actions and keep the IEC, the EPD and the SO informed of the results. If exceedance stops, cease additional monitoring. 	Leader and the Contractor on the potential remedial actions. 2. Review the Contractor's remedial actions whenever necessary to assure their effectiveness and advise the SO accordingly. 3. Supervisor implementation of remedial measures.	 notification of failure in writing. 2. Notify the Contractor. 3. In consultation with the Contractor on the remedial measures to be implemented. 4. Ensure remedial measures are properly implemented. 5. If exceedance continues, consider what activity of the work is responsible and instruct the Contractor to stop that activity of work until the exceedance is abated. 	further exceedance. 2. Submit proposals for remedial actions to IEC within 3 working days of notification. 3. Implement the agreed proposals. 4. Resubmit proposals if problem still not under control. 5. Stop the relevant activity of works as determined by the SO until the exceedance is abated.

FUGRO TECHNICAL SERVICES LIMITED Fugro Development Centre, Tel :+852 2450 8233

Fugro Development Centre, 5 Lok Yi Street, Tai Lam, Tuen Mun, N.T., Hong Kong. Tel : +852 2450 8233 Fax : +852 2450 6138 E-mail : matlab@fugro.com Website : www.fugro.com



Event and Action Plan for Noise Impact

EVENT		ACTION	N	
	ET Leader	IEC	SO	Contractor
Action Level	 Notify the IEC and the Contractor. Carry out investigation. Report the results of investigation to the IEC. Discuss with the Contractor and formulate remedial measures. Increase monitoring frequency to check mitigation effectiveness. 	 Review the analysed results submitted by the ET. Review the proposed remedial measures by the Contractor and advise the SO accordingly. Supervise the implementation of remedial measures. 	 Confirm receipt of notification of failure in writing. Notify the Contractor. Require the Contractor to propose remedial measures for the analysed noise problem. Ensure remedial measures are properly implemented. 	 Submit noise mitigation proposals to IEC. Implement noise mitigation proposals.
Limit Level	 Notify the IEC, the SO and the Contractor. Identify the source. Repeat measurement to confirm findings. Increase monitoring frequency. Carry out analysis of Contractor's working procedures to determine possible mitigation to be implemented. Inform the IEC, the SO and the EPD the causes & actions taken for the exceedance. Assess effectiveness if the Contractor's remedial actions and keep the IEC and the SO informed of the results. If exceedance stops, cease additional monitoring. 	 Discuss amongst the SO, the ET Leader and the Contractor on the potential remedial actions. Review the Contractor's remedial actions whenever necessary to assure their effectiveness and advise the SO accordingly. Supervise the implementation of remedial measures. 	 Confirm receipt of notification of failure in writing. Notify the Contractor. Require the Contractor to propose remedial measures for the analysed noise problem. Ensure remedial measures are properly implemented. If exceedance continues, consider what activities of the work is responsible and instruct the Contractor to stop that activity of work until the exceedance is abated. 	 Take immediate action to avoid further exceedance, Submit proposals for remedial actions to IEC within 3 working days of notification. Implement the agreed proposals Resubmit proposals if problem still not under control Stop the relevant activity of works as determined by the SO until the exceedance is abated.

Fugro Development Centre, 5 Lok Yi Street, Tai Lam, Tuen Mun, N.T., Hong Kong. Tel : +852 2450 8233 Fax : +852 2450 6138 E-mail : matlab@fugro.com Website : www.fugro.com



Event and Action Plan for Landscape and Visual Impact

Event			Action							
Event		ET			SO		Contractor			
Non-conformity one occasion	on	1. 2. 3. 4.	Identify Source; Inform the Contractor and the SO; Discuss remedial actions with the SO and the Contractor; and Monitor remedial actions until rectification has been completed	1.	Notify Contractor; and Ensure remedial measures are properly implemented.	1.	Amend working methods; Rectify damage and undertake any necessary replacement.			
Repeated Non- conformity		1. 2. 3. 4. 5.	Identify Source; Inform the Contractor and the SO; Increase monitoring frequency; Discuss remedial actions with the SO and the Contractor; Monitor remedial actions until rectification has been completed; and If exceedance stops, cease additional monitoring.	1. 2.	Notify Contractor; and Ensure remedial measures are properly implemented.	1. 2.	Amend working methods; Rectify damage and undertake any necessary replacement.			

Fugro Development Centre, 5 Lok Yi Street, Tai Lam, Tuen Mun, N.T., Hong Kong.

Tel : +852 2450 8233 Fax : +852 2450 6138 E-mail : matlab@fugro.com Website : www.fugro.com



Appendix I

Waste Flow Table

Fugro Development Centre, 5 Lok Yi Street, Tai Lam, Tuen Mun, N.T., Hong Kong.

Tel : +852 2450 8233 Fax : +852 2450 6138 E-mail : matlab@fugro.com Website : www.fugro.com



Waste Flow	Vaste Flow Table for Year 2018												
		Actual Quant	ities of Inert C&I	D Materials Gene	erated Monthly	Actual Quantities of Non-inert C&D Wastes Generated Monthly							
Monthly Ending	Total Quantity Generated (Inert C&D)	Hard Rock and Large Broken Concrete	Reused in the Contract	Reused in other Projects	Disposed as Public Fill	Imported Fill	Metals	Paper/ cardboard packaging	Plastics (see Note 2)	Chemical Waste	Others, e.g., general refuse		
	(in '000Ton)	(in '000kg)	(in '000Ton)	(in '000Ton)	(in '000Ton)	(in '000Ton)	(in '000 kg)	(in '000kg)	(in '000kg)	(in '000kg)	(in '000Ton)		
2018 Jan	0.000	0.000	0.000	0.000	0.000	0.000	0.000	0.000	0.000	0.000	0.000		
2018 Feb	0.000	0.000	0.000	0.000	0.000	0.000	0.000	0.000	0.000	0.000	0.000		
2018 Mar	0.000	0.000	0.000	0.000	0.000	0.000	0.000	0.000	0.000	0.000	0.000		
2018 Apr	0.000	0.000	0.000	0.000	0.000	0.000	0.000	0.000	0.000	0.000	0.000		
2018 May	0.000	0.000	0.000	0.000	0.000	0.000	0.000	0.000	0.000	0.000	0.000		
2018 Jun	0.000	0.000	0.000	0.000	0.000	0.000	0.000	0.000	0.000	0.000	0.000		
Sub-Total	0.000	0.000	0.000	0.000	0.000	0.000	0.000	0.000	0.000	0.000	0.000		
2018 Jul	0.000	0.000	0.000	0.000	0.000	0.000	0.000	0.000	0.000	0.000	0.000		
2018 Aug	0.000	0.000	0.000	0.000	0.000	0.000	0.000	0.000	0.000	0.000	0.000		
2018 Sep	0.000	0.000	0.000	0.000	0.000	0.000	0.000	0.000	0.000	0.000	0.000		
2018 Oct	0.000	0.000	0.000	0.000	0.000	0.000	0.000	0.000	0.000	0.000	0.013		
2018 Nov	0.000	0.000	0.000	0.000	0.000	0.000	0.000	0.000	0.000	0.000	0.004		
2018 Dec	0.001	0.000	0.000	0.000	0.001	0.000	0.000	0.000	0.000	0.000	0.001		
Total	0.001	0.000	0.000	0.000	0.001	0.000	0.000	0.000	0.000	0.000	0.018		

Note:

The waste flow table shall also include C&D materials that are specified in the Contract to be imported for use at the Site.

1) 2) Plastics refer to plastic bottles/containers, plastic sheets/foam from packaging materials.

3) The Contractor shall also submit the latest forecast of the total amount of C&D materials expected to be generated from the Works, together with a breakdown of the nature where the total amount of C&D materials expected to be generated from the Works is equal to or exceeding 50,000 m³.

Fugro Development Centre, 5 Lok Yi Street, Tai Lam, Tuen Mun, N.T., Hong Kong.

Tel : +852 2450 8233 Fax : +852 2450 6138 E-mail : matlab@fugro.com Website : www.fugro.com



Waste Flow	Vaste Flow Table for Year 2019												
		Actual Quant	ities of Inert C&I	D Materials Gene	erated Monthly	Actual Quantities of Non-inert C&D Wastes Generated Monthly							
Monthly Ending	Total Quantity Generated (Inert C&D)	Hard Rock and Large Broken Concrete	Reused in the Contract	Reused in other Projects	Disposed as Public Fill	Imported Fill	Metals	Paper/ cardboard packaging	Plastics (see Note 2)	Chemical Waste	Others, e.g., general refuse		
	(in '000Ton)	(in '000kg)	(in '000Ton)	(in '000Ton)	(in '000Ton)	(in '000Ton)	(in '000 kg)	(in '000kg)	(in '000kg)	(in '000kg)	(in '000Ton)		
2019 Jan	0.000	0.000	0.000	0.000	0.000	0.000	0.000	0.000	0.000	0.000	0.021		
2019 Feb	0.000	0.000	0.000	0.000	0.000	0.000	0.000	0.000	0.000	0.000	0.049		
2019 Mar	0.000	0.000	0.000	0.000	0.000	0.000	0.000	0.000	0.000	0.000	0.048		
2019 Apr	0.100	0.000	0.000	0.000	0.100	0.000	0.000	0.000	0.000	0.000	0.089		
2019 May	0.150	0.000	0.000	0.000	0.150	0.000	0.000	0.000	0.000	0.000	0.175		
2019 Jun	0.000	0.000	0.000	0.000	0.000	0.000	0.000	0.000	0.000	0.000	0.082		
Sub-Total	0.250	0.000	0.000	0.000	0.250	0.000	0.000	0.000	0.000	0.000	0.464		
2019 Jul	0.141	0.000	0.000	0.000	0.141	0.000	0.000	0.000	0.000	0.000	0.069		
2019 Aug	0.431	0.000	0.221	0.000	0.210	0.000	0.000	0.000	0.000	0.000	0.154		
2019 Sep	0.712	0.000	0.223	0.000	0.489	0.297	0.000	0.000	0.000	0.000	0.046		
2019 Oct	0.663	0.000	0.306	0.000	0.357	1.085	0.001	0.027	0.009	0.000	0.027		
2019 Nov	1.154	0.000	0.143	0.000	1.011	0.428	0.000	0.019	0.000	0.000	0.095		
2019 Dec	0.849	0.000	0.023	0.000	0.826	0.074	0.000	0.014	0.001	0.000	0.034		
Total	4.200	0.000	0.916	0.000	3.284	1.884	0.001	0.060	0.010	0.000	0.889		

Note:

The waste flow table shall also include C&D materials that are specified in the Contract to be imported for use at the Site. 1)

Plastics refer to plastic bottles/containers, plastic sheets/foam from packaging materials.

2) 3) The Contractor shall also submit the latest forecast of the total amount of C&D materials expected to be generated from the Works, together with a breakdown of the nature where the total amount of C&D materials expected to be generated from the Works is equal to or exceeding 50,000 m³.

Fugro Development Centre, 5 Lok Yi Street, Tai Lam, Tuen Mun, N.T., Hong Kong.

Tel : +852 2450 8233 Fax : +852 2450 6138 E-mail : matlab@fugro.com Website : www.fugro.com



Waste Flow	Vaste Flow Table for Year 2020												
		Actual Quant	ities of Inert C&I	D Materials Gene	erated Monthly	Actual Quantities of Non-inert C&D Wastes Generated Monthly							
Monthly Ending	Total Quantity Generated (Inert C&D)	Hard Rock and Large Broken Concrete	Reused in the Contract	Reused in other Projects	Disposed as Public Fill	Imported Fill	Metals	Paper/ cardboard packaging	Plastics (see Note 2)	Chemical Waste	Others, e.g., general refuse		
	(in '000Ton)	(in '000kg)	(in '000Ton)	(in '000Ton)	(in '000Ton)	(in '000Ton)	(in '000 kg)	(in '000kg)	(in '000kg)	(in '000kg)	(in '000Ton)		
2020 Jan	0.584	0.000	0.027	0.000	0.557	0.040	0.001	0.030	0.001	0.000	0.039		
2020 Feb	1.072	0.000	0.042	0.000	1.030	0.000	0.001	0.026	0.003	0.000	0.013		
2020 Mar	0.422	0.000	0.006	0.000	0.416	0.062	0.000	0.000	0.000	0.000	0.054		
2020 Apr	0.450	0.000	0.000	0.000	0.450	0.000	0.002	0.085	0.003	0.000	0.025		
2020 May	1.144	0.000	0.000	0.000	1.144	0.319	0.001	0.021	0.005	0.000	0.027		
2020 Jun	3.660	0.000	0.000	0.000	3.660	0.077	0.001	0.027	0.004	0.000	0.048		
Sub-Total	7.332	0.000	0.075	0.000	7.257	0.498	0.006	0.189	0.016	0.000	0.206		
2020 Jul	2.008	0.000	0.014	0.000	1.994	0.000	0.002	0.047	0.006	0.000	0.067		
2020 Aug	2.215	0.000	0.018	0.000	2.197	0.000	0.001	0.040	0.006	0.000	0.014		
2020 Sep	4.305	0.000	0.000	0.000	4.305	0.000	0.002	0.042	0.009	0.000	0.044		
2020 Oct	3.073	0.000	0.002	0.000	3.071	0.000	0.001	0.019	0.005	0.000	0.029		
2020 Nov	1.670	0.000	0.000	0.000	1.670	0.000	0.001	0.030	0.006	0.000	0.036		
2020 Dec	3.498	0.000	0.000	0.000	3.498	0.000	24.751	0.036	0.006	0.000	0.042		
Total	24.101	0.000	0.109	0.000	23.992	0.498	24.764	0.403	0.054	0.000	0.438		

Note:

The waste flow table shall also include C&D materials that are specified in the Contract to be imported for use at the Site. 1)

2) 3) Plastics refer to plastic bottles/containers, plastic sheets/foam from packaging materials.

The Contractor shall also submit the latest forecast of the total amount of C&D materials expected to be generated from the Works, together with a breakdown of the nature where the total amount of C&D materials expected to be generated from the Works is equal to or exceeding 50,000 m³.

Fugro Development Centre, 5 Lok Yi Street, Tai Lam, Tuen Mun, N.T., Hong Kong.

Tel : +852 2450 8233 Fax : +852 2450 6138 E-mail : matlab@fugro.com Website : www.fugro.com



		Actual Quantities of Inert C&D Materials Generated Monthly						Quantities of Non-	inert C&D Wast	es Generated N	lonthly
Monthly Ending	Total Quantity Generated (Inert C&D)	Hard Rock and Large Broken Concrete	Reused in the Contract	Reused in other Projects	Disposed as Public Fill	Imported Fill	Metals	Paper/ cardboard packaging	Plastics (see Note 2)	Chemical Waste	Others, e.g., general refuse
	(in '000Ton)	(in '000kg)	(in '000Ton)	(in '000Ton)	(in '000Ton)	(in '000Ton)	(in '000 kg)	(in '000kg)	(in '000kg)	(in '000kg)	(in '000Ton)
2021 Jan	3.196	0.000	0.000	0.000	3.196	0.000	0.001	0.048	0.855	0.000	0.053
2021 Feb	3.877	0.000	0.000	0.000	3.877	0.032	0.000	0.010	1.642	0.000	0.013
2021 Mar	7.348	0.000	0.000	0.000	7.348	0.000	0.001	0.215	0.004	0.000	0.050
2021 Apr	3.302	0.000	0.000	0.000	3.302	0.100	0.002	0.013	0.004	0.000	0.050
2021 May	2.315	0.000	0.150	0.000	2.165	0.024	0.001	0.008	0.005	0.000	0.106
2021 Jun	1.809	0.000	0.307	0.000	1.502	0.059	0.000	0.000	0.000	0.000	0.029
Sub-Total	21.847	0.000	0.457	0.000	21.390	0.215	0.005	0.294	2.510	0.000	0.301
2021 Jul	2.693	0.000	0.019	0.000	2.674	0.262	0.003	0.011	0.007	0.000	0.119
2021 Aug	3.088	0.000	0.000	0.000	3.088	0.095	0.002	0.007	0.011	0.000	0.071
2021 Sep	1.698	0.000	0.000	0.000	1.698	0.000	0.001	0.004	0.003	0.000	0.049
2021 Oct	1.500	0.000	0.000	0.000	1.500	0.279	0.002	0.003	0.005	0.000	0.021
2021 Nov	3.258	0.000	0.000	0.000	3.258	0.015	0.002	0.009	0.007	0.000	0.070
2021 Dec	1.935	0.000	0.000	0.000	1.935	0.000	0.002	0.003	0.002	0.000	0.035
Total	36.019	0.000	0.476	0.000	35.543	0.866	0.017	0.331	2.545	0.000	0.666

Note:

The waste flow table shall also include C&D materials that are specified in the Contract to be imported for use at the Site. 1)

Plastics refer to plastic bottles/containers, plastic sheets/foam from packaging materials.

2) 3) The Contractor shall also submit the latest forecast of the total amount of C&D materials expected to be generated from the Works, together with a breakdown of the nature where the total amount of C&D materials expected to be generated from the Works is equal to or exceeding 50,000 m³.

Fugro Development Centre, 5 Lok Yi Street, Tai Lam, Tuen Mun, N.T., Hong Kong.

Tel : +852 2450 8233 Fax : +852 2450 6138 E-mail : matlab@fugro.com Website : www.fugro.com



Waste Flow	aste Flow Table for Year 2022											
	Actual Quantities of Inert C&D Materials Generated Monthly						Actual	Quantities of Non-	-inert C&D Wast	es Generated M	lonthly	
Monthly Ending	Total Quantity Generated (Inert C&D)	Hard Rock and Large Broken Concrete	Reused in the Contract	Reused in other Projects	Disposed as Public Fill	Imported Fill	Metals	Paper/ cardboard packaging	Plastics (see Note 2)	Chemical Waste	Others, e.g., general refuse	
	(in '000Ton)	(in '000kg)	(in '000Ton)	(in '000Ton)	(in '000Ton)	(in '000Ton)	(in '000 kg)	(in '000kg)	(in '000kg)	(in '000kg)	(in '000Ton)	
2022 Jan	1.815	0.000	0.064	0.000	1.751	0.097	20.640	0.000	0.000	0.000	0.410	
2022 Feb	2.683	0.000	0.045	0.000	2.638	0.000	0.002	0.004	0.004	0.000	0.022	
2022 Mar	3.039	0.000	0.000	0.000	3.039	0.037	0.000	0.000	0.000	0.000	0.026	
2022 Apr	6.023	0.000	0.000	0.000	6.023	0.030	0.001	0.419	0.005	0.000	0.064	
2022 May	10.291	0.000	0.000	0.000	10.291	0.159	0.001	0.011	0.003	0.000	0.042	
2022 Jun												
Sub-Total	23.851	0.000	0.109	0.000	23.742	0.323	20.644	0.434	0.012	0.000	0.564	
2022 Jul												
2022 Aug												
2022 Sep												
2022 Oct												
2022 Nov												
2022 Dec												
Total	23.851	0.000	0.109	0.000	23.742	0.323	20.644	0.434	0.012	0.000	0.564	

Note:

The waste flow table shall also include C&D materials that are specified in the Contract to be imported for use at the Site.

1) 2) Plastics refer to plastic bottles/containers, plastic sheets/foam from packaging materials.

The Contractor shall also submit the latest forecast of the total amount of C&D materials expected to be generated from the Works, together with a breakdown of the nature where the total amount of C&D 3) materials expected to be generated from the Works is equal to or exceeding 50,000 m³.

Fugro Development Centre, 5 Lok Yi Street, Tai Lam, Tuen Mun, N.T., Hong Kong. Tel : +852 2450 8233 Fax : +852 2450 6138 E-mail : matlab@fugro.com Website : www.fugro.com



Appendix J

Environmental Mitigation Implementation Schedule (EMIS)

Fugro Development Centre, 5 Lok Yi Street, Tai Lam, Tuen Mun, N.T., Hong Kong.
 Tel
 : +852 2450 8233

 Fax
 : +852 2450 6138

 E-mail
 : matlab@fugro.com

 Website
 : www.fugro.com



EIA Review Ref	Location	Environmental Protection Measures/	Implementation Agent	Implementation Status in Construction Phase		
		Noise Measures				
		 Scheduling the construction activities carefully according to the actual site work situation, avoid of concurrent activities and construction works fronting the affected schools, to minimize the total noise generated (max as 102dB (A). 	Contractor	Implemented		
		 PME is recommended to operate in sub-grouping, and different sub-groups shall not be operated concurrently within any half hour period 	Contractor	Implemented		
		 The construction activities should be carried out in the daytime hours (0700 – 1900). Construction Noise Permit (CNP) for constriction activities is required during evening or night time hours. 	Contractor	Implemented		
3.10.2, 3.10.3, 3.10.14,		 Construction work programme should be considered before actual construction work is undertaken, and noise mitigation measures should be implemented to minimize the potential construction noise impact. Selection and optimization of construction programmes, avoidance and reduction of parallel operation of noisy PME during noise sensitive periods. 	Contractor	Implemented		
3.10.15 and Table 3.10	Within the boundaries of all construction	 Use of well-maintained and regularly-serviced plant during the works. 	Contractor	Implemented		
		• Plant operating on intermittent basis should be turned off or throttled down when not in active use.	Contractor	Implemented		
		boundaries of all construction	boundaries of all construction	 Plant that is known to emit noise strongly in one direction should be orientated to face away from the NSRs. 	Contractor	Not Applicable
				 Silencers, mufflers and enclosures for plant should be used where possible and maintained adequately throughout the works. 	Contractor	Implemented
	sites.	Fixed plants should be sited away from NSRs where possible.	Contractor	Not Applicable		
		 Stockpiles of excavated materials and other structures such as site buildings should be used effectively to screen noise from the works. 	Contractor	Not Applicable		
3.10.4, 3.10.5 and		 The use of particular plant with equipment quieter than those specified in the GW-TM are recommended to reduce the noise levels generated by the plant. 	Contractor	Implemented		
Table 3.3		 Other type of quiet PME are allowed to use for their needs based on the actual construction conditions and programmes 	Contractor	Implemented		
		 Temporary noise barriers provide noise attenuation by screening NSRs from stationary and mobile plants from direct line-of-sight in shadow zone. 	Contractor	Implemented		
3.10.6 to 3.10.9		 The use of 3m high moveable barriers with skid footing and a small cantilevered upper portion should be adopted. The barrier material shall have a surface mass of not less than 14kg/m² on skid footing with 25mm thick internal sound absorptive lining to achieve the maximum screening effect. 	Contractor	Not Applicable		
		 These temporary noise barriers should be located immediately adjacent to working area. 	Contractor	Implemented		

Fugro Development Centre, 5 Lok Yi Street, Tai Lam, Tuen Mun, N.T., Hong Kong. Tel : +852 2450 8233 Fax : +852 2450 6138 E-mail : matlab@fugro.com Website : www.fugro.com



EIA Review Ref	Location	Environmental Protection Measures/	Implementation Agent	Implementation Status in Construction Phase
		 The temporary noise barriers should be located along the working area to make sure the construction plant could be screened during all kinds of construction activities as far as practicable. 	Contractor	Not Applicable
		 Noise jacket/muffler shall be used to cover the noisy part of the engine or at the engine exhaust of particular mobile plants respectively when temporary noise barriers are not practicable or noise reduction achieved is insufficient. 	Contractor	Implemented
		 For the stationary plant bored pile oscillator, temporary noise barriers of sufficient height with skid footing and small cantilevered upper portion should be provided. 	Contractor	Not Applicable
		 Barrier material of surface density of at least 14 kg/m² is recommended in order to achieve the necessary screening effect. 	Contractor	Not Applicable
3.10.10		 Full noise enclosures should cover the PME or fixed plants such as air compressor. 	Contractor	Implemented
		 Silencers, mufflers and enclosures for plant should be used where possible and maintained adequately throughout the works; 	Contractor	Not Applicable
3.10.3		 Where possible fixed plants should be sited away from NSRs; and 	Contractor	Not Applicable
		 Stockpiles of excavated materials and other structures such as site buildings should be used effectively to screen noise from the works. 	Contractor	Not Applicable
		Air Quality Measures		
		 The Contractor shall notify any specific construction works as stated in the Air Pollution Control (Construction Dust) Regulation to the Authority before the commencement of such work. Dust mitigation measures stipulated in the Air Pollution Control (Construction Dust) Regulation should be implemented to control dust emissions from all construction work sites. 	Contractor	Implemented
4.12.1 and		 The Contractor shall undertake at all times to prevent dust nuisance as a result of his activities. Dust suppression measures such as the water spraying are necessary and should be installed to ensure that the air quality at the boundary of the site and at any sensitive receivers complies with the Hong Kong Air Quality Objectives. 	Contractor	Implemented
4.12.2	construction	 The Contractor shall apply for a license or permit under the requirements of the relevant legislation (e.g. Air Pollution Control Ordinance and its subsidiary regulations) wherever applicable. 	Contractor	Implemented
		 Watering of unpaved areas, access roads, construction areas and dusty stockpiles shall be undertaken at least eight times daily during dry and windy weather. Watering of the haul road shall be undertaken four to eight times daily during dry or windy weather. Water sprays may be either fixed or mobile to follow individual areas to be wetted as and when required. Application of suitable wetting agents, such as dust suppression chemicals, shall be used in addition to water, especially during the dry season (October to December). It is also suggested that watering with 	Contractor	Implemented

Fugro Development Centre, 5 Lok Yi Street, Tai Lam, Tuen Mun, N.T., Hong Kong.
 Tel
 : +852 2450 8233

 Fax
 : +852 2450 6138

 E-mail
 : matlab@fugro.com

 Website
 : www.fugro.com



EIA Review Ref	Location	Environmental Protection Measures/	Implementation Agent	Implementation Status in Construction Phase
		complete coverage of active construction area eight times a day.		
		• Effective water sprays shall be used during the delivery and handling of all raw sand and aggregate, and other similar materials, wet dust is likely to be created and to dampen all stored materials during dry and windy weather.	Contractor	Implemented
		 Stockpiles of sand, aggregate or any other dusty materials greater than 20m³ shall be enclosed on three sides, with walls extending above the pile and 1 meter beyond the front of the pile. 	Contractor	Implemented
		 Suitable chemical wetting agent such as dust suppression chemical shall be used on completed cuts and fills to reduce wind erosion. 	Contractor	Not Applicable
		 Areas within the construction site where there is a regular movement of vehicles shall have a paved surface and be kept clear of loose surface material. 	Contractor	Implemented
		 The Contractor shall restrict all motorized vehicles within the construction site, excluding those on public roads, to maximum speed of 20 km per hour and confine haulage and delivery vehicles to designated roadways inside the Site. 	Contractor	Implemented
		 Construction working areas should be restricted to a minimum practicable size. 	Contractor	Implemented
		 The Contractor shall ensure that no earth, rock or debris is deposited on public or private rights of way as result of his activities, including any deposits arising from the movement of plant or vehicles. 	Contractor	Implemented
4.12.1		• The Contractor shall provide a wheel washing facility at the exits from work areas to the satisfaction of the Engineer and to the requirements of the Commissioner of Police. Water in wheel washing facilities and sediment shall be changed and removed respectively at least once a month.	Contractor	Implemented
		 The Contractor shall submit details of the wheel washing facilities, which shall be usable prior to any earthworks excavation activity on the construction site. The Contractor shall also provide a hard-surfaced road between any washing facility and the public road. 	Contractor	Implemented
		 In the event of any spoil or debris from construction works being deposited on adjacent land, or steams, or any slit being washed down to any area, then all such spoil, debris or material and silt shall be immediately removed and the affected land and areas restored to their natural state by the Contractor to the satisfaction of the Engineer. 	Contractor	Implemented
		 If spoil cannot be immediately transported out of the Site, stockpiles should be stored in sheltered areas. 	Contractor	Implemented
		 Plant and vehicles shall be inspected annually to ensure that they are operating efficiently and that exhaust emissions are not causing a nuisance. All site vehicle exhausts should be directed vertically upwards or directed away from ground. 	Contractor	Implemented

Fugro Development Centre, 5 Lok Yi Street, Tai Lam, Tuen Mun, N.T., Hong Kong.
 Tel
 : +852 2450 8233

 Fax
 : +852 2450 6138

 E-mail
 : matlab@fugro.com

 Website
 : www.fugro.com



EIA Review Ref	Location	Environmental Protection Measures/	Implementation Agent	Implementation Status in Construction Phase
4.12.1, 4.13.1 and		•Construction dust monitoring shall be carried out at representative monitoring locations during the construction period.	Contractor	Implemented
Table 8.2		• Path for complaints and handling procedures should be set up and implement.	Contractor	Implemented
		 Dark smoke emission shall be control in accordance with the Air Pollution Control (Smoke) Regulation and ETWB TCW 19/2005. 	Contractor	Implemented
NA		 Plant and equipment should be well maintained to prevent dark smoke emission. 	Contractor	Implemented
		 Only approved or exempted Non-road Mobile Machineries (NRMMs) including regulated machines and non-road vehicles with proper labels are allowed to be used in specified activities on-site. 	Contractor	Partially Implemented
		Water Quality Measures		
		 Silt-laden surface run-off should be prevented from directly entering the sensitive receivers during the construction works. The mitigation measures described below for the construction phase are in accordance with ProPECC PN 1/94: 		Partially Implemented
	Within the	• Construction works should be programmed so as to minimise excavation during the wet season (April to September). If this is not possible then measures should be taken to minimise the areas exposed by covering temporary exposed slopes with tarpaulins or similar material, the protection of temporary road surfaces with gravel or crushed stone and the early reinstatement of final surfaces with hydro seed grass/shrub mixture. This latter measure would have the added benefit of reducing the windblown dust during the dry season. Where temporary covering of slopes is required this should be carried out before the onset of the rainfall or storm.	Contractor	Implemented
5.7	all	 Existing and newly constructed open manholes should be covered and sealed to prevent run off and water borne debris entering the drainage network without having previously passed through a sediment trap. 		Implemented
	sites.	• Stock piles of construction materials, sand and gravel or excavated material should be covered with tarpaulins prior to rainstorms. The washing of material from the stockpiles directly into the storm drains should be prevented by passing the run off through a sediment trap.		Implemented
		• The surface water from the site should be discharged into storm water drain after passing through sand and silt traps designed to accommodate the maximum discharge from the site. Within the site channels, bunds or sandbags should be used to direct run off into the traps. Storm water from outwit the site should be prevented from washing over the site by the construction of interceptor channels at the site boundary. Both perimeter channels and the sedimentation traps should be constructed prior to the commencement of site formation and earthworks.	Contractor	Partially Implemented
		• The efficiency of the interceptor channels, traps and sedimentation chambers should be maintained	Contractor	Implemented

Fugro Development Centre, 5 Lok Yi Street, Tai Lam, Tuen Mun, N.T., Hong Kong.
 Tel
 : +852 2450 8233

 Fax
 : +852 2450 6138

 E-mail
 : matlab@fugro.com

 Website
 : www.fugro.com



EIA Review Ref	Location	Environmental Protection Measures/	Implementation Agent	Implementation Status in Construction Phase
		by regular cleaning of accumulated silt and sand. Particular attention should be paid to maintenance following heavy rainfall and immediately after the issue of heavy rainfall warning by the Hong Kong Observatory.		
		 The ingress of rainwater into trenches should be minimised by the construction of bunds to prevent water flowing into the trench and covering by tarpaulins to prevent direct entry. The lengths of excavated trenches should be minimised and backfilled at the earliest opportunity. Water pumped from the trenches should be discharged to the storm water drains following passage through a suitable silt trap. 	Contractor	Implemented
		 Any ground water seeping into any trenches or foundation works should be passed through a silt trap prior to discharge to the storm water drains. 	Contractor	Implemented
		• The water used for the washing down of mixing drums used for onsite batching of concrete and delivery lorries for off-site batched concrete should be recycled whenever possible. Wastewater generated from the washing which is discharged should be passed through a silt trap before discharge to the storm water system.	Contractor	Not Applicable
		 The wastewater from the washing of the wheels and subframe of vehicles returning from the site onto public roads will contain suspended solids and debris. A washing bay should be provided at the exit from the site and should, where practicable, incorporate water recirculation. Water from the washing bay which is discharged to the storm water system should first be passed through a silt trap which also includes an oil/grease removal weir. 	Contractor	Implemented
		 Plant maintenance areas should be paved to prevent waste oils soaking into the ground. Where possible the area should be undercover to minimise the formation of runoff and any runoff from the paved area passed through an oil trap before being discharged to the storm drains. Fuel storage tanks should be surrounded by bunds with a capacity of at least 150% of the storage capacity. The bunded areas should be able to be drained of rain water through the petrol interceptor and accumulated rain removed at regular intervals. 	Contractor	Implemented
		 Waste oils from the site should be collected and stored for recycling or disposal in accordance with the Waste Disposal Ordinance and absorbent cloths and granules should be available for the cleanup of spillages. 	Contractor	Implemented
		 Sewage from toilets and kitchens should be discharged directly into a foul sewer. If it is not possible to locate the site offices within easy access of a foul sewer a septic tank and soakaway should be constructed before the offices are occupied. Chemical toilets should be emptied on a daily basis and the contents taken to a foul sewer or the Sha Tin Sewage Treatment Works for disposal. 	Contractor	Implemented

Fugro Development Centre, 5 Lok Yi Street, Tai Lam, Tuen Mun, N.T., Hong Kong.
 Tel
 : +852 2450 8233

 Fax
 : +852 2450 6138

 E-mail
 : matlab@fugro.com

 Website
 : www.fugro.com



EIA Review Ref	Location	Environmental Protection Measures/	Implementation Agent	Implementation Status in Construction Phase
		Wastewater collected from canteen kitchens should be discharged to the foul sewers via grease traps which provide a minimum of 20 minutes retention during peak flow. All discharges into foul sewers and storm sewers should have to be complied with TM standards under WPCO.		
		 Run off from roofed surfaces of site facilities should be collected and diverted to a storm water drain. Passage through a silt trap is only required if the water is diverted via open .channels which might accumulate solids during non-rainy periods or which intercept surface run off from unpaved areas. 		Not Applicable
		• Discharges from the site shall be required to meet the terms and conditions of a valid WPCO Water Pollution Control Ordinance (WPCO).	Contractor	Implemented
		 Regular site inspection of the construction works shall be carried out to determine compliance with the Inspection should be included: 	e recommended m	nitigation measures.
		(i) The functioning of onsite surface water collection channels and sediment traps.	Contractor	Implemented
		(ii) The functioning of interception channels at the boundary of the works areas	Contractor	Implemented
		(iii) The covering of stockpiles of fill and construction materials and the routing of any run off through the sediment traps.	Contractor	Implemented
Section 12.6 of the		(iv) The pumping procedures for emptying trenches and other excavations and the use of silt traps prior to the discharge of the water to the storm water system.	Contractor	Implemented
Approved EIA Report		(v) The use of washwater for hosing down concrete mixing and delivery vehicles and other vehicles leaving the site and the routine of excess water from the facility through sediment traps.	Contractor	Implemented
		(vi) The operation of the plant maintenance areas to control small spillages and the correct management of the fuel storage bunded area.	Contractor	Implemented
		(vii) The connection of the site office wastewater discharge to an existing foul sewer if appropriate or the operation of the kitchen wastewater grease trap and the regular emptying of the chemical toilets	Contractor	Implemented
		(viii)The operation of the roof rain water collection and drainage system.	Contractor	Implemented
		Landscape and Visual Mitigation Measures		
		Construction Phase		
Table 6.5	During construction within the	• Existing trees shall be preserved as much as possible. Detailed tree preservation and transplanting proposals shall be submitted to relevant government departments for approval in accordance with DEVB TC (W) No. 7/2015.		Implemented
	Project Boundary.	 Topsoil will be conserved as far as possible during the road improvement works and utilized during the replanting operations. The stock piling height of the topsoil will not be more than 2m. 	Contractor	Implemented

Fugro Development Centre, 5 Lok Yi Street, Tai Lam, Tuen Mun, N.T., Hong Kong.
 Tel
 : +852 2450 8233

 Fax
 : +852 2450 6138

 E-mail
 : matlab@fugro.com

 Website
 : www.fugro.com



EIA Review Ref	Location	Environmental Protection Measures/	Implementation Agent	Implementation Status in Construction Phase
		 Old and valuable trees (OVTs) identified in the Project Boundary shall be protected in accordance with ETWB TCW no. 29/2004. 	Contractor	Implemented
		 Night-time lighting glare shall be properly managed and control during construction so as to minimize any adverse visual impact on adjacent VSRs. 	Contractor	Implemented
		 Decorative screen hoarding with design compatible with the surrounding landscape setting shall be erected along the southern boundary of Tai Po Road to mitigate any potential adverse impact on adjacent Pedestrian and Cyclists on Footpath/Bicycle Track. 		Not Applicable
		Operation Phase		
		• Compensatory planting shall be provided within and outside the project boundary where possible. Detailed compensatory planting proposal will be prepared in accordance with DEVB TC (W) No. 7/2015.	Contractor	Not Applicable
	During construction	 Planting shall be undertaken at the earliest practical time in the construction period. The planting proposal shall aim to strengthen the existing tree species and supplement the existing tree planting to provide an effective screen to ameliorate any potential landscape and visual impacts. The proposed species to be utilized for road improvement works shall be agreed with LCSD and future maintenance authorities. All the proposed species for compensatory planting shall be suitable for roadside streetscape planting. 	Contractor	Not Applicable
	within the Project Boundary.	• Provision of visually pleasing noise barriers and enclosures design shall be proposed. The design of these structures aims to minimize any potential visual impact and visually integrate the proposed structures into the adjacent landscape context. This should be achieved through the use of form, color, tones, materials and planting materials.	Contractor	Not Applicable
		 Aesthetically pleasing hard landscape treatment of the carriageway and roadside furniture shall be proposed, including development of chromatic themes in the architectural treatment of engineering structures, and the consideration of landscape lighting and special landscape features. 	Contractor	Not Applicable
		 Shrubs and climbers planting are proposed on the facade of Noise Enclosures and Barriers to mitigate any adverse impact on adjacent VSRs in area where space for tree planting is not feasible. 	Contractor	Not Applicable
	-	Waste Management Measures		
7.6.2 to 7.6.4	all	 In accordance with ETWB TC (W) No. 19/2005 - Environmental Management on Construction Sites", the Contractor shall prepare and implement a Waste Management Plan (WMP) as part of the Environmental Management Plan (EMP). The EMP shall describes the arrangements for avoidance, reuse, recovery, recycling, storage, collection, treatment and disposal of different 	Contractor	Implemented

Fugro Development Centre, 5 Lok Yi Street, Tai Lam, Tuen Mun, N.T., Hong Kong.
 Tel
 : +852 2450 8233

 Fax
 : +852 2450 6138

 E-mail
 : matlab@fugro.com

 Website
 : www.fugro.com



EIA Review Ref	Location	Environmental Protection Measures/	Implementation Agent	Implementation Status in Construction Phase
	sites.	categories of waste to be generated from the construction activities. Such a management plan should incorporate site specific factors, such as the designation of areas for segregation and temporary storage of reusable and recyclable materials. The EMP should be submitted to the Engineer for approval.		
		 The Contractor should implement the waste management practices in the EMP throughout the construction stage of the Project. The EMP should be reviewed regularly and updated by the Contractor. 		Implemented
		• Recommendations of good site practices and waste reduction measures should be stated in order to achieve avoidance and minimization of waste generation in the hierarchy.	Contractor	Implemented
7.6.5 to 7.6.6		 Environmental Management Plan (EMP) and trip-ticket system shall be implemented for monitoring management of waste. 	Contractor	Implemented
		 Specific measures targeting the mitigation of impacts in works areas and the transportation of spoil off-site should be provided to minimize the potential impacts to the surrounding environment. 	Contractor	Implemented
7.6.7	within the	 To facilitate adoption of the best-practice philosophy, training shall be provided to all personnel working on site. The training shall promote the concept of general site cleanliness and clearly explain the appropriate waste management procedures defined in the EMP. Overall, the training should encourage all workers to reduce, reuse and recycle wastes. 	Contractor	Implemented
	construction	 The contractor's environmental performance shall be monitored and controlled through the weekly en environmental walks shall include: 	vironmental walks	. The items after the
	as transportatio	• A review of the EMP in particular the suitability of the environmental measures on nuisance abatement and waste management adopted by the contractor;	Contractor	Implemented
	n routes to	 The environmental performance of the contractor and his sub-contractors; 	Contractor	Implemented
	designed areas for off-	 The effectiveness of the environmental measures on nuisance abatement and waste management implemented on the site, and any complaints received; and 	Contractor	Implemented
7.6.8 to 7.6.9	of materials/Pri	• The promptness of rectification or improvement actions of the Contractor on the defects and deficiencies identified during inspections of the site.	Contractor	Implemented
	or to and during construction activities.	 Waste shall only be disposed of at licensed sites and the WMP should include procedures to ensure that illegal disposal of wastes does not occur. Only waste haulers authorized to collect the specific category of waste concerned should be employed and a trip ticket system shall be implemented for offsite disposal of inert C&D materials and non-inert C&D materials at public fill reception facilities and landfills, respectively. Appropriate measures should be employed to minimize windblown litter and dust during transportation by either covering trucks or transporting wastes in 	Contractor	Implemented

Fugro Development Centre, 5 Lok Yi Street, Tai Lam, Tuen Mun, N.T., Hong Kong.
 Tel
 : +852 2450 8233

 Fax
 : +852 2450 6138

 E-mail
 : matlab@fugro.com

 Website
 : www.fugro.com



EIA Review Ref	Location	Environmental Protection Measures/	Implementation Agent	Implementation Status in Construction Phase
		enclosed containers.		
7.6.10		• Work site(s) shall be arranged and managed to facilitate the proper management of wastes and materials. The WMP shall include plans indicating specific areas designated for the storage of particular types of waste, reusable and recyclable materials as well as areas and management proposals for any stockpiling areas. Waste storage areas should be well maintained and cleaned regularly. Specific provisions for different types of material are outlined below. In general, these areas should be designed to avoid cross contamination of materials as well as pollution of the surrounding environment.	Contractor	Implemented
		 In order to minimize the impact resulting from collection and transportation of C&D material for off- site disposal, the excavated fill materials should be reused on site as backfill material as far as possible. 	Contractor	Implemented
		 Careful design, planning and good site management should be maintained in order to minimise over ordering and generation of surplus materials such as concrete, mortars and cement grouts. The design of formwork should maximise the use of standard wooden panels so that high reuse levels can be achieved. Alternatives such as steel formwork or plastic facing should be considered to increase the potential for reuse. 	Contractor	Implemented
7.6.11 to 7.6.14		 C&D materials should be segregated on site into different waste and material types. The Contractor should clearly demonstrate in the EMP how he intends to maximise the reuse of C&D material on-site. Where reuse of materials on site is not feasible, the Contractor should explore opportunities for recycling materials off-site, and inert C&D materials shall be reused on site as much as possible. 	Contractor	Implemented
		 Paving bricks arising from existing pavement should be recycled on site as much as possible. 	Contractor	Not Applicable
		 Existing marginal roadside barriers comprise pre-cast units should be reused in the following widening works as much as possible, 	Contractor	Not Applicable
		 Existing bridge parapets comprise aluminum post and railings, which have a recyclable value and should be sold for reconditioning or reused for scrap metal as much as possible 	Contractor	Not Applicable
		 Any stockpile should be sited away from existing watercourses and suitably covered to prevent wind erosion and impacts on air and water quality. 	Contractor	Not Applicable
7.6.15 to		 Chemical waste shall be handled in accordance with the Code of Practice on the Packaging, Handli as follows. Containers used for the storage of chemical wastes should: 	ing and Storage	of Chemical Wastes
7.6.17		 be suitable for the substance they are holding, resistant to corrosion, maintained in a good condition, and securely closed; 	Contractor	Partially Implemented

Fugro Development Centre, 5 Lok Yi Street, Tai Lam, Tuen Mun, N.T., Hong Kong.
 Tel
 : +852 2450 8233

 Fax
 : +852 2450 6138

 E-mail
 : matlab@fugro.com

 Website
 : www.fugro.com



EIA Review Ref	Location	Environmental Protection Measures/	Implementation Agent	Implementation Status in Construction Phase
		 have a capacity of less than 450L unless the specifications have been approved by the EPD; and 	Contractor	Implemented
		 display a label in English and Chinese in accordance with instructions prescribed in Schedule 2 of the Waste Disposal (Chemical Waste) (General) Regulation (Cap. 354C). 	Contractor	Implemented
		The storage area for chemical wastes should:		
		 be clearly labelled and used solely for the storage of chemical waste; 	Contractor	Implemented
		• be enclosed on at least 3 sides;	Contractor	Partially Implemented
		• have an impermeable floor and bunding, of capacity to accommodate 110% of the volume of the largest container or 20% by volume of the chemical waste stored in that area, whichever is the greatest;		Implemented
		 have adequate ventilation; 	Contractor	Implemented
		• be covered to prevent rainfall entering (water collected within the bund must be tested and disposed as chemical waste if necessary); and	Contractor	Implemented
		 be arranged so that incompatible materials are adequately separated. 	Contractor	Implemented
		The Contractor shall register with EPD as a Chemical Waste Producer. Waste oils and other chemica (Chemical Waste) (General) Regulation will require disposal by appropriate means and could require Appropriate means include disposal:		
		 via a licensed waste collector; and 	Contractor	Implemented
		 to a facility licensed to receive chemical waste, such as the Chemical Waste Treatment Facility which also offers a chemical waste collection service and can supply the necessary storage containers; or 		Implemented
		• to a reuser of the waste, under approval from EPD.	Contractor	Not Applicable
7.6.18 to 7.6.20		 General refuse generated on-site should be stored in enclosed bins or compaction units separate from construction and chemical wastes. A reputable waste collector should be employed by the Contractor to remove general refuse from the site, separately from construction and chemical wastes, on a daily or every second day basis to minimize odour, pest and litter impacts. The burning of refuse on construction sites is prohibited by law. 	Contractor	Implemented
		Separate labelled bins should be provided if feasible.	Contractor	Implemented
		• Office waste can be reduced through recycling of paper if volume is large enough to warrant collection. Participation in a local collection scheme should be considered if one is available.	Contractor	Implemented
7.7.1		• All wastes produced during the construction of the Project shall be handled, stored, and disposed of in accordance with good waste management practices and relevant regulations and	Contractor	Partially Implemented

Fugro Development Centre, 5 Lok Yi Street, Tai Lam, Tuen Mun, N.T., Hong Kong. Tel : +852 2450 8233 Fax : +852 2450 6138 E-mail : matlab@fugro.com Website : www.fugro.com



EIA Review Ref	Location	Environmental Protection Measures/	Implementation Agent	Implementation Status in Construction Phase
		requirements.		
		• The mitigation measures recommended in the EIA/EIA review report should form a basis of the WMP to be developed by the Contractor in the construction phase of the Project.	Contractor	Implemented
EP 1.5		General Condition		
N.A	construction within the Project Boundary.	• The Permit Holder shall display conspicuously a copy of this Permit on the Project site(s) at all vehicular site entrance/exits or at a convenient location for public information at all times. The Permit Holder shall ensure that the most updated information about the Permit, including ant amended Permit, is displayed at such locations. If the Permit Holder surrenders a part or the whole of the Permit, the notice he sends to the Director shall also be displayed at the same locations as the original Permit. The suspended, varied or cancelled Permit shall be removed from display at the Project site(s).	Contractor	Partially Implemented

Implementation status: Implemented / Partially Implemented / Not Implemented / Not Observed / Not Applicable

Fugro Development Centre, 5 Lok Yi Street, Tai Lam, Tuen Mun, N.T., Hong Kong. Tel : +852 2450 8233 Fax : +852 2450 6138 E-mail : matlab@fugro.com Website : www.fugro.com



Appendix K

Weather and Meteorological Conditions during Reporting Month

Fugro Development Centre, 5 Lok Yi Street, Tai Lam, Tuen Mun, N.T., Hong Kong. Tel : +852 2450 8233 Fax : +852 2450 6138 E-mail : matlab@fugro.com Website : www.fugro.com



Data	Mean		Air Temperature	9	Mean Relative	Total
Date	Pressure (hPa)	Maximum (deg. C)	Mean (deg. C)	Minimum (deg. C)	Humidity (%)	Rainfall (mm)
	-	-	May 2022	-	-	
1	1012.6	24.6	20.7	17.1	18.8	32.4
2	1014.6	21.3	18.5	16.4	15.7	23.4
3	1015.8	26.6	22.3	18.8	14.6	-
4	1014.3	28.5	24.6	21.6	16.8	-
5	1012.6	29.3	25.2	23.2	19.9	-
6	1012.4	28.9	25.5	23.4	20.7	-
7	1013	29.7	25.4	23.6	20.9	0.8
8	1013.2	27.5	25	23.4	19.1	Trace
9	1012.3	29	25.6	24.3	20.8	Trace
10	1009.7	27.7	25.7	24.4	23.6	1.4
11	1007.8	25.9	25	24.2	24.1	61.4
12	1006	27	25.8	24.6	24.2	123.5
13	1005.2	26.9	25.5	24.3	24.1	107.1
14	1008.2	26.5	24.6	23.5	23.5	5
15	1009.8	24.9	22.6	20.8	21.1	26.2
16	1012.4	20.8	20	18.8	17.5	4.7
17	1013.6	26.3	22.4	19.6	16.9	-
18	1013.8	27.1	23.9	21.9	13.3	-
19	1011.9	30	25.8	23.5	18.2	-
20	1009.2	30.9	26.9	24.5	22.1	-
21	1007.8	30.7	26.9	24.6	22.6	-
22	1007.3	27.2	25	24.1	21.9	0.6
23	1007.6	24.8	24	23.1	22.3	11.2
24	1009.2	25	24.4	23.7	23.3	10.3
25	1007.7	27.4	25.3	23.8	23.7	1.3
26	1004.7	28.6	26.7	25.1	24.6	2.4
27	1004.3	28.5	27.4	26.1	25.3	24.7
28	1005.5	31.3	28.7	27.1	25.2	Trace
29	1005.8	32.2	29.1	27.8	25.1	Trace
30	1005.9	32.7	29.2	27.4	24.9	Trace
31	1006.8	30.7	28.2	27.4	24.9	0.1

Source: Hong Kong Observatory

Fugro Development Centre, 5 Lok Yi Street, Tai Lam, Tuen Mun, N.T., Hong Kong. Tel : +852 2450 8233 Fax : +852 2450 6138 E-mail : matlab@fugro.com Website : www.fugro.com



Appendix L

Cumulative statistics on Environmental Complaints, Notifications of Summons and Successful Prosecutions

Fugro Development Centre, 5 Lok Yi Street, Tai Lam, Tuen Mun, N.T., Hong Kong.

 Tel
 : +852 2450 8233

 Fax
 : +852 2450 6138

 E-mail
 : matlab@fugro.com

 Website
 : www.fugro.com



Environmental Complaints Log

Reference No.	Date of Complaint Received	Received From	Received By	Nature of Complaint	Date of Investigation	Investigation summary & Conclusion	Date of Reply
COM-2019- 005	02/02/2019	EPD	CCZJV	Noise	13/02/2019	According to the photo taken from the complainant, the complaint was related to the project. Although the tree felling works were covered by the valid CNP (GW-RN0783-18), Contractor was reminded to strictly follow and fully comply with the CNP conditions and the mitigation measures stipulated in the EM&A Manual when construction activities are operating during restricted hour. Contractor was recommended to increase the frequency of using the electrical chain saw instead of the diesel chain saw for reducing the noise impact. Environmental Team conducted additional ad-hoc noise monitoring on 19:00 14 th February 2019 to 07:00 15 th February 2019 for evaluate the effectiveness on the proposed mitigation measures. No project-related noise exceedance case on 14-15 Feb 2019 Contractor's night tree-felling and removal works. The proposed mitigation measures were effective for noise impact.	20/02/2019
COM-2019- 006	22/02/2019	Project Hotline of NE/2017/ 05	CCZJV	Noise	26/02/2019	According to the location of complainant from Kwai Wo House, the complaint was related to the project. Although the tree felling works were covered by the valid CNP (GW-RN0783-18), Contractor was reminded to strictly follow and fully comply with the CNP conditions and the mitigation measures stipulated in the EM&A Manual when construction activities are operating during restricted hour. An extended barrier at the top acts as a cantilever shape was recommended to modify the existing semi- enclosure installed in the cherry picker Also, three sides with top as a semi-enclosure to be used and those tree felling activities should be inside the semi-enclosure in the ground slope. The main contractor had been recommended to review their works program and methods of tree felling as to minimize the night time tree felling activities.	04/03/2019
COM-2019- 0010	28/03/2019	Project Hotline of NE/2017/ 05	CCZJV	Noise	28/03/2019	The complaint case should be related to the MTR night time maintenance works. Main Contractor used portable phones and head-set only for communication, and none of loudspeakers were allowed to be used. Main Contractor handled of tree debris	04/04/2019

Fugro Development Centre, 5 Lok Yi Street, Tai Lam, Tuen Mun, N.T., Hong Kong.

 Tel
 : +852 2450 8233

 Fax
 : +852 2450 6138

 E-mail
 : matlab@fugro.com

 Website
 : www.fugro.com



Reference No.	Date of Complaint Received	Received From	Received By	Nature of Complaint	Date of Investigation	Investigation summary & Conclusion	Date of Reply
						into the lorry skip in care when loading. Besides, a layer of soft material (soil/tree debris) was observed leaving inside the skip of the grab lorry to reduce the loading noise. Contractor was reminded to strictly follow and fully comply with the CNP (GW-RN0132-19) conditions and the mitigation measures stipulated in the EM&A Manual when construction activities are operating during restricted hour.	
COM-2019- 0033	26/07/2019	Police visit on- site	CCZJV	Noise	26/07/2019	The complaint is related to the project. The Main Contractor comply with CNP No.: GW-RN0443-19 allowable construction site and within the site boundary to carry out night work on tree felling and the clearance of felled tree debris during the restricted hour. Contractor was reminded to strictly follow and fully comply with the CNP (GW-RN0443-19) conditions and the mitigation measures stipulated in the EM&A Manual when construction activities are operating during restricted hour. Contractor was recommended to increase the frequency of using the electrical chain saw instead of the diesel chain saw for reducing the noise impact. Contractor was reminded to reschedule of tree felling arrangement that most of the fell branches and trunks were temporary laid on slope and arranged to cut smaller on Day Time to minimize the noise nuisance to the nearby NSRs.	30/07/2019
COM-2019- 0045	30/08/2019	1823	CCZJV	Noise	30/08/2019	The complaint is related to the project. Contractor was reminded to strictly follow and fully comply with the CNP (GW-RN0443-19) conditions and the mitigation measures stipulated in the EM&A Manual when construction activities are operating during restricted hour. Contractor should strictly follow the use of acoustic enclosure as in condition 3.d.5. of the CNP during the operation of breaker, hand-held, mass <=10kg (CNP023) shall only be operated inside the acoustic enclosure composed of four side-panels and one top-panel, so that no part of such equipment is visible from any nearby noise sensitive receiver. The panels shall be made of minimum 10mm thick plywood or 1mm thick steel outer skin and minimum 50mm thick sound	19/09/2019

Fugro Development Centre, 5 Lok Yi Street, Tai Lam, Tuen Mun, N.T., Hong Kong.

 Tel
 : +852 2450 8233

 Fax
 : +852 2450 6138

 E-mail
 : matlab@fugro.com

 Website
 : www.fugro.com



Reference No.	Date of Complaint Received	Received From	Received By	Nature of Complaint	Date of Investigation	Investigation summary & Conclusion	Date of Reply
						absorbing lining, or equivalent construction. Contractor was reminded to use portable phones and head-set only for communication, and none of loudspeakers is allowed for night work activities.	
COM-2019- 0056	09/10/2019	Project Hotline of NE/2017/ 05and EPD	CCZJV	Noise	19/10/2019	The complaint of the construction noise especially the breaker noise is project related. Due to the concern of road safety, the Contractor conducted the emergency road repair works under an Emergency Excavation Permit (EXP) of Plan ID: EO13123 issued by Highways Department (HyD). The main contractor's PR / hotline staff was reminded to enhance communication with sufficient information provided for replying any enquiry / complaint in the future. The main contractor was also reminded that noise mitigation measures should be provided as far as practicable subject to the emergency situation. For construction works covered by the CNP issued by EPD, the main contractor should fully complied with the conditions as stipulated and provided all noise mitigation measures as required under the conditions of the CNP. For works subject to the emergency situation, noise mitigation measures such as noise barrier, enclosure etc. should be provided as far as practicable to minimise the noise nuisance to the NSRs.	04/11/2019
COM-2019- 0057	09/10/2019	EPD	CCZJV	Noise	18/10/2019	The complaint of the generator noise nuisance is related to the project. The concerned portable generator is supplying electric power for the Variable Message Sign (VMS) showing the speed limit in 50 km/hr. It is switched on and off manually by manpower, and would only be operated between daytime 07:00-19:00. No construction noise permit (CNP) should be required as the portable generator is not operating in restricted hours. The main contractor was reminded to strictly follow the use of their proposed semi-enclosure as the mitigation measures for the portable generator and the generator operates in daytime 07:00-19:00 only.	21/10/2019

Fugro Development Centre, 5 Lok Yi Street, Tai Lam, Tuen Mun, N.T., Hong Kong.
 Tel
 : +852 2450 8233

 Fax
 : +852 2450 6138

 E-mail
 : matlab@fugro.com

 Website
 : www.fugro.com



Reference No.	Date of Complaint Received	Received From	Received By	Nature of Complaint	Date of Investigation	Investigation summary & Conclusion	Date of Reply
COM-2019- 0066	06/11/2019	EPD	CCZJV	Noise	07/11/2019	The complaint of the emergency road repair work is related to the project. The works on on 5 th November 2019 between 22:00 and 06:00 the next day at southbound slow lane of Tai Po Road outside Wai Wah Centre, including breaking operation. The main contractor should inform the EPD in advance of any emergency opening works of the Project in future to facilitate the effective handling of noise complaint that may arise.	12/11/2019
COM-2020- 0083	29/02/2020	Project email of NE/2017/ 05	CCZJV	Noise and Dust	29/02/2020	The complaint of the dust and noise nuisance near Wai Wah Centre during both the day and night works was at zone 2. The construction works at zone 2 was the mini-piling operation during the day time was same as the complaint. Thus, the complaint in daytime is related to the project. Furthermore, loading and unloading works was carried in night time. Contractor was reminded to enhance the water spray frequency on the construction site for mitigation measures on dust control. Also, Contractor should provide green tarpaulin curtain and additional acoustic Sound Proof Canvas as a secondary layer at the bottom of the mini-pile drilling machine to secure the total enclose condition to minimize the visual and noise impacts to nearby NSRs. ET checked the regular impact air and noise monitoring data, no exceedance case was found on both regular impact air and noise monitoring measurement. The main contractor should carry out further review the effectiveness of the enclosure or noise barrier with their mitigation measure and propose alternative noise mitigation measures to enhance the noise reduction on similar day works or night works in restricted hours.	19/03/2020
COM-2020- 0089	24/03/2020	Project hotline	CCZJV	Noise	24/03/2020	A resident of Wai Wah Centre complained that noise generated from construction activities at night disturbing the nearby resident. According to the Contractor's information, loading/unloading, steel bar cutting, steel plate grinding and asphalt compaction were carried out in the early hours of 24 th	07/04/2020

Fugro Development Centre, 5 Lok Yi Street, Tai Lam, Tuen Mun, N.T., Hong Kong.
 Tel
 : +852 2450 8233

 Fax
 : +852 2450 6138

 E-mail
 : matlab@fugro.com

 Website
 : www.fugro.com



Reference No.	Date of Complaint Received	Received From	Received By	Nature of Complaint	Date of Investigation	Investigation summary & Conclusion	Date of Reply
						Mar 2020. The night work activities were within the site boundary. Also, 4 sides with top cover acoustic enclosure for the portable generator was used during the night work. Furthermore, mitigation measures listed in the CNP were implemented for PMEs and works activities. Three sides with top cover enclosure and additional acoustic comprised with 50 mm sound absorbing lining were used for night works activities. ET analysed that the complaint noise source should not be project-related construction noise.	
COM-2020- 0090	27/03/2020	Project hotline	CCZJV	Noise	27/03/2020	Both complaint cases were concerning about the noise nuisance generated from the construction work activities at night time disturbing the nearby Wai Wah Centre residence. According to the Main Contractor, similar nature of major construction works carried out between 03:00 a.m. and 04:00 a.m. on 27 th & 28 th March 2020 was the asphalt compaction for the road surface remedial works at zone 2 south lane adjacent to Wai Wah Centre. The Main Contractor complied with CNP No.: GW- RN0002-20 that is within the allowable construction site location and within the site boundary to carry out night work on loading	04/05/0000
COM-2020- 0091	28/03/2020	Project hotline	CCZJV	Noise	28/03/2020	and unloading works. ET conduct regular night-time noise monitoring at all monitoring stations between 23:00 26 th March 2020 to 04:00 27 th March 2020, and between 23:00 2 nd April 2020 to 04:00 3 rd April respectively. No exceedance cases were found on both ET regular night-time noise monitoring measurement. ET did not remark on-site any noise related to construction works at above noise monitoring nights for which the results were lower than baseline noise level. Hence, ET analysed that the dominant noise source should be road traffic noise but not the project-related construction noise.	04/05/2020
COM-2020- 0093	06/04/2020	Project hotline	CCZJV	Noise	06/04/2020	The complaint case on 6 th Apr was received by project hotline. The major construction works between (10:00pm – 11:00pm) on 6 th April 2020 was TTA implementation works and asphalt removal works for the road surface remedial work at zone 2 adjacent to Wai Wah Centre. The Main Contractor complied with	28/04/2020

Fugro Development Centre, 5 Lok Yi Street, Tai Lam, Tuen Mun, N.T., Hong Kong.
 Tel
 : +852 2450 8233

 Fax
 : +852 2450 6138

 E-mail
 : matlab@fugro.com

 Website
 : www.fugro.com



Reference No.	Date of Complaint Received	Received From	Received By	Nature of Complaint	Date of Investigation	Investigation summary & Conclusion	Date of Reply
						CNP No.: GW-RN0152-20 that is within the allowable construction site location and within the site boundary to carry out night work on loading and unloading works. The five noise monitoring stations close to the concerned works area are NMS3, NMS4, NMS5A, NMS6A & NMS7, and NMS5A & NMS6A locate nearest to Wai Wah Centre. The night time noise monitoring results measured at NMS3, 4 & 6A were all lower than that of measured in the baseline, two exceedance case were found at NMS 5A especially NMS 5A & NMS 6A monitoring stations where locate at the Wai Wah Centre. The corrected noise level measured at NMS 7 is lower than the night time limit 55dB (A). Therefore, there was no exceedance cases were found on ET regular night-time noise monitoring measurement. ET analyzed that the dominant noise source should be road traffic noise but not the project-related construction noise.	
COM-2020- 0096	20/04/2020	Project hotline	CCZJV	Noise	20/04/2020	A continues complaint were received on 20 Apr and 21 Apr 2020. A resident of Wai Wah Centre filed three complaints about the noise nuisance generated by the nearby construction activities during daytime. Two complaints were made through project hotline on 20 th Apr 2020 at 10:57 a.m. and 21 st Apr 2020 at 9:03 a.m., while the other one was through project email on 20 th Apr 2020 at 12:43 p.m. The noise source(s) of the concerned nuisance during complaint period should be mini piling works, which is opposite to Wai Wah Centre. According to	19/05/2020
COM-2020- 0097	20/04/2020	Project Email	CCZJV	Noise	20/04/2020	the contractor's work schedule, major day work activity was mini- piling operation since early Feb 2020 at zone 2 in central median at non-restricted hours, from Mondays to Saturdays between 0800 and 1800 not including General Holidays. The mini piling operation on 20 th & 21 st Apr 2020 was carried out at non restricted hours. The limited level of noise generated by the construction of the Project during the non-restricted daytime hours will be 75 dB (A) for dwelling. The mini piling operation on 20 th and 21 st Apr 2020 was carried out at non restricted hours	10/00/2020

Fugro Development Centre, 5 Lok Yi Street, Tai Lam, Tuen Mun, N.T., Hong Kong.

 Tel
 : +852 2450 8233

 Fax
 : +852 2450 6138

 E-mail
 : matlab@fugro.com

 Website
 : www.fugro.com



Reference No.	Date of Complaint Received	Received From	Received By	Nature of Complaint	Date of Investigation	Investigation summary & Conclusion	Date of Reply
COM-2020- 0098	21/04/2020	Project hotline	CCZJV	Noise	21/04/2020	with green tarpaulin curtain and sound proof canvas. The noise level of NMS 5A and NMS 6A on 22 nd Apr 2020 were 73.5 dB (A) and 72.6 dB (A) respectively. No noise exceedance was occurred at NMS 5A and NMS 6A. The construction activity on 22 nd Apr 2020 was similar to 20 th and 21 st Apr 2020. Therefore, ET's day-time monitoring result on 22 nd April 2020 at NMS5A and NMS6A can act as a reference for impact noise from the similar mini-piling operation on 20 th and 21 st April 2020. ET analyzed that the dominant noise source should be road traffic noise but not the project-related construction noise.	
COM-2020- 0099	21/04/2020	Project hotline	CCZJV	Noise	21/04/2020	The complaint cases on 21 st Apr 2020 was received by project hotline from Police. According to the complainant who is the local resident at Wai Wah Centre, the noise source(s) of the concerned nuisance during night works was at zone 2 is opposite to Wai Wah Centre. The major construction works was road surface remedial work since 15 th April 2020 conducted at restricted hours along zone 2 south boundary adjacent to Wai Wah Centre. The Main Contractor complied with CNP No.: GW- RN0152-20 that is within the allowable construction site location and within the site boundary to carry out night work on road surface remedial works. Environmental Team (ET) conduct a regular night-time noise monitoring at all monitoring stations between 23:00 23 rd April 2020 to 04:00 24 th April 2020. The five noise monitoring stations close to the concerned works area are NMS3, NMS4, NMS5A, NMS6A & NMS7, and NMS5A & NMS6A locate nearest to Wai Wah Centre. There were no exceedance on the night time noise monitoring, especially measured at NMS 5A & NMS 6A where locate at the Wai Wah Centre, the measured result at NMS 5A & 6A were all lower than that of measured in the baseline. Therefore, no exceedance cases were found on ET regular night-time noise monitoring measurement. ET analyzed that the dominant noise source should be road traffic noise but not the project-related construction noise.	05/05/2020

Fugro Development Centre, 5 Lok Yi Street, Tai Lam, Tuen Mun, N.T., Hong Kong.
 Tel
 : +852 2450 8233

 Fax
 : +852 2450 6138

 E-mail
 : matlab@fugro.com

 Website
 : www.fugro.com



Reference No.	Date of Complaint Received	Received From	Received By	Nature of Complaint	Date of Investigation	Investigation summary & Conclusion	Date of Reply
COM-2020- 0100	23/04/2020	Project hotline	CCZJV	Noise	23/04/2020	The complaint was received via project hotline on 23 rd April 2020 at 10:45 a.m. A resident of Wai Wah Centre complained that noise generated from operation of the two piling machines disturbing her daughter's study for DSE examination, and demanding limitation on operation hours of the machines only at two separate periods between 12 noon and 1p.m and 3 p.m. to 6 p.m. According to the Main Contractor, the major construction works at day time (08:00-18:00) on 23 rd April 2020 was mini- piling operation at Zone 2 Central Median of Tai Po Road near Wai Wah Centre. According to the photo records of day-time site condition on 23 rd April 2020 provided by Main Contractor, the green tarpaulin curtain was provided for the mini-pile drilling machines so that the bottom part of the mini-pile drilling machine was blocked from view of nearby NSR (e.g. residents at Wai Wah Centre) and an additional layer of sound proof canvas was installed at lower level to mitigate the noise from mini-pile drilling operation. The day-time noise monitoring results measured at NMS3, 4, 5A, 6A and 7 were all lower than the limit level, especially NMS 5A & NMS 6A monitoring stations where locate at the Wai Wah Centre. The monitoring results show no noise exceedance occurred at both locations. Thus, ET day-time monitoring result on 22 rd April 2020 at NMS5 & NMS6 can be act as a reference for impact noise from the similar mini-piling operation activities on 23 rd April 2020. Therefore, there was no exceedance cases were found in ET regular day-time noise monitoring measurement. ET analyzed that the dominant noise source should be road traffic noise but not the project-related construction noise.	11/05/2020
COM-2020- 0101	28/04/2020	1823	CCZJV	Noise	28/04/2020	The complainant on via ICC1823 on 28 th April 2020 complained about the noise and odor nuisance generated from the night- time asphalt laying construction works at Shatin Rural Committee Road (Zone 3) area. Although the main contractor no work at zone 3, but the major night-time construction works was road surface remedial work which was related to the	15/05/2020

Fugro Development Centre, 5 Lok Yi Street, Tai Lam, Tuen Mun, N.T., Hong Kong.
 Tel
 : +852 2450 8233

 Fax
 : +852 2450 6138

 E-mail
 : matlab@fugro.com

 Website
 : www.fugro.com



Reference No.	Date of Complaint Received	Received From	Received By	Nature of Complaint	Date of Investigation	Investigation summary & Conclusion	Date of Reply
						complainant concerned. The major construction works was road surface remedial work since 15 th April 2020 at approved restricted hours along zone 2 south boundary adjacent to Wai Wah Centre. Also, Tai Po Road is the main strategic route, implementation of temporary traffic diversion at day time due to loading and unloading material or plant work or road surface remedial work is not feasible. The lorry had been used in TTA implementation & road opening, portable generator and electric handheld breaker had been used in asphalt removal work, dump truck with grab had been used for loading and unloading of asphalt or rubble, vibratory compactor had been used in asphalt compaction for road surface remedial works on 27^28 April 2020. The Main Contractor complied with CNP No.: GW-RN0152-20 that allowed PME used in Group C or Group F. According to the Main Contractor, advance "Notice to Affected Residents" had been issued and distributed on 26 th March 2020 in accordance with the CNP advice that prior notification should be given to nearby residents. Besides, the road re-surfacing work would be carried out at approximately 14 night-time works between 2 nd and 28 th April 2020 listed in the distributed notices. No exceedance cases were found on ET regular night-time noise monitoring measurement at all noise monitoring stations, especially measured at NMS 5A & NMS 6A where locate close to the works area (Wai Wah Centre in Zone 2), the measured result at NMS 5A & 6A were all lower than that of measured in the baseline. ET analyzed that the dominant noise source should be road traffic noise but not the project-related construction noise.	
COM-2020- 0151	10/11/2020	EPD	CCZJV	Water	10/11/2020	The complainant on 10 th November 2020 complained about water discharge onto the traffic lanes of Northbound towards Sha Tin Section of Tai Po Highway. According to the Main Contractor, there is one active site access located at Zone 1 (R1) near Pai Tau, site access no. is N02. Restricted opening hours of the site access Zone 1 (R1) is between 10:00 to 16:00.	27/11/2020

Fugro Development Centre, 5 Lok Yi Street, Tai Lam, Tuen Mun, N.T., Hong Kong.
 Tel
 : +852 2450 8233

 Fax
 : +852 2450 6138

 E-mail
 : matlab@fugro.com

 Website
 : www.fugro.com



Reference No.	Date of Complaint Received	Received From	Received By	Nature of Complaint	Date of Investigation	Investigation summary & Conclusion	Date of Reply
						The operation which might be related to the complaint was water flow from water-filled barriers before the opening of site access and no water spilling onto the traffic lanes from the access area of Zone 1 (R1). The released water was directed towards to the work areas facing Zone 1 (R1) and no water was flowed towards the high-speed road or traffic lanes. ET conducted ad-hoc site inspection on 17 th November 2020. ET had no particular findings related to the complaint and conducted trial to open the bottom of the water barrier valve for testing and checking on the water flow to the construction site at Zone 1. Contractor performed well on environmental preventive measures for soil or silt leakage protection as impervious sheet with sand bags had been provided at the site boundary of Zone 3. ET analyzed that released water was directed towards to the work areas facing Zone 1 (R1) and no water was flowed towards the high-speed road or traffic lanes.	
COM-2020- 0152	20/11/2020	1823	CCZJV	Noise	20/11/2020	The complainant on via ICC1823 on 20 th November 2020 complained about the noise generated from the night-time asphalt laying construction works between Sha Tin Station and nearby Wo Che Estate. Although the main contractor no work at zone 5, but the major night-time construction works was road surface remedial work which was related to the complainant concerned. According to the Main Contractor, the major construction works was road surface remedial work since 19 th November 2020 conducted at restricted hours along zone 3 to zone 4 north bound of Tai Po Road Sha Tin section. 3.20 No exceedance cases were found on ET regular night- time noise monitoring measurement (Appendix F) at all noise monitoring stations. Contractor placed acoustic enclosure "SilentCUBE" with four sides and a top cover at asphalt removal works to mitigate. The Main Contractor was reminded to pay attention to CNP other condition 3.d.3, the electric hand-held breaker shall only be used for carrying out construction work between 22:00 – 23:30 hours. It is prohibited to use the electric	07/12/2020

Fugro Development Centre, 5 Lok Yi Street, Tai Lam, Tuen Mun, N.T., Hong Kong.
 Tel
 : +852 2450 8233

 Fax
 : +852 2450 6138

 E-mail
 : matlab@fugro.com

 Website
 : www.fugro.com



Reference No.	Date of Complaint Received	Received From	Received By	Nature of Complaint	Date of Investigation	Investigation summary & Conclusion	Date of Reply
						hand-held breaker beyond the CNP condition 3.d.3 stated that the using limitation on 23:30. The Main Contractor was reminded to re-arrange their proposed night-time construction activities to fulfill the complainant expectation that noise emitting work should be paused during 00:00 to 06:00 sleeping time.	
COM-2020- 153	26/11/2020	EPD	CCZJV	Water	24/11/2020	According to EPD Mr. Bryan Kwok, EPD carried out a site inspection on 24 November 2020, revealing that muddy effluent was discharged from an outfall at Fo Tan near Jockey Club Ti-I College while construction work of the abovementioned project site at Zone 5 opposite to Wo Che Estate was in progress. EPD team inspected the condition of waste water treatment facilities on site (slope F133) and observed that the water in the first and second sedimentation tanks was muddy; muddy water was observed at the outlet level of the WetSep (waste water treatment plant) though there was no discharge and piling works at the time. EPD team reminded the Main Contractor that effluent does not complied with the discharge license standard should NOT be allowed to discharge. The waste water treatment system should be improved and maintained to ensure the effluent discharge standard. EPD team requested in both works area of Slope F133 and Slope F163 the Main Contractor to locate the network of drainage, connecting manhole(s) and downstream manhole, check if any presence of muddy materials and clear-out. The main contractor was reminded to strictly follow and fully comply with the water discharge license (WT00032446-2018) conditions and the mitigation measures stipulated in the EM&A Manual for effluent discharge on the wastewater treatment system.	23/12/2020
COM-2020- 154	27/11/2020	1823	CCZJV	Noise	30/11/2020	The complaint was received via ICC1823 on 27 th November 2020, the complainant expressed concern of construction noise nuisances near Wo Che Estate at around 01:14 am on 27 th November 2020. According to the Main Contractor, there were no construction works near Wo Che Estate (Zone 5) on 26^27 November 2020. The major construction works were works	14/12/2020

Fugro Development Centre, 5 Lok Yi Street, Tai Lam, Tuen Mun, N.T., Hong Kong.
 Tel
 : +852 2450 8233

 Fax
 : +852 2450 6138

 E-mail
 : matlab@fugro.com

 Website
 : www.fugro.com



Reference No.	Date of Complaint Received	Received From	Received By	Nature of Complaint	Date of Investigation	Investigation summary & Conclusion	Date of Reply
						related to removal of central median (at night-time) under the approved road closure with CNP no.GW-RN0799-20. According to Main Contractor EO Kimberly, she sent prior notification to the EPD on 20 th November 2020 through logging in the webpage of EPD before the commencement of the construction work in relation to the CNP GW-RN0799-20 (conditions 3.d.11 and 4.d.8). The Main Contractor provided photo records showing that mitigation measures of the movable acoustic enclosure "SilentCUBE" with four sides and a top cover were implemented for night work on removal of existing central median: drill hole with percussive drill for temporary steel module spiral installation, drill hole at existing central median with concrete corer and asphalt compaction with portable roller. Main Contractor was reminded to strictly follow and fully comply with the CNP No.: GW-RN0799-20 conditions. 5.11 The Main Contractor was reminded to re-arrange their proposed night-time construction activities to fulfill the complainant expectation that noise emitting work should be paused during 00:00 to 06:00 sleeping time.	
COM-2020- 155	26/11/2020	1823	CCZJV	Dust	30/11/2020	According to the complainant, the dust nuisance concerned at day time was at the slip road to Fo Tan Road near Lok King Street near Zone 5 works area. According to the Main Contractor, the major day time construction works at Zone 5 works area in November were mini-piling works and slope works of soil replacement. Regular movement of vehicle for transportation was also carried out on site. Thus, the complaint was considered to be related to the project. ET conducted regular day-time air quality monitoring in November 2020 and on the 3 rd December 2020 at selected air monitoring stations AMS6, 8, 11A & 13 and AMS5, 4A, 7A & 12 respectively. The two air quality monitoring stations closed to the works area at zone 5 (where the complainant concerned of dust nuisance) were AMS12 and AM13; and AMS13 locate nearest to Zone 5. The ET regular air quality results measured at AMS13 and AM12	05/01/2021

Fugro Development Centre, 5 Lok Yi Street, Tai Lam, Tuen Mun, N.T., Hong Kong.
 Tel
 : +852 2450 8233

 Fax
 : +852 2450 6138

 E-mail
 : matlab@fugro.com

 Website
 : www.fugro.com



Reference No.	Date of Complaint Received	Received From	Received By	Nature of Complaint	Date of Investigation	Investigation summary & Conclusion	Date of Reply
						in November 2020 and on the 3 rd December 2020 show that there was no exceedance case found in air quality monitoring measurement and the results were all below the action level. The Main Contractor was reminded to enhance the mitigation measures in dust control such as increase the water spray frequency at the construction site to suppress dust emission. The Main Contractor proposed to properly maintain the coverings on exposed slopes and keep them in good condition for minimizing dust impact. The Main Contractor proposed to frequently spraying of haul road especially at area where active movement of vehicles and pave the haul road where necessary to reduce dust impact.	
COM-2020- 157	07/12/2020	STDC	CCZJV	Dust	07/12/2020	According to the complainant, the dust nuisance concerned at day time was generated from the construction works area of the Tai Po Road Widening project at Zone 5. According to the Main Contractor, major day time construction works of mini-piling and soil replacement at slopes were carried out at Zone 5 works area in December 2020. There was also regular movement of vehicle for transportation within the works area. Thus, the complaint was considered to be related to the project. ET conducted regular day-time air quality monitoring (Appendix C) on the 3 rd , 9 th & 15 th December 2020 respectively which was close to the date of complaint, at selected air monitoring stations AMS5, AMS4A, AMS7A & AMS12. ET regular day-time air quality monitoring measurement results at air quality monitoring stations AMS12, closest to Zone 5. The ET regular air quality results measured at AM12 on 3 rd , 9 th & 15 th December 2020 show that there was no exceedance case was found in air quality monitoring measurement and the results were all below the action level. The Main Contractor was reminded to reduce the travelling speed of transportation vehicles on site and plan the schedule of delivery transport in order to reduce dust impact. The Main Contractor proposed to continue in maintaining the coverings on exposed slopes in good condition for minimizing dust impact.	29/12/2020

Fugro Development Centre, 5 Lok Yi Street, Tai Lam, Tuen Mun, N.T., Hong Kong.
 Tel
 : +852 2450 8233

 Fax
 : +852 2450 6138

 E-mail
 : matlab@fugro.com

 Website
 : www.fugro.com



Reference No.	Date of Complaint Received	Received From	Received By	Nature of Complaint	Date of Investigation	Investigation summary & Conclusion	Date of Reply
						The Main Contractor proposed to increase water spraying at area where active movements of vehicle transportation occur. The complaint was received via email notification by EPD on 18 th	
COM-2020- 161	18/12/2020	EPD	CCZJV	Noise	18/12/2020	December 2020, the complainant expressed concern of construction noise nuisances near Wo Che Estate during night- time on 7^8 & 8^9 December 2020. According to the Main Contractor, the major construction works was removal of central median works since 7^8 & 8^9 December 2020 conducted at restricted hours along Zone 4 central median of Tai Po Road Sha Tin section. Thus, the complaint is considered to be related to the project. 3.4 According to the Main Contractor, portable generator with hand-held breaker had been used for breaking of asphalt (on existing central median edge); lorry with crane, portable generator and concrete corer had been used for merove (lifting) the existing central median and coring of central median joint; dump truck with grab had been used in asphalt compaction; lorry with crane, percussive and hand-held drill and portable generator had been used for installation of temporary steel module between 00:30 to 04:30 am on 7^8 December 2020. The Main Contractor complied with CNP No.: GW-RN0799-20 that allowed the usage of PMEs. The noise emanated from the concrete corer for drilling hole at existing central median and portable roller for asphalt compaction might cause a noise nuisance. To further alleviate the noise nuisance, the Contractor placed acoustic enclosure "SilentCUBE" with four sides and a top cover at removal of existing central median and asphalt compaction works to mitigate as shown in the site condition photo record. No exceedance cases were found on ET regular night-time noise monitoring measurement (Appendix F) at all noise monitoring stations, especially measured at six noise monitoring stations mentioned in above section 3.15 where locate close to the works area (Sha Tin station to nearby Fung Wo Estate in Zone 4), the measured result at NMS16, NMS18	05/01/2021

Fugro Development Centre, 5 Lok Yi Street, Tai Lam, Tuen Mun, N.T., Hong Kong.
 Tel
 : +852 2450 8233

 Fax
 : +852 2450 6138

 E-mail
 : matlab@fugro.com

 Website
 : www.fugro.com



Reference No.	Date of Complaint Received	Received From	Received By	Nature of Complaint	Date of Investigation	Investigation summary & Conclusion	Date of Reply
						and NMS26 were lower than that of measured in the baseline. Besides, the measured result after correction of baseline at NMS13, NMS14 and NMS15 were lower than that of the limit level. The Main Contractor was reminded to re-arrange their proposed night-time construction activities especially in quiet construction works to minimize the noise nuisance to nearby residences. The Main Contractor was reminded to re-arrange their proposed night-time construction activities to fulfill the complainant expectation that noise emitting work should be paused during night sleeping time.	
COM-2020- 167	22/02/2021	1823	CCZJV	Dust	22/02/2021	A complainant who did not wish to disclose his identity called 1823 hotline on 22 nd February 2021 regarding the dust nuisance at slip road to Fo Tan Road. A repetitive case with reference no. 3-6566315922 was referred to the Main Contractor of the captioned Project and ET on 23 rd February 2021. According to the complainant, the dust nuisance concerned at day time was at the slip road to Fo Tan Road near Zone 5 works area. According to the Main Contractor, the major day time construction works at Zone 5 works area in February 2021 was mini-piling works. Regular movement of vehicle for transportation was also carried out on site. Thus, the complaint was considered to be related to the project. The Main Contractor was reminded to reduce the travelling speed of transportation vehicles on site and plan the schedule of delivery transport in order to minimize the dust impact. The Main Contractor proposed to reduce the exposed surface by providing covers or paving (e.g. with cement grout) to the newly excavated slope.	05/03/2021
COM- 2020-168	20/02/2021	1823	CCZJV	Noise	23/02/2021	The complaint was received via 1823 on 20 th February 2021 01:00 am concerning about the night-time construction works near Sha Tin Police Station at 19^20 February 2021. According to the Main Contractor, there was night-time construction works near Sha Tin Police Station (Zone 3 & 4) on 19^20 February 2021. The major construction works were lane shifting works conducted on 19^20 February 2021 at night-time under	08/03/2021

Fugro Development Centre, 5 Lok Yi Street, Tai Lam, Tuen Mun, N.T., Hong Kong.
 Tel
 : +852 2450 8233

 Fax
 : +852 2450 6138

 E-mail
 : matlab@fugro.com

 Website
 : www.fugro.com



Reference No.	Date of Complaint Received	Received From	Received By	Nature of Complaint	Date of Investigation	Investigation summary & Conclusion	Date of Reply
						approved road closure setup with in-force Construction Noise Permit (CNP) no.GW-RN0798-020. According to the Main Contractor, since Tai Po Road is the main strategic route, implementation of temporary traffic diversion at day time due to loading and unloading material or plant work or road surface remedial work is not feasible. The concerned night work could only be conducted during off-peak period at night time under temporary traffic diversion to avoid causing traffic congestion. According to the Main Contractor, no concurrent operation of Power Mechanical Equipment (PME) and idling were switched off during the loading and unloading of materials and rubble by manual handling of road surface remedial works. Environmental Team (ET) conduct a regular night-time noise monitoring at all monitoring stations between 23:00 25 th February to 03:00 26 th February 2021. 3.13 The five noise monitoring stations close to the complaint receiving area of Zone 3 & 4 are NMS13, NMS14, NMS15, NMS16 & NMS26. No exceedance cases were found on ET regular night-time noise monitoring measurement at all noise monitoring stations where locate close to the works area (near Sha Tin Police Station in Zone 3&4), the measured result at NMS15, NMS16 and NMS26 were lower than that of measured in the baseline. Besides, the measured result after correction of baseline at NMS13 and NMS14 were lower than that of the limit level in 55 dB(A). The Main Contractor was reminded to strictly follow and fully comply with the CNP (GW-RN0798-20) conditions and the mitigation measures stipulated in the EM&A Manual when construction activities are operating during the restricted hour.	
COM-2021- 0170	03/03/2021	1823	CCZJV	Dust and Noise	04/03/2021	The complaint on 3rd March 2021 at 1:25 pm complained about the noise, dust nuisance generated and insufficient dust mitigation works during the night-time construction works near King Wo House and Wo Che Estate area. A repetitive case with reference no. 3-6638500887 was referred to the Main Contractor	25/03/2021

Fugro Development Centre, 5 Lok Yi Street, Tai Lam, Tuen Mun, N.T., Hong Kong.
 Tel
 : +852 2450 8233

 Fax
 : +852 2450 6138

 E-mail
 : matlab@fugro.com

 Website
 : www.fugro.com



Reference No.	Date of Complaint Received	Received From	Received By	Nature of Complaint	Date of Investigation	Investigation summary & Conclusion	Date of Reply
						and ET of the captioned project on 4th March 2021. According to the Main Contractor, there was night time road works at King Wo House and Wo Che Estate (Zone 4 & 5) on 3rd March 2021. Thus, the complaint considered to be related to the project. According to ET investigation, the Main Contractor complied with the CNP No.: GW-RN0798-020, with the permission of using Powered Mechanical Equipment (PMEs). No exceedance cases were found on ET regular night-time noise monitoring measurement (Appendix G). The Main Contractor was reminded to close all the doors of the acoustic enclosure, included the "SilentCUBE" for hand-held breaker and metallic enclosure. Consider the dust nuisance, no exceedance cases were found on ET regular air quality monitoring measurement (Appendix F). According to the Main Contractor, vapour was emitted from the bottom of the miller, when the milled asphalt falling from the drop point of the conveyor belt to the dump truck container, fugitive dust was generated. The Main Contractor was reminded to enhance the water spray frequency and keep the road surface wet before milling as the mitigation measures on fugitive dust control.	
COM-2021- 0172	03/03/2021	1823	CCZJV	Noise	08/03/2021	The second complaint was received on 3rd March 2021 at 1:40 pm complained about the noise nuisance generated during the night-time construction works near Shatin Pui Ying College area. A repetitive case with reference no. 3-6638578830 was referred to the Main Contractor and ET on 8th March 2021. According to the main contractor, there was a night-construction activity near Shatin Pui Ying College and Wo Che Estate (Zone 4 & 5). Thus, the complaint considered to be related to the project. According to ET investigation, the Main Contractor complied with the CNP No.: GW-RN0798-020, with the allowed usage of PMEs. No exceedance cases were found on ET regular night-time noise monitoring measurement (Appendix G). The Main Contraction was reminded to strictly follow and fully comply with the CNP No.: GW-RN0798-20 conditions and the mitigation measures	25/03/2021

Fugro Development Centre, 5 Lok Yi Street, Tai Lam, Tuen Mun, N.T., Hong Kong.
 Tel
 : +852 2450 8233

 Fax
 : +852 2450 6138

 E-mail
 : matlab@fugro.com

 Website
 : www.fugro.com



Reference No.	Date of Complaint Received	Received From	Received By	Nature of Complaint	Date of Investigation	Investigation summary & Conclusion	Date of Reply
						stipulated in the EM&A Manual when construction activities were operated during the restricted hour. The contractor was also reminded to use a movable noise barrier/blanket to block the line of sight from the engine or noise emission part to the nearby NSRs when using PMEs.	
COM-2021- 0193	09/05/2021	1823	CCZJV	Noise	17/05/2021	The complaint was first received on 6 th May 2021 at 9:27 a.m. via FEHD email. The complaint was then referred to 1823 case: 3-6727963845 on 9 th May 2021 at 2:52 p.m. A follow-up complaint was received on 11 th May 2021 at 8:20 a.m. The two complaints were referred from 1823 to CEDD on 14 th May 2021 at 6:26 p.m. The complaint cases was referred from AECOM to ET on 17 th May 2021 at 11:46 a.m. According to the Main Contractor, the major construction works at daytime (08:00-18:00) between 6 th to 11 th May 2021 near Mei Wo House were soil replacement works (involved excavation, loading and unloading of materials and pour the no fine concrete) at the works area 1 (between Wo Che Estate King Wo House and Shatin Pui Ying school) and demolition of existing central divider works (involved breaking, loading and unloading of materials) at the work area 2 (opposite to Wo Che Estate Man Wo House). The ET regular daytime noise monitoring measurement results of NMS16, NMS17, NMS18, NMS19, NMS20 & NMS26 on 6 th , 7 th , 12 th and 13 th May 2021, no exceedance case found. The noise monitoring results were lower than the noise limit of 75 dB(A) Leq (30 minutes) at the facades of schools (65 dB (A) during examinations). The Main Contractor installed an acoustic blanket, enclosed at the breaker to minimize the noise impacts to nearby NSRs. The Main Contractor was reminded to provide additional mitigation measures to minimize the noise nuisance to the NSRs (similar to night-time construction works) during the construction works, for example moveable noise barrier or blanket to block	27/05/2021

Fugro Development Centre, 5 Lok Yi Street, Tai Lam, Tuen Mun, N.T., Hong Kong.

 Tel
 : +852 2450 8233

 Fax
 : +852 2450 6138

 E-mail
 : matlab@fugro.com

 Website
 : www.fugro.com



Reference No.	Date of Complaint Received	Received From	Received By	Nature of Complaint	Date of Investigation	Investigation summary & Conclusion	Date of Reply
						the line of sight from the engine and noise emission parts to the nearby NSRs.	
COM-2021- 0200 and COM-2021- 0202	07/06/2021	1823	CCZJV	Noise	08/06/2021	Ms. So, a resident of Wo Che Estate, Mei Wo House complained about the noise generated from the daytime construction work located outside Mei Wo House, the tunnel entrance (direction towards Fo Tan). Until 7 th June 2021, total six complaints were received via 1823 (case: 3-6727963845) from the same complainant. According to the Main Contractor's daytime working schedule from 12 th May to 7 th June 2021 at zone 5 were soil replacement works (involved excavation, loading and unloading of materials, pour the no fine concrete and formation of haul road) and demolition of existing central divider works (involved loading and unloading of materials, minor breaking and corning operation). According to CEDD, a reply was sent to Ms. So on 27 th May 2021. The Resident Site Staff (RSS) of AECOM contacted the complainant on 7 th June 2021 night to explain the detail of upcoming construction work. The complainant was also informed that she could contact the RSS directly if she had any further enquiry in future. ET conducted regular daytime noise monitoring at NMS16-20 and NMS26 monitoring stations on 6 th , 7 th , 12 th , 13 th , 17 th , 18 th , 24 th , 25 th of May and 4 th , 5 th , 10 th , 11 th of June 2021. No exceedance case was found and the noise monitoring results were lower than the noise limit of 75 dB(A) Leq (30 minutes) at the facade of dwellings and 70 dB(A) Leq (30 minutes) at the facade of schools (65 dB (A) during examinations). ET reminded the Main Contractor to implement additional mitigation measures to minimize the noise nuisance generated from daytime construction works to the nearby Noise Sensitive Receivers (NSRs). The Main Contractor agreed to install an acoustic blanket, enclosed at the breaker to minimize the noise impact generated from the demolition of central divider works. The Main Contractor was reminded to maintain the noise	22/06/2021

Fugro Development Centre, 5 Lok Yi Street, Tai Lam, Tuen Mun, N.T., Hong Kong.

 Tel
 : +852 2450 8233

 Fax
 : +852 2450 6138

 E-mail
 : matlab@fugro.com

 Website
 : www.fugro.com



Reference No.	Date of Complaint Received	Received From	Received By	Nature of Complaint	Date of Investigation	Investigation summary & Conclusion	Date of Reply
						mitigation measure during the breaking works. The Main Contractor was reminded to provide additional mitigation measures during the construction works to minimize the noise nuisance to the NSRs (similar to nighttime construction works), for example, a temporary moveable noise barrier to lower the noise impact and an acoustic blanket to block the line of sight from the engine and noise emission parts to the nearby NSRs. The Main Contractor was also reminded to display the project hotline number 5613-3367 on-site for public enquiry.	
EN-2021- 0094	26/07/2021	EPD	CCZJV	Air (Odour)	27/07/2021	A resident of Paris Park Villa complained about the poor air quality around his living area between 19th and 26th July 2021. He suspected that the odour nuisance may be generated from the construction site's diesel machineries. The complaint was received by the EPD's Regional Office (North) on 26 th July 2021 with reference no.: RN17367-21. According to the Main Contractor's daytime working schedule between 19th July and 26th July 2021 involved: (1) Zone 4 and 5 North boundary, the construction activities involved the formation of temporary access, backfilling works for noise barrier stem wall, loading and unloading works. Excavations were mainly performed in areas EX1 and EX2. (2) Zone 4 and 5 South boundaries, the construction activities involved the noise barrier foundation works and the formation of temporary access. Excavations were mainly performed in areas EX1 in Zone 5 South boundary, tree works were performed. There were no work activities carried out in EX3 area. For area TW1 in Zone 5 South boundary, tree works were performed. There were no work activities carried out at night-time, Sunday and under the hosting of typhoon signals. According to AECOM's Resident Engineer and the Main Contractor, no particular malpractice was observed during the construction activities at Zone 4 and 5 between 19th and 26th July 2021. According to the Main Contractor, only machineries with valid NRMM labels and regular maintenance are being used on-site. The Main Contractor sent the Ultra-Low Sulphur Diesel	13/08/2021

Fugro Development Centre, 5 Lok Yi Street, Tai Lam, Tuen Mun, N.T., Hong Kong.
 Tel
 : +852 2450 8233

 Fax
 : +852 2450 6138

 E-mail
 : matlab@fugro.com

 Website
 : www.fugro.com



Reference No.	Date of Complaint Received	Received From	Received By	Nature of Complaint	Date of Investigation	Investigation summary & Conclusion	Date of Reply
						(ULSD) sample for laboratory testing since Feb 2019. There is no exceedance of the Sulphur content of more than 0.005% by weight in the past and the latest sample collected on 7 th July (Cap. 3111 Air Pollution Control (Fuel Restriction) Regulations). No particular finding on odour nuisance was found by the ET's staff when performing air monitoring in AMS 14 Ha Wo Che (close to 73A Ha Wo Che) on 21st and 22nd July 2021. ET also inspected the construction site on 29th July 2021 (between 9:00 to 10:15 a.m., weekly environmental inspection). There was no particular observation on odour nuisance or diesel smell generated from the Non-Road Mobile Machineries (NRMMs) and construction activities in the North and South boundary at Zone 4 and 5. No dark smoke was observed from the excavator, power generator, pilling and pre-drilling machines under operation.ET inspected the area around Paris Park Villa and Ha Wo Che on 29th July 2021 between 10:30 a.m. to 11:30 a.m. There was no particular finding on odour nuisance in AMS14 Ha Wo Che (close to 73A Ha Wo Che). ET reminded the Main Contractor to strictly implement the air pollution control measures and minimize the air pollution impact generated from the construction work activities. The Main Contractor also is reminded that only approved or exempted NRMMs include regulated machines and non-road vehicles with proper labels are allowed to be used in specific activities on-site. The NRMMs should be well maintained. The Main Contractor was also be reminded that odour emissions from construction sites need to be controlled. Potential emission includes particulate matter, diesel and hazardous chemicals need to be considered for their odour impact. Use of ULSD should be maintained and dark smoke emission should be prevented in accordance with the Air Pollution Control (Smoke) Regulation and ETWB TCW 19/2005. The Main Contractor was also be reminded to display the project hotline number 5613-3367 on- site for public enquiry.	

Fugro Development Centre, 5 Lok Yi Street, Tai Lam, Tuen Mun, N.T., Hong Kong.
 Tel
 : +852 2450 8233

 Fax
 : +852 2450 6138

 E-mail
 : matlab@fugro.com

 Website
 : www.fugro.com



Reference No.	Date of Complaint Received	Received From	Received By	Nature of Complaint	Date of Investigation	Investigation summary & Conclusion	Date of Reply
DSD Ref: MS 8/0/CE2815 /0 pt.6	01/09/21	DSD	CCZJV	Water	02/09/21	Drainage Services Department (DSD) issued a notice (Ref: MS 8/0/CE2815/0 pt.6) to the Engineer's Representative (AECOM) after their morning inspection on 1st September 2021 concerning the improperly treated water being discharged from the construction site near Fung Wo Estate of the Project to nearby public stormwater drainage system, and of the consequence of contaminating the watercourse at Shing Mun River. The letter of concern was referred to Environmental Team (ET) on 2nd September 2021 at 3:24 p.m. for investigation. According to the Main Contractor and AECOM, the major construction work at Zone 5 south boundary was mini-pilling works (at the end of August). Two pilling machines were operating either individually or simultaneously. There are approximate 130 nos. of pile planned to be installed, and minipiling works are scheduled to be finished in January 2022. Originally, one WetSep (TW-WS1) and two sedimentation tanks (ST1 and ST2) were provided for handling the wastewater generated from the pilling works and site surface runoff at the zone 5 south boundary. According to the Main Contractor, the sedimentation tanks (ST1 and ST2) were filled with muddy water and silt on 1st September 2021. Deservation, reminders and follow-up action were proposed and monitored by the ET on handling the wastewater generated form pilling works and site surface run-off. Moreover, EPIs from EPD conducted the site inspection on 9th and 29th September 2021. The two inspection conducted by the EPIs focused on reviewing the general site condition, wastewater treatment facilities set-up, mitigation measures for preventing muddy water formation, handling the wastewater and surface run-off. Observation, recommendations and reminders proposed by the EPIs and ET are grouped and shown in Appendix M.	20/10/2021

Fugro Development Centre, 5 Lok Yi Street, Tai Lam, Tuen Mun, N.T., Hong Kong.
 Tel
 : +852 2450 8233

 Fax
 : +852 2450 6138

 E-mail
 : matlab@fugro.com

 Website
 : www.fugro.com



Reference No.	Date of Complaint Received	Received From	Received By	Nature of Complaint	Date of Investigation	Investigation summary & Conclusion	Date of Reply
						Rectification have been reported by the Main Contractor according to the observation and recommendation from ET and EPIs on 8th, 17th, 27th September and 6th October 2021. During the 2nd joint site inspection, EPIs agreed the pilling works can be restarted. However, EPIs reminded that the 2nd pilling machine can only be operated until the 2nd WetSep is functioned properly and the effluent quality is acceptable. EPIs mentioned that follow-up inspection expected to be conducted in early or mid-October, focus on inspecting the wastewater treatment efficiency for pilling works, paving of the soil surface, mitigation measures for handling the surface run-off. EPIs also mentioned that surprise inspection may be conducted in the future. According to the AECOM, the pilling work was restarted on 30th September 2021. According to this incident, the Main Contractor was reminded by ET to analyze and review the efficiency of the wastewater treatment system according to the construction activities regularly. The Contractor should provide regular maintenance, water quality testing and related checklist for ET and IEC review during the site inspection. The Main Contractor and related SubContractor was reminded by ET and AECOM that the discharge of effluent needs to fulfil the requirement stated in the Water Discharge License (No. WT00032446 – 2018). AECOM and ET requested the Main Contractor to update the description of the wastewater mitigation measures inside the Environmental Management Plan according to the latest work activities. ET also requested the Main Contractor to update the description of the wastewater mitigation measures inside the Environmental Management Plan (EMP) and Environmental Management Report (EMR) and strictly implement to prevent similar case happen in the future. A follow-up site inspection was conducted by the EPIs at Zone 5 south boundary on 26th October 2021. The EPIs reviewed the site condition, treatment efficiency of the temporary wastewater treatment facilities, mitigation measures to prevent	

Fugro Development Centre, 5 Lok Yi Street, Tai Lam, Tuen Mun, N.T., Hong Kong.
 Tel
 : +852 2450 8233

 Fax
 : +852 2450 6138

 E-mail
 : matlab@fugro.com

 Website
 : www.fugro.com



Reference No.	Date of Complaint Received	Received From	Received By	Nature of Complaint	Date of Investigation	Investigation summary & Conclusion	Date of Reply
						generated from soil surface, discharge points and gullies condition. EPIs commented on the mitigation measure around the discharge point near WetSep TW-WS1. The bunding next to the manhole should be rectified to prevent the inflow of muddy water. EPIs reminded that mitigation measures (such as sandbags and bunding) should be provided for enclosing the area near the piling machine. It is for directing the muddy water into the temporary wastewater treatment system. EPIs also reminded regular maintenance of the temporary wastewater treatment system is needed to ensure the effluent's water quality fulfill the standard of the Water Discharge License.	
EPD ref.: RN25674- 21	28/10/21	EPD	CCZJV	Noise	05/11/21	A complaint was received by the EPD Regional Office (North) on 28 th October 2021. The complainant concerned about the night- time noise nuisance near Man Wo House, Wo Che Estate from 2:00 to 5:00 a.m. on 25^26 th , 26^27 th and 27^28 th October 2021 (total 3 nights). The complaint was referred from EPD to (ET on 5 th November 2021 at 3:35 p.m. The construction work activities were allowed under the in-force CNP no.: GW-RN0600-21 Road Enclosure for General Night Works that was issued by the EPD. According to Main Contractor, the construction work activities were carried out during the permitted hours (00:00-05:00) on 25^26 th and 27^28 th October 2021. The construction activities were carried out within the allowable location and within the site boundary listed in the CNP. The night-time construction works included Temporary Traffic Arrangement (TTA) implementation, unloading of fill materials, loading and unloading of the lamppost, precast concrete blocks and generator and site clearance. The Main Contractor reported that no night-time construction work was carried out on 26^27 th October 2021 at Zone 4 and 5. ET checked the Main Contractor has complied with CNP No.: GW-RN0600-21. The Main Contractor was reminded to strictly	16/11/2021

Fugro Development Centre, 5 Lok Yi Street, Tai Lam, Tuen Mun, N.T., Hong Kong.
 Tel
 : +852 2450 8233

 Fax
 : +852 2450 6138

 E-mail
 : matlab@fugro.com

 Website
 : www.fugro.com



Reference No.	Date of Complaint Received	Received From	Received By	Nature of Complaint	Date of Investigation	Investigation summary & Conclusion	Date of Reply
						follow and fully comply with the requirement listed in the CNP and the mitigation measures stipulated in the EM&A Manual when carrying out construction activities during the restricted hour. All construction works should be carried out as quickly as possible to minimize the noise nuisance to the sensitive receivers. The Main Contractor was also be reminded to shut down the PMEs' engines when they are not in use. Moreover, only mobile phones and walkie talkies with headphones can be used for communication, and no whistles, horns and loudspeakers can be used during night work activities. The Main Contractor was reminded to pay attention to CNP conditions 3.d.1, 3.d.5, 3.d.13, 4.d.3 and 4.d.4 for using PMEs to carry out loading and unloading activities in the future.	
COM-2021- 0257	05/11/21	1823	CCZJV	Noise	08/11/21	This complaint was received by 1823 (ref: CASE#3- 6960147702) on 5 th November 2021 at 02:05 a.m. The complainant, Mr Sung concerned about the night-time noise nuisance from concreting near Scenery Court and Tsing Sha Highway. The complaint was referred from AECOM to ET on 8 th November 2021 at 9:34 a.m. The construction work activities were allowed under the in-force Construction Noise Permit (CNP) no.: GW-RN0642-21 Road Closure for Sheet Piles Removal and Road Re-construction Works that issued by the EPD. According to Main Contractor, the construction work activities were carried out during the permitted hours (23:00-05:00) on 4^5 th November 2021 near Scenery Court and Hilton Plaza (Zone 1). The construction activities were carried out within the allowable location and within the site boundary listed in the CNP. The night-time construction works included Temporary Traffic Arrangement (TTA) implementation, preparation works for concreting, concreting, cleaning works after concreting and site clearance. ET conducted a regular night-time noise monitoring at all the monitoring stations between 11:00 p.m. to 03:00 a.m. on 4^5 th November 2021 and at NMS1, NMS2, NMS3, NMS4, NMS5A,	23/11/2021

Fugro Development Centre, 5 Lok Yi Street, Tai Lam, Tuen Mun, N.T., Hong Kong.
 Tel
 : +852 2450 8233

 Fax
 : +852 2450 6138

 E-mail
 : matlab@fugro.com

 Website
 : www.fugro.com



Reference No.	Date of Complaint Received	Received From	Received By	Nature of Complaint	Date of Investigation	Investigation summary & Conclusion	Date of Reply
						NMS6A and NMS7 in Zone 1 and 2 which were close to Scenery Court near Tsing Sha Highway. No exceedance case was found during the regular night-time noise impact monitoring measurement. ET checked that the Main Contractor had complied with the conditions in CNP No.: GW-RN0642-21. The Main Contractor was reminded to strictly follow and fully comply with the requirement listed in the CNP and the mitigation measures stipulated in the EM&A Manual when carrying out construction activities during the restricted hour. All construction works should be carried out as quickly as possible to minimize the noise nuisance to the sensitive receivers. The Main Contractor was reminded to shut down the PMEs' engines when they are not in use. Moreover, only mobile phones and walkie talkies with headphones can be used for communication, and no whistles, horns and loudspeakers can be used during night work activities. The Main Contractor was also be reminded to pay attention to CNP conditions 3.d.1, 3.d.3, 3.d.4 3.d.5, 3.d.7, 3.d.11, 3.d.13, 4.d.6 and 4.d.7 for using PMEs and carry out similar night-time construction work activities in the future.	
EPD ref.: RN25674- 21	17/11/21	EPD	CCZJV	Noise	19/11/21	This complaint was received by the EPD Regional Office (North) on 17 th November 2021. The complainant concerned about the night-time noise nuisance near Wai Wah Centre from 2:30 to 3:30 a.m. on 17 th November 2021. The complaint was referred from EPD to ET on 19 th November 2021 at 5:56 p.m. The construction work activities were allowed under the in-force Construction Noise Permit (CNP) no.: GW-RN0600-21 Road Closure for General Night Works that issued by the EPD. According to the Main Contractor, the construction work activities were carried out during the permitted hours (22:00- 05:00) on 16^17 th November 2021 near Wai Wah Centre (Zone 2). The construction activities were carried out within the allowable location and within the site boundary listed in the CNP. The night-time construction works included Temporary Traffic	08/12/2021

Fugro Development Centre, 5 Lok Yi Street, Tai Lam, Tuen Mun, N.T., Hong Kong.
 Tel
 : +852 2450 8233

 Fax
 : +852 2450 6138

 E-mail
 : matlab@fugro.com

 Website
 : www.fugro.com



Reference No.	Date of Complaint Received	Received From	Received By	Nature of Complaint	Date of Investigation	Investigation summary & Conclusion	Date of Reply
						Arrangement (TTA) implementation, unloading and handling of asphalt during pavement, asphalt compaction, loading and unloading of materials and site clearance. ET conducted a regular night-time noise monitoring at all the monitoring stations between 11:00 p.m. to 03:00 a.m. on 18^19th November 2021 and at NMS1, NMS2, NMS3, NMS4, NMS5A, NMS6A and NMS7 at Zone 1 and 2 which were close to Wai Wah Centre. No exceedance case was found during the regular night-time noise impact monitoring measurement. ET checked that the Main Contractor had complied with the conditions in CNP No.: GW-RN0600-21 about the allowable location, constriction time period, PMEs type and groups and mitigation measures. While prior notification was sent to EPD on 12 th November 2021 and Notice to Affected Residents – PN162 have been issued to nearby NSRs on 27 th October 2021. The Main Contractor was reminded to pay attention to CNP conditions and minimize the noise nuisance to the nearby NSRs when carry out similar night-time construction work activities in the future.	
COM-2021- 0262	20/11/21	1823	CCZJV	Noise	23/11/21	This complaint was received by 1823 (ref: CASE#3- 6981794553) on 20 th November 2021 at 3:35 a.m. The complainant, Mr Sung concerned about the night-time noise nuisance from road surfacing works near Hilton Plaza. The complaint was referred from AECOM to ET on 23 rd November 2021 at 1:56 p.m. The construction work activities were allowed under the in-force Construction Noise Permit (CNP) no.: GW-RN0600-21 Road Closure for General Night Works that issued by the EPD. According to the Main Contractor, the construction work activities were carried out during the permitted hours (22:00- 05:00) on 19^20 th November 2021 near Hilton Plaza (Zone 1 and 2). The construction activities were carried out within the allowable location and within the site boundary listed in the CNP. The night-time construction works included Temporary Traffic	08/12/2021

Fugro Development Centre, 5 Lok Yi Street, Tai Lam, Tuen Mun, N.T., Hong Kong.

 Tel
 : +852 2450 8233

 Fax
 : +852 2450 6138

 E-mail
 : matlab@fugro.com

 Website
 : www.fugro.com



Reference No.	Date of Complaint Received	Received From	Received By	Nature of Complaint	Date of Investigation	Investigation summary & Conclusion	Date of Reply
						Arrangement (TTA) implementation, asphalt removal, unloading and handling of asphalt during pavement, asphalt compaction, loading and unloading of materials and site clearance. ET checked that the Main Contractor had complied with the conditions in CNP No.: GW-RN0600-21 about the allowable location, constriction time period, PMEs type and groups and mitigation measures. While prior notification was sent to EPD on 12 th November 2021 and Notice to Affected Residents – PN162 have been issued to nearby NSRs on 27 th October 2021. The Main Contractor was reminded to pay attention to CNP conditions and minimize the noise nuisance to the nearby NSRs.	
COM-2021- 0263	26/11/21	1823	CCZJV	Noise	30/11/21	This complaint was received by 1823 (ref: CASE#3- 6991122920) on 26 th November 2021 at 11:31 a.m. The complainant, Mr Chan concerned about the night-time noise nuisance generated from road surfacing works at Tai Po Road and near Shing Mun Tunnel Road (Zone 1 and 2). The construction work activities were allowed under the in-force CNP no.: GW-RN0600-21 Road Closure for General Night Works that issued by the EPD. The night-time construction works included TTA implementation, asphalt milling, mobilization in and out of construction site, asphalt paving, compaction of asphalt pavement, loading and unloading of fill materials, and site clearance. ET checked that the Main Contractor had complied with the conditions in CNP No.: GW-RN0600-21 about the allowable location, constriction time period, PMEs type and groups and mitigation measures. While prior notification was sent to EPD on 19 th November 2021 and Notice to Affected Residents – PN162 have been issued to nearby NSRs on 27 th October 2021. The Main Contractor was reminded to pay attention to CNP conditions and minimize the noise nuisance to the nearby NSRs.	17/12/2021
COM-2021- 0264	24/11/21	1823	CCZJV	Noise	30/11/21	This complaint was received by 1823 (ref: CASE#3-6989137345) on 25 th November 2021 at 30 th November 2021 at 9:28 a.m. The complainant, Ms Sun concerned about the recent	23/12/2021

Fugro Development Centre, 5 Lok Yi Street, Tai Lam, Tuen Mun, N.T., Hong Kong.
 Tel
 : +852 2450 8233

 Fax
 : +852 2450 6138

 E-mail
 : matlab@fugro.com

 Website
 : www.fugro.com



Reference No.	Date of Complaint Received	Received From	Received By	Nature of Complaint	Date of Investigation	Investigation summary & Conclusion	Date of Reply
						noise nuisance from the night-time construction work activities near Sha Tin Station. The construction work activities were allowed under the in-force CNP no.: GW-RN0600-21 Road Closure for General Night Works. According to the Main Contractor, the construction work activities were carried out during the permitted hours (22:00- 05:00) on 23^24 th November 2021 near Sha Tin Station (at Zone 2). The construction activities were carried out within the allowable location and within the site boundary listed in the CNP. The night-time construction works included Temporary Traffic TTA implementation, asphalt milling, asphalt paving, compaction of asphalt pavement, loading and unloading of materials, and site clearance. ET checked that the Main Contractor had complied with the conditions in CNP No.: GW-RN0600-21 about the allowable location, constriction time period, PMEs type and groups and mitigation measures. While prior notification was sent to EPD on 19 th November 2021 and Notice to Affected Residents – PN162 have been issued to nearby NSRs on 27 th October 2021. The Main Contractor was reminded to pay attention to CNP conditions and minimize the noise nuisance to the nearby NSRs when carry out similar night-time construction work activities in the future.	
COM-2021- 0265	01/12/21	1823	CCZJV	Noise	01/12/21	This complaint was received by 1823 (ref: CASE#3- 6997727629) on 1 st December 2021 at 11:50 a.m. The complainant concerned about the night-time noise nuisance generated near Sha Tin Station. The construction work activities were allowed under the in-force CNP no.: GW-RN0600-21 Road Closure for General Night Works. According to the Main Contractor, the construction work activities were carried out during the permitted hours (22:00- 05:00) on 30th November ^ 1st December 2021 near Sha Tin Station (at Zone 2). The construction activities were carried out within the allowable location and within the site boundary listed	30/12/2021

Fugro Development Centre, 5 Lok Yi Street, Tai Lam, Tuen Mun, N.T., Hong Kong.
 Tel
 : +852 2450 8233

 Fax
 : +852 2450 6138

 E-mail
 : matlab@fugro.com

 Website
 : www.fugro.com



Reference No.	Date of Complaint Received	Received From	Received By	Nature of Complaint	Date of Investigation	Investigation summary & Conclusion	Date of Reply
						in the CNP. The night-time construction works included TTA implementation, asphalt milling, asphalt paving, compaction of asphalt pavement, painting of road marking, loading and unloading of materials, and site clearance. ET checked that the Main Contractor had complied with the conditions in CNP No.: GW-RN0600-21 about the allowable location, constriction time period, PMEs type and groups and mitigation measures. While prior notification was sent to EPD on 19 th November 2021 and Notice to Affected Residents – PN162 and 165 have been issued to nearby NSRs on 27 th October and 29 th November 2021. The Main Contractor was reminded to pay attention to CNP conditions and minimize the noise nuisance to the nearby NSRs when carry out similar night-time construction work activities in the future.	
EPD ref.: RN29574- 21	07/12/21	EPD	CCZJV	Noise	07/12/21	This complaint was received by the EPD Regional Office (North) on 7 th December 2021. The complainant concerned about the night-time noise nuisance generated from the operation of PMEs near Lek Yuen Estate, Kwai Wo House on 7th December 2021 at 2:00-3:00 a.m. The construction work activities were allowed under the in-force CNP no.: GW-RN0600-21 Road Closure for General Night Works. According to the Main Contractor, the construction work activities were carried out during the permitted hours (22:00- 05:00) on 6^7th December 2021 near Kwai Wo House (at Zone 3). The construction activities were carried out within the allowable location and within the site boundary listed in the CNP. The night-time construction works included TTA implementation, lifting of steel truss of overhead height restriction gantry, installation of overhead height restriction gantry, and site clearance. ET checked that the Main Contractor had complied with the conditions in CNP No.: GW-RN0600-21 about the allowable location, constriction time period, PMEs type and groups and mitigation measures. While prior notification was sent to EPD on	24/12/2021

Fugro Development Centre, 5 Lok Yi Street, Tai Lam, Tuen Mun, N.T., Hong Kong.

 Tel
 : +852 2450 8233

 Fax
 : +852 2450 6138

 E-mail
 : matlab@fugro.com

 Website
 : www.fugro.com



Reference No.	Date of Complaint Received	Received From	Received By	Nature of Complaint	Date of Investigation	Investigation summary & Conclusion	Date of Reply
						19 th November 2021 and Notice to Affected Residents – PN165 have been issued to nearby NSRs on 29 th November 2021. The Main Contractor was reminded to pay attention to CNP conditions and minimize the noise nuisance to the nearby NSRs when carry out similar night-time construction work activities in the future.	
COM-2021- 0272	16/12/21	1823	CCZJV	Noise	16/12/21	A complaint was received by 1823 (ref: CASE # 3-7020268390) on 16 th December 2021 at 12:27 a.m. The complainant concerned about the night-time noise nuisance generated from the Tai Po Road (Sha Tin Section) construction site (near Wai Wah Centre, Block 3) in recent days. The construction work activities were allowed under the in-force CNP no.: GW-RN0600-21 Road Closure for General Night Works that issued by the EPD. According to the Main Contractor, the construction work activities were carried out during the permitted hours (22:00-05:00) between 13 th and 16 th December 2021 (at Zone 2). The night-time construction works included TTA implementation, asphalt removal and cutting works, loading and unloading of materials, lifting steel plate and site clearance. ET checked that the Main Contractor had complied with the conditions in CNP No.: GW-RN0600-21 about the allowable location, constriction time period, PMEs type and groups and mitigation measures. While prior notification was sent to EPD on 10 th December 2021 and Notice to Affected Residents – PN165 have been issued to nearby NSRs on 29 th November 2021. The Main Contractor was reminded to pay attention to CNP conditions and minimize the noise nuisance to the nearby NSRs when carry out similar night-time construction work activities in the future.	16/01/2022
COM-2021- 0193 and COM-2021- 0202	21/12/21	1823	CCZJV	Noise	23/12/21	Three complaints were received by 1823 from the same complainant (ref: CASE # 3-6727963845 via email) on 21 st December 2021 at 8:35 a.m., 22 nd December 2021 at 9:18 a.m. and 5:06 p.m. The complainant, Ms. So concerned about the	09/02/2022

Fugro Development Centre, 5 Lok Yi Street, Tai Lam, Tuen Mun, N.T., Hong Kong.

 Tel
 : +852 2450 8233

 Fax
 : +852 2450 6138

 E-mail
 : matlab@fugro.com

 Website
 : www.fugro.com



Reference No.	Date of Complaint Received	Received From	Received By	Nature of Complaint	Date of Investigation	Investigation summary & Conclusion	Date of Reply
						recent day-time noise nuisance generated from day-time construction works from the Tai Po Road (Sha Tin Section) construction site (near Mei Wo House, Wo Che Estate). According to the Main Contractor, the construction works were carried out at day-time (08:00-18:00) between 15 th and 22 nd December 2021 near Mei Wo House (at Zone 5). The construction work activities included formwork erection, formwork removal, rebar fixing, and concreting works. ET carried out regular day-time noise monitoring on 20 th and 21 st December 2021 at NMS 16-20 and NMS 26, no exceedance case was found. All the noise monitoring results at the abovementioned stations were lower than the noise limit of 75 dB(A) Leq (30 minutes) at the facade of dwellings and 70 dB(A) Leq (30 minutes) for school. To minimize the noise impact generated from day-time construction works, the Main Contractor reported that they have implemented an additional noise mitigation measure (with temporary noise barriers) for the Mei Wo House, NSR. During the ET weekly environmental inspection on 13 th January 2022, the noise barriers were observed as properly installed. Most of the sight from the nearby NSRs for the noise works and PMEs were blocked by the implemented noise barrier. There is no particular observation about the noise impact generated from the construction activities during the site inspection. ET reminded the Main Contractor to ensure the additional noise barriers were applied properly next to the PMEs and noisy work. The contractor should minimize the noise impact generated from the daily construction works activities as much as possible.	
COM-2021- 0275	29/12/21	1823	CCZJV	Noise	30/12/21	Two complaints were received by 1823 (ref: CASE # 3-7043757669 via voice mail) on 29 th December 2021 at 12:07 a.m. and (ref: CASE # 3-7046572787 via email) on 29 th December 2021 at 1:07 a.m. and 1:18 a.m. (repeat email). The complainant, Mr. Sung concerned about the night-time noise nuisance generated from the Tai Po Road (Sha Tin Section)	26/01/2022

Fugro Development Centre, 5 Lok Yi Street, Tai Lam, Tuen Mun, N.T., Hong Kong.

 Tel
 : +852 2450 8233

 Fax
 : +852 2450 6138

 E-mail
 : matlab@fugro.com

 Website
 : www.fugro.com



Reference No.	Date of Complaint Received	Received From	Received By	Nature of Complaint	Date of Investigation	Investigation summary & Conclusion	Date of Reply
						construction site (near Hilton Plaza) on 23 rd December 2021 at 12:30 a.m. and 29 th December 2021 at 12:00 a.m. According to Main Contractor, there were night-time construction works carried out at Tai Po Road and near Hilton Plaza (Zone 1 and 2) on 22 nd ^ 23 rd and 28 th ^ 29 th December 2021. The works included TTA implementation, pavement breaking along existing profile barriers, excavation (handling of rubble), remove steel plate from the trench, pipe laying inside the trench, reinstate steel plate to cover trench, removal of rubble, plant demobilization, and site clearance on 22 nd ^ 23 rd December 2021. Moreover, TTA implementation, dismantling of access tower, noise barrier steel post delivery, plant mobilization, pavement breaking along existing profile barriers, erection of noise barrier steel post, removal of existing profile barriers, and site clearance were carried out on 28 th ^ 29 th December 2021. ET checked that the Main Contractor did not comply with the conditions listed in CNP No.: GW-RN0600-21 and GW-RN0916-21 during the construction work activities on 22 nd ^ 23 rd and 28 th ^ 29 th December 2021 with unauthorized PME being used onsite. Enhance measures and supervision was urged by ET to the Main Contractor to prevent similar incident from happening again. The Main Contractor reported that enhancement measures, included altering the works schedule, enhance supervision and control system are applied currently. The Main Contractor was reminded again by ET to strictly follow and fully comply with the requirement listed in the CNP. Only allowable PMEs listed in the CNP can be used to carry out construction works. Mitigation measures should also be applied according to CNP condition 3.d., 4.d and EM&A Manual when carrying out construction activities during the restricted hour. All construction works should be carried out as quickly as possible to minimize the noise nuisance to the sensitive receivers.	
EPD ref.: RN1596-22	17/01/22	EPD	CCZJV	Noise and Dust	18/01/22	The complaint was received by EPD Regional Office (North) (ref: RN1596-22) on 17 th January 2022. The complainant who lived	26/01/2022

Fugro Development Centre, 5 Lok Yi Street, Tai Lam, Tuen Mun, N.T., Hong Kong.
 Tel
 : +852 2450 8233

 Fax
 : +852 2450 6138

 E-mail
 : matlab@fugro.com

 Website
 : www.fugro.com



Reference No.	Date of Complaint Received	Received From	Received By	Nature of Complaint	Date of Investigation	Investigation summary & Conclusion	Date of Reply
						near Mei Wo House, Wo Che Estate concerned about the night- time noise and dust nuisance generated from the nearby road. The construction work activities were allowed under the in-force CNP no.: GW-RN0916-21 Road Closure for General Night Works that issued by the EPD. According to the Main Contractor, the construction work activities were carried out during the permitted hours (23:00-05:00) on 13^14 th and 14^15 th January 2022 (at Zone 5), and these construction activities were carried out within the allowable location listed in the CNP (Zone I). The night-time construction works on 13^14 th January 2022 included TTA implementation, Loading and Unloading of rubble, Lifting Operation, and Site Clearance. For 14^15 th January 2022, night-time works included TTA implementation, Loading and Unloading of rubble, Lifting operation, Plant mobilization, and Site Clearance. ET checked that the Main Contractor had complied with the conditions in CNP No.: GW-RN0916-21 about the allowable location, constriction time period, PMEs type and groups and mitigation measures. While prior notification was sent to EPD on 7 th December 2021 and Notice to Affected Residents – PN162 and 165 have been issued to nearby NSRs on 28 th December 2021. The Main Contractor was reminded to pay attention to CNP conditions and minimize the noise nuisance to the nearby NSRs when carry out similar night-time construction work activities in the future.	

Fugro Development Centre, 5 Lok Yi Street, Tai Lam, Tuen Mun, N.T., Hong Kong. Tel :+852 2450 8233 Fax :+852 2450 6138 E-mail :matlab@fugro.com Website : www.fugro.com



Cumulative Statistics on Complaints

Environmental Parameters	Cumulative No. Brought Forward	No. of Complaints This Month	Cumulative Project- to-Date
Air	6	0	6
Noise	39	0	39
Water	3	0	3
Waste	0	0	0
Total	46*	0	46*

*The 1st complaint in March 2021 and Jan 2022 were included both the air and noise parameters, hence the total no. of complaints are deducted by 2.

Cumulative Statistics on Notification of Summons and Successful Prosecutions

Environmental Parameters	Cumulative No. Brought Forward	No. of Notification of Summons and Prosecutions This Month	Cumulative Project- to-Date
Air	0	0	0
Noise	0	0	0
Water	0	0	0
Waste	0	0	0
Total	0	0	0

Fugro Development Centre, 5 Lok Yi Street, Tai Lam, Tuen Mun, N.T., Hong Kong. Tel : +852 2450 8233 Fax : +852 2450 6138 E-mail : matlab@fugro.com Website : www.fugro.com



Appendix M

Summary of Site Audit in the Reporting Month

Fugro Development Centre, 5 Lok Yi Street, Tai Lam, Tuen Mun, N.T., Hong Kong.

Tel : +852 2450 8233 Fax : +852 2450 6138 E-mail : matlab@fugro.com Website : www.fugro.com



Summary of Site Audit in the Reporting Month

Parameter	Date	Observations and Reminders	Follow-up Action Taken			
Air Quality	No specific observation was identified in the reporting month.					
Noise		ng month.				
	5 May 2022	Observations: Water getting outside from the construction site should be cleared as soon as possible, the contractor is reminded to provide sandbag and tarpaulin along the water barriers. (Zone 3, SB, RW1)	Leaked water has been cleared. (Zone 3)			
Water Quality	19 May 2022	Observation 2: Sandbags should be provided around the gullies. (Zone 4, NB, near NF66)	Prevention measure has been provided for gullies. (Zone 4)			
	19 May 2022	Observation 3: More sandbags should be provided along the water barrier to prevent muddy water from getting outside the construction site. (Zone 5, NB, Portion E)	Prevention measure has been enhanced along water barriers. (Zone 5)			
	12 May 2022	Reminder 1: The contractor is reminded the drip tray should be cleared to prevent chemical leakage. (Zone 3, NB, Lt1)	N.A			
	19 May 2022	Observation 1: The contractor is reminded to provide drip tray. (Zone 3, SB)	Drip tray has been provided. (Zone 3)			
Chemical and Waste Management	23 May 2022	Observation 1: Stagnant water in the drip tray should be cleared to prevent chemical overflow. (Zone 3, SB)	Stagnant water in drip tray has been cleared. (Zone 3)			
	23 May 2022	Observation 2: Chemical should be removed or placed on the drip tray. (Zone 2, SB)	Chemical drum have been removed. (Zone 2)			
	23 May 2022	Reminder 1: General refuse should be removed regularly. (Zone 3, SB)	N.A			
Land Contamination	No specific observation was identified in the reporting month.					
Landscape and Visual Impact	No specific observation was identified in the reporting month.		ng month.			
General Condition	No specific observation was identified in the reporting month.					
Permit / Licenses	5 May 2022	Observation 2: EP should be provided at the site entrance. (Zone 2, SB + Zone 1, SB)	EP have been displayed. (Zone 1 & Zone 2)			