

Water Supplies Department

New Works Branch

Construction Division

11 Tai Yip Lane

Kowloon Bay

Kowloon

Hong Kong

Attention: Mr Y M Chan

Your reference:

Our reference:

HKWSD201/50/105645

Date:

21 March 2019

BY POST

Quotation No.: WQ/17/A071

Independent Environmental Checker for Water Supplies Department

- Proposed Desalination Plant in TKO Area 137 for Contract No. 13/WSD/16

Verification of Monthly EM&A Report No.7

We refer to emails of 13, 18 & 21 March 2019 attaching Monthly EM&A Report No.7 for the captioned project prepared by the ET.

We have no further comment and hereby verify the Monthly EM&A Report No.7 in accordance with Clause 3.5 of the Environmental Permit no. EP-503/2015/A.

Should you have any queries regarding the above, please do not hesitate to contact the undersigned or our Mr Jacky Chow on 2618 2831.

Yours faithfully

ANEWR CONSULTING LIMITED

James Choi

Independent Environmental Checker

CPSJ/CTKJ/lhmh

Email: info@anewr.com

Web: www.anewr.com



Acuity Sustainability Consulting Limited

Unit 1908, Nos. 301-305 Castle Peak Road, Kwai Chung, N.T. O: 2333-6823 | F: 2333-1316 | E: general@acuityhk.com | www.acuityhk.com



Contract No. 13/WSD/16

Mainlaying in Tseung Kwan O

Monthly EM&A Report No.7 (Period from 1 to 28 February 2019)

March 2019 (Rev. 0)

	Prepared by:	Certified by:
Name	Nelson Tsui	Jacky Leung
Position	Environmental Team	Environmental Team Leader
Signature	74	
Date:	18 March,2019	18 March,2019



Revision History

0	1st Submission	
Rev.	DESCRIPTION OF MODIFICATION	DATE



CONTENT

1.	Basic Project Information	6
2.	Noise Monitoring	14
3.	Waste management	19
4.	Landfill gas monitoring	20
5.	Summary of Monitoring Exceedance, Complaints, Notification of Summon Prosecutions	
6.	EM&A Site Inspection	26
7.	Future Key Issues	27
8.	Conclusion and Recommendations	28

Appendix A	Construction Programme
Appendix B	Summary of Implementation Status of Environmental Mitigation
Appendix C	Impact Monitoring Schedule of the Reporting Month (Blank)
Appendix D	Noise Monitoring Equipment Calibration Certificate (Blank)
Appendix E	Event/Action Plan for Noise Exceedance
Appendix F	Noise Monitoring Data (Blank)
Appendix G	Waste Flow Table
Appendix H	Landfill Gas Monitoring Equipment Calibration Certificate
Appendix I	Landfill Gas Monitoring Data
Appendix J	Complaint Log and Regulatory Compliance Proforma
Appendix K	Site Inspection Proforma
Appendix L	Proactive Environmental Protection Proforma
Appendix M	Impact Monitoring Schedule of Next Reporting Month (Blank)



EXECUTIVE SUMMARY

Introduction

- A1. Penta-Ocean Concentric Joint Venture (POCJV) is contracted to carry out the Mainlaying in Tseung Kwan O under Contract No. 13/WSD/16 (hereinafter known as "the Project").
- A2. In accordance with the Environmental Monitoring and Audit (EM&A) Manual for the Project, EM&A works should be carried out by Environmental Team (ET), Acuity Sustainability Consulting Limited (ASCL), during the construction phase of the Project.
- A3. This is the 7th Monthly EM&A Report, prepared by ASCL, for the Project summarizing the monitoring results and audit findings of the EM&A programme at and around Tseung Kwan O (TKO) during the reporting period from 1 February 2019 to 28 February 2019.
- A4. The EM&A programme for this contract has covered environmental monitoring on construction noise level at selected NSRs and Contractor's environmental performance auditing in the aspects of construction dust, construction noise, water quality, waste management, Landscape and Visual and Ecology.

Summary of Main Works Undertaken & Key Mitigation Measures Implemented

A5. Key works carried out in this reporting period for the Project included the following:

Location	Works Conducted in the reporting month
Portion J of the Project Site	 Utilities checking and detection before road works Ground Investigation works at 24 no. of trial pits done at Wan Po Road (CH. A3+50, 5+30, 13+70, 15+40, 16+30, 18+50, 19+00, 22+70, 27+50 and 41+10), Po Hong Road (CH. A44+80, 51+80, 59+70, 63+60 and 66+90), Ling Hong Road (CH. A55+50 and 56+00), Po Shun Road (CH.A 54+30), Wan Po Road (CH. A37+25 and footpath near Hong Kong Velodrome for alternative alignment VD1 & VD2), Wan Lung Road alternative alignment and TKO Promenade alternative alignment study. 3 nos. of work fronts implemented as scheduled for the open-trench between CH. A0+00 to 13+70 Trench excavation at CHA1+50, CH7+20, CH13+50 1 no. of work front for working pit construction of trenchless work implemented and trial pit to verify the location of existing underground utilities such as 11kV and 132kV CLP cables at carriageway

- A6. The major environmental impacts brought by the above construction works include:
- Construction dust and noise generation from erection of fencing and gates, ground investigation works and trial pits works
- Waste generation from construction activities



- A7. The key environmental mitigation measures implemented for the Project in this reporting period associated with the above construction works include:
- Dust suppression by regular wetting and water spraying for the erection of fencing and gates, trial pits works
- Reduction of noise from equipment and machinery on-site
- Sorting and storage of general refuse and construction waste

Summary of Exceedance & Investigation & Follow-up

A8. No noise monitoring was conducted during the reporting period due to the over distant monitoring station from the works location. No project-related exceedance of the Action Level was recorded during the reporting period.

Complaint Handling and Prosecution

- A9. No project-related environmental complaint was received during the reporting period.
- A10. Neither notifications of summons nor prosecution was received for the Project.

Reporting Change

A11. There were no changes to be reported that may affect the on-going EM&A programme.

Summary of Upcoming Key Issues and Key Mitigation Measures

A12. Key works anticipated in the March 2019(the next reporting month) for the Project will include the following:

Location	Works Conducted in the next reporting month		
Portion J of the Project Site	 Trial pit works to check with the existing utilities Trial pit works near HK Velodrome and Wan Lung Road near KMB Depot Trial pit excavation for alternative alignment at waterfront near TKO Land fill Stage 1 3 nos. of open-trench between CH. A0+00 to 13+70. Trial pit works of trenchless works at Wan Po Road near CHA 13+70 		

- A13. The major environmental impacts brought by the above construction works will include:
- Construction dust and noise generation from trial pit works and open-trench
- Waste generation from construction activities
- A14. The key environmental mitigation measures for the Project in the coming reporting period associated with the above construction works will include:
- Dust suppression by regular wetting and water spraying for trial pit works
- Reduction of noise from equipment and machinery on-site
- Sorting and storage of general refuse and construction waste



1. Basic Project Information

1.1 Background

- 1.1.1 The proposed Desalination Plant at Tseung Kwan O (DPTKO) will produce potable water with an initial capacity of 135 million liters per day (MLD), expandable to an ultimate capacity of 270 MLD in the future to provide a secure and alternative fresh water resource complying with the World Health Organization (WHO) standards. The plant will adopt the Seawater Reverse Osmosis (SWRO) technology, which dominates the market due to its reliability and progressive reduction in cost as the technology advances.
- 1.1.2 Pursuant to the Environmental Impact Assessment Ordinance (EIAO), the Director of Environmental Protection granted the Variation of Environmental Permit (No. EP-503/2015/A) to Water Supplies Department (WSD) for the Project on 26 January 2018.
- 1.1.3 The scope of the Contract may be considered in brief, to consist of the laying of about 10km long 1200mm diameter fresh water mains and the associated works along the alignment of the Project as shown with the overall view in **Figure 1.1**.



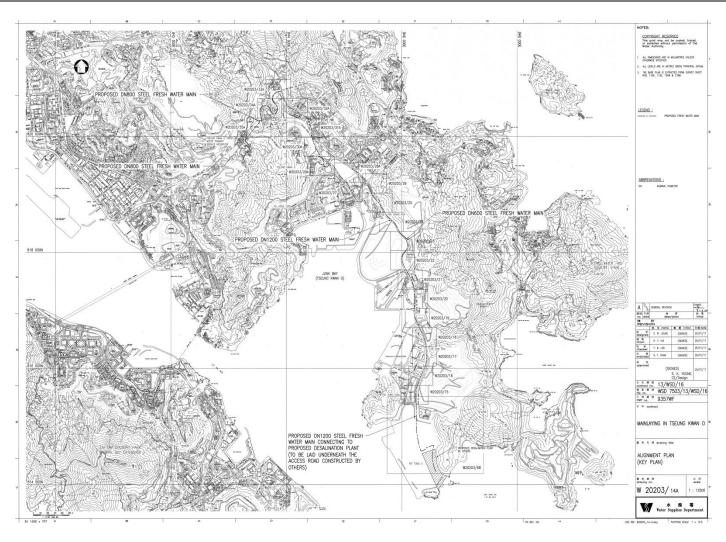


Figure 1.1 Overview of Mainlaying in TKO



- 1.2 The Reporting Scope
- 1.2.1 This is the 7th Monthly EM&A Report for the Project which summarizes the key findings of the EM&A programme during the reporting period from 1 February 2019 to 28 February 2019.
- 1.3 Project Organization
- 1.3.1 The Project Organization structure for Construction Phase is presented in **Figure 1.2**.

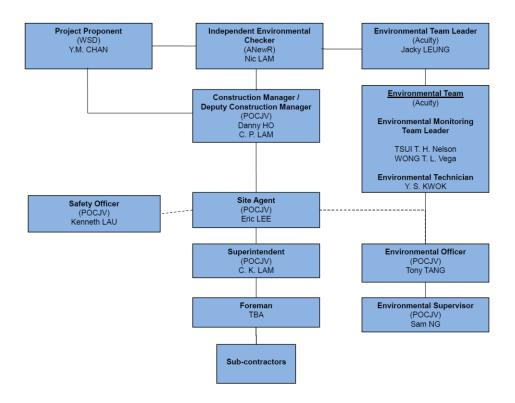


Figure 1.2 Project Organization Chart

1.3.2 Contact details of the key personnel are presented in **Table 1.1** below:

Table 1.1 Contact Details of Key Personnel

Party	Position	Name	Telephone no.
Penta-Ocean -Concentric Joint Venture	Environmental Officer	Tony Tang	9433-2628
Acuity Sustainability Consulting Limited	Environmental Team Leader	Jacky Leung	2698-6833



Party	Position	Name	Telephone no.
ANewR Consulting Limited	Independent Environmental Checker	James Choi	2618-2831

- 1.4 Summary of Construction Works
- 1.4.1 Details of the major construction works undertaken in this reporting period are shown in **Table 1.2** and **Figure 1.3** to **Figure 1.5** below. The construction programme is presented in **Appendix A**.

Table 1.2 Summary of the Construction Works Undertaken during the Reporting Month

Location of works	Construction works undertaken	Remarks on progress
Portion J of the Project Site	Continue utilities checking and detection before road works.	In Progress
(Figure 1.3)	• Ground Investigation works at 24 no. of trial pits done at Wan Po Road (CH. A3+50, 5+30, 13+70, 15+40, 16+30, 18+50, 19+00, 22+70, 27+50 and 41+10), Po Hong Road (CH. A44+80, 51+80, 59+70, 63+60 and 66+90), Ling Hong Road (CH. A55+50 and 56+00), Po Shun Road (CH. A37+25 and footpath near Hong Kong Velodrome for alternative alignment VD1 & VD2), Wan Lung Road alternative alignment and TKO Promenade alternative alignment study.	• In progress
	3 nos. of work fronts implemented as scheduled for the open-trench between CH. A0+00 to 13+70	In Progress
	• Trench excavation at CHA1+50, CH7+20, CH13+50	In Progress
	1 no. of work front for working pit construction of trenchless work implemented and trial pit to verify the location of existing underground utilities such as 11kV and 132kV CLP cables at carriageway	In Progress



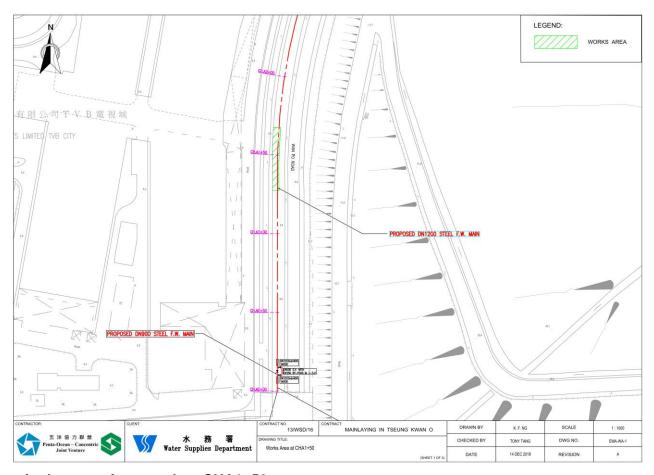


Figure 1.3 Works Area in the reporting month at CHA1+50



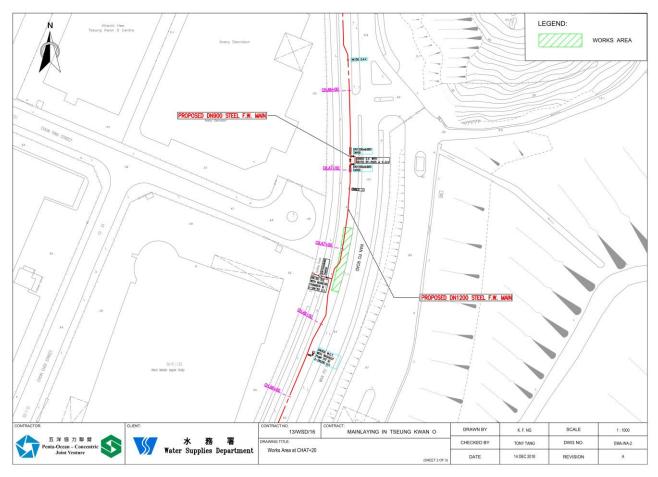


Figure 1.4 Works Area in the reporting month at CHA7+20



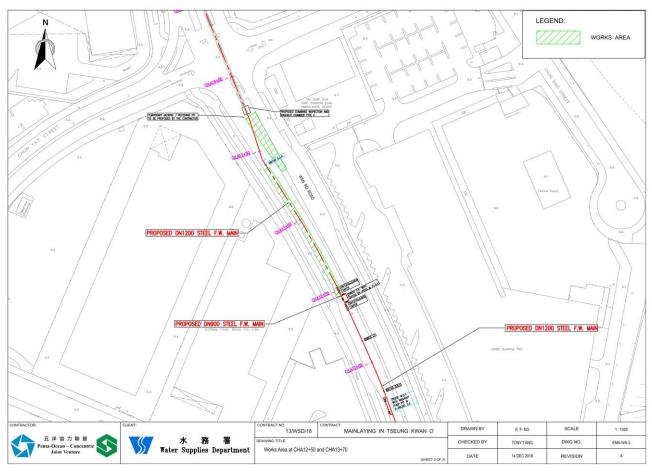


Figure 1.5 Works Area in the reporting month at CHA12+50 and CHA13+70



- 1.5 Summary of Environmental Status
- 1.5.1 A summary of the valid permits, licences, and or notifications on environmental protection for this Project is presented in **Table 1.3**

Table 1.3 Summary of the Status of Valid Environmental Licence, Notification, Permit and Documentations

Permit/ Licences/ Notification	Reference	Validity Period	Remarks
Variation of Environmental Permit	EP no.: EP-503/2015/A	Throughout the Contract	-
Notification of Construction Works under the Air Pollution Control (Construction Dust) Regulation (Form NA)	Ref no.: 423775	Throughout the Contract	-
Chemical Waste Producer Registration	WPN: 5213-839-P3287-01	Throughout the Contract	-
Billing Account for Disposal of Construction Waste	A/C no.: 7029491	Throughout the Contract	-
Water Discharge Licence	WT00032336-2018	Until 31 Dec 2023	
Construction Noise Permit	GW-RE0846-18	Until 18 Mar 2019	

1.5.2 The status for all environmental aspects is presented **Table 1.4**.

Table 1.4 Summary of Status for Key Environmental Aspects under the EM&A Manual

Parameters	Status		
	Noise		
Baseline Monitoring	The baseline noise monitoring result has been reported in Baseline		
	Monitoring Report and submitted to EPD under VEP Condition 3.4		
Impact Monitoring	On-going On-going		
Waste Management			
Mitigation Measures in Waste	On-going On-going		
Monitoring Plan			
Landfill Gas			
Impact Monitoring On-going			
Environmental Audit			
Site Inspection	On-going On-going		

- 1.5.3 Other than the EM&A works by ET, regular environmental management meetings were conducted in order to enhance environmental awareness and closely monitor the environmental performance of the contractors.
- 1.5.4 The EM&A programme has been implemented in accordance with the recommendations presented in the approved EIA Report and the EM&A Manual. A summary of implementation status of the environmental mitigation measures for the construction phase of the Project during the reporting period is provided in **Appendix B**.



2. Noise Monitoring

- 2.1 Monitoring Requirements
- 2.1.1 To ensure no adverse noise impact, noise monitoring is recommended to be carried out within 300m radius from the nearby noise sensitive receivers (NSRs), during construction phase. The NSRs selected as monitoring station are (i) NSR4 Creative Secondary School, (ii) NSR24 PLK Laws Foundation College, and (iii) NSR31 School of Continuing and Professional Studies CUHK respectively.
- 2.1.2 In accordance with the EM&A Manual, baseline noise level at the noise monitoring stations were established as presented in the Baseline Monitoring Report. Impact noise monitoring will be conducted once per week in the form of 30-minutes measurements Leq, L10 and L90 levels recorded at each monitoring station between 0700 and 1900 hours on normal weekdays.
- 2.1.3 Referring to EM&A manual Section 4.1.2, the impact noise monitoring should be carried out at all the designated monitoring stations when there are project-related construction activities undertaken within a radius of 300m from the monitoring stations. No impact monitoring for noise impact was conducted in the reporting period due to the over distant monitoring station from the works location, where they were farther than 1 km from the closest monitoring station NSR4 to the works location.
- 2.2 Noise Monitoring Parameters, Time, Frequency
- 2.2.1 Impact noise monitoring will be conducted weekly in the reporting period between 0700-1900 hours on normal weekdays. No construction works were carried out during 1900-0700 hours all days or any time on Sundays or general holidays during the reporting period.
- 2.2.2 Construction noise level measured in terms of the A-weighted equivalent continuous sound pressure level (LAeq). Leq 30min was used as the monitoring parameter for the time period between 0700 and 1900 hours on normal weekdays. Table 2.1 summarizes the monitoring parameters, frequency and duration of the impact noise monitoring. The monitoring schedule is provided in Appendix C. Appendix C is intentionally left blank since no impact monitoring was conducted in the reporting month.

Table 2.1 Noise Monitoring Parameters, Time, Frequency and Duration

Time	Frequency	Duration	Parameters
Daytime: 0700-1900 hours	Once per week	Continuously in $L_{eq 5min}/L_{eq 30min}$ (average of 6 consecutive $L_{eq 5min}$)	L_{eq} , L_{10} & L_{90}

- 2.3 Noise Monitoring Locations
- 2.3.1 The monitoring locations should normally be made at a point 1m from the exterior of the NSRs building façade and be at a position 1.2m above the

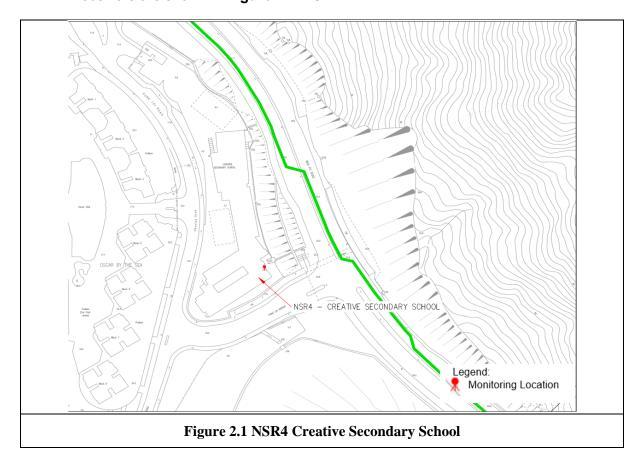


- ground. A correction of +3dB(A) should be made to the free-field measurements.
- 2.3.2 According to the environmental findings detailed in the EIA report and Baseline Monitoring Report, the designated locations for the construction noise monitoring are listed in **Table 2.2** below.

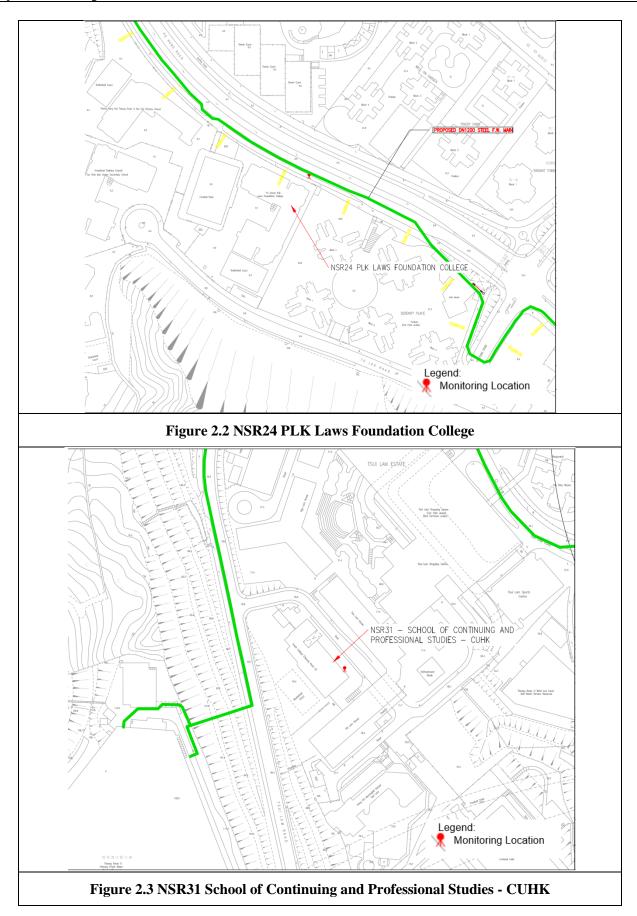
Table 2.2 Noise Monitoring Location

NSR ID	Noise Sensitive Receivers	Monitoring Location	Position
NSR 4	Creative Secondary School	Roof Floor	1 m from facade
NSR 24	PLK Laws Foundation College	Pedestrian Road on Ground Floor	Free-field
NSR 31	School of Continuing and Professional Studies - CUHK	Roof Floor	1 m from facade

2.3.3 Three noise monitoring locations for impact monitoring at the nearby sensitive receivers are shown in **Figure 2.1-2.3.**









- 2.4 Impact Monitoring Methodology
- 2.4.1 Integrated sound level meter shall be used for the noise monitoring. The meter shall be in compliance with the International Electrotechnical Commission Publications 651: 1979 (Type 1) and 804: 1985 (Type 1) specifications. Immediately prior to and following each noise measurement the accuracy of the sound level meter shall be checked using an acoustic calibrator generating a known sound pressure level at a known frequency. Measurements may be accepted as valid only if the calibration level before and after the noise measurements agree to within 1.0 dB(A). Calibration certificates of the instruments used are presented in Appendix D. Appendix D is intentionally left blank since no impact monitoring equipment was used in the reporting month.
- 2.4.2 Noise measurements shall not be made in the presence of fog, rain, wind with a steady speed exceeding 5 m/s or wind with gusts exceeding 10 m/s. The wind speed shall be checked with a portable wind speed meter capable of measuring the wind speed in m/s.

Table 2.3 Impact Noise Monitoring Equipment

Equipment	Brand and Model	Detection Limit
Sound Level Meter	Nti XL2	30-130 dB(A)
Sound Level Meter Calibrator	Rion NC-74	Nil
Pocket Wind Meter Anemometer	Kestrel 1000 Wind Meter	Nil

- 2.5 Action and Limit Levels
- 2.5.1 The Action/Limit Levels in line with the criteria of Practice Note for Professional Persons (ProPECC PN 2/93) "Noise from Construction Activities Non-statutory Controls" and Technical Memorandum on Environmental Impact Assessment Process issued by HKSAR Environmental Protection Department ["EPD"] under the Environmental Impact Assessment Ordinance, Cap 499, S.16 are presented in Table 2.4.

Table 2.4 Action and Limit Levels for Noise

Time Period	Action	Limit (dB(A))
0700-1900 hours on normal weekdays	When one documented complaint is received from any one of the noise sensitive receivers	 70 dB(A) for school and 65 dB(A) during examination period
Notes: (a) Limits specified in the GV respectively.	V-TM and IND-TM for construc	tion and operation noise,

- 2.5.2 If exceedances were found during noise monitoring. The actions in accordance with the Event and Action Plan shall be carried out according to **Appendix E**.
- 2.6 Monitoring Results and Observations
- 2.6.1 Noise monitoring data shall be recovered in real-time as it is a manned-event with data display from the sound level meters.



- 2.6.2 Referring to EM&A manual Section 4.1.2, no impact monitoring for noise impact was conducted in the reporting period.
- 2.6.3 Detailed monitoring results are presented in **Appendix F**. **Appendix F** is intentionally left blank since there is no impact monitoring for noise impact in this reporting month.



3. WASTE MANAGEMENT

3.1 The waste generated from this Project includes inert construction and demolition (C&D) materials, and non-inert C&D materials. Non-inert C&D materials are made up of general refuse, vegetative wastes and recyclable wastes such as plastics and paper/cardboard packaging waste. Steel materials generated from the project are also grouped into non-inert C&D materials as the materials were not disposed of with other inert C&D materials. With reference to relevant handling records and trip tickets of this Project, the quantities of different types of waste generated in the reporting month are summarised in **Table 3.1**. Details of cumulative waste management data are presented as a waste flow table in **Appendix G**.

Table 3.1 Quantities of waste generated from the Project

			Quantit	ty		
			Non	-inert C&D Mater	rials	
Reporting period	Inert C&D Materials (in '000m3)	Waste (in '000kg)	Others, e.g. General Refuse	•	l materials	3
	000m3)		disposed at Landfill (in '000m3)	Paper/card board (in '000kg)	Plastics (in '000kg)	Metals (in '000kg)
Feb-19	0.731	0	0.001	0	0	0



4. LANDFILL GAS MONITORING

- 4.1 Monitoring Requirement
- 4.1.1 In accordance with Section 11 of the EM&A Manual, monitoring of landfill gas is required for construction works within the 250m Consultation Zone. Part of the desalination plant and the indicative area of natural slope mitigation works fall within the SENT Landfill Extension Consultation Zone; and part of the 1,200 mm diameter fresh water mains along Wan Po Road falls within the SENT Landfill and SENT Landfill Extension Consultation Zones, TKO Stage II/III Restored Landfill and TKO Stage I Restored Landfill Consultation Zones.
- 4.2 Monitoring Location
- 4.2.1 Monitoring of oxygen, methane, carbon dioxide and barometric pressure was performed for excavations at 1m depth or more within the consultation Zone. In this reporting period, 180 times of monitoring was recorded.
- 4.2.2 During construction of works within the consultation zones, excavations of 1m depth or more was monitored:
 - At the ground surface before excavation commences;
 - Immediately before any worker enters the excavation;
 - At the beginning of each working day for the entire period the excavation remains open; and
 - Periodically through the working day whilst workers are in the excavation.

For excavations between 300mm and 1m deep, measurements should be carried out:

- Directly after the excavation has been completed; and
- Periodically whilst the excavation remains open.
- 4.2.3 The area required to be monitored for landfill gas in the reporting period are shown in **Figure 4.1** to **Figure 4.3**.



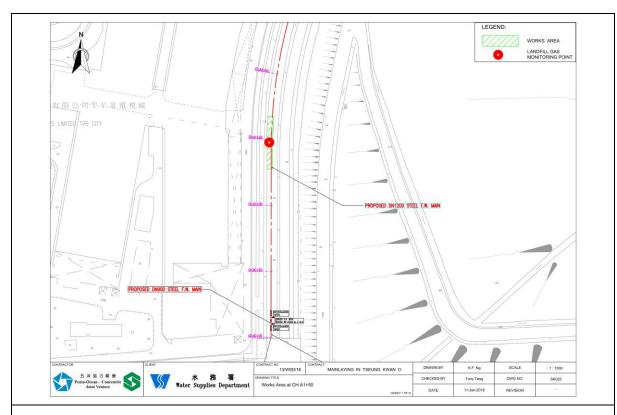


Figure 4.1 Monitoring Location - CH.A 1+50

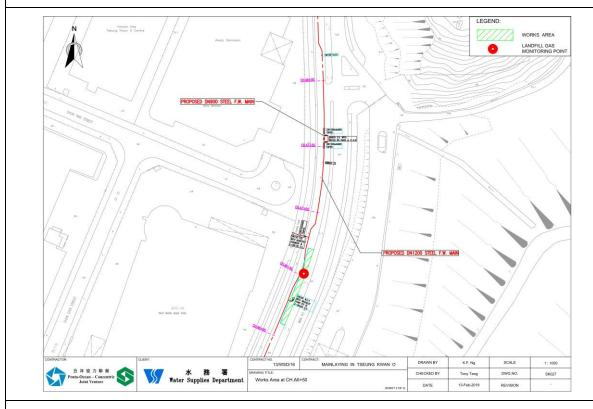


Figure 4.2 Monitoring Location -CH.A 6+50



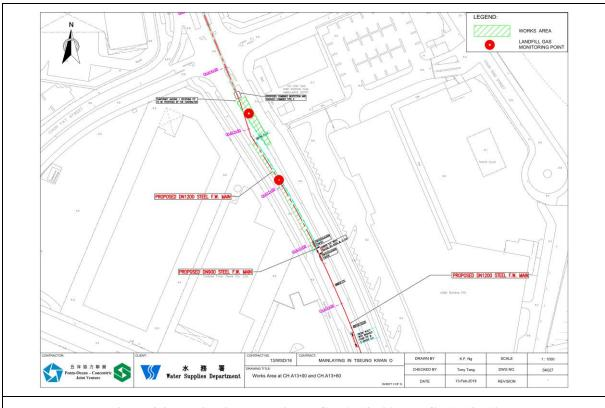


Figure 4.3 Monitoring Location – CH.A 13+00 and CHA 13+60

- 4.3 Monitoring Parameters
- 4.3.1 LFG monitoring was carried out to identify any migration between the landfill and the Project and to ensure the safety of the construction, operation and maintenance personnel working on-site, visitors and any other person within the Project area.
- 4.3.2 The following parameters were monitored:
 - Methane.
 - Oxygen.
 - Carbon Dioxide.
 - Barometric Pressure.
- 4.4 Action and Limit Level
- 4.4.1 Action and Limit Level is provided in **Table 4.1.**

Table 4.1 Action and Limit Level for Landfill Gas Monitoring Equipment

Parameters	Action Level	Limit Level
Oxygen (O2)	<19% O2	<19% O2
Methane (CH4)	>10% LEL	>80% LEL
Carbon Dioxide (CO2)	>0.5% CO2	>1.5% CO2

4.5 Monitoring Equipment



- 4.5.1 Landfill Gas monitoring was carried out using intrinsically-safe, portable multi-gas monitoring instruments. The gas monitoring equipment is:
 - Comply with the Landfill Gas Hazard Assessment Guidance Note as intrinsically safe;
 - Capable of continuous barometric pressure and gas pressure measurements;
 - Normally operate in diffusion mode unless required for spot sampling, when it should be capable of operating by means of an aspirator or pump;
 - Have low battery, fault and over range indication incorporated;
 - Store monitoring data, and shall be capable of being down-loaded directly;
 - Measure in the following ranges:

methane 0-100% Lower Explosion Limit (LEL) and 0-100% v/v;

oxygen 0-25% v/v; carbon dioxide 0-100% v/v; and barometric pressure mBar (absolute)

 alarm (both audibly and visually) in the event that the concentrations of the following are exceeded:

methane >10% LEL;

oxygen >0.5% by volume; and carbon dioxide <19% by volume barometric pressure mBar (absolute)

4.5.2 Monitoring Equipment used in the reporting period are summarised in Table
 4.2. The Landfill Gas monitoring equipment calibration certificate is presented in Appendix H.

Table 4.2 Landfill Gas Monitoring Equipment

Equipment	Brand and Model	Calibration Expiry Date
Portable Gas Detector	QRAE3	17-Oct-2019

- 4.6 Monitoring Results
- 4.6.1 In the reporting period, construction works within the consultation zones, excavations of 1m depth or more was monitored. Landfill gas monitoring was carried out by the Registered Safety Officer by the Contractor at the excavation locations for 180 times. All the measured results were presented in **Appendix I** and within the Action and Limit Levels.



5. SUMMARY OF MONITORING EXCEEDANCE, COMPLAINTS, NOTIFICATION OF SUMMONS AND PROSECUTIONS

5.1 The Environmental Complaint Handling Procedure is shown in below **Figure 5.1**:

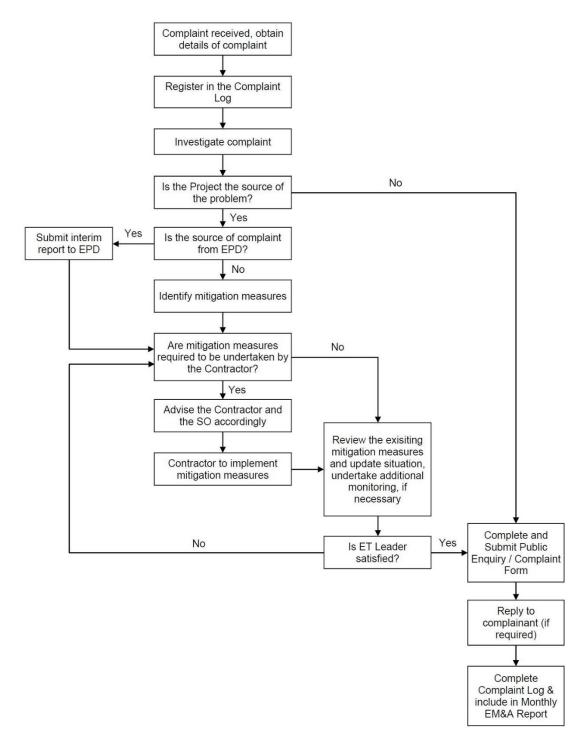


Figure 5.1 Environmental Complaint Handling Procedure



- 5.2 No noise monitoring was conducted during the reporting period since there are no projected-related construction activities undertaken within a radius of 300m from the monitoring locations.
- 5.3 No project-related exceedance of the Action Level was recorded during the reporting period.
- 5.4 No notification of summons and prosecution was received in the reporting period.
- 5.5 Statistics on complaints and regulatory compliance are summarized in **Appendix J**.



6. EM&A SITE INSPECTION

6.1 Site inspections were carried out on a weekly basis to monitor the implementation of proper environmental pollution control and mitigation measures under the Contract. In the reporting period, site inspections were carried out on 4,14,21 and 27 February 2019 at the site portions list in **Table 6.1** below.

Table 6.1 Site Inspection Record

Date	Inspected Site Portion	Time
4,14,21 and 27	Portion J	10:00am - 11:00am
February 2019		

- 6.2 One joint site inspection with IEC was carried out on 27 February, 2019.
- 6.3 Minor deficiencies were observed during weekly site inspection. Key observations during the site inspections are summarized in **Table 6.2**.

Table 6.2 Site Observations

Date	Environmental Observations	Follow-up Status
2-Feb 2019	No observations	-
14-Feb 2019	Waste was found in the channels at Portion F	Removed the waste in the channels
	Chemical was not placed on drip tray at Portion F	Placed the oil drum on the drip tray
	3. Sandbags was not fully placed at the barriers at CHA1+50	3. Place sufficient sandbags along the
	4. Some of the gullies were not blocked or covered with geotextile at CHA13+50	water barriers 4. Covered the gullies with geotextile
	5. Some of the fences moved across to the passengers road at ACHA13+50	5. Moved the plastic barriers to the road
	6. Waste and general refuse were found in excavated area at A12+50	6. Removed the general refuse
21-Feb 2019	Sands and excavated materials was not cleaned near the sandbags at CHA 7+20	Removed the C&D material
27-Feb 2019	Sandbags should be placed along the working area at the site near 137 (CHA 1+50) and CHA12+50	Placed sufficient sandbags along the water barriers

- 6.4 According to the EIA Study Report, Environmental Permit, contract documents and EM&A Manual, the mitigation measures detailed in the documents are implemented as much as practical during the reporting period. An updated Implementation Status of Environmental Mitigation Measures (EMIS) is provided in **Appendix B**.
- 6.5 Site inspection proforma of the reporting period is provided in **Appendix K**.



7. FUTURE KEY ISSUES

- 7.1 Key works anticipated in the next reporting period for the Project will include the following:
- Trial pit works to check with the existing utilities
- Trial pit works near HK Velodrome and Wan Lung Road near KMB Depot
- Trial pit excavation for alternative alignment at waterfront near TKO Land fill Stage 1
- 3 nos. of open-trench between CH. A0+00 to 13+70.
- Trial pit works of trenchless works at Wan Po Road near CHA 13+70
- 7.2 The major environmental impacts brought by the above construction works will include:
- Construction dust and noise generation from trial pits works, trench excavating works
- Waste generation from construction activities
- 7.3 The key environmental mitigation measures for the Project in the coming reporting period associated with the above construction works will include:
- Dust suppression by regular wetting and water spraying for trial pits works, trench excavation
- Reduction of noise from equipment and machinery on-site
- Sorting and storage of general refuse and construction waste
- 7.4 The proactive environmental protection proforma for the next reporting month is listed in **Appendix L.**
- 7.5 The impact monitoring schedule for the next reporting month is attached in **Appendix M**. **Appendix M** is intentionally left blank since no impact monitoring will be conducted in the next reporting month.
- 7.6 Referring to EM&A Manual Section 4.1.2, the impact noise monitoring should be carried out at all the designated monitoring stations when there are project-related construction activities undertaken within a radius of 300m from the monitoring stations. No noise monitoring was scheduled in the next reporting period due to the over distant monitoring station from the works location.



8. CONCLUSION AND RECOMMENDATIONS

- 8.1 This 7th monthly Environmental Monitoring and Audit (EM&A) Report presents the EM&A works undertaken during the period from 1 February 2019 to 28 February 2019 in accordance with the EM&A Manual and the requirement under EP-503/2015/A.
- 8.2 No noise monitoring was conducted during the reporting period due to the over distant monitoring station from the works location.
- 8.3 No project-related exceedance of the Action Level was recorded during the reporting period.
- 8.4 Weekly environmental site inspection was conducted during the reporting period. Minor deficiencies were observed during site inspection and were rectified. The environmental performance of the Project was therefore considered satisfactory.
- 8.5 According to the environmental site inspections performed in the reporting month, the Contractor is reminded to pay attention on maintaining site tidiness and proper materials storage.
- 8.6 No environmental complaint was received in the reporting period.
- 8.7 No notification of summons or prosecution was received since commencement of the Contract.
- 8.8 The ET will keep track on the construction works to confirm compliance of environmental requirements and the proper implementation of all necessary mitigation measures.



Appendix A

Construction Programme



13/WSD/16 - Mainlaying in Tseung Kwan O

Outline Construction Programme (As on 31 Aug 2018)

					_																		_									_									$\overline{}$
YEAR		LOCATION	FROM	то	<u> </u>	_		_	2018				_	L.,				2019	_			_	Ь.	_	_	_		20	_	_	_	_	_	_		_	2021				\dashv
MONTH	PJ-ID	ROAD			1 2	2 3	4	5	6 7	8	9	10 1	11 12	1	2 3	4	5	6 7	7 8	9	10 1	1 12	1	2	3 4	1 5	6	7	8 9	10	11	12	1 2	3	4	5 (5 7	8	9 1	10 13	1 12
							Ш																																		
Section A (TKO137 to Wan Po Road)																																									
Section A1 (Open-trench)	-	Wan Po Road	0	362																																					
Section A2 (Pipe-Jacking)	A	Wan Po Road	362	530																										Т											
Section A3 (Open-trench)	-	Wan Po Road	530	1379	П		П	Т		#																		П	Т	Т	П		Т	П	П		Т				\Box
Section A4 (Pipe-Jacking)	В	Wan Po Road	1379	2268			П	Т			П		Т		Т			Т		П		Т			Т	Т			Т	Т			Т					П		Т	\Box
Section A5 (Open-trench)	-	Wan Po Road	2268	4113				Т																														П	\top	Т	
					П		П	Т		П	П		Т			П				П		Т	П			Т	П	П	Т	Т	П		Т	П	П			П	Т	Т	П
Section B (Po Yap Road to Po Hong Road)					П		П	Т		Т																											Т	П	Т	Т	\Box
Section B1 (Pipe-Jacking)	С	Po Yap Road	4113	4200	П		П	T			П									П		Т				Т				Т	П		Т	П							\Box
Section B2 (Open-trench)	-	Po Yap & Po Hong Rd	4200	5500	П		П	T		Т																		П	Т	Т	П			П	Т		Т	П	Т	\top	\Box
Section B3 (Pipe-Jacking)	D1 & D2	Po Hong & Ling Hong Rd	5500	5600	П		П	T		Г												Т	П			Т	П	П	T	Т	П			П				П	Т		\Box
Section B4 (Open-trench)	-	Ling Hong Road	5600	5799	П		П	Т												П			П			Т												П			\Box
Section B5 (Pipe-Jacking)	Е	Po Hong Road	5799	5838	П		П	T			П									П								П		Т	П			П							
Section B6 (Open-trench)	-	Po Hong Road	5838	6254	П		П	T		П													П			Т	П	П	Т	Т	П			П	T			П	Т	Т	\Box
Section B7 (Pipe-Jacking)	F	Po Hong Road	6254	6368	П															П		Т																			П
Section B8 (Open-trench)	-	Po Hong Road	6368	7250	П		П	Т		П																				П	П			П	Т			П	Т	Т	\Box
					П		П	Т		Г	П		T			П				П		Т	П			Т	П	П	Т	Т	П			П	Т			П	Т	Т	П
Section C (Po Lam Road to Tsui Lam to TKOFWPSR*)					П		П	T		П																											Т	П	\top		\Box
Section C1 (Open-trench)	-	Po Lam Road	7250	7740	П		П																																T		П
Section C2 (Pipe-Jacking)	G	Tsui Lam Road	7740	7770	П		П	T	\top	T	П		T		T	П	П	T		П		T	П			T	Γ	П		Т					T		T	П	T	T	\Box
Section C3 (Open-trench)	-	Tsui Lam Road	7770	8300	П		П	T		T																										T	Т	П	T	\top	\Box
Section C4 (Slope)	-	TKOFWPSR	8300	8376							П				T	П		T		П		T	П			T								П					T		\Box
					П		П	T		T	П		\top			П				П	\neg		П			Т	Γ	П	T	T	П		\top	П	T		Т	П	\top	\top	\Box

Commencement of works at CH.A 720 on 30 Aug 2018.

^{*}TKOFWPSR - Tseung Kwan O Fresh Water Primiary Service Reservoir

^{**}Remaining 1581m within TKO137 with site possession from Nov 2019



Appendix B

Summary of Implementation Status of Environmental Mitigation



EIA Reference	Recommended Environmental Protection	Objectives of the recommended measures	Implementation	Impler Stage	nentat	ion	Implementation	Relevant Legislation &
LIA Neierence	Measures/ Mitigation Measures	& main concerns to address	Agent	D	С	0	status	Guidelines
Air Quality			•					
S4.8.1	Impervious dust screen or sheeting will be provided to enclose scaffolding from the ground floor level of building for construction of superstructure of the new buildings.	Land site/ During Construction	Contractor(s)		√		N/A	Air Pollution Control (Construction Dust)
S4.8.1	Impervious sheet will be provided for skip hoist for material transport.	Land site/ During Construction, particularly dry season	Contractor(s)		✓		Implemented	
S4.8.1	The area where dusty work takes place should be sprayed with water or a dust suppression chemical immediately prior to, during and immediately after dusty activities as far as practicable.	Land site/ During Construction	Contractor(s)		✓		Implemented	
S4.8.1	All dusty materials should be sprayed with water or a dust suppression chemical immediately prior to any loading, unloading or transfer operation.	Land site/ During Construction	Contractor(s)		1		Implemented	
S4.8.1	Dropping heights for excavated materials should be controlled to a practical height to minimise the fugitive dust arising from unloading.	Land site/ During Construction	Contractor(s)		✓		Implemented	
S4.8.1	During transportation by truck, materials should not be loaded to a level higher than the side and tail boards, and should be dampened or covered before transport.	Land site/ During Construction	Contractor(s)		✓		Implemented	
S4.8.1	Wheel washing device should be provided at the exits of the work sites. Immediately before leaving a construction site, every vehicle shall be washed to remove any dusty material from its body and wheels as far as practicable.	Land site/ During Construction	Contractor(s)		*		Implemented	



EIA Reference	Recommended Environmental Protection	Objectives of the recommended measures	Implementation	Impler Stage	nentati	on	Implementation	Relevant Legislation &
EIA Reference	Measures/ Mitigation Measures	& main concerns to address	Agent	D	С	0	status	Guidelines
S4.8.1	Road sections between vehicle-wash areas and vehicular entrance will be paved.	Land site/ During Construction	Contractor(s)		√		Implemented	
S4.8.1	Hoarding of not less than 2.4m high from ground level will be provided along the length of the Project Site boundary.	Land site/ During construction	Contractor(s)	√	✓		N/A	
S4.8.1	Haul roads will be kept clear of dusty materials and will be sprayed with water so as to maintain the entire road surface wet at all times.	Land site/ During construction	Contractor(s)		✓		Implemented	
S4.8.1	Temporary stockpiles of dusty materials will be either covered entirely by impervious sheets or sprayed with water to maintain the entire surface wet all the time.	Land site/ During construction	Contractor(s)		√		Implemented	
S4.8.1	Stockpiles of more than 20 bags of cement, dry pulverised fuel ash and dusty construction materials will be covered entirely by impervious sheeting sheltered on top and 3-sides.	Land site/ During construction	Contractor(s)		√		N/A	
S4.8.1	All exposed areas will be kept wet always to minimise dust emission.	Land site/ During construction	Contractor(s)		~		Implemented	
S4.8.1	Ultra-low-sulphur diesel (ULSD) will be used for all construction plant on-site, as defined as diesel fuel containing not more than 0.005% sulphur by weight) as stipulated in Environment, Transport and Works Bureau Technical Circular (ETWB-TC(W)) No 19/2005 on Environmental Management on Construction Sites.	Land site/ During construction/ During Operation	Contractor(s)		~	~	Implemented	Environment, Transport and Works Bureau Technical Circula (ETWB- TC(W)) No 19/2005 on Environmental Management on Construction Sites
S4.8.1	The engine of the construction equipment during idling will be switched off.	Land site/ During construction	Contractor(s)		✓		Implemented	



EIA Reference	Recommended Environmental Protection	Objectives of the recommended measures	Implementation	Implen Stage	nentati	on	Implementation	Relevant Legislation &
	Measures/ Mitigation Measures	& main concerns to address	Agent	D	С	0	status	Guidelines
S4.8.1	Concrete batching plant will be required on site. control measures recommended in the Guidance Note on a Best Practicable Means for Cement Works (Concrete Batching Plant) (BPM 3/2 (93)) will be implemented. The control measures recommended in the Guidance Note on a Best Practicable Means for Cement Works (Concrete Batching Plant) (BPM 3/2 (93)) will be implemented.		Contractor(s)		~		N/A	Guidance Note on a Best
S4.8.1	Regular maintenance of construction equipment deployed on-site will be conducted to prevent black smoke emission.	Land site/ During construction	Contractor(s)		✓		implemented	
S4.10	To ensure proper implementation of the recommended dust mitigation measures and good construction site practices during the construction phase, environmental site audits on weekly basis is recommended throughout the construction period.	Land site/ During construction	Contractor(s)/ Environmental Team (ET) & Independent Environmental Checker (IEC)		~		Implemented	

Note: D – Design stage C – Construction O – Operation



EIA Reference	Recommended Environmental Protection Measures/ Mitigation Measures	Objectives of the recommended measures & main concerns to address	Implementation Agent	Implementation Stage			Implementation status	Relevant Legislation &
				D	С	0		Guidelines
	Noise							
S5.7	Only well-maintained plant will be operated on-site and plant will be serviced regularly during the construction phase.	All area/ During construction	Contractor(s)		✓		Implemented	A Practical Guide for the Reduction of Noise from Construction Works,
S5.7	Silencers or mufflers on construction equipment will be utilised and will be properly maintained during the construction phase.	Noise control/ During construction	Contractor(s)		√		Implemented	A Practical Guide for the Reduction of Noise from Construction Works,
S5.7	Mobile plant, if any, will be sited as far away from NSRs as possible.	Noise control/ During construction	Contractor(s)		√		Implemented	A Practical Guide for the Reduction of Noise from Construction Works,
S5.7	Machines and plant (such as trucks) that may be in intermittent use will be shut down between work periods or will be throttled down to a minimum.	Noise control/ During construction	Contractor(s)		√		Implemented	A Practical Guide for the Reduction of Noise from Construction Works,
S5.7	Plants known to emit noise strongly in one direction will, wherever possible, be orientated so that the noise is directed away from the nearby NSRs.	Noise control/ During construction	Contractor(s)		√		Implemented	A Practical Guide for the Reduction of Noise from Construction Works,
S5.7	Material stockpiles and other structures will be effectively utilised, wherever practicable, in screening noise from on-site construction activities.	Noise control/ During construction	Contractor(s)		✓		N/A	A Practical Guide for the Reduction of Noise from Construction Works,
S5.7	Use of Quite Powered Mechanical Equipment	Noise control/	Contractor(s)		✓		N/A	A Practical



EIA Reference	Recommended Environmental Protection	Objectives of the recommended measures &	Implementation	Implen Stage	nentati	ion	Implementation status	Relevant Legislation &
	Measures/ Mitigation Measures (QPME).	main concerns to address During construction	Agent	D	С	0		Guidelines Guide for the Reduction of Noise from Construction Works,
S5.7	Movable noise barriers of 3m in height with skid footing should be used and located within a few metres of stationary plant and mobile plant such that the line of sight to the NSR is blocked by the barriers. The length of the barrier should be at least five times greater than its height. The noise barrier material should have a superficial surface density of at least 7 kg m-2 and have no openings or gaps.	Noise control/ During construction	Contractor(s)		✓		N/A	A Practical Guide for the Reduction of Noise from Construction Works,
S5.7	The noise insulating sheet should be deployed such that there would be no opening or gaps on the joints.	Noise control/ During construction	Contractor(s)		√		N/A	A Practical Guide for the Reduction of Noise from Construction Works,
S5.7	Construction activities (e.g. excavation/shoring, reinstatement (asphalt), and pipe jacking) will be planned and carried out in sequence, such that items of PME proposed for these activities will not be operated simultaneously.	Noise control/ During construction	Contractor(s)		✓		Implemented	A Practical Guide for the Reduction of Noise from Construction Works
S5.7	PMEs will not be used at the works areas near educational institutions with residual impact (ie the "influence area" within a radius of 40m) during school hours in order to reduce impact to the educational institutions.	Noise control / During construction	Contractor(s)		√		Implemented	A Practical Guide for the Reduction of Noise from Construction Works
S5.7	Noise enclosures or acoustic sheds would be used to cover stationary PME such as generators. Portable/Movable noise enclosure made of material with superficial surface density of at least 7 kg m ⁻² may be used for screening the noise from operation of the saw/groover, concrete.	Noise control/ Pre- construction/ During construction	Contractor(s)	✓	√		N/A	



EIA Reference	Recommended Environmental Protection Measures/ Mitigation Measures	Objectives of the recommended measures &	Implementation	Implen Stage	nentati	on	Implementation status	Relevant Legislation &
	weasures/ willigation weasures	main concerns to address	Agent	D	С	0		Guidelines
S5.9	Sawcutting pavement, breaking up of pavement, excavation /shoring, pipe laying, backfilling, reinstatement (concrete) and pipe jacking shall be scheduled outside the examination period.	Noise control/ Pre- construction/ During construction	Contractor(s)	✓	✓		N/A	
S5.9	In view the duration of noise exceedance at Creative Secondary School, PLK Laws Foundation College, TKO Kei Tak Primary School and School of Continuing and Professional Studies-CUHK is limited to 8 weeks, the construction work in the influence areas near the four schools shall be scheduled during long school holidays (eg summer holiday, Easter holiday or Christmas holiday, etc) as far as practicable. Scheduling the construction work for the four schools.	Noise control/ Pre- construction/ During construction	Contractor(s)	✓	•		Implemented	
S5.10	A noise monitoring programme shall be implemented for the construction phase.	Designated monitoring stations as defined in EM&A Manual/During construction phase	Environmental Team (ET)		✓		N/A	
S5.10	The effectiveness of on-site control measures could also be evaluated through the regular site audits.	All facilities/ During construction	Contractor(s)/ Environmental Team (ET) & Independent Environmental Checker (IEC)		✓		Implemented	-

Note: D – Design stage C – Construction O – Operation



EIA Reference	Recommended Environmental Protection	Objectives of the recommended measures &	Implementati	Impler Stage	nentati	on	Implementation status	Relevant Legislation &
	Measures/ Mitigation Measures	main concerns to address	on Agent	D	С	0		Guidelines
Water Quality								
S6.9	Dredged marine sediment will be disposed of in a gazetted marine disposal area in accordance with marine dumping permit conditions of the Dumping at Sea Ordinance (DASO).	Marine Dredging/ During construction	Contractor(s)		✓		N/A	Dumping at Sea Ordinance (DASO)
S6.9	Disposal vessels will be fitted with tight bottom seals in order to prevent leakage of material during transport.	Marine Dredging/ During construction	Contractor(s)		✓		N/A	-
S6.9	Barges will be filled to a level, which ensures that material does not spill over during transport to the disposal site and that adequate freeboard is maintained to ensure that the decks are not washed by wave action.	Marine Dredging/ During construction	Contractor(s)		1		N/A	-
S6.9	After dredging, any excess materials will be cleaned from decks and exposed fittings before the vessel is moved from the dredging area.	Marine Dredging/ During construction	Contractor(s)		✓		N/A	-
S6.9	All vessels should be well maintained and inspected before use to limit any potential discharges to the marine environment.	Marine Dredging/ During construction	Contractor(s)		*		N/A	-
S6.9	All vessels must have a clean ballast system.	Marine Dredging/ During construction	Contractor(s)		✓		N/A	-
S6.9	No discharge of sewage/grey wastewater should be allowed. Waste water from potentially contaminated area on working vessels should be minimized and collected. These kinds of wastewater should be brought back to port and discharged at appropriate collection and treatment system.	Marine Dredging/ During construction	Contractor(s)		1		N/A	-
S6.9	No soil waste is allowed to be disposed overboard.	Marine Dredging/ During construction	Contractor(s)		1		N/A	-



EIA Reference	Recommended Environmental Protection Measures/ Mitigation Measures	Objectives of the recommended measures &	Implementati on Agent	Implen Stage	nentati	on	Implementation status	Relevant Legislation &
	-	main concerns to address		D	С	0	status	Guidelines
S6.9	Silt removal facilities such as silt traps or sedimentation facilities will be provided to remove silt particles from runoff to meet the requirements of the TM standard under the WPCO. The design of silt removal facilities will be based on the guidelines provided in ProPECC PN 1/94. All drainage facilities and erosion and sediment control structures will be inspected on a regular basis and maintained to confirm proper and efficient operation at all times and particularly during rainstorms. Deposited silt and grit will be removed regularly.	Land site & drainage/ During construction	Contractor(s)		•		Implemented	ProPECC PN 1/94 TM Standard under the WPCO
S6.9	Earthworks to form the final surfaces will be followed up with surface protection and drainage works to prevent erosion caused by rainstorms.	Land site & drainage/ During construction	Contractor(s)		√		Implemented	-
S6.9	Appropriate surface drainage will be designed and provided where necessary.	Land site & drainage/ During construction	Contractor(s)		✓		N/A	-
S6.9	The precautions to be taken at any time of year when rainstorms are likely together with the actions to be taken when a rainstorm is imminent or forecasted and actions to be taken during or after rainstorms are summarised in Appendix A2 of ProPECC PN 1/94.	Land site & drainage/ During construction	Contractor(s)		✓		Implemented	ProPECC PN 1/94
S6.9	Oil interceptors will be provided in the drainage system where necessary and regularly emptied to prevent the release of oil and grease into the storm water drainage system after accidental spillages.	Land site & drainage/ During construction	Contractor(s)		√		Implemented	-
S6.9	Temporary and permanent drainage pipes and culverts provided to facilitate runoff discharge, if any, will be adequately designed for the controlled release of storm flows.	Land site & drainage/ During construction	Contractor(s)		✓		N/A	-



LIA PATARANCA	Recommended Environmental Protection	Objectives of the recommended measures &	Implementati on Agent	Impler Stage	nentati	ion	Implementation status	Relevant Legislation &
	Measures/ Mitigation Measures	main concerns to address	on Agent	D	С	0		Guidelines
S6.9	The temporary diverted drainage, if any, will be reinstated to the original condition when the construction work has finished or when the temporary diversion is no longer required.	Land site & drainage/ During construction	Contractor(s)		√		N/A	-
S6.9	Appropriate numbers of portable toilets shall be provided by a licensed contractor to serve the construction workers over the construction site to prevent direct disposal of sewage into the water environment.	Land site & drainage/ During construction	Contractor(s)		✓		Implemented	-
S6.9 and S6.12	The sterilization water should be dechlorinated with total residual chlorine (TRC) level below 1 mg/L before discharge to public sewer. In situ testing of TRC should also be conducted for the discharge of chlorinated water for pipeline disinfection to ensure sufficient dechlorination before discharge to public sewer.	Sterilization of water mains prior to commissioning	Contractor(s)		•	*	N/A	Technical Memorandum for Effluents Discharged into Drainage and Sewerage Systems Inland and Coastal Waters
S6.9	The cleaning and flushing water should also be treated and desilted to the relevant discharge requirement stipulated in TM-DSS before discharging.	Sterilization of water mains prior to commissioning	Contractor(s)		✓	√	N/A	Technical Memorandum for Effluents Discharged into Drainage and Sewerage Systems Inland and Coastal Waters
S6.9	Site drainage should be well maintained and good construction practices should be observed to ensure that oil, fuels, solvents and other chemicals are managed, stored and handled properly and do not enter the nearby water streams.	Land site & drainage/ During construction/ During operation	Contractor(s)		√	√	Implemented	-
S6.12	Regular site inspections will be carried out in order to confirm that regulatory requirements are being met and that contractors are implementing the standard site practice and mitigation measures as proposed to reduce potential impacts to water quality.	During construction	Contractor(s)/ Environmental Team (ET) & Independent Environmental Checker (IEC)		✓		Implemented	-

Note: D – Design stage C – Construction O – Operation



EIA Reference	Recommended Environmental Protection	Objectives of the recommended measures &	Implementation	Impler Stage	nentat	ion	Implementation Status	Relevant Legislation &
	Measures/ Mitigation Measures	main concerns to address	Agent	D	С	0		Guidelines
Waste Manage								
S8.5	Nomination of approved personnel to be responsible for standard site practices, arrangements for collection and effective disposal to an appropriate facility of all wastes generated at the site.	Contract mobilisation/ During construction	Contractor(s)		>		I Implemented, rectified after observation	-
S8.5	Training of site personnel in proper waste management and chemical handling procedures. Training will be provided to workers on the concepts of site cleanliness and appropriate waste management procedures, including waste reduction, reuse and recycling at the beginning of the construction works.	Contract mobilisation/ During construction	Contractor(s)		√		Implemented	-
S8.5	Provision of sufficient waste disposal points and regular collection for disposal.	All area/ During construction/ During operation	Contractor(s)		✓	•	Implemented	DEVB TC(W) No. 8/2010, Enhanced Specification for Site Cleanliness and Tidiness.
S8.5	Appropriate measures to reduce windblown litter and dust transportation of waste by either covering trucks or by transporting wastes in enclosed containers.	All area/ During construction	Contractor(s)		✓		Implemented	DEVB TC(W) No. 8/2010, Enhanced Specification for Site Cleanliness and Tidiness.
S8.5	A waste management plan (WMP) as stated in the "ETWB TC(W) No. 19/2005, Environmental Management on Construction Sites" for the amount of waste generated, recycled and disposed of (including the disposal sites) will be established and implemented during the construction phase as part of the Environmental Management Plan (EMP). The Contractor will be required to prepare the EMP and submits it to the Architect/ Engineer under the Contract for approval prior to implementation.	All area/ During construction	Contractor(s)		✓		Implemented	ETWB TC(W) No. 19/2005, Environmental Management on Construction Sites
S8.5	Separation of chemical wastes for special handling and appropriate treatment at the Chemical Waste Treatment Centre at Tsing Yi.	All area/ During construction	Contractor(s)		√		Implemented	Chapters 2 & 3 Co of Practice on the Packaging, Labell & Storage of Chemical Wastes



EIA Reference	Recommended Environmental Protection	Objectives of the recommended measures &	Implementation	Imple: Stage	nentatio	on	Implementation Status	Relevant Legislation &
	Measures/ Mitigation Measures	main concerns to address	Agent	D	С	0		Guidelines
								published under the Waste Disposal Ordinance (Cap 354 Section 35
S8.5	Regular cleaning and maintenance programme for drainage systems, sumps and oil interceptors.	Land site/ During construction	Contractor(s)		✓		Implemented	Waste Disposal Ordinance (Cap 354)
S8.5	A recording system for the amount of wastes generated/ recycled and disposal sites. The tripticket system will be included as one of the contractual requirements and implemented by the contractor(s).	Land site/ During construction	Contractor(s)		✓		Implemented	DEVB TC(W) No. 6/2010, Trip Ticket System for Disposal of Construction & Demolition Materials
S8.5	Segregation and storage of different types of waste in different containers, skips or stockpiles to enhance reuse or recycling of material and their proper disposal.	Land site/ During construction During operation	Contractor(s)		V		Implemented	WBTC 32/92, The Use of Tropical Hard Wood on Construction Site
S8.5	Encourage collection of aluminium cans and waste paper by individual collectors during construction with separate labelled bins provided to segregate these wastes from other general refuse by the workforce.	Land site/ During construction	Contractor(s)		✓		Implemented	ETWB TCW No. 33/2002, Management of Construction and Demolition Material Including Rock
S8.5	Any unused chemicals and those with remaining functional capacity will be recycled as far as possible.	Land site/ During construction	Contractor(s)		√		Implemented	-
S8.5	Use of reusable non-timber formwork to reduce the amount of C&D materials.	All areas/ During construction	Contractor(s)		~		N/A	WBTC 32/92, The Use of Tropical Hard Wood on Construction Site
S8.5	Prior to disposal of construction waste, wood, steel and other metals will be separated to the extent practical, for re-use and/or recycling to reduce the quantity of waste to be disposed of to landfill.	All areas/ During construction	Contractor(s)		~		Implemented	DEVB TC(W) No. 6/2010, Trip Ticket System for Disposal of Construction & Demolition



EIA Reference	Recommended Environmental Protection	Objectives of the recommended measures &	Implementation	Impler Stage	mentatio	n Implementation Status	n Relevant Legislation &
		main concerns to address	Agent	D	С	0	Guidelines
							Materials
S8.5	Proper storage and site practices to reduce the potential for damage or contamination of construction materials.	All areas/ During construction	Contractor(s)		✓	Implemented	-
S8.5	Plan and stock construction materials carefully to reduce amount of waste generated and avoid unnecessary generation of waste.	All areas/ During construction	Contractor(s)		*	Implemented	-
S8.5	A Sediment Quality Report (SQR) for sampling and chemical testing of the sediment will be prepared and submitted to the EPD for approval. The approved detailed sampling and chemical testing will be carried out prior to the commencement of the dredging activities to confirm the sediment disposal method.	Marine works/ During construction	Contractor(s)		•	N/A	ETWB TC(W) No. 34/2002 and Dumping at Sea Ordinance (DASO)
S8.5	The management of dredged/ excavated sediment management requirement from <i>ETWB TC(W) No.</i> 34/2002 will be incorporated in the Specification of the Contract Documents.	Marine works/ During construction	WSD/ Contractor(s)		*	Implemented	ETWB TC(W) No. 34/2002 and Dumping at Sea Ordinance (DASO
S8.5	The contractor will open a billing account with EPD in accordance with the Waste Disposal (Charges for Disposal of Construction Waste) Regulation for the payment of disposal charges.	Contract mobilisation/ During construction	Contractor(s)		•	Implemented	Cap 354N Waste Disposal (Charges for Disposal of Construction Waste) Regulation
S8.5	A trip-ticket system will be established in accordance with DEVB TC(W) No. 6/2010 to monitor the reuse of surplus excavated materials off-site and disposal of construction waste and general refuse at transfer facilities/ landfills, and to control fly-tipping.	Contract mobilisation/ During construction	Contractor(s)		*	Implemented	DEVB TC(W) No. 6/2010, Trip Ticket System for Disposal of Construction & Demolition Materials
\$8.5	The project proponent will also conduct regular inspection of the waste management measures implemented on site as described in the Waste Management Plan.	All area/ During construction	Contractor(s) / Environment al Team (ET) &		1	Implemented	ETWB TC(W) No. 19/2005, Environmental Management on Construction Sites



EIA Reference	Recommended Environmental Protection	Objectives of the recommended measures &	Implementation	Impler Stage	nentati	ion	Implementation Status	Relevant Legislation &
	Measures/ Mitigation Measures	main concerns to address	Agent	D	С	0		Guidelines
			Independent Environment al Checker (IEC)					
S8.5	A recording system (similar to summary table as shown in Annex 5 and Annex 6 of Appendix G of ETWB TC(W) No. 19/2005) for the amount of waste generated, recycled and disposed of (including the disposal sites) will be established during the construction phase.	All area/ During construction	Contractor(s)		✓		Implemented	Annex 5 and Annex 6 of Appendix G of ETWB TC(W) No. 19/2005
S8.5	Inert C&D materials (public fill) will be reused within the Project as far as practicable.	All area/ During construction	Contractor(s)		✓		N/A	-
S8.5	Public fill and construction waste shall be segregated and stored in different containers or skips to facilitate reuse or recycling of materials and their proper disposal.	All area/ During construction	Contractor(s)		✓		N/A	-
S8.5	Specific areas of the work site will be designated for such segregation and storage if immediate use is not practicable.	All area/ During construction	Contractor(s)		*		N/A	-
S8.5	To reduce the potential dust and water quality impacts of site formation works, C&D materials will be wetted as quickly as possible to the extent practice after filling.	All area/ During construction	Contractor(s)		✓		Implemented	Air Pollution Control (Construction Dust) Regulation (Cap 311R); WPCO (Cap 358)
S8.5	Open stockpiles of excavated/ fill materials or construction wastes on-site should be covered with tarpaulin or similar fabric.	Land site/ During Construction, particularly dry season	Contractor(s)		✓		N/A	Air Pollution Control (Construction Dust) Regulation (Cap 311R)
S8.5	Chemical waste container shall be suitable for the substance they are holding, resistant to corrosion, maintained in a good condition, and securely closed.	All area/ During construction/ During operation	Contractor(s)/ WSD		✓	✓	Implemented	Waste Disposal (Chemical Waste) (General) Regulation; Code of Practice on the Packaging, Handling and Storage of



EIA Reference	Recommended Environmental Protection	Objectives of the recommended measures &	Implementation	Impler Stage	nentat	ion	Implementation Status	Relevant Legislation &
	Measures/ Mitigation Measures	main concerns to address	Agent	D	С	0		Guidelines
								Chemical Wastes
S8.5	Chemical waste container shall have a capacity of less than 450 L unless the specifications have been approved by the EPD.	All area/ During construction/ During operation	Contractor(s)/ WSD		√	*	Implemented	Waste Disposal (Chemical Waste) (General) Regulation; Code of Practice on the Packaging, Handling and Storage of Chemical Wastes
S8.5	A label in English and Chinese shall be displayed on the chemical container in accordance with instructions prescribed in Schedule 2 of the Regulations.	All area/ During construction/ During operation	Contractor(s)/ WSD		✓	*	Implemented	Waste Disposal (Chemical Waste) (General) Regulation; Code of Practice on the Packaging, Handling and Storage of Chemical Wastes
S8.5	Storage areas for chemical waste shall be enclosed on at least 3 sides.	All area/ During construction/ During operation	Contractor(s)/ WSD		✓	*	Implemented	Waste Disposal (Chemical Waste) (General) Regulation; Code of Practice on the Packaging, Handling and Storage of Chemical Wastes
S8.5	Storage areas for chemical waste shall have an impermeable floor and bunding, of capacity to accommodate 110% of the volume of the largest container or 20% by volume of the chemical waste stored in that area, whichever is the greatest.	All area/ During construction/ During operation	Contractor(s)/ WSD		*	•	Implemented	Waste Disposal (Chemical Waste) (General) Regulation; Code of Practice on the Packaging, Handling and Storage of Chemical Wastes
S8.5	Storage areas for chemical waste shall have adequate ventilation.	All area/ During construction/ During operation	Contractor(s)/ WSD		1	√	Implemented	Waste Disposal (Chemical Waste)



EIA Reference	Recommended Environmental Protection	Objectives of the recommended measures &	Implementation	Impler Stage	nentat	ion	Implementation Status	Relevant Legislation &
	Measures/ Mitigation Measures	main concerns to address	Agent	D	С	0		Guidelines
								(General) Regulation; Code of Practice on the Packaging, Handling and Storage of Chemical Wastes
S8.5	Storage areas for chemical waste shall be covered to prevent rainfall entering (water collected within the bund must be tested and disposed of as chemical waste, if necessary).	All area/ During construction/ During operation	Contractor(s)/ WSD		•	•	Implemented	Waste Disposal (Chemical Waste) (General) Regulation; Code of Practice on the Packaging, Handling and Storage of Chemical Wastes
S8.5	Storage areas for chemical waste shall be arranged so that incompatible materials are appropriately separated.	All area/ During construction/ During operation	Contractor(s)/ WSD		✓	✓	Implemented	Waste Disposal (Chemical Waste) (General) Regulation; Code of Practice on the Packaging, Handling and Storage of Chemical Wastes
S8.5	General refuse will be stored in enclosed bins or compaction units separately from construction and chemical wastes.	All area/ During construction/ During operation	Contractor(s)/ WSD		•	√	Implemented	Waste Disposal (Chemical Waste) (General) Regulation; Code of Practice on the Packaging, Handling and Storage of Chemical Wastes
S8.5	Adequate number of waste containers will be provided to avoid over-spillage of waste.	All area/ During construction/ During operation	Contractor(s)/ WSD		✓	√	Implemented	DEVB TC(W) No. 8/2010 Enhanced Specification for Site Cleanliness



EIA Reference	Recommended Environmental Protection	Objectives of the recommended measures &	Implementation	Imple: Stage		ion	Implementation Status	Relevant Legislation &
	Measures/ Mitigation Measures	main concerns to address	Agent	D	С	0		Guidelines
								and Tidiness.
S8.5	A reputable waste collector will be employed by the Contractor to remove general refuse from the site, separately from construction and chemical wastes, on a daily basis to minimise odour, pest and litter impacts.	All area/ During construction/ During operation	Contractor(s)/ WSD		✓	✓	N/A	-
S8.5	Recycling bins will be provided at strategic locations within the Site to facilitate recovery of recyclable materials (including aluminium can, waste paper, glass bottles and plastic bottles) from the Site. Materials recovered will be sold for recycling.	All area/ During construction/ During operation	Contractor(s)/ WSD		*	√	Implemented	-
S8.5	To avoid any odour and litter impact, accurate number of portable toilets will be provided for workers on-site.	All area/ During construction	Contractor(s)		✓		Implemented	-
S8.5	The burning of refuse on construction sites is prohibited by law.	All area/ During construction	Contractor(s)		√		Implemented	Air Pollution Control Ordinance (Cap 311)
S8.7	To facilitate monitoring and control over the contractors' performance on waste management, a waste inspection and audit programme will be implemented throughout the construction phase.	All facilities/ During construction	ET/ IEC		√		Implemented	-

Note: D – Design stage C – Construction O – Operation



EIA Reference	Recommended Environmental Protection Measures/ Mitigation Measures	Objectives of the recommended measures &	Implementation	Impler Stage	nentati	on	Implementation Status	Legislation &
	measures/ mitigation measures	main concerns to address	Agent	D	С	0		Guidelines
	Ecology							-
S9.7	For slope mitigation works within the Clear Water Bay Country Park, to avoid tree felling and damages to trees, the exact locations of the flexible barrier foundation plates, soil nails and rock dowels can be adjusted during detailed design, and a setback distance from existing trees is recommended to be maintained as far as practical. A detailed specification describing the exact locations of the flexible barrier foundation plates, soil nails and rock dowels will be prepared to illustrate how the setback distance from existing trees would be implemented for tree avoidance.	Slope mitigation works area/ During detailed design/ During construction	Contractor(s)	•	~		Implemented	-
S9.7	Pruning of tree canopies along the alignment of the flexible barriers shall be limited to a minimum.	Slope mitigation works area/ During construction	Contractor(s)		√		Implemented	
S9.7	The alignment of flexible barriers shall be optimized to preserve all species of conservation interest and minimize the impact to the existing vegetation as far as practicable. All individuals of <i>Marsdenia lachnostoma</i> within the slope mitigation areas shall be retained <i>in- situ</i> , by positioning the alignment of flexible barrier at a minimum 1.5m in a radius away from these individuals.	Slope mitigation works area/ During detailed design/ During construction	Contractor(s)	√	✓		Implemented	-
S9.7 and 9.10	At the detailed design stage prior to the commencement of the slope mitigation works, a vegetation survey shall be carried out at the slope mitigation areas within the Clear Water Bay Country Park to assess the condition and identify the location of each individual of <i>Marsdenia lachnostoma</i> and other flora species of conservation interest that may be directly affected by the construction works.	Slope mitigation works area/ During detailed design/ During construction	Contractor(s)	✓	√		N/A	-
S9.7	Temporary fencing will be installed to fence off the concerned species either in groups of individually within the works area and in the close proximity to prevent from being damaged and disturbed during construction. A sign identifying the site shall be attached to the fence and flagging tape shall be	Slope mitigation works area/ During construction	Contractor(s)		√		N/A	-



EIA Reference	Measures/ Mitigation Measures	Objectives of the recommended measures &	Implementation	Impler Stage	mentat	ion	Implementation Status	Legislation &
	Measures/ Mitigation Measures	main concerns to address	Agent	D	С	0		Guidelines
	attached to the individuals to visualize their locations.							
S9.7 and S9.10	A specification for fencing and demarcating individuals of <i>Marsdenai lachnostoma</i> (or other flora species of conservation interest, if found) adjacent to the proposed alignment of the flexible barriers will be prepared to protect the species.	Slope mitigation works area/ During construction	Contractor(s)		*		N/A	-
S9.7	Induction training shall also be provided to all site personnel in order to brief them on this flora of conservation interest including the locations and their importance.	Slope mitigation works area/ During construction	Contractor(s)		✓		N/A	-
S9.7	The resident site supervisory staff will closely monitor the conditions of concerned individuals during construction of flexible barriers in the close proximity.	Slope mitigation works area/ During construction	Contractor(s)		√		Implemented	-
S9.7	Erect fences along the boundary of the works area before the commencement of works to prevent vehicle movements and encroachment of personnel onto adjacent areas.	All area/ During construction	Contractor(s)		√		N/A	-
S9.7	Regularly check the work site boundaries to ensure that they are not breached and that damage does not occur to surrounding areas.	All area/ During construction	Contractor(s)/ Environmental Team (ET)		√		Implemented	-
S9.7	Avoid any damage and disturbance, particularly those caused by filling and illegal dumping, to the surrounding habitats through proper management of waste disposal.	All area/ During construction	Contractor(s)		√		Implemented	-
S9.7	Reinstate temporarily affected areas, particularly the habitats of plantation and shrubland-grassland immediately after completion of construction works, through on-site tree/shrub planting. The tree/shrub species will be chosen with reference to those in the surrounding area.	All area/ During construction	Contractor(s)		√		I N/A	-
S9.7	Affected habitats within the Clear Water Bay Country Bay shall be reinstated by hydro-seeding and planting of climbers and native shrub seedlings where practical upon completion of the slope mitigation works.	All area/ During construction	Contractor(s)		√		N/A	-

Note: D – Design stage C – Construction O – Operation



EIA Reference	Recommended Environmental Protection	Objectives of the recommended measures &	Implementation	Impler Stage	mentat	ion	Implementation Status	Legislation &	
	Measures/ Mitigation Measures	main concerns to address	Agent	D	С	0	7	Guidelines	
	Landscape & Visual								
S11.10 & 11.11	The construction area and area allowed for temporary structures, such as the contractor's office, will be minimized to a practical minimum. (MM1)	All area/ Detailed design/ During construction/ During operation	WSD/ Contractor(s)	\	√	✓	Implemented	-	
S11.10 & 11.11	At the detailed design stage, the design team will seek to minimize the landscape footprint of the Project and above ground facilities, while satisfying all other requirements. (MM2)	All area/ Detailed design/ During construction/ During operation	WSD/ Contractor(s)	√	√	√	Implemented	-	
S11.10 & 11.11	Design principles will be adopted to take into account the surrounding area, particularly Clear Water Bay Country Park behind and the nearby waterfront, with due consideration given to: - green roofs where practical (ie without equipment on the roof); - roadside planting; - aesthetic treatment of all structures; - vertical greening; screen planting along application site; and - landscape enhancement with amenity planting where practical including planting along the edge (site boundary) fence with native shrubs where feasible, - to reduce their visual impact and blend them into the surrounding landscape. (MM3)	All area/ Detailed design/ During construction/ During operation	WSD/ Contractor(s)	•	·	✓	Implemented	-	
S11.10 & 11.11	All trees within the Project Site or the potential slope mitigation works area will be carefully protected during construction according to DEVB TCW No. 10/2013 – Tree Preservation (MM4)	All area/ Detailed design/ During construction/ During operation	WSD/ Contractor(s)	~	√	√	Implemented	ETWB TCW No 3/2006 - Tree Preservation.	
S11.10 & 11.11	No tree within the Country Park will be felled. Trees within the Site unavoidably affected by the works will be transplanted where necessary and practical. For trees that need to be felled, compensatory planting will be provided to the satisfaction of relevant Government departments. A compensatory tree planting proposal including locations of tree compensation will be submitted to	All area/ Detailed design/ During construction/ During operation	WSD/ Contractor(s)	V	✓	✓	Implemented	DEVB TC(W) No. 10/2013	



EIA Reference	Recommended Environmental Protection	Objectives of the recommended measures &	Implementation	Impler Stage	nentati	on	Implementation Status	Relevant Legislation &
	Measures/ Mitigation Measures	main concerns to address	Agent	D	С	0		Guidelines
	seek relevant government department's approval, in accordance with DEVB TC(W) No. 10/2013. (MM5)							
S11.10 & 11.11	Any slope mitigation works necessary to address natural terrain hazards, will be minimized to minimize any potential environmental impact to the Country Park e.g. soil nailing and rock stabilization will aim to avoid existing trees e.g. should any restoration of vegetation be necessary, the best planting matrix with native species will be established, with the aim of resembling the existing vegetation. (MM6)	All area/ Detailed design/ During construction/ During operation	WSD/ Contractor(s)	•	✓	✓	N/A	
S11.10 & 11.11	Dredging works for the installation of intake structures and outfall diffusers should be minimized to avoid or reduce any potential environmental impacts to as low as reasonably practicable (ALARP). The intake and outfall structures (e.g. intake openings and diffuser heads) will be prefabricated and transferred to site for installation. (MM7)	All area/ Detailed design/ During construction/ During operation	WSD/ Contractor(s)	•	•	•	N/A	
S11.10 & 11.11	All night-time lighting will be reduced to a practical minimum both in terms of number of level and will be hooded and directional. (MM8)units and lux level and will be hooded and directional. (MM8)	All area/ Detailed design/ During construction/ During operation	WSD/ Contractor(s)	✓	✓	√	Implemented	-

Note: D – Design stage C – Construction O – Operation



EIA Reference	Recommended Environmental Protection	Objectives of the recommended measures &	Implementation	Impler Stage	nentati	on	Implementation Status	Legislation &
	Measures/ Mitigation Measures	main concerns to address	Agent	D	С	0		Guidelines
	Landfill Gas Hazard							
S12.7	During all works, safety procedures should be implemented to minimise the risks of fires and explosions, asphyxiation of workers and toxicity effects resulting from contact with contaminated soil and groundwater.	All area/ Detailed design/ During construction/ During operation	Contractor(s)		✓	•	Implemented	-
S12.7	During trenching and excavation as well as creation of confined spaces at near to or below ground level, precautions should be clearly laid down and rigidly Gas detection equipment and appropriate breathing apparatus should be available and used when entering confined spaces or trenches deeper than 1 metre.	All area/ Detailed design/ During construction/ During operation	Contractor(s)	*	✓	*	Implemented	
S12.7	The Contractor should make the workers are aware of potential hazards of working in confined spaces (any chamber, manhole or culvert which is large enough to permit access to personnel). Such work in confined spaces is controlled by the Factories and Industrial Undertakings (Confined Spaces) Regulations of the Factories and Industrial Undertakings Ordinance. Following the Safety Guide to Working in Confined Spaces ensures compliance with the above regulations.	All area/ Detailed design/ During construction/ During operation	Contractor(s)	~	*	V	Implemented	
S12.7	Safety officers, specifically trained with regard to landfill gas and leachate related hazards and the appropriate actions to take in adverse circumstances, should be present on the site throughout the works, in particular, when works are undertaken below grade.	All area/ Detailed design/ During construction/ During operation	Contractor(s)	√	✓	√	Implemented	
S12.7	All personnel who work on site and all visitors to the site should be made aware of the possibility of ignition of gas in the vicinity of the works, the possible presence of contaminated water and the need to avoid physical contact with it.	All area/ Detailed design/ During construction/ During operation	Contractor(s)	√	√	✓	Implemented	
S12.7	Monitoring for landfill gas should be undertaken in all excavations, manholes, chambers (particularly during pipe jacking) and any confined spaces through the use of an intrinsically safe portable	All area/ Detailed design/ During construction/ During operation	Contractor(s)	✓	√	*	Implemented	



EIA Reference	Measures/ Mitigation Measures	Objectives of the recommended measures &	Implementation	Impler Stage	nentat	ion	Implementation Status	Relevant Legislation &
	Measures/ Mitigation Measures	main concerns to address	Agent	D	С	0		Guidelines
	instrument, appropriately calibrated and capable of measuring the concentrations of methane. carbon dioxide and oxygen.							
S12.7	Monitoring frequency and areas to be monitored should be specified prior to commencement of groundwork, either by the Safety Officer, or by an appropriately qualified person. All measurements should be recorded and documented.	All area/ Detailed design/ During construction/ During operation	Contractor(s)	√	✓	√	Implemented	
S12.7	Proceed drilling with adequate care and precautions against the potential hazards which may be encountered.	All area/ Detailed design/ During construction/ During operation	Contractor(s)	*	*	√	Implemented	
S12.7	Prior to the commencement of the site works, the drilling contractor should devise a 'method-of-working' statement covering all normal and emergency procedures (including but not limited to number of operatives, experience and special skills of operatives, normal method of operations, emergency procedures, supervisors responsibilities, storage and use of safety equipment, safety procedures and signs, barriers and guarding). The site supervisor and all operatives must be familiar with this statement.	All area/ During construction/ During operation	Contractor(s)	~	*	V	Implemented	
S12.7	Where below ground service entries are necessary to the Incoming Switchgear Room, 132 kV Substation and Chlorine Store (I) and (II), the entry point should be sealed to prevent gas entry. In addition, any below grade cable trenches entering the Incoming Switchgear Room and 132 kV Substation can become the pathway for landfill gas and hence grilled metal covers should be used.	All area/ Detailed design/ During construction/ During operation	Contractor(s)	✓	✓	•	N/A	
S12.7	It is recommended regular landfill gas monitoring should be carried out at the Incoming Switchgear Room, 132 kV Substation and Chlorine Store (I) and (II). The monitoring frequency will be monthly for the first year of operation. If the monitoring results show no sign of landfill gas migration, reduce the monitoring frequency to once every six months.	All area/ Detailed design/ During construction/ During operation	Contractor(s)	V	✓	V	N/A	



EIA Reference	Measures/ Mitigation Measures	Objectives of the recommended measures &	Implementation	Impler Stage	nentati	ion	Implementation Status	Relevant Legislation &
	weasures/ willigation weasures	main concerns to address	Agent	D	С	0		Guidelines
S12.7	The manholes and utility pits within the Project Site and along the fresh water mains. Each manhole/ utility pit should be monitored with two measurements (at mid depth and base). Each measurement should be monitored for a minimum of 10 minutes. A steady reading and peak reading should be recorded at each manhole/ utility pit and for each measurement. The need for venting the manhole/ utility pit and further monitoring will be reviewed after the initial monitoring.	All area/ Detailed design/ During construction/ During operation	Contractor(s)	•	•		N/A	
S12.7	All construction, operation and maintenance personnel working on-site as well as visitors should be made aware of the hazards of landfill gas and its possible presence on-site. This should be achieved through a combination of posting warning signs in prominent places and also by access to detailed information on landfill gas hazards and the designs and procedural means by which these hazards are being minimised on-site.	All area/ Detailed design/ During construction/ During operation	Contractor(s)	✓	•	✓	Implemented	

Note: D – Design stage C – Construction O – Operation



Appendix C

Impact Monitoring Schedule of the Reporting Month



(Blank)



Appendix D

Noise Monitoring Equipment Calibration Certificate



(Blank)



Appendix E

Event/Action Plan for Noise Exceedance



Event and Action Plan for Construction Noise Monitoring

Event	Action								
	ET		IEC		ER		Contractor		
Action Level	1.	Carry out investigation to identify the source and cause of the complaint/ exceedance(s)	1. 2.	Review the analyzed results submitted by the ET Review the proposed remedial	1.	Confirm receipt of Notification of Exceedance in writing Require Contractor to propose	1.	Submit noise mitigation proposals if required, to the IEC and ER Implement noise mitigation	
	2.	Notify IEC, ER, and Contractor and report the results of investigation		measures by the Contractor and advise the ER accordingly	2.	remedial measures for the analysed noise problem	2.	proposals.	
		to the Contractor, ER and the IEC	3.	Supervise the implementation of	3.	Ensure remedial measures are			
	3.	Discuss with the Contractor and IEC for remedial measures required		remedial measures		properly implemented			
	4.	If the complaint is related to the Project, conduct additional monitoring for checking mitigation effectiveness and report the findings and results to the IEC, ER and the Contractor							



Appendix F

Noise Monitoring Data



(Blank)



Appendix G

Waste Flow Table



Monthly Summary Waste Flow Table

Name of Department: WSD Contract No. / Works Order No.: __13/WSD/16_

Monthly Summary Waste Flow Table for February 2019

		Actual Quantities o	f <u>Inert</u> Construction Wa	ste Generated Mo	nthly	
Month	Total Quantity Generated (See Note 6)	Hard Rock and Large Broken Concrete (see Note 5)	Reused in the Contract (See Note 7)	Reused in other Projects	Disposed of as Public Fill	Imported Fill (see Note 4)
	(in '000m ³)	(in '000m ³)	(in '000m ³)	(in '000m ³)	(in '000m ³)	(in '000m ³)
2018	1.135	0.063	0.000	0.000	1.157	0.518
Jan 2019	2.758	0.021	2.118	0.000	0.457	0.331
Feb 2019	0.731	0.004	0.093	0.000	0.372	0.407
Mar 2019						
Apr 2019						
May 2019						
Jun 2019						
Sub-total	3.489	0.025	2.211	0.000	0.829	0.738
Jul 2019						
Aug 2019						
Sep 2019						
Oct 2019						
Nov 2019						
Dec 2019						
Total	4.624	0.088	2.211	0.000	1.986	1.256



		Actual Quantities of	Non-inert Constructio	n Waste Generated Mor	nthly
Month	Metals	Paper/ cardboard packaging	Plastics (see Note 2)	Chemical Waste	Others, e.g. General Refuse disposed at Landfill
	(in '000kg)	(in '000kg)	(in '000kg)	(in '000kg)	(in '000m ³)
2018	0.000	0.417	0.000	0.000	0.139
Jan 2019	0.000	0.000	0.000	0.000	0.016
Feb 2019	0.000	0.000	0.000	0.000	0.001
Mar 2019					
Apr 2019					
May 2019					
Jun 2019					
Sub-total	0.000	0.000	0.000	0.000	0.017
Jul 2019					
Aug 2019					
Sep 2019					
Oct 2019					
Nov 2019					
Dec 2019					
Total	0.000	0.417	0.000	0.000	0.156

Notes:

- The waste flow table shall also include C&D materials that are specified in the Contract to be imported for use at the Site.
 Plastic refer to plastic bottles/containers, plastic sheets/foam from packaging materials.
- 3. Broken concrete for recycling into aggregate.



4. Source and types of Imported Fill in the reporting month

i. K. Wah Quarry Company Limited (Sub-base material): 71.16m³ (128.08 tonnes/5 truck-load)
 ii. K. Wah Quarry Company Limited (Soil) : 70.41m³ (126.74 tonnes/5 truck-load)
 iii. K. Wah Quarry Company Limited (for TKO137) : 92.46 m³ (166.42 tonnes/7 truck-load)
 iv. Tsueng Kwan O 137 Fill Bank (Public Fill) : 173.38 m³ (312.09 tonnes/40 truck-load)

Total : <u>407.41m³</u>

5. The amount of Hard Rock and Large Broken Concrete are disposed to public fill, the breakdown of C&D materials disposed to public fill is shown as below:

Type of C&D Materials	Description of C&D Materials	C&D Waste Disposed (Volume) (m³)
Inert	Bentonite	
	Broken Concrete	3.75
	Broken Rock	
	Mixed Construction Waste (>50% inert)	
	Building Debris	337.60
	Mixed Rock and Soil	31.00
	Reclaimed Asphalt Pavement	
	Slurry	
	Soil	5.25
	TOTAL =	372.35
Non-inert		0.99

6. Calculation of Total Quantity Generated:

 $=372.35 \,\mathrm{m}^3$ (inert C&D materials generated in TTAs) + $358.50 \,\mathrm{m}^3$ ((239m (Length of trench excavated) x 1m (trench width) x 1.5m (trench depth)) (inert C&D materials generated in TKO137)

$= 730.85 \text{ m}^3$

7. Reused in the Contract:

=358.50m³ (inert C&D materials generated in TKO137) – 265.84m³ (Qty. of sub-base material imported from K. Wah + public fill imported from Tseung Kwan O Area 137 Fill Bank)

 $= 92.66m^3$



Appendix H

Landfill Gas Monitoring Equipment Calibration Certificate





香港九龍旺角彌敦道 580G-580K 彌敦中心 13 樓 13/F, Nathan Centre, 580G - 580K Nathan Road, Mongkok, Kowloon, HK Tel: (852) 2751 7770 Fax: (852) 2756 2051 E-mail: rotter@rotter.com.hk

Calibration Report - Gas Detector

	PGM-25	00 (QRAE 3) LEL	O2/CO/H2S	
UNIT INFORMATION	*3			V Southern
Customer: Penta-Ocean		Serial # : M02A01	6725 Madal	QRAE 3
Customer. Penta-Ocean	Construction Co Ltd	Firmware: V2.1		LEL/O2/CO/H2S
***************************************		Cal date : 18-Oct-		
		Landandahyuundahyyyyyntejedeled		
SENSOR DATA:				
	LEL sensor (ME)	O2 sensor	CO sensor (Tox1)	H2S sensor (Tox2)
Calibration dates:	18-Oct-2018	18-Oct-2018	18-Oct-2018	18-Oct-2018
After Calibration levels	50%	18.00%	51 ppm	10 ppm
Alarm levels (Low):	10.00%	19.50%	35 ppm	10 ppm
Alarm levels (High):	20.00%	23.50%	200 ppm	20 ppm
TWA Level:		-	25 ppm	10 ppm
STEL Level:		<u> </u>	100 ppm	15 ppm
Status:		ži.		
Pump Speed	Low	Back Light	Manual	7
Clock	Yes	Measure	Average	-
			Avoiago	J
LEL Gas Selection				
LEL Calibration Gas	Methane	LEL measurement Gas	Methane	٦
LEL Custom Gas	LEL custom gas	LEL Custom Factor	1.0	1
	ZZZ_odotom_gao			
Gas types used : 4-Gas	Mix: (18% O2, 50ppm	CO, 10ppm H2S, 50% LE	L CH4, BAL N2)	Gas lot # 977365 Cyl#20
*** Fresh Air Calibratio	n is highly recommende	ed to proceed prior for mea	surement each time.	
Replaced Parts:				
*				
Notes:				
The unit was calibrated a	and checked under good	Lworking condition		
The drift was earniated a	and oneoned diluci good	WORKING CONDITION		
**Next calibration due of		2019		
Serviced by Toddy T	Nong			



Appendix I

Landfill Gas Monitoring Data



Contract no. 13/WSD/16 Mainlaying in Tseung Kwan O Penta-Ocean - Concentric Joint Venture

Landfill Gas Monitoring -Field Measurement Recording Sheet

Name of site:

13/WSD/16 - Mainlaying in Tseung Kwan O

Date of measurement:

Sampling equipment used:	Dates calibrated
PGM-2500 (QRAE 3)	18 Oct 2018

Sample location	Date of measurement	Sampling time	Monitoring wells / Surface Gas Emission						
			Weather condition	Balance gas (%)	Flammable gas (methane %)	Carbon dioxide (%)	Oxygen (%)	Temp (°C) / Pressure (mbar)	Remark Depth (m)
CHA 01+50	28/2/2019	0800	Eine	0	0	0	20-9	24/1015	4
	28/2/2019	1300	Fine	0	0	0	20-9	24/10/4	4
CHA 07+20	28/2/2019	0830	Fine	0	0	0	20.4	24/1015	3. <i>3</i>
· · · · · · · · · · · · · · · · · · ·	23/2/2019		Fine	0	0	. 0	20-9	24/10/4	3,3
CHA 12+50	23/2/2014	0900	Fine	0	0	0	20.9	24/10/6	72.
	23/2/2019	1400	Fine		0	0	20.9	24/1013	Z
CHA 13+70	28/2 (2019	0930	Tine	0	0	0	20.9	24/1016	1.5
	28/2/2019		Fine	0	0	0	20-9	24/1013	1.5
137	28/2/2019		Fine	0	0	0	70.9	24/1016	1.7
	28/2/2019	1500	Fine	0	0	. 0	20.9	24/1013	17
							,	//	
	_	-						/	
		_					1	/	
V.,		<u> </u>				1		/	

Name & Designation

ignature

Field Operator:

Kenneth LAU (Safety Officer)

gr 28/2/2019

Laboratory Staff:

Checked by:

ENVIRONMENTAL RESOURCES MANAGEMENT

ENVIRONMENTAL PROTECTION DEPARTMENT

13



Contract no. 13/WSD/16 Mainlaying in Tseung Kwan O Penta-Ocean - Concentric Joint Venture

Landfill Gas Monitoring -Field Measurement Recording Sheet

Name of site:

13/WSD/16 - Mainlaying in Tseung Kwan O

Date of measurement:

Sampling equipment used:	Dates calibrated
PGM-2500 (QRAE 3)	18 Oct 2018

Sample location	Date of measurement	Sampling time	Monitoring wells / Surface Gas Emission						
			Weather condition	Balance gas (%)	Flammable gas (methane %)	Carbon dioxide (%)	Oxygen (%)	Temp (°C) / Pressure (mbar)	Remark Depth (m)
CHA OITSO	27/2/2019	0300	Fine	0	0	n	20.9	22/1017	4
	27/2/2019	1300	Fine	0	0	0	20.9	22/1015	4
CHA 01+20	27/2/204	0830	Fine	0	0	0	20.9	22/1017	3.3
	27/2/2019		Fine	0	0	0	20.9	22 / 1014	3.3
CHA 12+50	27/2/2014	0900	Fine	0	0	0	20.9	22/1017	2_
	27/2/2019	1400	Fire	0	0	0	20-9	22/1013	2
(11/4 13+70	27/2 (2019	0930	Fine	0	. 0	0	20.9	22/1017	1-5
	27/2/2019		Fine	0	0	0	20.9	22/1013	1.5
137	27/2/2019	1000	Fire	0	0	<i>O</i>	20.9	22/1017	1.7
	27/2/2019	1500	Fine	0	0	0	20.9	22/1013	1-7
							,	/	
								/	
		<u> </u>		<u> </u>	<u> </u>	!		/	
			ĺ	}		:		/_	

Name & Designation

Signature

Field Operator:

Kenneth LAU (Safety Officer)

yn 27/2/2019

Laboratory Staff:

Checked by:

ÉNVIRONMENTAL RESOURCES MANAGEMENT

ENVIRONMENTAL PROTECTION DEPARTMENT



Contract no. 13/WSD/16 Mainlaying in Tseung Kwan O Penta-Ocean - Concentric Joint Venture

Landfill Gas Monitoring -Field Measurement Recording Sheet

Name of site:

13/WSD/16 - Mainlaying in Tseung Kwan O

Date of measurement:

Sampling equipment used:	Dates calibrated
PGM-2500 (QRAE 3)	18 Oct 2018

Sample Iocation	Date of measurement	Sampling time	Monitoring wells / Surface Gas Emission							
			Weather condition	Balance gas (%)	Flammable gas (methane %)	Carbon dioxide (%)	Oxygen (%)	Temp (°C) / Pressure (mbar)	Remark Depth (m)	
CHA OITSO	26/2/2019	0300	Fine	0	U	O	20.9	18/1019	4	
	26/2/2019	1300	Fine	0	U	0	20.9	18/1018	4	
CHA 07+20	26/2/2019	0830	Fire	0	0	0	20.9	18/1019	3,3	
	26/2/2019	1330	Fino.	Ü	0	0	20,9	18/1018	3.3	
	26/2/2014	0900	Fine Fine	0	0	0	20.	18/1019	2	
	26/2/2019	1400	Fine	0	0	0	20.9	18/1017	2	
CHA 13+70	26/2/2019	0930	Fine	0	0	0	20.9	18/1019	1.5	
	26/2/2019	1430	Fine	0		0	20-9	18/1017	1.5	
. 137	26/2/2019	000	Fine	0	. 0	0	20.9	18/1019	1.7	
	26/2/2019	1500	Fine	0	- O	Ò	7,0.3	18/1017	1.7	
								/		
	<u> </u>							/		
								/		
	[1. /		

Name & Designation

ure

Date

Field Operator:

Kenneth LAU (Safety Officer)

yu

26/2/2019

Laboratory Staff:

Checked by:

ENVIRONMENTAL RESOURCES MANAGEMENT

ENVIRONMENTAL PROTECTION DEPARTMENT

13



Contract no. 13/WSD/16
Main(aying in Tseung Kwan O
Penta-Ocean - Concentric Joint Venture

Landfill Gas Monitoring -Field Measurement Recording Sheet

Name of site:

13/WSD/16 - Mainlaying in Tseung Kwan O

Date of measurement:

Sampling equipment used:	Dates calibrated
PGM-2500 (QRAE 3)	18 Oct 2018
	}

Sample location	Date of measurement	Sampling time	Monitoring wells / Surface Gas Emission						
			Weather condition	Balance gas (%)	Flammable gas (methane %)	Carbon dioxide (%)		Temp (°C) / Pressure (mbar)	Remark Depth (m)
CHA OITSO	75/2/2019		Fine	0	0	6	20.9	17/1018	4
	25/2/2019	1300	Eine	0	0	0	20.9	17/1017	Ĵ.
CHA 07+20	25/2/2019	0830	Fine	0	0	0	20.9	17 / 1018	3.3
	25/2/2019		Tine	0	0	0	20.9	17/1017	3.3
CHA 12+50	25/2/2014	0900	Fire	0	0	0	20.9	17/1019	2-
	25/2/2019	1400	Fire	0	0	0	20.9	17/1016	2-
CHA 13+70	25/2/2019	0930	Fire	0	0	0	70-9	7/1019	1.5
	25/2/2019	1430	Fine	0	0	0	70.9	17/1016	1.5
	25/2/2019	1000	Fire	0	0	0	20.9	17/1019	1.7
	25/2/2019	1500	Fine	0	0	0	20.9	17/1016	1-7
							1	/	
	1							1	
					<u> </u>		 -L		
		1						/	

Name & Designation

Signature

Date

Field Operator:

Kenneth LAU (Safety Office:)

iga

25/2/2019

Laboratory Staff:

Checked by:

ENVIRONMENTAL RESOURCES MANAGEMENT



Contract no. 13/WSD/16 Mainlaying in Tseung Kwan O Penta-Ocean - Concentric Joint Venture

Landfill Gas Monitoring -Field Measurement Recording Sheet

Name of site:

13/WSD/16 - Mainlaying ir. Tseung Kwan O

Date of measurement:

Sampling equipment used:	Dates calibrated
PGM-2500 (QRAE 3)	18 Oct 2018

Sample location	Date of measurement	Sampling time	Monitoring wells / Surface Gas Emission						
			Weather condition	Balance gas (%)	Flammable gas (methane %)	Carbon dioxide (%)	Oxygen (%)	Temp (°C) / Pressure (mbar)	Remark Depth (m)
CHA OITSO	23/2/2019	0800	Rain	0	0	0	20.9	15/1016	4
	23/2/2019	1300	Rain	0	0	0	70.9	15/1015	4
CHA 07+20	23/2/2019	0830	Rain	0	0	0	22-9	15/1016	3.3
	23/2/2019		Rain	0	D	0	20.9	15/1015	3.3
CHA 12+50	23/2/2019	0900	Zain	0	Û	0	70.9	15/10/6	2
	23/2/2019	1,400	Rain	0	Q	0	70.4	15/1014	2
CHA 13+70	23/2/2019		Rain	0	Ô	0	20.9	15/1016	1.5
	23/2/2019		Rain	0	0	0	70.9	15/1014	1.5
137	23/2/2019		Rain	0	0	0	20.9	115/1017	1.7
	23/2/2019	1500	Rain	<u> </u>	0	<u> </u>	20,4	15/1013	1-7
			1					/,	
			 	1				 	

Name & Designation

Signature

Date

Field Operator:

Kenneth LAU (Safety Officer)

Br

23/2/2019

Laboratory Staff:

Checked by:

Environmental Resources Management



Contract r.o. 13/WSD/16
Mainlaying in Tseung Kwan O
Penta-Ocean - Concentric Joint Venture

Landfill Gas Monitoring -Field Measurement Recording Sheet

Name of site:

13/WSD/16 - Mainlaying in Tseung Kwar. O

Date of measurement:

Sampling equipment used:	Dates calibrated
PGM-2500 (QRAE 3)	18 Oct 2018

Sample location	Date of measurement	Sampling time	Monitoring wells / Surface Gas Emission						
			Weather condition	Balance gas (%)	Flammable gas (methane %)	Carbon dioxide (%)	Oxygen (%)	Temp (°C) / Pressure (mbar)	Remark Depth (m)
CHA OITSO	22/2/2019	0800	Fine	0	0	υ	20-9	18/1018	4
	22/2/2019	1300	Fine	0	0	0	20.9	18/1016	24-
CHA 07+20	122/2/2019	0830	Fine	O.	0	0	20.9	18 / 1018	3.3
	22/2/2019	1330	Tine	0	0	Ĉ	20-9	18/1016	3.3
CHA 12+50	22/2/2019	0900	Fine	0	0	0	20.9	18/1018	2_
	22/2/2019	1400	Fine	0	U		20,9	13/1015	乙
CHA 13+70	22/2 (2019	0930	File	O.	0	0	20.9	18/1018	1.5
	22/2/2019	430	Fine	0	0		20.9	18/1015	1.5
137	22/2/2019	1000	Fine	0	0	0	20.9	18/1018	1-7
	22/2/2019	1500	Fine	0	0	0	20-9	18/1015	1.7
								/	
	<u> </u>				<u></u>			/	
				-				/	
								: /	!

Name & Designation

Signature

Kenneth LAU (Safety Officer)

Ju 22/2/2019

Field Operator:

Laboratory Staff:

Checked by:

ENVIRONMENTAL RESOURCES MANAGEMENT



Contract no. 13/WSD/16 Mainlaying in Tseung Kwan O Penta-Ocean - Concentric Joint Venture

Landfill Gas Monitoring -Field Measurement Recording Sheet

Name of site:

13/WSD/16 - Mainlaying in Tseung Kwan O

Date of measurement:

Sampling equipment used:	Dates calibrated
PGM-2500 (QRAE 3)	18 Oct 2018

Sample location	Date of measurement	Sampling time	Monitoring wells / Surface Gas Emission						
			Weather condition	Balance gas (%)	Flammable gas (methane %)	Carbon dioxide (%)	Oxygen (%)	Temp (°C) / Pressure (mbar)	Remark Depth (m)
CHA 01+50	21/2/2019	0,800	Fine	0	0	0	20-9	21/1018	4
	21/2/2019	1300	Fine	0	C.	O	7.00-9	21/1017	4
CHA 07+20	21/2/2019	0830	Fine	0	ð	0	20.9	21/1018	3,3
	21/2/2019	1330	Fine	0	0	Û	20.9	21/1017	3.3
CHA:2+50	21/2/2019	0900	Tire	0	U	0	20.9	21/1019	2 2
	21/2/2019	1400	Fine	0	0	0	70,9	21/1016	2
CHA 13+70	21/2/2019	0930	Fire	0	0	0	70.9	21/1019	1.5
	21/2/2019	1430	Fire	O O	0	0	70.9	21/1016	1.5
137	21/2/2019	1000	Fine	٥	0	O .	20.9	21/2019	i - 7
	21/2/2019	1500	File	0	0	0	209	21/1016	1-7
								/	·
								/	
					1			/	

Name & Designation

Signature

Date

Field Operator:

Kenneth LAU (Safety Officer)

~ 21/2/2019

Laboratory Staff:

Checked by:

ENVIRONMENTAL RESOURCES MANAGEMENT



Contract nc. 13/WSD/16
Mainlaying in Tseung Kwan O
Penta-Ocean - Concentric Joint Venture

Landfill Gas Monitoring -Field Measurement Recording Sheet

Name of site:

13/WSD/16 - Mainlaying in Tseung Kwan O

Date of measurement:

Sampling equipment used:	Dates calibrated
PGM-2500 (QRAE 3)	18 Oct 2018

Sample location	Date of measurement	Sampling time	Monitoring wells / Surface Gas Emission						
			Weather condition	Balance gas (%)	Flammable gas (methane %)	Carbon dioxide (%)	Oxygen (%)	Temp (°C) / Pressure (mbar)	Remark Depth (m)
CHA OITSO	20/2/2019	1900	Fine	0	1 0	0	20.9	24/1019	4
	20/2/2019	1300	Fine	Ð	0	O.	20.9	24/1018	4
CHA 07+20	20/2/2019	0830	Fine	0	0	2	70.9	24/1019	3.3
	20/2/2019	1330	Fire	0	0	0	70.9	74/1018	3.3
CHA 12+50		0900	Fire	ð	0	0	Ze-9	24/1020	7_
	20/2/2019	1400	Fine	n	0	0	20.9	74/1017	. 7
CHA 13+70	20/2/2019	0930	Fine	0	0	0	70.9	124/1020	1.5
	20/2/2019	1430	Fine		0	0	720.9	24/1017	1.5
137	20/2/2019	1000	I ins	D D	0	0	20.9	24/1020	1-7
	20/2/2019	1500	Fine	0	0	0	20.9	24/ 6017	1-7
							'	/	•
							!		
			i .					/	
				1					

Name & Designation

Date

Field Operator:

Kenneth LAU (Safety Officer)

20/2/2014

Laboratory Staff:

Checked by:

ENVIRONMENTAL RESOURCES MANAGEMENT



Contract no. 13/WSD/16
Mainlaying in Tseung Kwan O
Penta-Ocean - Concentric Joint Venture

Landfill Gas Monitoring -Field Measurement Recording Sheet

Name of site:

13/WSD/16 - Mainlaying in Tseung Kwan O

Date of measurement:

Sampling equipment used:	Dates calibrated
PGM-2500 (QRAE 3)	18 Oct 2018

Sample location	Date of measurement	Sampling time	Monitoring wells / Surface Gas Emission						
			Weather condition	Balance gas (%)	Flammable gas (methane %)	Carbon dioxide (%)	Oxygen (%)	Temp (°C) / Pressure (mbar)	Remark Depth (m)
CHA 01+50	19/2/2019	0800	Rain	<i>D</i>	O	0	20-4	19/1017	4
	19/2/2019	1300	Rain	0	0	0	20-9	19 / 1016	4
CHA 07+20	19/2/2019	0830	Pain	D	0	O	70.4	19 / 1017	3.3
	19/2/2019	[330	Rain	D	0	0	20-9	19/1016	3.3
CHA 12+50	19/2/2019	0900	Rain	0	0	0	70-9	14 / 1018	2
	19/2/2019	1400	Rain	0	0	0	20.9	14/1015	Z-
CHA 13+70	19/2/2019	0930	Rain	0	0	0	20.9	19 / 1013	1.5
	19/2/2019	1430	Rain	C/	C)	0	20.9	19 / 1015	1.5
137	19/2/2019	(000)	Rain	0	0	0	20.9	19 / 1018	1-7
	19/2/2019	1500	Rain	0	0	0	20.9	19/1015	1.7
									/
		ļ		1			·	ļ/_	
		<u></u>	<u> </u>	1			·	/,	
				1				/	

Name & Designation

Da

Field Operator:

Kenneth LAU (Safety Officer)

yn 19/2/2019

Laboratory Staff:

Checked by:

ENVIRONMENTAL RESOURCES MANAGEMENT

Environmental Protection Department



Contract no. 13/WSD/16 Mainlaying in Tseung Kwan O Penta-Ocean - Concentric Joint Venture

Landfill Gas Monitoring -Field Measurement Recording Sheet

Name of site:

13/WSD/16 - Mainlaying in Tseung Kwan O

Date of measurement:

Sampling equipment used:	Dates calibrated
PGM-2500 (QRAE 3)	18 Oct 2018

Sample Iocation	Date of measurement	Sampling time	Monitoring wells / Surface Gas Emission							
			Weather condition	Balance gas (%)	Flammable gas (methane %)	Carbon dioxide (%)	Oxygen (%)	Temp (°C) / Pressure (mbar)	Remark Depth (m)	
CHA OITEO	18/2/2019	0800	Rain	0	0	0	20-9	17/1015	4	
	18/2/2019	1300	Pain	0		0	20-9	17/1014	4	
CHA 07+20	18/2/2019	0830	Pain	0	0	0	20-9	17/1015	3-3	
	18/2/2019	1350	Rain	0	0	0	20.9	17/1014	3.3	
CHA 12+50	18/2/2014	0900	Pain	0	0	0	20-9	17/1016	λ	
	18/2/2019	1400	Ratu	0	0	: 0	20-9	17/1015	2	
C.1/4 13+70	18/2 (2019	0930	Rain	0	0	0	20-9	17/1016	1.5	
	13/2/2019	1430	Rain	0	0	: 0	20.9	17/1015	1.5	
137	18/2/2019	1000	Rain	U	0	0	20-9	17/1016	1-7	
	18/2/2019	(500	Rain	0	0	0	ze.9	17/1015	17	
					i			/		
								/		

Name & Designation

Signature

Date

Field Operator:

Kenneth LAU (Safety Officer)

yu

18/2/2019

Laboratory Staff:

Checked by:

ENVIRONMENTAL RESOURCES MANAGEMENT



Contract no. 13/WSD/16 Mainlaying in Tseung Kwan O Penta-Ocean - Concentric Joint Venture

Landfill Gas Monitoring -Field Measurement Recording Sheet

Name of site:

13/WSD/16 - Mainlaying in Tseung Kwan O

Date of measurement:

Sampling equipment used:	Dates calibrated
PGM-2500 (QRAE 3)	18 Oct 2018

Sample location	Date of measurement	Sampling time	Monitoring wells / Surface Gas Emission							
			Weather condition	Balance gas (%)	Flammable gas (methane %)	Carbon dioxide (%)	Oxygen (%)	Temp (°C) / Pressure (mbar)	Remark Depth (m)	
CHA OITEO	16/2/2019	0800	Fine	: 0	0	С	20-9	24/	4	
	16/2/2019	[300	Tine	0	0	0	20-9	24/	4	
CHA 07+20	16/2/2019	0830	7-ine	Ũ	0	C	20-9	24/	3-3	
	16/2/2019	1330	Fire	1 0	0	0	20.9	24/	3.3	
CHA 12+50	16/2/2019	0900	Tine	0	0	0	70-9	24/	2	
	16/2/2019		Trine	l <i>0</i>	0	0	70-9	24/	2	
CH/4 13+70	16/2/2019	0930	Fine	0	0	0	20-9	24/	1.5	
<u> </u>	16/2/2019		Fire	0	0	0	20.9	24/	1.5	
137	16/2/2019		Fixe	0	0	0	70:9	24/	1.7	
	16/2/2019	1500	Fine	0	0	0	70.01	24/	1-7	
								<u> </u>	1	
								/	1	
							ļ	1 /	. 	

Name & Designation

Signature

Date

Field Operator:

Kenneth LAU (Safety Officer)

gn 16/2/2019

Laboratory Staff:

Checked by:

ENVIRONMENTAL RESOURCES MANAGEMENT



Contract no. 13/WSD/16
Mainlaying in Tseung Kwan O
Penta-Ocean - Concentric Joint Venture

Landfill Gas Monitoring -Field Measurement Recording Sheet

Name of site:

13/WSD/16 - Mainlaying in Tseung Kwan O

Date of measurement:

Sampling equipment used:	Dates calibrated
PGM-2500 (QRAE 3)	18 Oct 2018

Sample location	Date of measurement	Sampling time	Monitoring wells / Surface Gas Emission							
		:	Weather condition	Balance gas (%)	Flammable gas (methane %)	Carbon dioxide (%)	Oxygen (%)	Temp (°C) / Pressure (mbar)	Remark Depth (m)	
CHA 01-50	15/2/2019	0800	Fine	0	0	Ü	20-9	19/1021	4	
	15/2/2019	: 1300	Fire	0	0	ð	20-9	19/1020	4	
CHA 07+20	15/2/2019	U 830	Fine	3	0	0	20-9	19/1021	3.3	
	15/2/2019	1330	Fine	0	Ö	. 0	70.9	19/1020	3.3	
CHA 12+50	15/2/2019	0900	Fine	.0	0	0	20-9	19/1022	2	
	15/2/2019	1400	Fine	0	0	0	20.9	19/1019	2	
CHA 13+70	15/2/2019	0930	1 Fine	0	. 0	0	70.9	19/1022	1.5	
	15/2/2019	1430	Fixe	0	0	0	20.9	19/1019	1.5	
(37	15/2/2019	1000	Fine	0	0	0	20-9	19/1022	1.7	
i	:5/2/2019	1500	Tine	0	0	Ō	20.9	19/1019	1.7	
						i		1		
			:					/	1	
								1		

Name & Designation

Signature

Date

Field Operator:

Kenneth LAU (Safety Officer)

yn

15/2/2019

Laboratory Staff:

Checked by:

Environmental Resources Management



Contract no. 13/WSD/16 Mainlaying in Tseung Kwan O Penta-Ocean - Concentric Joint Venture

Landfill Gas Monitoring -Field Measurement Recording Sheet

Name of site:

13/WSD/16 - Mainlaying in Tseung Kwan O

Date of measurement:

Sampling equipment used:	Dates calibrated				
PGM-2500 (QRAE 3)	18 Oct 2018				

Sample location	Date of measurement	Sampling time	Monitoring wells / Surface Gas Emission							
			Weather condition	Balance gas (%)	Flammable gas (methane %)	Carbon dioxide (%)	Oxygen (%)	Temp (°C) / Pressure (mbar)	Remark Depth (m)	
CHA OLTEO	14/2/2019	0805	Fine	0	0	0	20-9	22/1022	4	
	14/2/2019	1300	Tine	0	0	0.	20-9	22/1020	4	
CHA 07+20	14/2/2019	0830	Tine	0	0	0	20.9	22/1022	33	
	14/2/2019	1330	Fix	0	0	0	70.9	22/1020	3.3	
CHA 12+50	14/2/2019	0900	7-17-0	1 . 0	0	0	20.9	22/1022	2	
	14/2/2019	1400	Fine	1 0	0	0	20.9	22/ 1019	2_	
CH/4 13+70	14/2/2019	0930	Fine	0	0	O O	70.9	22/1022	1.5	
	14/2/2019		Tine	0	0	Ď.	20-9	22/ 1019	1-5	
137	14/2/2019	1000	Time	0	. 0	0	20.9	22/1022	1-7	
	14/2/2019	1500	Fine	0	٥. ا	0	20.9	22/1019	1-7	
							,	/		
·				i				/		
				!				/		
				!				/	7.175	

Name & Designation

<u>Date</u>

Field Operator:

Kenneth LAU (Safety Officer)

1-

Signature

19/2/2019

Laboratory Staff:

Checked by:

ENVIRONMENTAL RESOURCES MANAGEMENT



Contract no. 13/WSD/16 Mainlaying in Tseung Kwan O Penta-Ocean - Concentric Joint Venture

Landfill Gas Monitoring –Field Measurement Recording Sheet

Name of site:

13/WSD/16 - Mainlaying in Tseung Kwan O

Date of measurement:

Sampling equipment used:	Dates calibrated
PGM-2500 (QRAE 3)	18 Oct 2018

Sample location	Date of measurement		Sampling time	Monitoring wells / Surface Gas Emission							
			Weather condition	Balance gas (%)	Flammable gas (methane %)	Carbon dioxide (%)	Oxygen (%)	Temp (°C) /	Remark Depth (m)		
CHA DITEO	13/2/2019	0800	Fine	Ð	0	. 0	20-9	20/1023	4		
	13/2/2019	1300	Fine	0	0	0	7.9-9	20/1021	4		
CHA 07+20	13/2/2019	0830	Fine	0	0	<i>Q</i> .	20-9	20/1023	3.3		
	13/2/2019	1,330	Fine	D	0	0	20-9	20/1021	33		
CHA 12 +50	13/2/2014	ပရိတ	Fine	i i	Ü	0	20.9	20/1023	- 2		
	13/2/2019	1400	Fine	0	0	0	20.9	20/1020	7		
CHA 13+70	13/2/2019		Fine	0	0	0	70-9	20/1023	1-5		
·	13/2/2019	1430	Fire	0	S	0	20-9	20/1020	1.5		
137	13/2/2019	1000	Fine		Ü	0	20-9	20/1023	1 - 7		
	13/2/2019	1500	Fins	0	0	Ò	70.9	20/1020	1-7		
		:					,	/			
				<u> </u>			1	1			

Name & Designation

Signature

Date

Field Operator:

Kenneth LAU (Safety Officer)

Syn

13/2/2019

Laboratory Staff:

Checked by:

ENVIRONMENTAL RESCURCES MANAGEMENT

ENVIRONMENTAL PROTECTION DEPARTMENT

13



Contract no. 13/WSD/16
Mainlaying in Tseung Kwan O
Penta-Ocean - Concentric Joint Venture

Landfill Gas Monitoring -Field Measurement Recording Sheet

Name of site:

13/WSD/16 - Mainlaying in Tseung Kwan O

Date of measurement:

Sampling equipment used:	Dates calibrated
PGM-2500 (QRAE 3)	18 Oct 2018

Sample location	Date of measurement	Sampling time	Monitoring wells / Surface Gas Emission						
			Weather condition	Balance gas (%)	Flammable gas (methane %)	Carbon dioxide (%)	Oxygen (%)	Temp (°C) / Pressure (mbar)	Remark Depth (m)
CHA OLTSO	12/2/2019	0800	Fine	<i>O</i>	D.	0	20-9	20/1025	4
	12/2/2019	1300	Fine	0	Ö	0	20.9	20/1023	4
CHA 07+20	12/2/2019	0530	Fine	0	0	Ð	20-9	20/1025	3.3
	12/2/2019	1330	Fine	D D	0	0	70.9	20 / 1023	3.3
CHA 12+50	12/2/2014	०२००	Fina	. 0	0	0	20.9	20/1025	
	12/2/2019	1400	Fine		0	0	20.7	20 / 1023	2_
CHA 13+70	12/2/2019	0-930	Tine	0	C	0	20-9	20/1025	1.5
	12/2/2019	1430	Tine	0	0	0	20-9	20 / 1023	1.5
137	12/2/2019	1000	Fire	Ø	0	0	20.9	20/1026	7.7
	12/2/2019	1500	Fine	0	Ô	0	20-7	20 / 1023	1.7
								/	
							1	1 7	

Name & Designation

Signature

Date

Field Operator:

Kenneth LAU (Safety Officer)

n 12/2/2019

Laboratory Staff:

Checked by:

ENVIONMENTAL RESOURCES MANAGEMENT



Contract no. 13/WSD/16 Mainlaying in Tseung Kwan O Penta-Ocean - Concentric Joint Venture

Landfill Gas Monitoring -Field Measurement Recording Sheet

Name of site:

13/WSD/16 - Mainlaying in Tseung Kwan O

Date of measurement:

Sampling equipment used:	Dates calibrated
PGM-2500 (QRAE 3)	18 Oct 2018
	- 100 10

Sample location	Date of measurement	Sampling time							
			Weather condition	Balance gas (%)	Flammable gas (methane %)	Carbon dioxide (%)	Oxygen (%)	Temp (°C) / Pressure (mbar)	Remark Depth (m)
CHA DITEO	11/2/2019	0800	Tine	Û	(2	0	20-9	18/1025	4
	11/2/2019	1300	Fine	D	0	0	20-9	18/1024	4
CHA 07+20	11/2/2019	0830	Fine	0	0	0	20.9	18/1025	100 inm
	51/2/2019	1330	Fine	0	0	Ö	20-9	18/1024	100 mm
CHA 12+50	11/2/2014	0900	Fine	0	0	3	70.9	18/1025	2
	11/2/2019	1400	Fine	0 1	0	0	20.9	18/ 1023	2
CHA 13+70	11/2/2019	0930	Tive	U	0	0	20.9	18/1025	1.5
	xi /2/2019	1430	Fire	1 0	0	0	20.9	18/1023	1.5
137	11/2/2019	1000	Fine		Ĵ		20.9	18/1026	1.7
	11/2/2019	1500	Fine		. 0	0	20.9	18/1023	1.7
				:				/	
						1		1. /	
			1			1		. /	

Name & Designation

Signature

Date

Field Operator:

Kenneth LAU (Safety Officer)

~ [1/2/2019

Laboratory Staff:

Checked by:

ENVIRONMENTAL RESOURCES MANAGEMENT



Contract no. 13/WSD/16 Mainlaying in Tseung Kwan O Penta-Ocean - Concentric Joint Venture

Landfill Gas Monitoring -Field Measurement Recording Sheet

Name of site:

13/WSD/16 - Mainlaying in Tseung Kwan O

Date of measurement:

Sampling equipment used:	Dates calibrated
PGM-2500 (QRAE 3)	18 Oct 2018
	·

Sample location	Date of measurement	Sampling time	Monitoring wells / Surface Gas Emission						
			Weather condition	Balance gas (%)	Flammable gas (methane %)	Carbon dioxide (%)	Oxygen (%)	Temp (°C) / Pressure (mbar)	Remark Depth (m)
CHA OLTSO	2/2/2019	0800	Fine	Û	0	0	20-9	19/1020	4
	2/2/2019	1300	Fine	0	0	0	20-9	19/1018	4
CHA 07+20	2/2/2019	2830	Time	O	0	0	22-9	19/1020	100 mm
	2/2/2019	1330	Fine	0	0	0	20-9	19/1018	icomm
CHA 12+50	2/2/2014	0900	Fine	Ů.	0	0	20-9	19/1020	2_
	2/2/2019	1400	Fine	0	O	0	20-9	19/ 4017	2
(11/4 13+70	3/2/2019	0930	Fine	D	0	0	20.9	19/1020	1.5
	2/2/2019		Fine	0	0	()	20-9	19/1017	1.5
137	7/2/2019		Tine	Ü	O.	Q	20-9	19/1020	1.7
	2/2/2019	:500	Fine	0	O	<i>I</i>	20-9	19/1017	1.7
								/	
								/	
			}					/	

Name & Designation

Signature

Date

Field Operator:

Kenneth LAU (Safety Officer)

yn

2-12/2019

Laboratory Staff:

Checked by:

ENVIRONMENTAL RESOURCES MANAGEMENT



Contract no. 13/WSD/16 Mainlaying in Tseung Kwan O Penta-Ocean - Concentric Joint Venture

Landfill Gas Monitoring -Field Measurement Recording Sheet

Name of site:

13/WSD/16 - Mainlaying in Tseung Kwan O

Date of measurement:

Sampling equipment used:	Dates calibrated
PGM-2500 (QRAE 3)	18 Oct 2018

Sample location	Date of measurement	Sampling time	Monitoring wells / Surface Gas Emission						
			Weather condition	Balance gas (%)	Flammable gas (methane %)	Carbon dioxide (%)	Oxygen (%)	Temp (°C) / Pressure (mbar)	Remark Depth (m)
CHA OITSO	1/2/2019	0800	Fine	0	0	0	20.9	17/1023	4
	1/2/2019	1300	I ; ne	0	0	0	20-9	17/1023	4
CHA 07+20	1/2/2019	08.30	Fine	0	0	0	20-9	17/1023	100 mm
	1/2/2019		Fine	0	0	0	70-9	17/1023	100 mm
CHA 12+50	1/2/2014	0900	Fine		0	0	20.9	17/1024	2
	1/2/2019	1400	Tine	0	0	0	20.9	17/ 1022	2
CHA 13+70	1/2/2019	0930	Fine	0	0	0	20.9	17/1024	1.5
	1/2/2019	1430	Fine_	0	0	0	209	17/1022	1.5
(3.7	1/2/2019	1000	Fire	0	0	0	20-9	17/1024	1-7
	1/2/2019	1500	Fine			0	20.9	17/1022	1-7
			:					· /	
				!				/	
			1	<u> </u>				/	
				:				/	

Name & Designation

Kenneth LAU (Safety Officer)

1/2/2019

Field Operator: Laboratory Staff:

Checked by:

ENVIRONMENTAL RESOURCES MANAGEMENT

ENVIRONMENTAL PROTECTION DEPARTMENT

13



Appendix J

Complaint Log and Regulatory Compliance Proforma



Statistical Summary of Environmental Complaints

Reporting Period	Environmental Complaint Statistics							
Frequency		Cumulative	Complaint Nature					
1 Feb 2019- 28 Feb 2019	0	0	N/A					

Statistical Summary of Environmental Summons

Reporting Period	Environmental Summons Statistics						
	Frequency	Cumulative	Details				
1 Feb 2019- 28 Feb 2019	0	0	N/A				

Statistical Summary of Environmental Prosecution

Reporting Period								
	Frequency	Cumulative	Details					
1 Feb 2019- 28 Feb 2019	0	0	N/A					



Appendix K

Site Inspection Proforma





Unit 1908, Nos. 301-305 Castle Peak Road, Kwai Chung, N.T. O: 2333-6823 | F: 2333-1316 | E: general@acuityhk.com | www.acuityhk.com

Contract no. 13/WSD/16 Mainlaying in Tseung Kwan O

WEEKLY ENVIRONMENTAL INSPECTION CHECKLIST 4 Feb, 2019 Contractor: Tony Tany 10 = 60a.n Inspection Time Weather Condition LLitc Photo/Remarks 0.00 General 0.01 Is the current Environmental Permit displayed conspicuously at all vehicle site entrances/exits for public's information at any time? 0.02 Is ET Leader's log-book kept readily available for inspections? 1.00 Construction Dust 1.01 Are dusty materials, such as excavated materials, building debris and construction materials, and exposed earth surface properly covered to prevent dust emission? 1.02 Are screenings, enclosures, water spraying or vacuum cleaning devices provided to dusty construction works for dust suppression? 1.03 Are fumes or smoke emitting plants or construction activities shielded by a screen? 1.04 Are wheel-washing facilities with high-pressure water jets provided at all site exits? 1.05 Is wheel-washing provided to all vehicles leaving the site? 1.06 Are road section near the site exit free from dusty material? 1.07 Are all main haul roads inside the site paved or sprayed with water to minimize dust emission during vehicle movement? 1.08 Are water spraying provided immediately prior to any loading or transfer of dusty materials? 1.09 Are covers provided to all dump trucks carrying dusty materials when entering and eaving the site? 1.10 Are the working areas for uprooting of trees, shrubs, or vegetation or the removal of boulders, poles, pillars sprayed with water to maintain the entire surface wet? 1.11 Is exposed earth properly treated within six months after the last construction activity on site? 1.12 Does the operation of plants on site free form dark smoke emission?

Page 1 of 6





Unit 1908, Nos. 301-305 Castle Peak Road, Kwai Chung, N.T. O: 2333-6823 | F: 2333-1316 | E: general@acuityhk.com | www.acuityhk.com

	Contract no. 13/WSD/16 Mainlaying in Ts	eung Kwa	in O		
		N/A	Yes	No	Photo/Remarks
1.13	Are vehicles travelling at speed not exceeding 15km/hr within the site?			П	
		Ш	\ <u>\\\\\\\\\\\\\\\\\\\\\\\\\\\\\\\\\\\\</u>		-
1.14	Are stock of more than 20 bags of cement or day PFA covered or sheltered on top and 3 sides?				
1.15	Are de-bagging, batching and mixing processes of bagged cement carried out in sheltered areas?		П	П	
1.16	Are hoarding of at least 2.4m high provided along the site boundary adjoining areas		_		
1.15	accessible by the public?	V		Ш	
1.17	is open burning prohibited?		V		
2.00	Construction Noise (Airborne)				
2.01	Are quiet plants adopted on site?				
2.02	Are the PMEs operating on site well-maintained to minimize the generation of excessive				2
	niose?	Ш	V	Ш	-
2.03	Are plants throitled down or turned off when not in use?			П	
		ш		\square	
2.04	Are the plants known to emit noise strongly in one direction oriented to face away from NSRs?		V		
2.05	Are moveable barriers provided to screen NSRs from plant or noisy operations?				*
2.03	vice inoveaure barriers provided to screen is six short prant or noisy operations?				
2.06	Are silencers, mufilers and enclosures provided to plants?	\Box			·
2.07	Are the hoods, cover panels and inspection hatches of PMEs closed during operation?		V		
2.08	Are purposely-built site hoarding construction with appropriate materials provided along the site boundary?				
2.09	Are noisy operation properly scheduled to minimize exposure and cumulative impacts to				
2.00	nearby sensitive receivers?	Ш			
2.10	Are valid noise emission label(s) affixed to all hand-held breakers operating on site?				
2.11	Are valid noise emission label(s) affixed to all air compressors operating on site?				
2.12	Are all construction noise permit(s) applied for percussive piling work?		V		8
2.13	Are construction noise permit(s) applied for general construction works during restricted			П	W
	hours?			Ш	-
2.14	Are valid construction noise permit(s) displayed at all vehicular exits?		V		0
3.00	Water Quality				
3.01	is effluent discharge license obtained for wastewater discharge from site?		V		
3.02	is effluent discharged according to the effluent discharge license?	V			
3.03	Is wastewater discharge from site properly treated prior to discharge?			$\overline{}$	

Page 2 of 6







Unit 1908, Nos. 301-305 Castle Peak Road, Kwai Chung, N.T. O: 2333-6823 | F: 2333-1316 | E: general@acuityhk.com | www.acuityhk.com

	Contract no. 13/WSD/16 Mainlaying in Is	eung Kwa	n O		
		N/A	Yes	No	Photo/Remarks
3.04	Are perimeter channels provided to intercept storm runoff from outside the site?		V		
3.05	Are sand/silt removal facilities such as sand/silt traps and sediment basins provided to				
	remove sand/silt particles from runoff?		V		4
3.06	Is surface runoff diverted to sedimentation facilities?		V		4
3.07	Is the drainage system properly maintained?				_
3.08	Are construction works carefully programmed to minimize soil excavation works during rainy seasons?				
3.09	Are exposed soil surface protected by paving as soon as possible to reduce the potential of			$\overline{}$	
	soil erosion?			Ш	
3.10	Are temporary access roads protected by crushed gravel?				
3.11	Are exposed slope surface properly protected?				-
3.12	Is trench excavation avoided in the wet season as far as practicable, or if necessary, backfilled in short sections after excavation?		\checkmark		
3.13	Are open stockpiles of construction materials on site covered by tarpaulin or similar fabric during construction?				
3.14	Is runoff from wheel-washing facilities avoided?				-
3.15	ls oil leakage or spillage prevented?		V		1
	Are there any measures to prevent the release of oil and grease into the storm drainage system?				
3.17	Are the oil interceptors/ grease traps properly maintained?		V		
	Are debris and rubbish generated on site collected, handled and disposed of properly to avoid them entering the streams?		V		
	Are all fuel tanks and storage areas provided with locks and be sited on scaled areas, within bunds of capacity equal to 110% of the storage capacity of the largest tank?				
3.20	Are tanks, containers, storage area bunded and the locations locked as far as possible from the sensitive watercourse and stormwater drains?		V		
3.21	Are sufficient chemical toilets provided on site to handle sewage from construction work force?		V		
3.22	Are sewage disposal and toilet maintenance of the portable chemical toilets provided by the licensed contractors?		<u>/</u>		
3.23	Is concrete washing water properly collected and treated prior to discharge?		V		
4.00	Waste Management				
190000000	is a trip-ticket system implemented to monitor the disposal of C&D and solid wastes at public filling facilities and landfills?		\checkmark		

Page 3 of 6





Unit 1908, Nos. 301-305 Castle Peak Road, Kwai Chung, N.T. 0: 2333-6823 | F: 2333-1316 | E: general@acuityhk.com | www.acuityhk.com

	Sustainability 0: 2333-0823 F: 2333-1316 E: gener	alevacuityni	k.com į v	ww.acui	tynk.com
	Contract no. 13/WSD/16 Mainlaying in Ts				
		N/A	Yes	No	Photo/Remarks
4.02	Is a recording system implemented to record the amount of wastes generated, recycled and	П			
4.03	disposed of?	ш		<u> </u>	(
4.03	IS the Contractor registered as a chemical waste producer?				
4.04	Are chemical waste separated from other waste and collected by a licensed chemical waste collector?				r
4.05	Are trip tickets for chemical waste disposal available for inspection?				0
4.06	is chemical waste reused and recycled on site as far as practicable?				
4.07	Are all containers for chemical waste properly labelled?		V		
4.08	is chemical waste storage area used solely for storage of chemical waste and properly labelled?				
4.09	Are incompatible chemical wastes stored in different areas?				
4.10	Is the chemical waste storage area enclosed on at least 3 sides and adequately ventilated?		V		Y
4.11	is an impermeable floor and bunding, of capacity to accommodate 110% of the volume of the largest container or of 20% by volume of the chemical waste stored in that area, whichever is the greatest, provide?		V		1
4.12	Are a routine cleaning and maintenance programme implemented for drainage systems, sump pits, and oil interceptors?				
4.13	Are sufficient general refuse disposal/collection points provided on site?				
4.14	ls general refuse disposed of properly and regularly?				
4.15	Are appropriate measures adopted to minimize windblown litter and dust during transportation of waste?				
4.16	Are individual collectors for aluminum cans, plastic bottles and packaging material and office paper provided to encourage waste segregation?		V		
4.17	Are C&D wastes sorted on site ^a		\checkmark		
4.18	Are C&D waste disposed of properly?		V		7
4.19	Are unused C&D materials or chemicals recycled or reused to reduce the quantity of waste?	\checkmark			
4.20	Are public fill and C&D waste reuse on site as far as practicable to avoid disposal off-site?	V			-
4.21	Are the construction materials stored properly to minimize the potential for damage or contamination?		V		
4 22	to domination the second and delice while Miles while Miles			(West 1970 - 1970)	

Page 4 of 6







Unit 1908, Nos. 301-305 Castle Peak Road, Kwai Chung, N.T. C: 2333-6823 | F: 2333-1316 | E: general@acuityhk.com | www.acuityhk.com

Contract no. 13/WSD/16 Mainlaying in Tseung Kwan O Photo/Remarks 5.00 Landscape and Visual 5.01 Are Is site hoarding provided? 5.02 Are vegetation disturbance minimized or soil protected to reduce potential soil erosion? 5.03 Is construction light oriented away from the sensitive receivers? 5.04 Is grass hydroseeding provided to slopes as soon as the completion of works? 5.05 Are damages to trees outside site boundary due construction works avoided? 5.06 Is excavation works carried out manually instead of machinery operation within 2.5m vicinity o any preserved trees? Are the retained and transplanted tree(s) properly protected and in good conditions? 5.08 Are surgery works carried out for damaged trees? 6.00 Ecology 6.01 Is site runoff properly treated to prevent any silly runoff? 6.02 Are silt trap installed and well-maintained? 6.03 Are stockpiles properly covered to avoid generating silty runoff? 6.04 Are construction works restricted to works area which are clearly defined? V 7.00 Overall 7.01 Is the EM&A properly implemented in general?

Page 5 of 6



Page 6 of 6



Acuity Sustainability Consulting Limited

Unit 1908, Nos. 301-305 Castle Peak Road, Kwai Chung, N.T. O: 2333-6823 | F: 2333-1316 | E: general@acuityhk.com | www.acuityhk.com

Contract no. 13/WSD/16 Mainlaying in Tseung Kwan O

_			1001 44 9990			
Rem	nark / Follow up of Obser	rvation(s) and Non-complia	ance(s) of Last Weekly Site I	nspection:		
	Reminder	=				
		1	e place alor	,		250 2 4 000000
	(1) sand ba	gs should b	e place alon	ng the	working	aver.
		Ē.				
-	Signatures:					
	ET	Contractor's	Project Manager's	IEC's		
	Representative	Representative	Representative	Representative		
	Charge A		M	01		
	(Name: Karen)	(Name: (vry Tay)	(Name: JONE) MEISHAN	(.Name:	· L	
	J					
(st	poma 1470					
	UHA 7+20					
31.	CAA 1250					
4th	MA 1350					
	forting.					
	1					





Unit 1908, Nos. 301-305 Castle Peak Road, Kwai Chung, N.T. O: 2333-6823 | F: 2333-1316 | E: general@acuityhk.com | www.acuityhk.com

Contract no. 13/WSD/16 Mainlaying in Tseung Kwan O

WEEKLY ENVIRONMENTAL INSPECTION CHECKLIST

	on Date: 4/2/2019 Inspected by: ET: KALTO YAN Contractor Tony Tark	PM: _	K.F. TX	ny	
Weathe	- V				
Conditi		Sto	rm _	Hazy	
Тетре		te Lov	w		
Wind	taim Light Breeze Strong				**
					**
		N/A	Yes	No	Photo/Remarks
0.00	General		000		
	Is the current Environmental Permit displayed conspicuously at all vehicle site entrances/exits for public's information at any time?		V		-
0.02	Is ET Leader's log-book kept readily available for inspections?		_	_	
	, , , , , , , , , , , , , , , , , , , ,		V		
1.00	Construction Dust		/		
	Are dusty materials, such as excavated materials, building debris and construction materials, and exposed earth surface properly covered to prevent dust emission?		V		
	Are screenings, enclosures, water spraying or vacuum cleaning devices provided to dusty				
	construction works for dust suppression?		$\sqrt{}$		
1.03	Are fumes or smoke emitting plants or construction activities shielded by a screen?	V			
1.04	Are wheel-washing facilities with high-pressure water jets provided at all site exits?		V		
1.05	ls wheel-washing provided to all vehicles leaving the site?				
1.06	Are road section near the site exit free from dusty material?		V		
	Are all main had roads inside the site paved or sprayed with water to minimize dust emission during vehicle movement?		$\sqrt{}$		
-9-0-	Are water spraying provided immediately prior to any loading or transfer of dusty				
	materials?		V		
	Are covers provided to all dump trucks carrying dusty materials when entering and leaving the site?	10	V		
1.10	Are the working areas for uprooting of trees, shrubs, or vegetation or the removal of	<u> </u>			
	boulders, poles, pillars sprayed with water to maintain the entire surface wet?	·/		Ш	
	Is exposed earth properly treated within six months after the last construction activity on site?		V		
1,12	Does the operation of plants on site free form dark smoke emission?		\checkmark		

Page 1 of 6





Urit 1908, Nos. 301-305 Castle Peak Road, Kwai Chung, N.T. O: 2333-6823 | F: 2333-1316 | E: general@acuityhk.com | www.acuityhk.com

	Contract no. 13/WSD/16 Mainlaying in Ts	eung Kwa	an O		
		N/A	Yes	No	Photo/Remarks
1.13	Are vehicles travelling at speed not exceeding 15km/hr within the site?		$\sqrt{}$		
1.14	Are stock of more than 20 bags of cement or day PFA covered or sheltered on top and 3 sides?	V			
1.15	Are de-bagging, batching and mixing processes of bagged cement carried out in sheltered areas?	\checkmark			ÿ <u>. </u>
1.16	Are boarding of at least 2.4m high provided along the site boundary adjoining areas accessible by the public?				
1.17	is open burning prohibited?				
2.00	Construction Noise (Airborne)		8, 0		
2.01	Are quiet plants adopted on site?				
2.02	Are the PMEs operating on site well-maintained to minimize the generation of excessive niose?		\checkmark		
2.03	Are plants throttled down or turned off when not in use?		\checkmark		
2.04	Are the plants known to emit roise strongly in one direction oriented to face away from NSRs?		V		
2.05	Are moveable barriers provided to screen NSRs from plant or noisy operations?	$\sqrt{}$			
2.06	Are silencers, mufflers and enclosures provided to plants?	\checkmark			
2.07	Are the hoods, cover panels and inspection hatches of PMEs closed during operation?		\checkmark		
2.08	Are purposely-built site hoarding construction with appropriate materials provided along the site boundary?	\checkmark			
2.09	Are noisy operation properly scheduled to minimize exposure and cumulative impacts to nearby sensitive receivers?		1		_
2.10	Are valid noise emission label(s) affixed to all hand-held breakers operating on site?		\square		
	Are valid noise emission label(s) affixed to all air compressors operating on site?				
	Are all construction noise permit(s) applied for percussive piling work?		V		
2.13	Are construction noise permit(s) applied for general construction works during restricted hours?		\checkmark		-
2.14	Are valid construction noise permit(s) displayed at all vehicular exits?		/		
3.00	Water Quality				
	Is effluent discharge license obtained for wastewater discharge from site?		\checkmark		
3.02	Is effluent discharged according to the effluent discharge license?				
3.03	Is wastewater discharge from site properly treated prior to discharge?				

Page 2 of 6





Unit 1908, Nos. 301-305 Castle Peak Road, Kwai Chung, N.T. O: 2333-6823 | F: 2333-1316 | E: general@acuityhk.com | www.acuityhk.com

	Contract no. 13/WSD/16 Mainlaying in Ts	eung Kwa	an O		
	, , , ,	N/A	Yes	No	Photo/Remarks
3.04	Are perimeter channels provided to intercept storm runoff from outside the site?		/		observation.3)
3.05	Are sand/silt removal facilities such as sand/silt traps and sediment basins provided to remove sand/silt particles from runoff?		\checkmark		
3.06	is surface runoff diverted to sedimentation facilities?				
3.07	is the drainage system properly maintained?				observation (4)
3.08	Are construction works carefully programmed to minimize soil excavation works during rainy seasons?		\checkmark		
3.09	Are exposed soil surface protected by paving as soon as possible to reduce the potential of soil crosion?		V		
3.10	Are temporary access roads protected by crushed gravel?		\checkmark		
3.11	Are exposed slope surface properly protected?	$\overline{}$			
3.12	Is trench excavation avoided in the wet season as far as practicable, or if necessary, backfilled in short sections after excavation?		V		
3.13	Are open stockpiles of construction materials on site covered by tarpaulin or similar fabric during construction?		\checkmark		
3.14	ls runoff from wheel-washing facilities avoided?		$\sqrt{}$		
3.15	is oil leakage or spillage prevented?		V		observation (2)
3.16	Are there any measures to prevent the release of oil and grease into the storm drainage system?		$\overline{}$		
3.17	Are the oil interceptors/ grease traps properly maintained?				No. of the last of
3.18	Are debris and rubbish generated on site collected, handled and disposed of properly to avoid them entering the streams?				
3.19	Are all fuel tunks and storage areas provided with locks and be sited on scaled areas, within bunds of capacity equal to \10% of the storage capacity of the largest tank?		\checkmark		
3.20	Are tanks, containers, storage area bunded and the locations locked as far as possible from the sensitive watercourse and stormwater drains?		V		
3.21	Are sufficient chemical toilets provided on site to handle sewage from construction work force?				
3.22	Are sewage disposal and toilet maintenance of the portable chemical toilets provided by the licensed contractors?		V		
3.23	ts concrete washing water properly collected and treated prior to discharge?		V		
	Waste Management Is a trip-ticket system implemented to monitor the disposal of C&D and solid wastes at public filling facilities and landfills?				

Page 3 of 6





Unit 1908, Nos. 301-305 Castle Peak Road, Kwai Chung, N.T. O: 2333-6823 | F: 2333-1316 | E: general@acuityhk.com | www.acuitynk.com

Contract no. 13/WSD/16 Mainlaying in Tseung Kwan O

	Contract no. 13/WSD/16 Wainlaying in is	eung Kwa	in O		
		N/A	Yes	No	Photo/Remarks
4.02	is a recording system implemented to record the amount of wastes generated, recycled and disposed of?		V		
4.03	is the Contractor registered as a chemical waste producer?		/		
4.04	Are chemical waste separated from other waste and collected by a licensed chemical waste collector?		$\sqrt{}$		
4.05	Are trip tickets for chemical waste disposal available for inspection?				
4.06	Is chemical waste reused and recycled on site as far as practicable?	V			
4.07	Are all centainers for chemical waste properly labelled?		V		
4.08	is chemical waste storage area used solely for storage of chemical waste and properly labelled?		V		
4.09	Are incompatible chemical wastes stored in different areas?				
4.10	Is the chemical waste storage area enclosed on at least 3 sides and adequately ventilated?		V		
4.11	is an impermeable floor and bunding, of capacity to accommodate 110% of the volume of the largest container or of 20% by volume of the chemical waste stored in that area, whichever is the greatest, provide?		\checkmark		
4.12	Are a routine cleaning and maintenance programme implemented for drainage systems, sump pits, and oil interceptors?		V		observation (b
4.13	Are sufficien: general refuse disposal/collection points provided on site?				
4.14	is general refuse disposed of properly and regularly?		1		observation (b)
4.15	Are appropriate measures adopted to minimize windblown litter and dust during transportation of waste?		\checkmark		-
4.16	Are individual collectors for aluminum cans, plastic bottles and packaging material and office paper provided to encourage waste segregation?				
4.17	Are C&D wastes sorted on site?		\checkmark		-
4.18	Are C&D waste disposed of properly?		\checkmark		
4.19	Are unused C&D materials or chemicals recycled or reused to reduce the quantity of waste?	V			
4.20	Are public fill and C&D waste reuse on site as far as practicable to avoid disposal off-site?	V			
4.21	Are the construction materials stored properly to minimize the potential for damage or contamination?				
4.22	Is a dumping license obtained to deliver public fill to public filling areas?		V		

Page 4 of 6





Unit 1908, Nos. 301-305 Castle Peak Road, Kwai Chung, N.T. O: 2333-6823 | F: 2333-1316 | E: general@acuityhk.com | www.acuitynk.com

Contract no. 13/WSD/16 Mainlaying in Tseung Kwan O Photo/Remarks 5.00 Landscape and Visual 5.01 Are Is site hoarding provided? 5.02 Are vegetation disturbance minimized or soil protected to reduce potential soil erosion? 5.03 Is construction light oriented away from the sensitive receivers? 5.04 Is grass hydroseeding provided to slopes as soon as the completion of works? 5.05 Are damages to trees outside site boundary due construction works avoided? 5.06 Is excavation works carried out manually instead of machinery operation within 2.5m vicinity of any preserved trees? 5.07 Are the retained and transplanted tree(s) properly protected and in good conditions? 5.08 Are surgery works carried out for damaged trees? 6.00 Ecology 6.01 Is site runoff properly treated to prevent any silly runofi? 6.02 Are silt trap installed and well-maintained? 6.03 Are stockpiles properly covered to avoid generating silty runof?? 6.04 Are construction works restricted to works area which are clearly defined? observation (5) 7.00 Overall

Page 5 of 6

1/2

7.01 Is the EM&A properly implemented in general?





Unit 1903, Nos. 301-305 Castle Peak Road, Kwai Chung, N.T. O: 2333-6823 | F: 2333-1316 | E: general@acuityhk.com | www.acuityhk.com

Contract no. 13/WSD/16 Mainlaying in Tseung Kwan O

10 10 20 Mg Mg Mg
Remark / Follow up of Observation(s) and Non-compliance(s) of Last Weekly Site Inspection:
obser vations
(1) Waste was found in water drannel. (Portion F).
(2) Chemical was not properly stored. (Portion F)
13. sand bogs were not put alongtonorking over (CHAI +50)
(3) sand bogs were not put alongtonorking over (CHAI +50) were not blocked. (CH 3-150)
(5) Rual fences moved to passenger road (CH12+30)
(6) Weste was not cleaned CHA (2+50.)
*
Signatures:
ET Contractor's Project Manager's IEC's Representative Representative Representative
(Name: Karner K.) (Name: Topy (Tax)) (Name: Y K KAN/2) (Name:)
ET Contractor's Project Manager's IEC's Representative Representative Representative Karps Van.

Page 6 of 6

14/2.





Unit 1908, Nos. 301-305 Castle Peak Road, Kwai Chung, N.T. O: 2333-6823 | F: 2333-1316 | E: general@acuityhk.com | www.acuityhk.com

Contract no. 13/WSD/16 Mainlaying in Tseung Kwan O

WEEKLY ENVIRONMENTAL INSPECTION CHECKLIST

	ion Date: 21/2/2019 Inspected by: ET Karpo Yan	n PM:	T.K. Ch	ong	
Inspec	ion Time: 0 = D7 Contractor. Only Ving				
Condi			_	—	
		Sto	orm	Hazy	
	erature 4.5 C Humidity High Modern	ate Lo	w		
Wind	Calm Light Breeze Strong				
		N/A	Yes	No	Photo/Remarks
0.00	General				
0.01	is the current Environmental Permit displayed conspicuously at all vehicle site		\Box		
	entrances/exits for public's information at any time?		u	ш	-
0.02	ls ET Leader's log-book kept readily available for inspections?				
		Ш		Ш	
1.00	Construction Dust				
1.01	Are dusty materials, such as excavated materials, building debris and construction		□ }		
	materials, and exposed earth surface properly covered to prevent dust emission?		ЩД		1
1.02	Are screenings, enclosures, water spraying or vacuum cleaning devices provided to dusty				
	construction works for dust suppression?				
				ш	
1.03	Are fumes or smoke emitting plants or construction activities shielded by a screen?				
			\Box		
1.04	Are wheel-washing facilities with high-pressure water jets provided at all site exits?		\Box		
1.05			V	Ш	_
1.05	Is wheel-washing provided to all vehicles leaving the site?		V		
1.06	Are road section near the site exit free from dusty material?		<u> </u>	<u>ш</u>	
					97
1.07	Are all main haul roads inside the site paved or sprayed with water to minimize dust				
	emission during vehicle movement?		V		
	Are water spraying provided immediately prior to any loading or transfer of dusty				
	materials?		V	Ш	
1.09	Are covers provided to all dump trucks carrying dusty materials when entering and				
1.10	eaving the site?		V		o -1
- 1	Are the working areas for uprooting of trees, shrubs, or vegetation or the removal of				
	soulders, poles, pillars sprayed with water to maintain the entire surface wet? Is exposed earth properly treated within six months after the last construction activity on		<u> </u>	Ш	
	site?				
_	Does the operation of plants on site free form dark smoke emission?				
	•		V		

Page 1 of 6





Unit 1908, Nos. 301-305 Castle Peak Road, Kwai Chung, N.T. 0: 2333-6823 | F: 2333-1316 | E: general@acuityhk.com | www.acuityhk.com

	Contract no. 13/WSD/16 Mainlaying in Ts	seung Kwa	an O		
		N/A	Yes	No	Photo/Remarks
1.13	Are vehicles travelling at speed not exceeding 15km/hr within the site?		V		
1.14	Are stock of more than 20 bags of cement or day PFA covered or sheltered on top and 3 sides?				
1.15	Are de-bagging, batching and mixing processes of bagged cement carried out in sheltered areas?				
1.16	Are hoarding of at least 2.4m high provided along the site boundary adjoining areas accessible by the public?				
1.17	is open burning prohibited?		\overline{V}		
2.00	Construction Noise (Airborne)				
2.01	Are quiet plants adopted on site?				
2.02	Are the PMEs operating on site well-maintained to minimize the generation of excessive niose?		\checkmark		
2.03	Are plants throttled down or turned off when not in use?		V		
2.04	Are the plants known to emit noise strongly in one direction oriented to face away from NSRs?				
2.05	Are moveable barriers provided to screen NSRs from plant or noisy operations?				
	Are silencers, mufflers and enclosures provided to plants?	$\sqrt{}$			_
	Are the hoods, cover panels and inspection hatches of PMEs closed during operation?		V		
2.08	Are purposely-built site hearding construction with appropriate materials provided along the site boundary?	$\sqrt{}$			
2.09	Are noisy operation properly scheduled to minimize exposure and cumulative impacts to nearby sensitive receivers?		$\sqrt{}$		
	Are valid noise emission label(s) affixed to all hand-held breakers operating on site?		\square		
	Are valid noise emission label(s) affixed to all air compressors operating on site?				
	Are all construction noise permit(s) applied for percussive piling work?		\checkmark		
	Are construction noise permit(s) applied for general construction works during restricted hours?		V		n
	Are valid construction noise permit(s) displayed at all vehicular exits?				
3.00	Water Quality				
	is effluent discharge license obtained for wastewater discharge from site?		\checkmark		
	is effluent discharged according to the effluent discharge license?				
3.03	s wastewater discharge from site properly treated prior to discharge?		П	П	

Page 2 of 6





Unit 1908, Nos. 301-305 Castle Peak Road, Kwai Chung, N.T. 0: 2333-6823 | F: 2333-1316 | E: general@acuityhk.com | www.acuityhk.com

Contract no. 13/WSD/16 Mainlaying in Tseung Kwan O Photo/Remarks 3.04 Are perimeter channels provided to intercept storm runoff from outside the site? V 3.05 Are sand/silt removal facilities such as sand/silt traps and sediment basins provided to remove sand/silt particles from runoff? 3.06 Is surface runoff diverted to sedimentation facilities? 3.07 Is the drainage system properly maintained? 3.08 Are construction works carefully programmed to minimize soil excavation works during ainy scasons? 3.09 Are exposed soil surface protected by paving as soon as possible to reduce the potential of soil erosion? 3.10 Are temporary access roads protected by crushed gravel? 3.11 Are exposed slope surface properly protected? 3.12 Is trench excavation avoided in the wet season as far as practicable, or if necessary, ackfilled in short sections after excavation? 3.13 Are open stockpiles of construction materials on site covered by tarpaulin or similar fabric during construction? 3.14 Is runoff from wheel-washing facilities avoided? 3.15 Is oil leakage or spillage prevented? 3.16 Are there any measures to prevent the release of oil and grease into the storm drainage system? Are the oil interceptors/ grease traps properly maintained? 3.18 Are debris and rubbish generated on site collected, handled and disposed of properly to observation ub avoid them entering the streams? 3.19 Are all fuel tanks and storage areas provided with locks and be sited on sealed areas, V within bunds of capacity equal to 110% of the storage capacity of the largest tank? Are tanks, containers, storage area bunded and the locations locked as far as possible from the sensitive watercourse and stormwater drains? 3.21 Are sufficient chemical toilets provided on site to handle sewage from construction work 3.22 Are sewage disposal and toilet maintenance of the portable chemical toilets provided by the licensed contractors? s concrete washing water properly collected and treated prior to discharge? 4.00 Waste Management ls a trip-ticket system implemented to monitor the disposal of C&D and solid wastes at public filling facilities and landfills?

Page 3 of 6





Unit 1908, Nos. 301-305 Castle Peak Road, Kwai Chung, N.T. 0: 2333-6823 | F: 2333-1316 | E: general@acuityhk.com | www.acuityhk.com

	Contract no. 13/WSD/16 Mainlaying in Ts	eung Kwa	n O		
		N/A	Yes	No	Photo/Remarks
4.02	is a recording system implemented to record the amount of wastes generated, recycled and disposed of?		\checkmark		
4.03	is the Contractor registered as a chemical waste producer?		V		
4.04	Are chemical waste separated from other waste and collected by a licensed chemical waste collector?		V		
4.05	Are trip tickets for chemical waste disposal available for inspection?	~			
4.06	s chemical waste reused and recycled on site as far as practicable?				
4.07	Are all containers for chemical waste properly labelled?		V		
4.08	is chemical waste storage area used solely for storage of chemical waste and properly labelled?		\overline{V}		
4.09	Are incompatible chemical wastes stored in different areas?		V		8
4.10	Is the chemical waste storage area enclosed on at least 3 s des and adequately ventilated?		V		8
4.11	is an impermeable floor and bunding, of capacity to accommodate [10% of the volume of the largest container or of 20% by volume of the chemical waste stored in that area, whichever is the greatest, provide?				
4.12	Are a routine ceaning and maintenance programme implemented for drainage systems, sump pits, and oil interceptors?		V		
4.13	Are sufficient general refuse disposal/collection points provided on site?		\checkmark		
4.14	ls general refuse disposed of properly and regularly?				0
4.15	Are appropriate measures adopted to minimize windblown litter and dust during transportation of waste?		\checkmark		
4.16	Are individual collectors for aluminum cans, plastic bottles and packaging material and office paper provided to encourage waste segregation?		V		
	Are C&D wastes sorted on site?				
	Are C&D waste disposed of properly?	1			
	Are unused C&D materials or chemicals recycled or reused to reduce the quantity of waste?	V			
	Are public fill and C&D waste reuse on site as far as practicable to avoid disposal off-site?				3
	Are the construction materials stored properly to minimize the potential for damage or contamination?		\checkmark		
4.22	Is a cumping license obtained to deliver public fill to public filling areas?		V		

Page 4 of 6







Unit 1908, Nos. 301-305 Castle Peak Road, Kwai Chung, N.T. O: 2333-6823 | F: 2333-1316 | E: general@acuityhk.com | www.acuityhk.com

Contract no. 13/WSD/16 Mainlaying in Tseung Kwan O Photo/Remarks 5.00 Landscape and Visual 5.01 Are Is site hoarding provided? 5.02 Are vegetation disturbance minimized or soil protected to reduce potential soil crosion? 5.03 Is construction light oriented away from the sensitive receivers? 5.04 is grass hydroseeding provided to slopes as soon as the completion of works? 5.05 Are damages to trees outside site boundary due construction works avoided? 5.06 Is excavation works carried out manually instead of machinery operation within 2.5m vicinity o 5.07 Are the retained and transplanted tree(s) properly protected and in good conditions? 5.08 Are surgery works carried out for damaged trees? 6.00 Ecology 6.01 Is site runoff properly treated to prevent any silly runoff? 6.02 Are silt trap installed and well-maintained? 6.03 Are stockpiles properly covered to avoid generating silty runof?? 6.04 Are construction works restricted to works area which are clearly defined? 7.00 Overall 7.01 Is the EM&A properly implemented in general? $\overline{}$

Page 5 of 6

NIV





Unit 1908, Nos. 301-305 Castle Peak Road, Kwai Chung, N.T. O: 2333-6823 | F: 2333-1316 | E: general@acuityhk.com | www.acuityhk.com

Contract no. 13/WSD/16 Mainlaying in Tseung Kwan O

Remark / Follow up of Observation(s) and Non-compliance(s) of Last Weekly Site Inspection:
observation: d) sands and excavated waste mean the sandbag were not cleaned at 17720
Remir der
(1) sand bags should be placed properly. at A7+20 (2) sands and muds should be cleaned. at A1+50 regularly
Signatures: ET Contractor's Project Manager's IEC's
Representative Representative Representative Karps Yan

1st A 1 +50 2nd A7 +20 3rd AB +50

Page 6 of 6





Unit 1908, Nos. 301-305 Castle Peak Road, Kwai Chung, N.T. O: 2333-6823 | F: 2333-1316 | E: general@acuityhk.com | www.acuityhk.com

Contract no. 13/WSD/16 Mainlaying in Tseung Kwan O

WEEKLY ENVIRONMENTAL INSPECTION CHECKLIST						
	on Date: 17/102/2011 Inspected by: ET: Karen Che Contractor: Tony Tan	PM: _	YM Ch Jacky	an Chon	(-	
Weath		Ų				
Condit	ion Sunny Fine Overcast Drizzle Rain	Stor	rm _	Hazy		
Tempe	rature ZD C Humidity High Moderat	te Lov	v			
Wind	Calm Light Breeze Strong					
	,	N/A	Yes	No	Photo/Remarks	
0.00	General					
0.01	Is the current Environmental Permit displayed conspicuously at all vehicle site		W			
	entrances/exits for public's information at any time?		\ <u></u>			
0.02	Is ET Leader's log-book kept readily available for inspections?		\checkmark			
1.00	Construction Dust				- 1	
1.01	Are dusty materials, such as excavated materials, building debris and construction					
	materials, and exposed earth surface properly covered to prevent dust emission?		ш	Ш		
1.02	Are screenings, enclosures, water spraying or vacuum cleaning devices provided to dusty					
	construction works for dust suppression?					
				ш		
1.03	Are fumes or smoke emitting plants or construction activities shielded by a screen?	,				
			\Box			
			ш	ш		
1.04	Are wheel-washing facilities with high-pressure water jets provided at all site exits?					
	a 80 8 0					
1.05	Is wheel-washing provided to all vehicles leaving the site?		\overline{A}			
1.00	A		Ц,	ш		
1.00	Are road section near the site exit free from dusty material?					
1.07	Are all main haul roads inside the site paved or sprayed with water to minimize dust			$\overline{}$		
	emission during vehicle movement?				-	
1.08	Are water spraying provided immediately prior to any loading or transfer of dusty			\Box		
	materials?				-	
1.09	Are covers provided to all dump trucks carrying dusty materials when entering and					
	leaving the site?		V.	Ш		
1.10	Are the working areas for uprooting of trees, shrubs, or vegetation or the removal of					
	boulders, poles, pillars sprayed with water to maintain the entire surface wet?			Ш		
1.11	Is exposed earth properly treated within six months after the last construction activity on					
1.10	site?		ت	<u> </u>		
1.12	Does the operation of plants on site free form dark smoke emission?				<i>y</i>	
						

Page 1 of 6

Nz





Unit 1908. Nos. 301-305 Castle Peak Road, Kwai Chung, N.T. O: 2333-6823 | F: 2333-1316 | E: genera @acuityhk.com | www.acuityhk.com

Contract no. 13/WSD/16 Mainlaying in Tseung Kwan O Photo/Remarks 1.13 Are vehicles travelling at speed not exceeding 15km/hr within the site? 1.14 Are stock of more than 20 bags of cement or day PFA covered or sheltered on top and 3 1.15 Are de-bagging, batching and mixing processes of bagged cement carried out in sheltered 1.16 Are hoarding of at least 2.4m high provided along the site boundary adjoining areas accessible by the public? 1.17 Is open burning prohibited? 2.00 Construction Noise (Airborne) 2.01 Are quiet plants adopted on site? 2.02 Are the PMEs operating on site well-maintained to minimize the generation of excessive 2.03 Are plants throttled down or turned off when not in use? 2.04 Are the plants known to emit noise strongly in one direction oriented to face away from NSRs? 2.05 Are moveable barriers provided to screen NSRs from plant or noisy operations? 2.06 Are silencers, mufflers and enclosures provided to plants? 2.07 Are the hoods, cover panels and inspection hatches of PMEs closed during operation? 2.08 Are purposely-built site hoarding construction with appropriate materials provided along the site boundary? 2.09 Are noisy operation properly scheduled to minimize exposure and cumulative impacts to earby sensitive receivers? 2.10 Are valid noise emission label(s) affixed to all hand-held breakers operating on site? 2.11 Are valid noise emission label(s) affixed to all air compressors operating on site? 10 2.12 Are all construction noise permit(s) applied for percussive piling work? 2.13 Are construction noise permit(s) applied for general construction works during restricted 2.14 Are valid construction noise permit(s) displayed at all vehicular exits? 3.00 Water Quality 3.01 Is effluent discharge license obtained for wastewater discharge from site? 3.02 is effluent discharged according to the effluent discharge license?

Page 2 of 6

3.03 Is wastewater discharge from site properly treated prior to discharge?





Unit 1908, Nos. 301-305 Castle Peak Road, Kwai Chung, N.T. O: 2333-6823 | F: 2333-1316 | E: general@acuityhk.com www.acuityhk.com

Contract no. 13/WSD/16 Mainlaying in Tseung Kwan O 3.04 Are perimeter channels provided to intercept storm runoff from outside the site? 3.05 Are sand/silt removal facilities such as sand/silt traps and sediment basins provided to emove sand/silt particles from runoff? Is surface runoff diverted to sedimentation facilities? 3.07 Is the drainage system properly maintained? Are construction works carefully programmed to minimize soil excavation works during 3.09 Are exposed soil surface protected by paving as soon as possible to reduce the potential of V 3.10 Are temporary access roads protected by crushed gravel? 3.11 Are exposed slope surface properly protected? 3.12 Is trench excavation avoided in the wet season as far as practicable, or if necessary, backfilled in short sections after excavation? 3.13 Are open stockpiles of construction materials on site covered by tarpaulin or similar fabric luring construction? 3.14 Is runoff from wheel-washing facilities avoided? 3.15 Is oil leakage or spillage prevented? 3.16 Are there any measures to prevent the release of oil and grease into the storm drainage \checkmark 3.17 Are the oil interceptors/ grease traps properly maintained? 3.18 Are debris and rubbish generated on site collected, handled and disposed of properly to Observation do avoid them entering the streams? Are all fuel tanks and storage areas provided with locks and be sited on sealed areas, within bunds of capacity equal to 110% of the storage capacity of the largest tank? 3.20 Are tanks, containers, storage area bunded and the locations locked as far as possible from the sensitive watercourse and stormwater drains? 3.21 Are sufficient chemical toilets provided on site to handle sewage from construction work force? Are sewage disposal and toilet maintenance of the portable chemical toilets provided by the licensed contractors? 3.23 Is concrete washing water properly collected and treated prior to discharge? 4.00 Waste Management 4.01 Is a trip-ticket system implemented to monitor the disposal of C&D and solid wastes at public filling facilities and landfills?

Page 3 of 6





Unit 1908, Nos. 301-3C5 Castle Peak Road, Kwai Chung, N.T. O: 2333-6823 | F: 2333-1316 | E: general@acuityhk.com | www.acui:yhk.com

Contract no. 13/WSD/16 Mainlaying in Tseung Kwan O 4.02 Is a recording system implemented to record the amount of wastes generated, recycled and disposed of? 4.03 Is the Contractor registered as a chemical waste producer? Are chemical waste separated from other waste and collected by a licensed chemical waste V collector? 4.05 Are trip tickets for chemical waste disposal available for inspection? 4.06 Is chemical waste reused and recycled on site as far as practicable? 4.07 Are all containers for chemical waste properly labelled? V 4.08 Is chemical waste storage area used solely for storage of chemical waste and properly labelled? 1 4.09 Are incompatible chemical wastes stored in different areas? 4.10 Is the chemical waste storage area enclosed on at least 3 sides and adequately ventilated? 4.11 Is an impermeable floor and bunding, of capacity to accommodate 110% of the volume of the V largest container or of 20% by volume of the chemical waste stored in that area, whichever is the greatest, provide? 4.12 Are a routine cleaning and maintenance programme implemented for drainage systems, sump pits, and oil interceptors? 4.13 Are sufficient general refuse disposal/collection points provided on site? 4.14 Is general refuse disposed of properly and regularly? 4.15 Are appropriate measures adopted to minimize windblown litter and dust during transportation of waste? 4.16 Are individual collectors for aluminum cans, plastic bottles and packaging material and office aper provided to encourage waste segregation? 4.17 Are C&D wastes sorted on site? / 4.18 Are C&D waste disposed of properly? 4.19 Are unused C&D materials or chemicals recycled or reused to reduce the quantity of waste? 4.20 Are public fill and C&D waste reuse on site as far as practicable to avoid disposal off-site? 4.21 Are the construction materials stored properly to minimize the potential for damage of V contamination? 4.22 Is a dumping license obtained to deliver public fill to public filling areas? V

Page 4 of 6





Unit 1908, Nos. 301-305 Castle Peak Road, Kwai Chung, N.T. O: 2333-6823 | F: 2333-1316 | E: general@acuityhk.com | www.acuityhk.com

Contract no. 13/WSD/16 Mainlaying in Tseung Kwan O

Contract no. 13/WSD/16 Mainlaying in Iseung Kwan O						
		N/A	Yes	No	Photo/Remarks	
5.00	Landscape and Visual					
5.01	Are Is site hoarding provided?	V				
5.02	Are vegetation disturbance minimized or soil protected to reduce potential soil crosion?		t		-	
5.03	is construction light oriented away from the sensitive receivers?		\checkmark		0	
5.04	is grass hydroseeding provided to slopes as soon as the completion of works?	V			7-	
5.05	Are damages to trees outside site boundary due construction works avoided?		\checkmark			
5.06	is excavation works carried out manually instead of machinery operation within 2.5m vicinity of any preserved trees?		V			
5.07	Are the retained and transplanted tree(s) properly protected and in good conditions?	\checkmark			-	
5.08	Are surgery works earned out for damaged trees?	V				
6.00	Ecology					
6.01	Is site runoff properly treated to prevent any silly runoff?		\overline{V}		×-	
6.02	Are silt trap installed and well-maintained?				-	
6.03	Are stockpiles properly covered to avoid generating silty runoff?		V		2	
6.04	Are construction works restricted to works area which are clearly defined?		\checkmark		%	
7.00	Overall					
7.01	Is the EM&A properly implemented in general?		\checkmark			

Page **5** of **6**





Unit 1908, Nos. 301-305 Castle Peak Road, Kwai Chung, N.T. O: 2333-6823 | F: 2333-1316 | E: general@acuityhk.com | www.acuityhk.com

Contract no. 13/WSD/16 Mainlaying in Tseung Kwan O

	SERVICE - ENGINEERING CONTROL	Typodele i to Mariesboggi sin tiele					
feminder. 1) stockpile should be covered with tourpaulin sheet when not The use (b) CHA 7+20							
	i.iCN						
Contractor's	NシD P roject Manager 's	IEC's					
Representative	Representative	Representative					
	Alon,	L					
(Name: Tony Tong)	(Name: YM Chân)	(Name: Incly chop)					
	Contractor's Representative	Contractor's Representative Representative					

0 HA 1 +00 0 HA 7 +20 0 CHA 1 H 100

Page 6 of 6



Appendix L

Proactive Environmental Protection Proforma



Proactive Environmental Protection for the Next Reporting Month

Reporting Period	Activity	Major Environmental Impact	Environmental Mitigation Measure
	Trial pit works to check with the existing utilities	- Construction dust and noise generation	 Dust suppression by regular wetting and water spraying Reduction of noise from equipment and machinery on-site
	 Trial pit works near HK Velodrome and Wan Lung Road near KMB Depot 	- Construction dust and noise generation	 Dust suppression by regular wetting and water spraying Reduction of noise from equipment and machinery on-site
1 Mar 2019 - 31 Mar 2019	• 3 nos. of open-trench between CH. A0+00 to 13+70.	 Construction dust and noise generation from open trenching Waste generation from construction activities 	 Dust suppression by regular wetting and water spraying in the open trench area Reduction of noise from equipment and machinery on-site Sorting and storage of general refuse and construction waste
	Trial pit works of trenchless works at Wan Po Road near CHA 13+70	- Construction dust and noise generation	 Dust suppression by regular wetting and water spraying Reduction of noise from equipment and machinery on-site



Appendix M

Impact Monitoring Schedule of Next Reporting Month



(Blank)