

Water Supplies Department New Works Branch Construction Division 11 Tai Yip Lane Kowloon Bay Kowloon Hong Kong

Your reference:

Our reference: HKWSD201/50/106382

Date: 16 March 2020

Attention: Mr Y M Chan

BY POST

Quotation No.: WQ/17/A071 Independent Environmental Checker for Water Supplies Department – Proposed Desalination Plant in TKO Area 137 for Contract No. 13/WSD/16 Verification of Monthly EM&A Report No.19

We refer to emails of 12, 13 and 16 March 2020 attaching Monthly EM&A Report No.19 for the captioned project prepared by the ET.

We have no further comments and hereby verify the Monthly EM&A Report No.19 in accordance with Clause 3.5 of the Environmental Permit no. EP-503/2015/A.

Should you have any queries regarding the above, please do not hesitate to contact the undersigned or our Mr Francis Lau on 2618 2831.

Yours faithfully ANEWR CONSULTING LIMITED

1es

James Choi Independent Environmental Checker

CPSJ/LHYF/csym







Website: www.acuityhk.com Unit C, 11/F, Ford Glory Plaza, Nos. 37-39 Wing Hong Street, Cheung Sha Wan, Kowloon.

C Tel. Fax

0

Tel. : (852) 2698 6833 Fax.: (852) 2698 9383



Contract No. 13/WSD/16

Mainlaying in Tseung Kwan O

Monthly EM&A Report No.19 (Period from 1 to 29 February 2020)

February 2020 (Rev. 0)

	Prepared by:	Certified by:	
Name	Karen Cheung Jacky Leung		
Position	Environmental Team	onmental Team Environmental Team Leader	
Signature	Q-7.		
Date:	12 March 2020	12 March 2020	



Revision History

0	1 st Submission	12/03/2020
Rev.	DESCRIPTION OF MODIFICATION	DATE



CONTENT

1.	Basic Project Information	1
2.	Noise Monitoring	7
3.	Waste management	. 12
4.	Landfill gas monitoring	. 13
5.	Summary of Monitoring Exceedance, Complaints, Notification of Summ and Prosecutions	
6.	EM&A Site Inspection	. 27
7.	Future Key Issues	. 29
8.	Conclusion and Recommendations	. 31

Appendix A	Construction Programme
Appendix B	Overview of Mainlaying in Tseung Kwan O
Appendix C	Summary of Implementation Status of Environmental Mitigation
Appendix D	Impact Monitoring Schedule of the Reporting Month (Blank)
Appendix E	Noise Monitoring Equipment Calibration Certificate (Blank)
Appendix F	Event/Action Plan for Noise Exceedance
Appendix G	Noise Monitoring Data (Blank)
Appendix H	Waste Flow Table
Appendix I	Landfill Gas Monitoring Equipment Calibration Certificate
Appendix J	Landfill Gas Monitoring Data
Appendix K	Complaint Log and Regulatory Compliance Proforma
Appendix L	Site Inspection Proforma
Appendix M	Proactive Environmental Protection Proforma
Appendix N	Impact Monitoring Schedule of Next Reporting Month (Blank)
Appendix O	Evidence for the Postpone of SSEMC Meeting No. 24 in February 2020



EXECUTIVE SUMMARY

Introduction

- A1. Penta-Ocean Concentric Joint Venture (POCJV) is contracted to carry out the Mainlaying in Tseung Kwan O under Contract No. 13/WSD/16 (hereinafter known as "the Project").
- A2. In accordance with the Environmental Monitoring and Audit (EM&A) Manual for the Project, EM&A works should be carried out by Environmental Team (ET), Acuity Sustainability Consulting Limited (ASCL), during the construction phase of the Project.
- A3. This is the 19th Monthly EM&A Report, prepared by ASCL, for the Project summarizing the monitoring results and audit findings of the EM&A programme at and around Tseung Kwan O (TKO) during the reporting period from 1 February 2020 to 29 February 2020.
- A4. The EM&A programme for this contract has covered environmental monitoring on construction noise level at selected NSRs and Contractor's environmental performance auditing in the aspects of construction dust, construction noise, water quality, waste management, Landscape and Visual and Ecology.

Summary of Main Works Undertaken & Key Mitigation Measures Implemented

Location	Works Conducted in the reporting month		
Portion H of the Project Site	 Liaison with relevant government departments for the mainlaying works in TKO Area 137 was still on-going. Pipes had been laid from CH.C 11+64 (CH.CA 04+24) to CH.C 7+40 (CH.CA 0+00) & CH.CT 0+07 to CH.CT 1+57. Backfilling of trench to the required level from CH.C 11+56 (CH.CA 04+16) to CH.C 7+40 (CH.CA 0+00) was completed. Preparation work for underground utilities diversion at working pit 137A was commenced. Working areas at working Pit 137C and DN900 Chamber were fenced off. Pipe alignment from CH.CT 1+57 to CH.CT 3+65 along access road to desalination plant was pending and subjective to liaison with consultant of Contract No. 13WSD17 and CLP. 		
Portion J of the Project Site	 Ground investigation work at pit F in Landfill Stage 1 was commenced. Inspection pit excavation at an abandoned road near Mau Wu Tsai Village (Po Lam South Road) 		

A5. Key works carried out in this reporting period for the Project included the following:



Location	Works Conducted in the reporting month	
	was completed.	
	TTA implementation at roundabout of Wan Po	
	Road and Po Yap Road was commenced.	
	Sub-base backfilling and compaction of trench	
	was completed at CH.A 07+20.	
	Asphalt pavement for carriageway reinstatement	
	was still pending at CH.A 07+20	
	 Pipes had been laid at CH.A 13+50. 	
	Pipes had been laid on the southern side of the	
	HSV Chamber at CH.A 12+45. Installation of	
	DN900 valve in the chamber was completed	
	except the bolt installation.	
	Working pit excavation to 6m below ground and	
	installation of the 3 rd layer of waling and strut	
	were completed at working Pit B. However,	
	further excavation work has been suspended	
	since 19 February 2020 as waiting for grouting	
	proposal for ground improvement.	
	Sheet pile driving at working Pit A was still	
	in-progress.	
	Underground utilities detection was completed at	
	the cycle track in TKO waterfront promenade and	
	saw cutting on concrete surface at chainage from	
	FCO+62 to FCO+92 was commenced.	
	Two inspection pits excavation at Area B in	
	Landfill Stage 1 was commenced.	

- A6. The major environmental impacts brought by the above construction works include:
 - Construction dust and noise generation from the erection of fencing and gates, ground investigation works, saw cutting of concrete surface, mainlaying of pipes and trial pits works
 - Waste generation from the construction activities
- A7. The key environmental mitigation measures implemented for the Project in this reporting period associated with the above construction works include:
 - Dust suppression by regular wetting and water spraying for the erection of fencing and gates and trial pits works
 - Reduction of noise from equipment and machinery on-site
 - Sorting and storage of general refuse and construction waste



Summary of Exceedance & Investigation & Follow-up

A8. No noise monitoring was conducted in the reporting month due to the overly distant monitoring station from the works location. No project-related exceedance of the Action Level was recorded during the reporting period.

Complaint Handling and Prosecution

- A9. No project-related environmental complaint was received during the reporting period.
- A10. Neither notifications of summons nor prosecution was received for the Project.

Reporting Change

A11. There were no changes to be reported that may affect the on-going EM&A programme.

Summary of Upcoming Key Issues and Key Mitigation Measures

Location	Works Conducting in the next reporting month		
Portion H of the Project Site	 Works Conducting in the next reporting month Further liaison with relevant government department/contractors for the continuation of works in TKO Area 137 will be on-going. Preparation work for construction of DN900 HSV chamber near SENTX (South-East New Territories Landfill Extension) Entrance Gate will be continued. Preparation work for construction and UU diversion of 137 Pit A near the entrance gate of landfill area 137 will be continued. Preparation work for construction of 137 Pit B near SENTX Entrance Gate will be continued. Backfilling of the trench at CH.CT 0+57 to CH.CT 01+57 to the required level will be continued. Trench excavation for further 100m will be continued. Pipe mainlaying will be continued. 		
Portion J of the Project Site	 Preparation of temporary traffic management scheme (TTMS) for coming SLG No.15 meeting scheduled on 24 April 2020. 2 nos. of work fronts implemented as scheduled for the open-trench between CH. A 0+00 to 13+70 		

A12. Key works in March 2020 (the next reporting month) for the Project will include the followings:



Location	Works Conducting in the next reporting month
Location	 Works Conducting in the next reporting month will continue. Pipe jacking at working Pit A, Pit B and Pit C will be continued at CH.A 13+70, CH.A 16+00 and CH.A 19+26. Mainlaying work at Landfill Stage 1's cycle track will be continued. Two inspection pit excavation at Area B in Landfill Stage 1 will be continued. TTA implementation at cycle tract near Hong Kong Velodrome will be continued. Inspection pit's at Roundabout of junction between Wan Po Road and Po Yap Road will be continued for the study of alternative alignment. Inspection pit excavation at Po Lam South Road will be commenced.
	 GI under MTR tunnel upon acceptance by MTR at CH.F1+50 will be continued.

A13. The major environmental impacts brought by the above construction works will include:

- Construction dust and noise generation from GI works, trial pit works, pipes mainlaying and open-trench.
- Waste generation from construction activities
- A14. The key environmental mitigation measures for the Project in the coming reporting period associated with the above construction works will include:
 - Dust suppression by regular wetting and water spraying for trial pit works
 - Reduction of noise from equipment and machinery on-site
 - Sorting and storage of general refuse and construction waste



1. BASIC PROJECT INFORMATION

- 1.1 Background
- 1.1.1 The proposed Desalination Plant at Tseung Kwan O (DPTKO) will produce potable water with an initial capacity of 135 million liters per day (MLD), expandable to an ultimate capacity of 270 MLD in the future to provide a secure and alternative fresh water resource complying with the World Health Organization (WHO) standards. The plant will adopt the Seawater Reverse Osmosis (SWRO) technology, which dominates the market due to its reliability and progressive reduction in cost as the technology advances.
- 1.1.2 Pursuant to the Environmental Impact Assessment Ordinance (EIAO), the Director of Environmental Protection granted the Variation of Environmental Permit (No. EP-503/2015/A) to Water Supplies Department (WSD) for the Project on 26 January 2018.
- 1.1.3 The scope of the Contract may be considered in brief, to consist of the laying of about 10km long 1200mm diameter fresh water mains and the associated works along the alignment of the Project as shown with the overall view in **Appendix B**.



- 1.2 The Reporting Scope
- 1.2.1 This is the 19th Monthly EM&A Report for the Project which summarizes the key findings of the EM&A programme during the reporting period from 1 February 2020 to 29 February 2020.
- 1.3 Project Organization
- 1.3.1 The Project Organization structure for Construction Phase is presented in **Figure 1.1**.

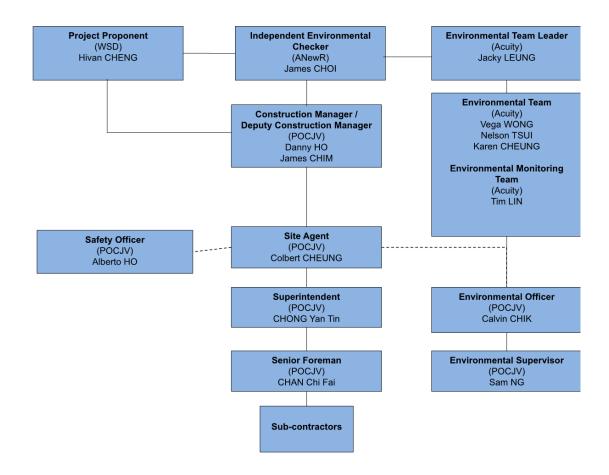


Figure 1.1 Project Organization Chart

1.3.2 Contact details of the key personnel are presented in **Table 1.1** below:



Party	Position	Name	Telephone no.
Penta-Ocean -Concentric Joint Venture	Environmental Officer	Calvin Chik	9863 5630
Acuity Sustainability Consulting Limited	Environmental Team Leader	Jacky Leung	2698 6833
ANewR Consulting Limited	Independent Environmental Checker	James Choi	2618 2831

- 1.4 Summary of Construction Works
- 1.4.1 Details of the major construction works undertaken in this reporting period are shown in Table 1.2 and the construction works locations are shown in Appendix B. The construction programme is presented in Appendix A.

Table 1.2 Summary of the Construction Works Undertaken during theReporting Month

Location of works	Construction works undertaken	Remarks on progress
Portion H of the	 Pipes had been laid from CH.C 11+64 (CH.CA 04+24) to CH.C 7+40 (CH.CA 0+00) & CH.CT 0+07 to CH.CT 1+57. Backfilling of trench to the required level from CH.C 11+56 (CH.CA 04+16) to CH.C 7+40 (CH.CA 0+00). Working areas at working Pit 137C and DN900 Chamber were fenced off. 	Completed
Project Site	 Liaison with relevant government departments for the mainlaying works in TKO Area 137 Preparation work for underground utilities diversion at working pit 137A was commenced. Pipe alignment from CH.CT 1+57 to CH.CT 3+65 along access road to desalination plant was pending and 	In progress



Location of works Construction works undertaken		Remarks on progress
	 subjective to liaison with consultant of Contract No. 13WSD17 and CLP. Inspection pit excavation at an 	
Portion J of the Project Site	 abandoned road near Mau Wu Tsai Village (Po Lam South Road) was completed. Sub-base backfilling and compaction of trench was completed at CH.A 07+20. Pipes had been laid at CH.A 13+50. Pipes had been laid on the southern side of the HSV Chamber at CH.A 12+45. Installation of DN900 valve in the chamber was completed except the bolt installation. Working pit excavation to 6m below ground and installation of the 3rd layer of waling and strut were completed at working Pit B. However, further excavation work has been suspended since 19 February 2020 as waiting for grouting proposal for ground improvement. Underground utilities detection was completed at the cycle track in TKO waterfront promenade and saw cutting on concrete surface at chainage from FCO+62 to FCO+92 was commenced. 	Completed
	 Ground investigation work at pit F in Landfill Stage 1 was commenced. TTA implementation at roundabout of Wan Po Road and Po Yap Road was commenced. Asphalt pavement for 	In progress
	 carriageway reinstatement was still pending at CH.A 07+20. Sheet pile driving at working Pit A was still in-progress. 	



Location of works	Construction works undertaken	Remarks on progress
	• Two inspection pits excavation at Area B in Landfill Stage 1 was commenced.	
	 Saw cutting on concrete surface at chainage from FCO+62 to FCO+92 was commenced at the cycle track in TKO waterfront promenade. 	

- 1.5 Summary of Environmental Status
- 1.5.1 A summary of the valid permits, licences, and or notifications on environmental protection for this Project is presented in **Table 1.3**.

Table 1.3 Summary of the Status of Valid Environmental Licence, Notification,Permit and Documentations

Permit/ Licences/ Notification	Reference	Validity Period	Remarks
Variation of Environmental Permit	EP no.: EP-503/2015/A	Throughout the Contract	-
Notification of Construction Works under the Air Pollution Control (Construction Dust) Regulation (Form NA)	Ref no.: 423775	Throughout the Contract	-
Chemical Waste Producer Registration	WPN: 5213-839-P3287-01	Throughout the Contract	-
Billing Account for Disposal of Construction Waste	A/C no.: 7029491	Throughout the Contract	-
Water Discharge Licence	WT00032336-2018	Until 31 Dec 2023	-
Construction Noise Permit	GW-RE1016-19	Until 29 June 2020	-

1.5.2 The status for all environmental aspects is presented **Table 1.4**.

Table 1.4 Summary of Status for Key Environmental Aspects under the EM&A Manual

Parameters	Status		
	Noise		
The baseline noise monitoring result has been reported in Baselin			
Baseline Monitoring	Monitoring Report and submitted to EPD under VEP Condition 3.4		
Impact Monitoring	On-going		
Waste Management			
Mitigation Measures in Waste			
Monitoring Plan	On-going		
Landfill Gas			



Parameters	Status	
Impact Monitoring	On-going	
Environmental Audit		
Site Inspection	On-going	

- 1.5.3 Other than the EM&A works by ET, regular environmental management meetings were conducted in order to enhance environmental awareness and closely monitor the environmental performance of the contractors.
- 1.5.4 The EM&A programme has been implemented in accordance with the recommendations presented in the approved EIA Report and the EM&A Manual. A summary of implementation status of the environmental mitigation measures for the construction phase of the Project during the reporting period is provided in **Appendix C**.



2. NOISE MONITORING

- 2.1 Monitoring Requirements
- 2.1.1 To ensure no adverse noise impact, noise monitoring is recommended to be carried out within 300m radius from the nearby noise sensitive receivers (NSRs), during construction phase. The NSRs selected as monitoring station are (i) NSR4 – Creative Secondary School, (ii) NSR24 – PLK Laws Foundation College, and (iii) NSR31 – School of Continuing and Professional Studies – CUHK respectively.
- 2.1.2 In accordance with the EM&A Manual, baseline noise level at the noise monitoring stations were established as presented in the Baseline Monitoring Report. Impact noise monitoring will be conducted once per week in the form of 30-minutes measurements Leq, L10 and L90 levels recorded at each monitoring station between 0700 and 1900 hours on normal weekdays.
- 2.1.3 Referring to EM&A manual Section 4.1.2, the impact noise monitoring should be carried out at all the designated monitoring stations when there are project-related construction activities undertaken within a radius of 300m from the monitoring stations.
- 2.1.4 No impact monitoring for noise impact was conducted in the reporting month due to the overly distant monitoring station from the works location, where they were farther than 1 km from the closet monitoring station NSR4 to the works location.
- 2.2 Noise Monitoring Parameters, Time, Frequency
- 2.2.1 Impact noise monitoring will be conducted weekly in the reporting period between 0700-1900 hours on normal weekdays. No construction works were carried out during 1900-0700 hours in all days or any time on Sundays or general holidays during the reporting period.
- 2.2.2 Construction noise level measured in terms of the A-weighted equivalent continuous sound pressure level (LAeq). Leq _{30min} was used as the monitoring parameter for the time period between 0700 and 1900 hours on normal weekdays. **Table 2.1** summarizes the monitoring parameters, frequency and duration of the impact noise monitoring. The monitoring schedule is provided in **Appendix D**.

Time	Frequency	Duration	Parameters
Daytime: 0700-1900 hours	Once per week	$\begin{array}{c} \text{Continuously in} \\ L_{eq \; 5min}/L_{eq \; 30min} \\ (average \; of \; 6 \\ \text{consecutive } L_{eq} \\ \\ 5min) \end{array}$	L _{eq} , L ₁₀ & L ₉₀

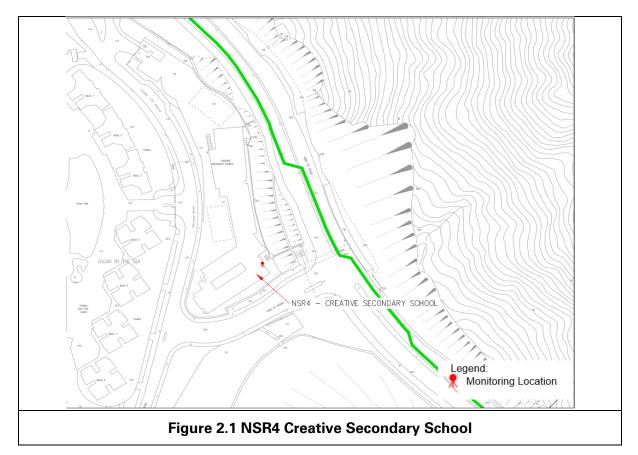
Table 2.1 Noise Monitoring Parameters, Time, Frequency and Duration



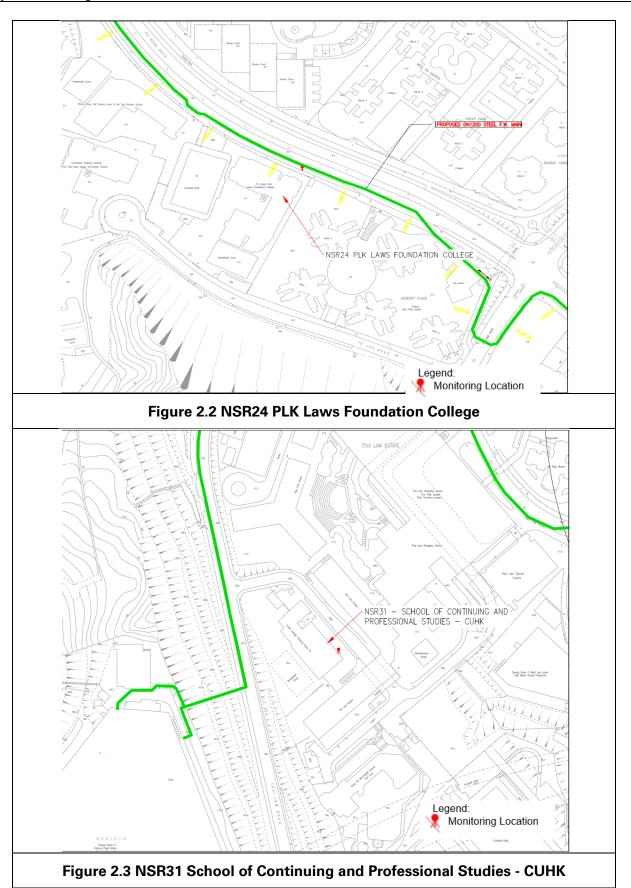
- 2.3 Noise Monitoring Locations
- 2.3.1 The monitoring locations should normally be made at a point 1m from the exterior of the NSRs building façade and be at a position 1.2m above the ground. A correction of +3dB(A) should be made to the free-field measurements.
- 2.3.2 According to the environmental findings detailed in the EIA report and Baseline Monitoring Report, the designated locations for the construction noise monitoring are listed in **Table 2.2** below.

NSR ID	Noise Sensitive Receivers	Monitoring Location	Position
NSR 4	Creative Secondary School	Roof Floor	1 m from facade
NSR 24	PLK Laws Foundation College	Pedestrian Road on Ground Floor	Free-field
NSR 31	School of Continuing and Professional Studies - CUHK	Roof Floor	1 m from facade

2.3.3 Three noise monitoring locations for impact monitoring at the nearby sensitive receivers are shown in **Figure 2.1-2.3**.









- 2.4 Impact Monitoring Methodology
- 2.4.1 Integrated sound level meter shall be used for the noise monitoring. The meter shall be in compliance with the International Electrotechnical Commission Publications 651: 1979 (Type 1) and 804: 1985 (Type 1) specifications. Immediately prior to and following each noise measurement the accuracy of the sound level meter shall be checked using an acoustic calibrator generating a known sound pressure level at a known frequency. Measurements may be accepted as valid only if the calibration level before and after the noise measurements agree to within 1.0 dB(A). Calibration certificates of the instruments used are presented in **Appendix E**. Appendix E is intentionally left blank since no impact monitoring equipment was used in the reporting month.
- 2.4.2 Noise measurements shall not be made in the presence of fog, rain, wind with a steady speed exceeding 5 m/s or wind with gusts exceeding 10 m/s. The wind speed shall be checked with a portable wind speed meter capable of measuring the wind speed in m/s.

Equipment	Brand and Model	Detection Limit
Sound Level Meter	Nti XL2	30-130 dB(A)
Sound Level Meter Calibrator	Rion NC-74	Nil
Pocket Wind Meter	Kestrel 1000 Wind	Nil
Anemometer	Meter	INII

Table 2.3 Impact Noise Monitoring Equipment

2.5 Action and Limit Levels

2.5.1 The Action/Limit Levels in line with the criteria of Practice Note for Professional Persons (ProPECC PN 2/93) "Noise from Construction Activities – Non-statutory Controls" and Technical Memorandum on Environmental Impact Assessment Process issued by HKSAR Environmental Protection Department ["EPD"] under the Environmental Impact Assessment Ordinance, Cap 499, S.16 are presented in **Table 2.4**.

Table 2.4 Action and Limit Levels for Noise

Time Period	Action	Limit (dB(A))
0700-1900 hours on normal weekdays	When one documented complaint is received from any one of the noise sensitive receivers	 70 dB(A) for school and 65 dB(A) during examination period
Notes: (a) Limits specified in th noise, respectively.	e GW-TM and IND-TM for co	nstruction and operation



- 2.5.2 If exceedances were found during noise monitoring, the actions in accordance with the Event and Action Plan shall be carried out according to **Appendix F**.
- 2.6 Monitoring Results and Observations
- 2.6.1 Referring to EM&A manual Section 4.1.2, no impact monitoring for noise impact was conducted in the reporting period.
- 2.6.2 Detailed monitoring results are presented in **Appendix G**. **Appendix G** is intentionally left blank since there is no impact monitoring for noise impact in the reporting month.



3. WASTE MANAGEMENT

3.1 The waste generated from this Project includes inert construction and demolition (C&D) materials, and non-inert C&D materials. Non-inert C&D materials are made up of general refuse, vegetative wastes and recyclable wastes such as plastics and paper/cardboard packaging waste. Steel materials generated from the project are also grouped into non-inert C&D materials as the materials were not disposed of with other inert C&D materials. With reference to relevant handling records and trip tickets of this Project, the quantities of different types of waste generated in the reporting month are summarised in **Table 3.1**. Details of cumulative waste management data are presented as a waste flow table in **Appendix H**.

	Quantity					
			Non-inert C&D Materials			
Reporting period	Inert C&D Materials (in '000m3)	s Waste Others, e.g. Recycled n 3) (in '000kg) General Refuse		l materials		
			disposed at Landfill (in '000m3)	Paper/card board (in '000kg)	Plastics (in ′000kg)	Metals (in '000kg)
Feb-20	0.185	0.000	0.001	0.050	0.000	0.000

Table 3.1 Quantities of waste generated from the Project



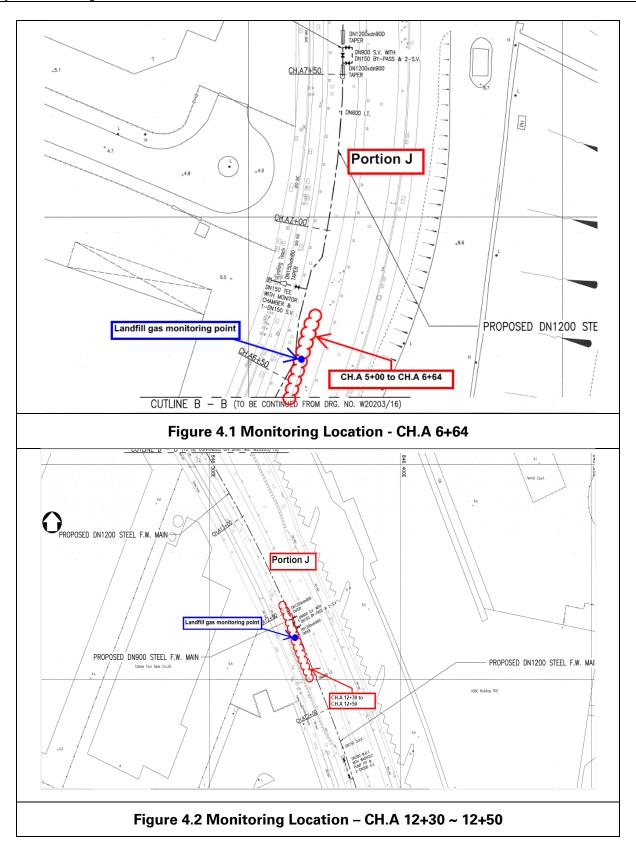
4. LANDFILL GAS MONITORING

- 4.1 Monitoring Requirement
- 4.1.1 In accordance with Section 11 of the EM&A Manual, monitoring of landfill gas is required for construction works within the 250m Consultation Zone. Part of the desalination plant and the indicative area of natural slope mitigation works fall within the SENT Landfill Extension Consultation Zone; and part of the 1,200 mm diameter fresh water mains along Wan Po Road falls within the SENT Landfill and SENT Landfill Extension Consultation Zones, TKO Stage II/III Restored Landfill and TKO Stage I Restored Landfill Consultation Zones.
- 4.2 Monitoring Location
- 4.2.1 Monitoring of oxygen, methane, carbon dioxide and barometric pressure was performed for excavations at 1m depth or more within the consultation Zone. In this reporting period, 375 times of monitoring was recorded.
- 4.2.2 During construction of works within the consultation zones, excavations of 1m depth or more was monitored:
 - At the ground surface before excavation commences;
 - Immediately before any worker enters the excavation;
 - At the beginning of each working day for the entire period the excavation remains open; and
 - Periodically through the working day whilst workers are in the excavation.

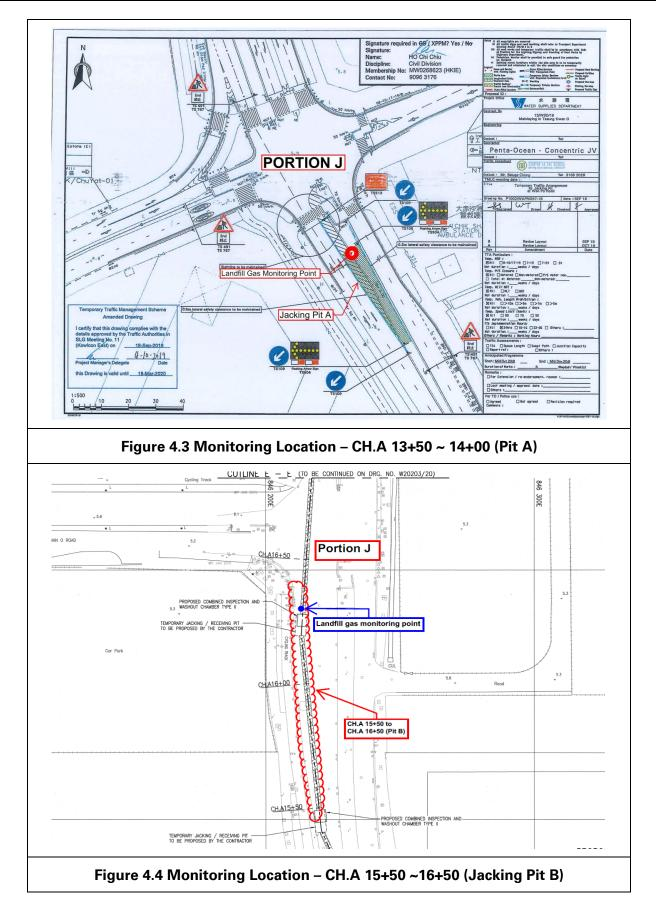
For excavations between 300mm and 1m deep, measurements should be carried out:

- Directly after the excavation has been completed; and
- Periodically whilst the excavation remains open.
- 4.2.3 The area required to be monitored for landfill gas in the reporting period are shown in **Figure 4.1** to **Figure 4.7**.

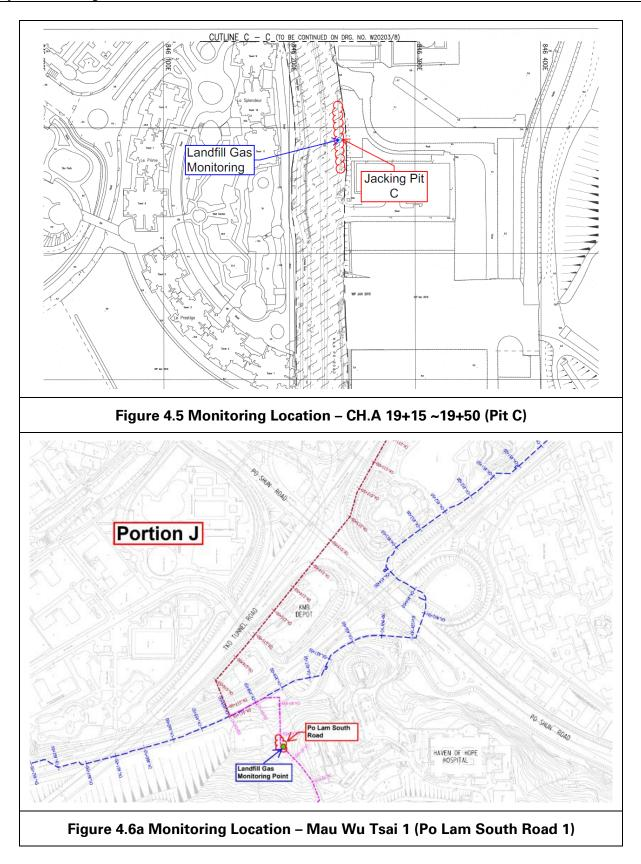




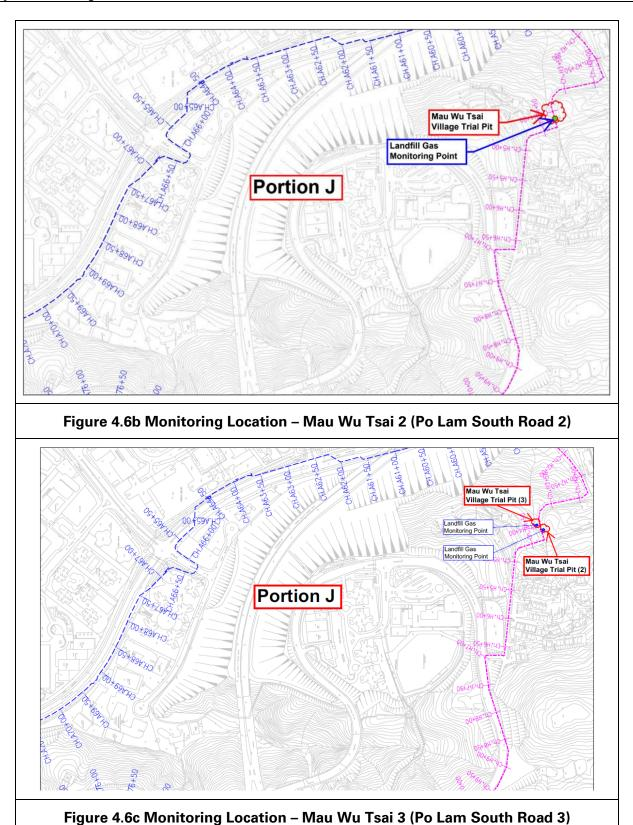




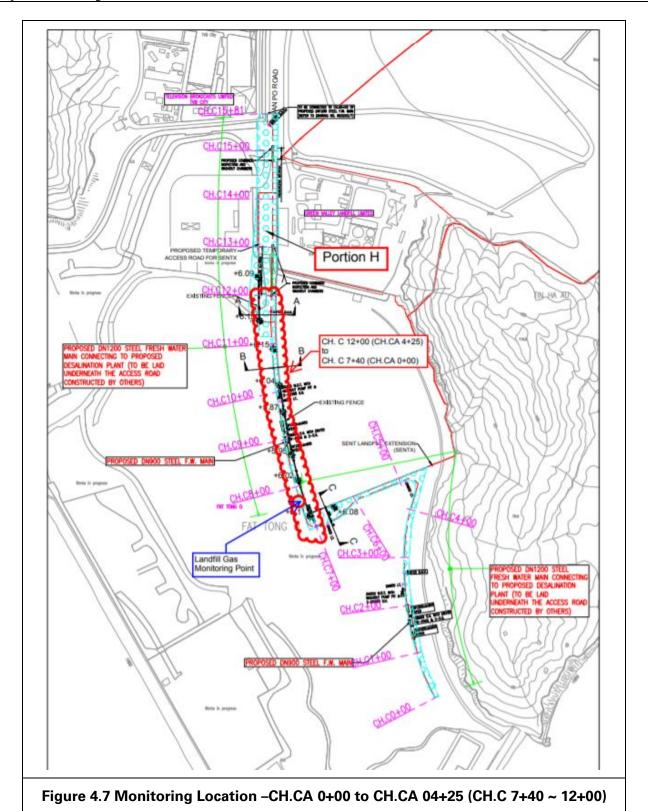




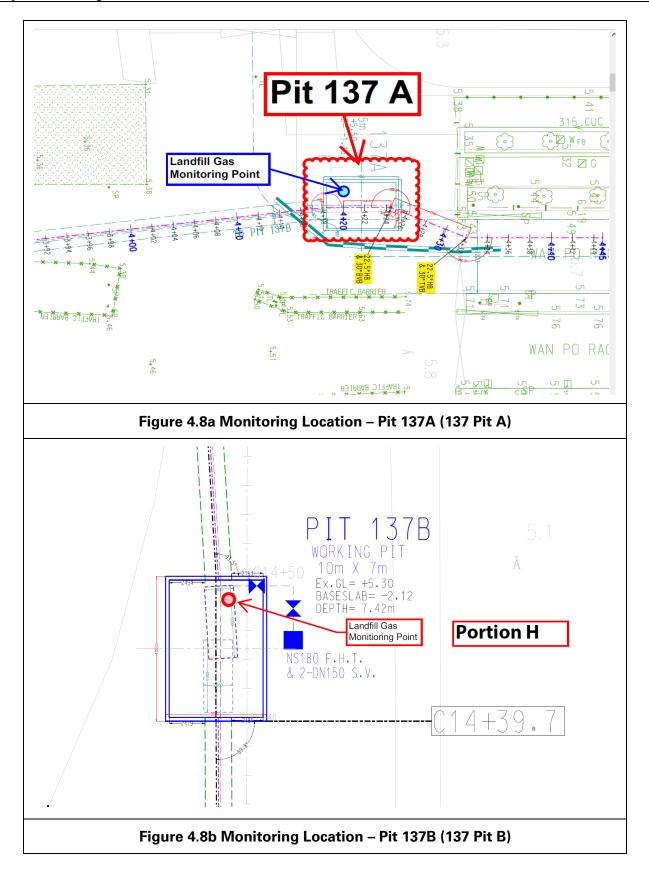




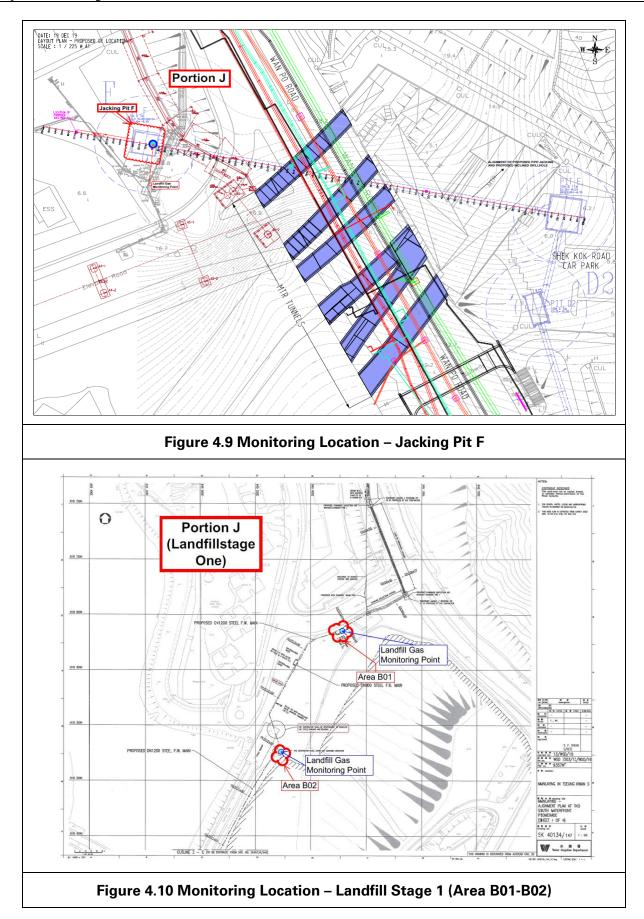




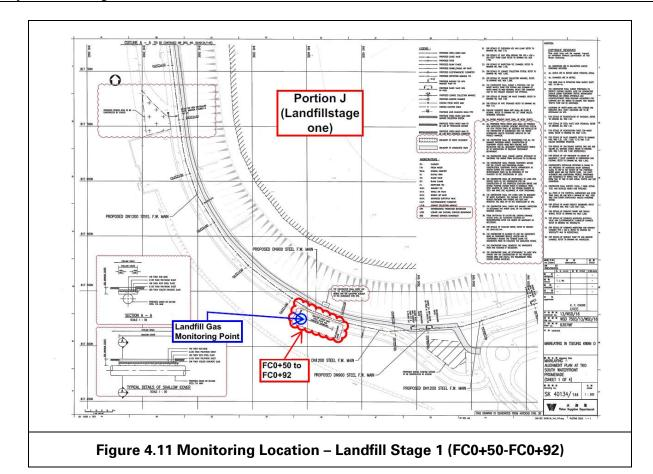




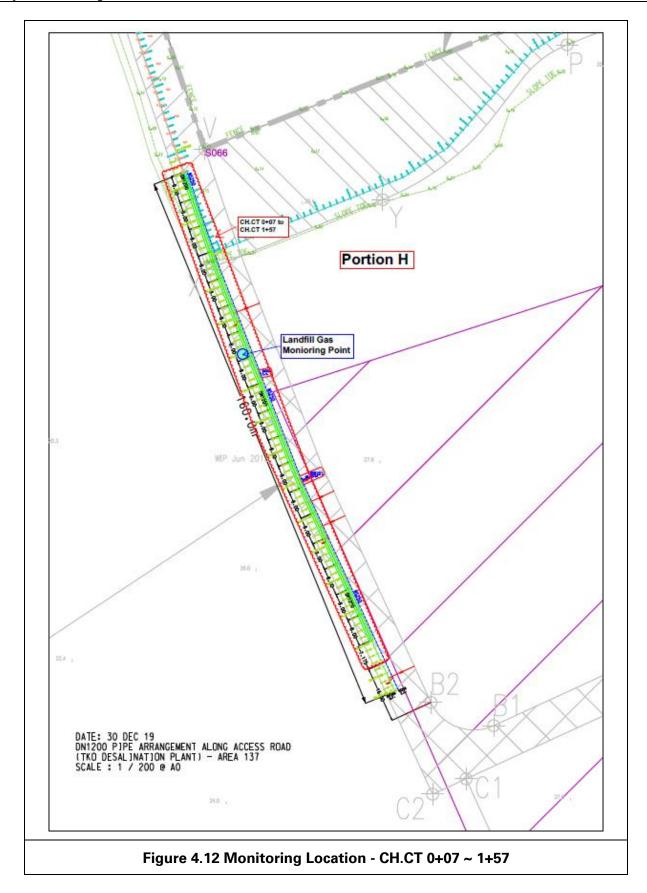














4.3 Monitoring Parameters

- 4.3.1 LFG monitoring was carried out to identify any migration between the landfill and the Project and to ensure the safety of the construction, operation and maintenance personnel working on-site, visitors and any other person within the Project area.
- 4.3.2 The following parameters were monitored:
 - Methane.
 - Oxygen.
 - Carbon Dioxide.
 - Barometric Pressure.
- 4.4 Action and Limit Level
- 4.4.1 Action and Limit Level is provided in **Table 4.1**.

 Table 4.1 Action and Limit Level for Landfill Gas Monitoring Equipment

Parameters	Action Level	Limit Level
Oxygen (O2)	<19% O2	<19% O2
Methane (CH4)	>10% LEL	>80% LEL
Carbon Dioxide (CO2)	>0.5% CO2	>1.5% CO2

4.5 Monitoring Equipment

- 4.5.1 Landfill Gas monitoring was carried out using intrinsically-safe, portable multi-gas monitoring instruments. The gas monitoring equipment is:
 - Comply with the Landfill Gas Hazard Assessment Guidance Note as intrinsically safe;
 - Capable of continuous barometric pressure and gas pressure measurements;
 - Normally operate in diffusion mode unless required for spot sampling, when it should be capable of operating by means of an aspirator or pump;
 - Have low battery, fault and over range indication incorporated;
 - Store monitoring data, and shall be capable of being down-loaded directly;
 - Measure in the following ranges:

methane	0-100% Lower Explosion Limit (LEL) and 0-100% v/v;
oxygen	0-25% v/v;
carbon dioxide	0-100% v/v; and
barometric pressure	mBar (absolute)



alarm (both audibly and visually) in the event that the concentrations
of the following are exceeded:

methane	>10% LEL;
oxygen	>0.5% by volume; and
carbon dioxide	<19% by volume
barometric pressure	mBar (absolute)

4.5.2 Monitoring Equipment used in the reporting period are summarised in **Table 4.2**. The Landfill Gas monitoring equipment calibration certificate is presented in **Appendix I**.

Table 4.2 Landfill Gas Monitoring Equipment

Equipment	Brand and Model	Calibration Expiry Date
Portable Gas Detector	QRAE II	28 August 2020

- 4.6 Monitoring Results
- 4.6.1 In the reporting period, construction works within the consultation zones, excavations of 1m depth or more was monitored. Landfill gas monitoring was carried out by the Registered Safety Officer by the Contractor at the excavation locations for 375 times. All the measured results were presented in **Appendix J** and within the Action and Limit Levels.



5. SUMMARY OF MONITORING EXCEEDANCE, COMPLAINTS, NOTIFICATION OF SUMMONS AND PROSECUTIONS

5.1 The Environmental Complaint Handling Procedure is shown in below **Figure 5.1**:

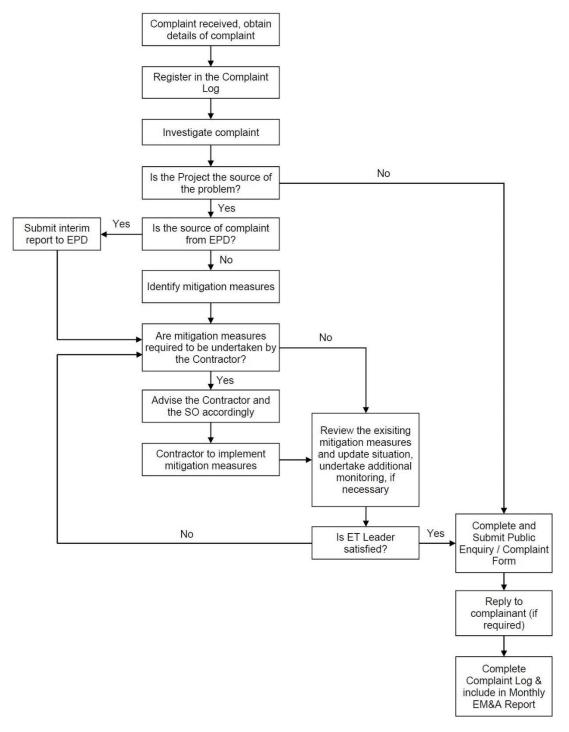


Figure 5.1 Environmental Complaint Handling Procedure



- 5.2 No noise monitoring was conducted during the reporting period since there are no project-related construction activities undertaken within a radius of 300m from the monitoring locations.
- 5.3 No project-related exceedance of the Action Level was recorded during the reporting period.
- 5.4 No notification of summons and prosecution was received in the reporting period.
- 5.5 Statistics on complaints and regulatory compliance are summarized in **Appendix K**.



6. EM&A SITE INSPECTION

6.1 Site inspections were carried out on a weekly basis to monitor the implementation of proper environmental pollution control and mitigation measures under the Contract. In the reporting period, site inspections were carried out on 7, 13, 20 and 27 at the site portions list in Table 6.1 below. Monthly SSEMC in February 2020 was cancelled due to the spread of the Novel Coronavirus. Further information was provided in Appendix O.

Table 6.1 Site Inspection Record

Date	Inspected Site Portion	Time
07 February 2020	Portion F, H and J	9:54am – 11:24pm
13 February 2020	Portion J	9:20am – 11:16am
20 February 2020	Portion J	9:20am – 11:50am
27 February 2020	Portion J	9:30am – 11:25am

- 6.2 One joint site inspection with IEC was carried out on 27 February 2020.
- 6.3 Minor deficiencies were observed during weekly site inspection. Key observations during the site inspections are summarized in **Table 6.2**.

Table 6.2 Site Observations

Date	Environmental Observations	Follow-up Status
07 February 2020	 Proper NRMM Label was not observed on the NRMM at Pit C. Dusty materials were found in the drip tray at CHA.12+50. 	 NRMM label was changed on the plant. The drip tray was cleaned.
13 February 2020	 NRMM Label (Exemption Label) was not observed on the NRMM at Pit C. Construction materials had not been stored properly at CHA12+50 and CHA6+64. 	 NRMM was observed with a NRMM label at Pit C. Construction materials were cleaned.



Date	Environmental Observations Follow-up Status
20	1. Dusty materials were found 1. Construction exit was
February	near the construction exit at cleaned at CHA6+64.
2020	CHA6+64. 2. Construction materials were
	2. Construction materials had stored properly.
	not been stored properly at 3. Construction boundaries had
	CHA12+50, Pit B and been protected fully via
	CHA6+64. sandbags at CHA12+50.
	3. Construction boundaries 4. Drainage system was
	had not been protected fully protected fully ay CHA12+50.
	via sandbags at CHA12+50.
	4. Drainage system had not
	been protected fully at
	CHA12+50.
27	1. NRMM Label (Exemption 1. NRMM Label was observed
February	Label) was not observed on on the NRMM at Pit C.
2020	the NRMM at Pit C.

- 6.4 According to the EIA Study Report, Environmental Permit, contract documents and EM&A Manual, the mitigation measures detailed in the documents are implemented as much as practical during the reporting period. An updated Implementation Status of Environmental Mitigation Measures (EMIS) is provided in **Appendix C**.
- 6.5 Site inspection proforma of the reporting period is provided in **Appendix L**.



7. **FUTURE KEY ISSUES**

Key works anticipated in the next reporting period for the Project will 7.1 include in Table 7.1.

 Further liaison with relevant government department/contractors for the continuation of works in TKO Area 137 will be on-going. Preparation work for construction of DN900 HSV chamber near SENTX (South-East New Territories Landfill Extension) Entrance Gate will be continued. Preparation work for construction and UU diversion of 137 Pit A near the entrance gate of landfill area 137 will be continued. Preparation work for construction of 137 Pit B near SENTX Entrance Gate will be continued. Backfilling of the trench at CH.CT 0+57 to CH.CT 01+57 to the required level will be continued. Trench excavation for further 100m will be continued. Pipe mainlaying will be continued.
• reparation of temporary traine management

Table 7.1. Key works for the next reporting month

-	0 mag of work fronts inculance to a cohodulad
•	2 nos. of work fronts implemented as scheduled
	for the open-trench between CH. A 0+00 to 13+70
	will continue.
•	Pipe jacking at working Pit A, Pit B and Pit C will
	be continued at CH.A 13+70, CH.A 16+00 and
	CH.A 19+26.
•	Mainlaying work at Landfill Stage 1's cycle track

scheduled on 24 April 2020.

Portion J of the	will be continued.
Project Site	• Two inspection pit excavation at Area B in Landfill Stage 1 will be continued.
	• TTA implementation at cycle tract near Hong
	Kong Velodrome will be continued.
	Inspection pit's at Roundabout of junction
	between Wan Po Road and Po Yap Road will be continued for the study of alternative alignment.
	 Inspection pit excavation at Po Lam South Road will be commenced.

GI under MTR tunnel upon acceptance by MTR at • CH.F1+50 will be continued.



- 7.2 The major environmental impacts brought by the above construction works will include:
 - Construction dust and noise generation from trial pits works, trench excavating works, pipe mainlaying works.
 - Waste generation from construction activities
- 7.3 The key environmental mitigation measures for the Project in the coming reporting period associated with the above construction works will include:
 - Dust suppression by regular wetting and water spraying for trial pits works, trench excavation
 - Reduction of noise from equipment and machinery on-site
 - Sorting and storage of general refuse and construction waste
- 7.4 The proactive environmental protection proforma for the next reporting month is listed in **Appendix M**.
- 7.5 Referring to EM&A Manual Section 4.1.2, the impact noise monitoring should be carried out at all the designated monitoring stations when there are project-related construction activities undertaken within a radius of 300m from the monitoring stations.
- 7.6 The impact monitoring schedule for the next reporting month is attached in **Appendix N**. **Appendix N** is intentionally left blank since no impact monitoring will be conducted in the next reporting month.



8. CONCLUSION AND RECOMMENDATIONS

- 8.1 This 19th monthly Environmental Monitoring and Audit (EM&A) Report presents the EM&A works undertaken during the period from 1 February 2020 to 29 February 2020. in accordance with the EM&A Manual and the requirement under EP-503/2015/A.
- 8.2 No noise monitoring was conducted in the reporting period due to the over distant monitoring station from the works location.
- 8.3 No project-related exceedance of the Action Level was recorded during the reporting period.
- 8.4 Weekly environmental site inspection was conducted during the reporting period. Minor deficiencies were observed during site inspection and were rectified. The environmental performance of the project was therefore considered satisfactory. The monthly SSEMC in February 2020 was cancelled due to the spread of the Novel Coronavirus. Further information was provided in **Appendix O**.
- 8.5 According to the environmental site inspections performed in the reporting month, the Contractor is reminded to pay attention on maintaining site tidiness, dust suppression mitigations and proper materials storage.
- 8.6 No environmental complaint was received in the reporting period.
- 8.7 No notification of summons or prosecution was received since commencement of the Contract.
- 8.8 The ET will keep track on the construction works to confirm compliance of environmental requirements and the proper implementation of all necessary mitigation measures.



Appendix A

Construction Programme



13/WSD/16 - Mainlaying in Tseung Kwan O

Outline Construction Programme (As on 31 Aug 2018)

YEAR		LOCATION						20	18							2	2019				Τ				2020)							20	021			
MONTH	PJ-ID	ROAD	FROM	то	1 2	3	4 5	6	7	8 9	10	11 12	2 1	2 3	4	5 6	7	8 9	9 10	11 1	2 1	2	3 4	5	6	7 8	9	10 1	1 12	1 2	3	4	5 6	7	8 9	10	1 12
																																		\square	+	\square	\square
Section A (TKO137 to Wan Po Road)																																		\square	1	\square	\square
Section A1 (Open-trench)	-	Wan Po Road	0	362																																	\square
Section A2 (Pipe-Jacking)	А	Wan Po Road	362	530																																	
Section A3 (Open-trench)	-	Wan Po Road	530	1379						#																								\square			\square
Section A4 (Pipe-Jacking)	в	Wan Po Road	1379	2268																																	\square
Section A5 (Open-trench)	-	Wan Po Road	2268	4113																																	\square
Section B (Po Yap Road to Po Hong Road)																																					
Section B1 (Pipe-Jacking)	С	Po Yap Road	4113	4200																																	
Section B2 (Open-trench)	-	Po Yap & Po Hong Rd	4200	5500																																	
Section B3 (Pipe-Jacking)	D1 & D2	Po Hong & Ling Hong Rd	5500	5600																																	
Section B4 (Open-trench)	-	Ling Hong Road	5600	5799																																	
Section B5 (Pipe-Jacking)	Е	Po Hong Road	5799	5838																																	
Section B6 (Open-trench)	-	Po Hong Road	5838	6254																																	
Section B7 (Pipe-Jacking)	F	Po Hong Road	6254	6368																																	
Section B8 (Open-trench)	-	Po Hong Road	6368	7250																																	
Section C (Po Lam Road to Tsui Lam to TKOFWPSR*)																																					
Section C1 (Open-trench)	-	Po Lam Road	7250	7740																																	
Section C2 (Pipe-Jacking)	G	Tsui Lam Road	7740	7770																																	
Section C3 (Open-trench)	-	Tsui Lam Road	7770	8300																																	
Section C4 (Slope)	-	TKOFWPSR	8300	8376																																	

Commencement of works at CH.A 720 on 30 Aug 2018.

*TKOFWPSR - Tseung Kwan O Fresh Water Primiary Service Reservoir

 $\ast\ast$ Remaining 1581m within TKO137 with site possession from Nov 2019



Appendix B

Overview of Mainlaying in Tseung Kwan O



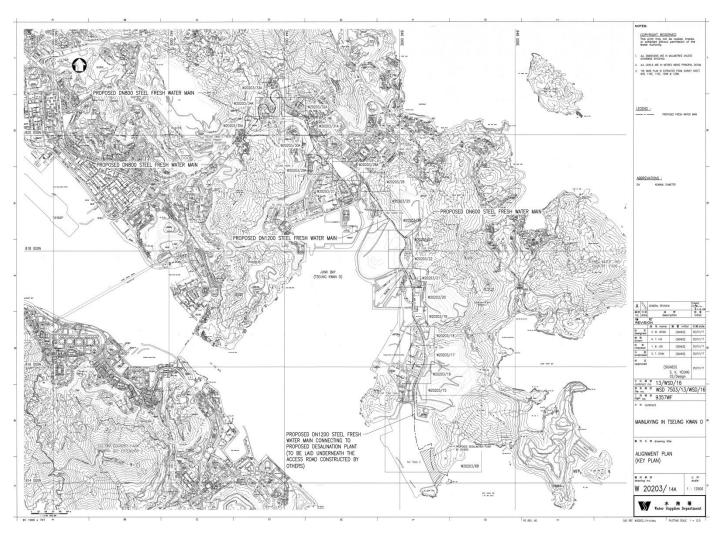


Figure B1. Overview of Mainlaying in TKO



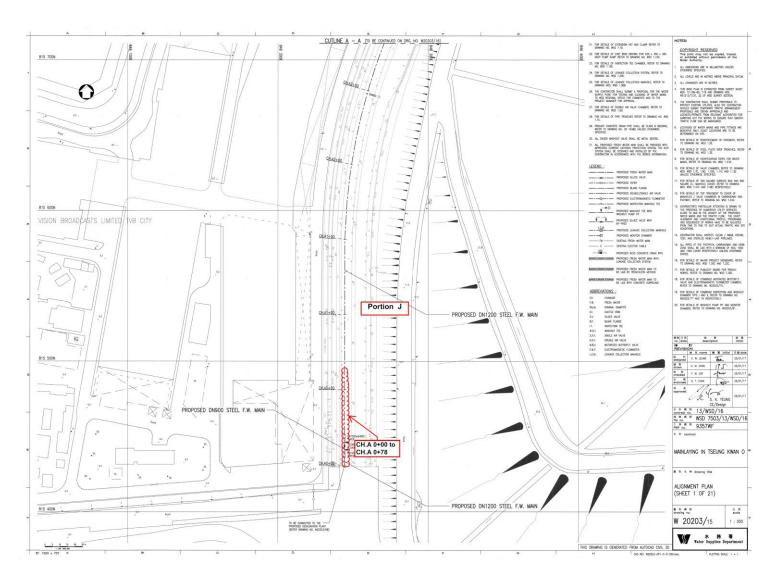


Figure B2. Location Plan for Portion J - CH.A 0+00 to CH.A 0+78



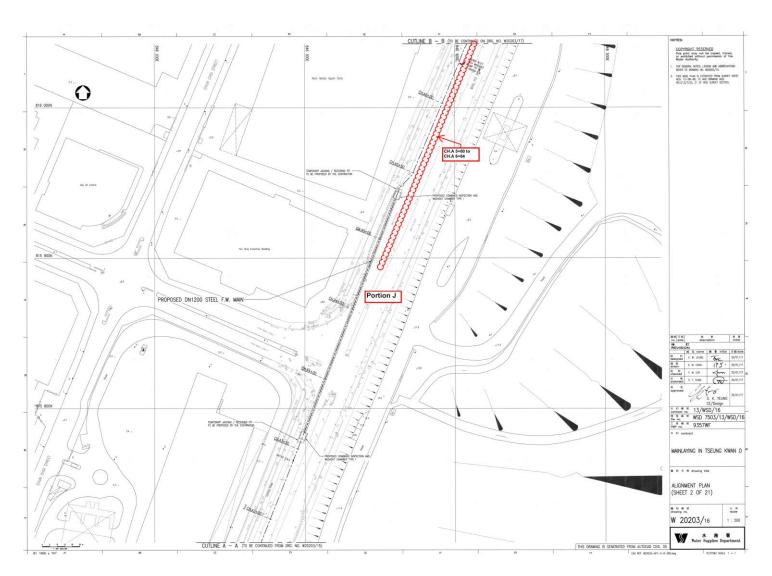


Figure B3a. Location Plan for Portion J - CH.A 5+00 to CH.A 6+64



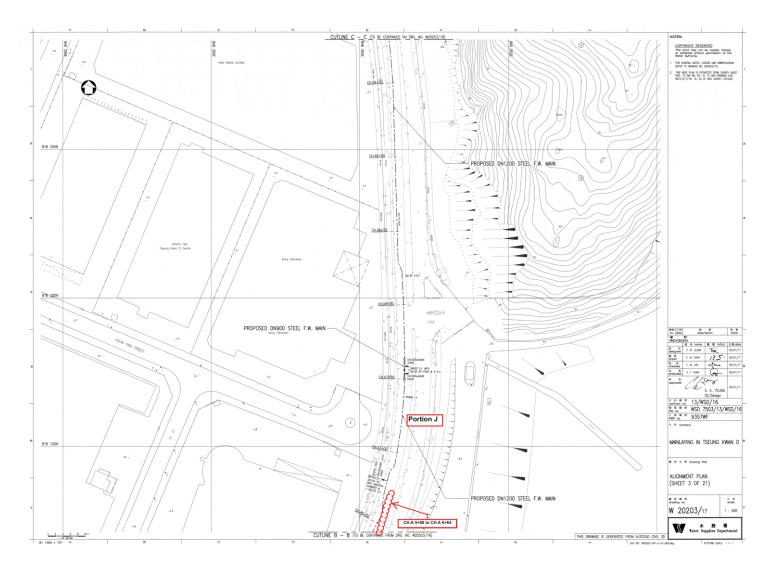


Figure B3b. Location Plan for Portion J - CH.A 5+00 to CH.A 6+64



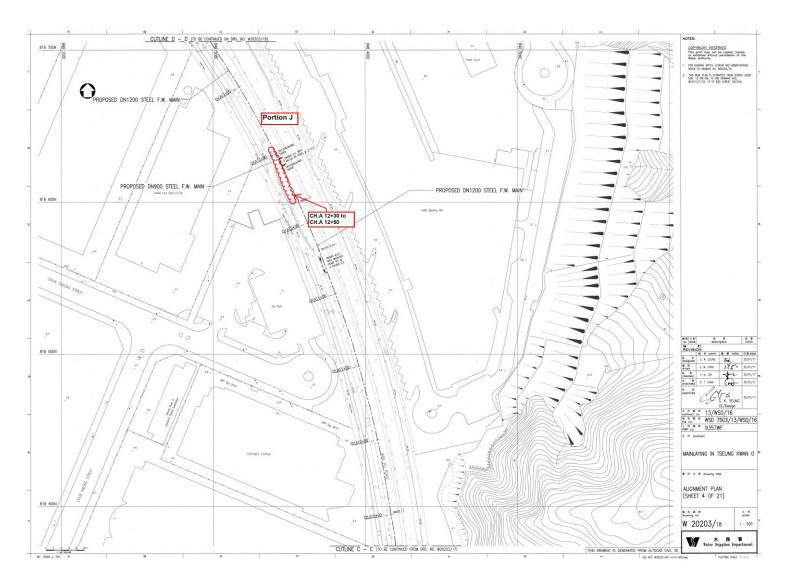


Figure B4. Location Plan for Portion J - CH.A 12+30 to CH.A 12+50



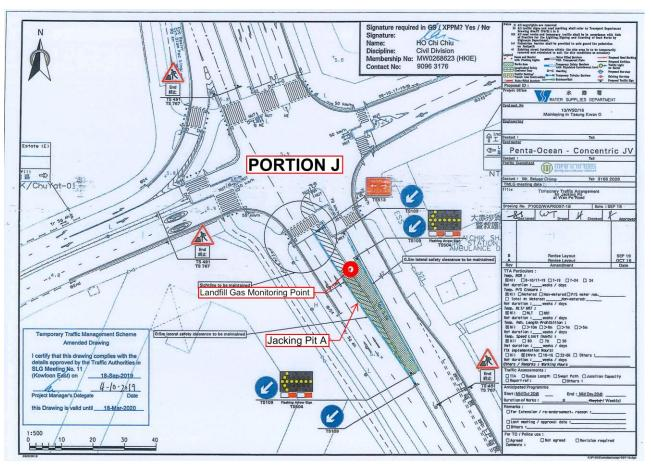


Figure B5. Location Plan for Portion J – CH. A13+50 to CH.A 14+00 (Pit A)



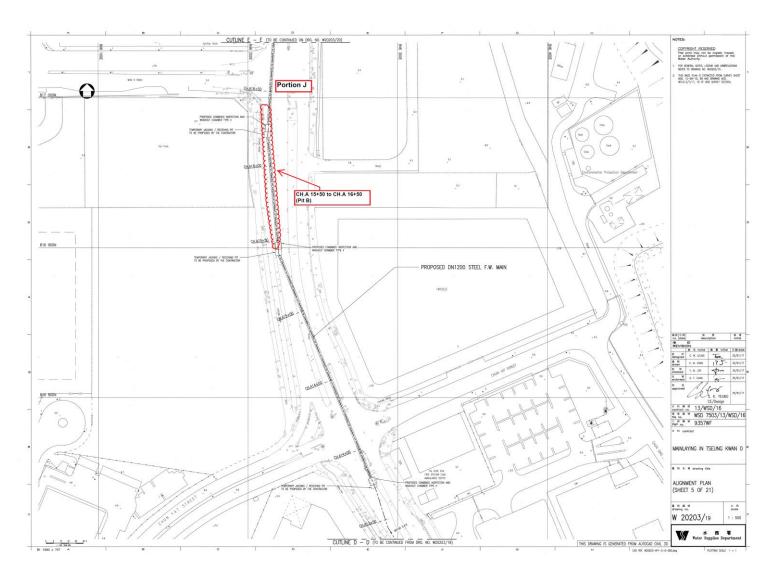


Figure B6. Location Plan for Portion J – CH. A15+50 to CH.A 16+50 (Pit B)



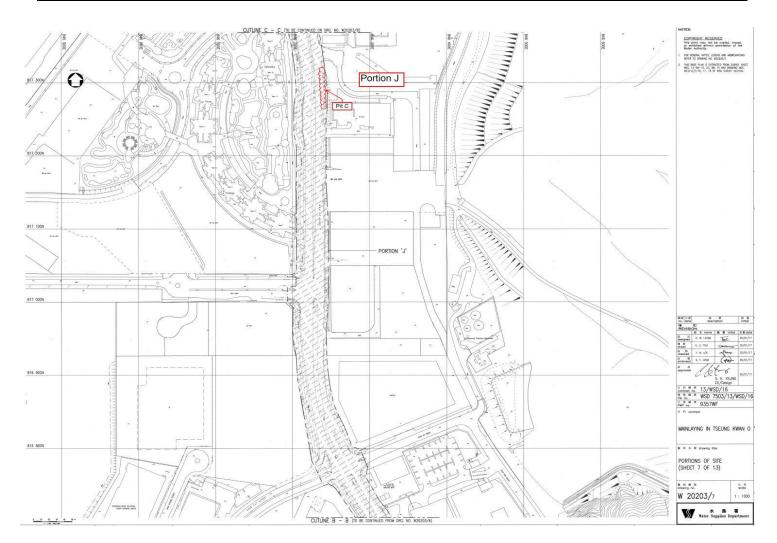


Figure B7. Location Plan for Portion J – CH.A 19+15 to CH.A 19+50 (Pit C)



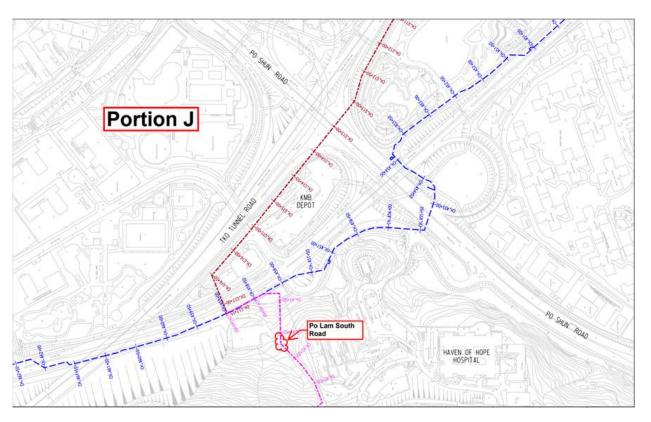


Figure B8a. Location Plan for Mau Wu Tsai 1 (Po Lam South Road 1)

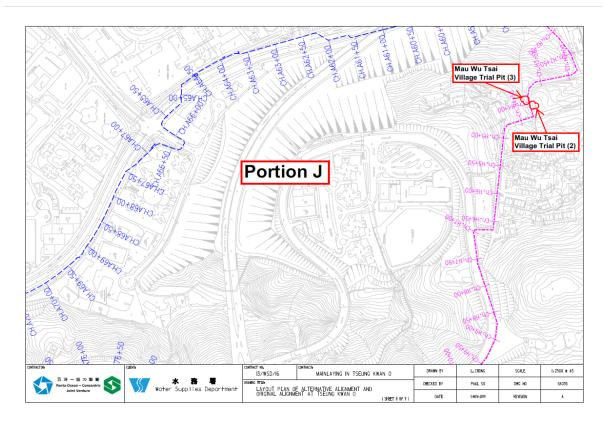


Figure B8b. Location Plan for Mau Wu Tsai 2 & 3



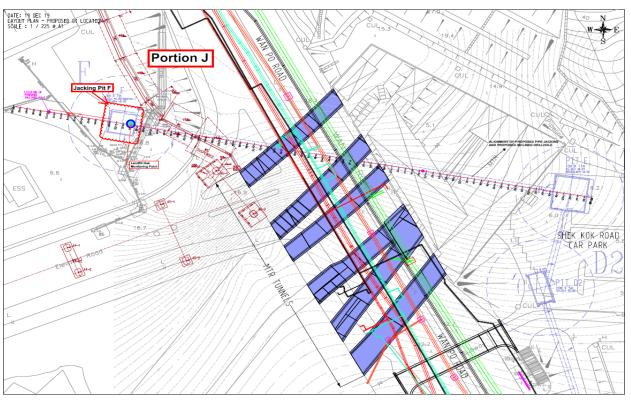


Figure B9. Location Plan for Jacking Pit F

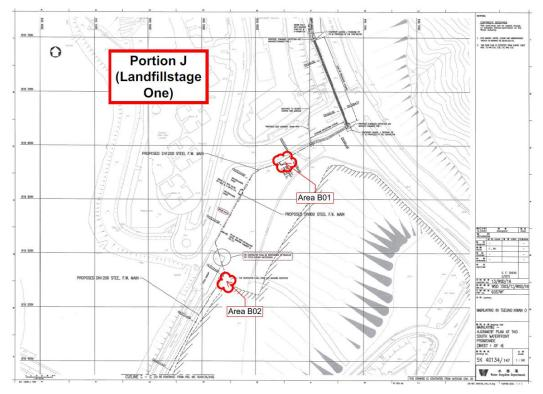


Figure B9. Monitoring Location – Landfill Stage 1 (Area B01-B02)



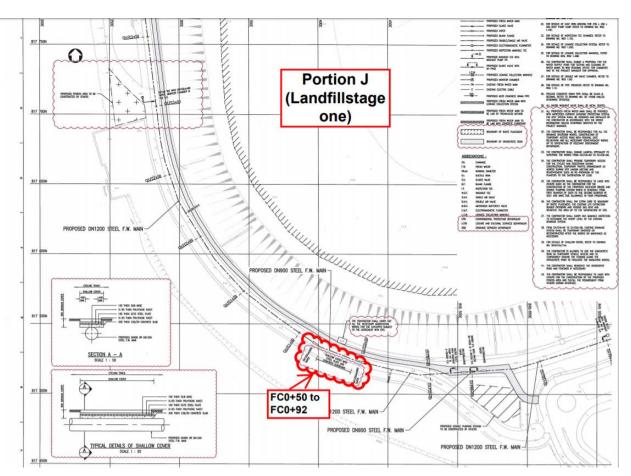


Figure B9. Monitoring Location – Landfill Stage 1 (Area FC0+50 – FC0+92)



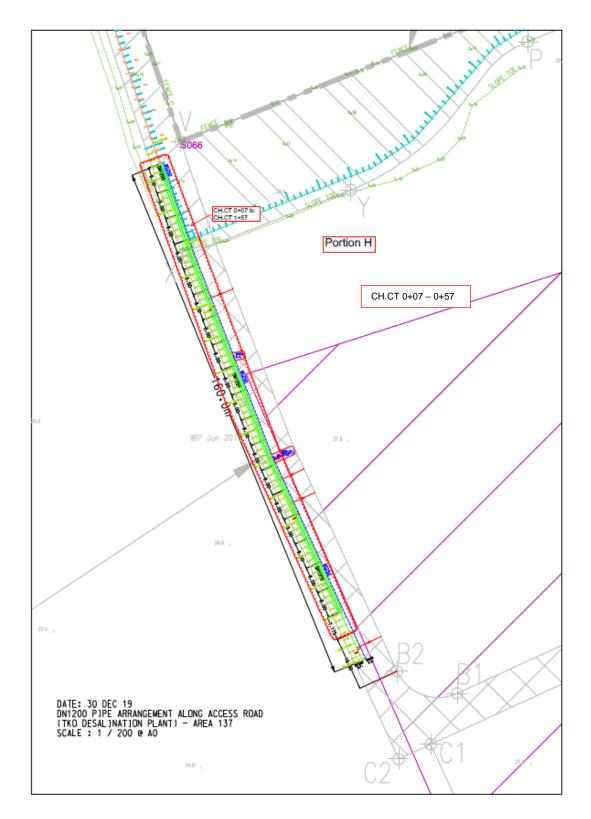


Figure B10. Location Plan for CH.CT 0+07 – 1+57



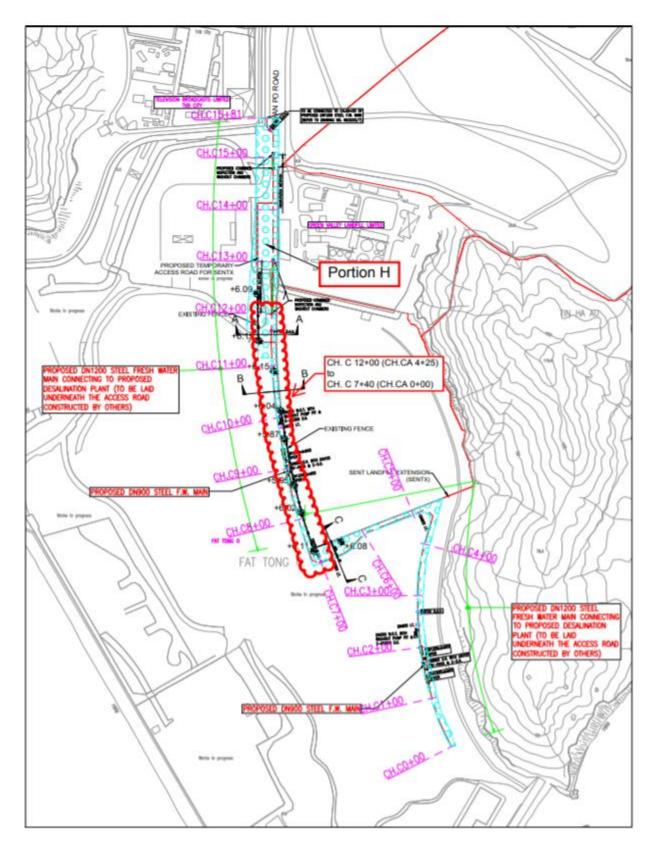


Figure B12. Location Plan for Portion H– CH.C 7+40~CH.C 12+00 (CH.CA 0+00 ~ CH.CA4+25)



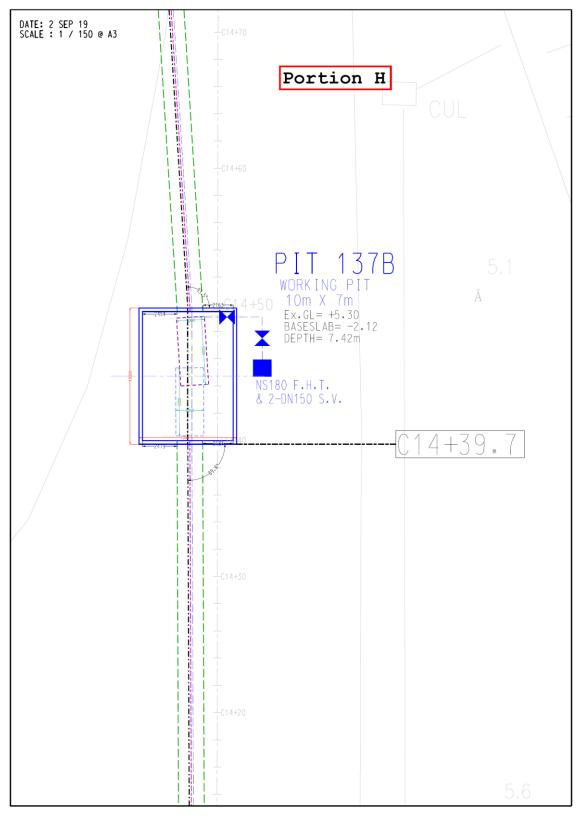


Figure B13a. Location Plan for Portion H– Pit 137B



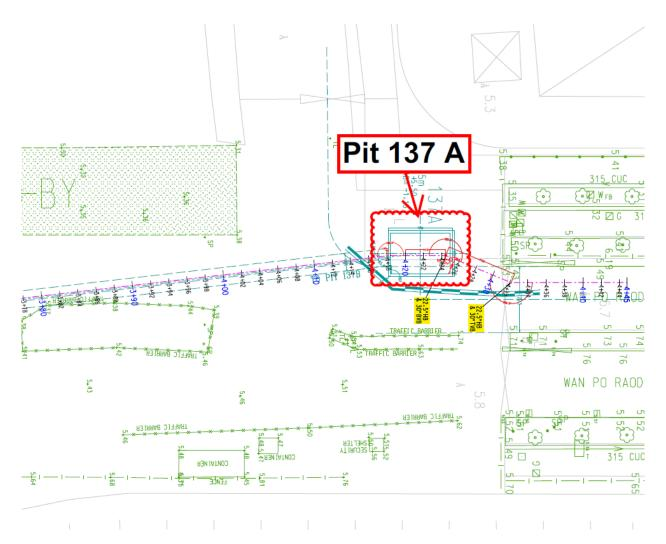


Figure B13b. Location Plan for Portion H– Pit 137A



Appendix C

Summary of Implementation Status of Environmental Mitigation



EIA Reference	Recommended Environmental Protection	Objectives of the recommended measures	Implementation	Imple Stage	mentat	ion	Implementation	Relevant Legislation & Guidelines
LIA Reference	Measures/ Mitigation Measures	& main concerns to address	Agent	D	С	0	status	
Air Quality	·							
S4.8.1	Impervious dust screen or sheeting will be provided to enclose scaffolding from the ground floor level of building for construction of superstructure of the new buildings.	Land site/ During Construction	Contractor(s)		•		N/A	Air Pollution Control (Construction Dust)
S4.8.1	Impervious sheet will be provided for skip hoist for material transport.	Land site/ During Construction, particularly dry season	Contractor(s)		`		NA	
S4.8.1	The area where dusty work takes place should be sprayed with water or a dust suppression chemical immediately prior to, during and immediately after dusty activities as far as practicable.	Land site/ During Construction	Contractor(s)		•		Implemented	
S4.8.1	All dusty materials should be sprayed with water or a dust suppression chemical immediately prior to any loading, unloading or transfer operation.	Land site/ During Construction	Contractor(s)		•		Implemented	
S4.8.1	Dropping heights for excavated materials should be controlled to a practical height to minimise the fugitive dust arising from unloading.	Land site/ During Construction	Contractor(s)		•		N/A	
S4.8.1	During transportation by truck, materials should not be loaded to a level higher than the side and tail boards, and should be dampened or covered before transport.	Land site/ During Construction	Contractor(s)		~		N/A	
S4.8.1	Wheel washing device should be provided at the exits of the work sites. Immediately before leaving a construction site, every vehicle shall be washed to remove any dusty material from its body and wheels as far as practicable.	Land site/ During Construction	Contractor(s)		~		N/A	



EIA Reference	Measures/ Mitigation Measures	Objectives of the recommended measures	Implementation	Imple Stage	mentat	ion	Implementation	Relevant Legislation & Guidelines
LIA Reference		& main concerns to address	Agent	D	С	0	status	
S4.8.1	Road sections between vehicle-wash areas and vehicular entrance will be paved.	Land site/ During Construction	Contractor(s)		~		Implemented	
S4.8.1	Hoarding of not less than 2.4m high from ground level will be provided along the length of the Project Site boundary.	Land site/ During construction	Contractor(s)	-	-		N/A	
S4.8.1	Haul roads will be kept clear of dusty materials and will be sprayed with water so as to maintain the entire road surface wet at all times.	Land site/ During construction	Contractor(s)		√		Implemented, rectified after observation.	
S4.8.1	Temporary stockpiles of dusty materials will be either covered entirely by impervious sheets or sprayed with water to maintain the entire surface wet all the time.	Land site/ During construction	Contractor(s)		·		Implemented	
S4.8.1	Stockpiles of more than 20 bags of cement, dry pulverised fuel ash and dusty construction materials will be covered entirely by impervious sheeting sheltered on top and 3-sides.	Land site/ During construction	Contractor(s)		-		N/A	
S4.8.1	All exposed areas will be kept wet always to minimise dust emission.	Land site/ During construction	Contractor(s)		√		Implemented	
S4.8.1	Ultra-low-sulphur diesel (ULSD) will be used for all construction plant on-site, as defined as diesel fuel containing not more than 0.005% sulphur by weight) as stipulated in Environment, Transport and Works Bureau Technical Circular (ETWB-TC(W)) No 19/2005 on Environmental Management on Construction Sites.	Land site/ During construction/ During Operation	Contractor(s)		•	×	Implemented	Environment, Transport and Works Bureau Technical Circular (ETWB- TC(W)) No 19/2005 on Environmental Management on Construction Sites



EIA Reference	Recommended Environmental Protection Measures/ Mitigation Measures	Objectives of the recommended measures	Implementation	Implen Stage	nentat	ion	Implementation	Relevant Legislation & Guidelines
LIA Reference		& main concerns to address	Agent	D	С	0	status	
S4.8.1	The engine of the construction equipment during idling will be switched off.	Land site/ During construction	Contractor(s)		~		Implemented	
S4.8.1	Concrete batching plant will be required on site. control measures recommended in the Guidance Note on a Best Practicable Means for Cement Works (Concrete Batching Plant) (BPM 3/2 (93)) wil be implemented. The control measures recommended in the Guidance Note on a Best Practicable Means for Cement Works (Concrete Batching Plant) (BPM 3/2 (93)) will be	Land site/ During construction	Contractor(s)		•		N/A	Guidance Note on a Best
S4.8.1	Regular maintenance of construction equipment deployed on-site will be conducted to prevent black smoke emission.	Land site/ During construction	Contractor(s)		•		Implemented, rectified after observation	
S4.10	To ensure proper implementation of the recommended dust mitigation measures and good construction site practices during the construction phase, environmental site audits on weekly basis is recommended throughout the construction period.	Land site/ During construction	Contractor(s)/ Environmenta I Team (ET) & Independent Environmenta I Checker (IEC)		~		Implemented	

Note: D – Design stage C – Construction O – Operation



EIA Reference	Recommended Environmental Protection	Objectives of the recommended measures &	Implementation		nentati	ion	Implementation status	Relevant Legislation &
	Measures/ Mitigation Measures	main concerns to address	Agent	D	С	0		Guidelines
Noise								
S5.7	Only well-maintained plant will be operated on-site and plant will be serviced regularly during the construction phase.	All area/ During construction	Contractor(s)		•		Implemented	A Practical Guide for the Reduction of Noise from Construction Works,
S5.7	Silencers or mufflers on construction equipment will be utilised and will be properly maintained during the construction phase.	Noise control/ During construction	Contractor(s)		√		N/A	A Practical Guide for the Reduction of Noise from Construction Works,
S5.7	Mobile plant, if any, will be sited as far away from NSRs as possible.	Noise control/ During construction	Contractor(s)		•		Implemented	A Practical Guide for the Reduction of Noise from Construction Works,
S5.7	Machines and plant (such as trucks) that may be in intermittent use will be shut down between work periods or will be throttled down to a minimum.	Noise control/ During construction	Contractor(s)		•		Implemented	A Practical Guide for the Reduction of Noise from Construction Works,
S5.7	Plants known to emit noise strongly in one direction will, wherever possible, be orientated so that the noise is directed away from the nearby NSRs.	Noise control/ During construction	Contractor(s)		•		N/A	A Practical Guide for the Reduction of Noise from Construction Works,
S5.7	Material stockpiles and other structures will be effectively utilised, wherever practicable, in screening noise from on-site construction activities.	Noise control/ During construction	Contractor(s)		•		N/A	A Practical Guide for the Reduction of Noise from Construction Works,
S5.7	Use of Quite Powered Mechanical Equipment (QPME).	Noise control/ During construction	Contractor(s)		•		Implemented	A Practical Guide for the Reduction of Noise from Construction Works,
S5.7	Movable noise barriers of 3m in height with skid footing should be used and located within a few metres of stationary plant and mobile plant such that the line of sight to the NSR is blocked by the barriers. The length of the barrier should be at least five times greater	Noise control/ During construction	Contractor(s)		•		N/A	A Practical Guide for the Reduction of Noise from Construction Works,



EIA Reference	Recommended Environmental Protection	Objectives of the recommended measures &	Implementation	Impler Stage	nentat	ion	Implementation status	Relevant Legislation & Guidelines
	Measures/ Mitigation Measures	main concerns to address	Agent	D	С	0		Guidelines
	than its height. The noise barrier material should have a superficial surface density of at least 7 kg m ⁻² and have no openings or gaps.							
S5.7	The noise insulating sheet should be deployed such that there would be no opening or gaps on the joints.	Noise control/ During construction	Contractor(s)		-		N/A	A Practical Guide for the Reduction of Noise from Construction Works,
S5.7	Construction activities (e.g. excavation/shoring, reinstatement (asphalt), and pipe jacking) will be planned and carried out in sequence, such that items of PME proposed for these activities will not be operated simultaneously.	Noise control/ During construction	Contractor(s)		•		Implemented	A Practical Guide for the Reduction of Noise from Construction Works
S5.7	PMEs will not be used at the works areas near educational institutions with residual impact (ie the "influence area" within a radius of 40m) during school hours in order to reduce impact to the educational institutions.	Noise control / During construction	Contractor(s)		•		Implemented	A Practical Guide for the Reduction of Noise from Construction Works
S5.7	Noise enclosures or acoustic sheds would be used to cover stationary PME such as generators. Portable/Movable noise enclosure made of material with superficial surface density of at least 7 kg m ⁻² may be used for screening the noise from operation of the saw/groover, concrete.	Noise control/ Pre- construction/ During construction	Contractor(s)	-	×		N/A	
S5.9	Sawcutting pavement, breaking up of pavement, excavation /shoring, pipe laying, backfilling, reinstatement (concrete) and pipe jacking shall be scheduled outside the examination period.	Noise control/ Pre- construction/ During construction	Contractor(s)	-	•		N/A	



EIA Reference	Recommended Environmental Protection	Objectives of the recommended measures &	Implementation	Impler Stage		ion	Implementation status	Relevant Legislation & Guidelines		
	Measures/ Mitigation Measures	main concerns to address	Agent	D	С	0		Guidelines		
S5.9	In view the duration of noise exceedance at Creative Secondary School, PLK Laws Foundation College, TKO Kei Tak Primary School and School of Continuing and Professional Studies-CUHK is limited to 8 weeks, the construction work in the influence areas near the four schools shall be scheduled during long school holidays (eg summer holiday, Easter holiday or Christmas holiday, etc) as far as practicable. Scheduling the construction work for the four schools.	Noise control/ Pre- construction/ During construction	Contractor(s)	*	-		N/A			
S5.10	A noise monitoring programme shall be implemented for the construction phase.	Designated monitoring stations as defined in EM&A Manual/During construction phase	Environmental Team (ET)		•		Implemented			
S5.10	The effectiveness of on-site control measures could also be evaluated through the regular site audits.	All facilities/ During construction	Contractor(s)/ Environment al Team (ET) & Independent Environment al Checker (IEC)		•		Implemented	-		

Note: D – Design stage C – Construction O – Operation



EIA Reference	Recommended Environmental Protection Measures/ Mitigation Measures	Objectives of the recommended measures &	Implementati on Agent	Implementation Stage			Implementation status	Relevant Legislation & Guidelines	
	Measures/ Miligation Measures	main concerns to address	on Agent	D	С	0		Guideimes	
Water Quality				-	I A		r		
S6.9	Dredged marine sediment will be disposed of in a gazetted marine disposal area in accordance with marine dumping permit conditions of the Dumping at Sea Ordinance (DASO).	Marine Dredging/ During construction	Contractor(s)		-		N/A	Dumping at Sea Ordinance (DASO)	
S6.9	Disposal vessels will be fitted with tight bottom seals in order to prevent leakage of material during transport.	Marine Dredging/ During construction	Contractor(s)		~		N/A	-	
S6.9	Barges will be filled to a level, which ensures that material does not spill over during transport to the disposal site and that adequate freeboard is maintained to ensure that the decks are not washed by wave action.	Marine Dredging/ During construction	Contractor(s)		•		N/A	-	
S6.9	After dredging, any excess materials will be cleaned from decks and exposed fittings before the vessel is moved from the dredging area.	Marine Dredging/ During construction	Contractor(s)		-		N/A	-	
S6.9	All vessels should be well maintained and inspected before use to limit any potential discharges to the marine environment.	Marine Dredging/ During construction	Contractor(s)		~		N/A	-	
S6.9	All vessels must have a clean ballast system.	Marine Dredging/ During construction	Contractor(s)		~		N/A	-	
S6.9	No discharge of sewage/grey wastewater should be allowed. Waste water from potentially contaminated area on working vessels should be minimized and collected. These kinds of wastewater should be brought back to port and discharged at appropriate collection and treatment system.	Marine Dredging/ During construction	Contractor(s)		•		N/A	-	
S6.9	No soil waste is allowed to be disposed overboard.	Marine Dredging/ During construction	Contractor(s)		1		N/A	-	



EIA Reference	Recommended Environmental Protection Measures/ Mitigation Measures	Objectives of the recommended measures &	Implementati on Agent	Impler Stage	nentat	ion	Implementation status	Relevant Legislation & Guidelines
	weasures/ witigation weasures	main concerns to address	on Agent	D	С	0		
S6.9	Silt removal facilities such as silt traps or sedimentation facilities will be provided to remove silt particles from runoff to meet the requirements of the TM standard under the WPCO. The design of silt removal facilities will be based on the guidelines provided in ProPECC PN 1/94. All drainage facilities and erosion and sediment control structures will be inspected on a regular basis and maintained to confirm proper and efficient operation at all times and particularly during rainstorms. Deposited silt and grit will be removed regularly.	Land site & drainage/ During construction	Contractor(s)		Ý		Implemented, rectified after observation	ProPECC PN 1/94 TM Standard under the WPCO
S6.9	Earthworks to form the final surfaces will be followed up with surface protection and drainage works to prevent erosion caused by rainstorms.	Land site & drainage/ During construction	Contractor(s)		•		Implemented	-
S6.9	Appropriate surface drainage will be designed and provided where necessary.	Land site & drainage/ During construction	Contractor(s)		1		N/A	-
S6.9	The precautions to be taken at any time of year when rainstorms are likely together with the actions to be taken when a rainstorm is imminent or forecasted and actions to be taken during or after rainstorms are summarised in Appendix A2 of ProPECC PN 1/94.	Land site & drainage/ During construction	Contractor(s)		~		Implemented	ProPECC PN 1/94
S6.9	Oil interceptors will be provided in the drainage system where necessary and regularly emptied to prevent the release of oil and grease into the storm water drainage system after accidental spillages.	Land site & drainage/ During construction	Contractor(s)		•		Implemented, rectified after observation.	-
S6.9	Temporary and permanent drainage pipes and culverts provided to facilitate runoff discharge, if any, will be adequately designed for the controlled release of storm flows.	Land site & drainage/ During construction	Contractor(s)		•		N/A	-



EIA Reference	Recommended Environmental Protection Measures/ Mitigation Measures	Objectives of the recommended measures & main concerns to address	Implementati	Implementation Stage			Implementation status	Relevant Legislation & Guidelines
			on Agent	D	С	0		Guidelines
S6.9	The temporary diverted drainage, if any, will be reinstated to the original condition when the construction work has finished or when the temporary diversion is no longer required.	Land site & drainage/ During construction	Contractor(s)		↓		N/A	-
S6.9	Appropriate numbers of portable toilets shall be provided by a licensed contractor to serve the construction workers over the construction site to prevent direct disposal of sewage into the water environment.	Land site & drainage/ During construction	Contractor(s)		×		Implemented	-
S6.9 and S6.12	The sterilization water should be dechlorinated with total residual chlorine (TRC) level below 1 mg/L before discharge to public sewer. In situ testing of TRC should also be conducted for the discharge of chlorinated water for pipeline disinfection to ensure sufficient dechlorination before discharge to public sewer.	Sterilization of water mains prior to commissioning	Contractor(s)		~	•	N/A	Technical Memorandum for Effluents Discharged into Drainage and Sewerage Systems Inland and Coastal Waters
S6.9	The cleaning and flushing water should also be treated and desilted to the relevant discharge requirement stipulated in TM-DSS before discharging.	Sterilization of water mains prior to commissioning	Contractor(s)		•	-	N/A	Technical Memorandum for Effluents Discharged into Drainage and Sewerage Systems Inland and Coastal Waters
S6.9	Site drainage should be well maintained and good construction practices should be observed to ensure that oil, fuels, solvents and other chemicals are managed, stored and handled properly and do not enter the nearby water streams.	Land site & drainage/ During construction/ During operation	Contractor(s)		•	×	Implemented, rectified after observation	-



FIA Rotoronco	Recommended Environmental Protection Measures/ Mitigation Measures	recommended measures &	Implementati on Agent	Implementation Stage			Implementation status	Relevant Legislation &
				D	С	0		Guidelines
S6.12	Regular site inspections will be carried out in order to confirm that regulatory requirements are being met and that contractors are implementing the standard site practice and mitigation measures as proposed to reduce potential impacts to water quality.	During construction	Contractor(s)/ Environment al Team (ET) & Independent Environment al Checker (IEC)		~		Implemented	-

Note: D – Design stage C – Construction O – Operation



EIA Reference	Recommended Environmental Protection Measures/ Mitigation Measures	recommended measures &	Implementation	Implementation Stage			Implementation Status	Relevant Legislation &
			Agent	D	С	0		Guidelines
Waste Manage	ement							
S8.5	Nomination of approved personnel to be responsible for standard site practices, arrangements for collection and effective disposal to an appropriate facility of all wastes generated at the site.	Contract mobilisation/ During construction	Contractor(s)		•		Implemented	-
S8.5	Training of site personnel in proper waste management and chemical handling procedures. Training will be provided to workers on the concepts of site cleanliness and appropriate waste management procedures, including waste reduction, reuse and recycling at the beginning of the construction works.	Contract mobilisation/ During construction	Contractor(s)		•		Implemented	-
S8.5	Provision of sufficient waste disposal points and regular collection for disposal.	All area/ During construction/ During operation	Contractor(s)		•	~	Implemented, rectified after observation	DEVB TC(W) No. 8/2010, Enhanced Specification for Site Cleanliness and Tidiness.
S8.5	Appropriate measures to reduce windblown litter and dust transportation of waste by either covering trucks or by transporting wastes in enclosed containers.	All area/ During construction	Contractor(s)		-		Implemented, rectified after observation	DEVB TC(W) No. 8/2010, Enhanced Specification for Site Cleanliness and Tidiness.
\$8.5	A waste management plan (WMP) as stated in the "ETWB TC(W) No. 19/2005, Environmental Management on Construction Sites" for the amount of waste generated, recycled and disposed of (including the disposal sites) will be established and implemented during the construction phase as part of the Environmental Management Plan (EMP). The Contractor will be required to prepare the EMP and submits it to the Architect/ Engineer under the Contract for approval prior to implementation.	All area/ During construction	Contractor(s)		×		Implemented	ETWB TC(W) No. 19/2005, Environmental Management on Construction Sites
S8.5	Separation of chemical wastes for special handling and appropriate treatment at the Chemical Waste Treatment Centre at Tsing Yi.	All area/ During construction	Contractor(s)		•		N/A	Chapters 2 & 3 Code of Practice on the Packagin Labelling & Storage of

Acuity Sustainability Consulting Limited



EIA Reference	Recommended Environmental Protection Measures/ Mitigation Measures	Objectives of the recommended measures & main concerns to address	Implementation Agent	Implementation Stage			Implementation Status	Relevant Legislation &
				D	С	0		Guidelines
								Chemical Wastes published under the Was Disposal Ordinance (Cap 354), Section 35
S8.5	Regular cleaning and maintenance programme for drainage systems, sumps and oil interceptors.	Land site/ During construction	Contractor(s)		~		Implemented, rectified after observation	Waste Disposal Ordinance (Cap 354)
S8.5	A recording system for the amount of wastes generated/ recycled and disposal sites. The trip- ticket system will be included as one of the contractual requirements and implemented by the contractor(s).	Land site/ During construction	Contractor(s)		*		Implemented	DEVB TC(W) No. 6/2010, Trip Ticket System for Disposal of Construction & Demolition Materials
S8.5	Segregation and storage of different types of waste in different containers, skips or stockpiles to enhance reuse or recycling of material and their proper disposal.	Land site/ During construction/ During operation	Contractor(s)		•		Implemented	WBTC 32/92, The Use of Tropical Hard Wood on Construction Site
S8.5	Encourage collection of aluminium cans and waste paper by individual collectors during construction with separate labelled bins provided to segregate these wastes from other general refuse by the workforce.	Land site/ During construction	Contractor(s)		•		Implemented	ETWB TCW No. 33/2002, Management of Construction and Demolition Material Including Rock
S8.5	Any unused chemicals and those with remaining functional capacity will be recycled as far as possible.	Land site/ During construction	Contractor(s)		~		N/A	-
S8.5	Use of reusable non-timber formwork to reduce the amount of C&D materials.	All areas/ During construction	Contractor(s)		~		N/A	WBTC 32/92, The Use of Tropical Hard Wood on Construction Site
S8.5	Prior to disposal of construction waste, wood, steel and other metals will be separated to the extent practical, for re-use and/or recycling to reduce the quantity of waste to be disposed of to landfill.	All areas/ During construction	Contractor(s)		•		Implemented	DEVB TC(W) No. 6/2010, Trip Ticket System for Disposal of Construction & Demolition Materials
S8.5	Proper storage and site practices to reduce the potential for damage or contamination of construction materials.	All areas/ During construction	Contractor(s)		•		Implemented, rectified after observation	-

Acuity Sustainability Consulting Limited



EIA Reference	Recommended Environmental Protection Measures/ Mitigation Measures	Objectives of the recommended measures & main concerns to address	Implementation Agent	Implementation Stage			Implementation Status	Relevant Legislation &
				D	С	0		Guidelines
S8.5	Plan and stock construction materials carefully to reduce amount of waste generated and avoid unnecessary generation of waste.	All areas/ During construction	Contractor(s)		√		Implemented	-
S8.5	A Sediment Quality Report (SQR) for sampling and chemical testing of the sediment will be prepared and submitted to the EPD for approval. The approved detailed sampling and chemical testing will be carried out prior to the commencement of the dredging activities to confirm the sediment disposal method.	Marine works/ During construction	Contractor(s)		✓		N/A	ETWB TC(W) No. 34/2002 and Dumping at Sea Ordinance (DASO)
S8.5	The management of dredged/ excavated sediment management requirement from <i>ETWB TC(W) No.</i> <i>34/2002</i> will be incorporated in the Specification of the Contract Documents.	Marine works/ During construction	WSD/ Contractor(s)		•		Implemented	ETWB TC(W) No. 34/2002 and Dumping at Sea Ordinance (DASO)
S8.5	The contractor will open a billing account with EPD in accordance with the Waste Disposal (Charges for Disposal of Construction Waste) Regulation for the payment of disposal charges.	Contract mobilisation/ During construction	Contractor(s)		✓		Implemented	Cap 354N Waste Disposal (Charges for Disposal of Construction Waste) Regulation
S8.5	A trip-ticket system will be established in accordance with DEVB TC(W) No. 6/2010 to monitor the reuse of surplus excavated materials off-site and disposal of construction waste and general refuse at transfer facilities/ landfills, and to control fly-tipping.	Contract mobilisation/ During construction	Contractor(s)		•		Implemented	DEVB TC(W) No. 6/2010, Trip Ticket System for Disposal of Construction & Demolition Materials
S8.5	The project proponent will also conduct regular inspection of the waste management measures implemented on site as described in the Waste Management Plan.	All area/ During construction	Contractor(s)/ Environmen tal Team (ET) & Independent Environmen tal Checker (IEC)		•		Implemented	ETWB TC(W) No. 19/2005, Environmental Management on Construction Sites



EIA Reference	Recommended Environmental Protection Measures/ Mitigation Measures	Objectives of the recommended measures & main concerns to address	Implementation Agent	Implementation Stage			Implementation Status	Relevant Legislation &
				D	С	0		Guidelines
S8.5	A recording system (similar to summary table as shown in Annex 5 and Annex 6 of Appendix G of ETWB TC(W) No. 19/2005) for the amount of waste generated, recycled and disposed of (including the disposal sites) will be established during the construction phase.	All area/ During construction	Contractor(s)		•		Implemented	Annex 5 and Annex 6 of Appendix G of ETWB TC(W) No. 19/2005
S8.5	Inert C&D materials (public fill) will be reused within the Project as far as practicable.	All area/ During construction	Contractor(s)		1		N/A	-
S8.5	Public fill and construction waste shall be segregated and stored in different containers or skips to facilitate reuse or recycling of materials and their proper disposal.	All area/ During construction	Contractor(s)		•		N/A	-
S8.5	Specific areas of the work site will be designated for such segregation and storage if immediate use is not practicable.	All area/ During construction	Contractor(s)		-		N/A	-
S8.5	To reduce the potential dust and water quality impacts of site formation works, C&D materials will be wetted as quickly as possible to the extent practice after filling.	All area/ During construction	Contractor(s)		-		Implemented	Air Pollution Control (Construction Dust) Regulation (Cap 311R); WPCO (Cap 358)
S8.5	Open stockpiles of excavated/ fill materials or construction wastes on-site should be covered with tarpaulin or similar fabric.	Land site/ During Construction, particularly dry season	Contractor(s)		-		Implemented	Air Pollution Control (Construction Dust) Regulation (Cap 311R)
S8.5	Chemical waste container shall be suitable for the substance they are holding, resistant to corrosion, maintained in a good condition, and securely closed.	All area/ During construction/ During operation	Contractor(s)/ WSD		•	•	NA	Waste Disposal (Chemical Waste) (General) Regulation; Code of Practice on the Packaging, Handling and Storage of Chemical Wastes
S8.5	Chemical waste container shall have a capacity of less than 450 L unless the specifications have been approved by the EPD.	All area/ During construction/ During operation	Contractor(s)/ WSD		√	•	NA	Waste Disposal (Chemical Waste) (General) Regulation; Code of Practice on the Packaging, Handling and Storage of Chemical Wastes



EIA Reference	Recommended Environmental Protection	Objectives of the recommended measures &	Implementation	Impler Stage	nentat	ion	Implementation Status	Relevant Legislation & Guidelines
		main concerns to address	Agent	D	С	0		Guidelines
S8.5	A label in English and Chinese shall be displayed on the chemical container in accordance with instructions prescribed in Schedule 2 of the Regulations.	All area/ During construction/ During operation	Contractor(s)/ WSD		•	~	NA	Waste Disposal (Chemical Waste) (General) Regulation; Code of Practice on the Packaging, Handling and Storage of Chemical Wastes
S8.5	Storage areas for chemical waste shall be enclosed on at least 3 sides.	All area/ During construction/ During operation	Contractor(s)/ WSD		•	~	Implemented	Waste Disposal (Chemical Waste) (General) Regulation; Code of Practice on the Packaging, Handling and Storage of Chemical Wastes
S8.5	Storage areas for chemical waste shall have an impermeable floor and bunding, of capacity to accommodate 110% of the volume of the largest container or 20% by volume of the chemical waste stored in that area, whichever is the greatest.	All area/ During construction/ During operation	Contractor(s)/ WSD		•	~	Implemented	Waste Disposal (Chemical Waste) (General) Regulation; Code of Practice on the Packaging, Handling and Storage of Chemical Wastes
S8.5	Storage areas for chemical waste shall have adequate ventilation.	All area/ During construction/ During operation	Contractor(s)/ WSD		•	•	Implemented	Waste Disposal (Chemical Waste) (General) Regulation; Code of Practice on the Packaging, Handling and Storage of Chemical Wastes
S8.5	Storage areas for chemical waste shall be covered to prevent rainfall entering (water collected within the bund must be tested and disposed of as chemical waste, if necessary).	All area/ During construction/ During operation	Contractor(s)/ WSD		•	×	Implemented	Waste Disposal (Chemical Waste) (General) Regulation; Code of Practice on the Packaging, Handling and Storage of Chemical Wastes
S8.5	Storage areas for chemical waste shall be	All area/ During	Contractor(s)/		✓	✓	Implemented	Waste Disposal

Acuity Sustainability Consulting Limited



EIA Reference	Recommended Environmental Protection	Objectives of the recommended measures &	Implementation	Imple Stage	mentat	ion	Implementation Status	Relevant Legislation &
		main concerns to address	Agent	D	С	0		Guidelines
	arranged so that incompatible materials are appropriately separated.	construction/ During operation	WSD					(Chemical Waste) (General) Regulation; Code of Practice on the Packaging, Handling and Storage of Chemical Wastes
S8.5	General refuse will be stored in enclosed bins or compaction units separately from construction and chemical wastes.	All area/ During construction/ During operation	Contractor(s)/ WSD		√	✓	Implemented	Waste Disposal (Chemical Waste) (General) Regulation; Code of Practice on the Packaging, Handling and Storage of Chemical Wastes
S8.5	Adequate number of waste containers will be provided to avoid over-spillage of waste.	All area/ During construction/ During operation	Contractor(s)/ WSD		✓	~	Implemented	DEVB TC(W) No. 8/2010 Enhanced Specification for Site Cleanliness and Tidiness.
S8.5	A reputable waste collector will be employed by the Contractor to remove general refuse from the site, separately from construction and chemical wastes, on a daily basis to minimise odour, pest and litter impacts.	All area/ During construction/ During operation	Contractor(s)/ WSD		•	•	N/A	-
S8.5	Recycling bins will be provided at strategic locations within the Site to facilitate recovery of recyclable materials (including aluminium can, waste paper, glass bottles and plastic bottles) from the Site. Materials recovered will be sold for recycling.	All area/ During construction/ During operation	Contractor(s)/ WSD		✓	√	Implemented	-
S8.5	To avoid any odour and litter impact, accurate number of portable toilets will be provided for workers on-site.	All area/ During construction	Contractor(s)		•		Implemented	-
S8.5	The burning of refuse on construction sites is prohibited by law.	All area/ During construction	Contractor(s)		1		Implemented	Air Pollution Control Ordinance (Cap 311)
S8.7	To facilitate monitoring and control over the contractors' performance on waste management, a waste inspection and audit	All facilities/ During construction	ET/ IEC		√		Implemented	-

Acuity Sustainability Consulting Limited



FIA Reference	Recommended Environmental Protection Measures/ Mitigation Measures	Objectives of the recommended measures &	Implementation	Implen Stage	nentati	-	Implementation Status	Relevant Legislation & Guidelines
		main concerns to address	Agent	D	С	0		Guideimes
	programme will be implemented throughout							
	the construction phase.							

Note: D – Design stage C – Construction O – Operation



EIA Reference	Recommended Environmental Protection Measures/ Mitigation Measures	Objectives of the recommended measures &	Implementation Agent	Stage		ion		Relevant Legislation & Guidelines		
		main concerns to address	Agent	D	С	0		Guidennes		
	Ecology									
S9.7	For slope mitigation works within the Clear Water Bay Country Park, to avoid tree felling and damages to trees, the exact locations of the flexible barrier foundation plates, soil nails and rock dowels can be adjusted during detailed design, and a setback distance from existing trees is recommended to be maintained as far as practical. A detailed specification describing the exact locations of the flexible barrier foundation plates, soil nails and rock dowels will be prepared to illustrate how the setback distance from existing trees would be implemented for tree avoidance.	Slope mitigation works area/ During detailed design/ During construction	Contractor(s)	~	~		Implemented	-		
S9.7	Pruning of tree canopies along the alignment of the flexible barriers shall be limited to a minimum.	Slope mitigation works area/ During construction	Contractor(s)		•		Implemented			
S9.7	The alignment of flexible barriers shall be optimized to preserve all species of conservation interest and minimize the impact to the existing vegetation as far as practicable. All individuals of <i>Marsdenia lachnostoma</i> within the slope mitigation areas shall be retained <i>in- situ</i> , by positioning the alignment of flexible barrier at a minimum 1.5m in a radius away from these individuals.	Slope mitigation works area/ During detailed design/ During construction	Contractor(s)	×	✓		N/A	-		
S9.7 and 9.10	At the detailed design stage prior to the commencement of the slope mitigation works, a vegetation survey shall be carried out at the slope mitigation areas within the Clear Water Bay Country Park to assess the condition and identify the location of each individual of <i>Marsdenia</i> <i>lachnostoma</i> and other flora species of conservation interest that may be directly affected by the construction works.	Slope mitigation works area/ During detailed design/ During construction	Contractor(s)	V	-		N/A	-		



EIA Reference	Recommended Environmental Protection	recommended messures X	Implementation Agent	Impleı Stage	mentat	ion	Implementation Status	Relevant Legislation & Guidelines
		main concerns to address	Agent	D	С	0		Guidelines
S9.7		Slope mitigation works area/ During construction	Contractor(s)		√		N/A	-
	and disturbed during construction. A sign identifying the site shall be attached to the fence and flagging tape shall be attached to the individuals to visualize their locations.							
S9.7 and S9.10	A specification for fencing and demarcating individuals of <i>Marsdenai lachnostoma</i> (or other flora species of conservation interest, if found) adjacent to the proposed alignment of the flexible barriers will be prepared to protect the species.	Slope mitigation works area/ During construction	Contractor(s)		√		N/A	-
S9.7	Induction training shall also be provided to all site personnel in order to brief them on this flora of conservation interest including the locations and their importance.	Slope mitigation works area/ During construction	Contractor(s)		√		N/A	-
S9.7	The resident site supervisory staff will closely monitor the conditions of concerned individuals during construction of flexible barriers in the close proximity.	Slope mitigation works area/ During construction	Contractor(s)		√		N/A	-
S9.7	Erect fences along the boundary of the works area before the commencement of works to prevent vehicle movements and encroachment of personnel onto adjacent areas.	All area/ During construction			√		Implemented	-
S9.7	Regularly check the work site boundaries to ensure that they are not breached and that damage does not occur to surrounding areas.	All area/ During construction	Environmental Team (ET)		~		Implemented	-
S9.7	Avoid any damage and disturbance, particularly those caused by filling and illegal dumping, to the surrounding habitats through proper management of waste disposal.	All area/ During construction	Contractor(s)		√		Implemented	-



EIA Reference	Recommended Environmental Protection Measures/ Mitigation Measures	Objectives of the recommended measures &	Implementation Agent	Impler Stage	mentat	ion	Implementatior Status	Relevant Legislation & Guidelines
		main concerns to address	Ayem	D	С	0		Guidennes
S9.7	Reinstate temporarily affected areas, particularly the habitats of plantation and shrubland-grassland immediately after completion of construction works, through on-site tree/shrub planting. The tree/shrub species will be chosen with reference to those in the surrounding area.	All area/ During construction	Contractor(s)		✓		N/A	-
S9.7	Affected habitats within the Clear Water Bay Country Bay shall be reinstated by hydro-seeding and planting of climbers and native shrub seedlings where practical upon completion of the slope mitigation works.	All area/ During construction	Contractor(s)		•		N/A	-

Note: D – Design stage C – Construction O – Operation



EIA Reference	Recommended Environmental Protection	Objectives of the recommended measures &	Implementation	Impleı Stage		ion	Implementation Status	Relevant Legislation &	
	Measures/ Mitigation Measures	main concerns to address	Agent	D	С	0		Guidelines	
	Landscape & Visual		1				1		
S11.10 & 11.11	The construction area and area allowed for temporary structures, such as the contractor's office, will be minimized to a practical minimum. (MM1)	All area/ Detailed design/ During construction/ During operation	WSD/ Contractor(s)	•	•	-	Implemented	-	
S11.10 & 11.11	At the detailed design stage, the design team will seek to minimize the landscape footprint of the Project and above ground facilities, while satisfying all other requirements. (MM2)	All area/ Detailed design/ During construction/ During operation	WSD/ Contractor(s)	•	•	•	Implemented	-	
S11.10 & 11.11	Design principles will be adopted to take into account the surrounding area, particularly Clear Water Bay Country Park behind and the nearby waterfront, with due consideration given to: - green roofs where practical (ie without equipment on the roof); - roadside planting; - aesthetic treatment of all structures; - vertical greening; screen planting along application site; and - landscape enhancement with amenity planting where practical including planting along the edge (site boundary) fence with native shrubs where feasible, - to reduce their visual impact and blend them into the surrounding landscape. (MM3)	All area/ Detailed design/ During construction/ During operation	WSD/ Contractor(s)	×	×	×	Implemented	-	
S11.10 & 11.11	All trees within the Project Site or the potential slope mitigation works area will be carefully protected during construction according to DEVB TCW No. 10/2013 – Tree Preservation (MM4)	All area/ Detailed design/ During construction/ During operation	WSD/ Contractor(s)	•	-	-	Implemented	ETWB TCW No. 3/2006 - Tree Preservation.	
S11.10 & 11.11	No tree within the Country Park will be felled. Trees within the Site unavoidably affected by the works will be transplanted where necessary and practical. For trees that need to be felled, compensatory planting will be provided to the satisfaction of relevant Government	All area/ Detailed design/ During construction/ During operation	WSD/ Contractor(s)	√	•	-	Implemented	DEVB TC(W) No. 10/2013	

Acuity Sustainability Consulting Limited



EIA Reference	Recommended Environmental Protection Measures/ Mitigation Measures departments. A compensatory tree planting proposal including locations of tree compensation will be submitted to seek relevant government department's approval, in accordance with DEVB TC(W) No. 10/2013. (MM5)	Objectives of the recommended measures &	Implementation Agent	Implei Stage	mentat	ion	Implementation Status	Relevant Legislation & Guidelines
		main concerns to address	Agem	D	С	0		Guidennes
S11.10 & 11.11	Any slope mitigation works necessary to address natural terrain hazards, will be minimized to minimize any potential environmental impact to the Country Park e.g. soil nailing and rock stabilization will aim to avoid existing trees e.g. should any restoration of vegetation be necessary, the best planting matrix with native species will be established, with the aim of resembling the existing vegetation. (MM6)	All area/ Detailed design/ During construction/ During operation	WSD/ Contractor(s)	-	•	×	N/A	
S11.10 & 11.11	Dredging works for the installation of intake structures and outfall diffusers should be minimized to avoid or reduce any potential environmental impacts to as low as reasonably practicable (ALARP). The intake and outfall structures (e.g. intake openings and diffuser heads) will be prefabricated and transferred to site for installation. (MM7)	All area/ Detailed design/ During construction/ During operation	WSD/ Contractor(s)	•	•	•	N/A	
S11.10 & 11.11	All night-time lighting will be reduced to a practical minimum both in terms of number of level and will be hooded and directional. (MM8)units and lux level and will be hooded and directional. (MM8)	All area/ Detailed design/ During construction/ During operation	WSD/ Contractor(s)	•	•	•	Implemented	-

Note: D – Design stage C – Construction O – Operation



EIA Reference	Recommended Environmental Protection Measures/ Mitigation Measures	Objectives of the recommended measures &	Implementation	Impler Stage		ion		Relevant Legislation & Guidelines
	weasures/ wiltigation weasures	main concerns to address	Agent	D	С	0		Guidelines
	Landfill Gas Hazard							
S12.7	During all works, safety procedures should be implemented to minimise the risks of fires and explosions, asphyxiation of workers and toxicity effects resulting from contact with contaminated soil and groundwater.	All area/ Detailed design/ During construction/ During operation	Contractor(s)		✓	~	Implemented	-
S12.7	During trenching and excavation as well as creation of confined spaces at near to or below ground level, precautions should be clearly laid down and rigidly Gas detection equipment and appropriate breathing apparatus should be available and used when entering confined spaces or trenches deeper than 1 metre.	All area/ Detailed design/ During construction/ During operation	Contractor(s)	•	•		Implemented	
S12.7	The Contractor should make the workers are aware of potential hazards of working in confined spaces (any chamber, manhole or culvert which is large enough to permit access to personnel). Such work in confined spaces is controlled by the Factories and Industrial Undertakings (Confined Spaces) Regulations of the Factories and Industrial Undertakings Ordinance. Following the Safety Guide to Working in Confined Spaces ensures compliance with the above regulations.	All area/ Detailed design/ During construction/ During operation	Contractor(s)	•	×	•	Implemented	
S12.7	Safety officers, specifically trained with regard to landfill gas and leachate related hazards and the appropriate actions to take in adverse circumstances, should be present on the site throughout the works, in particular, when works are undertaken below grade.	All area/ Detailed design/ During construction/ During operation	Contractor(s)	-	•	~	Implemented	
S12.7	All personnel who work on site and all visitors to the site should be made aware of the possibility of ignition of gas in the vicinity of the works, the possible presence of contaminated water and the need to avoid physical contact with it.	All area/ Detailed design/ During construction/ During operation	Contractor(s)	-	•	•	Implemented	

Acuity Sustainability Consulting Limited



EIA Reference	Recommended Environmental Protection Measures/ Mitigation Measures Monitoring for landfill gas should be undertaken in all excavations, manholes, chambers (particularly during pipe jacking) and any confined spaces through the use of an intrinsically safe portable instrument, appropriately calibrated and capable of measuring the concentrations of methane. carbon dioxide and oxygen.	Objectives of the recommended measures &	Implementation	Imple Stage	mentat	ion	Implementation Status	Relevant Legislation & Guidelines
		main concerns to address	Agent	D	С	0		Guidelines
S12.7		All area/ Detailed design/ During construction/ During operation	Contractor(s)	-			Implemented	
S12.7	Monitoring frequency and areas to be monitored should be specified prior to commencement of groundwork, either by the Safety Officer, or by an appropriately qualified person. All measurements should be recorded and documented.	All area/ Detailed design/ During construction/ During operation	Contractor(s)		▲		Implemented	
S12.7	Proceed drilling with adequate care and precautions against the potential hazards which may be encountered.	All area/ Detailed design/ During construction/ During operation	Contractor(s)	√	1	•	Implemented	
S12.7	Prior to the commencement of the site works, the drilling contractor should devise a 'method-of- working' statement covering all normal and emergency procedures (including but not limited to number of operatives, experience and special skills of operatives, normal method of operations, emergency procedures, supervisors responsibilities, storage and use of safety equipment, safety procedures and signs, barriers and guarding). The site supervisor and all operatives must be familiar with this statement.	All area/ During construction/ During operation	Contractor(s)	×			N/A	
S12.7	Where below ground service entries are necessary to the Incoming Switchgear Room, 132 kV Substation and Chlorine Store (I) and (II), the entry point should be sealed to prevent gas entry. In addition, any below grade cable trenches entering the Incoming Switchgear Room and 132 kV Substation can become the	All area/ Detailed design/ During construction/ During operation	Contractor(s)	·		~	N/A	

Acuity Sustainability Consulting Limited



EIA Reference	Recommended Environmental Protection Measures/ Mitigation Measures	Objectives of the recommended measures &	Implementation Agent	Impler Stage			Implementation Status	Relevant Legislation & Guidelines
		main concerns to address	Agent	D	С	0		Guidennes
	pathway for landfill gas and hence grilled metal covers should be used.							
S12.7	It is recommended regular landfill gas monitoring should be carried out at the Incoming Switchgear Room, 132 kV Substation and Chlorine Store (I) and (II). The monitoring frequency will be monthly for the first year of operation. If the monitoring results show no sign of landfill gas migration, reduce the monitoring frequency to once every six months.	All area/ Detailed design/ During construction/ During operation	Contractor(s)	✓	✓	✓	N/A	
S12.7	The manholes and utility pits within the Project Site and along the fresh water mains. Each manhole/ utility pit should be monitored with two measurements (at mid depth and base). Each measurement should be monitored for a minimum of 10 minutes. A steady reading and peak reading should be recorded at each manhole/ utility pit and for each measurement. The need for venting the manhole/ utility pit and further monitoring will be reviewed after the initial monitoring.	All area/ Detailed design/ During construction/ During operation	Contractor(s)	•	×	×	Impliemented	
S12.7	All construction, operation and maintenance personnel working on-site as well as visitors should be made aware of the hazards of landfill gas and its possible presence on-site. This should be achieved through a combination of posting warning signs in prominent places and also by access to detailed information on landfill gas hazards and the designs and procedural means by which these hazards are being minimised on-site.	All area/ Detailed design/ During construction/ During operation	Contractor(s)	-	•	•	Implemented	

Note: D – Design stage C – Construction O – Operation



Appendix D

Impact Monitoring Schedule of the Reporting Month





Appendix E

Noise Monitoring Equipment Calibration Certificate





Appendix F

Event/Action Plan for Noise Exceedance



Event and Action Plan for Construction Noise Monitoring

Event	Act	tion						
	ЕТ				ER		Со	ntractor
Action Level	1.	Carry out investigation to identify the source and cause of the	1.	Review the analyzed results submitted by the ET	1.	Confirm receipt of Notification of Exceedance in writing	1.	Submit noise mitigation proposals if required, to the IEC and ER
		complaint/ exceedance(s)	2.	Review the proposed remedial	2.	Require Contractor to propose	2.	Implement noise mitigation
	2.	Notify IEC, ER, and Contractor and report the results of investigation		measures by the Contractor and advise the ER accordingly		remedial measures for the analysed noise problem		proposals.
		to the Contractor, ER and the IEC	3.	Supervise the implementation of	3.	Ensure remedial measures are		
	3.		remedial measures	prop	properly implemented			
	4.	If the complaint is related to the Project, conduct additional monitoring for checking mitigation effectiveness and report the findings and results to the IEC, ER and the Contractor						



Appendix G

Noise Monitoring Data





Appendix H

Waste Flow Table



Monthly Summary Waste Flow TableName of Department:WSDContract No. / Works Order No.:13/WSD/16Monthly Summary Waste Flow Table for February 2020

		Actual Quantities o	f <u>Inert</u> Construction Wa	ste Generated Mo	onthly	
Month	Total Quantity Generated (see Note 4)	Hard Rock and Large Broken Concrete (see Note 3)	Reused in the Contract	Reused in other Projects	Disposed of as Public Fill	Imported Fill (see Note 1)
	(in '000m ³)	(in '000m ³)	(in '000m ³)	(in '000m ³)	(in '000m ³)	(in '000m ³)
2018	1.157	0.063	0.000	0.000	1.157	0.518
2019	2.520	0.043	2.211	0.000	2.520	3.200
Jan 2020	0.151	0.003	0.000	0.000	0.151	0.077
Feb 2020	0.185	0.000	0.000	0.000	0.185	0.170
Sub-total	0.336	0.003	0.000	0.000	0.336	0.247
Total for 2020	0.336	0.003	0.000	0.000	0.336	0.247



		Actual Quantities of	<u>Non-inert</u> Constructio	n Waste Generated Mo	nthly	
Month	Metals	Paper/ cardboard packaging	Plastics (see Note 2)	Chemical Waste	Others, e.g. General Refuse disposed at Landfill	
_	(in '000kg)	(in '000kg)	(in '000kg)	(in '000kg)	(in '000m ³)	
2018	0.000	0.417	0.000	0.000	0.139	
2019	0.000	0.062	0.000	0.000	0.102	
Jan 2020	0.000	0.055	0.000	0.000	0.002	
Feb 2020	0.000	0.050	0.000	0.000	0.001	
Sub-total	0.000	0.105	0.000	0.000	0.003	
	0.000		0.000	0.000		
Total for 2020	0.000	0.105	0.000	0.000	0.003	

Notes:

1. The waste flow table shall also include C&D materials that are specified in the Contract to be imported for use at the Site.

2. Plastic refer to plastic bottles/containers, plastic sheets/foam from packaging materials.

3. Broken concrete for recycling into aggregate.



- 4. "Total Quantity Generated" only refers to the actual quantities of inert C&D materials generated monthly excluding those that will be recycled (Hard Rock and Large Broken Concrete, Reused in the Contract, Reused in other Projects). Imported fill will not be included in "Total Quantity Generated" as those C&D materials are not generated from this project.
- 5. Source and types of Imported Fill in the reporting month
 - i. K. Wah Quarry Company Limited (10mm Granular Material): 35.88 m³ (71.76 tonnes/3 truck-load)
 - ii. K. Wah Quarry Company Limited (Soil): 134.365 m³ (268.73 tonnes/ 11 truck-load)

6.	6. The amount of Hard Rock and Large Broken Concrete are disposed to public fill, the breakdown of C&D materials disposed to public fill is sho	wn as below:

Type of C&D Materials	Description of C&D Materials	C&D Waste Disposed (Volume) (m ³)
	Bentonite	
	Broken Concrete	10.1
	Broken Rock	
	Mixed Construction Waste (>50% inert)	
Inort	Building Debris	
Inert	Mixed Rock and Soil	77.9
	Reclaimed Asphalt Pavement	26.55
	Slurry	30.5
	Soil	40.15
	TOTAL =	185.2
Non-inert		1.05



Appendix I

Landfill Gas Equipment Certificate

Monitoring Calibration





香港新界葵涌葵昌路58-70號永祥工業大廈10樓B室

Unit B, 10/F., Wing Cheung Industrial Building, 58-70 Kwai Cheong Road, Kwai Chung, New Territories, HK Tel: (852) 2751 7770 Fax: (852) 2756 2051 E-mail: rotter@rotter.com.hk

Calibration Report - Gas Detector

		_		
Customer: Penta-Ocear	1 Construction Co., Ltd	Serial # : 181-14		QRAE II
		Firmware : V3.5		LEL/02/CO/H2S
		Cal date : 29-Aug-	2019 Inspected:	Teddy
SENSOR DATA :		1	-2	
				1
Calibration dates:	LEL sensor (ME)	O2 sensor	CO sensor (Tox1)	H2S sensor (Tox2)
After Calibration levels	29-Aug-2019 50%	29-Aug-2019	29-Aug-2019	29-Aug-2019
larm levels (Low):	10.00%	18.00%	50 ppm	10.2 ppm
larm levels (High):	20.00%		35 ppm	10 ppm
WA Level:	20.00%	23.50%	200 ppm	20 ppm
STEL Level :			35 ppm	10 ppm
		== J	100 ppm	15 ppm
Status;				80 Be
ump Speed	Low	Back Light	Manual	1
lock	Yes	Measure	Average	1
				1
EL Gas Selection				
LEL Calibration Gas	Methane	LEL measurement Gas	Methane	1
	LEL_custom_gas	LEL Custom Factor	1.0	4
EL Custom Gas				

Notes:

The unit was calibrated and checked under good working condition

**Next calibration due on or before 28 August 2020

Serviced by Rotte Transformed Ltd



Appendix J

Landfill Gas Monitoring Data



Contract no. 13/WSD/16 Mainlaying in Tseung Kwan O Penta-Ocean - Concentric Joint Venture Landfill Gas Monitoring –Field Measurement Recording Sheet

Name of site: 13/WSD/16 - Mainlaying in Tseung Kwan O Date of measurement:

Sampling equipment used:	Dates calibrated
PGM-2400P (QRAE II)	29 Aug 2019
_	

ENVIRONMENTAL PROTECTION DEPARTMENT

Sample location	Date of measurement	Sampling time	Monitoring wells / Surface Gas Emission						
		<u>.</u>	Weather condition	Balance gas (%)	Flammable gas (methane %)	Carbon monoxide(%)	Oxygen (%)	Temp (°C) / Pressure (mbar)	Remark Depth (m)
Jacking Pit C	3/2/200	0925	Ene	0	0	Ú	20.9	17/ 1021	0.2
_	3/2/2020	1425	Fine	0	0	0	20.9	20/1019	0.2
CH. CT. 0407~1+57	3/2/2020	0955	Fire	0	Û	0	20.9	18/1022	3.1
	3/2/2020	1455	Fine	9	0	Ð	20.9	20/1018	3.)
CH. CA 4+25	3/2/2020	1010	Fire	0	0	0	20.9	18/1022	3.5
	3/2/2020	1/210	Fine	0	-g	0	20.9	20/108	3.5
157 RHB	3/2/2020	lors	File	0	0	0	20.9	19/622	1.0
	7/2/2020	1222	Fine	0	D	0	20.9	20/ 1018	1.0
CH.A 12+40	3/2/2020	[[00	Fire	0	0	C	2.2.9	19/1022	X.3
	3/2/2020	600	Fire	n	Q	ç	20.9	20/1013	X-3
Jacking P+B	3/2/2020	1/12	Fial	0	0	0	20.9	19/ 1021	4.0
	2/2/2020	1615	Fire	D	0	0	20.9	20/ 1013	4.0
MWT 2	3/2/2020	[[20	Fine	0	0	9	20.9	20/ 1021	0.6
	3/2/2020	1650	Flock	0	0	0	20.6	19/1018	0.6

Name & Designation

Field Operator:

Ken NG (Assistant Engineer)

<u>Date</u> Signature '

Verz

3/2/2020

Laboratory Staff:

Checked by:

ENVIRONMENTAL RESOURCES MANAGEMENT

13

Acuity Sustainability Consulting Limited

.



Contract no. 13/WSD/16 Mainlaying in Tseung Kwan O Penta-Ocean - Concentric Joint Venture Landfill Gas Monitoring -Field Measurement Recording Sheet

Name of site: 13/WSD/16 - Mainlaying in Tseung Kwan O Date of measurement:

Sampling equipment used:	Dates calibrated
PGM-2400P (QRAE II)	29 Aug 2019
	-

ENVIRONMENTAL PROTECTION DEPARTMENT

Sample location	Date of measurement	Sampling time	Monitoring wells / Surface Gas Emission					*****	
		-	Weather condition	Balance gas (%)	Flammable gas (methane %)	Carbon monoxide(%)	Oxygen (%)	Temp (°C) / Pressure (mbar)	Remark Depth (m)
Jacking Pit C	4/2/2020	0925	Fine	0	0	0	20.9	15/1024	0.2
	4/2/2020	1425	File	0	p.	0	20.9	18/1019	0.2
CH. CT 0407~ HST	4/2/2020	0955	Fire	9	0	0	20.9	16/102	3.1
İ	4/2-/2020	1455	Fine	0	0	0	22.9	18/199	3.)
CH. CA 4+25	4/2/2020	1010	File	0	9	c	20.9	VI/ IOLL	3,5
	4/2/2020	1210	Ene	2	- 0	q	20.9	18/1019	3.5
137 RH B	4/2/2020	1025	Fire	J.		0	20.9	17/1022	1.0
	4/2/2020	[YZX]	Fire	0	0	0	20.9	18/1019	1.0
CH.A 12+40	4/2/2020	100	Fire	0	0	0	28.9	17/1022	<u>እ</u> ን
	4/2/2020	600	Fire	9	0	0	20.3	18/1019	5.7
Jacking Fit B	4/2/2020	1115	Fire	1	0	0	20.9	17/104	4,0
<u> </u>	4/2/2020	1615	Fiaz	0	0	0	20.9	8/1018	40
MWT 2	4/2/2020	((20	Fine	Ĵ	0	0	2.9	[9/102]	0.6
1	4/2/2020	1650	Fire	5	0	10	22.4	13/1018	0.6

Name & Designation

<u>Date</u> Signature '

luig

Field Operator:

Ken NG (Assistant Engineer)

4/2/2020

Laboratory Staff:

Checked by:

ENVIRONMENTAL RESOURCES MANAGEMENT



Contract no. 13/WSD/16 Mainlaying in Tseung Kwan O Penta-Ocean - Concentric Joint Venture Landfill Gas Monitoring –Field Measurement Recording Sheet

Name of site: 13/WSD/16 - Mainlaying in Tseung Kwan O Date of measurement:

Sampling equipment used:	Dates calibrated
PGM-2400P (QRAE II)	29 Aug 2019

Environmental Profection Department

Sample location	Date of measurement	Sampling time	Monitoring wells / Surface Gas Emission				<u>Cid kaktooroore eere</u>		
			Weather condition	Balance gas (%)	Flammable gas (methane %)	Carbon monoxide(%)	Oxygen (%)	Temp (°C) / Pressure (mbar)	Remark Depth (m)
Jacking Pit C	5/2/2020	0925	Fire	0	0	0	20.9	17/1022	0.2
	5/ 2 / 2020	1425	Fire	ſŪ.	C	0	20.9	18/ 1019	0.2
<u>CH CT 0407~ 1457</u>	5/2/2020	0955	the	0	D	D	20.4	17/ 1022	3-1
	5/2-/2020	1455	Ral	0	0	0	20.4	18/1019	3.]
CH.CA4+25	5/2/2020	010	Fire	Q	0	0	20.9	17/1022	3,5
	X/2/2020	1210	Fine	Û	. 0	2	20.1	19/1019	3.5
137 RH B	5/2/2020	025	FILE	0	0	Û	20.9	17/1022	1.0
	5/2/2020	525	Fine	0	0	0	20.9	17/1019	1-0
(H.A 12+4)	X/2/2020	1 [00	tine	9	2	0	20.9	18/1022	X 3
	5/2/2020	600	Fire	0	0	0	20.9	17/1019	X-7
Jacking P.+ B	5/2/2020	1112	Fal	0	Q	0	20.9	18/1022	4.0
	5/2/2020	1615	Fire	0	0	0	22.9	17/1019	4.0
MWT 2_	\$/2/000	([20	Fhe	-V	3	C	20.9	18/1021	0.6
	\$ 2./2020	1650	Fire	\$	0	Q	20 9	17/1019	0.6

Name & Designation

Signature <u>Date</u>

Viny

Field Operator:

tor: Ken NG (Assistant Engineer)

5/2/2020

Laboratory Staff:

Checked by:

ENVIRONMENTAL RESOURCES MANAGEMENT



Contract no. 13/WSD/16 Mainlaying in Tseung Kwan O Penta-Ocean - Concentric Joint Venture Landfill Gas Monitoring -Field Measurement Recording Sheet

Name of site: 13/WSD/16 - Mainlaying in Tseung Kwan O Date of measurement:

Sampling equipment used:	Dates calibrated
PGM-2400P (QRAE II)	29 Aug 2019

ENVIRONMENTAL PROTECTION DEPARTMENT

Sample location	Date of measuremen	Sampling t time	Monitoring wells / Surface Gas Emission						
:			Weather condition	Balance gas (%)	Flammable gas (methane %)	Carbon monoxide(%)	Oxygen (%)	Temp (°C) / Pressure (mbar)	Remark Depth (m)
Jacking Pit C	6/2/2026	0925	Fire	6	0	0	20.9	16/1021	S.0
0	6/2/2021		Fine	0	Ð	0	20.9	19/1018	0.2
CH CT 0407~ 1457	6/2/2024	0955	Fire	0	o	0	20.9	16/1022	3.1
	6/2/2020	1455	Five	0	G	0	20.9	19/1018	3.1
CH.CA 4+25	6/2/2020	1010	tive	0	C C	0	20.9	16/1022	3.5
	6/2/2020	1510	Fine	0	-ŵ		20.9	19/1018	3.5
137 R+B	6/2/2020	025	Fine	0	D	p	22.9	16/104	.0
	6/2/2020	222	Fire	0	0	n	20.9	18/1018	1.0
(H.A 12+40	6/2/2020		Fire	0	0	0	20.9	16/104	¥:3
i	h/2/200	1600	F:12	0	0	0	20.4	18/1017	X-3
Jacking Pit B	6/2/2024		Fire	0	0	0	22.3	16/1021	40
-	6/2/2020	1615	Fire	0	0	0	2.9.9	18/ 1018	4.0
MWT 2_	6/2/2024	1 (120	Fire	0	0	0	20.9	17/1021	0.6
	6/2/202	1650	Fire	0	0	0	20.3	18/1018	0.6

Name & Designation

Signature Ken NG (Assistant Engineer) Keiry

Date 6/2/2020

Field Operator: Laboratory Staff:

Checked by:

ENVIRONMENTAL RESOURCES MANAGEMENT



Contract no. 13/WSD/16 Mainlaying in Tseung Kwan O Penta-Ocean - Concentric Joint Venture Landfill Gas Monitoring -Field Measurement Recording Sheet

Name of site: 13/WSD/16 - Mainlaying in Tseung Kwan O Date of measurement:

Sampling equipment used:	Dates calibrated
PGM-2400P (QRAE II)	29 Aug 2019

ENVIRONMENTAL PROTECTION DEPARTMENT

Sample location	Date of measurement	Sampling time	Monitoring wells / Surface Gas Emission							
			Weather condition	Balance gas (%)	Flammable gas (methane %)	Carbon monoxide(%)	Oxygen (%)	Temp (°C) / Pressure (mbar)	Remark Depth (m)	
Jacking Pit C	7/2/2020	0925	Rain	0	0	0	20.9	19/1023	۵.گ	
0	7/2/2020	1425	Zain	0	0	G	20.9	20/1020	0.2	
CH. CT 0407~ 1+57	7/2/2020	0955	Rain	0	0	0	20.9	20/1023	3.1	
	7/2/2020	1455	Fain	. 0	0	0	209	20/1020	3.]	
CHEATTS	7/2/2020	1810	Rain	0	9	0	20.9	19/1023	<u>3</u> ,5	
	7/2/2020	1510	Rain Rain	D	· Ø	0	70.9	20/ 1020	3.5	
137 P.7 B	7/2/2020	025	Rain	0	¢	2	20.9	20/1023	1.0	
	7/2/2020	122	Rain	Q	0	0	22.9	19/1020	1.0	
(H.A 12+40	7/2/200	00	Rain	0	0	0	20.9	20/1023	¥7	
	7/2/20	1600	Lain .	0	0	0	20.9	19/1020	5.3	
Jacking Pit B	7/2/2020	1115	Rain	ą	0	0	20.9	21/1022	7.0	
0	7/2/2020	1615	Rain	0	0	0	20.9	19/1020	X 0	
MWT Z_	7/2/2020	[[20	RAin	Û	0	0	20.4	20/1022	0.6	
	7/2/2020	1650	Rain	0	0	0	20-9	19/1020	0.6	

Name & Designation

Signature Date King

Field Operator:

Ken NG (Assistant Engineer)

7/2/2020

Laboratory Staff:

Checked by:

ENVIRONMENTAL RESOURCES MANAGEMENT



Contract no. 13/WSD/16 Mainlaying in Tseung Kwan O Penta-Ocean - Concentric Joint Venture Landfill Gas Monitoring –Field Measurement Recording Sheet

......

Name of site: 13/WSD/16 - Mainlaying in Tseung Kwan O Date of measurement:

Sampling equipment used:	Dates calibrated
PGM-2400P (QRAE II)	29 Aug 2019

ENVIRONMENTAL PROTECTION DEPARTMENT

Sample location	Date of measurement	Sampling time	Monitoring wells / Surface Gas Emission							
	_		Weather condition	Balance gas (%)	Flammable gas (methane %)	Carbon monoxide(%)	Oxygen (%)	Temp (°C) / Pressure (mbar)	Remark Depth (m)	
Jacking Pit C	8/2/2020	0925	Fire	0	c	0	20.9	17/1024	6.0	
0	8/2/2020	1425	Fine	0	0	ົ <u></u> ົ	20.9	19/1023	0.2	
CH. CT 0+07~ 1+57		0955	Fire	0	0	0	20.3	17/1025	3.1	
	\$12 /2020	1455	Fine	0	J	0	20.9	18/1223	3.]	
CH. CA 4+25	\$12/2020	1010	Fire	C	0	0	20.9	17/1025	35	
	8/2/2020	1510	E've	0	-0	0	20.4	18/1023	3.5	
137 RHB	\$/2/2020	1025	Fire	0	C	0	20.9	17/1025	1.0	
	8/2/2020	1222	Fine	. 0	0	C	20.3	18/1023	1.0	
(HA 12+40	8/2/2020	100	Fine	ç	0	0	20,9	17/1925	¥ 3	
	\$12/200	1600	Fine	ρ	0	C	20.9	18/1023	5.3	
Jacking Pit B	8/2/2020	1112	Fine	C	0	0	20.3	17/1025	6.0	
	8/2/2020	1615	Fire	0	۵	0	20.9	18/1027	6.0	
MWT 2	8/2/2020	([20	FINE	0	0	0	20.9	17/1025	0.6	
1	8/2/2020	1650	Five	a	0	0	20,9	18/1023	0.6	

<u>Signature</u> Veuy

Name & Designation

Field Operator:

Ken NG (Assistant Engineer)

<u>Date</u> 8/2/2020

Laboratory Staff:

-

Checked by:

ÉNVIRONMENTAL RESOURCES MANAGEMENT

. _._...



Contract no. 13/WSD/16 Mainlaying in Tseung Kwan O Penta-Ocean - Concentric Joint Venture Landfill Gas Monitoring —Field Measurement Recording Sheet

Name of site: 13/WSD/16 - Mainlaying in Tseung Kwan O Date of measurement:

Sampling equipment used:	Dates calibrated
PGM-24C0P (QRAE II)	29 Aug 2019

Sample location	Date of measurement	Sampling time	Monitoring wells / Surface Gas Emission							
			Weather condition	Balance gas (%)	Flammable gas (methane %)	Carbon monoxide(%)	Oxygen (%)	Temp (°C) / Pressure (mbar)	Remark Depth (m)	
Jacking Pit C	10/2/2020	0925	Fire	0	0	0	20.9	15/1925	Q.2	
0	13/2/2020	1425	Fine	0	ିତ	0	20.9	17/102	08	
CH . CT 0+07~ 1+57	10/2/2020	0955	FLE	0	Û	C	7.0:5	15 / 1025	3.L	
	10/2/2020	1455	Fine	С	0	0	25.4	18/ 1022	3.]	
(H.UA+25_	10/2/2020	1010	FINE	0	9	0	20.9	15/ 1525	35	
	10/2/2020	1210	Fire	0	. 0	a	20.9	18/ 1022	3.5	
137 RHB	13/2/2020	1025	Fire	Ø	0	C	20.3	16/1025	1.0	
	0/2/2020	1222	Fine	ů	9	0	20.4	18/ 102	ι -θ	
CH.A 12+40	10/2/2020	(00	the	0	0	9	1.0.9	17/1027	<u>ን</u> ን	
	0/2/2020	1600	FINE	0	0	2	20.9	13/1022	X-3	
Jacking Pit B	10/2/2020	1112	Ehe	0	0	D	20.3	17/1044	6.0	
	10/2/2020	1615	FILE	, o	0	G	20.4	17/1022	6.0	
MWT 2_	10/2/2020	((20	Fire	0	0	o	20.4	17/1247	0.6	
	10/2/2020	1650	Eine	C	0	0	20.9	17/1022	0.6	

<u>Name & Designation</u> Ken NG (Assistant Engineer)

Signature <u>Date</u> Kuiz 10/2/2020

Field Operator:

Laboratory Staff:

Checked by:

ENVIRONMENTAL RESOURCES MANAGEMENT

Environmental Protection Department



Contract no. 13/WSD/16 Mainlaying in Tseung Kwan O Penta-Ocean - Concentric Joint Venture Landfill Gas Monitoring -Field Measurement Recording Sheet

Name of site: 13/WSD/16 - Mainlaying in Tseung Kwan O Date of measurement:

Sampling equipment used:	Dates calibrated
PGM-2400P (QRAE II)	29 Aug 2019

Sample location	Date of measurement	Sampling time	Monitoring wells / Surface Gas Emission							
			Weather condition	Balance gas (%)	Flammable gas (methane %)	Carbon monoxide(%)	Oxygen (%)	Temp (°C) / Pressure (mbar)	Remark Depth (m)	
Jacking Pit C	11/2/2020	0925	Kain	0	0	0	20,9	17/1022	0.2	
۵	11/2/2020	14-05	Rain	0	Ö	Q	20.9	18/1019	0.8	
CH. CT 0+07~ 1+57	11/2/2020	0955	Rain	0	C	n	20,9	16/1023	3.1	
	11/2/2020	1455	Fain	0	Ð	0	22.4	18/1019	3.)	
(H.CA 4+25	11/2/2020	1010	Pain	0	0	0	2.0.9	17/1022	3.5	
	11/2/2020	1210	Rain	0	0 .	0	22.9	18/-1019	3.5	
137 RH B	11/2/2020	1025	Rain	0	0	0	20.4	17/ 10LL	1.0	
	11/2/2020	[252	Bain	0	J	U	20.9	18/1019	1.0	
(H.A 12+40	11/2/2020	100	Khin	0	0	Ø	20.9	17/1026	X.3	
	11/2/200	1600	Lain	Ŷ	C	Ó	20.9	18/1019	X-3	
Jacking Pit B	11/2/2020	1/12	Kain	0	0	0	20.9	17/1022	6.0	
<u> </u>	11/2/2020	1615	Kain	0	0	Û	20.9	17/199	6.0	
MWT 2_	1/2/2020	((20	Lain	0	Q	C	20.9	18/102L	0.6	
	11/2/2020	1650	Kain	0	U	0	20.0	16/1019	0.6	

Name & Designation

Date Signature Keny

Field Operator:

Ken NG (Assistant Engineer)

11/2/2020

Laboratory Staff:

Checked by:

ENVIRONMENTAL RESOURCES MANAGEMENT

ENVIRONMENTAL PROTECTION DEPARTMENT 13



Contract no. 13/WSD/16 Mainlaying in Tseung Kwan O Penta-Ocean - Concentric Joint Venture Landfill Gas Monitoring —Field Measurement Recording Sheet

Name of site: 13/WSD/16 - Mainiaying in Tseung Kwan O Date of measurement:

Sampling equipment used:	Dates calibrated
PGM-2400P (QRAE II)	29 Aug 2019

ENVIRONMENTAL PROTECTION DEPARTMENT

Sample location	Date of measurement	Sampling time	Monitoring wells / Surface Gas Emission						
Ē		- -	Weather condition	Balance gas (%)	Flammable gas (methane %)	Carbon monoxide(%)	Oxygen (%)	Temp (°C) / Pressure (mbar)	Remark Depth (m)
Jacking Pit C	12/2/2020	0925	Rei a	0	C	0	203	20/1020	6.2
	12/2/2020	1425	Rain	0	0	0	209	25/1016	0.2
CH. CT. 0+07~ 1+57	12/2/2020	0955	Rain	0	D	0	20.9	20/1000	3.1
	12/2/2020	1455	2-21-5	0	0	0	22.3	23/1015	3)
CH.CA+25	12/2/2020	1010	200	0	0	0	202	20/1020	3.5
	12/2/2020	1510	Rain	3	0	0	209	22/ 1016	3.5
137 RH B	12/2/2020	1025	Pain	6	ð	0	20.9	20/1020	1.0
	12/2/2020	(525	Rain	С		0	20.9	22/1016	1.0
(H.A 12+40	12/2/2020	00	Rain	0	o	0	72.9	20/1020	¥.7
	12/2/2020	1600	Bain	0	0	t	20.9	22/1016	5.3
Jacking Pit B	12/2/2020	1112	Rain	0	0	0	20.9	20/1019	6.0
<u> </u>	12/2/2020	1615	Rain	0	O	0	20.3	22/1016	6.0
MWT 2_	12/2/2020	(120	Bain	C	0	0	20,9	21/1019	0.6
	2/2/2020	1650	Rain	0	0	С	20.9	21/1016	0.6

Signature

Kenz

Name & Designation

Field Operator:

Ken NG (Assistant Engineer)

<u>Date</u> 12/2/2020

Laboratory Staff:

Checked by:

ENVIRONMENTAL RESOURCES MANAGEMENT



Contract no. 13/WSD/16 Mainlaying in Tseung Kwan O Penta-Ocean - Concentric Joint Venture Landfill Gas Monitoring –Field Measurement Recording Sheet

Name of site: 13/WSD/16 - Mainlaying in Tseung Kwan O Date of measurement:

Sampling equipment used:	Dates calibrated
PGM-2400P (QRAE II)	29 Aug 2019

ENVIRONMENTAL PROTECTION DEPARTMENT

Sample location	Date of measurement	Sampling time	Monitoring wells / Surface Gas Emission						
			Weather condition	Balance gas (%)	Flammable gas (methane %)	Carbon monoxide(%)	Öxygen (%)	Temp (°C) / Pressure (mbar)	Remark Depth (m)
MWT 3	12/2/2020	12.00	Rain	0	p	2	20.9	21/1019	0.3
	1442020	1700	Pair	0	0	0	20.9	21/1016	0.7
								1	
								1	
		:					· · · · · · · · · · · · · · · · · · ·	1	
	·····	<u>.</u>						/	
[1	
						}		1	
l	· · · · · ·						L		
			ļ			·		l	
								<u> </u>	
								<u> </u>	ļ
L	1	L <u>.</u>	.					/	1

Name & Designation Signature

Ken NG (Assistant Engineer)

Signature <u>Date</u> Kury 12/2020

Field Operator:

Laboratory Staff:

Checked by:

ENVIRONMENTAL RESOURCES MANAGEMENT



Name of site: 13/WSD/16 - Mainlaying in Tseung Kwan O Date of measurement:

Sampling equipment used:	Dates calibrated
PGM-2400P (QRAE II)	29 Aug 2019

ENVIRONMENTAL PROTECTION DEPARTMENT

Sample location	Date of measurement	Sampling time	Monitoring wells / Surface Gas Emission							
		-	Weather condition	Balance gas (%)	Flammable gas (methane %)	Carbon monoxide(%)	Oxygen (%)	Temp (°C) / Pressure (mbar)	Remark Depth (m)	
Jacking Pit C	13/2/2020	0925	Rain	<i>c</i>	0	0	20.9	20/1017	0.2	
	13/2/2020	14-25	Fain	0	0	0	20.9	18/1014	0.2	
CH. CT 0+07~ 1+57	13/2/2020	0955	Rain	0	0	0	20.3	20/1018	3.1	
	13/2/2020	1455	(Zain	0	¢	0	20.9	18/10/4	3.]	
CH.CA 4+25	13/2/2020	1010	Rain	0	0	e e	20.4	20/10:8	3.5	
	13/2/2020	1210	Rain	0	. 0	0	20.9	18/-1014	3.5	
137 RHB	13/2/2026	025	Rain	0	0	0	20.9	19/1018	1.0	
	13/2/2020	(525	Keilin	0	0	0	20.9	19/1044	1.0	
(HA 12+40	13/2/2020	(00	RAIN	D D	0	ç	20.9	19/1012	5.3	
	13/2/200	1600	FAIN	0	0	0	20.9	14/1014	5-3	
Jacking Pit B	13/2/2020	1115	Rain	0	0	0	20.9	19/1017	6.0	
0	13/2/2020	1615	Rain	0	0	Ð	20.9	19/1014	6.0	
MWT 2-	13/2/2020	([20	Lain	0	0	Q	22.9	19/1016	· 0-6	
	13/2/2020	1650	Ray a	0	\$	0	20.9	19/1014	0.6	

Name & Designation

Signature <u>Date</u> Kirg

Field Operator:

Ken NG (Assistant Engineer)

13/2/2020

Laboratory Staff:

Checked by:

ENVIRONMENTAL RESOURCES MANAGEMENT



Name of site: 13/WSD/16 - Mainlaying in Tseung Kwan O Date of measurement:

Sampling equipment used:	Dates calibrated
PGM-2400P (QRAE II)	29 Aug 2019

ENVIRONMENTAL FROTECTION DEPARTMENT

Sample location	Date of measurement	Sampling time	Monitoring wells / Surface Gas Emission						
			Weather condition	Balance gas (%)	Flammable gas (methane %)	Carbon monoxide(%)	Oxygen (%)	Temp (°C) / Pressure (mbar)	Remark Depth (m)
MWT 3	17/2/2020	200	Bain	Q	0	0	20.9	1 19/1016	0.3
	13/2/2020	1700	Roin	0	U	Ć	20.9	19/1014	0.2
								1 /	1
								1	

Name & Designation

Field Operator:

Ken NG (Assistant Engineer)

r<u>e Date</u> 17/2/2*0*20

Signature

Keiz

Laboratory Staff:

Checked by:

ENVIRONMENTAL RESOURCES MANAGEMENT

13

Acuity Sustainability Consulting Limited



Name of site: 13/WSD/16 - Mainlaying in Tseung Kwan O Date of measurement:

Sampling equipment used:	Dates calibrated
PGM-2400P (QRAE II)	29 Aug 2019

ENVIRONMENTAL PROTECTION DEPARTMENT

Sample locatior.	Date of measurement	Sampling time		Monitoring wells / Surface Gas Emission							
		Weather condition	Balance gas (%)	Flammable gas (methane %)	Carbon monoxide(%)	Oxygen (%)	Temp (°C) / Pressure (mbar)	Remark Depth (m)			
Jacking PitC	14/2/2020	0925	Rain	v	0	0	209	19/195	Q.Z		
0	4/2/2020	1425	Fair	0	Ó	0	20.9	22/1012	0.2		
CH. CT 0+07~ 1+57	14/2/2020	0955	Fain	0	o	0	209	20/1015	31		
	14/2/2020	1455	Pein	0	0	0	209	22/ 10:2	3.)		
CH.CA 4+25	14/2/2020	610	Pain	a	0	C	70.6	20/ 1015	3.5		
	14/2/2020	1210		0	- 0	0	209	21/- 1012	3.5		
137 RHB	14/2/2020	1025	Rain	0	0	0	20.9	20/1015	1.0		
	14/2/2020	(252	Kain	c	9	0	20.9	21/1012	١.٥		
(H.A 12+40	14/2/2020	1100	Rain	0	0	0	20.9	20/10/5	3.3		
	14/2/2020	1600	Rain	g .	0	0	20.9	21/1012	X-3		
Jacking Pit B	14/2/2020	1/12	Rei n	Q	C	9	2.9	20/ 1015	6.0		
	14/2/2020	1615	Rain	0	0	Q	20.9	21/1012	6.0		
MWT 2	19/2/2020	(120	Pain	Ø	۵	0	20.9	21/1014	0.6		
	14/2/2020	1650	Kain	С	0	O.	20.9	20/1012	0.6		

Name & Designation

<u>Signature</u> ' <u>Date</u> Keiz

Field Operator:

Ken NG (Assistant Engineer)

14/2/2020

-

Laboratory Staff:

Checked by:

ENVIRONMENTAL RESOURCES MANAGEMENT



Name of site: 13/WSD/16 - Mainlaying in Tseung Kwan O Date of measurement:

Sampling equipment used:	Dates calibrated
PGM-2400P (QRAE II)	29 Aug 2019

Sample location	Date of measurement	Sampling time	g Monitoring wells / Surface Gas Emission						
			Weather condition	Balance gas (%)	Flammable gas (methane %)	Carbon monoxide(%)	Öxygen (%)	Temp (°C) / Pressure (mbar)	Remark Depth (m)
MWT 3	14/2/2020	12.00	Rain	0	٥	0	2.0.9	21/1014	0.3
	14/2/2020	1700	Rain	0	G	0	20.9	20/1012	0.3
· · · ·									
									· · · · · · · · ·
ļ				•				/;	
								1	
								<u>/</u>	
									24. () - 11.4.000 - 1.4. 2

Name & Designation

Field Operator:

Ken NG (Assistant Engineer)

<u>Date</u> King 14/2/2020

Signature

Laboratory Staff:

Checked by:

ENVIRONMENTAL RESOURCES MANAGEMENT

13



Name of site: 13/WSD/16 - Mainlaying in Tseung Kwan C Date of measurement:

Sampling equipment used:	Dates calibrated
PGM-2400P (QRAE 11)	29 Aug 2019
	· · · · · · · · · · · · · · · · · · ·

ENVIRONMENTAL PROTECTION DEPARTMENT

Sample location	Date of measurement	Sampling time	Monitoring wells / Surface Gas Emission						
			Weather condition	Balance gas (%)	Flammable gas (methane %)	Carbon monoxide(%)	Oxygen (%)	Temp (°C) / Pressure (mbar)	Remark Depth (m)
Jacking Pit C	15/2/2020	0925	Fine	0	0	0	20,9	20/1014	Q.Z
-	15/2/2020	1425	Fine	0	0	Û	20.9	21/1012	0.2
CH. CT Oto7~ HS7	15/2 /2010	0955	Fine	v	0	0	20.9	20/1015	3.1
	15/2/2020	1455	Fil	. 0	0	0	20,9	21/1011	3.]
CH.CA 4+25	15/2/2020	010	Fine	0	0	0	20.3	21/1015	3.x
	15/2/2020	1510	Fine	ú	.0	0	20.9	21/10/1	3.5
137 RHB	15/2/2020	1025	Fine	0	0	0	20.2	21/1015	1_0
· · · · · · · · · · · · · · · · · · ·	15/2/2020	[222]	Fire	0	0	0	20.2	21/1011	1.0
CH.A 12+40	13/2/2020	100	the	0	0	0	20.3	21/1015	5.3
	15/2/2020	1600	Fine	0	0	0	20.9	22/1011	5-3
Jacking Pit B	15/2/2020	1112	Fine	0	0	9	20.9 20.9	20/ 104	6.0
_	15/ 2/ 2020	1615	Fine	0	0	0	20.9	22/ 1011	6.0
MWT 2_	15/2/2020	([20	Fire	0	Ø	0	20.9	21/124	0.6
	15/2/2020	1650	Fine	0	0	0	20.9	22/1011	0.6

Name & Designation

Field Operator:

Kan NG (Assistant Engineer)

Date 15/2/2020

Laboratory Staff:

Checked by:

ENVIRONMENTAL RESOURCES MANAGEMENT

13

Signature

Kertz



Name of site:	13/WSD/16 - Mainlaying in Tseung Kwan O
Date of measurement:	

Sampling equipment used:	Dates calibrated
PGM-2400P (QRAE II)	29 Aug 2019

ENVIRONMENTAL PROTECTION DEPARTMENT

Sample location	Date of measurement	Sampling time		<u> </u>	Monitoring w	/ells / Surface C	as Emission		<u></u>
			Weather condition	Balance gas (%)	Flammable ges (methane %)	Carbon monoxide(%)	Oxygen (%)	Temp (°C) / Pressure (mbar)	Remark Depth (m)
MWT 3	15/2/2020	1200	Fire	U	0	Ø	20.9	21/1914	0.3
	15/2/2020	1700	Fine	0	0	0	20.9	22/ 1012	0.3
<u> </u>	·	· · · · · ·						<u> </u>	
								/	 ,
			1.1.1.1.1.1.1.1.1.1.1.1.1.1.1.1.1.1.1.					1	
<u> </u>									
								///////////////////////////////////////	
			-						
	+							<u> </u>	
								1	

Name & Designation

Field Operator:

Ken NG (Assistant Engineer)

Signature <u>Date</u> 15/2/2020

Laboratory Staff:

Checked by:

ENVIRONMENTAL RESOURCES MANAGEMENT

13

Key



Name of site: 13/WSD/16 - Mainlaying in Tseung Kwan O Date of measurement:

Sampling equipment used:	Dates calibrated
PGM-2400P (QRAE II)	29 Aug 2019

ENVIRONMENTAL PROTECTION DEPARTMENT

Sample location	Date of measurement	Sampling time	1		Monitoring w	ells / Surface G	as Emission		
			Weather condition	Balance gas (%)	Flammable gas (methane %)	Carbon monoxide(%)	Oxygen (%)	Temp (°C) / Pressure (mbar)	Remark Depth (m)
Jacking Pit C	17/2/2020	0925	Fine	0	0	0	22.9	11/1028	0.2
0	17/2/2020	425	Fine	0	0	0	22.9	15/1025	0.2
CH CT 0+07~ H57	17/2/2020	0955	Fire	Ũ	0	0	20.9	12/ 1028	3.1
	17/2-12020	1455	File	.0	0	D D	20.9	15/ 1965	3.)
CH.CA+25	11/2/2020	1510	Eine	0	ú	0	20.3	(2/122	3,5
	17/2/2021	1510	Fine	0	-0	0	20,4	15/-1025	3.5
137 P.7 B	17/2/2020	025	Fine	0	0	Ŷ	20.8	12/1028	[.0
	17/2/2020	525	Fine	0	0	0	2.41	15/1025	1.0
(H.A 12+40	17/2/2020	[00	Fire	0	0	0	20.97	13/1028	X-3
	17/2/2020	1600	Fine	0	0	3	22.9	16/1025	X-3
Jacking Pit B	17/2/2020	1112	Flye	L C	0	0	20.9	13/1028	6.0
0	17/2/2020	1615	Fine	0	0	0	20.9	15/ 1025	6.0
MWT 2	17/2/2020	([20	Fine	0	0	0	20.9	14/1027	0.6
	17/2/2020	1650	Fire	2	0	0	20.9	15/1025	0.6

Name & Designation

Ken NG (Assistant Engineer)

Signature Kuy

. <u>Date</u> 17/2/2020

Field Operator: Laboratory Staff:

Checked by:

ENVIRONMENTAL RESOURCES MANAGEMENT



Contract no. 13/WSD/16 Mainlaying in Tseung Kwan O Penta-Ocean - Concentric Joint Venture Landfill Gas Monitoring-Field Measurement Recording Sheet

Name of site: 13/WSD/16 - Mainlaying in Tseung Kwan O Date of measurement:

Sampling equipment used:	Dates calibrated
PGM-2400P (QRAE II)	29 Aug 2019

Sample location	Date of measurement	Sampling time	Monitoring wells / Surface Gas Emission						
			Weather condition	Balance gas (%)	Flammable gas (methane %)	Carbon monoxide(%)	Öxygen (%)	Temp (°C) / Fressure (mbar)	Remark Depth (m)
MUT 3	17/2/2020	1200	Fire	D	0	0	20.9	14/1021	0.5
	11/2/2020	1700	Fine	0	0	0	2:3	15/1025	٥.٢
······	-						· · · · · · · · · · · · · · · · · · ·	/ /	
				·				/	· · · · ·
	· · ·		· · · · · · · · · · · · · · · · · · ·						
L									

Name & Designation

Field Operator: Ken NG (Assistant Engineer)

Ky

Signature <u>Date</u> 17/2/2020

Laboratory Staff:

Checked by:

ENVIRONMENTAL RESOURCES MANAGEMENT

13



Name of site: 13/WSD/16 - Mainlaying in Tseung Kwan O Date of measurement:

Sampling equipment used:	Dates calibrated
PGM-2400P (QRAE II)	29 Aug 2019

ENVIRONMENTAL PROTECTION DEPARTMENT

Sample location	Date of measurement	Sampling time			Monitoring w	vells / Surface G	as Emission		
			Weather condition	Balance gas (%)	Flammable gas (methane %)	Carbon monoxide(%)	Oxygen (%)	Temp (°C) / Pressure (mbar)	Remark Depth (m)
Jacking Pit C	18/2/2020	0925	File	0	0	0	20.9	14/1024	۵.گ
	18/2/2020	1425	Fine	0	C C	0	209	11/ 10x	0.2
CH CT 0+07~ H-57	18/2/2020	2955	Fine	0	0	£	22.9	14/1029	3.1
· · · · · · · · · · · · · · · · · · ·	18/2-12020	1455	Fire	3	0	0	20.9	17/1025	3.]
CH.CA + 25	18/2/2020	1010	tine	0	0	0	20.3	4/1023	3. S
	18/2/2010	1510	Fipe	0	· 0	9	20.9	17/ 1024	3.5
137 RH B	18/2/2020	1025	Fire	0	0	0	20.9	15/1028	1.0
	13/2/2020	222	Fire	0	0	ŝ	20.9	17/1024	1.0
(H.A 12.740	18/2/2020	100	Fine .	0	0	0	22,9	16/1028	X.3
	18/2/200	1600	Fine	0	0	Ű	2.2.3	11/ 1024	5.3
Jacking Pit B	18/2/2020	1112	Fire	0	0	0	20.2	10/1022	6.0
	13/2/2020	1615	Firl	0	0	Û	2.0.9	17/1024	6.0
MWT 2	13/2/2020	([20	Fire	0	C C	0	20.3	6/1028	0.6
	18/2/2020	1650	Fire	0	0	0	20.9	17/104	0.6

Name & Designation

Ken NG (Assistant Engineer)

Signature

Kuy

Field Operator: Laboratory Staff:

Checked by:

ENVIRONMENTAL RESOURCES MANAGEMENT

13 .

Date

18/2/2020



Name of site:	13/WSD/16 - Mainlaying in Tseung Kwan O
Date of measurement:	

Sampling equipment used:	Dates calibrated
PGM-2400P (QRAE II)	29 Aug 2019
}	

ENVIRONMENTAL PROTECTION DEPARTMENT

Sample location	Date of measurement	Sampling time	Monitoring wells / Surface Gas Emission								
			Weather condition	Balance gas (%)	Flammable gas (methane %)	Carbon monoxide(%)	Öxygen (%)	Temp (°C) / Pressure (mbar)	Remark Depth (m)		
MWT 3	18/2/2020	1200	Fine	p	D	0	20.9	11/1023	0.5		
	18/2/2020	1700	Fire	Û	0	ō	20.9	16/1224	ک.ډ		
· . ·								<u> </u>			
						1		/			
								1			
	······································							ļ/,			
			·					1			
									ļ		

Name & Designation Ken NG (Assistant Engineer)

<u>Signature</u> Kenz

<u>Date</u> 18/2/2020

Field Operator: Laboratory Staff:

Checked by:

ENVIRONMENTAL RESOURCES MANAGEMENT



Name of site: 13/WSD/16 - Mainlaying in Tseung Kwan O Date of measurement:

Sampling equipment used:	Dates calibrated
PGM-2400P (QRAE II)	29 Aug 2019

ENVIRONMENTAL PROTECTION DEPARTMENT

Sample location	Date of measurement	Sampling time		,,, 1,,,,,,,,,,,,,,,,,,,,,,,,,,,,,,,,,	Monitoring w	vells / Surface G	·····						
		- - -	Weather condition	Balance gas (%)	Flammable gas (methane %)	Carbon monoxide(%)	Oxygen (%)						
Jacking Pit C	19/2/2020	0925	Fine	0	0	0	20.9	15/1026	۵.گ				
0	19/2/2020	1425	Fire	0	0	C	20.9	18/1024	0.2				
CH. CT Ofor~ HST	19/2/2020	0955	Fine	0	0	ŷ	20.9	15/1026	3.1				
	19/2-/2020	1455	Fine	Q	0	0	20.9	13/ 1023	3.)				
CH.CA 4+25	14/2/2020	[010]	Fine	0	0	0	20.9	16/ io16	3.5				
	19/2/2020	1510	Fine	2	-0	0	20.9	18/-1023	3.5				
137 P.7 B	19/2/2020	1025	Fire	Û	0	0	20.9	16/1027	1.0				
	19/2/2020	222	Fire	Q	0	0	20.9	18/1023	1-0				
CH.A 12+40	19/2/2020	[00	Fine	0	0	G	20.9	16/1027	¥.3				
	19/2/2020	1600	Fire	0	2	0	29.9	18/1023	X.3				
Jacking Pit B	19/2/2020	1112	Fine	0	C	0	20.9	16/1026	6.0				
	19/2/2020	1615	Fine	0	0	0	20.3	18/1013	6.0				
MWT 2_	19/2/2020	([20	Fire	0	0	0	20.9	17/1026	0.6				
Í	19/2/2020	16.50	Fire	0	U	0	20.9	18/1027	0.6				

Name & Designation

Signature <u>Date</u> Kling

Field Operator:

Ken NG (Assistant Engineer)

19/2/2020

Laboratory Staff:

Checked by:

ENVIRONMENTAL RESOURCES MANAGEMENT

13

Acuity Sustainability Consulting Limited



Name of site: 13/WSD/16 - Mainlaying in Tseung Kwan O Date of measurement:

Sampling equipment used:	Dates calibrated
PGM-2400P (QRAE II)	29 Aug 2019

ENVIRONMENTAL PROTECTION DEPARTMENT

Sample location	Date of measurement	Sampling time	Monitoring wells / Surface Gas Emission						
			Weather condition	Balance gas (%)	Flammable gas (methane %)	Carbon monoxide(%)	Oxygen (%)	Temp (°C) / Pressure (mbar)	Remark Depth (m)
MWT 3	19/2/2020	12.00	Fine	A	2	0	20.9	17/1226	OR
	1914/2020	1700	Fine	0	0	5	20.9	18/1023	0-9
ļ									
				· · · · · ·					
	+					1	·	ļ,	
	······	· · · · ·							ļ
			• • • • • • • • • • • • • • • • • • • •	· -·				+ /,	
						·			
								/	
								1 /	
								/	
L					1			1 /	
			<u>.</u>]		1			1	

Name & Designation

Field Operator:

Ken NG (Assistant Engineer)

Date 19/2/2020

Laboratory Staff:

Checked by:

ENVIRONMENTAL RESOURCES MANAGEMENT

13

Signature

Kur

Acuity Sustainability Consulting Limited



Name of site: 13/WSD/16 - Mainlaying in Tseung Kwan O Date of measurement:

Sampling equipment used:	Dates calibrated
PGM-2400P (QRAE II)	29 Aug 2019

ENVIRONMENTAL PROTECTION DEPARTMENT

Sample location	Date of measurement	Sampling time			Monitoring w	vells / Surface G	as Emission	<u> </u>	
			Weather condition	Balance gas (%)	Flammable gas (methanc %)	Carbon monoxide(%)	Oxygen (%)	Temp (°C) / Pressure (mbar)	Remark Depth (m)
Jacking Pit C	20/2/2020	0925	Raio	0	0	0	209	17/1026	Q.Z
<u>,</u>	20/2/2020	425	Rain	g	0	G	20.9	20/1024	0.2
CH. CT 0407~ 1+57	212/2020	0955	Pain	0	C	0	22.3	18/1027	3.1
	20/2/2020	1455	(ain	0	9	0	20.9	20/1024	3.)
CH CA 4+25	20/2/2020	[]]0	Fain.	0	Q	0	29.9	18/1027	3.Y
	20/2/2020	1210	Fain	g	0	Ø	20,9	20/- 04	3. S
137 RHB	20/2/2020	1025	Fain	0	C	0	229	12/1027	1.0
	20/2/2020	1222	Rain	0	0	0	20.9	20/004	1.0
CH.A 12+40	20/2/2020	1100	Rain	0	0	0	20.3	18/1027	53
	20/2/200	1600	Rain	0	0	0	20.9	20/1024	X-3
Jacking Pit B	20/2/2020	1112	Zain	0	G	0	20.9	19/1027	6.0
	20/2/2020	1615	Rain	C C	0	0	20.9	19/1024	6.0
MWT 2_	20/2/2020	((20	Rain	0	0	0	2.9	20/1027	. 0.6
	20/2/2020	1650	Zeiin	C	0	0	20.9	18 / 1024	0.6

Name & Designation

Field Operator:

Ken NG (Assistant Engineer)

<u>Signature</u> <u>Date</u>

Tany

20/2/2020

Laboratory Staff:

Checked by:

ENVIRONMENTAL RESOURCES MANAGEMENT

13

Acuity Sustainability Consulting Limited



ENVIRONMENTAL PROTECTION DEPARIMENT

Contract no. 13/WSD/16 Mainlaying in Tseung Kwan O Penta-Ocean - Concentric Joint Venture Landfill Gas Monitoring -Field Measurement Recording Sheet

Name of sitc: Date of measurement:	13/WSD/16 - Mainlaying in Tseung Kwan O	Sampling equipment used:	Dates calibrated
Date of measurement.		PGM-2400P (QRAE II)	29 Aug 2019

Sample location	Date of measurement	Sampling time								
		Weather condition	Balance gas (%)	Flammable gas (methane %)	Carbon monoxide(%)	Oxygen (%)		p (°C) / ure (mbar)	Remark Depth (m)	
MWT 3	20/2/2020	1200	Rain	0	0	2	20.4	20	1026	10.Q
<u> </u>	20/2/2020	1700	Rain	6	0	ċ	20.9	19	/ 1024	2.9
			_						/	
					ļ				ļ.	· · ·
								+	1	
									1	
									<u>/_</u>	
									1	
·····									<u> </u>	
								+	/	

Name & Designation

Field Operator:

Ken NG (Assistant Engineer)

Signature <u>Date</u> aug 20 /2/2020

Laboratory Staff:

Checked by:

ENVIRONMENTAL REPOURCES MANAGEMENT



Name of site: 13/WSD/16 - Mainlaying in Tseung Kwan O Date of measurement:

Sampling equipment used:	Dates calibrated
PGM-2400P (QRAE II)	29 Aug 2019

ENVIRONMENTAL PROTECTION DEPARTMENT

Sample location	Date of measurement	Sampling Monitoring wells / Surface Gas Emission time							
			Weather condition	Balance gas (%)	Flammable gas (methane %)	Carbon monoxide(%)	Oxygen (%)	Temp (°C) / Pressure (mbar)	Remark Depth (m)
Jacking Pit C	21/2/2020	0925	Fine	0	0	0	20.9	19/1024	0.2
0	21/2/2020	1425	Fine	R	o	0	20.9	21/027	P.Z
CH. CT 0+01~ 1+57	21/2/2020	0955	Fine	0	0	0	20.8	19/1029	3.1
	21/2/2020	1455	Fine	0	0	0	20.9	21/1026	3.)
CH.09.4+25	21/2/2020	1010	Fine	5	0	0	20.9	19/1024	3.5
	21/2/2020	1510	F.V	0	-0	0	20.9	21/1026	3.5
137 P.7 B	21/2/2020	1025	Fine	0	0	0	70.9	9/1029	1.0
	21/2/2020	[\$2\$	Fire	0	0	Ó	20.9	21/1026	1.0
(H.A 12+40	21/2/2020	1(00	Fine	0	0	0	209	20/1029	7:3
	21/2/2020	1600	FINE	0	0	0	20.9	21/1026	x-3
Juling Pit B	24/2/2026	1112	Fine	Q	C	0	20.9	20/104	6.0
0	21/2/2020	1615	Fine	0	. 0	0	204	21/1026	6.0
MWT 2_	21/2/2020	[[20	Fine	0	0	0	20.9	20/1029	0.6
	21/2/2020	1650	Fine	0	0	ø	20.9	21/1026	0.6

Name & Designation

Field Operator:

Ken NG (Assistant Engineer)

Signature Date 21/2/2020

aug

Laboratory Staff:

Checked by:

ENVIRONMENTAL RESOURCES MANAGEMENT



Contract no. 13/WSD/16 Mainlaying in Tseung Kwan O Penta-Ocean - Concentric Joint Venture Landfill Gas Monitoring —Field Measurement Recording Sheet

Name of site: 13/WSD/16 - Mainlaying in Tseung Kwan O Date of measurement:

Sampling equipment used:	Dates calibrated
PGM-2400P (QRAE II)	29 Aug 2019

ENVIRONMENTAL PROTECTION DEPARTMENT

	Date of measurement	Sampling time			Monitoring w	vells / Surface G	as Emission		
			Weather condition	Balance gas (%)	Flammable gas (methane %)	Carbon monoxide(%)	Oxygen (%)	Temp (°C) / Pressure (mbar)	Remark Depth (m)
MWT 3	21/2/2020	1200	Fine	D	0	0	20.9	20/022	0.9
	21/4 2020	1700	Fine	0	0	ଦ	20.9	21/1026	0.9
<u>.</u>								· /	
	1								
·····				-			· ·	1	
			1					1	
								+ <u>/</u>	
		1						1	
L								1	

Name & Designation

Field Operator:

Ken NG (Assistant Engineer)

Date Signature 21/2/2020

ad Operator:

Laboratory Staff:

Checked by:

ENVIRONMENTAL RESCURCES MANAGEMENT



Name of site: Date of measurement:	13/WSD/16 - Mainlaying in Tseung Kwan O
---------------------------------------	---

Sampling equipment used:	Dates calibrated
PGM-2400P (QRAE II)	29 Aug 2019

Sample location	Date of measurement	Sampling time	Monitoring wells / Surface Gas Emission								
			Weather condition	Balance gas (%)	Flammable gas (methane %)	Carbon monoxide(%)	Oxygen (%)	Temp (°C) / Pressure (mbar)	Remark Depth (m)		
Jacking PitC	22/2/2020	0925	Fine	0	0	0	20.9	20/1027	0.3		
D	22/2/2020	1425	Fine	0	0	٥ ا	28.9	24/104	o.g		
[[H.(TOHOT~[+S]	22/2/2020	0955	Fine	Ŷ	0	0	29.4	21/1027	7.1		
	22/2/2010	1455	Fine	Ð	0	0	20.9	24/ 1024	3.1		
(H (A 4+25	22/2/2020	lojo	Fire	0	0	0	20.9	21/ 1027	7.7		
	22/2/2020	1510	Pine	Ω.	0	0	20.9	24 1024	<i>7.</i> 5		
137 Pit B	22/2/2010	1025	Fine	ť	C	0	20.9	24/ 1027	1.0		
	12/2/2020	1525	Fine	0	0	S	20 R	23/ 1024	1.0		
CHA 12+40	22/2/2020	1100	Fine	0	0	0	20.9	22/ 1027	×7		
	22/2/2020	1600	Fire	O	0	0	2.0.3	23/ 1024	<u>x.7</u>		
Jacking Pit B	22/2/2020	1115	Fine	C .	0	Q	20.9	23/ 2026	6.0		
4	22/2/2020	1615	Fine	0	C	0	20.3	22/ 1024	6.0		
MWT 2	22/2/2020	(120	Fial	0	0	0	20.9	24/ 1026	0.6		
	2427020	1020	Fine	0	0	0	20.9	21/ 1024	c. 6		

Name & Designation Signature

:10P

Field Operator:

<u>Date</u>

Chan Chi Fai (Senior Foreman)

22/2/2020

Laboratory Staff:

Checked by:

ENVIRONMENTAL RESOURCES MANAGEMENT

ENVIRONMENTAL PROTECTION DEPARTMENT



13/WSD/16 - Mainlaying in Tseung Kwan O Name of site: Date of measurement:

Sampling equipment used:	Dates calibrated
PGM-2400P (QRAE II)	29 Aug 2019

ENVIRONMENTAL PROTECTION DEPARTMENT

Sample location	Date of measurement	Sampling time	g Monitoring wells / Surface Gas Emission							
			Weather condition	Balance gas (%)	Flammable gas (methane %)	Carbon monoxide(%)	Oxygen (%)	Temp (°C) / Pressure (mbar)		
MWT3	22/2/2020	1200	Fine	0	C	0	20.9	25/1026	0.9	
I (Z	22/2/2020	1700	Fine	0	0	2	20. R	21/1024	0.9	
				<u></u>				<u> </u>		
								/		
								1		
								1		
						1			[
						-		1	1	
								1		
								/		

Name & Designation Signature

Chan Chi Fai (Senior Foreman)

Field Operator:

Date

10 22/2/2020

Laboratory Staff:

Checked by:

ENVIRONMENTAL RESCURCES MANAGEMENT

13

Acuity Sustainability Consulting Limited



Contract no. 13/WSD/16

Mainlaying in Tseung Kwan O Penta-Ocean - Concentric Joint Venture Landfill Gas Monitoring –Field Measurement Recording Sheet

Name of site: 13/WSD/16 - Mainlaying in Tseung Kwan O Date of measurement:

Sampling equipment used:	Dates calibrated
PGM-2400P (QRAE II)	29 Aug 2019

ENVIRONMENTAL PROTECTION DEPARTMENT

Sample location	Date of measurement	Sampling time	Monitoring wells / Surface Gas Emission								
			Weather condition	Balance gas (%)	Flammable gas (methane %)	Carbon monoxide(%)	Oxygen (%)	Temp (°C) / Pressure (mbar)	Remark Depth (m)		
Jacking Pit C	24/2/2020	0925	Fine	0	0	0	20.4	14/1022	8.0		
0	24/2/2020	1425	Fine	0	0	0	20.9	21/1019	0 2		
CH-CT OtOT~ HST	24/2/2020	0955	Fine	Ø	Ð	0	20.9	20/1022	3.1		
	24/2/2020	1455	File	C	2	0	7 1.1	21/1019	3.)		
CH.CA 4+25	24/2/2020	1010	Fine	0	0	0	20.9	20/1022	3.5		
	24/2/2020	1210	Fine	0		0	20.9	21/019	3.5		
137 RH B	24/2/2020	1025	Fire	0	0	0	20.9	20/1023	.0		
	24/2/2020	525	Fire	0	0	0	20.4	21/1014	1.0		
(H.A 12+40	24/2/2020	100	Fine	0	0	0	20.9	20/1022	X-7		
	24/2/2020	600	Fine	0	0	0	20.9	21/1019	X-3		
Jacking P.+ B	24/2/2020	1115	Fire	0	0	0	20-7	21/1022	6.0		
0	24/2/2020	1615	Fire	0	0	0	20.9	21/1019	6-0		
MWT Z	24/2/2020	([20	Fire		0	0	20.9	21/1022	0.6		
	24/2/2020	1650	Fine	Ü	0	0	2.9.9	21/1019	0.6		

Name & Designation

Field Operator:

Ken NG (Assistant Engineer)

<u>Signature</u> <u>Date</u> 24/2/2020

Kuy

Laboratory Staff:

Checked by:

ENVIRUNMENTAL RESOURCES MANAGEMENT



Name of site: 13/WSD/16 - Mainlaying in Tseung Kwan O Date of measurement:

Sampling equipment used:	Dates calibrated
PGM-2400P (QRAE II)	29 Aug 2019

ENVIRONMENTAL PROTECTION DEPARTMENT

Sample location	Date of measurement	Sampling time		<u> </u>					
			Weather condition	Balance gas (%)	Flammable gas (methane %)	Carbon monoxide(%)	Oxygen (%)	Temp (°C) / Pressure (mbar)	Remark Depth (m)
Jacking Pit C	15/2/2020	0925	Fire	0	0	0	20.9	21/1020	6.0
Ŭ	21/2/2020	1425	Fige	0	0	0	209	24/ 1917	0.2
CH. CT 0+07~ 1+57	25/2/2020	0955	Fine	C	0	0	20.9	21/1920	3.1
	2×12/2020	1455	Fine	0	0	0	20.9	24/:017	3.]
CH.CA4+25	25/2/2020	1010	Fire	0	0	0	20.9	21/1020	<i>3</i> .Y
	25/2/2020	0121	Fine	0	· 0	0	20.9	24/1016	3.5
137 RH B	25/2/2020	1025	Fine	0	0	0	20.9	22/1020	1.0
	25/2/2020	(525	Fine	9	0	C	20.9	24/1016	1.0
(HA 12+40	25/2/2020	00	Fine	0	G	C	20.9	24/1019	X.3
	25/2/2020	1600	Fine	0	0	0	25.9	24/1016	5.3
Jacking Pit B	25/2/2020	1112	Fine	Ũ	0	0	20.4	24/1019	6.0
	25/2/2020	1615	Fire	0	0	C	20.9	24/1016	6.0
MWT 2_	25/2/2020	([20	Fine	0	0	0	20.9	25/ 10:8	0.6
	2x/2/2020	1650	Fine	0	0	0	20,9	24/10/5	0.6

Name & Designation

Field Operator:

Ken NG (Assistant Engineer)

Date

Signature 25/2/2020

Certy

Labcratory Staff:

Checked by:

ENVIRONMENTAL RESOURCES MANAGEMENT



Name of site:	13/WSD/16 - Mainlaying in Tseung Kwan O
Date of measurement:	

Sampling equipment used:	Dates calibrated
PGM-240CP (QRAE II)	29 Aug 2019

ENVIRONMENTAL PROTECTION DEPARTMENT

Sample location	Date of measurement	Sampling time]						
			Weather condition	Balance gas (%)	Flammable gas (methane %)	Carbon monoxide(%)	Oxygen (%)	Temp (°C) / Pressure (mbar)	Remark Depth (m)
Jacking Pit C	26/2/2020	0925	Fine	0	0	0	7.0.9	24/1020	<u>5</u> .0
<u>ں</u>	26/2/2020	1425	Fine	0	0	0	20.9	26/1017	0.2
CH. CT Oto7~ H57	26/2/2020	0955	Fine	Û	0	0	20.9	24/1000	3.1
	21/2 /2020	1455	Fire	0	۵	0	204	26/1017	3-)
CH.CA4+25	26/2/2020	1010	Fine	0	0	0	20.9	25/ 1020	3.5
	26/2/2020	1510	Fine	0	. Q	0	20.5	26/1017	3.5
137 RH B	26/2/2020	1025	Finz	0	0	0	20.2	26/1020	1.0
	26/2/2020	[222	Fine	Q	0	0	20.9	26/1017	1.0
(H.A 12+40	26/2/2020	100	Fine	Ð	Q	0	209	21/1019	3.3
	26/2/2020	1600	Fine	0	0	Ø	20.9	26/1017	X:3
Jacking P.+ B	26/2/2020	1/12	Fire	0	0	0	20.9	26/1019	6.0
	26/2/2020	1615	Fine	0	0	0	70 9	26/1017	6.0
MWT 2	26/2/2020	([20	Fine	ର	C	0	20.4	26/1019	0.6
	26/2-/2020	1650	Fine	0	0	0	20.4	25/1917	0.6

Name & Designation

Signature <u>Date</u> kuz

Field Operator:

Ken NG (Assistant Engineer)

26/2/2020

Laboratory Staff:

Checked by:

ENVIRONMENTAL RESOURCES MANAGEMENT

13

Acuity Sustainability Consulting Limited



Name of site: 13/WSD/16 - Mainlaying in Tseung Kwan O Date of measurement:

Sampling equipment used:	Dates calibrated
PGM-2400P (QRAE II)	29 Aug 2019

......

Sample location	Date of measurement	Sampling time	ng Monitoring wells / Surface Gas Emission							
			Weather condition	Balance gas (%)	Flammable gas (methane %)	Carbon monoxide(%)	Oxygen (%)		p ("C) / ure (mbar)	Remark Depth (m)
Area Bóz	26/2/2020	18'to.	Fine	2	0	0	20.9	24	/ iszo / ioi7	0.8 0.8
		1) 				/	• • •
						·			/ /	
		-						- /	/	
									l	
									/	
			1						/	

Name & Designation Signature

Eric Man (Sub-Agent [RenoPipe])

Field Operator:

26/272020

Date

Laboratory Staff:

Checked by:

ENVIRONMENTAL RESOURCES MANAGEMENT

13



Name of site: 13/WSD/16 - Mainlaying in Tseung Kwan O Date of measurement:

Sampling equipment used:	Dates calibrated
PGM-2400P (QRAE II)	29 Aug 2019

ENVIRONMENTAL PROTECTION DEPARTMENT

Sample location	Date of measurement	Sampling time	Monitoring wells / Surface Gas Emission						
			Weather condition	Balance gas (%)	Flammable gas (mcthane %)	Carbon monoxide(%)	Oxygen (%)	Temp (°C) / Pressure (mbar)	Remark Depth (m)
Jacking Pit C	27/2/2020	0925	Fire	0	0	0	20.9	14/1021	D. <u>&</u>
	27/2/2020	1425	Fire	C	0	Ø	20.7	21/ 1019	. 0.8
CH . CT 0407~ 1457	21/2/2020	0955	Fine	Ś	j O	0	70.j	19/1021	3.1
	27/2-/2020	1455	Fine	<u> </u>	0	0	20.9	21/1019	3.)
CHERGHES	27/2/2010	010	Fine	0	0	0	20.3	19/1022	<i>7.</i> Y
	27/2/2020	1510	Finl	0	Ð	0	20.9	22/ 1018	3.5
137 RH B	27/2/2020	1025	Fine	0	C	0	20.9	19/1022	1.0
	27/2/2020	222	Fine	Û	0	0	20.3	21/1918	1.0
CH.A 12+40	27/2/2020	00	Eine	C	0	0	20.9	19/1022	53
	27/2/2020	1600	Fial	0	0	0	20,9	21/018	5.7
Jacking Pit B	27/2/2020	1112	F.V.	C	0	0	10,9	19/1021	6.0
°	21/2/2020	1615	Fig2	0	0	0	20.9	21/1018	6.0
MWT 2_	27/2/2020	[[20	Fial	J	0	0	20 0	9/1021	· 2.6
	27/2/2020	1650	Fire	0	0	0	20.9	21/ 1018	0.6

Name & Designation

Signature 7 Kent

<u>Date</u>

Field Operator:

Ken NG (Assistant Engineer)

wy 27/2/2020

Laboratory Staff:

Checked by:

ENVIRONMENTAL RESOURCES MANAGEMENT



Name of site: 13/WSD/16 - Mainlaying ir. Tseung Kwan O Date of measurement:

Sampling equipment used:	Dates calibrated
PGM-2400P (QRAE II)	29 Aug 2019

Sample location	Date of measurement	Sampling time	Monitoring wells / Surface Gas Emission						
			Weather condition	Balance gas (%)	Flammable gas (methane %)	Carbon monoxide(%)	Oxygen (%)	Temp (°C) / Pressure (mbar)	Remark Depth (m)
Area Bol	27/2/2020	0830	Fine	0	n .	0	20.9	19 / 1021	1.5
		1330	Fine	3	0	0	20.9	21 / 1019	ែ
Area Boz	27/2/2020	0840	Fine	0		o	20.9	19/1021	8.0
		13 40	Fine	5	G	0	20.9	21/1019	0.8
							_	1 /	
								[/	
								1	
					ļ			1	
				_					
		<u> </u>						/ /	
	ļ							1	
								/	

Name & Designation Signature

Eric Man (Sub-Agent [RenoPipe])

h.

Field Operator: Laboratory Staff:

Checked by:

ENVIRONMENTAL RESOURCES MANAGEMENT

13

 $\frac{\text{Date}}{21/2/2020}$



Name of site: 13/WSD/16 - Mainlaying in Tseung Kwan O Date of measurement:

Sampling equipment used:	Dates calibrated				
PGM-240CP (QRAE II)	29 Aug 2019				

Sample location	Date of measurement	Sampling time	Monitoring wells / Surface Gas Emission							
			Weather condition	Balance gas (%)	Flammable gas (methane %)	Carbon monoxide(%)	Oxygen (%)	Temp (°C) / Pressure (mbar)	Remark Depth (m)	
FC 0+30	28/2/2020	0900	Fine	0	0	0	20.9	19/1019	1.2	
	28/2/2020	1400	File	ð	0	C	229	24/1217	(.2.	
Jacking Pit C	28/2/2020	2425	Fine	0	Û	Ö	20.9	20/1019	0.2	
۵	28/2/2020	1425	Fine	0		0	20.9	24/ 1017	0.2	
(11.070+07~17)7	23/2/2020	6955	Fine	0	0	0	20.7	20 / 1019	3.1	
	28/2/2020	1455	Fine	0	D	0	20.9	24/ 1017	7.1	
CH.CA 4+25	28/2/2020	1010	Fire	v	Û	Q	20.9	2.0 / 1020	3,5	
	28/2/2020	1210	Fire	2	S	0	209	25/1016	3.5	
(37 PHB	28/2/2020	1025	Fine	0	Q	0	209	20/1020	1.0	
	2/2/200	(525	Fire	0	0	0	20.5	24/1016	1.0	
CH.A (2+40	28/2/2020	1100	Fire	0	0	0	20.9	20/1020	3.3	
	28/2/2020	1600	Fine	0	0	0	20.9	24/ 1016	5.3	
Jacking Pit B	28/2/2020	1115	Fine	Ø	0	0	20.9	20/1019	6.0	
0	28/2/2020	1 1615	Fire	0	0	0	20.9	23/1016	6.0	

Name & Designation Signature

Ken NG (Assistant Engineer)

Field Operator:

Kuy

Laboratory Staff:

Checked by:

ENVIRONMENTAL RESOURCES MANAGEMENT

13

<u>Date</u>

28/2/2020

Acuity Sustainability Consulting Limited



Name of site: 13/WSD/16 - Mainlaying in Tseung Kwan O Date of measurement:

Sampling equipment used:	Dates calibrated
PGM-2400P (QRAE II)	29 Aug 2019

Sample location	Date of measurement	Sampling time	Monitoring wells / Surface Gas Emission							
			Weather condition	Balance gas (%)	Flammable gas (methane %)	Carbon monoxide(%)	Oxygen (%)	Temp (°C) / Pressure (mbar)	Remark Depth (m)	
MWT Z.	28/2/2020	() 20	Fire	0	0	0	20.5	21/1019	0.6	
	28/2/2020	1650	Fine	Ò	0	0.	7.0.9	22/1016	C.6	
								/		
								1		
									l	
								/		
ļ		:						1		
ļ					ļ			L		
		-								
L								/		

Name & Designation

Ken NG (Assistant Engineer)

Signature Date

Field Operator:

Laboratory Staff:

Checked by:

ENVIRONMENTAL RESOURCES MANAGEMENT

13

Acuity Sustainability Consulting Limited



Name of site: 13/WSD/16 - Mainlaying in Tseung Kwan O Date of measurement:

Sampling equipment used:	Dates calibrated
PGM-2400P (QRAE II)	29 Aug 2019

ENVIRONMENTAL PROTECTION DEPARTMENT

measurement	Sampling time	Monitoring wells / Surface Gas Emission							
		Weather condition	Balance gas (%)	Flammable gas (methane %)	Carbon monoxide(%)	Oxygen (%)	Temp (°C) / Pressure (mbar)	Remark Depth (m)	
28/2/2020	8:30	Fine	6	2		20 9	19 / 1019	1.5	
	13=30	Fine	6	3	G			13	
28/2/2020	<u> </u>	Fine	0	ć	6			0.8	
	3-40	Fine	5		0	20,9	24 / 1017	0.8	
		-			·			· · · · · · · · · · · · · · · · · · ·	
							<u> </u>		
							. 7		
							/	;	
					·				
	•								
			· · · · · · · · · · · · · · · · · · ·						
		28/2/2020 8:30 13:30 28/2/2020 8:40	Weather condition 28/2./2020 \$:30 15:30 Fine 28/2./2020 \$:40	Weather condition Balance gas (%) 28/2/2020 \$:30 Fine 0 15:30 Fine 0 0 28/2/2020 \$:40 Fine 0	Weather condition Balance gas (%) Flammable gas (methane %) 28/2./2020 8:30 Fine 0 2 13:30 Fine 0 2 28/2./2020 3:40 Fine 0 2	Weather conditionBalance gas (%)Flammable gas (methane %)Carbon monoxide(%) $2\&12/2020$ $\&:3n$ Fine0 \sim $\&5:30$ Fine0 \sim \sim $B:30$ Fine0 \sim \sim $2\&2/2/2020$ $\&:3n$ Fine \circ \circ $2\&12/2020$ $\&:3n$ Fine \circ \circ	Weather conditionBalance gas (%)Flammable gas (methane %)Carbon monoxide(%)Oxygen (%) $28/2/2026$ $8:3n$ Fine0 \circ \circ 20% $18:30$ Fine0 \circ \circ 20% $28/2/2026$ $8:40$ Fine \circ \circ \circ 20%	$\frac{Weather}{condition} = \frac{Balance gas}{(\%)} \frac{Flammable}{gas} \left(\begin{array}{c} Carbon \\ monoxide(\%) \end{array} \right) \frac{V_{s}(2_{1}/2_{020})}{(methane \%)} = \frac{S^{-1}}{20} \left(\begin{array}{c} S^{-1} \\ S^{-1}$	

Name & Designation Signature

Eric Man (Sub-Agent [RenoPipe])

ture Date

28/2/2020

Field Operator:

Laboratory Staff:

Checked by:

ENVIRONMENTAL RESOURCES MANAGEMENT



Name of site: 13/WSD/16 - Mainlaying in Tseung Kwan O Date of measurement:

Sampling equipment used:	Dates calibrated
PGM-2400P (QRAE II)	29 Aug 2019

ENVIRONMENTAL PROTECTION DEPARTMENT

Sample location	Date of measurement	Sampling time	Monitoring wells / Surface Gas Emission							
			Weather condition	Balance gas (%)	Flammable gas (methane %)	Carbon monoxide(%)	Oxygen (%)	Temp ("C) / Pressure (mbar)		
FC 0+50	29/2/2020	0900	Fine	0	0	0	20.9	21/1010	1.2	
	29/2/2020	1400	Fial	0	0	0	20.9	26/ 1013	1.2	
Jacking PitC	2/12/2020	0425	Finl	0		2	20.9	22/1017	0.8	
<u></u>	22/2/2020	1425	Fine	0	0	0	20.9	26/1013	0.8	
CHCTOtoThYS	23/2/2020	0953	Fine	0	Q	0	20.3	23/ 1017	31	
	29/2/2020	1455	Fine	0	0	o	20,9	25/ 1013	3,	
(H.CA 4+25	29/2/2020	1010	Fine	0	0	2	20.9	23/ 1017	2,7	
	29/2/2020	1510	Fine	0	0	0	2.0.3	25/ 1013	3,5	
137 PHB	29/2/2020	1028	Fine	ŋ	0	0	20 9	23/ 1017	1.0	
1 1	22/2/2020	1523	Fine	0	G	0	2.2	25/ 10/3	1.0	
137 PitA	22/2/2020	1040	Fine	0	J	0	20.9	24/1916	1.0	
	23/2/2020	1540	Fine	0	G	0	20.2	25/ 1017	1.0	
CH.A 12+40	23/2/2020	1100	Fire	0	0	0	20.9	25/ 1016	5.7	
v :	2/12/2020	1600	Fine	0	0	0	20.3	25/ 1013	<u> </u>	

Name & Designation Signature

Chan Chi Fai (Senior Foreman)

100

Field Operator:

Date

29/2/2020

Laboratory Staff:

Checked by:

ENVIRONMENTAL RESOURCES MANAGEMENT



Name of site: 13/WSD/16 - Mainlaying in Tseung Kwan O Date of measurement:

Sampling equipment used:	Dates calibrated
PGM-2400P (QRAE II)	29 Aug 2019

Sample location	Date of measurement	Sampling time	Monitoring wells / Surface Gas Emission						
			Weather condition	Balance gas (%)	Flammable gas (methane %)	Carbon monoxide(%)	Oxygen (%)	Temp (°C) / Pressure (mbar)	Remark Depth (m)
Tacking Pit B	29/2/2020	115	Fire	9	C	0	20.3	25/1016	6.0
6	29/2/2020	1615	Fire	0	J	0	20.7	25/1013	6.0
MWT2	29/2/2020	1150	Fine	G	2	J	22.9	25/1015	0.6
	29/2/2020	1650	Fine	0	D	0	20.9	28/ 1013	0.6
			1						
								/	
								1	
							ļ	1	
		1			<u>_</u>			· /	
]		/ /	
						ļ			
	1								

Name & Designation Signature

Chan Chi Fai (Senior Foreman)

Field Operator:

<u>Date</u>

Jap 29/2/2020

Laboratory Staff:

Checked by:

ENVIRONMENTAL RESOURCES MANAGEMENT

13



Name of site: 13/WSD/16 - Mainlaying in Tseung Kwan O Date of measurement:

Sampling equipment used:	Dates calibrated
PGM-2400P (QRAE II)	29 Aug 2019
	· · · · · · · · ·

ENVIRONMENTAL PROJECTION DEPARTMENT

Sample location	Date of measurement	Sampling time	ng Monitoring wells / Surface Gas Emission						.
			Weather condition	Balance gas (%)	Flammable gas (methane %)	Carbon monoxide(%)	Oxygen (%)	Temp (°C) / Pressure (mbar)	Remark Depth (m)
Area Bol	29/2/2020	08-30	Fine	0	0	0	20.9	21/ 1015	1.5
<u>.</u>		1330	Fine	0	0	: v	20,9	26 / 1013	1.5
Aren Boz	29/2/2020		Fine	0	0	0	209	امل / Lolb	3.0
ļ		1340	Fine	<u> </u>	<u>с</u>		20.9	26 / 1013	28.
Į									
·					1			. <i>I</i>	
·					<u> </u>				
								/	
		···	+				· · · · · ·	<u> </u>	
į									i
· ··· ··· ··· ··· ··· ··· ··· ··· ···			· · · · · · · · · · · · · · · · · · ·					<u> </u>	
				··	· · · · · · · · · · · · · · · · · · ·			·	· · · · ·
L		L]					

Name & Designation

Eric Man (Sub-Agent [RenoPipe])

<u>Signature</u> <u>Date</u> 24/2/2020

Field Operator: Laboratory Staff:

Checked by:

ENVIRONMENTAL RESOURCES MANAGEMENT

13

Acuity Sustainability Consulting Limited



Appendix K

Complaint Log and Regulatory Compliance Proforma



Statistical Summary of Environmental Complaints

Reporting Period	Environmental Complaint Statistics									
	Frequency	Complaint Nature								
1 Feb 2020 - 29 Feb 2020	0	0	N/A							

Statistical Summary of Environmental Summons

Reporting Period	Environmental Summons Statistics								
	Frequency	Cumulative	Details						
1 Feb 2020 - 29 Feb 2020	0	0	N/A						

Statistical Summary of Environmental Prosecution

Reporting Period	Environmental Prosecution Statistics								
	Frequency	Cumulative	Details						
1 Feb 2020 - 29 Feb 2020	0	0	N/A						



Appendix L

Site Inspection Proforma



/			bility Consulting Limited 305 Castle Peak Road, Kwai Chung, N.T. al@acuityhk.com www.acuityhk.com						
		Contract no. 13/WSD/16 Mainlaying in Ts	eung Kwan O						
		WEEKLY ENVIRONMENTAL INSPECTION							
	Inspection Date 07th February, 2020 Inspected by: ET Charlene WSD Melnin,								
		ion Date: 07 Ferritory, 2000 Inspected by: ET. <u>Charlene</u> ion Time: 09 : 54 ~ 11:224	WSD. Melnin,						
	Weath								
	Condi	tion Sunny Fine Overcast Drizzle Rain	Storm						
	Тетр	erature 19 C Humidity High Moderat	e Low						
	Wind	Calm Light Breeze Strong							
			N/A Yes No Photo/Remarks						
	0.00	General Is the current Environmental Permit displayed conspicuously at all vehicle site							
		entrances/exits for public's information at any time?							
	0.02	Is ET Leader's log-book kept readily available for inspections?							
	1.00	Construction Dust	1						
	1.01	Are dusty materials, such as excavated materials, building debris and construction							
		materials, and exposed earth surface properly covered to prevent dust emission?							
	1.02	Are screenings, enclosures, water spraying or vacuum cleaning devices provided to dusty construction works for dust suppression?							
	1.03	Are fumes or smoke emitting plants or construction activities shielded by a screen?							
	1.04	Are wheel-washing facilities with high-pressure water jets provided at all site exits?							
		are meet maaning mennes minings pressure mine jes promeet in an one entor							
	1.05	Is wheel-washing provided to all vehicles leaving the site?							
	1.06	Are road section near the site exit free from dusty material?							
	1.07	Are all main haul roads inside the site paved or sprayed with water to minimize dust							
		emission during vehicle movement?							
	1.08	Are water spraying provided immediately prior to any loading or transfer of dusty							
	1.09	materials? Are covers provided to all dump trucks carrying dusty materials when entering and							
		leaving the site?							
	1.10	Are the working areas for uprooting of trees, shrubs, or vegetation or the removal of							
	1.11	boulders, poles, pillars sprayed with water to maintain the entire surface wet? Is exposed earth properly treated within six months after the last construction activity on							
		site?							
	1.12	Does the operation of plants on site free form dark smoke emission?							

Page 1 of 6

07/02



	Acuity Sustainab				
	Acorty Unit 1908, Nos. 301-3 sistemation 0: 2333-6823 F. 2333-1316 E. genera				
	Contract no. 13/WSD/16 Mainlaying in Tse	eung Kwa	n O		
		N/A	Yes	No	Photo/Remarks
		/			
.13	Are vehicles travelling at speed not exceeding 15km/hr within the site?				
14	Are stock of more than 20 bags of cement or day PFA covered or sheltered on top and 3 sides?				
.15	Are de-bagging, batching and mixing processes of bagged cement carried out in sheltered areas?				
.16	Are hoarding of at least 2.4m high provided along the site boundary adjoining areas accessible by the public?				
.17	Is open burning prohibited?				
.00	Construction Noise (Airborne)		1		
.01	Are quiet plants adopted on site?		V		
.02	Are the PMEs operating on site well-maintained to minimize the generation of excessive niose?		\checkmark		obs (1)
.03	Are plants throttled down or turned off when not in use?		1		
.04	Are the plants known to emit noise strongly in one direction oriented to face away from NSRs?	1			
.05	Are moveable barriers provided to screen NSRs from plant or noisy operations?				
.06	Are silencers, mufflers and enclosures provided to plants?				
.07	Are the hoods, cover panels and inspection hatches of PMEs closed during operation?				
.08	Are purposely-built site hoarding construction with appropriate materials provided along the site boundary?				-
.09	Are noisy operation properly scheduled to minimize exposure and cumulative impacts to nearby sensitive receivers?		6		
.10	Are valid noise emission label(s) affixed to all hand-held breakers operating on site?	1			-
.11	Are valid noise emission label(s) affixed to all air compressors operating on site?	d,			
.12	Are all construction noise permit(s) applied for percussive piling work?				
.13	Are construction noise permit(s) applied for general construction works during restricted hours?				
.14	Are valid construction noise permit(s) displayed at all vehicular exits?	T			
00 01	Water Quality Is effluent discharge license obtained for wastewater discharge from site?				
	Is effluent discharge license obtained for wastewater discharge from site?				

Page 2 of 6

07/02





Acuity Sustainability Consulting Limited

Unit 1908, Nos. 301-305 Castle Peak Road, Kwai Chung, N.T. O: 2333-6823 | F: 2333-1316 | E: general@acuityhk.com | www.acuityhk.com

N/A Yes No Photo/Remarks 3.04 Are perimeter channels provided to intercept storm runoff from outside the site?		Contract no. 13/WSD/16 Mainlaying in Tseung Kwan O									
3 OF Are sand/silt removal facilities such as sand/silt traps and sediment basins provided to remove sand/silt particles from runoff? 3 OF is surface runoff diverted to sedimentation facilities? 3 OF is the drainage system property maintained? 3 OF Are construction works carefully programmed to minimize soil excavation works during rainy seasons? 3 OF Are construction works carefully programmed to minimize soil excavation works during rainy seasons? 3 OF Are exposed soil surface protected by paving as soon as possible to reduce the potential of soil erssion? 3 10 Are temporary access roads protected by crusbed gravel? 3 11 Are exposed sole surface protectly protected? 3 12 is trench excavation avoided in the wet season as far as practicable, or if necessary, backfilled in short sections after exeavation? 3 13 Are open stockpiles of construction materials on site covered by tarpaalin or similar fabric laring construction? 3 14 is runoff from wheel-washing facilities avoided? 3 15 is oil leakage or spillage prevented? 3 16 Are there any measures to provent the release of oil and grease into the storm drainage system? 3 17 Are the diverting the streams? 3 18 Are detries and rubbish generated on site collected, handled and disposed of property to soid them entering the streams? 3 19 Are detries and rubbish generated on site collected, handled and disposed of property to soid the sensitive vatercourse and stormage areas provided with locks and be sited on sealed areas, writhin basks of					No	Photo/Remarks					
remove sand/silt particles from runoff?	3.04	Are perimeter channels provided to intercept storm runoff from outside the site?		\checkmark							
3.06 is surface runoff diverted to sedimentation facilities?	3.05	Are sand/silt removal facilities such as sand/silt traps and sediment basins provided to									
3.07 is the drainage system properly maintained? 3.08 Are construction works carefully programmed to minimize soil excavation works during miny seasons? 3.08 Are exposed soil surface protected by paving as soon as possible to reduce the potential of oil erosion? 3.10 Are exposed soil surface protected by erushed gravel? 3.11 Are exposed slope surface properly protected? 3.12 is trench excavation avoided in the wet season as far as practicable, or if necessary, backfilled in short sections after excavation? 3.12 is trench excavation avoided? 3.13 Are open stockpiles of construction materials on site covered by tarpaulin or similar fabric faring construction? 3.14 is runoff from wheel-washing facilities avoided? 3.15 is oil leakage or spillage prevented? 3.16 Are there any measures to prevent the release of oil and grease into the storm drainage system? 3.17 Are the oil interceptors/ grease traps properly maintained? 3.18 Are debris and rubbis generated on site collected, handled and disposed of properly to soid them entering the streams? 3.19 Are tanks, containers, storage areas provided with locks and be sited on sealed areas, within bands of capacity equal to 110% of the storage capacity of the largest tank? 3.20 Are tanks, containers, storage areas provided with locks and be sited on sealed		remove sand/silt particles from runoff?		/							
3.08 Are construction works carefully programmed to minimize soil excavation works during miny seasons? 3.09 Are construction works carefully programmed to minimize soil excavation works during miny seasons? 3.09 Are exposed soil surface protected by paving as soon as possible to reduce the potential of oul crossion? 3.10 Are temporary access roads protected by crushed gravel? 3.11 Are exposed solpe surface properly protected? 3.12 at rench excavation avoided in the wet season as far as practicable, or if necessary, backfilled in short sections after excavation? 3.13 Are open stockples of construction materials on site covered by tarpaulin or similar fabric laring construction? 3.14 is runoff from wheel-washing facilities avoided? 3.15 is oil leakage or spillage prevented? 3.16 Are there any measures to prevent the release of oil and grease into the storm drainage system? 3.17 Are theri in interceptors/ grease traps properly maintained? 3.18 Are debris and rubbish generated on site collected, handled and disposed of properly to novid them entering the streams? 3.19 Are tarks, containers, storage areas provided with locks and be sited on sealed areas, within bunds of capacity equal to 110% of the storage capacity of the largest tark? 3.20 Are tarks, containers, storage areas provided with locks and be sited on sealed areas, within bunds of ca	3.06	Is surface runoff diverted to sedimentation facilities?									
ainy seasons? 3.09 Are exposed soil surface protected by paving as soon as possible to reduce the potential of soil erosion? 3.10 Are temporary access roads protected by crushed gravel? 3.11 Are exposed slope surface properly protected? 3.12 Is trench exeavation avoided in the wet season as far as practicable, or if necessary, backfilled in short sections after exeavation? 3.12 Is trench exeavation avoided in the wet season as far as practicable, or if necessary, backfilled in short sections after exeavation? 3.13 Are open stockpiles of construction materials on site covered by tarpaulin or similar fabric during construction? 3.14 Is runoff from wheel-washing facilities avoided? 3.15 Is oil leakage or spillage prevented? 3.16 Are there any measures to prevent the release of oil and grease into the storm drainage system? 3.17 Are the oil interceptors/ grease traps properly maintained? 3.18 Are debris and rubbish generated on site collected, handled and disposed of properly to avoid them entering the streams? 3.20 Are tarks, containers, storage areas provided with locks and be sited on sealed areas, writhin bunds of capacity equal to 110% of the storage capacity of the largest tank? 3.21 Are subscience and storage areas provided with locks and be sited on sealed areas, ortainers, storage area bunded and the locations locked as far as possible from the sensit	3.07	is the drainage system properly maintained?									
3.09 Are exposed soil surface protected by paving as soon as possible to reduce the potential of soil erosion? 3.10 Are temporary access roads protected by crushed gravel? 3.11 Are exposed slope surface properly protected? 3.11 Are exposed slope surface properly protected? 3.12 Is trench excavation avoided in the wet season as far as practicable, or if necessary, backfilled in short sections after excavation? 3.12 Is trench excavation avoided in the wet season as far as practicable, or if necessary, backfilled in short sections after excavation? 3.13 Are open stockpiles of construction materials on site covered by tarpaulin or similar fabric during construction? 3.14 Is runoff from wheel-washing facilities avoided? 3.15 Is oil leakage or spillage prevented? 3.16 Are there any measures to prevent the release of oil and grease into the storm drainage system? 3.17 Are the oil interceptors/ grease traps properly maintained? 3.18 Are debris and rubbish generated on site collected, handled and disposed of properly to avoid them entering the streams? 3.19 Are all facil tanks and storage areas provided with locks and be sited on sealed areas, within bunds of capacity equal to 110% of the storage capacity of the largest tank? 3.20 Are tanks, containers, storage area bunded and the locations locked as far as possible from the sensitive watercourse and	3.08			Г	\Box						
soil erosion? 3.10 Are temporary access roads protected by crushed gravel? 3.11 Are exposed slope surface properly protected? 3.11 Are exposed slope surface properly protected? 3.12 Is trench excavation avoided in the wet season as far as practicable, or if necessary, backfilled in short sections after excavation? 3.12 Is trench excavation avoided in the wet season as far as practicable, or if necessary, backfilled in short sections after excavation? 3.13 Are open stockpiles of construction materials on site covered by tarpaulin or similar fabric buring construction? 3.14 Is runoff from wheel-washing facilities avoided? 3.15 Is oil leakage or spillage prevented? 3.16 Are there any measures to prevent the release of oil and grease into the storm drainage system? 3.17 Are there any measures to prevent the release of oil and grease into the storm drainage system? 3.18 Are debris and rubbish generated on site collected, handled and disposed of properly to avoid them entering the streams? 3.19 Are all fuel tanks and storage areas provided with locks and be sited on sealed areas, within bunds of capacity equal to 110% of the storage capacity of the largest tank? 3.20 Are tanks, containers, storage area bunded and the locations locked as far as possible from the sensitive watercourse and stormwater drains? 3.21 Are	3.00	5		_							
3.11 Are exposed slope surface properly protected? 3.12 Is trench excavation avoided in the wet season as far as practicable, or if necessary, packfilled in short sections after excavation? 3.13 Are open stockpiles of construction materials on site covered by tarpaulin or similar fabric during construction? 3.14 Is runoff from wheel-washing facilities avoided? 3.15 Is oil leakage or spillage prevented? 3.16 Are there any measures to prevent the release of oil and grease into the storm drainage system? 3.17 Are the oil interceptors/ grease traps properly maintained? 3.18 Are debris and rubbish generated on site collected, handled and disposed of properly to avoid them entering the streams? 3.19 Are all fuel tanks and storage areas provided with locks and be sited on sealed areas, within bunds of capacity equal to 110% of the storage capacity of the largest tank? 3.20 Are tanks, containers, storage area bunded and the locations locked as far as possible from the sensitive waterroourse and stormwater drains? 3.21 Are sufficient chemical toilets provided on site to handle sewage from construction work force? 3.22 Are swage disposal and toilet maintenance of the portable chemical toilets provided by the licensed contractors? 3.23 s contractors? 3.24 are swage disposal and toilet maintenance of the portable chemical toilets provided by the license	5.03										
3.12 as trench excavation avoided in the wet season as far as practicable, or if necessary, backfilled in short sections after excavation? 3.13 Are open stockpilles of construction materials on site covered by tarpaulin or similar fabric induring construction? 3.14 Are open stockpilles of construction materials on site covered by tarpaulin or similar fabric induring construction? 3.14 Is runoff from wheel-washing facilities avoided? 3.15 Is oil leakage or spillage prevented? 3.16 Are there any measures to prevent the release of oil and grease into the storm drainage system? 3.17 Are the oil interceptors/ grease traps properly maintained? 3.18 Are debris and rubbish generated on site collected, handled and disposed of properly to avoid them entering the streams? 3.19 Are all fuel tanks and storage areas provided with locks and be sited on sealed areas, within bunds of capacity equal to 110% of the storage capacity of the largest tank? 3.20 Are sufficient chemical toilets provided on site to handle sewage from construction work force? 3.21 Are sufficient chemical toilets provided on site to handle chemical toilets provided by he licensed contractors? 3.22 Are sufficient chemical toilet maintenance of the portable chemical toilets provided by he licensed contractors? 3.22 Are sufficient chemical toilet maintenance of the portable chemical toilets provided by he licensed contractors?	3.10	Are temporary access roads protected by crushed gravel?									
ackfilled in short sections after excavation? 3.13 Are open stockpiles of construction materials on site covered by tarpaulin or similar fabric during construction? 3.14 as runoff from wheel-washing facilities avoided? 3.14 as runoff from wheel-washing facilities avoided? 3.15 is oil leakage or spillage prevented? 3.16 Are there any measures to prevent the release of oil and grease into the storm drainage system? 3.17 Are there oil interceptors/ grease traps properly maintained? 3.18 Are debris and rubbish generated on site collected, handled and disposed of properly to avoid them entering the streams? 3.19 Are a this, and storage areas provided with locks and be sited on sealed areas, within bunds of capacity equal to 110% of the storage capacity of the largest tank? 3.20 Are tanks, containers, storage area bunded and the locations locked as far as possible from the sensitive watercourse and stormwater drams? 3.21 Are sanking disposal and toilets provided on site to handle sewage from construction work force? 3.22 Are sanking disposal and toilet maintenance of the portable chemical toilets provided by the licensed contractors? 3.22 Are sanking water properly collected and treated prior to discharge? 3.23 is concrete washing water properly collected and treated prior to discharge? 3.24 the sangement	3.11	Are exposed slope surface properly protected?				,					
3.13 Are open stockpiles of construction materials on site covered by tarpaulin or similar fabric during construction? 3.14 Is runoff from wheel-washing facilities avoided? 3.15 Is oil leakage or spillage prevented? 3.16 Are there any measures to prevent the release of oil and grease into the storm drainage system? 3.17 Are there any measures to prevent the release of oil and grease into the storm drainage system? 3.18 Are debris and rubbish generated on site collected, handled and disposed of properly to avoid them entering the streams? 3.19 Are all fuel tanks and storage areas provided with locks and be sited on sealed areas, within bunds of capacity equal to 110% of the storage capacity of the largest tank? 3.20 Are tanks, containers, storage area bunded and the locations locked as far as possible from the sensitive watercourse and stormwater drains? 3.21 Are sufficient chemical toilets provided on site to handle sewage from construction work force? 3.22 Are sewage disposal and toilet maintenance of the portable chemical toilets provided by the licensed contractors? 3.22 Are sufficient chemical toilets movided and treated prior to discharge? 3.23 Is concrete washing water properly collected and treated prior to discharge? 3.24 Is a trip-ticket system implemented to monitor the disposal of C&D and solid wastes at public	3.12	Is trench excavation avoided in the wet season as far as practicable, or if necessary,									
during construction? 3.14 is runoff from wheel-washing facilities avoided? 3.15 is oil leakage or spillage prevented? 3.16 Are there any measures to prevent the release of oil and grease into the storm drainage system? 3.17 Are the oil interceptors/ grease traps properly maintained? 3.18 Are debris and rubbish generated on site collected, handled and disposed of properly to avoid them entering the streams? 3.19 Are all fuel tanks and storage areas provided with locks and be sited on sealed areas, within bunds of capacity equal to 110% of the storage capacity of the largest tank? 3.20 Are tanks, containers, storage area bunded and the locations locked as far as possible from the sensitive watercourse and stormwater drains? 3.21 Are sufficient chemical toilets provided on site to handle sewage from construction work force? 3.22 Are swage disposal and toilet maintenance of the portable chemical toilets provided by the licensed contractors? 3.22 Are swage disposal and toilet maintenance of the portable chemical toilets provided by the licensed contractors? 3.23 s concrete washing water properly collected and treated prior to discharge? 4.00 Waste Management 4.01 Is a trip-ticket system implemented to monitor the disposal of C&D and solid wastes at public		backfilled in short sections after excavation?									
3.14 Is runoff from wheel-washing facilities avoided? 3.15 Is oil leakage or spillage prevented? 3.16 Are there any measures to prevent the release of oil and grease into the storm drainage system? 3.16 Are there oil interceptors/ grease traps properly maintained? 3.17 Are the oil interceptors/ grease traps properly maintained? 3.18 Are debris and rubbish generated on site collected, handled and disposed of properly to avoid them entering the streams? 3.19 Are all fuel tanks and storage areas provided with locks and be sited on sealed areas, within bunds of capacity equal to 110% of the storage capacity of the largest tank? 3.20 Are tanks, containers, storage area bunded and the locations locked as far as possible from the sensitive watercourse and stormwater drains? 3.21 Are sewage disposal and toilet maintenance of the portable chemical toilets provided by the licensed contractors? 3.23 Is concrete washing water properly collected and treated prior to discharge? 4.00 Waste Management 4.01 Is a trip-ticket system implemented to monitor the disposal of C&D and solid wastes at public	3.13			\checkmark							
3.15 is oil leakage or spillage prevented? 3.16 Are there any measures to prevent the release of oil and grease into the storm drainage system? 3.17 Are the oil interceptors/ grease traps properly maintained? 3.18 Are debris and rubbish generated on site collected, handled and disposed of properly to avoid them entering the streams? 3.19 Are all fuel tanks and storage areas provided with locks and be sited on sealed areas, within bunds of capacity equal to 110% of the storage capacity of the largest tank? 3.20 Are tanks, containers, storage area bunded and the locations locked as far as possible from the sensitive watercourse and stormwater drains? 3.21 Are sufficient chemical toilets provided on site to handle sewage from construction work force? 3.22 Are swage disposal and toilet maintenance of the portable chemical toilets provided by the licensed contractors? 3.23 Is concrete washing water properly collected and treated prior to discharge? 4.00 Waste Management 4.01 Is a trip-ticket system implemented to monitor the disposal of C&D and solid wastes at public	3.14										
3.16 Are there any measures to prevent the release of oil and grease into the storm drainage system? 3.17 Are the oil interceptors/ grease traps properly maintained? 3.18 Are debris and rubbish generated on site collected, handled and disposed of properly to avoid them entering the streams? 3.19 Are all fuel tanks and storage areas provided with locks and be sited on sealed areas, within bunds of capacity equal to 110% of the storage capacity of the largest tank? 3.20 Are tanks, containers, storage area bunded and the locations locked as far as possible from the sensitive watercourse and stormwater drains? 3.21 Are sufficient chemical toilets provided on site to handle sewage from construction work force? 3.22 Are swage disposal and toilet maintenance of the portable chemical toilets provided by the licensed contractors? 3.23 Is concrete washing water properly collected and treated prior to discharge? 4.00 Waste Management 4.01 Is a trip-ticket system implemented to monitor the disposal of C&D and solid wastes at public											
system? 3.17 Are the oil interceptors/ grease traps properly maintained? 3.18 Are the oil interceptors/ grease traps properly maintained? 3.18 Are debris and rubbish generated on site collected, handled and disposed of properly to avoid them entering the streams? 3.19 Are all fuel tanks and storage areas provided with locks and be sited on sealed areas, within bunds of capacity equal to 110% of the storage capacity of the largest tank? 3.20 Are tanks, containers, storage area bunded and the locations locked as far as possible from the sensitive watercourse and stormwater drains? 3.21 Are sufficient chemical toilets provided on site to handle sewage from construction work force? 3.22 Are swage disposal and toilet maintenance of the portable chemical toilets provided by the licensed contractors? 3.23 Is concrete washing water properly collected and treated prior to discharge? 4.00 Waste Management 4.01 Is a trip-ticket system implemented to monitor the disposal of C&D and solid wastes at public	3.15	Is oil leakage or spillage prevented?									
3.17 Are the oil interceptors/ grease traps properly maintained? • • • • • • • • • • • • • • • • • • •	3.16	Are there any measures to prevent the release of oil and grease into the storm drainage									
3.18 Are debris and rubbish generated on site collected, handled and disposed of properly to avoid them entering the streams? 3.19 Are all fuel tanks and storage areas provided with locks and be sited on sealed areas, within bunds of capacity equal to 110% of the storage capacity of the largest tank? 3.20 Are tanks, containers, storage area bunded and the locations locked as far as possible from the sensitive watercourse and stormwater drains? 3.21 Are sufficient chemical toilets provided on site to handle sewage from construction work force? 3.22 Are swage disposal and toilet maintenance of the portable chemical toilets provided by the licensed contractors? 3.23 Is concrete washing water properly collected and treated prior to discharge? 4.00 Waste Management 4.01 Is a trip-ticket system implemented to monitor the disposal of C&D and solid wastes at public		system?		1							
avoid them entering the streams? 3.19 Are all fuel tanks and storage areas provided with locks and be sited on sealed areas, within bunds of cupacity equal to 110% of the storage capacity of the largest tank? 3.20 Are tanks, containers, storage area bunded and the locations locked as far as possible from the sensitive watercourse and stormwater drains? 3.21 Are sufficient chemical toilets provided on site to handle sewage from construction work force? 3.22 Are sewage disposal and toilet maintenance of the portable chemical toilets provided by the licensed contractors? 3.23 Is concrete washing water properly collected and treated prior to discharge? 4.00 Waste Management 4.01 Is a trip-ticket system implemented to monitor the disposal of C&D and solid wastes at public	3.17	Are the oil interceptors/grease traps properly maintained?		\square		013(2)					
3.19 Are all fuel tanks and storage areas provided with locks and be sited on sealed areas, within bunds of capacity equal to 110% of the storage capacity of the largest tank? 3.20 Are tanks, containers, storage area bunded and the locations locked as far as possible from the sensitive watercourse and stormwater drains? 3.21 Are sufficient chemical toilets provided on site to handle sewage from construction work force? 3.22 Are sewage disposal and toilet maintenance of the portable chemical toilets provided by the licensed contractors? 3.23 Is concrete washing water properly collected and treated prior to discharge? 4.00 Waste Management 4.01 Is a trip-ticket system implemented to monitor the disposal of C&D and solid wastes at public	3.18	Are debris and rubbish generated on site collected, handled and disposed of properly to		\square							
within bunds of capacity equal to 110% of the storage capacity of the largest tank? 3.20 Are tanks, containers, storage area bunded and the locations locked as far as possible from the sensitive watercourse and stormwater drains? 3.21 Are sufficient chemical toilets provided on site to handle sewage from construction work force? 3.22 Are sewage disposal and toilet maintenance of the portable chemical toilets provided by the licensed contractors? 3.23 Is concrete washing water properly collected and treated prior to discharge? 4.00 Waste Management 4.01 Is a trip-ticket system implemented to monitor the disposal of C&D and solid wastes at public		avoid them entering the streams?									
3.20 Are tanks, containers, storage area bunded and the locations locked as far as possible from the sensitive watercourse and stormwater drains? 3.21 Are sufficient chemical toilets provided on site to handle sewage from construction work force? 3.22 Are sewage disposal and toilet maintenance of the portable chemical toilets provided by the licensed contractors? 3.23 Is concrete washing water properly collected and treated prior to discharge? 4.00 Waste Management 4.01 Is a trip-ticket system implemented to monitor the disposal of C&D and solid wastes at public	3.19	Are all fuel tanks and storage areas provided with locks and be sited on sealed areas,									
the sensitive watercourse and stormwater drains? 3.21 Are sufficient chemical toilets provided on site to handle sewage from construction work force? 3.22 Are sewage disposal and toilet maintenance of the portable chemical toilets provided by the licensed contractors? 3.23 Is concrete washing water properly collected and treated prior to discharge? 4.00 Waste Management 4.01 Is a trip-ticket system implemented to monitor the disposal of C&D and solid wastes at public		within bunds of capacity equal to 110% of the storage capacity of the largest tank?									
6 orce? Image: Constraint of the portable chemical toilets provided by the licensed contractors? 3.23 Is concrete washing water properly collected and treated prior to discharge? Image: Constraint of the licensed contractors? 4.00 Waste Management Image: Constraint of the licensed contractor the disposal of C&D and solid wastes at public	3.20			/							
3.22 Are sewage disposal and toilet maintenance of the portable chemical toilets provided by the licensed contractors? 3.23 Is concrete washing water properly collected and treated prior to discharge? 4.00 Waste Management 4.01 Is a trip-ticket system implemented to monitor the disposal of C&D and solid wastes at public	3.21	Are sufficient chemical toilets provided on site to handle sewage from construction work									
the licensed contractors? 3.23 Is concrete washing water properly collected and treated prior to discharge? 4.00 Waste Management 4.01 Is a trip-ticket system implemented to monitor the disposal of C&D and solid wastes at public		force?		1							
4.00 Waste Management 4.01 Is a trip-ticket system implemented to monitor the disposal of C&D and solid wastes at public	3.22			1							
4.01 Is a trip-ticket system implemented to monitor the disposal of C&D and solid wastes at public	3.23	Is concrete washing water properly collected and treated prior to discharge?									
	4.00	Waste Management									
	4.01	· · · · · · · · · · · · · · · · · · ·									

Page 3 of 6

07/02



	Acuity Sustainal Acuity Unit 1908, Nos. 301-5 Sustainaldriv O: 2333-6823 [F: 2333-1316] E: gener	305 Castle P	eak Road	, Kwai Ch	iung, N.T.
	Contract no. 13/WSD/16 Mainlaying in Ts	eung Kwa	in O		
	contract no. 13/ w3D/10 waimaying in 13	N/A	Yes	No	Photo/Remarks
4.02	Is a recording system implemented to record the amount of wastes generated, recycled and disposed of?		\checkmark		
4.03	is the Contractor registered as a chemical waste producer?		1		
4.04	Are chemical waste separated from other waste and collected by a licensed chemical waste collector?	1	R		
4.05	Are trip tickets for chemical waste disposal available for inspection?				
4.06	Is chemical waste reused and recycled on site as far as practicable?				
4.07	Are all containers for chemical waste properly labelled?				
4.08	is chemical waste storage area used solely for storage of chemical waste and properly labelled?				
4.09	Are incompatible chemical wastes stored in different areas?				
4.10	Is the chemical waste storage area enclosed on at least 3 sides and adequately ventilated?				
4.11	Is an impermeable floor and bunding, of capacity to accommodate 110% of the volume of the argest container or of 20% by volume of the chemical waste stored in that area, whichever is the greatest, provide?				
4.12	Are a routine cleaning and maintenance programme implemented for drainage systems, sump pits, and oil interceptors?				
4.13	Are sufficient general refuse disposal/collection points provided on site?		\square		
4.14	Is general refuse disposed of properly and regularly?				
4.15	Are appropriate measures adopted to minimize windblown litter and dust during transportation of waste?		\square		
4.16	Are individual collectors for aluminum cans, plastic bottles and packaging material and office paper provided to encourage waste segregation?				
4.17	Are C&D wastes sorted on site?				
4.18	Are C&D waste disposed of properly?				
4.19	Are unused C&D materials or chemicals recycled or reused to reduce the quantity of waste?		\Box		
4.20	Are public fill and C&D waste reuse on site as far as practicable to avoid disposal off-site?				
4.21	Are the construction materials stored properly to minimize the potential for damage or contamination?				
4.22	Is a dumping license obtained to deliver public fill to public filling areas?				

Page 4 of 6



(Acuity Sustainability Consulting Limited Unit 1908, Nos. 301-305 Castle Peak Road, Kwai Chung, N.T. O: 2333-6823 | F: 2333-1316 |^{*}E: general@acuityhk.com | www.acuityhk.com Contract no. 13/WSD/16 Mainlaying in Tseung Kwan O N/A Yes No Photo/Remarks 5.00 Landscape and Visual 5.01 Are Is site hoarding provided? / 5.02 Are vegetation disturbance minimized or soil protected to reduce potential soil erosion? / 5.03 Is construction light oriented away from the sensitive receivers? 7 5.04 Is grass hydroseeding provided to slopes as soon as the completion of works? 1 5.05 Are damages to trees outside site boundary due construction works avoided? J 5.06 Is excavation works carried out manually instead of machinery operation within 2.5m vicinity of / any preserved trees? 5.07 Are the retained and transplanted tree(s) properly protected and in good conditions? 1 5.08 Are surgery works carried out for damaged trees? 1 6.00 Ecology 6.01 Is site runoff properly treated to prevent any silly runoff? 1 6.02 Are silt trap installed and well-maintained? 6.03 Are stockpiles properly covered to avoid generating silty runoff? N9 N 1 6.04 Are construction works restricted to works area which are clearly defined? 1 7.00 Overall 7.01 Is the EM&A properly implemented in general? \square

:07102

Page 5 of 6

Acuity Sustainability Consulting Limited



Acuity Sustainability Consulting Limited Unit 1908, Nos. 301-305 Castle Peak Road, Kwai Chung, N.T. Unit 1908, Nos. 301-305 Castle Peak Road, Kwai Chung, N.T. Unit 1908, Nos. 301-305 Castle Peak Road, Kwai Chung, N.T.	
Contract no. 13/WSD/16 Mainlaying in Tseung Kwan O	
Remark / Follow up of Observation(s) and Non-compliance(s) of Last Weekly Site Inspection: Prit C = 137 -> CHA67 64 -> CHA07 150 -> Pit B Partion g	
Observations (1) A proper NRMM Label was observed on the NRMM. (Pitc) (), busty material was found in the drip tray (CHA12+50)	
Reminder (1) Sanabags sho ill be placed bully along the construction bandances CPitCS (1) Have leaging nos remanded at OHA6+64. (3) Eacres inderground weater should be cleaned remaining to prevent this CHA12+ alumniation or conference of other construction martines (4) Dusty materials should be tracted next to the mater barriers Signatures: (5) construction water of the stored protein als (5) construction water of the stored protein als (5) construction water barriers Signatures: (5) construction water barriers ET Contractors WSD's HEC's Representative Representative Representative MA (Name:) (Name:) (Name: K.F.Long) (Name:)	5

Page 6 of 6



/	/	Acuity Unit 1908, Nos. 301-	bility Consulting Limited 305 Castle Peak Road, Kwai Chung, N.T. ral@acuityhk.com www.acuityhk.com								
		Contract no. 13/WSD/16 Mainlaying in T	seung Kwan O								
	WEEKLY ENVIRONMENTAL INSPECTION CHECKLIST										
	Inspec	tion Date: $\frac{13/02/2020}{100 \text{ Time: } 91:20-1(766)}$ Inspected by: ET Charlens Lai tion Time: $91:20-1(766)$	HEC WA								
	Weat Cond Temp Wind		Storm Hazy te Low								
			N/A Yes No Photo/Remarks								
0		General Is the current Environmental Permit displayed conspicuously at all vehicle site entrances/exits for public's information at any time?									
	0.02	Is ET Leader's log-book kept readily available for inspections?									
	1.00 1.01		- d - m								
	1.02	Are screenings, enclosures, water spraying or vacuum cleaning devices provided to dusty construction works for dust suppression?									
	1.03	Are fumes or smoke emitting plants or construction activities shielded by a screen?									
	1.04	Are wheel-washing facilities with high-pressure water jets provided at all site exits?									
0	1.05	Is wheel-washing provided to all vehicles leaving the site?									
~	1.06	Are road section near the site exit free from dusty material?									
	1.07	Are all main haul roads inside the site paved or sprayed with water to minimize dust emission during vehicle movement?									
	1.08	Are water spraying provided immediately prior to any loading or transfer of dusty materials?									
	1.09	Are covers provided to all dump trucks carrying dusty materials when entering and leaving the site?									
	1.10	Are the working areas for uprooring of trees, shrubs, or vegetation or the removal of boulders, poles, pillars sprayed with water to maintain the entire surface wet?									
	1.11	Is exposed earth properly treated within six months after the last construction activity on site?									
	1.12	Does the operation of plants on site free form dark smoke emission?									



Page 1 of 6



		bility Consulting Limited 305 Castle Peak Road, Kwai Chung, N.T. ral@acuityhk.com www.acuityhk.com	
	Contract no. 13/WSD/16 Mainlaying in Ts	seung Kwan O	
		N/A Yes No Photo/Remarks	1
1.13	Are vehicles travelling at speed not exceeding 15km/hr within the site?		
1.14	Are stock of more than 20 bags of cement or day PFA covered or sheltered on top and 3 sides?		
1.15	Are de-bagging, batching and mixing processes of bagged cement carried out in sheltered areas?		
1.16	Are hoarding of at least 2.4m high provided along the site boundary adjoining areas accessible by the public?		
1.17	Is open burning prohibited?		
2.00 2.01	Construction Noise (Airborne) Are quiet plants adopted on site?		
2.02	Are the PMEs operating on site well-maintained to minimize the generation of excessive niose?	065 (12	C
2.03	Are plants throttled down or turned off when not in use?		
2.04	Are the plants known to emit noise strongly in one direction oriented to face away from NSRs?		
2.05	Are moveable barriers provided to screen NSRs from plant or noisy operations?		
2.06	Are silencers, mufflers and enclosures provided to plants?		
2.07	Are the hoods, cover panels and inspection hatches of PMEs closed during operation?		
2.08	Are purposely-built site hoarding construction with appropriate materials provided along the site boundary?		
2.09	Are noisy operation properly scheduled to minimize exposure and cumulative impacts to nearby sensitive receivers?		
2.10	Are valid noise emission label(s) affixed to all hand-held breakers operating on site?		Q
2.11	Are valid noise emission label(s) affixed to all air compressors operating on site?		
2.12	Are all construction noise permit(s) applied for percussive piling work?		
	Are construction noise permit(s) applied for general construction works during restricted hours?		
2.14	Are valid construction noise permit(s) displayed at all vehicular exits?		
3.00 3.01	Water Quality Is effluent discharge license obtained for wastewater discharge from site?		
3.02	Is offluent discharged according to the effluent discharge license?		
3.03	Is wastewater discharge from site properly treated prior to discharge?		

Page 2 of 6



		Acuity Sustaina Acuity Unit 1908, Nos. 301 Sinstanalality 0: 2333-6823 F: 2333 1316 E: gener	305 Castle P	eak Road	, Kwai Ch	ung, N.T.
		Contract no. 13/WSD/16 Mainlaying in Ts	seung Kwa	Nor	Na	Photo/Remarks
			100A	105	130	T noto remarks
	3.04	Are perimeter channels provided to intercept storm runoff from outside the site?				
	3.05	Are sand/silt removal facilities such as sand/silt traps and sediment basins provided to				
		remove sand/silt particles from runoff?		1		
	3.06	Is surface runoff diverted to sedimentation facilities?				
	3.07	is the drainage system properly maintained?		1		
	3.08	Are construction works carefully programmed to minimize soil exeavation works during rainy seasons?				
	3.09	Are exposed soil surface protected by paving as soon as possible to reduce the potential of soil erosion?		\square		
0	3.10	Are temporary access roads protected by crushed gravel?				
	3.11	Are exposed slope surface properly protected?				
	3.12	Is trench excavation avoided in the wet season as far as practicable, or if necessary,				
		backfilled in short sections after excavation?				
	3.13	Are open stockpiles of construction materials on site covered by tarpaulin or similar fabric		Th		
		during construction?				
	3.14	Is runoff from wheel-washing facilities avoided?				
	3.15	is oil leakage or spillage prevented?				
	3.16	Are there any measures to prevent the release of oil and grease into the storm drainage system?				
	3.17	Are the oil interceptors/ grease traps properly maintained?				
×C	3.18	Are debris and rubbish generated on site collected, handled and disposed of properly to avoid them entering the streams?		1		
	3.19	Are all fuel tanks and storage areas provided with locks and be sited on sealed areas, within bunds of capacity equal to 110% of the storage capacity of the largest tank?				
	3.20	Are tanks, containers, storage area bunded and the locations locked as far as possible from				
		the sensitive watercourse and stormwater drains?		1		
	3.21	Are sufficient chemical toilets provided on site to handle sewage from construction work		K		
		force?				
	3.22	Are sewage disposal and toilet maintenance of the portable chemical toilets provided by		K		
		the licensed contractors?				
		Is concrete washing water properly collected and treated prior to discharge?				
		Waste Management		2		
	4.01	Is a trip-ticket system implemented to monitor the disposal of C&D and solid wastes at public filling facilities and landfills?		T.		
		1				

Page 3 of 6



4.09 Are incompatible chemical wastes stored in different areas? 4.10 Ke incompatible chemical wastes stored in different areas? 4.11 Is an impermeable floor and bunding, of capacity to accommodate 110% of the volume of the argest container or of 20% by volume of the chemical waste stored in that area, whichever is the greatest, provide? 4.12 Are a routine cleaning and maintenance programme implemented for drainage systems, samp pits, and oil interceptors? 4.13 Are sufficient general refuse disposal of properly and regularly? 4.14 is general refuse disposed of properly and regularly? 4.15 Are appropriate measures adopted to minimize windblown litter and dust during transportation of waste? 4.16 Are individual collectors for aluminum cans, plastic bottles and packaging material and office paper provided to encourage waste segregation? 4.14 Are c&D waste stored on site? 4.15 Are individual collectors for aluminum cans, plastic bottles and packaging material and office paper provided to encourage waste segregation? 4.16 Are C&D waste stored on site? 4.17 Are cwast disposed of properly? 4.18 Are C&D waste stored on site? 4.19 Are unused C&D materials or chemicals recycled or reused to reduce the quantity of waste? 4.19 Are public fill and C&D waste reuse on site a		Acuity Unit 1908, Nos. 301 Sustainatulity O: 2333-6823 F: 2333-1316 E: gene	305 Castle ral@acuity	Peak Roa hk.com	d, Kwai C www.acu	hung, N.T. iityhk.com
NA Yes No Photo/Remarks 4.02 b. a recording system implemented to record the amount of wastes generated, recycled and imposed of?		Contract no. 13/WSD/16 Mainlaying in T	seung Kw	an O		
disposed of? Image: Constructor registered as a chemical waste producer? 4.03 k the Contractor registered as a chemical waste producer? 4.04 k the Contractor registered as a chemical waste disposal available for inspection? 4.05 k the themical waste separated from other waste and collected by a licensed chemical waste 4.06 k the themical waste encode and recycled on site as far as practicable? 4.07 At all containers for chemical waste properly labelled? 4.08 k chemical waste storage area used solely for storage of chemical waste and properly labelled? 4.08 k chemical waste storage area used solely for storage of chemical waste and adequately ventilated? 4.09 M te incompatible chemical waste stored in at least 3 sides and adequately ventilated? 4.10 B the chemical waste storage area enclosed on at least 3 sides and adequately ventilated? 4.11 as impermetable floor and bunding, of capacity to accommodate 110% of the volume of the argest container or of 20% by volume of the chemical waste stored in that area, whichever is the gratest, provide? 4.12 M te antificent general refuse disposal/collection points provided on site? Image: Site of Site of Site Site Site Site Site Site Site Site				And the second second second	No	Photo/Remarks
disposed of? Image: Constructor registered as a chemical waste producer? 403 k the Contractor registered as a chemical waste producer? 404 k the Contractor registered as a chemical waste disposal available for trapection? 405 k te the inicial waste separated from other waste and collected by a licensed chemical waste and properly labelled? 4.06 k chemical waste storage area used solely for storage of chemical waste and properly labelled? 4.07 Are all containers for chemical waste stored in at least 3 safes and adequately vemilated? 4.08 k chemical waste storage area used solely for storage of chemical waste and properly labelled? 4.08 k the chemical waste storage area enclosed on at least 3 safes and adequately vemilated? 4.10 k the chemical waste storage area enclosed on at least 3 safes and adequately vemilated? 4.11 as in impermetable floor and buading, of capacity to accommodate 110% of the volume of the chemical waste atorage area enclosed on siz? 4.12 Are a routice clausing and mantenance programme implemented for dramage systems, samp is and oi interceptors? 4.13 Are sufficient general refuse disposal/collection points provaded on siz? 4.14 a general refuse disposal/colle						
4.03 is the Contractor registered as a chemical waste producer?	4.02	Is a recording system implemented to record the amount of wastes generated, recycled and				
4.04 Are chemical waste separated from other waste and collected by a licensed chemical waste 4.05 Are the chemical waste disposal available for inspection? 4.06 & chemical waste revael and recycled on site as far as practicable? 4.07 Are all containers for chemical waste properly labelled? 4.08 & chemical waste storage area used solely for storage of chemical waste and properly labelled? 4.09 Are incompatible chemical waste storage area used solely for storage of chemical waste and properly labelled? 4.09 Are incompatible chemical waste storage area used solely for storage of chemical waste and properly labelled? 4.09 Are incompatible chemical wastes stored in different areas? 4.10 & the chemical waste storage area enclosed on at least 3 sides and adequately ventilated? 4.11 is an impermeable floor and building, of capacity to accommodate 110% of the volume of the areast container or 02% by volume of the chemical waste stored in that area, whichever is the greatest, provide? 4.12 Kr e appropriate measures adopted for minimize windblown linter and dast during transportation of an exatter sole storage area enclosed on site? 4.13 Are appropriate measures adopted for minimize windblown linter and dast during transportation of ansate? 4.14 is general refuse disposal collectors points provided on site? 4.15 Are appropriate measures adopted for mi		disposed of?		'		
sollector? Image: Control of the entry lickets for chemical waste disposal available for inspection? 4.05 A chemical waste reused and recycled on site as far as practicable? Image: Control of the entry lickets for chemical waste properly labelled? 4.06 B schemical waste storage area used solely for storage of chemical waste and properly labelled? Image: Control of the entry licket storage area used solely for storage of chemical waste and properly labelled? 4.07 Are all containers for chemical waste storage area used solely for storage of chemical waste and properly labelled? Image: Container of Control of the chemical waste storage area enclosed on at least 3 sides and adequately ventilated? 4.10 B the chemical waste storage area enclosed on at least 3 sides and adequately ventilated? Image: Container of CON by volume of the chemical waste stored in that area, whichever is the argetest container or of CON by volume of the chemical waste stored in that area, whichever is the gratest, provide? 4.11 S the chemical general refuse disposal/collection points provided on site? Image: Container of CON by volume of the chemical waste stored in that area, whichever is the gratest, provide? 4.12 Are a routine eleminal encloses of properly and regularly? Image: Container of CON by volume of the chemical waste stored in site? 4.13 Are appropriate measures adopted to minimize windblown litter and dust during transportation of waste? Image: Container of Container of Containerecontainerecontainerecontainer of the containerecontainer of the c	4.03	Is the Contractor registered as a chemical waste producer?				
autector? Image: Im				1		
4.05 Are trip ticklets for chemical waste disposal available for inspection?	4.04	Are chemical waste separated from other waste and collected by a licensed chemical waste				
4.06 Is chemical waste reused and recycled on site as far as practicable? 4.07 Are all containers for chemical waste properly labelled? 4.08 Is chemical waste storage area used solely for storage of chemical waste and properly labelled? 4.09 Are incompatible chemical wastes stored in different areas? 4.00 Are incompatible chemical wastes stored in different areas? 4.10 Is the chemical waste storage area enclosed on at least 3 sides and adequately ventilated? 4.10 Is the chemical waste storage area enclosed on at least 3 sides and adequately ventilated? 4.10 Is the chemical waste storage area enclosed on at least 3 sides and adequately ventilated? 4.11 Is an impermeable theor and bunding, of capacity to accommodate 110% of the volume of the areast container or of 20% by volume of the chemical waste stored in that area, whichever is the greatest, provide? 4.12 Are a routine cleaning and maintenance programme implemented for drainage systems, sump pis, and oli interceptors? 4.13 Are sufficient general refuse disposal/collection points provided on site? 4.14 Are appropriate measures adopted to minimize windblown litter and dust during transportation of waste? 4.15 Are appropriate measures adopted to minimize windblown litter and dust during transportation of waste? 4.16 Are individual collectors for aluminum cars, plastic bottles and packaging material and office proper provided to encourage waste segregation? 4.17 Are C&D waste sorted on site? 4.18 Are C&D waste sorted on site? 4.19 Are unused C&D muterials or chemicals recycled or reused to reduce the quantity of waste? 4.20 Are public fill and C&D waste reuse on site as far as practicable to avoid disposal of site? 4.21 Are the construction materials stored properly to minimize the potential for damage or contamination? 6.65 C C Contamination?		collector?				
4.00 is chemical waste reused and recycled on site as far as practicable? 4.07 Are all containers for chemical waste properly labelled? 4.08 is chemical waste storage area used solely for storage of chemical waste and properly labelled? 4.08 is chemical waste storage area used solely for storage of chemical waste and properly labelled? 4.09 Are incompatible chemical wastes stored in different areas? 4.10 is the chemical waste storage area enclosed on at least 3 soles and adequately ventilated? 4.11 is an impermeable floor and bunding, of capacity to accommodate 110% of the volume of the areast container or of 20% by volume of the chemical waste stored in that area, whichever is the greatest, provide? 4.12 Are a routine cleaning and maintenance programme implemented for drainage systems, samp is, and oil interceptors? 4.13 Are sufficient general refuse disposal/collection points provided on site? 4.14 is general refuse disposal of properly and regularly? 4.15 Are appropriate measures adopted to minimize windblown litter and dust during transportation of waste? 4.16 Are individual collectors for aluminum cars, plastic bottles and packaging material and offrice preper provided to encourage waste segregation? 4.18 Are C&D waste sorted on site? 4.19 Are unused C&D materials or chemicals recycled or reused to reduce the quantity of waste?	4.05	Are trip tickets for chemical waste disposal available for inspection?				
4.07 Are all containers for chemical waste property labelled? 4.08 is chemical waste storage area used solely for storage of chemical waste and property labelled? 4.09 Are incompatible chemical wastes storage area used solely for storage of chemical waste and property labelled? 4.09 Are incompatible chemical wastes storage area used solely for storage of chemical waste and property labelled? 4.10 Is the chemical waste storage area enclosed on at least 3 sides and adequately ventilated? 4.11 Is an impermeable floor and bunding, of capacity to accommodate 110% of the volume of the argest container or 0120%, by volume of the chemical waste stored in that area, whichever is the greatest, provide? 4.12 Are a prioritate refuse disposed of property and regularly? 4.13 Are sufficient general refuse disposed of property and regularly? 4.14 is general refuse disposed of property and regularly? 4.15 Are appropriate neasures adopted for minimize windblown litter and dust during transportation of waste? 4.16 Are propriate neasures adopted for minimize windblown litter and dust during transportation of waste? 4.16 Are calcu waste segregation? 4.17 Mrc C&D waste disposed of property? 4.18 Are C&D waste disposed of property? 4.19 Are unused C&D materials or chemicals recycled or reused to reduce the quantity			(
4.07 Are all containers for chemical waste properly labelled? 4.08 is chemical waste storage area used solely for storage of chemical waste and properly labelled? 4.09 Are incompatible chemical wastes storage area used solely for storage of chemical waste and properly labelled? 4.09 Are incompatible chemical wastes storage area used solely for storage of chemical waste and properly labelled? 4.10 Is the chemical waste storage area enclosed on at least 3 sides and adequately ventilated? 4.11 Is an impermeable floor and bunding, of capacity to accommodate 110% of the volume of the argest container or 0120% by volume of the chemical waste stored in that area, whichever is the greatest, provide? 4.12 Are a prioritize chaming and maintenance programme implemented for drainage systems, sump pits, and oit metreeptors? 4.13 Are sufficient general refuse disposal foollection points provided on sine? 4.14 Is general refuse disposed of properly and regularly? 4.15 Are appropriate measures adopted to minimize windblown litter and dust during transportation of waste? 4.16 Are calculated on sinc? 4.17 Are C&D waste soleted on sinc? 4.18 Are class disposed of properly? 4.19 Are unused C&D materials recycled or reused to reduce the quantity of waste? 4.19 Are unused C&D materials or chemicals recycled or reus	4.06	Is chemical waste reused and recycled on size as far as practicable?	2			
4.08 k chemical waste storage area used solely for storage of chemical waste and properly labelled? 4.09 Are incompatible chemical waste storage area enclosed on at least 3 sides and adequately ventilated? 4.10 & the chemical waste storage area enclosed on at least 3 sides and adequately ventilated? 4.11 & an impermeable floor and bunding, of capacity to accommodate 110% of the volume of the argest container or 020% by volume of the chemical waste stored in duttarea, whichever is the greatest, provide? 4.12 Are a routine cleaning and maintenance programme implemented for drainage systems, samp ins, and oil interceptors? 4.13 Are sufficient general refuse disposal/collection points provided on site? 4.14 As general refuse disposed of properly and regularly? 4.15 Are appropriate measures adopted to minimize windblown litter and dust during transportation of waste? 4.16 Are individual collectors for aluminum cams, plastic bottles and packaging material and offree paper provided to encourage waste segregation? 4.17 Are C&D waste stored on site? 4.18 Are C&D waste stored on site? 4.19 Are unused C&D materials recycled or reused to reduce the quantity of waste? 4.19 Are public till and C&D waste reuse on site as far as practicable to avoid disposal off-site? 4.20 Are public till and C&D waste reuse on site as far as practicable to avoid disposal off-site? 4.21 Are the construction materials stored properly to minimize the potential for damage or contamination?		a me refered of the dr fat as biggregets;				
4.08 be chemical waste storage area used solely for storage of chemical waste and properly labelled? 4.09 Are incompatible chemical wastes storage area enclosed on at least 3 sides and adequately ventilated? 4.10 As the chemical waste storage area enclosed on at least 3 sides and adequately ventilated? 4.11 Is an impermeable floor and bunding, of expacity to accountedate 110% of the volume of the argest container or 020% by volume of the chemical waste stored in that area, whichever is the greatest, provide? 4.11 Is an impermeable floor and bunding, of expacity to accountedate 110% of the volume of the argest container or 020% by volume of the chemical waste stored in that area, whichever is the greatest, provide? 4.12 Are a routine cleaning and maintenance programme implemented for drainage systems, samp is, and oil interceptors? 4.13 Are sufficient general refuse disposal/collection points provided on site? 4.14 is general refuse disposal of properly and regularly? 4.15 Are appropriate measures adopted to minimize windblown litter and dust during transportation of waste? 4.16 Are individual collectors for aluminum cums, plastic bottles and packaging material and offree preprivided to encourage waste segregation? 4.16 Are call disposal of properly? 4.17 Are C&D waste stored on site? 4.18 Are C&D waste fease on site as far as practicable to avoid disposal off-site?	4.07	Are all containers for chamical wasto proverly labelled?				
4.09 Are incompatible chemical wastes stored in different areas? 4.10 K the chemical waste storage area enclosed on at least 3 sides and adequately ventilated? 4.11 Is an impermeable floor and bunding, of capacity to accommodate 110% of the volume of the argest container or 020% by volume of the chemical waste stored in that area, whichever is the greatest, provide? 4.12 Are a routine cleaning and maintenance programme implemented for drainage systems, samp is, and oil interceptors? 4.13 Are sufficient general refuse disposal/collection points provided on site? 4.14 is general refuse disposed of properly and regularly? 4.15 Are appropriate measures adopted to minimize windblown litter and dust during transportation of waste? 4.16 Are individual collectors for aluminum cans, plastic bottles and packaging material and office paper provided to encourage waste segregation? 4.14 Are c&D waste sorted on site? 4.15 Are c&D waste disposed of properly? 4.16 Are individual collectors for aluminum cans, plastic bottles and packaging material and office paper provided to encourage waste segregation? 4.17 Are C&D waster sorted on site? 4.18 Are C&D waster sorted on site? 4.19 Are unused C&D materials or chemicals recycled or reused to reduce the quantity of waste? 4.19 Are public fill and C&D waste reuse o	4.07	are an containers for chemical waste property labelled?				
4.09 Are incompatible chemical wastes stored in different areas? 4.10 Is the chemical waste storage area enclosed on at least 3 sides and adequately ventilated? 4.11 Is an impermeable floor and bunding, of capacity to accommodate 110% of the volume of the argest container or 020% by volume of the chemical waste stored in that area, whichever is the greatest, provide? 4.12 Are a routine cleaning and maintenance programme implemented for dramage systems, samp its, and oil interceptors? 4.13 Are a routine cleaning and maintenance programme implemented for dramage systems, sump its, and oil interceptors? 4.14 Is general refuse disposed of properly and regularly? 4.15 Are appropriate measures adopted to minimize windblown litter and dust during transportation of waste? 4.16 Are individual collectors for aluminum cans, plastic bottles and packaging material and office paper provided to encourage waste segregation? 4.14 Are c&D waste sourced on site? 4.15 Are courage task sourced on site? 4.16 Are individual collectors for aluminum cans, plastic bottles and packaging material and office paper provided to encourage waste segregation? 4.18 Are C&D waste sourced on site? 4.19 Are unused C&D materials or chemicals recycled or reused to reduce the quantity of waste? 4.19 Are public fill and C&D waste reuse on site as far as practicable to avoid disposal	4.09	In show that we want that the second state of				
4.10 Is the chemical waste storage area enclosed on at least 3 sides and adequately ventilated? 4.11 Is an impermeable floor and bunding, of capacity to accommodate 110% of the volume of the argest container or 020% by volume of the chemical waste stored in that area, whichever is the greatest, provide? 4.12 Are a routine cleaning and maintenance programme implemented for drainage systems, sump its, and oil interceptors? 4.13 Are sufficient general refuse disposal/collection points provided on site? 4.14 Is general refuse disposed of properly and regularly? 4.15 Are appropriate measures adopted to minimize windblown litter and dast during transportation of maste? 4.16 Are individual collectors for aluminum cans, plastic bottles and packaging material and offrice properly and regularly? 4.17 Are C&D wastes sorted on site? 4.18 Are unused C&D materials or chemicals recycled or reused to reduce the quantity of waste? 4.19 Are public fill and C&D waste reuse on site as far as practicable to avoid disposal off-site? 4.20 Are public fill and C&D waste reuse on site as far as practicable to avoid disposal off-site? 4.21 Are the construction materials stored properly to minimize the potential for damage or contamination?	4.00	is chemical waste storage area used solely for storage of chemical waste and properly labelled?				
4.10 Is the chemical waste storage area enclosed on at least 3 sides and adequately ventilated? 4.11 Is an impermeable floor and bunding, of capacity to accommodate 110% of the volume of the argest container or 020% by volume of the chemical waste stored in that area, whichever is the greatest, provide? 4.12 Are a routine cleaning and maintenance programme implemented for drainage systems, sump its, and oil interceptors? 4.13 Are sufficient general refuse disposal/collection points provided on site? 4.14 Is general refuse disposed of properly and regularly? 4.15 Are appropriate measures adopted to minimize windblown litter and dast during transportation of maste? 4.16 Are individual collectors for aluminum cans, plastic bottles and packaging material and offrice properly and regularly? 4.17 Are C&D wastes sorted on site? 4.18 Are unused C&D materials or chemicals recycled or reused to reduce the quantity of waste? 4.19 Are public fill and C&D waste reuse on site as far as practicable to avoid disposal off-site? 4.20 Are public fill and C&D waste reuse on site as far as practicable to avoid disposal off-site? 4.21 Are the construction materials stored properly to minimize the potential for damage or contamination?						
4.11 Is an impermeable floor and bunding, of capacity to accommodate 110% of the volume of the largest container or of 20% by volume of the chemical waste stored in that area, whichever is the greatest, provide? 4.12 Are a routine cleaning and maintenance programme implemented for drainage systems, samp iss, and oil interceptors? 4.13 Are sufficient general refuse disposal/collection points provided on site? 4.14 Is general refuse disposed of properly and regularly? 4.15 Are appropriate measures adopted to minimize windblown litter and dust during transportation of waste? 4.16 Are individual collectors for aluminum cans, plastic bottles and packaging material and offrice paper provided to encourage waste segregation? 4.19 Are C&D waste disposed of properly? 4.19 Are unused C&D materials or chemicals recycled or reused to reduce the quantity of waste? 4.20 Are public fill and C&D waste reuse on site as far as practicable to avoid disposal off-site? 4.21 Are the construction materials stored properly to minimize the potential for damage or contamination?	4.09	Are incompatible chemical wastes stored in different areas?				
4.11 Is an impermeable floor and bunding, of capacity to accommodate 110% of the volume of the largest container or of 20% by volume of the chemical waste stored in that area, whichever is the greatest, provide? 4.12 Are a routine cleaning and maintenance programme implemented for drainage systems, samp iss, and oil interceptors? 4.13 Are sufficient general refuse disposal/collection points provided on site? 4.14 Is general refuse disposed of properly and regularly? 4.15 Are appropriate measures adopted to minimize windblown litter and dust during transportation of waste? 4.16 Are individual collectors for aluminum cans, plastic bottles and packaging material and offrice paper provided to encourage waste segregation? 4.19 Are C&D waste disposed of properly? 4.19 Are unused C&D materials or chemicals recycled or reused to reduce the quantity of waste? 4.20 Are public fill and C&D waste reuse on site as far as practicable to avoid disposal off-site? 4.21 Are the construction materials stored properly to minimize the potential for damage or contamination?						
argest container or of 20% by volume of the chemical waste stored in that area, whichever is the greatest, provide?	4.10	Is the chemical waste storage area enclosed on at least 3 sides and adequately ventilated?	T Ch			
argest container or of 20% by volume of the chemical waste stored in that area, whichever is the greatest, provide?						
argest container or of 20% by volume of the chemical waste stored in that area, whichever is the greatest, provide?	4.11	Is an impermeable floor and bunding, of capacity to accommodate 110% of the volume of the				
4.12 Are a routine cleaning and maintenance programme implemented for drainage systems, samp pits, and oil interceptors? 4.13 Are sufficient general refuse disposal/collection points provided on site? 4.14 Is general refuse disposed of properly and regularly? 4.15 Are appropriate measures adopted to minimize windblown litter and dust during transportation of waste? 4.16 Are individual collectors for aluminum cans, plastic bottles and packaging material and office paper provided to encourage waste segregation? 4.17 Are C&D waste sorted on site? 4.18 Are C&D waste disposed of properly? 4.19 Are unused C&D materials or chemicals recycled or reused to reduce the quantity of waste? 4.20 Are public fill and C&D waste reuse on site as far as practicable to avoid disposal off-site? 4.21 Are the construction materials stored properly to minimize the potential for damage or contamination?						
pits, and oil interceptors? 4.13 Are sufficient general refuse disposal/collection points provided on site? 4.14 Is general refuse disposed of properly and regularly? 4.15 Are appropriate measures adopted to minimize windblown litter and dust during transportation of waste? 4.16 Are individual collectors for aluminum cans, plastic bottles and packaging material and office paper provided to encourage waste segregation? 4.17 Arc C&D wastes sorted on site? 4.18 Are C&D waste disposed of properly? 4.19 Are unused C&D materials or chemicals recycled or reused to reduce the quantity of waste? 4.20 Are public fill and C&D waste reuse on site as far as practicable to avoid disposal off-site? 4.21 Are the construction materials stored properly to minimize the potential for damage or contamination?		greatest, provide?		2		
4.13 Are sufficient general refuse disposal/collection points provided on site? 4.14 As general refuse disposed of properly and regularly? 4.15 Are appropriate measures adopted to minimize windblown litter and dust during transportation of waste? 4.16 Are individual collectors for aluminum cans, plastic bottles and packaging material and office paper provided to encourage waste segregation? 4.17 Are C&D wastes sorted on site? 4.18 Are C&D waste disposed of properly? 4.19 Are unused C&D materials or chemicals recycled or reused to reduce the quantity of waste? 4.20 Are public fill and C&D waste reuse on site as far as practicable to avoid disposal off-site? 4.21 Are the construction materials stored properly to minimize the potential for damage or contamination?	4.12	Are a routine cleaning and maintenance programme implemented for drainage systems, sump		-6		
4.14 Is general refuse disposed of properly and regularly? 4.15 Are appropriate measures adopted to minimize windblown litter and dust during transportation of waste? 4.16 Are individual collectors for aluminum cans, plastic bottles and packaging material and office paper provided to encourage waste segregation? 4.17 Are C&D wastes sorted on site? 4.18 Are C&D waste disposed of properly? 4.19 Are unused C&D materials or chemicals recycled or reused to reduce the quantity of waste? 4.20 Are public fill and C&D waste reuse on site as far as practicable to avoid disposal off-site? 4.21 Are the construction materials stored properly to minimize the potential for damage or contamination?		pits, and oil interceptors?		1		
4.14 Is general refuse disposed of properly and regularly? 4.15 Are appropriate measures adopted to minimize windblown litter and dust during transportation of waste? 4.16 Are individual collectors for aluminum cans. plastic bottles and packaging material and office paper provided to encourage waste segregation? 4.16 Are individual collectors for aluminum cans. plastic bottles and packaging material and office paper provided to encourage waste segregation? 4.17 Are C&D wastes sorted on site? 4.18 Are C&D waste disposed of properly? 4.19 Are unused C&D materials or chemicals recycled or reused to reduce the quantity of waste? 4.20 Are public fill and C&D waste reuse on site as far as practicable to avoid disposal off-site? 4.21 Are the construction materials stored properly to minimize the potential for damage or contamination?	4.13	Are sufficient general refuse disposal/collection points provided on site?				
4.15 Are appropriate neasures adopted to minimize windblown litter and dust during transportation of waste? 4.16 Are individual collectors for aluminum cans, plastic bottles and packaging material and office paper provided to encourage waste segregation? 4.17 Are C&D wastes sorted on site? 4.18 Are C&D waste disposed of properly? 4.19 Are unused C&D materials or ehemicals recycled or reused to reduce the quantity of waste? 4.19 Are unused C&D materials or ehemicals recycled or reused to reduce the quantity of waste? 4.20 Are public fill and C&D waste reuse on site as far as practicable to avoid disposal off-site? 4.21 Are the construction materials stored properly to minimize the potential for damage or contamination?				1		
4.15 Are appropriate measures adopted to minimize windblown litter and dust during transportation of waste? 4.16 Are individual collectors for aluminum cans, plastic bottles and packaging material and office paper provided to encourage waste segregation? 4.16 Are individual collectors for aluminum cans, plastic bottles and packaging material and office 9 9 4.17 Are C&D wastes sorted on site? 4.18 Are C&D waste disposed of properly? 4.19 Are unused C&D materials or chemicals recycled or reused to reduce the quantity of waste? 4.20 Are public fill and C&D waste reuse on site as far as practicable to avoid disposal off-site? 4.21 Are the construction materials stored properly to minimize the potential for damage or contamination?	4.14	ls general refuse disposed of properly and regularly?				
waste? 4.16 Are individual collectors for atuminum cans, plastic bottles and packaging material and office puper provided to encourage waste segregation? 4.17 Are C&D wastes sorted on site? 4.18 Are C&D waste disposed of properly? 4.19 Are unused C&D materials or chemicals recycled or reused to reduce the quantity of waste? 4.20 Are public fill and C&D waste reuse on site as far as practicable to avoid disposal off-site? 4.21 Are the construction materials stored properly to minimize the potential for damage or contamination?						
waste? 4.16 Are individual collectors for atuminum cans, plastic bottles and packaging material and office puper provided to encourage waste segregation? 4.17 Are C&D wastes sorted on site? 4.18 Are C&D waste disposed of properly? 4.19 Are unused C&D materials or chemicals recycled or reused to reduce the quantity of waste? 4.20 Are public fill and C&D waste reuse on site as far as practicable to avoid disposal off-site? 4.21 Are the construction materials stored properly to minimize the potential for damage or contamination?	4 15	Are appropriate measures adopted to minimize windblown litter and dust during transportation of		,		
paper provided to encourage waste segregation? 4.17 Are C&D wastes sorted on site? 4.18 Are C&D waste disposed of properly? 4.19 Are unused C&D materials or chemicals recycled or reused to reduce the quantity of waste? 4.19 Are unused C&D materials or chemicals recycled or reused to reduce the quantity of waste? 4.20 Are public fill and C&D waste reuse on site as far as practicable to avoid disposal off-site? 4.21 Are the construction materials stored properly to minimize the potential for damage or contamination?	1.10					
paper provided to encourage waste segregation? 4.17 Are C&D wastes sorted on site? 4.18 Are C&D waste disposed of properly? 4.19 Are unused C&D materials or chemicals recycled or reused to reduce the quantity of waste? 4.19 Are unused C&D materials or chemicals recycled or reused to reduce the quantity of waste? 4.20 Are public fill and C&D waste reuse on site as far as practicable to avoid disposal off-site? 4.21 Are the construction materials stored properly to minimize the potential for damage or contamination?	4.16	Are individual authorized for allowing a serie whether had a set of a local set of the terms				
4.17 Are C&D wastes sorted on site? 4.18 Are C&D waste disposed of properly? 4.19 Are unused C&D materials or chemicals recycled or reused to reduce the quantity of waste? 4.19 Are unused C&D materials or chemicals recycled or reused to reduce the quantity of waste? 4.20 Are public fill and C&D waste reuse on site as far as practicable to avoid disposal off-site? 4.21 Are the construction materials stored properly to minimize the potential for damage or contamination?	4.10					
A 18 Are C&D waste disposed of properly? A 18 Are C&D waste disposed of properly? A 19 Are unused C&D materials or chemicals recycled or reused to reduce the quantity of waste? A 19 Are unused C&D waste reuse on site as far as practicable to avoid disposal off-site? A 20 Are public fill and C&D waste reuse on site as far as practicable to avoid disposal off-site? A 21 Are the construction materials stored properly to minimize the potential for damage or contamination? A 22 Obs C12	1.17					
4.19 Are unused C&D materials or chemicals recycled or reused to reduce the quantity of waste? Image: C&D materials or chemicals recycled or reused to reduce the quantity of waste? 4.20 Are public fill and C&D waste reuse on site as far as practicable to avoid disposal off-site? Image: C&D materials stored properly to minimize the potential for damage or contamination? Image: C&D materials stored properly to minimize the potential for damage or contamination?	4.17	Are C&D wastes sorted on site?				
4.19 Are unused C&D materials or chemicals recycled or reused to reduce the quantity of waste? Image: C&D materials or chemicals recycled or reused to reduce the quantity of waste? 4.20 Are public fill and C&D waste reuse on site as far as practicable to avoid disposal off-site? Image: C&D materials stored properly to minimize the potential for damage or contamination? Image: C&D materials stored properly to minimize the potential for damage or contamination?						
4.20 Are public fill and C&D waste reuse on site as far as practicable to avoid disposal off-site?	4.18	Are C&D waste disposed of properly?		The second secon		
4.20 Are public fill and C&D waste reuse on site as far as practicable to avoid disposal off-site?						
4.21 Are the construction materials stored properly to minimize the potential for damage or contamination?	4.19	Are unused C&D materials or chemicals recycled or reused to reduce the quantity of waste?	\Box			
4.21 Are the construction materials stored properly to minimize the potential for damage or contamination?			1			
4.21 Are the construction materials stored properly to minimize the potential for damage or	4.20	Are public fill and C&D waste reuse on site as far as practicable to avoid disposal off-site?				
contamination?				_		
contamination?	4.21	Are the construction materials stored properly to minimize the potential for damage or				
						Obs (1)
as a semble becase optimizer to deriver home unito brothe minib ateas:	1 22	Is a dumning license obtained to doliver nublic fill to sublis filling areas		-/	·	
		as a combine memor optimizer to deriver burne rui to buone minug ateas;				

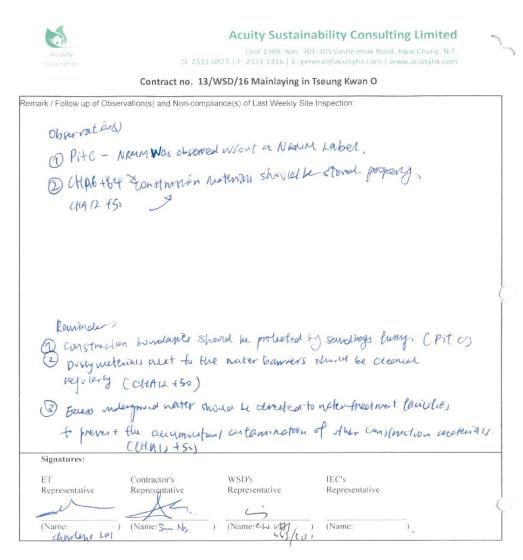
Page 4 of 6



		Acuity Sustainab	oility Co	onsult	ing Li	mited
		Acuity Unit 1908, Nos. 301-3	105 Castle F	Peak Road	. Kwai Cl	hung, N.T.
		Acuity O: 2333-6823 F: 2333-1316 E: general Sustainability O: 2333-6823 F: 2333-1316 E: general				
		Contract no. 13/WSD/16 Mainlaying in Tsi	eung Kwa	an O		
			N/A	Yes	No	Photo/Remarks
	5.00	Landscape and Visual				
	5.01	Are Is site hoarding provided?	\square			
	5.02	Are vegetation disturbance minimized or soil protected to reduce potential soil crosion?				
	5.03	Is construction light oriented away from the sensitive receivers?				
	5.04	Is grass hydroseeding provided to slopes as soon as the completion of works?				
	5.05	Are damages to trees outside site boundary due construction works avoided?				
	5.06	Is excavation works carried out manually instead of machinery operation within 2.5m vicinity of				
0		any preserved trees?				
C	5.07	Are the retained and transplanted tree(s) properly protected and in good conditions?				
	5.08	Are surgery works carried out for damaged trees?				
	6.00	Ecology				
	6.01	is site runoff properly treated to prevent any silly runoff?				
	6.02	Are silt trap installed and well-maintained?				
	6.03	Are stockpiles properly covered to avoid generating silty runoff?				
	6.04	Are construction works restricted to works area which are clearly defined?				
	7.00	Overall		/		
	7.01	Is the EM&A properly implemented in general?				

Page 5 of 6





Pit C, CHAd+64, CHAI2+50, Man WuTsai.

13/02

Page 6 of 6



Acuity Unit 1908, Nos. 301	ability Consulting Limited -305 Castle Peak Road, Kwai Chung, N. T. eral@acuityhk.com www.acuityhk.com
R Contract no. 13/WSD/16 Mainlaying in T	lseung Kwan O
WEEKLY ENVIRONMENTAL INSPECTIO	ON CHECKLIST
Inspection Date: 20/02/2020 Inspected by: ET: Charlene L Inspection Time: 09:20 - (1:50 Contractor: 30h Ng	WSD: N/A ()
Weather Condition Sunny Fine Dvercast Drizzle Rain Temperature Q1 C Humidity High Calm Jight Breeze Strong	Storm Hazy ate Low
	N/A Yes No Photo/Remark
0.00 General 0.01 Is the current Environmental Permit displayed conspicuously at all vehicle site entrances/exits for public's information at any time?	
0.02 Is ET Leader's log-book kept readily available for inspections?	
 1.00 Construction Dust 1.01 Are dusty materials, such as excavated materials, building debris and construction materials, and exposed earth surface properly covered to prevent dust emission? 	
1.02 Are screenings, enclosures, water spraying or vacuum cleaning devices provided to dusty construction works for dust suppression?	
1.03 Are fumes or smoke emitting plants or construction activities shielded by a screen?	
1.04 Are wheel-washing facilities with high-pressure water jets provided at all site exits?	
1.05 Is wheel-washing provided to all vehicles leaving the site?	
1.06 Are road section near the site exit free from dusty material?	Obs(1)
1.07 Are all main haul roads inside the site paved or sprayed with water to minimize dust emission during vehicle movement?	
1.08 Are water spraying provided immediately prior to any loading or transfer of dusty materials?	
1.09 Are covers provided to all dump trucks carrying dusty materials when entering and leaving the site?	
1.10 Are the working areas for uprooting of trees, shrubs, or vegetation or the removal of boulders, poles, pillars sprayed with water to maintain the entire surface wet?	
1.11 Is exposed earth properly treated within six months after the last construction activity on site?	

Page 1 of 6



	Acuity Sustainal				
	Aconty 0: 2333-6823 F: 2333-1316 E: gener				
	Contract no. 13/WSD/16 Mainlaying in Ts	eung Kwa	n O		
		N/A	Yes	No	Photo/Remarks
1 1 2	Are vehicles travelling at speed not exceeding 15km/hr within the site?	1			
1.14	Are stock of more than 20 bags of cement or day PFA covered or sheltered on top and 3 sides?				
1.15	Are de-bagging, batching and mixing processes of bagged cement carried out in sheltered areas?		\Box	\Box	
1.16	Are hoarding of at least 2.4m high provided along the site boundary adjoining areas accessible by the public?	7	\Box		
1.17	Is open burning prohibited?		1		
2.00	Construction Noise (Airborne)		7		
2.01	Are quiet plants adopted on site?				
2.02	Are the PMEs operating on site well-maintained to minimize the generation of excessive niose?				
2.03	Are plants throttled down or turned off when not in use?		1		
2.04	Are the plants known to emit noise strongly in one direction oriented to face away from NSRs?				
2.05	Are moveable barriers provided to screen NSRs from plant or noisy operations?				
2.06	Are silencers, mufflers and enclosures provided to plants?				
2.07	Are the hoods, cover panels and inspection hatches of PMEs closed during operation?				-
2.08	Are purposely-built site hoarding construction with appropriate materials provided along the site boundary?				
2.09	Are noisy operation properly scheduled to minimize exposure and cumulative impacts to nearby sensitive receivers?		\square		
2.10	Are valid noise emission label(s) affixed to all hand-held breakers operating on site?				
2.11	Are valid noise emission label(s) affixed to all air compressors operating on site?				
2.12	Are all construction noise permit(s) applied for percussive piling work?				
2.13	Are construction noise permit(s) applied for general construction works during restricted hours?				
2.14	Are valid construction noise permit(s) displayed at all vehicular exits?		6		
3.00	Water Quality		-		
3.01	Is effluent discharge license obtained for wastewater discharge from site?		1		
3.02	Is effluent discharged according to the effluent discharge license?				
3.03	Is wastewater discharge from site properly treated prior to discharge?				

Page 2 of 6





Acuity Sustainability Consulting Limited

Unit 1908, Nos. 301-305 Castle Peak Road, Kwai Chung, N.T. O: 2333-6823 | F: 2333-1316 | E: general@acuityhk.com | www.acuityhk.com

	Contract no. 13/WSD/16 Mainlaying in Tseung Kwan O							
		N/A	Yes	No	Photo/Remarks			
3.04	Are perimeter channels provided to intercept storm runoff from outside the site?				065(3)			
3.05	Are sand/silt removal facilities such as sand/silt traps and sediment basins provided to							
	remove sand/silt particles from runoff?		1					
3.06	Is surface runoff diverted to sedimentation facilities?		1		(i <u></u>			
3.07	Is the drainage system properly maintained?				obs (4)			
3.08	Are construction works carefully programmed to minimize soil excavation works during rainy seasons?		1					
3.09	Are exposed soil surface protected by paving as soon as possible to reduce the potential of							
	soil erosion?							
3.10	Are temporary access roads protected by crushed gravel?							
3.11	Are exposed slope surface properly protected?							
3.12	Is trench excavation avoided in the wet season as far as practicable, or if necessary, backfilled in short sections after excavation?		6					
3.13	Are open stockpiles of construction materials on site covered by tarpaulin or similar fabric during construction?		Ń					
3.14	Is runoff from wheel-washing facilities avoided?	1						
3.15	is oil leakage or spillage prevented?							
3.16	Are there any measures to prevent the release of oil and grease into the storm drainage system?		\square					
3.17	Are the oil interceptors/ grease traps properly maintained?		Ń					
3.18	Are debris and rubbish generated on site collected, handled and disposed of properly to avoid them entering the streams?		ſ					
3.19	Are all fuel tanks and storage areas provided with locks and be sited on scaled areas, within bunds of capacity equal to 110% of the storage capacity of the largest tank?							
3.20	Are tanks, containers, storage area bunded and the locations locked as far as possible from the sensitive watercourse and stormwater drains?	VP	1					
	Are sufficient chemical toilets provided on site to handle sewage from construction work force?		\square	\Box				
	Are sewage disposal and toilet maintenance of the portable chemical toilets provided by the licensed contractors?		R					
	Is concrete washing water properly collected and treated prior to discharge?							
4.01	Waste Management Is a trip-ticket system implemented to monitor the disposal of C&D and solid wastes at public filling facilities and landfills?							

20/02

Page 3 of 6



0	Acuity Sustainability	Consul	ting L	imited
Actity	Unit 1908, Nos. 301-305 Castli O: 2333 6823 F: 2333-1316 E: general@acuit	e Peak Roa	d, Kwai C	hung, N.T.
	Contract no. 13/WSD/16 Mainlaying in Tseung Ku	van O		
	N/A	Yes	No	Photo/Remark

		N/A	Yes	No	Photo/Remarks
4.02	Is a recording system implemented to record the amount of wastes generated, recycled and disposed of?		\checkmark		
4.03	Is the Contractor registered as a chemical waste producer?				
4.04	Are chemical waste separated from other waste and collected by a licensed chemical waste collector?	Ć			
4.05	Are trip tickets for chemical waste disposal available for inspection?				
4.06	Is chemical waste reused and recycled on site as far as practicable?	\square			
4.07	Are all containers for chemical waste properly labelled?				
4.08	is chemical waste storage area used solely for storage of chemical waste and properly labelled?				
4.09	Are incompatible chemical wastes stored in different areas?				-
4.10	Is the chemical waste storage area enclosed on at least 3 sides and adequately ventilated?				
4.11	is an impermeable floor and bunding, of capacity to accommodate 110% of the volume of the largest container or of 20% by volume of the chemical waste stored in that area, whichever is the greatest, provide?				
4.12	Are a routine cleaning and maintenance programme implemented for drainage systems, sump pits, and oil interceptors?		6		
4.13	Are sufficient general refuse disposal/collection points provided on site?				
4.14	Is general refuse disposed of properly and regularly?				
4.15	Are appropriate measures adopted to minimize windblown litter and dust during transportation of waste?				-
4.16	Are individual collectors for aluminum cans, plastic bottles and packaging material and office paper provided to encourage waste segregation?				
4.17	Are C&D wastes sorted on site?				
4.18	Are C&D waste disposed of properly?				
4.19	Are unused C&D materials or chemicals recycled or reused to reduce the quantity of waste?				
4.20	Are public fill and C&D waste reuse on site as far as practicable to avoid disposal off-site?				
4.21	Are the construction materials stored properly to minimize the potential for damage or contamination?				Obs (2)
4.22	Is a dumping license obtained to deliver public fill to public filling areas?				

Page 4 of 6



0

Acuity Sustainability Consulting Limited


Ond 1908, No. 301, 305 Cashe Peak Road, Ewart hung, 61.

	Contract no. 13/WSD/16 Mainlaying in Tseung Kwan O				
		N/A	Yes	No	Photo/Remarks
5.00	Landscape and Visual				
5.01	Are Is site hoarding provided?	\square			
.02	Are vegetation disturbance minimized or soil protected to reduce potential soil erosion?				
.03	Is construction light oriented away from the sensitive receivers?				
5.04	Is grass hydroseeding provided to slopes as soon as the completion of works?				
5.05	Are damages to trees outside site boundary due construction works avoided?				
5.06	Is excavation works carried out manually instead of machinery operation within 2.5m vicinity of any preserved trees?				
5.07	Are the retained and transplanted tree(s) properly protected and in good conditions?				
.08	Are surgery works carried out for damaged trees?				
.00	Ecology				
5.01	Is site runoff properly treated to prevent any silly runoff?	\Box	\checkmark		
5.02	Are silt trap installed and well-maintained?			/	
.03	Are stockpiles properly covered to avoid generating silty runoff?				
6.04	Are construction works restricted to works area which are clearly defined?		T,		
.00	Overall		/		
7.01	Is the EM&A properly implemented in general?				

20/02

Page 5 of 6





Page 6 of 6



Inspection Date: Inspection Time: Weather Condition Temperature Wind	Weather Condition Sonny Fine Drizzle Rain Storm Hazy I emperature 19 C Humidity High Moderate Low						
		N/A Yes No Photo/Remarks					
0.00 General							
	rrent Environmental Permit displayed conspicuously at all vehicle site						
1 1	s/exits for public's information at any time?						
0.02 Is ET Le	ader's log-book kept readily available for inspections?						
1.00 Constru							
	y materials, such as excavated materials, building debris and construction						
	s, and exposed earth surface properly covered to prevent dust emission? enings, enclosures, water spraying or vacuum cleaning devices provided to d	lactic					
	tion works for dust suppression?						
1.03 Are fum	es or smoke emitting plants or construction activities shielded by a screen?						
1.04 Are whe	el-washing facilities with high-pressure water jets provided at all site exits?						
1.05 Is wheel	-washing provided to all vehicles leaving the site?						
1.06 Are road	section near the site exit free from dusty material?						
1.07 Are all n	nain haul roads inside the site paved or sprayed with water to minimize dust						
	during vehicle movement?						
1.08 Are water	er spraying provided immediately prior to any loading or transfer of dusty						
	s: ers provided to all dump trucks carrying dusty materials when entering and						
leaving t							
1.10 Are the	working areas for uprooting of trees, shrubs, or vegetation or the removal of						
	, poles, pillars sprayed with water to maintain the entire surface wet?						
	ed earth properly treated within six months after the last construction activity	y on					
site?	operation of plants on site free form dark smoke emission?						
1.12 Does the	operation or plants on site nee form dark smoke emission?						

Page 1 of 6



0 Acuity Sustainability Consulting Limited Contract no. 13/WSD/16 Mainlaying in Tseung Kwan O No Photo/Remarks Are vehicles travelling at speed not exceeding 15km/hr within the site? 1 .14 Are stock of more than 20 bags of cement or day PFA covered or sheltered on top and ~ sides? .15 Are de-bagging, batching and mixing processes of bagged cement carried out in sheltered V reas? 16 Are hoarding of at least 2.4m high provided along the site boundary adjoining areas N accessible by the public? 1.17 Is open burning prohibited? ~ 2.00 Construction Noise (Airborne) 2.01 Are quiet plants adopted on site? \checkmark Are the PMEs operating on site well-maintained to minimize the generation of excessive th liose? Obe $\sqrt{}$ Are plants throttled down or turned off when not in use? ~ 2.04 Are the plants known to emit noise strongly in one direction oriented to face away from V NSRs? Are moveable barriers provided to screen NSRs from plant or noisy operations? \checkmark 2.06 Are silencers, mufflers and enclosures provided to plants? Г Are the hoods, cover panels and inspection hatches of PMEs closed during operation? J 2.08 Are purposely-built site hoarding construction with appropriate materials provided along V he site boundary? 2.09 Are noisy operation properly scheduled to minimize exposure and cumulative impacts to \checkmark arby sensitive receivers? .10 Are valid noise emission label(s) affixed to all hand-held breakers operating on site? \checkmark 2.11 Are valid noise emission label(s) affixed to all air compressors operating on sile? -Г 2.12 Are all construction noise permit(s) applied for percussive piling work? 2.13 Are construction noise permit(s) applied for general construction works during restricted nours? 2.14 Are valid construction noise permit(s) displayed at all vehicular exits? 1 3.00 Water Quality 3.01 Is effluent discharge license obtained for wastewater discharge from site? 1 s effluent discharged according to the effluent discharge license? V Is wastewater discharge from site properly treated prior to discharge? V

Page 2 of 6

0



Acuity Sustainability Consulting Limited

Unit 1908, Nov. 101-105 Castle Peak Road, Kwai Chune, N.T.
 0: 2333-6823 | E-2333-1316 | F. generalitational www.acoityhk.com

_	Contract no. 13/W3D/16 Mainlaying in Is	seung kwa	in U		
		N/A	Yes	No	Photo/Remarks
3.04	Are perimeter channels provided to intercept storm runoff from outside the site?		V		
3.05	Are sand/sill removal facilities such as sand/sill traps and sediment basins provided to				
	remove sand/silt particles from runoff?		V		
3.06	Is surface runoff diverted to sedimentation facilities?				
3.07	is the drainage system properly maintained?		\checkmark		
3.08	Are construction works carefully programmed to minimize soil excavation works during rainy seasons?		\checkmark		
3.09	Are exposed soil surface protected by paving as soon as possible to reduce the potential of		1		
	soil erosion?		\checkmark		
3.10	Are temporary access roads protected by crushed gravel?			\square	
3.11	Are exposed slope surface properly protected?				
3.12	Is trench excavation avoided in the wet season as far as practicable, or if necessary.			_	
	backfilled in short sections after excavation?		\checkmark		
3.13	Are open stockpiles of construction materials on site covered by tarpaulin or similar fabric				
	during construction?		\checkmark		
3.14	Is runoff from wheel-washing facilities avoided?				
3.15	Is oil leakage or spillage prevented?	•	1		
3.16	Are there any measures to prevent the release of oil and grease into the storm dramage system?				
3.17	Are the oil interceptors/ grease traps properly maintained?				
3.18	Are debris and rubbish generated on site collected, handled and disposed of properly to avoid them entering the streams?				
3.19	Are all fuel tanks and storage areas provided with locks and be sited on scaled areas, within bunds of capacity equal to 110% of the storage capacity of the largest tank?	7			
3.20	Are tanks, containers, storage area bunded and the locations locked as far as possible from				
	the sensitive watercourse and stormwater drains?				
3 21	Are sufficient chemical toilets provided on site to handle sewage from construction work force?				
3.22	Are sewage disposal and toilet maintenance of the portable chemical toilets provided by		-	_	
	the licensed contractors?				
3.23	Is concrete washing water properly collected and treated prior to discharge?	4			
4.00	Waste Management				
4.01	Is a trip-ticket system implemented to monitor the disposal of C&D and solid wastes at public filling facilities and landfills?		1	\square	
	1				

Contract no. 13/WSD/16 Mainlaving in Tseung Kwan O

27/02

Page 3 of 6

4.04

4.07



0 Acuity Sustainability Consulting Limited Contract no. 13/WSD/16 Mainlaying in Tseung Kwan O N/A Photo Remarks Yes No is a recording system implemented to record the amount of wastes generated, recycled and 1 disposed of? 4.03 Is the Contractor registered as a chemical waste producer V Are chemical waste separated from other waste and collected by a licensed chemical wast ~ collector? Are trip tickets for chemical waste disposal available for inspection? V 4.06 Is chemical waste reused and recycled on site as far as practicable? 1 Are all containers for chemical waste properly labelled? $\sqrt{}$ Γ

4.08	Is chemical waste storage area used solely for storage of chemical waste and properly labelled?				
4.00	is chemical waste storage area used solely for storage of chemical waste and property labelled?				
4.09	Are incompatible chemical wastes stored in different areas?				
		√			
		1			
4.10	Is the chemical waste storage area enclosed on at least 3 sides and adequately ventilated?				
4.11	s an impermeable floor and bunding, of capacity to accommodate 110% of the volume of the				
	argest container or of 20% by volume of the chemical waste stored in that area, whichever is the				
	greatest, provide?		1		
4.12	Are a routine cleaning and maintenance programme implemented for drainage systems, sump				
	pits, and oil interceptors?		~		
4.13	Are sufficient general refuse disposal/collection points provided on site?		- 1		
1.10	the surfacent general reliase disposal concertain points provided on suc-		N		
4.14	s general refuse disposed of properly and regularly?				
	,		~		
4.16	Are appropriate measures adopted to minimize windblown litter and dust during transportation of		1		
4.15					
	waste?				
4.16	Are individual collectors for aluminum cans, plastic bottles and packaging material and office				
	paper provided to encourage waste segregation?				
1.17				Louise	
4.17	Are C&D wastes sorted on site?				
			Ľ ,		
4.18	Are C&D waste disposed of properly?				
	na ang taun taong sa la sa ang taong sa na ang taong sa na 20 D		~		
4.19	Are unused C&D materials or chemicals recycled or reused to reduce the quantity of waste?				
		·			
4.20	Are public fill and C&D waste reuse on site as far as practicable to avoid disposal off-site?				
1.20	the painte in and every waste rease on site as fail as practicable to avoid disposal off-site.		\checkmark		
4.21	Are the construction materials stored properly to minimize the potential for damage or				
	contamination?		_		
4.22	e a duranina lianana abtainad ta dalia analdia 60 ta mdalia 600mmanana		1		
4.ZZ	Is a dumping license obtained to deliver public fill to public filling areas?				
			-		

Page 4 of 6

27102



0 Acuity Sustainability Consulting Limited Contract no. 13/WSD/16 Mainlaying in Tseung Kwan O No Photo/Remarks NA 5.00 Landscape and Visual 5.01 Are Is site hoarding provided? 1 Are vegetation disturbance minimized or soil protected to reduce potential soil erosion 5.03 Is construction light oriented away from the sensitive receivers? 5.04 Is grass hydroseeding provided to slopes as soon as the completion of works? 5.05 Are damages to trees outside site boundary due construction works avoided? P V 5.06 Is excavation works carried out manually instead of machinery operation within 2.5m vicinity of 1 ny preserved trees? Are the retained and transplanted tree(s) properly protected and in good conditions? 5.08 Are surgery works carried out for damaged trees? 1 6.00 Ecology 6.01 Is site runoff properly treated to prevent any silly runoff? 1 6.02 Are silt trap installed and well-maintained? 1 6.03 Are stockpiles properly covered to avoid generating silty runoff? 1 6.04 Are construction works restricted to works area which are clearly defined?

27/02

7.00 Overall

7.01 Is the EM&A properly implemented in general?

Page 5 of 6

V

 \checkmark

Acuity Sustainability Consulting Limited



Anny mag

0	Acuity Sustainability Consulting Limited
	Unit 1908, Nos. 301–305 Castle Peak Road, Kwal Chung, N. I (): 2333 (822.) E. 2333 (316.) E: general@acustyhk.com / www.scutyhk.com
	Contract no. 13/WSD/16 Mainlaying in Tseung Kwan O
Remark / Follow up o	of Observation(s) and Non-compliance(s) of Last Weekly Site Inspection:
Pit C-P	
Obs: NRMM W	es not found on the werry at pitc. (Yellow odour)
Remindley	
(1) Dian	4 75
	y materials in the arip thay should be closed regularly. 12+50.
()) Treat to p	ed water shows be drained effectively to the strainage ry orans recent overflow of water (12+30) the brater
Signatures:	
ET Representative	Contractor's WSD's IEC's Representative Representative
n	- Ka Mh Front
(Name: chow	une) (Name: Sur 15.) (Name: BAWG Rotin (Name: Times Lov)

27/02

Page 6 of 6



Appendix M

Proactive Environmental Protection Proforma



Proactive Environmental Protection for the Next Reporting Month

Reporting Period	Activity	Major Environmental Impact	Environmental Mitigation Measure
1 March 2020 - 31 March 2020	 Excavation of trench Mainlaying of pipe Backfilling of the trench Work fronts for open trench Work fronts for pipe jacking Trial pits works Installation of waling and strut Sheet-pile driving GI works 	Construction dust and noise generation	 Dust suppression by regular wetting and water spraying Reduction of noise from equipment and machinery on-site Sorting and storage of general refuse and construction waste



Appendix N

Impact Monitoring Schedule of Next Reporting Month

(Blank)



(Blank)



Appendix O

Evidence for the Postpone of SSEMC Meeting No. 24 in February 2020

Contract No. 13/WSD/16 Mainlaying in Tseung Kwan O Monthly EM&A Report No.19



Reply Reply All Forward Mon 24/2/2020 6:01 PM

> Sam Ng <sam.ng@mail.penta-ocean.co.jp> Fwd: Postpone SSEMC Meeting No. 24

To ASCL Charlene Lai; kcheung@acuityhk.com

() Follow up. Start by Monday, 24 February 2020. Due by Monday, 24 February 2020.

Sam Ng POCJV.

----- Forwarded message ------

寄件者: <<u>cherry_wing_man_to@wsd.gov.hk</u>> Date: 2020年2月24日週一 下午12:54

Subject: Postpone SSEMC Meeting No. 24

To: <colbert.cheung@mail.penta-ocean.co.jp>, <kacheong.chik@mail.penta-ocean.co.jp>, <sam.ng@mail.penta-ocean.co.jp>, <abr/>benta-ocean.co.jp>, <sam.ng@mail.penta-ocean.co.jp>, <abr/>benta-ocean.co.jp>, <sam.ng@mail.penta-ocean.co.jp>, <abr/>benta-ocean.co.jp>, <sam.ng@mail.penta-ocean.co.jp>, <abr/>benta-ocean.co.jp>, <sam.ng@mail.penta-ocean.co.jp>, <sam.ng@m

Cc: <kf cheng@wsd.gov.hk>, <christy cy chan@wsd.gov.hk>, <paul tk chin@wsd.gov.hk>, <kwok yiu li@wsd.gov.hk>, <sai kuen law@wsd.gov.hk>, <kin fai tsang@wsd.gov.hk>, <ka-kuen wong@wsd.gov.hk>, <issachui@connect.hku.hk>, <u3527555@connect.hku.hk>

Dear All,

Please be informed that SSEMC Meeting No. 24 as scheduled on 26 Feb (Wed) would be postponed until further notice.

Regards, Cherry TO AE/C(5) Construction Division, WSD Tel: 2152 5753(Office),3650 3418(Site),5122 8825(Mobile)