

JOB NO.: TCS01196/22

WSD CONTRACT No.: 7/WSD/21 -

CONSTRUCTION OF SIU HO WAN WATER TREATMENT WORKS EXTENSION AND SIU HO WAN RAW WATER **BOOSTER PUMPING STATION**

MONTHLY ENVIRONMENTAL MONITORING AND AUDIT REPORT – APRIL 2023

PREPARED FOR

CHINA ROAD AND BRIDGE CORPORATION

Date	Reference No.	Prepared By Fai So	Certified By Tam Tak Wing
8 May 2023	TCS01196/22/600/R0054v1	Assistant Environmental Consultant	Environmental Team Leader

Version	Date	Remarks		
1	8 May 2023	First Submission		



Water Supplies Department

New Works Branch Consultants Management Division Sha Tin Office - 6/F Sha Tin Government Offices, 1 Sheung Wo Che Road, Sha Tin, New Territories.

27/F, Overseas Trust Bank Building 160 Gloucester Road Wan Chai Hong Kong T: +852 2815 7028 F: +852 2815 5399

www.asecg.com

Attn: Mr. SY Kin Lik (SE/CM 3)

8 May 2023 By E-mail

Dear Sir,

RE: CONTRACT No. 7/WSD/21 INDEPENDENT ENVIRONMENTAL CHECKER FOR ENVIRONMENTAL MONITORING AND AUDIT FOR SIU HO WAN WATER TREATMENT WORKS EXTENSION

MONTHLY ENVIRONMENTAL MONITORING AND AUDIT REPORT - APRIL 2023

I refer to the Monthly Environmental Monitoring and Audit Report - April 2023 (Report No.: TCS01196/22/600/R0054v1) received on 8 May 2023 by the Environmental Team (ET), Action-United Environmental Services & Consulting (AUES) via email. In accordance with Condition 4.4 of Environmental Permit No.EP-207/2005/A, I hereby verify the captioned report.

Yours faithfully,

For and on behalf of

Allied Environmental Consultants Ltd.

Joanne NG

Independent Environmental Checker

JN/tw

Action-United Environmental Services & Consulting (AUES) Attn: Mr. Ben Tam c.c. Binnies Hong Kong Limited

(By E-mail)

Attn: Mr. Alex TUNG

(By E-mail)



EXECUTIVE SUMMARY

- ES.01. Water Supplies Department (WSD) is the Proponent of the Works Contract 7/WSD/21 "Construction of Siu Ho Wan Water Treatment Works Extension and Siu Ho Wan Raw Water Booster Pumping Station" (hereinafter named as the "Works Contract"). Under this Works Contracts, the works mainly comprise of increasing the water treatment capacity of Siu Ho Wan water treatment works (SHW WTW) from 150,000m³ per day to 300,000m³ per day within the existing water treatment works compound, by constructing new water treatment facilities and a new laboratory building and modifying the existing associated facilities; and constructing a new raw water booster pumping station at Siu Ho Wan to increase the raw water transfer capacity from Tai Lam Chung Reservoir to SHW WTW.
- ES.02. According to the Environmental Impact Assessment Ordinance (EIAO), the proposed Siu Ho Wan Water Treatment Works Extension is a Designated Project under Schedule 2, which shall be implemented under the Environmental Permit EP-207/2005/A (hereinafter called the "EP"). Besides, the works for Siu Ho Wan Raw Water Booster Pumping Station is a non-designated project which mentioned in Section 1.10 of Environmental Monitoring and Audit (EM&A) Manual.
- ES.03. On 20 March 2022, *China Road and Bridge Corporation* (hereinafter called the "Main *Contractor*") awarded the *Works Contracts* 7/WSD/21. According to EM&A Manual, only air quality monitoring is required to be conducted which related to the works area under *Contracts* 7/WSD/21 during construction phase of the SHW WTW Extension. Moreover, site inspection and audit is required under the EM&A program to ensure the recommended environmental mitigation measures are implemented properly and effective.
- ES.04. The Main-Contractor appointed Action-United Environmental Services & Consulting (AUES) as the Environmental Team of the Project (hereinafter referred as the "ET") to implement air quality monitoring as well as associated duties in accordance with the EM&A Manual stipulation.
- ES.05. As advised by the *Contractor*, the major construction works under Works Contract was commenced on 24 May 2022. This is the 12th Monthly EM&A Report presenting monitoring results and inspection finding for the Project for the reporting period from 1 to 30 April 2023.

ENVIRONMENTAL MONITORING AND AUDIT ACTIVITIES

ES.06. Environmental monitoring activities under the EM&A programme for the Contract in the Reporting Month are summarized in the following table.

Issues	Environmental Monitoring Parameters / Inspection	Sessions
Air Quality	24-Hour TSP	6
Inspection /	ET Regular Environmental Site Inspection	4
Audit	Joint site audit with <i>Project Manager</i> 's Delegate and IEC	1

ACTION AND LIMIT LEVELS EXCEEDANCE

ES.07. In the Reporting Month, no air quality monitoring exceedance was recorded.

SITE INSPECTION

ES.08. In the Reporting Month, joint site inspections to evaluate the site environmental performance had been carried out by the representatives of the *PMD*, ET and the *Contractor* on *4*, *11*, *18* and *25* April *2023*. Joint site inspection with *PMD*, ET, IEC and the *Contractor* was carried out on *18* April *2023*. No non-compliance was recorded during the site inspections.

ENVIRONMENTAL COMPLAINT

ES.09. In the Reporting Month, no environmental complaint was received.



NOTIFICATION OF SUMMONS AND SUCCESSFUL PROSECUTIONS

ES.010. In the Reporting Month, no prosecution or notification of summons was received.

REPORTING CHANGE

ES.011. There is no reporting change made for this monthly report.

FUTURE KEY ISSUES

- ES.012. Special attention should be paid on the potential construction dust impact since most of the construction sites are adjacent to Siu Ho Wan Sewage Treatment Works. The *Contractor* should fully implement the construction dust mitigation measures as appropriately.
- ES.013. Due to wet season has approached, the *Contractor* was reminded that all effluent discharge shall fulfill the requirement of Discharge Licence under the Water Pollution Control Ordinance.
- ES.014. All other mitigation measures recommended in the Implementation Schedule for Environmental Mitigation Measures of the EM&A Manual should be properly implemented and maintained as far as practicable.



Table of Contents

		ODUCTION	I
	1.1 1.2	PROJECT BACKGROUND REPORT STRUCTURE	I II
2	PROJ	ECT ORGANISATION AND CONSTRUCTION PROGRESS	Ш
	2.1	PROJECT ORGANISATION	III
	2.2	CONSTRUCTION PROGRESS SAN OLD THE PROGRESS AND LOCAL PROGRESS AND LOC	IV
	2.3	SUMMARY OF ENVIRONMENTAL PERMITS AND LICENCES	IV
	SUMN 3.1	MARY OF IMPACT MONITORING REQUIREMENTS GENERAL	VI VI
	3.2	MONITORING PARAMETERS	VI
	3.3	MONITORING LOCATIONS	VI
	3.4	MONITORING FREQUENCY AND PERIOD	VI
	3.5 3.6	MONITORING EQUIPMENT MONITORING PROCEDURES	VI VII
	3.7	DERIVATION OF ACTION/LIMIT (A/L) LEVELS	VII
	3.8	METEOROLOGICAL INFORMATION	VIII
	3.9	DATA MANAGEMENT AND DATA QUALITY ASSURANCE / QUALITY CONTROL (QA/QC)	VIII
		QUALITY MONITORING	IX
	4.1 4.2	GENERAL AIR MONITORING RESULTS	IX IX
		TE MANAGEMENT	X
	5.1	GENERAL WASTE MANAGEMENT	X
	5.2	RECORDS OF WASTE QUANTITIES	X
6	SITE	INSPECTIONS	XI
	6.1	REQUIREMENTS	XI
	6.2	FINDINGS / DEFICIENCIES DURING THE REPORTING MONTH	XI
	ENVI 7.1	RONMENTAL COMPLAINTS AND NON-COMPLIANCES ENVIRONMENTAL COMPLAINTS, SUMMONS AND PROSECUTIONS	XII XII
		EMENTATION STATUS OF MITIGATION MEASURES	XIII
	8.1 8.2	GENERAL REQUIREMENTS TENTATIVE CONSTRUCTION ACTIVITIES IN THE COMING MONTH	XIII
	8.3	KEY ISSUES FOR THE COMING MONTH	XIII XIII
9	CONC	CLUSIONS AND RECOMMENDATIONS	XIII
	9.1 9.2	CONCLUSIONS RECOMMENDATIONS	I I
	J. <u>L</u>	RECOMMENDATIONS	
LIST	Γ OF T	<u> FABLES</u>	
Tabi	LE 2-1	STATUS OF ENVIRONMENTAL LICENCES AND PERMITS OF THE CONTRACT	
TABI	LE 3-1	SUMMARY OF MONITORING PARAMETERS	
TABI	LE 3-2	DESIGNATED AIR QUALITY MONITORING STATIONS	
TABI	LE 3-3	AIR QUALITY MONITORING EQUIPMENT	
TABI	LE 3-4	ACTION AND LIMIT LEVELS OF AIR QUALITY	
TABI	LE 4-1	SUMMARY OF 24-HOUR TSP MONITORING RESULT - SHWAB	
	LE 5-1	SUMMARY OF QUANTITIES OF INERT C&D MATERIALS FOR THE CONTRACT	
	LE 5-2	SUMMARY OF QUANTITIES OF C&D WASTES FOR THE CONTRACT	
	LE 6-1	SITE OBSERVATIONS FOR THE CONTRACT	
	LE 7-1	STATISTICAL SUMMARY OF ENVIRONMENTAL COMPLAINTS	
	LE 7-2	STATISTICAL SUMMARY OF ENVIRONMENTAL SUMMONS	
TABI	LE 7-3	STATISTICAL SUMMARY OF ENVIRONMENTAL PROSECUTION	



LIST OF APPENDICES

APPENDIX A	LAYOUT PLAN OF THE PROJECT
APPENDIX B	PROJECT ORGANISATION
APPENDIX C	3-MONTH ROLLING CONSTRUCTION PROGRAMME
APPENDIX D	MONITORING LOCATIONS
APPENDIX E	CALIBRATION CERTIFICATES
APPENDIX F	EVENT AND ACTION PLAN
APPENDIX G	MONITORING SCHEDULE
APPENDIX H	DATABASE OF MONITORING RESULT
APPENDIX I	GRAPHICAL PLOTS FOR MONITORING RESULT
APPENDIX J	METEOROLOGICAL DATA
APPENDIX K	WASTE FLOW TABLE
APPENDIX L	ENVIRONMENTAL COMPLAINTS LOG
ADDENIDIV M	IMDI EMENITATION SCHEDI II E EOD ENVIDONMENTAL MITIGATION MEASIDES



1 INTRODUCTION

1.1 PROJECT BACKGROUND

- 1.1.1 Water Supplies Department (WSD) is the Proponent of the Works Contract 7/WSD/21 Construction of Siu Ho Wan Water Treatment Works Extension and Siu Ho Wan Raw Water Booster Pumping Station (hereinafter named as the "Works Contract"). The Project works predicted by WSD will be undertaken about 34 months. Layout plan of the Project is shown in Appendix A.
- 1.1.2 According to the Environmental Impact Assessment Ordinance (EIAO), the proposed Siu Ho Wan Water Treatment Works Extension is a Designated Project under Schedule 2, which shall be implemented under the Environmental Permit EP-207/2005/A (hereinafter called the "EP"). Besides, the works for Siu Ho Wan Raw Water Booster Pumping Station is a non-designated project which mentioned in Section 1.10 of Environmental Monitoring and Audit (EM&A) Manual.
- 1.1.3 The Works Contract construction activities mainly include:
 - a. Extension of the existing Siu Ho Wan WTW within the existing Siu Ho Wan WTW compound from a capacity of 150,000 m³/day to 300,000 m³/day
 - b. Uprating of the treated/fresh water pumping capacity in the existing Siu Ho Wan Raw Water and Fresh Water Pumping Station within the existing Siu Ho Wan WTW compound from a capacity of 150,000 m³/day to 300,000 m³/day
 - c. Construction of the proposed Siu Ho Wan Raw Water Booster Pumping Station and the laying of the associated water mains
- 1.1.4 On 20 March 2022, *China Road and Bridge Corporation* (hereinafter called the "Main *Contractor*") awarded the Works Contracts 7/WSD/21. According to EM&A Manual, only air quality monitoring is required to be conducted which related to the works area under Contracts 7/WSD/21 during construction phase of the SHW WTW Extension. Moreover, site inspection and audit is required under the EM&A program to ensure the recommended environmental mitigation measures are implemented properly and effective.
- 1.1.5 The Main-Contractor appointed Action-United Environmental Services & Consulting (AUES) as the Environmental Team of the Project (hereinafter referred as the "ET") to implement air quality (baseline and impact) monitoring as well as associated duties in accordance with the EM&A Manual stipulation.
- 1.1.6 Some design changes of the Project have been identified after the EIA stage for betterment in the design development. Some of these changes requires supplementary environmental review to address their likely environmental impacts and to identify any additional mitigation measures required for compliance with the EIAO. Supplementary environmental review has been performed for the changes and the review results are presented in the "Review Report on Environmental Impact Assessment (Review Report on EIA)" prepared under "Agreement No. CE 82/2017 (WS)". Having reviewed the Review Report on EIA, no changes to the environmental monitoring requirement in the EM&A Manual are proposed for the work of SHW WTW Extension.
- 1.1.7 According to the approved EM&A Manual, only air quality is required to be monitored during the construction phase of the Project. As part of the EM&A program, baseline monitoring is required to determine the ambient environmental conditions. Pursuant to the EM&A Manual, baseline environmental monitoring is required to be conducted prior to commencement of the construction works under the Project. Baseline air quality monitoring was conducted from 8 to 21 April 2022. During the baseline monitoring period, no major construction activities under the Project was observed.
- 1.1.8 As advised by the *Contractor*, the major construction works under Works Contract was commenced on 24 May 2022. This is the *12th* Monthly EM&A Report presenting monitoring results and inspection finding for the Project for the reporting period from *1 to 30 April 2023*.



1.2 REPORT STRUCTURE

1.2.1 The Monthly EM&A Report is structured into the following sections:-

Section 1	Introduction
Section 2	Project Organization and Construction Progress
Section 3	Summary of Impact Monitoring Requirements
Section 4	Air Quality Monitoring
Section 5	Waste Management
Section 6	Site Inspections
Section 7	Environmental Complaints and Non-Compliances
Section 8	Implementation Status of Mitigation Measures
Section 9	Conclusions and Recommendations



2 PROJECT ORGANISATION AND CONSTRUCTION PROGRESS

2.1 PROJECT ORGANISATION

2.1.1 The project organization is shown in *Appendix B*. The roles and responsibilities of the various parties involved in the EM&A process and the organizational structure of the organizations responsible for implementing the EM&A programme are outlined below.

Water Supplies Department (WSD)

2.1.2 WSD is the Project Proponent and the Permit Holder of the EP of the development of the Project and will assume overall responsibility for the project. An Independent Environmental Checker (IEC) shall be employed by WSD to audit the results of the EM&A works carried out by the ET.

Environmental Protection Department (EPD)

2.1.3 EPD is the statutory enforcement body for environmental protection matters in Hong Kong.

Project Manager's Delegate (*PM*D)

- 2.1.4 The *PM*D is responsible for overseeing the construction works and for ensuring that the works are undertaken by the *Contractor* in accordance with the specification and contract requirements. The duties and responsibilities of the *PD*M with respect to EM&A are:
 - Supervise the *Contractor*'s activities and ensure that the requirements in the EM&A Manual are fully complied with;
 - Inform the *Contractor* when action is required to reduce impacts in accordance with the Event and Action Plans;
 - Comply with the agreed Event Contingency Plan in the event of any exceedance.

The Contractor

- 2.1.5 The Main *Contractor* is responsible perform construction works and for ensuring that the works are undertaken compliance with the specification and contract requirements. The duties and responsibilities of the Main *Contractor* with respect to EM&A are:
 - Employ an ET to undertake monitoring, laboratory analysis and reporting of environmental monitoring and audit;
 - Provide information / advice to the ET regarding works activities which may contribute, or be continuing to the generation of adverse environmental conditions;
 - Submit proposals on mitigation measures in case of exceedances of Action and Limit levels in accordance with the Event and Action Plans;
 - Implement measures to reduce impact whenever Action and Limit levels are exceeded;
 - Implement the corrective actions instructed by *PM*D;
 - Accompany joint site audit undertaken by the ET; and
 - Adhere to the procedures for carrying out complaint investigation.

Environmental Team (ET)

- 2.1.6 The ET is responsible perform implementation EM&A programmes of the Contract Works as stipulated in the Updated EM&A Manual ensure the works are fully compliance with environmental regulations. The duties and responsibilities of the ET with respect to EM&A are:
 - Set up all the required environmental monitoring stations;
 - Monitor various environmental parameters as required in the EM&A Manual;
 - Analyze the EM&A data and review the success of EM&A programme to cost effectively confirm the adequacy of mitigation measures implemented and the validity of the EIA predictions and to identify any adverse environmental impacts arising;
 - Carry out site inspection to investigate and audit the *Contractor*'s site practice, equipment and work methodologies with respect to pollution control and environmental mitigation, and take proactive actions to pre-empt problems;
 - Audit and prepare audit reports on the environmental monitoring data and site environmental conditions;



- Report on the EM&A results to the IEC, *Contractor*, the *PMD* and EPD or its delegated representative;
- Recommend suitable mitigation measures to the *Contractor* in the case of exceedance of Action and Limit levels in accordance with the Event and Action Plans;
- Undertake regular and ad-hoc on-site audits / inspections and report to the *Contractor* and the ER of any potential non-compliance; and
- Follow up and close out non-compliance actions.

<u>Independent Environmental Checker (IEC)</u>

- 2.1.7 The duties and responsibilities of IEC with respect to EM&A are:
 - Review the EM&A works performed by the ET (at not less than monthly intervals);
 - Audit the monitoring activities and results (at not less than monthly intervals);
 - Report the audit results to the *PM*D and EPD in parallel;
 - Review the EM&A reports (monthly summary reports) submitted by the ET;
 - Review the proposal on mitigation measures submitted by the *Contractor* in accordance with the Event and Action Plans;
 - Check the mitigation measures submitted by the *Contractor* in accordance with the Event and Action Plans;
 - Check the mitigation measures that have been recommended in the EIA and this Manual, and ensure they are properly implemented in a timely manner, when necessary;
 - Report the findings of site inspections and other environmental performance reviews to *PM*D and EPD;
 - Coordinate the monitoring and auditing works for all the on-going contracts in the area in order to identify possible sources / causes of exceedances and recommend suitable remedial actions where appropriate; and
 - Coordinate the assessment and response to complaints / enquires from locals, green groups, district councils or the public at large.

2.2 CONSTRUCTION PROGRESS

- 2.2.1 The major construction activities conducted under the Contract in the Reporting Period are listed below. The 3-month rolling construction programme is shown in *Appendix C*.
 - Concreting of sub-structure up to +7.20mPD was completed at portion BPS-1.
 - Installation of steel formwork for BPS bearing wall at portion BPS-1 was in progress.
 - Rebar fixing works was in progress at portion BPS-1.
 - Pre-boring works was completed on 29th April 2023 at portion WTW-1.
 - Plant trial for submitted concrete mix was in progress.
 - Trial pits to verify the workability for proposed DN1200 watermain was completed.
 - Rebar fixing works for footing of tower crane near Water Treatment Building were completed on 27th April 2023 on at portion WTW-7.
 - Tree pruning works were competed on 27th April 2023 in Sunny Bay Fresh Water Service Reservoir.
 - Replacement of earthing pit at OLB was in progress at portion WTW-2.
 - Pre-boring works were in progress at portion WTW-2.
 - Trial for earth rod installation at RWBPS.
 - E&M modification works at existing Chemical Building.

2.3 SUMMARY OF ENVIRONMENTAL PERMITS AND LICENCES

2.3.1 Summary of the relevant permits, licences, and/or notifications on environmental protection for the Project are presented in *Table 2-1*.

Table 2-1 Status of Environmental Licences and Permits of the Contract

Item	Description	Licence/Permit Status

WSD Contract No.: 7/WSD/21 - Construction of Siu Ho Wan Water Treatment Works Extension and Siu Ho Wan Raw Water Booster Pumping Station Monthly Environmental Impact Monitoring and Audit Report (April 2023)



		Reference No./ License No./ Account No.	Approval Date	Expiry Date	Status
1	Air Pollution Control (Construction Dust) Regulation	Ref: 477913	23 Mar 2022	N/A	Valid
2	Waste Disposal Regulation – Billing Account for Disposal of Construction Waste	EPD Ref. No: RS02509 Acc. No.: 7043631	08 Apr 2022	N/A	Valid
3	Chemical Waste Producer Registration	5213-961-C4701-01	31 May 2022	N/A	Valid
4	Water Pollution Control Ordinance – Discharge Licence	WT00041885-2022	8 Sep 2022	30 Sep 2027	Valid
5	Construction Noise Permit	GW-RS0188-23	18 Mar 2023	17 Sep 2023	Valid



3 SUMMARY OF IMPACT MONITORING REQUIREMENTS

3.1 GENERAL

- 3.1.1 Only air quality monitoring is required to carry out related to Works contracts 7/WSD/21 during the construction phase to ensure the dust mitigation measures and performance properly implementation.
- 3.1.2 The other environmental monitoring for Works Area of Pui O was related to other Works Contracts and will be implemented by other appointed ET.
- 3.1.3 According to the Review Report on EIA, no changes to the environmental monitoring requirement in the EM&A Manual are proposed for the work of SHW WTW Extension. Air quality monitoring work will be implemented according to the EM&A Manual.

3.2 MONITORING PARAMETERS

- 3.2.1 The EM&A program of construction phase monitoring shall cover the following environmental issues:
 - Air quality;
- 3.2.2 A summary of impact monitoring parameters is presented in *Table 3-1*:

Table 3-1 Summary of Monitoring Parameters

Environmental Issue	Parameters		
Air Quality	 1-hour TSP by Real-Time Portable Dust Meter(as required in case of complaints); and 24-hour TSP by High Volume Air Sampler. 		

3.3 MONITORING LOCATIONS

3.3.1 According to the Review Report on EIA, air quality monitoring work should be implemented according to the EM&A Manual. As stated in Section 4 of EM&A Manual, there was only one air quality monitoring station designated under SHW WTW Extension. The air quality monitoring locations is listed in *Table 3-2*.

Table 3-2 Designated Air Quality Monitoring Stations

Monitoring Station Identification No	Location	
SHWAB	Siu Ho Wan WTW Administration Building	

3.4 MONITORING FREQUENCY AND PERIOD

3.4.1 The requirements of impact monitoring are stipulated in *Sections 2.1.9* of the approved EM&A Manual and presented as follows.

Air Quality Monitoring

- 3.4.2 Frequency of impact air quality monitoring is as follows:
 - 1-hour TSP 3 times every six days (as required in case of complaints)
 - 24-hour TSP Once every 6 days during course of works.

3.5 MONITORING EQUIPMENT

Air Quality Monitoring

- 3.5.1 The 24-hour and 1-hour TSP levels shall be measured by following the standard high volume sampling method as set out in the *Title 40 of the Code of Federal Regulations, Chapter 1 (Part 50), Appendix B*. If the ET proposes to use a direct reading dust meter to measure 1-hour TSP levels, it shall submit sufficient information to the IEC to approve.
- 3.5.2 The filter paper of 24-hour TSP measurement shall be determined by HOKLAS accredited laboratory.



3.5.3 All equipment to be used for air quality monitoring are listed in below table.

Table 3-3 Air Quality Monitoring Equipment

Equipment	Model		
24-Hr TSP			
High Volume Air Sampler	TISCH High Volume Air Sampler, HVS Model TE-5170*		
Calibration Kit	TISCH Model TE-5025A*		
1-Hour TSP			
Portable Dust Meter	Sibata LD-3B Laser Dust monitor Particle Mass Profiler & Counter / SidePak TM Personal Aerosol Monitor AM510		

^{*} Instrument was used in the Reporting Period and the calibration certificate could be referred in Appendix E.

3.6 MONITORING PROCEDURES

1-hour TSP

- 3.6.1 Operation of the 1-hour TSP meter will follow manufacturer's Operation and Service Manual.
- 3.6.2 The 1-hour TSP monitor, brand named "Sibata LD-3B Laser Dust monitor Particle Mass Profiler & Counter" is a portable, battery-operated laser photometer. The 1-hour TSP meter provides a real time 1-hour TSP measurement based on 900 light scattering. The 1-hour TSP monitor consists of the following:
 - a. A pump to draw sample aerosol through the optic chamber where TSP is measured;
 - b. A sheath air system to isolate the aerosol in the chamber to keep the optics clean for maximum reliability; and
 - c. A built-in data logger compatible with Windows based program to facilitate data collection, analysis and reporting.
- 3.6.3 The 1-hour TSP meter to be used will be within the valid period, calibrated by the manufacturer prior to purchasing. Span check and BG of the instrument will be performed before each monitoring event. A valid calibration certificate is attached in *Appendix E*.

24-hour TSP

- 3.6.4 The equipment used for 24-hour TSP measurement is the High Volume Sampler (hereinafter the "HVS") brand named TISCH, Model TE-5170 TSP High Volume Air Sampler, which complied with *EPA Code of Federal Regulation, Appendix B to Part 50*. The HVS consists of the following:
 - a. An anodized aluminum shelter;
 - b. A 8"x10" stainless steel filter holder;
 - c. A blower motor assembly;
 - d. A continuous flow/pressure recorder;
 - e. A motor speed-voltage control/elapsed time indicator;
 - f. A 7-day mechanical timer, and
 - g. A power supply of 220v/50 Hz
- 3.6.5 For HVS for 24-hour TSP monitoring, the HVS is mounted in a metallic cage with a top for protection and also it is sat on the existing ground or the roof of building. The flow rate of the HVS between 0.6m³/min and 1.7m³/min will be properly set in accordance with the manufacturer's instruction to within the range recommended in *EPA Code of Federal Regulation, Appendix B to Part 50*. Glass Fiber Filter 8" x 10" of TE-653 will be used for 24-Hour TSP monitoring and would be supplied by laboratory. The general procedures of sampling are described as below:-
 - A horizontal platform with appropriate support to secure the samples against gusty wind should be provided;
 - Installed with elapsed-time meter with ± 2 minutes accuracy for 24 hours operation;



- Equipped with a timing/control device with \pm 5 minutes accuracy for 24 hours operation;
- With flow control accuracy for $\pm 2.5\%$ deviation over 24-hour sampling period;
- No two samplers should be placed less than 2 meters apart;
- The distance between the sampler and an obstacle, such as building, must be at least twice the height that the obstacle protrudes above the sample;
- A minimum of 2 meters of separation from any supporting structure, measured horizontally is required;
- Before placing any filter media at the HVS, the power supply will be checked to ensure the sampler work properly;
- The filter paper will be set to align on the screen of HVS to ensure that the gasket formed an air tight seal on the outer edges of the filter. Then filter holder frame will be tightened to the filter hold with swing bolts. The holding pressure should be sufficient to avoid air leakage at the edge.
- The mechanical timer will be set for a sampling period of 24 hours (00:00 mid-night to 00:00 mid-night next day). Information will be recorded on the field data sheet, which would be included the sampling data, starting time, the weather condition at current and the filter paper ID with the initial weight;
- After sampling, the filter paper will be collected and transfer from the filter holder of the HVS to a sealed envelope and sent to a local HOKLAS accredited laboratory for quantifying.
- 3.6.6 All the sampled 24-hour TSP filters will be kept in normal air conditioned room conditions, i.e. 70% HR (Relative Humidity) and 25°C, for six months prior to disposal.
- 3.6.7 The HVS used for 24-hour TSP monitoring will be calibrated before the commencement for sampling, and after in two months interval with the manufacturer's instruction using the NIST-certified standard calibrator (Tisch Calibration Kit Model TE-5025A) to establish a relationship between the follow recorder meter reading in cfm (cubic feet per minute) and the standard flow rate, Qstd, in m³/min. Motor brushes of HVS will be regularly replaced of about five hundred hours per time. Valid certificates of the calibration kit and HVS are attached in *Appendix E*.

3.7 DERIVATION OF ACTION/LIMIT (A/L) LEVELS

3.7.1 The baseline results form the basis for determining the environmental acceptance criteria for the impact monitoring. According to the approved Environmental Monitoring and Audit Manual, the air quality criteria were set up, namely Action and Limit levels are listed in *Tables 3-4*.

Table 3-4 Action and Limit Levels of Air Quality

Monitoring Station	Action Level (μg /m³)		Limit Level (μg/m³)	
Withing Station	1-hour TSP	24-hour TSP	1-hour TSP	24-hour TSP
SHWAB	291	170	500	260

3.8 METEOROLOGICAL INFORMATION

3.8.1 The meteorological information including wind direction, wind speed, humidity, rainfall, air pressure and temperature is extracted from the Chek Lap Kok Station. Meteorological data are attached in *Appendix J*.

3.9 DATA MANAGEMENT AND DATA QUALITY ASSURANCE / QUALITY CONTROL (QA/QC)

- 3.9.1 All monitoring data were handled by the ET's in-house data recording and management system.
- 3.9.2 The monitoring data recorded in the equipment were downloaded directly from the equipment at each monitoring day or after completion of baseline measurement. The downloaded monitoring data were input into a computerized database properly maintained by the ET. The laboratory results were input directly into the computerized database and checked by personnel other than those who input the data.
- 3.9.3 For monitoring parameters that require laboratory analysis, the local laboratory shall follow the QA/QC requirements as set out under the HOKLAS scheme for the relevant laboratory tests.



4 AIR QUALITY MONITORING

4.1 GENERAL

- 4.1.1 The air quality monitoring schedule is presented in *Appendix G* and the monitoring results are summarised in the following sub-sections.
- 4.1.2 In the reporting Period, no air quality complaint was received, thus no 1-hour TSP monitoring required to conduct according to *Section 2.19* of the approved EM&A Manual.

4.2 **AIR MONITORING RESULTS**

4.2.1 In the Reporting Period, a total of 6 events 24-hour TSP monitoring were carried out and the monitoring results are summarized in *Table 4-1*. The detailed 24-hour monitoring data are presented in *Appendix H* and the relevant graphical plots are shown in *Appendix I*.

Table 4-1 Summary of 24-hour TSP Monitoring Result – SHWAB

24-hour TSP (μg/m³)					
Date	Meas. Result				
1-Apr-23	45				
6-Apr-23	33				
12-Apr-23	64				
18-Apr-23	50				
24-Apr-23	61				
29-Apr-23	59				
Average	52				
(Range)	(33 - 64)				

- 4.2.2 As shown in *Tables 4-1*, all the 24-hour TSP monitoring results were below the Action/Limit Levels. No Notification of Exceedance (NOE) was issued in this Reporting Period.
- 4.2.3 The meteorological data during the impact monitoring days are summarized in Appendix J.



5 WASTE MANAGEMENT

5.1 GENERAL WASTE MANAGEMENT

5.1.1 Waste management was carried out in accordance with the Waste Management Section in the Environmental Management Plan for the Contract.

5.2 RECORDS OF WASTE QUANTITIES

- 5.2.1 All types of waste arising from the construction works are broadly classified into the following:
 - Insert construction and demolition (C&D) material; and
 - C&D waste.
- 5.2.2 The quantities of waste for disposal in this Reporting Month under the Contract are summarised in *Tables 5-1* and *5-2* and the Waste Flow Table as shown in *Appendix K*. Whenever possible, materials were reused on-site as far as practicable.

Table 5-1 Summary of Quantities of Inert C&D Materials for the Contract

Туре	Quantity in Reporting Month	Disposal / Dumping Ground
Reused in this Contract (Inert) (in T)	0	NA
Reused in other Contracts/ Projects (Inert) (in T)	0	NA
Disposal as Public Fill (Inert) (in T)	519.660	TM 38

Table 5-2 Summary of Quantities of C&D Wastes for the Contract

Туре	Quantity in Reporting Month	Disposal / Dumping Ground
Recycled Metal ('000kg)	1.744	Licensed Collector
Recycled Paper / Cardboard Packing ('000kg)	0.002	Licensed Collector
Recycled Plastic ('000kg)	0.0035	Licensed Collector
Chemical Wastes ('000kg)	0	NA
General Refuses (in T)	5.480	NENT



6 SITE INSPECTIONS

6.1 REQUIREMENTS

6.1.1 According to the EM&A Manual, the programme of environmental site inspection shall be formulation by ET Leader. Weekly environmental site inspections were carried out to confirm the environmental performance.

6.2 FINDINGS / DEFICIENCIES DURING THE REPORTING MONTH

- 6.2.1 In the Reporting Month, joint site inspections to evaluate the site environmental performance were carried out by the representatives of the *PM*D, ET and the *Contractor* on *4*, *11*, *18 and 25 April 2023*. Joint site inspection with *PM*D, ET, IEC and the *Contractor* was carried out on *18 April 2023*. No non-compliance was recorded.
- 6.2.2 The findings / deficiencies observed during the weekly site inspections are listed in *Table 6-1*.

Table 6-1 Site Observations for the Contract

Date	Findings / Deficiencies		Follow-Up Status
4 April 2023	• The <i>Contractor</i> should remove stagnant water to prevent drain blockage. (WTB)	•	The Contractor removed the stagnant water.
11 April 2023	 The Contractor should provide mitigation measure to prevent dust generation. (WTB) The Contractor should set up tree protection zone to avoid tree 	•	The sandy stockpile was covered. The <i>Contractor</i> set up tree protection zone.
	 damage. (WTW-7) The Contractor was reminded to remove stagnant water inside drip tray. 	•	Reminder only.
	• The Contractor was reminded to cover slope at BPS properly.	•	Reminder only.
18 April 2023	• The <i>Contractor</i> was reminded to provide mitigation measure to avoid stagnant water run-out the site. (BPS)	•	Reminder only.
25 April 2023	 The <i>Contractor</i> should clean mud stains at WTB entrance. The <i>Contractor</i> was reminded to remove stagnant water regularly. 	•	The mud stains was cleaned.



7 ENVIRONMENTAL COMPLAINTS AND NON-COMPLIANCES

7.1 Environmental Complaints, Summons and Prosecutions

- 7.1.1 There was no environmental complaint, prosecution or notification of summons received in the Reporting Month.
- 7.1.2 The statistical summary table of the environmental complaints, summons and prosecution are presented in *Tables 7-1*, 7-2 and 7-3. Detailed complaint log for the Contract is presented in *Appendix L*.

Table 7-1 Statistical Summary of Environmental Complaints

Denouting Month	Environmental Complaint Statistics			
Reporting Month	Frequency	Cumulative	Project related complaint	
24 May 2022 to 31 March 2023	0	0	0	
1 to 30 April 2023	0	0	0	

Table 7-2 Statistical Summary of Environmental Summons

Danauting Manth	Environmental Summons Statistics			
Reporting Month	Frequency	Cumulative	Project related summons	
24 May 2022 to 31 March 2023	0	0	0	
1 to 30 April 2023	0	0	0	

Table 7-3 Statistical Summary of Environmental Prosecution

Donorting Month	Environmental Prosecution Statistics			
Reporting Month	Frequency	Cumulative	Project related prosecution	
24 May 2022 to 31 March 2023	0	0	0	
1 to 30 April 2023	0	0	0	



8 IMPLEMENTATION STATUS OF MITIGATION MEASURES

8.1 GENERAL REQUIREMENTS

- 8.1.1 The environmental mitigation measures recommended in the ISEMM in the EM&A Manual covered the issues of dust, noise, water, waste, land contamination and ecology and they are summarised and presented in *Appendix M*.
- 8.1.2 The Contract works under the Project shall be implementing the required environmental mitigation measures according to the EM&A Manual as subject to the site conditions. Environmental mitigation measures generally implemented by the Contract and the implementation status are shown in *Appendix M*.

8.2 TENTATIVE CONSTRUCTION ACTIVITIES IN THE COMING MONTH

- 8.2.1 According to the information provided by the *Contractor*, the major construction activities under the Contract in the coming month are listed below:
 - Concreting works for the structure of BPS at portion BPS-1
 - Installation of lateral support and excavation works at WTB
 - Installation of lateral support and excavation works at OLB.
 - Construction of tower crane at existing barrack and OLB.
 - Excavation and pipelaying works for DN1200 watermain.

8.3 KEY ISSUES FOR THE COMING MONTH

- 8.3.1 Special attention should be paid on the potential construction dust impact since most of the construction sites are adjacent to Siu Ho Wan Sewage Treatment Works. The *Contractor* should fully implement the construction dust mitigation measures as appropriately.
- 8.3.2 Due to wet season has approached, the *Contractor* was reminded that all effluent discharge shall fulfill the requirement of Discharge Licence under the Water Pollution Control Ordinance.
- 8.3.3 All other mitigation measures recommended in the Implementation Schedule for Environmental Mitigation Measures of the EM&A Manual should be properly implemented and maintained as far as practicable.



9 CONCLUSIONS AND RECOMMENDATIONS

9.1 CONCLUSIONS

- 9.1.1 As advised by the *Contractor*, the major construction works under Works Contract was commenced on 24 May 2022. This is the 12th Monthly EM&A Report presenting monitoring results and inspection finding for the Project for the reporting period from 1 to 30 April 2023.
- 9.1.2 In the Reporting Period, no 24-hour TSP monitoring results triggered the Action/Limit level was recorded. No NOE or the associated corrective actions were therefore issued.
- 9.1.3 In the Reporting Month, joint site inspections to evaluate the site environmental performance had been carried out by the representatives of the *PMD*, ET and the *Contractor* on *4*, *11*, *18 and 25***April 2023. Joint site inspection with *PMD*, ET, IEC and the **Contractor* was carried out on 18

 **April 2023. No non-compliance was recorded during the site inspections.
- 9.1.4 In the Reporting Month, no environmental complaint, prosecution or notification of summons was received. In addition, no emergency event related to violation of environmental legislation for illegal dumping and landfilling was received.

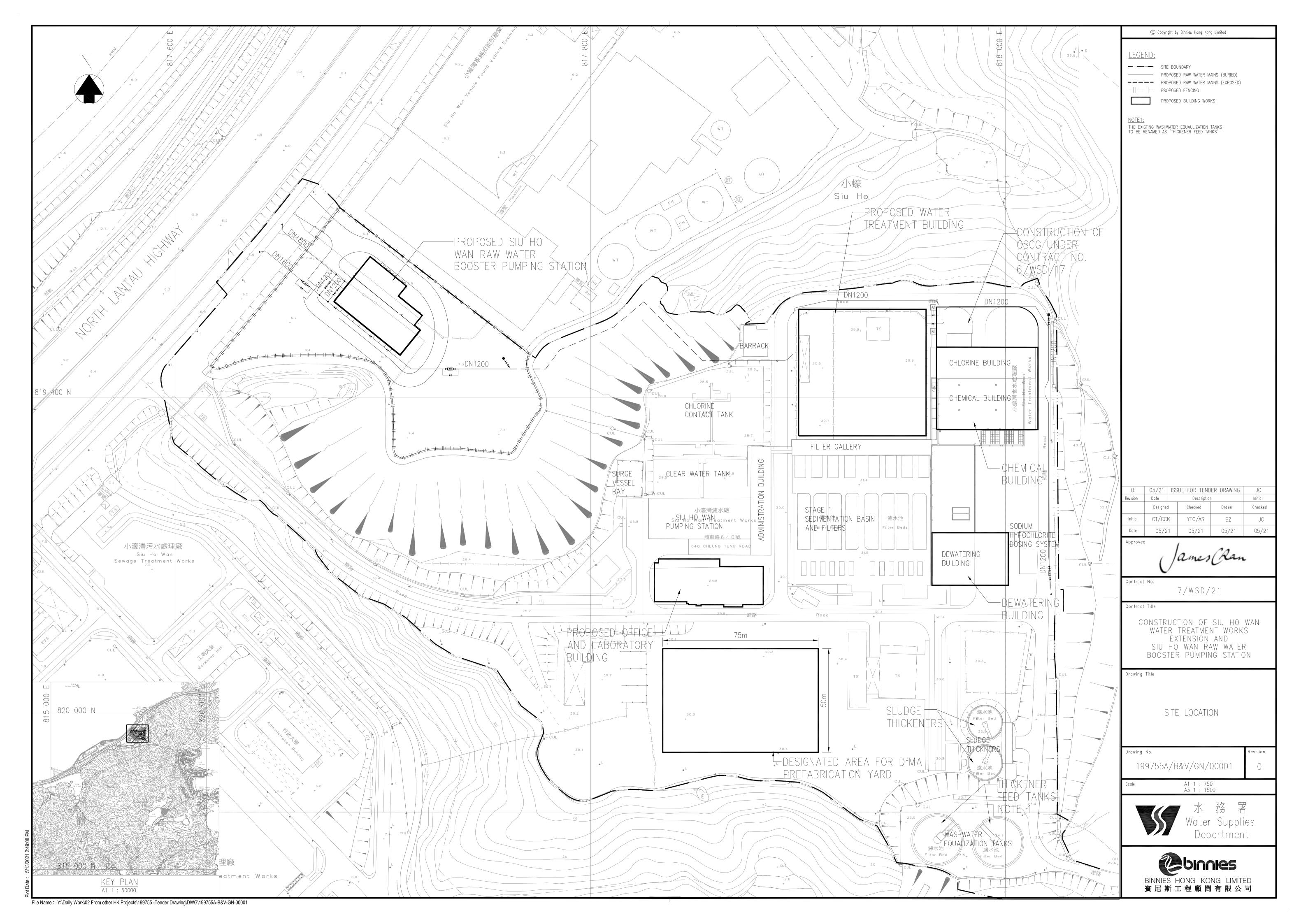
9.2 **RECOMMENDATIONS**

- 9.2.1 Special attention should be paid on the potential construction dust impact since most of the construction sites are adjacent to Siu Ho Wan Sewage Treatment Works. The *Contractor* should fully implement the construction dust mitigation measures as appropriately.
- 9.2.2 Due to wet season has approached, the *Contractor* was reminded that all effluent discharge shall fulfill the requirement of Discharge Licence under the Water Pollution Control Ordinance.
- 9.2.3 All other mitigation measures recommended in the Implementation Schedule for Environmental Mitigation Measures of the EM&A Manual should be properly implemented and maintained as far as practicable.



Appendix A

Layout Plan of the Project

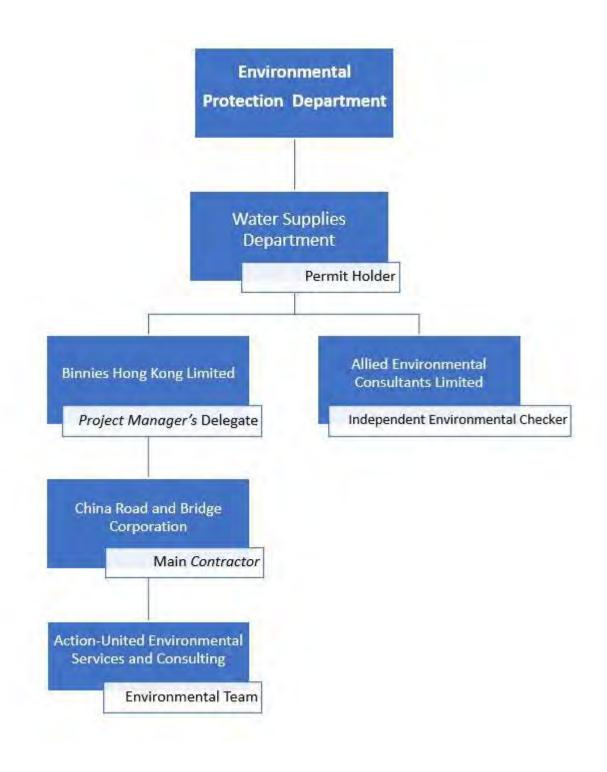




Appendix B

Project Organisation







Contact Details of Key Personnel

Organisation	Project Role	Position	Name	Tel No.
		Chief Resident Engineer	Mr. Gilbert Ying	6343 1027
Binnies Hong Kong	Project	Senior Resident Engineer	Mr. Alex Tung	9080 0079
Limited	<i>Manager</i> 's Delegate	Resident Engineer	Ms. Jenny Ng	9267 8638
		Assistant Resident Engineer	Mr. Warren Yeung	6343 1010
	Contractor	Site Agent	Mr. Raymond Mau	5335 9571
China Road and		Environmental Manager	Mr. Dennis Ho	5645 0563
Bridge Corporation		Environmental Officer	Ms. Wendy Leung	9877 4750
		Environmental Supervisor	Mr. Patrick Wan	9618 0010
Allied Environmental Consultants Limited	Independent Environmental Checker	Principle Consultant	Ms. Joanne Ng	2815 7028
Action-United Environmental		Environmental Team Leader	Mr. Tam Tak Wing	2959 6059
Services and	Environmental Team	Environmental Consultant	Ms. Nicola Hon	2959 6059
Consulting		Environmental Consultant	Mr. Ben Tam	2959 6059



Appendix C


3-month Rolling Construction Programme

Contract No. 7/WSD/21 Construction of Siu Ho Wan Water Treatment Works Extension and Siu Ho Wan Raw Water Booster Pumping E&M Equipment Procurement, FAT and Delivery 567.0 415.0 02-Sep-22 18-Apr-24 02-Sep-22 78.5 08:00 A 18:00 08:00 Submission of Equipment test plan MTW1685 90.0 8.0 02-Sep-22 08-Mar-23 02-Sep-22 -35.5 91.11% 08:00 A 18:00 30.0 09-Mar-23 MTW1690 Approval of Equipment test plan 30.0 07-Apr-23 -35.5 0% 08:00 18:00 MTW1710 Procurement and delivery of POCT mixers, penstocks, stoplogs, EM flowmeters, 240.0 03-May-23 28-Dec-23 87.5 0% 08:00 18:00 MTW1720 240.0 03-May-23 Procurement and delivery of IOCT mixers, penstocks, stoplogs, EM flowmeters, 240.0 28-Dec-23 87.5 0% 08:00 18:00 MTW1730 300.0 25-Apr-23 0% Procurement and delivery of Ozone destruction system, pipeworks, instruments, 300.0 18-Feb-24 138.5 08:00 18:00 MTW1740 Procurement and delivery of PSA sets, Ozone Generator sets, air vessels, cooling 360.0 360.0 25-Apr-23 18-Apr-24 78.5 0% system, PSU 08:00 18:00 MTW1750 Procurement and delivery of POCT ozone gas valve trains, gas ejectors, 300.0 300.0 03-May-23 26-Feb-24 122.5 0% 08:00 sidestream pumps 18:00 Procurement and delivery of IOCT ozone gas valve trains, gas ejectors, MTW1760 150.0 150.0 03-May-23 29-Sep-23 177.5 0% 08:00 18:00 Procurement and delivery of DAF including flocculators, scrapers, mixers, 260.0 21-Mar-23 MTW1770 260.0 0% 05-Dec-23 6.0 18:00 recycle pump, air supply system, etc. 200.0 21-Mar-23 0% MTW1780 Procurement and delivery of DAF drain pump, instrumentation, air dryer and 200.0 06-Oct-23 36.0 08:00 18:00 MTW1790 Procurement and delivery of BACF filter media, trough, underdrain system, 270.0 270.0 20-Apr-23 14-Jan-24 85.5 0% 08:00 18:00 mixers, penstocks MTW1840 Procurement and delivery of Sampling system 200.0 200.0 25-Apr-23 10-Nov-23 -1.5 0% 08:00 18:00 MTW1850 Procurement and delivery of Service Water System 240.0 25-May-23 0% 240.0 19-Jan-24 160.5 08:00 18:00 MTW1860 210.0 0% Procurement and delivery of Lamella & Supernatant Plant 210.0 30-Apr-23 25-Nov-23 -16.5 08:00 18:00 300.0 300.0 08-Apr-23 0% MTW1870 Procurement and delivery of Transformers 01-Feb-24 0.5 08:00 18:00 Procurement and delivery of LV Switchboards 0% MTW1880 200.0 200.0 08-Apr-23 24-Oct-23 10.5 08:00 18:00 MTW1890 Procurement and delivery of MCCs 200.0 200.0 08-Apr-23 24-Oct-23 10.5 0% 08.00 18.00 MTW1900 Procurement and delivery of Other electrical equipment 0% 210.0 210.0 08-Apr-23 03-Nov-23 0.5 08:00 18:00 MTW1910 Procurement and delivery of BS equipment (MVAC, FS, P&D, BS Electrical, 210.0 210.0 05-May-23 30-Nov-23 -20.5 0% CCTV, PA, PV Panels, genset) 08:00 18:00 180.0 180.0 01-Apr-23 0% MTW1920 Procurement and delivery of Fresh Water pump 27-Sep-23 -35.5 08:00 18:00 MTW1930 Procurement and delivery of Lime system, Polymer System, Chlorine System 210.0 210.0 05-May-23 0% 30-Nov-23 1.0 08:00 18:00 MTW1940 Procurement and delivery of Sludge dewatering plant 210.0 210.0 05-May-23 30-Nov-23 -21.5 0% 08:00 18:00 MTW1950 Procurement and delivery of Control Panels, HV switchboard 180.0 180.0 05-May-23 0% 31-Oct-23 3.5 08:00 18:00 12-Aug-23 MTW1960 Procurement and delivery of DCS 120.0 120.0 15-Apr-23 -8.5 0% 08:00 18:00 118.0 24-Oct-22 24-Oct-22 239.0 26-Jun-23 1009.0 Method Statement Submission and Approval for Major Constructio 08:00 A 18:00 08:00 MSS2028 Method statement submission for erection of tower crane 14.0 14.0 15-Dec-22 15-Dec-22 1113.0 0% 14-Mar-23 08:00 A 18:00 08:00 MSS2029 Method statement comments and approval for erection of tower crane 21.0 21.0 17-Jan-23 21-Mar-23 17-Jan-23 -11.5 0% 18:00 08:00 08:00 A MSS2030 Method statement submission for structural works for Water Treatment Building 50.0 50.0 01-Mar-23 0% 19-Apr-23 -71.5 08:00 18:00 MSS2035 Method statement comments and approval for structural works for Water 50.0 50.0 20-Apr-23 08-Jun-23 -71.5 0% 08:00 18:00 MSS2040 04-Mar-23 Method statement submission for structural works for Siu Ho Wan Raw Water 15.0 4.0 10-Nov-22 10-Nov-22 -12.0 73.33% Booster Pumping Station(SHWRWBPS) Date Revision Checked Approved ' Summary









3 Month Rolling Programme -March 2023 to May 2023

Data Date:28-Feb-23

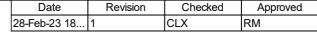
Contract No. 7/WSD/21 Construction of Siu Ho Wan Water Treatment Works Extension and Siu Ho Wan Raw Water Booster Pumping 15.0 01-Mar-23 MSS2045 15-Mar-23 -28.0 0% Method statement comments and approval for structural works for Siu Ho Wan 15.0 Raw Water Booster Pumping Station(SHWRWBPS) 08:00 18:00 MSS2050 Method statement submission for executing modifications to the existing 30.0 30.0 01-Mar-23 30-Mar-23 46.5 0% Chemical Building 08:00 18:00 28.0 31-Mar-23 0% MSS2055 Method statement comments and approval for executing modifications to the 28.0 27-Apr-23 46.5 existing Chemical Building 08:00 18:00 MSS2060 Method statement submission for structural works for Office and Laboratory 45.0 45.0 01-Mar-23 -60.5 0% 14-Apr-23 Building 08:00 18:00 Method statement comments and approval for structural works for Office and 28.0 05-Apr-23 MSS2065 28.0 02-May-23 -60.50% Laboratory Building 18:00 08:00 MSS2100 35.0 01-Mar-23 0% Method statement submission for designing and implementing energy efficiency 35.0 04-Apr-23 211.5 and optimization for BS 08:00 18:00 MSS2105 Method statement comments and approval for designing and implementing 28.0 28.0 05-Apr-23 02-May-23 211.5 0% energy efficiency and optimization for BS 08:00 18:00 MSS2110 Method statement submission for modification of Chlorination Building 35.0 35.0 01-Mar-23 04-Apr-23 205.5 0% 08:00 18:00 28.0 05-Apr-23 MSS2115 Method statement comments and approval for modification of Chlorination 28.0 02-May-23 205.5 0% Building 08:00 18:00 MSS2120 60.0 60.0 01-Mar-23 0% Method statement submission for designing and implementing the proposed 29-Apr-23 164.5 18:00 Near-Real-Time operation simulation Method statement comments and approval for designing and implementing the 28.0 30-Apr-23 0% MSS2125 164.5 28.0 27-May-23 proposed Near-Real-Time operation simulation 08:00 18:00 MSS2130 Method statement submission for pipe modification works 45.0 45.0 01-Mar-23 14-Apr-23 10.5 0% 18:00 08:00 MSS2135 Method statement comments and approval for pipe modification works 28.0 28.0 15-Apr-23 12-May-23 10.5 0% 08:00 18:00 MSS2210 Method statement submission for E&M works for water treatment building 45.0 13-May-23 244.5 0% 45.0 26-Jun-23 08:00 18:00 MSS2220 45.0 13-May-23 0% Method statement submission for E&M works for SHWRWBPS 45.0 26-Jun-23 10.5 08:00 18:00 MSS2230 0% Method statement submission for E&M works for Office and Laboratory 45.0 45.0 13-May-23 26-Jun-23 74.5 08:00 18:00 MSS2240 Method statement submission for ABWF for water treatment building 45.0 45.0 31-Mar-23 14-May-23 13.5 0% 18:00 08:00 MSS2245 Method statement comments and approval for ABWF for water treatment 28.0 28.0 15-May-23 11-Jun-23 13.5 0% 08.00 18:00 MSS2250 Method statement submission for ABWF for SHWRWBPS 45.0 45.0 31-Mar-23 14-May-23 13.5 0% 08:00 18:00 MSS2255 Method statement comments and approval for ABWF for SHWRWBPS 28.0 28.0 15-May-23 11-Jun-23 13.5 0% 08:00 18:00 MSS2260 45.0 31-Mar-23 0% Method statement submission for ABWF for Office and Laboratory Building 45.0 14-May-23 101.5 08:00 18:00 MSS2265 Method statement comments and approval for ABWF for Office and Laboratory 28.0 15-May-23 0% 28.0 11-Jun-23 101.5 08:00 18:00 MSS2270 Method statement submission for modification of Washwater System 80.0 20.0 24-Oct-22 20-Mar-23 24-Oct-22 -26.5 75% 08:00 A 18:00 MSS2275 Method statement comments and approval for modification of Washwater System 28.0 0% 28.0 11-Mar-23 07-Apr-23 -26.5 08:00 18:00 17-May-23 MSS2280 Method statement submission for construction of flowmeter chambers 35.0 35.0 13-Apr-23 131.5 0% 08:00 18:00 28.0 18-May-23 0% MSS2285 Method statement comments and approval for construction of flowmeter 28.0 14-Jun-23 131.5 08:00 0% MSS2290 Method statement submission for equipment installation for Dewatering Building 17-May-23 196.5 35.0 35.0 13-Apr-23 08:00 18:00 0% MSS2295 Method statement comments and approval for equipment installation for 28.0 28.0 18-May-23 14-Jun-23 196.5 08:00 Dewatering Building 18:00 MSS2320 Method statement submission for replacement of existing 11KV swtich boards 35.0 10-May-23 0% 35.0 13-Jun-23 127.5 18:00 08:00 MSS2335 Method statement submission for changeover of existing DCS installation 35.0 35.0 15-May-23 18-Jun-23 151.5 0% 08:00 18:00 Method statement pipe laying for DN1200 raw water and DN1200 fresh water 28-Mar-23 0% MSS2365 28.0 28.0 01-Mar-23 192.5







Summary



3 Month Rolling Programme -March 2023 to May 2023

Data Date:28-Feb-23

Contract No. 7/WSD/21 Construction of Siu Ho Wan Water Treatment Works Extension and Siu Ho Wan Raw Water Booster Pumping MSS2375 28.0 29-Mar-23 25-Apr-23 192.5 Method statement comments and approval for DN1200 raw water and DN1200 28.0 0% 18:00 fresh water main 08:00 MSS2385 Method statement submission for E&M for existing building 28.0 28.0 16-Mar-23 12-Apr-23 82.5 0% 08:00 18:00 MSS2395 Method statement comments and approval for E&M for existing building 28.0 13-Apr-23 82.5 0% 28.0 10-May-23 08:00 18:00 210.0 120.0 28-Nov-22 28-Jun-23 28-Nov-22 19.5 42.869 Precasting and Fabrication Works 08:00 A 18:00 08:00 28-Nov-22 PRE2120 Fabrication of DfMA units for structural elements 210.0 120.0 28-Nov-22 28-Jun-23 19.5 42.86% 08:00 A 18:00 08:00 PRE2200 DfMA delivery for OLB 5.0 5.0 28-Mar-23 01-Apr-23 19.5 08:00 18:00 Interfacing Issues 150.0 85.0 05-May-22 24-May-23 05-May-22 Interfacing Issues 08:00 A 18:00 08:00 Establish interface meeting and conformation of interface schedule 150.0 85.0 05-May-22 24-May-23 05-May-22 19.5 43.33% 08:00 A 18:00 08:00 471.0 263.0 05-Aug-22 18-Nov-23 05-Aug-22 16.5 44.16% Section 1 of the Works 08:00 A 18:00 08:00 77.0 05-Aug-22 Construction of Water Treatr 246.0 05-Jun-23 05-Aug-22 -28.5 Construction of Water Treatment Building 68.79 08:00 A 18:00 08:00 235.0 66.0 05-Aug-22 22-May-23 Preparaton Works -17.5 71.919 **Preparaton Works** 05-Aug-22 08:00 A 18:00 08:00 S110115 Erection of tower crane including testing 40.0 40.0 31-Mar-23 22-May-23 -17.5 0% 08:00 18:00 S401145 Provision of Temperary barrack 100.0 0.0 05-Aug-22 27-Feb-23 05-Aug-22 27-Feb-23 100% 18:00 A 08:00 08:00 A 18:00 S401150 Demolition of existing barrack 15.0 15.0 01-Mar-23 17-Mar-23 -6.5 08:00 18:00 Excavation and Installation **Excavation and Installation of Lateral Support** 7.0 29-Oct-22 149.0 05-Jun-23 29-Oct-22 -66.508:00 A 40.0 04-Nov-22 ▼ ELS for SRGF 5,6,7,8(Grib3-9,A-G) ELS for SRGF 5,6,7,8(Grib3-9,A-G) 118.0 04-Nov-22 -50.5 20-Apr-23 66.19 08:00 A 18:00 08:00 Installation of pre-bored sheet pile wall and king post(West Side, Grid A-K 4.0 04-Nov-22 S110062 40.0 04-Mar-23 04-Nov-22 -14.5 900 48.7m) (Inclement weather -11~12 2022;EW-012) 08:00 A 18:00 08:00 S110220 Open cut to formation level +18.2m(Grid 3-9,A-G) 50.0 40.0 24-Feb-23 20-Apr-23 24-Feb-23 -62.5 20% 08:00 A 08:00 18.00 ELS for Washwater Holding ELS for Washwater Holding Tank, Supernatant Holding Tank 77.0 29-Oct-22 101.0 05-Jun-23 29-Oct-22 23.76% -66.5 08:00 A 18:00 08:00 S110138 Installation of pre-bored sheet pile wall and king post(North Side, Grid 1-9; K-M) 50.0 30.0 29-Oct-22 04-Apr-23 29-Oct-22 40% -66.5 (Inclement weather - 09~12 2022;EW-012) 08:00 A 18:00 08:00 S110140 20.0 31-Mar-23 0% Installation of 1st layer of waling and strut at +31.0m 20.0 27-Apr-23 -66.5 08:00 18:00 Excavation to +25.5mPD S110160 18.0 18.0 28-Apr-23 19-May-23 0% -66.5 08:00 18:00 Installation of 2nd layer of waling and strut at +26.5m 16.0 17-May-23 S110180 16.0 05-Jun-23 -66.5 0% 08:00 18:00 Construction of Substructure at 02-Jun-23 35.0 35.0 21-Apr-23 Construction of Substructure and Superstructre 08:00 18.00 Construction of SRGF Maintenance Hall and lamella settler room.SRGF 35.0 35.0 21-Apr-23 02-Jun-23 -62.5 Backwash Equalization Tanks for SRGF tanks No.5-8 08:00 18:00 263.0 24-Nov-22 18-Nov-23 24-Nov-22 354.0 16.5 25.719 Construction of Siu Ho Wan Raw Water Booster Pumping Station a 08:00 A 18:00 08:00 160.0 Construction of S Construction of Substucture and Superstructure 88.0 24-Nov-22 17-Jun-23 24-Nov-22 -53.0 08:00 A 18:00 S111000 Laying of rockfill and construction of base slab at +1.25mPD(Grid 35.0 4.0 24-Nov-22 04-Mar-23 24-Nov-22 -47.0 88.57% D-C)(Inclement weather - 11~12 2022) 08:00 A 18:00 08:00 S111020 Construction of wall and column up to +7.20 mPD (Grib D-C) 28.0 25.0 18-Feb-23 29-Mar-23 18-Feb-23 10.71% -53.0 18:00 08:00 A 08:00 S111030.1 25.0 30-Mar-23 DfMA Erection of Bearing wall & Slab from +1.25 mPD up to +2.05mPD (Grid 25.0 03-May-23 -53.0 0% 08:00 18:00 S111030.2 14.0 04-May-23 0% Construction of floor from +1.25 mPD up to +2.05mPD (Grid D-C) 14.0 19-May-23 -53.0 18:00 Summary







Date	Revision	Checked	Approved
28-Feb-23 18	1	CLX	RM

3 Month Rolling Programme -March 2023 to May 2023

Data Date:28-Feb-23

(sheet 6 of 8)

Data Date:28-Feb-23 Contract No. 7/WSD/21 Construction of Siu Ho Wan Water Treatment Works Extension and Siu Ho Wan Raw Water Booster Pumping 24.0 20-May-23 17-Jun-23 S111035 Construction of wall and column up to +15.05 mPD (Grid D-C) 24.0 -53.0 0% 08:00 18:00 S111040 Backfill to +4.925mPD (Grid C-B) 7.0 7.0 03-Apr-23 14-Apr-23 -51.5 0% 08:00 18:00 S111041 Construction of base slab to +6.0mPD including earth mat (Grid C-A) 7.0 7.0 15-Apr-23 0% 22-Apr-23 -51.5 08:00 18:00 0% S111045 Construction of wall and column up to +7.2mPD (Grid C-A) 10.0 10.0 24-Apr-23 05-May-23 -51.5 08:00 18:00 S111050 DfMA erection and construction of floor to +7.2mPD (Grid C-A) 14.0 14.0 06-May-23 22-May-23 -51.5 0% 08:00 18:00 0% S111055 Construction of beam and column up to +11.65 mPD (Grid B-A) 14.0 14.0 23-May-23 08-Jun-23 -51.5 08:00 18:00 182.0 21-May-23 18-Nov-23 Raw Water Main Connections at Chenung Tung Road ((RWM-1) CHC 0 to 4 08:00 18:00 182.0 182.0 21-May-23 Raw Water Main Connections at Chenung Tung Road 18-Nov-23 18:00 08:00 TTA Application & Approval by TD 182.0 182.0 21-May-23 18-Nov-23 16.5 0% 08:00 18:00 Construction of O 134.0 88.0 28-Dec-22 17-Jun-23 28-Dec-22 Construction of Office and Laboratory Building -46.5 34.339 08:00 A 18:00 08:00 76.0 30.0 28-Dec-22 Excavation and Installation of Lateral Support **Excavation and Installation of Lateral Support** 28-Dec-22 60.53 04-Apr-23 08:00 A 18:00 S120050 Installation of pipe pile wall(NCE008) 40.0 06-Mar-23 87.5% 5.0 28-Dec-22 28-Dec-22 -26.5 08:00 A 18:00 S120060 Excavation to the strut level 10.0 10.0 01-Mar-23 11-Mar-23 -27.5 0% 08:00 18:00 S120065 Installation of waling and strut 10.0 10.0 13-Mar-23 -27.5 0% 23-Mar-23 08:00 18:00 S120070 10.0 10.0 24-Mar-23 -27.5 Further excavation down to the formation level 04-Apr-23 0% 08:00 18:00 Construction of Su Construction of Substructure and Superstructre 39.0 39.0 03-May-23 17-Jun-23 -46.5 08:00 18:00 19.0 03-May-23 S120100 Construction of basement floor including earth mat and tower crane footprint 19.0 24-May-23 -46.5 0% 08:00 18:00 S120105 Construction of shear wall(56m) 20.0 20.0 25-May-23 17-Jun-23 -46.5 0% 08:00 18:00 S120120 Construction of wall and column up to ground floor 24.0 19-May-23 -46.5 24.0 16-Jun-23 18:00 08:00 680.0 500.0 15-Jun-22 15-Jun-22 12-Jul-24 112.5 26,479 Section 2 of the Works 08:00 A 18:00 08:00 49.5 680.0 500.0 15-Jun-22 12-Jul-24 15-Jun-22 26.47 Water Treatment Building 08:00 A 18:00 08:00 680.0 Statutory Submission schedule 500.0 15-Jun-22 12-Jul-24 15-Jun-22 49.5 26.47 08:00 A 18:00 S210050 Revised GBP Submission (WTB / O&LB/BPS) 180.0 90.0 15-Jun-22 29-May-23 15-Jun-22 459.5 50% 08:00 A 18:00 08:00 S210060 DG (Ozone) installation approval - dwg & layout by FSD for WTB 680.0 500.0 27-Jun-22 12-Jul-24 27-Jun-22 49.5 08:00 A 18:00 08:00 S210220 Genset submission to EPD 3.0 3.0 06-May-23 08-May-23 151.5 0% 08:00 18:00 19-Sep-23 120.0 120.0 28-Apr-23 80.5 **Dewatering Building** 18:00 08:00 S223600 Modification of structural works 120.0 120.0 28-Apr-23 19-Sep-23 80.5 08:00 18:00 120.0 120.0 20-Mar-23 15-Aug-23 -23.5 Washwater System 08:00 18:00 Modification of washwater equalization tanks No.1 and No.2 120.0 120.0 20-Mar-23 15-Aug-23 -23.5 18.00 08.00 90.0 20-Jun-23 Chemical Build 90.0 01-Mar-23 33.5 Chemical Building 08:00 18:00 90.0 01-Mar-23 33.5 Equipment Proc Equipment Procurement, Manufacture, FAT and Delivery 90.0 20-Jun-23 08:00 18:00 Summary







Date	Revision	Checked	Approved
28-Feb-23 18	1	CLX	RM

3 Month Rolling Programme - March 2023 to May 2023

Contract No. 7/WSD/21 Construction of Siu Ho Wan Water Treatment Works Extension and Siu Ho Wan Raw Water Booster Pumping S223710 90.0 01-Mar-23 20-Jun-23 33.5 Equipment manufacture, FAT and delivery 90.0 0% 08:00 18:00 224.0 224.0 03-May-23 29-Jan-24 224.5 **Chlorination Building** 08:00 18:00 Installation of chlorinators, hypochlorite dosing system& modification of existing 210.0 210.0 03-May-23 12-Jan-24 170.5 0% chlorine water distribution pipework 08:00 18:00 S224010 Modification of electrical works 210.0 19-May-23 224.5 0% 210.0 29-Jan-24 08:00 18:00 180.0 180.0 01-Mar-23 07-Oct-23 186.5 Siu Ho Wan Pumping Station 18:00 S224050 Modification of backwash pump to stream IIA SRGF 180.0 180.0 01-Mar-23 07-Oct-23 186.5 0% 08:00 18:00 Section 3 of the 111.0 01-Mar-23 111.0 19-Jun-23 -14.5 Section 3 of the Works 18:00 08:00 111.0 111.0 01-Mar-23 Siu Ho Wan Raw 19-Jun-23 -14.5 Siu Ho Wan Raw Water Booster Pumping Station 08:00 18:00 60.0 60.0 21-Apr-23 19-Jun-23 -14.5 Equipment Procu **Equipment Procurement, Manufacture, FAT and Delivery** 08:00 18:00 S312000 Procurement of process and E&M equipment 60.0 21-Apr-23 19-Jun-23 -14.5 60.0 0% 08:00 18:00 CLP Interface 1.0 01-Mar-23 01-Mar-23 **CLP Interface** 1.0 08:00 18:00 S312305 Provision of civil requirements by CLP 1.0 1.0 01-Mar-23 01-Mar-23 -10.5 0% 08:00* 18:00 14-Feb-23 134.0 121.0 14-Feb-23 9.7% 28-Jul-23 -26.5 Section 3A of the Works - Entrustment Works 08:00 08:00 A 18:00 116.0 103.0 14-Feb-23 07-Jul-23 14-Feb-23 -45.0 11.21% Slope Works 08:00 A 18:00 08:00 S3A1000.1 Tree fell for slope 30.0 3.0 14-Feb-23 03-Mar-23 14-Feb-23 90% -45.0 08:00 A 18:00 08:00 S3A1005 Replacement of existing fill by no-fine concrete for slope 10NW-C/C43 60.0 60.0 04-Mar-23 0% 18-May-23 -45.0 08:00 18:00 Installation of dowel bar for slope 10NE-10NW-C/C43 S3A1070 40.0 40.0 19-May-23 0% 07-Jul-23 -45.0 08:00 18:00 121.0 121.0 01-Mar-23 28-Jul-23 Remaining Works 18:00 08:00 S3A2020 Laying of DN1200 fresh water main (CHFC0 to 50) including construction of the 68.0 68.0 01-Mar-23 24-May-23 -26.5 0% 08:00 18:00 S3A2025 Laying of DN1200 fresh water main (CHFC50 to 100) including construction of 68.0 68.0 08-May-23 28-Jul-23 0% -26.5 the valve chambers 08:00 18:00







Summary

Date	Revision	Checked	Approved
28-Feb-23 18	1	CLX	RM

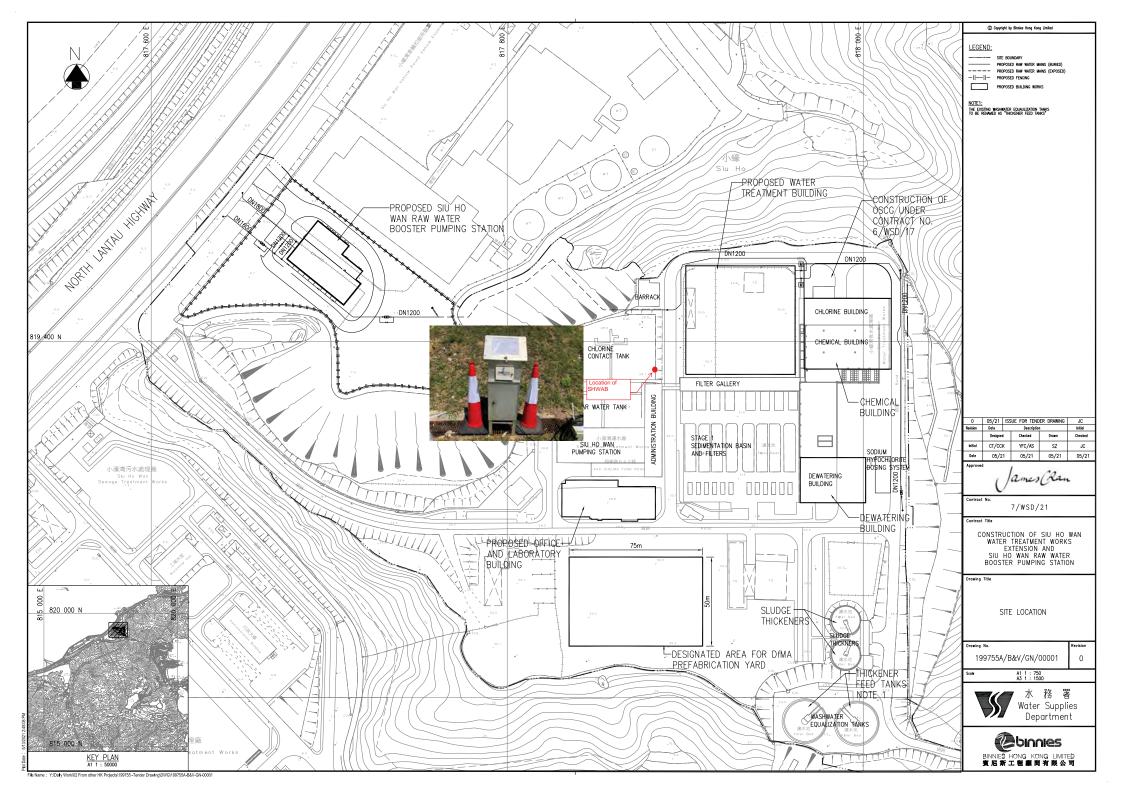
3 Month Rolling Programme -March 2023 to May 2023

Data Date:28-Feb-23



Appendix D

Monitoring Locations





Appendix E

Calibration Certificates

TSP SAMPLER CALIBRATION CALCULATION SPREADSHEET

Location: Siu Ho Wan WTW Administration

Location ID: SHWAB

Date of Calibration: 31-Mar-23 Next Calibration Date: 31-May-23

Name and Model: TISCH HVS Model TE-5170 Technician: Eric

CONDITIONS

Sea Level Pressure (hPa) Temperature (°C) 1013.3 20.3 Corrected Pressure (mm Hg)
Temperature (K)

759.975 293

CALIBRATION ORIFICE

Make-> TISCH
Model-> 5025A
Serial # -> 4064

Qstd Slope -> Qstd Intercept ->

2.10977 -0.03782

CALIBRATION

Plate	H20 (L)	H2O (R)	H20	Qstd	Ι	IC	LINEAR
No.	(in)	(in)	(in)	(m3/min)	(chart)	corrected	REGRESSION
18	5.90	5.90	11.8	1.659	56	56.90	Slope = 30.3114
13	4.70	4.70	9.4	1.483	51	51.82	Intercept = 7.2637
10	3.40	3.40	6.8	1.264	46	46.74	Corr. coeff. = 0.9925
7	2.20	2.20	4.4	1.020	39	39.62	
5	1.40	1.40	2.8	0.817	30	30.48	

Calculations:

Qstd = 1/m[Sqrt(H20(Pa/Pstd)(Tstd/Ta))-b]

IC = I[Sqrt(Pa/Pstd)(Tstd/Ta)]

Qstd = standard flow rate

IC = corrected chart respones

I = actual chart response

m = calibrator Qstd slope

b = calibrator Qstd intercept

Ta = actual temperature during calibration (deg K

Pstd = actual pressure during calibration (mm Hg

For subsequent calculation of sampler flow:

1/m((I)[Sqrt(298/Tav)(Pav/760)]-b)

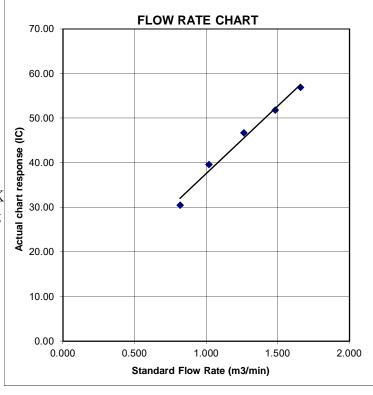
m = sampler slope

b = sampler intercept

I = chart response

Tav = daily average temperature

Pav = daily average pressure





RECALIBRATION DUE DATE:

December 15, 2023

Certificate of Calibration

Calibration Certification Information

Cal. Date: December 15, 2022

Rootsmeter S/N: 438320

Ta: 295 Pa: 748.0 °K

Operator: Jim Tisch Calibration Model #:

......

TE-5025A

Calibrator S/N: 4064

mm Hg

Run	Vol. Init (m3)	Vol. Final (m3)	ΔVol. (m3)	ΔTime (min)	ΔP (mm Hg)	ΔH (in H2O)
1	1	2	1	1.4430	3.2	2.00
2	3	4	1	1.0210	6.4	4.00
3	5	6	1	0.9170	7.9	5.00
4	7	8	1	0.8730	8.8	5.50
5	9	10	1	0.7210	12.8	8.00

		Data Tabulat	ion		
Vstd (m3)	Qstd (x-axis)	$\sqrt{\Delta H \left(\frac{Pa}{Pstd}\right) \left(\frac{Tstd}{Ta}\right)}$ (y-axis)	Va	Qa (x-axis)	√∆H(Ta/Pa) (y-axis)
0.9900	0.6861	1.4101	0.9957	0.6900	0.8881
0.9858	0.9655	1.9943	0.9914	0.9711	1.2560
0.9838	1.0728	2.2296	0.9894	1.0790	1.4042
0.9826	1.1255	2.3385	0.9882	1.1320	1.4728
0.9772	1.3554	2.8203	0.9829	1.3632	1.7762
7	m=	2.10977		m=	1.32110
QSTD	b=	-0.03782	QA	b=	-0.02382
	r=	0.99998	-	r=	0.99998

	Calculation	ns	
Vstd=	ΔVol((Pa-ΔP)/Pstd)(Tstd/Ta)	Va=	ΔVol((Pa-ΔP)/Pa)
Qstd=	Vstd/∆Time	Qa= Va/ΔTime	
	For subsequent flow ra	ite calculatio	ns:
Qstd=	$1/m\left(\left(\sqrt{\Delta H\left(\frac{Pa}{Pstd}\right)\left(\frac{Tstd}{Ta}\right)}\right)-b\right)$	Qa=	1/m((√∆H(Ta/Pa))-b

	Standard Conditions
Tstd:	298.15 °K
Pstd:	760 mm Hg
	Key
ΔH: calibrator	manometer reading (in H2O)
ΔP: rootsmete	er manometer reading (mm Hg)
Ta: actual abs	olute temperature (°K)
Pa: actual bar	ometric pressure (mm Hg)
b: intercept	
m: slope	

RECALIBRATION

US EPA recommends annual recalibration per 1998 40 Code of Federal Regulations Part 50 to 51, Appendix B to Part 50, Reference Method for the Determination of Suspended Particulate Matter in the Atmosphere, 9.2.17, page 30



Appendix F

Event and Action Plan



Event Action Plan for Air Quality

	Action Action								
Event	ET	IEC	<i>PM</i> D	Contractor					
Action Level exceedance for one sample	Identify source, investigate the causes of exceedance and propose remedial measures; Inform IEC, PMD and Contractor; Repeat measurement to confirm finding; and Increase monitoring frequency to daily.	Check monitoring data submitted by ET; Check Contractor's working method; and Review and advise the ET and PMD on the effectiveness of the proposed remedial measures.	1. Notify Contractor.	Identify source, investigate the causes of exceedance and propose remedial measures Rectify any unacceptable practice and implement remedial measures; and Amend working methods agreed with PMD if appropriate.					
Action Level exceedance for two or more consecutive samples	1. Identify source, investigate the causes of exceedance and propose remedial measures; 2. Inform IEC, PMD and Contractor; 3. Advise the PMD and Contractor on the effectiveness of the proposed remedial measures; 4. Repeat measurements to confirm findings; 5. Increase monitoring frequency to daily; 6. Discuss with IEC, PMD and Contractor on remedial actions required; 7. If exceedance continues, arrange meeting with IEC and PMD; and 8. If exceedance stops, cease additional	1. Check monitoring data submitted by ET; 2. Check Contractor's working method; 3. Discuss with ET and Contractor on possible remedial measures; 4. Advise the ET and PMD on the effectiveness of the proposed remedial measures; and 5. Supervise Implementation of remedial measures.	Confirm receipt of notification of failure in writing; Notify Contractor; and Supervise and ensure remedial measures properly implemented.	1. Identify source, investigate the causes of exceedance and propose remedial measures 2. Submit proposals for remedial actions to <i>PMD</i> with a copy to ET and IEC within 3 working days of notification; 3. Implement the agreed proposals; and 4. Amend proposal if appropriate.					
Limit Level exceedance for one sample	monitoring. 1. Identify source, investigate the causes of exceedance and propose remedial measures; 2. Inform <i>PMD</i> , <i>Contractor</i> , IEC and EPD;	Check monitoring data submitted by ET; Check Contractor's working method; Discuss with ET, PMD and Contractor on possible remedial	Confirm receipt of notification of failure in writing; Notify <i>Contractor</i> ; and Supervise and ensure remedial measures properly implemented.	Identify source, investigate the causes of exceedance and propose remedial measures; Take immediate action to avoid further exceedance;					

WSD Contract No.: 7/WSD/21 - Construction of Siu Ho Wan Water Treatment Works Extension and Siu Ho Wan Raw Water Booster Pumping Station Monthly Environmental Impact Monitoring and Audit Report (April 2023)

Λ		
/		

S. Repeat measurement to confirm finding; 4. Increase monitoring frequency to daily; 5. Assess effectiveness of Contractor's remedial actions and keep IFC, EPD and PMD informed of two or more consecutive samples Discuss amongs of Contractor and beautiful and proposed in the consecutive samples Discuss amongs of Contractor's working method; soft Contractor's working method; soft Contractor's working procedures to determine possible mitigation to be taken; with IEC, Contractor and PMD to discuss the remedial actions to be taken; Assess effectiveness of Contractor's working method; with a consultation of the remedial actions to be taken; Assess effectiveness of Contractor's working method; with a consultation of the potential actions whenever necessary to assure their effectiveness and advise the proposals in proposals in proposals in the problem and advise the proposal in the p		_	D .			1		•	0.1.
exceedance for two or more consecutive samples Contractor Contractor Contractor Samples			confirm finding; Increase monitoring frequency to daily; Assess effectiveness of Contractor's remedial actions and keep IEC, EPD and PMD informed of the		and ET on the effectiveness of the proposed remedial measures; Supervise implementation of				actions to PMD with a copy to ET and IEC within 3 working days of notification; Implement the agreed proposals; and Amend proposal if
	exceedance for two or more consecutive	2. 3. 4. 5. 7.	Notify IEC, PMD, Contractor and EPD; Identify source; Repeat measurement to confirm findings; Increase monitoring frequency to daily; Carry out analysis of Contractor's working procedures to determine possible mitigation to be implemented; Arrange meeting with IEC, Contractor and PMD to discuss the remedial actions to be taken; Assess effectiveness of Contractor's remedial actions and keep IEC, EPD and PMD informed of the results; If exceedance stops, cease additional	2. 3. 4.	data submitted by ET; Check Contractor's working method; Discuss amongst PMD, ET, and Contractor on the potential remedial actions; Review Contractor's remedial actions whenever necessary to assure their effectiveness and advise the PMD accordingly; and Supervise the implementation of	2. 3.	notification of failure in writing; Notify Contractor; In consultation with the ET and IEC, agree with the Contractor on the remedial measures to be implemented; Supervise and ensure remedial measures properly implemented; and If exceedance continues, consider what portion of the work is responsible and instruct the Contractor to stop that portion of work until the exceedance is	 3. 4. 5. 	investigate the causes of exceedance and propose remedial measures; Take immediate action to avoid further exceedance; Submit proposals for remedial actions to PMD with a copy to ET and IEC within 3 working days of notification; Implement the agreed proposals; Resubmit proposals if problem still not under control; Stop the relevant portion of works as determined by the PMD until the exceedance is

Note:

ET – Environmental Team IEC – Independent Environmental Checker

PMD – Project Manager's Delegate



Appendix G

Monitoring Schedule



Impact Air Quality Monitoring Schedule for the Reporting Period

D	ate	Air Quality Monitoring (24-Hour TSP)
Sat	1-Apr-23	✓
Sun	2-Apr-23	
Mon	3-Apr-23	
Tue	4-Apr-23	
Wed	5-Apr-23	
Thu	6-Apr-23	✓
Fri	7-Apr-23	
Sat	8-Apr-23	
Sun	9-Apr-23	
Mon	10-Apr-23	
Tue	11-Apr-23	
Wed	12-Apr-23	✓
Thu	13-Apr-23	
Fri	14-Apr-23	
Sat	15-Apr-23	
Sun	16-Apr-23	
Mon	17-Apr-23	
Tue	18-Apr-23	✓
Wed	19-Apr-23	
Thu	20-Apr-23	
Fri	21-Apr-23	
Sat	22-Apr-23	
Sun	23-Apr-23	
Mon	24-Apr-23	✓
Tue	25-Apr-23	
Wed	26-Apr-23	
Thu	27-Apr-23	
Fri	28-Apr-23	
Sat	29-Apr-23	√
Sun	30-Apr-23	

✓	Monitoring Day
	Sunday or Public Holiday



Impact Air Quality Monitoring Schedule for next Reporting Period

Г	Date	Air Quality Monitoring (24-Hour TSP)
Mon	1-May-23	
Tue	2-May-23	
Wed	3-May-23	
Thu	4-May-23	
Fri	5-May-23	✓
Sat	6-May-23	
Sun	7-May-23	
Mon	8-May-23	
Tue	9-May-23	
Wed	10-May-23	
Thu	11-May-23	✓
Fri	12-May-23	
Sat	13-May-23	
Sun	14-May-23	
Mon	15-May-23	
Tue	16-May-23	
Wed	17-May-23	✓
Thu	18-May-23	
Fri	19-May-23	
Sat	20-May-23	
Sun	21-May-23	
Mon	22-May-23	
Tue	23-May-23	✓
Wed	24-May-23	
Thu	25-May-23	
Fri	26-May-23	
Sat	27-May-23	
Sun	28-May-23	
Mon	29-May-23	✓
Tue	30-May-23	
Wed	31-May-23	

✓	Monitoring Day
	Sunday or Public Holiday



Appendix H

Database of Monitoring Result

AUES

Impact Moni	Impact Monitoring Results for 24-hour TSP at SHWAB														
	SAMPL	ELAPSED TIME		ACTIAI	CHART READING		AVG	STANDARD			FILTER WEIGHT (g)		WEIGHT	DUST	
DATE	E NUMB ER	INITIAL	FINAL	ACTUAL (min)	MIN	MAX	AVG	TEMP (°C)	AVG PRESS (hPa)	FLOW RATE (m³/min)	AIR COLLECTED IN A	24-hour TSP IN AIR (ug/m³)			
1-Apr-23	29261	19404.10	19428.10	1440.00	36	36	36.0	20.3	1012.7	0.96	1378	2.7122	2.7737	0.0615	45
6-Apr-23	29287	19428.10	19452.10	1440.00	36	36	36.0	25.4	1011	0.95	1362	2.7221	2.7672	0.0451	33
12-Apr-23	29313	19452.10	19476.10	1440.00	38	38	38.0	25.0	1012.3	1.01	1459	2.7058	2.7995	0.0937	64
18-Apr-23	29334	19476.10	19500.10	1440.00	37	37	37.0	26.7	1010.1	0.98	1405	2.7239	2.7946	0.0707	50
24-Apr-23	29320	19500.10	19524.10	1440.00	37	37	37.0	23.5	1014.2	0.98	1418	2.7175	2.8033	0.0858	61
29-Apr-23	29345	19524.10	19548.10	1440.00	36	36	36.0	25.4	1011.6	0.95	1363	2.7232	2.8030	0.0798	59

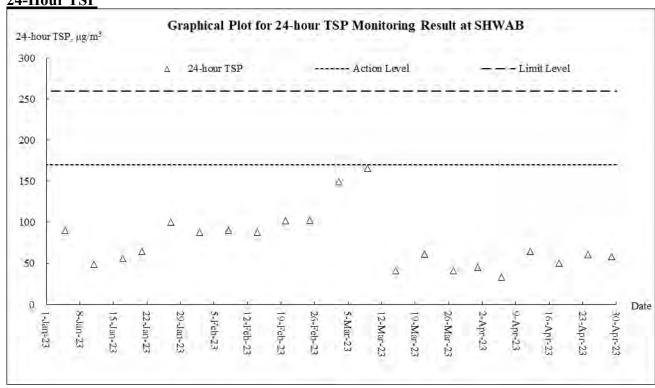


Appendix I

Graphical Plots for Monitoring Result



24-Hour TSP





Appendix J

Meteorological Data



				Chek Lap Kok						
Date		Weather	Total Rainfal I (mm)	Mean Air Temp. (°C)	Wind Speed (km/h)	Mean Relative Humidity (%)	Wind Direction	Mean Press. (hPa)		
1-Apr-23	Sat	Mainly cloudy with a few showers.	0.7	22.1	12.7	79.5	Е	1012.7		
2-Apr-23	Sun	Moderate to fresh east to southeasterly winds	0.7	23.0	15	82.0	Е	1012.2		
3-Apr-23	Mon	Mainly cloudy with a few showers.	2.1	22.9	26.5	82.0	Е	1011.8		
4-Apr-23	Tue	Mainly cloudy with a few showers.	4	24.3	23.5	83.5	S/SE	1009.3		
5-Apr-23	Wed	Mainly cloudy with a few showers.	0.4	26.2	15.5	83.5	S	1009.5		
6-Apr-23	Thu	Sunny intervals in the morning.	5.9	24.2	15	75.5	S/SE	1011.0		
7-Apr-23	Fri	Moderate southerly winds	4.4	21.9	17.2	74.0	Е	1015.2		
8-Apr-23	Sat	Mainly cloudy. Sunny periods	Trace	21.3	16.7	72.7	E/SE	1020.1		
9-Apr-23	Sun	Sunny intervals in the morning.	2.6	20.3	15.5	71.0	Е	1018.4		
10-Apr-23	Mon	Moderate southerly winds	0	23.1	15	71.2	Е	1014.9		
11-Apr-23	Tue	Light to moderate east to southeasterly winds.	0	25.3	17.5	68.0	E/SE	1012.9		
12-Apr-23	Wed	Light to moderate east to southeasterly winds.	0	24.8	4.5	79.0	W/NW	1012.3		
13-Apr-23	Thu	Moderate southerly winds	0	24.9	21.5	70.5	Е	1012.8		
14-Apr-23	Fri	Mainly cloudy with a few showers.	0	25.4	12.0	76.2	W/NW	1010.8		
15-Apr-23	Sat	Mainly cloudy. Sunny intervals and a few showers	0	26.9	15.0	77.7	SE	1009.3		
16-Apr-23	Sun	Moderate easterly winds	0	27.6	13.7	62.0	E/NE	1009.5		
17-Apr-23	Mon	Sunny intervals and a few showers tomorrow.	Trace	26.8	17	70.0	Е	1011.5		
18-Apr-23	Tue	Mainly cloudy. Sunny intervals and a few showers	Trace	26.9	21.5	72.5	Е	1010.1		
19-Apr-23	Wed	Mainly cloudy with showers and severe squally thunderstorms.	26.5	25.0	25	76.0	S/SW	1005.1		
20-Apr-23	Thu	Mainly cloudy with a few showers.	18.2	25.2	11.5	88.5	E/NE	1004.1		
21-Apr-23	Fri	Light to moderate southeasterly winds.	4.3	25.0	24.5	82.5	Е	1007.3		
22-Apr-23	Sat	Isolated squally thunderstorms at first.	0.7	24.6	27.5	79.2	Е	1010.5		
23-Apr-23	Sun	Showers will be heavier with a few squally thunderstorms in the afternoon.	0.4	24.9	29.5	80.7	Е	1013.3		
24-Apr-23	Mon	Mainly cloudy with a few showers.	1	24.8	17.5	85.0	Е	1014.2		
25-Apr-23	Tue	Mainly cloudy with one or two rain patches	4.4	21.5	17.7	87.0	NW	1013.9		
26-Apr-23	Wed	Dry with sunny periods.	0	21.4	15.5	68.0	N/NW	1014.6		
27-Apr-23	Thu	Mainly cloudy with sunny intervals.	0.3	24.1	25.5	70.0	Е	1015.2		
28-Apr-23	Fri	Moderate easterly winds.	0.9	26.2	17.5	76.0	Е	1013.8		
29-Apr-23	Sat	Hot with sunny periods during the day.	Trace	26.3	18.2	81	Е	1011.6		
30-Apr-23	Sun	Mainly cloudy. Isolated showers tomorrow morning.	0	24.6	16.7	77.8	NW	1012.1		

Remark: The above information was extracted from the Hong Kong Observatory Station of Chek Lap Kok of below link: https://www.hko.gov.hk/en/index.html



Appendix K

Waste Flow Table

Monthly Summary Waste Flow Table for <u>2023</u> (year)

Project : Co	onstruction of Si	u Ho Wan Wat	ter Treatment W	orks Extension	and Siu Ho War	Raw Water Bo	oster Pumping	g Station		Contract No.: 7/W	SD/21	
		Actual Quantit	ties of Inert C&	D Materials Ge	nerated Monthly		A	ctual Quantitie	s of C&D Wast	es Generated M	onthly	
Month	Total Quantity Generated	Hard Rock and Large Broken Concrete (a)	Reused in the Contract	Reused in other Projects	Disposed as Public Fill	Imported Fill	Metals	Paper/ cardboard packaging	Plastics (see Note 2)	Chemical Waste	Others, e.g. general refuse	
	<i>(:</i>	(see Note 3)	(b)	(c)	(d)	(5	(; 10001)	(: 10001	(1.10.001.)	(; to 0.01)		
	(in Tonne)	(in Tonne)	(in Tonne)	(in Tonne)	(in Tonne)	(in Tonne)	(in '000 kg)	(in '000kg)	(in '000kg)	(in '000kg)	(in Tonne)	
Jan	2430.760	58.230	0.000	0.000	2372.530	457.960	0.0000	0.0000	0.0000	0.0000	6.180	
Feb	2217.290	0.000	0.000	0.000	2217.290	0.000	0.0021	0.0000	0.0015	0.0000	7.680	
Mar	837.370	290.470	0.000	0.000	546.900	434.980	11.410	0.177	0.0000	0.000	7.160	
Apr	648.090	128.430	0.000	0.000	519.660	0.000	1.744	0.002	0.0035	0.000	5.480	
May												
Jun												
Sub-total	6133.510	477.130	0.000	0.000	5656.380	892.940	13.1561	0.1790	0.0050	0.0000	26.500	
Jul												
Aug												
Sep												
Oct												
Nov												
Dec												
Total	6133.510	477.130	0.000	0.000	5656.380	892.940	13.1561	0.1790	0.0050	0.0000	26.500	

Notes:

- (1) The waste flow table shall also include C&D materials that are specified in the Contract to be imported for use at the Site.
- (2) Plastics refer to plastic bottles/containers, plastic sheets/ foam from packaging materials.
- (3) Broken concrete for recycling into aggregates.
- (4) Total Quantity Gernerated = a+b+c+d.



Appendix L

Environmental Complaints Log

WSD Contract No.: 7/WSD/21 - Construction of Siu Ho Wan Water Treatment Works Extension and Siu Ho Wan Raw Water Booster Pumping Station Monthly Environmental Impact Monitoring and Audit Report (April 2023)



Environmental Complaints Log

Log ref.	Date of complaint	Complaint route	Reference no.	Complaint nature	Investigation fining	Status
1						
2						
3						
4						



Appendix M

Implementation Schedule for Environmental Mitigation Measures



Monthly Environmental Impact Monitoring and Audit Report (April 2023)

Environmental Mitigation Implementation Schedule for Air Quality Control

EIA	Environmental Protection Measures	Location/Tim	Implementa	Implem	entation S	Relevant Legislation	
Ref		ing	tion Agent	D	С	0	& Guidelines
Construction	Phase (Air Quality Control)						
S3.8	Dust mitigation measures stipulated in the Air Pollution Control (Construction Dust) Regulation shall be incorporated to control dust emission. Notice shall be given to authority prior to commencing of work. Relevant control measures include: • watering on the work sites at Siu Ho Wan WTW twice a day; • skip hoist for material transport shall be totally enclosed by impervious sheeting; • vehicle washing facilities shall be provided at every vehicle exit point; • the area where vehicle washing takes place and the section of the road between the washing facilities and the exit point shall be paved with concrete, bituminous materials or hardcores; • every main haul road shall be scaled with concrete and kept clear of dusty materials or sprayed with water so as to maintain the entire road surface wet; • every stock of more than 20 bags of cement shall be covered entirely by impervious	Work site / during construction period.	Contractor		1		Air Pollution Control (Construction Dust) Regulation
	 sheeting placed in an area sheltered on the top and the three sides; all dusty materials shall be sprayed with water prior to any loading, unloading or transfer operation so as to maintain the dusty materials wet; every vehicle shall be washed to remove any dusty materials from its body and wheels before leaving the construction sites; the dusty materials stockpiled on site shall be covered; and the load of dusty materials carried by vehicle leaving a construction site shall be covered entirely by clean impervious sheeting to ensure dust materials do not leak from the vehicle. 						
NA NA	nase(Air Quality) NA	N/A	NT A	NIA	NIA	NIA	NA
	Phase (Noise Control)	NA	NA	NA	NA	NA	NA
S4.8.1	Use of silenced PME	Work site close to all NSRs	Contractor		√		NCO, EIAO-TM
S4.8.6	 Good Site Practices: Only well-maintained plant should be operated on-site and plant should be serviced regularly during the construction program. Mobile plant, if any, should be sited as far away from NSRs as possible. Machines and plant (such as trucks) that may be in intermittent use should be shut down between work periods or should be throttled down to a minimum. Plant known to emit noise strongly in one direction should, wherever possible, be orientated so that the noise is directed away from the nearby NSRs. Material stockpiles and other structures should be effectively utilised, wherever practicable, in screening noise from on-site construction activities. Silencers or mufflers on construction equipment should be utilised and should be properly maintained during the construction programme. 	Work site close to all NSRs / throughout the construction period.	Contractor		1		NCO, EIAO-TM



EIA	Environmental Protection Measures	Location/Tim	Implementa	Implementation Stages*			Relevant Legislation
Ref		ing	tion Agent	D	С	0	& Guidelines
Operation Pl	hase(Noise Control)		,				•
NA	NA	NA	NA	NA	NA	NA	NA
Construction	Phase (Water Quality Control)						
\$5.7.2	Construction Site Runoff and Drainage Before commencing any site formation work, all sewer and drainage connections shall be sealed to prevent debris, soil, sand etc. from entering public sewers/drains. Sand/silt removal facilities such as sand traps, silt traps and sediment basins shall be provided to remove sand/silt particles from runoff to meet the requirements of the Technical Memorandum standard under the Water Pollution Control Ordinance. The design of silt removal facilities shall be based on the guidelines provided in ProPECC PN 1/94. All drainage facilities and erosion and sediment control structures shall be inspected monthly and maintained to ensure proper and efficient operation at all times and particularly during rainstorms. Water pumped out from foundation excavations shall be discharged into silt removal facilities. Exposed soil surfaces shall be protected by paving or fill material as soon as possible to reduce the potential of soil erosion. Open stockpiles of construction materials or construction wastes on-site of more	Work site / During the construction period	Contractor		٧		ProPECC PN 1/94; WPCO
	than 50m3 shall be covered with tarpaulin or similar fabric during rainstorms.						
\$5.7.3	Debris and rubbish generated on-site shall be collected, handled and disposed of properly to avoid entering the nearby watercourses and storm water drains. Stockpiles of cement and other construction materials shall be kept covered when not being used.	Work site / During the construction period	Contractor		٧		ProPECC PN 1/94; WPCO
S5.7.4	Oils and fuels shall only be used and stored in designated areas which have pollution prevention facilities. All fuel tanks and storage areas shall be provided with locks and be sited on sealed areas, within bunds of a capacity equal to 110% of the storage capacity of the largest tank. The bund shall be drained of rainwater after a rain event.	Work site / During the construction period	Contractor		V		
S5.7.5	Sewage from Construction Workforce Temporary sanitary facilities, such as portable chemical toilets, shall be employed on-site. A licensed contractor shall be responsible for appropriate disposal and maintenance of these facilities.	Work site / During the construction period	Contractor		1		WPCO
Operation Pl	nase(Water Quality Control)						
NA	NA	NA	NA	NA	NA	NA	NA
	Phase (Ecology)						
S.6.9.3	Mitigation to minimise impacts on vegetation in woodland All trees shall be preserved as far as possible, especially species of high conservation or amenity value. Recommendations to be provided in the Tree Survey Report to mitigate impacts on trees shall be followed. Where trees are to be preserved in-situ, but are likely to be disturbed from works activities, protective fencing/hoarding shall be carefully set up around the affected trees (refer to	Work site particularly woodland / During design phase and construction period	WSD/ Contractor	√	1		EIAO



EIA Ref	Environmental Protection Measures	Location/Tim ing	Implementa tion Agent	Implementation Stages*			Relevant Legislation
				D	С	0	& Guidelines
S.6.9.4/ S.6.11.2	 Landscape and Visual). Disturbance of individuals of the shrub/tree species Pavetta hongkongensis and tree Aquilaria sinensis of conservation interest should be avoided. A buffer to the dripline of each plant of at least 1m radius should be demarcated to prohibit disturbance. Where loss of this species would be unavoidable, it is recommended that these plants may be transplanted to safe locations within the same habitat. Following transplantation, regular monitoring of the trees and seedlings should be 						
	conducted by a suitably qualified botanist/horticulturist over a 12-month period.						
S.6.9.5	Mitigation to minimise impacts on aquatic ecology Trench excavation works for the raw water mains near the stream courses should be carried out in the dry season as far as practicable.	Work site / During construction period	WSD/ Contractor	√	1		
S.6.9.6	Mitigation to minimise general disturbance to wildlife Noise mitigation measures through the use of quiet construction plant shall be implemented to minimise disturbance to habitats adjacent to the works areas.	Work site / During construction period	Contractor		1		EIAO
S.6.9.7	 General good site practice Placement of equipment or stockpile in designated works areas and access routes selected on existing disturbed land to minimise disturbance to natural habitats. Construction activities shall be restricted to works areas that shall be clearly demarcated. The works areas shall be reinstated after completion of the works. Waste skips shall be provided to collect general refuse and construction wastes. The wastes shall be disposed of timely and properly off-site. General drainage arrangements shall include sediment and oil traps to collect and control construction site run-off. Open burning on works sites is illegal, and shall be strictly prohibited. Stove fires on works sites shall also not be allowed. Temporary fire fighting equipment shall be provided particularly in woodland areas. 	Work site / During construction period	Contractor		1		EIAO
S.6.9.8.	As far as possible compensatory planting shall use native plants of the same species that occur in the adjacent woodland habitat and have flowers/fruits attractive to wildlife. On-site compensatory planting should be conducted on at least a one to one basis.	Work site in woodland / Immediately following works	Contractor		√		EIAO
_	hase(Ecology)	1					
NA	NA NA	NA	NA	NA	NA	NA	NA
	Phase (Landscape and Visual Impact)	I 5 ·	La		,	1	True me
Operation P	 All existing top-soil shall be conserved and reused Temporary hoarding barriers shall be of a recessive visual appearance in both colour and form. Chromatic colour scheme with appropriate texture should be considered while designing the external surface of the proposed SHW Raw Water Booster Pumping Station in order to visually merge the proposed structures into the surrounding landscape. hase(Landscape and Visual Impact) 	During construction phase	Contractor		V		EIAO-TM

AUES

EIA	Environmental Protection Measures	Location/Tim	Implementa	Implementation Stages*			Relevant Legislation
Ref		ing	tion Agent	D	С	0	& Guidelines
\$7.9	 New compensatory planting works shall be carried out as early as possible in the construction period which allow maximum time for establishment and more mature trees when the works completed. Landscape or compensatory planting shall be provided where appropriate for enhancing greening and achieving visual screening. In this aspect, compensatory tree planting shall be considered. Selection of plant species shall match with the surrounding vegetation type and form for consistency of landscape resources and visual comfort, for matching with the local habitat. Tree planting shall be firstly considered when the amenity area or slope is feasible for planting trees so as to provide visual screening. 	During operation phase	Contractor			٨	EIAO-TM
S7.9	 Planting area of approximately 2000 to 3000mm wide where fast growing tall trees with dense foliage shall be provided along the site boundary of Siu Ho Wan Raw Water Booster Pumping Station for visual screening. For planting close to or surrounded by natural terrain, compensatory planting should be arranged in a semi natural manner where feasible in order to blend the new planting into natural environment. The newly planted trees, shrubs and grassed areas are maintained throughout the first 12 months of the operation stage. 	During operation phase	Contractor			٧	EIAO-TM
Waste Mana	gement						
\$10.5.1 \$10.5.3	 Good site Practices Good site practices during the construction activities include: Nomination of approved personnel, such as a site manager, to be responsible for good site practices and making arrangements for collection of all wastes generated at the site and effective disposal to an appropriate facility. Training of site personnel in proper waste management and chemical waste handling procedures. Provision of sufficient waste disposal points and regular collection for disposal. Appropriate measures to minimise windblown litter and dust during transportation of waste by either covering trucks or by transporting wastes in enclosed containers. Regular cleaning and maintenance programme for drainage systems, sumps and oil interceptors. A Waste Management Plan shall be prepared and submitted to the Engineer for approval. One may make reference to ETWB TCW No. 15/2003 for details. A recording system for the amount of wastes generated, recycled and disposed (including the disposal sites) shall be proposed. In order to monitor the disposal of C&D material at public filling areas and to control fly tipping, a trip-ticket system shall be included as one of the contractual requirements to be implemented by an Environmental Team undertaking the Environmental Monitoring and Audit work. One may make reference to WBTC 	Work site / During the construction period	Contractor		V		Waste Disposal Ordinance (Cap.54) WBTC No.21/2002, ETWB TCW No. 15/2003
S10.5.4	No. 21/2002 for details. Waste Reduction Measures Waste reduction is best achieved at the planning and design stage, as well as by ensuring the implementation of good site practices. Recommendations to achieve waste reduction	Work site / During planning & design stage, and construction	WSD/Contracto r	٧	1		WBTC No.4/98, ETWB TCW No. 15/2003



Monthly Environmental Impact Monitoring and Audit Report (April 2023)

EIA	Environmental Protection Measures	Location/Tim	Implementa	Implementation Stages*			Relevant Legislation
Ref		ing	tion Agent	D	C	0	& Guidelines
	include:	stage					
	 Segregation and storage of different types of waste in different containers, skips or stockpiles to enhance reuse or recycling of materials and their proper disposal. Separate labelled bins shall be provided to segregate aluminium cans from other general refuse generated by the work force, and to encourage collection of by individual collectors. 						
	 Any unused chemicals or those with remaining functional capacity shall be recycled. Maximising the use of reusable steel formwork to reduce the amount of C&D material. 						
	 Proper storage and site practices to minimise the potential for damage or contamination of construction materials. Plan and stock construction materials carefully to minimise amount of waste generated and avoid unnecessary generation of waste. 						
S10.5.9	General Refuse General refuse shall be stored in enclosed bins or compaction units separate from C&D material. A reputable waste collector shall be employed by the contractor to remove general refuse from the site, separately from C&D material.	Work site / During the construction period	Contractor		√		Public Health and Municipal Services Ordinance (Cap. 132)
S10.5.7	Construction & Demolition (C&D) Material When disposing C&D material at a public filling area, it shall be noted that the material shall only consist of soil, rock, concrete, brick, cement plaster/mortar, inert building debris, aggregates and asphalt. The material shall be free from marine mud, household refuse, plastic, metals, industrial and chemical waste, animal and vegetable matter, and other material considered to be unsuitable by the Filling Supervisor.	Work site / During the construction period	Contractor		√		WBTC No. 4/98, 21/2002, 25/99, 12/2000 ETWB TCW No. 15/2003
S10.5.8	Chemical Wastes If chemical wastes are produced at the construction site, the Contractor would be required to register with the EPD as a Chemical Waste Producer and to follow the guidelines stated in the Code of Practice on the Packaging, Labelling and Storage of Chemical Wastes. Good quality containers compatible with the chemical wastes shall be used. Appropriate labels shall be securely attached on each chemical waste container indicating the corresponding chemical characteristics of the chemical waste, such as explosives, flammable, oxidizing, irritant, toxic, harmful, corrosive, etc. The Contractor shall use a licensed collector to transport and dispose of the chemical wastes generated at the Chemical Waste Treatment Centre at Tsing Yi, or other licenced facility, in accordance with the Waste Disposal (Chemical Waste) (General) Regulation. All chemical wastes shall be removed from the waterworks installations at the first instance.	Work site / During the construction period	Contractor		٧		

Note: N/A Not applicable

*D – Design; C – Construction; O – Operation